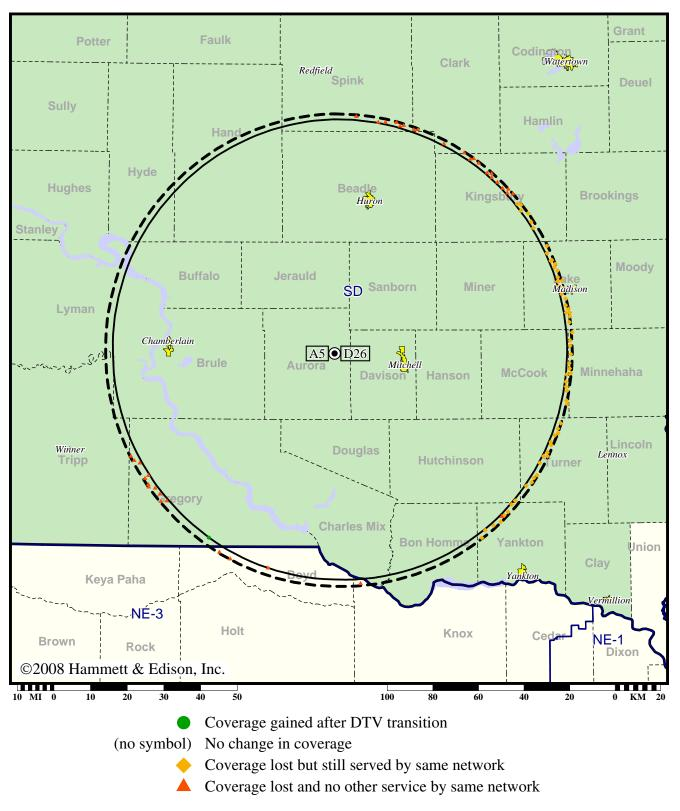
Expected Change In Coverage: Post-Transition Appendix B Facility

Appendix B (solid): 1000 kW ERP at 315 m HAAT, Network: NBC vs. Analog (dashed): 100 kW ERP at 299 m HAAT, Network: NBC



Market: Sioux Falls-Mitchell, SD

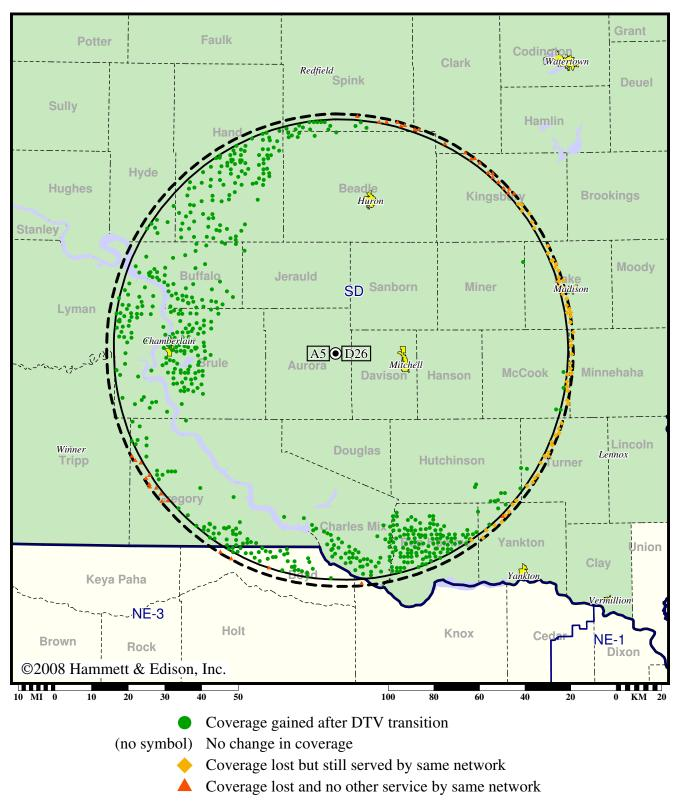
KDLV-TV

Population Receiving Analog Service	89,151
Population Receiving Digital Service	99,584

Analog Population Losing Service	2,360
Population Gaining Digital Service	0
Net Gain	2,360

Expected Change In Coverage: Post-Transition Appendix B Facility

Appendix B (solid): 1000 kW ERP at 315 m HAAT, Network: NBC vs. Analog (dashed): 100 kW ERP at 299 m HAAT, Network: NBC

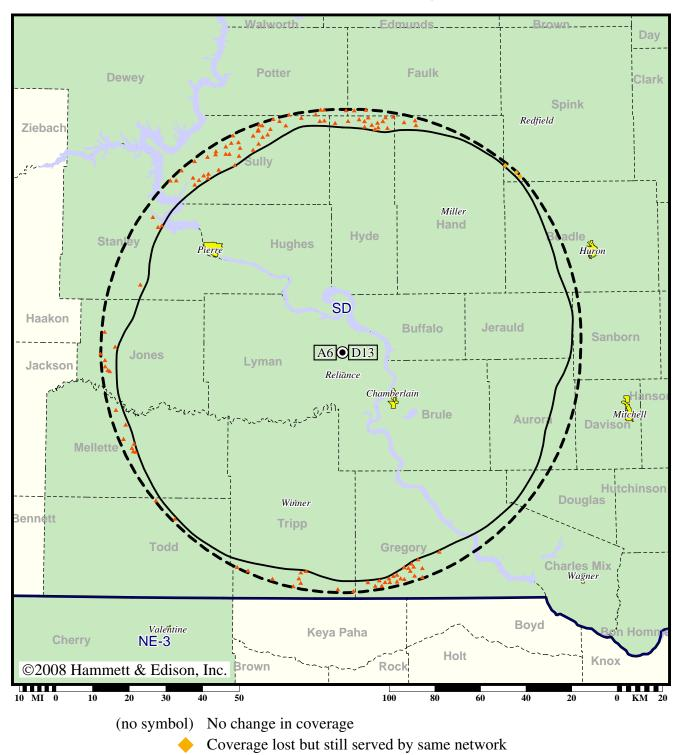


KDLV-TV

Population Receiving Analog Service	89,151
Population Receiving Digital Service	99,584
Analog Population Losing Service	2,360
Population Gaining Digital Service	12,793
Net Gain	

Expected Change In Coverage: Licensed Operation

Licensed (solid): 40.0 kW ERP at 318 m HAAT, Network: CBS vs. Analog (dashed): 100 kW ERP at 338 m HAAT, Network: CBS



Market: Sioux Falls-Mitchell, SD

Coverage lost and no other service by same network

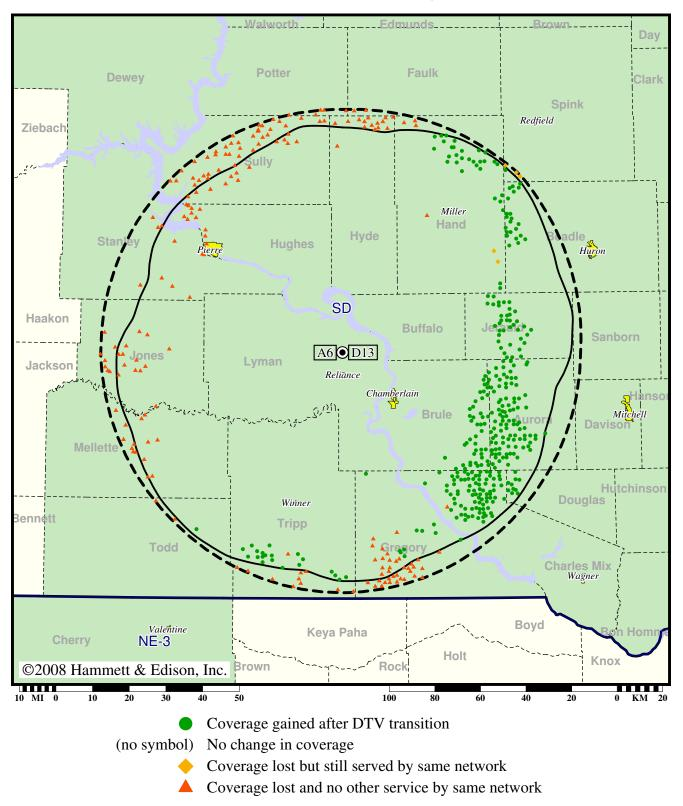
KPLO-TV

Population Receiving Analog Service	47,970
Population Receiving Digital Service	48,756

Analog Population Losing Service	1,448
Population Gaining Digital Service	0
Net Gain	1,448

Expected Change In Coverage: Licensed Operation

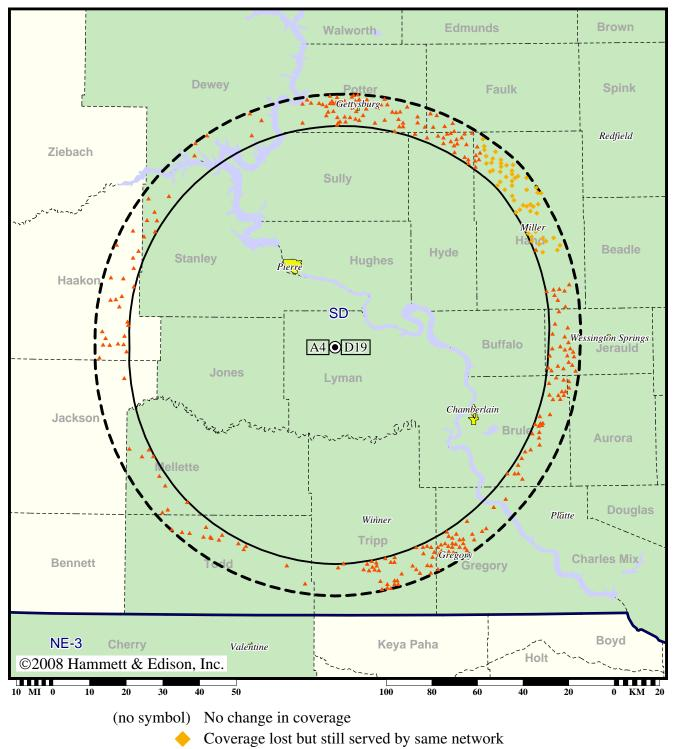
Licensed (solid): 40.0 kW ERP at 318 m HAAT, Network: CBS vs. Analog (dashed): 100 kW ERP at 338 m HAAT, Network: CBS



KPLO-TV

Population Receiving Analog Service	47,970
Population Receiving Digital Service	48,756
Analog Population Losing Service	4,071
Population Gaining Digital Service	4,857
Net Gain	786

CP (solid): 311 kW ERP at 347 m HAAT, Network: ABC vs. Analog (dashed): 100 kW ERP at 378 m HAAT, Network: ABC



Market: Sioux Falls-Mitchell, SD

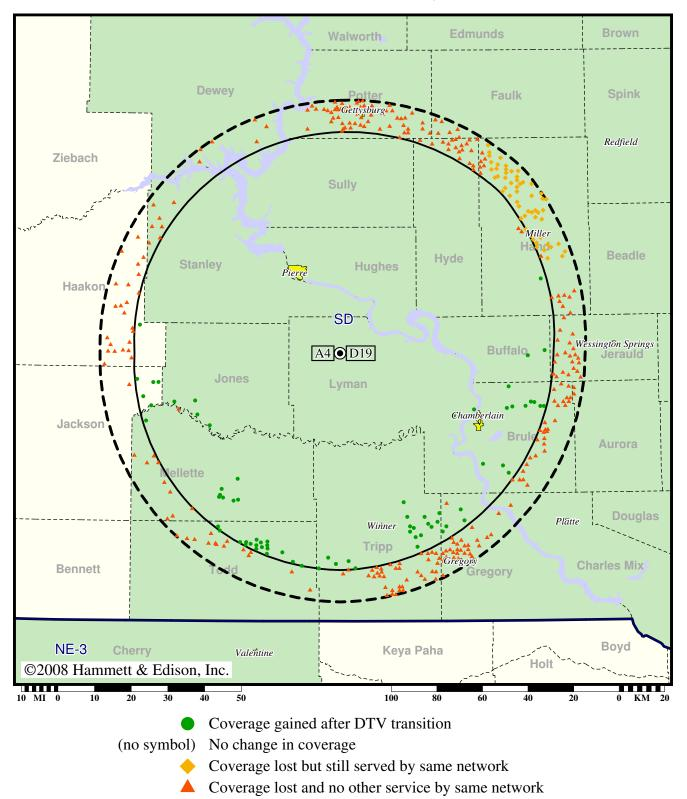
Coverage lost and no other service by same network

KPRY-TV

Population Receiving Analog Service	46,401
Population Receiving Digital Service	42,481

Analog Population Losing Service	4,714
Population Gaining Digital Service	0
Net Gain	4,714

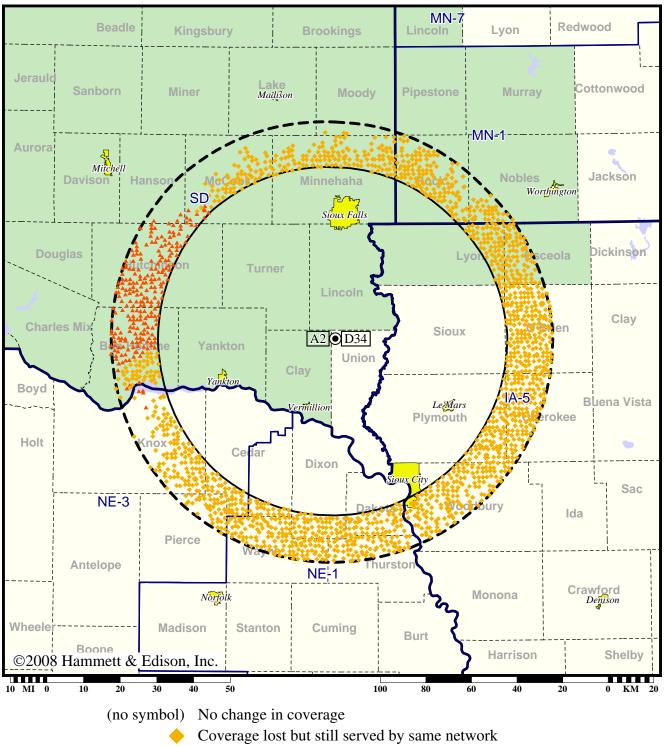
CP (solid): 311 kW ERP at 347 m HAAT, Network: ABC vs. Analog (dashed): 100 kW ERP at 378 m HAAT, Network: ABC



KPRY-TV

Population Receiving Analog Service	46,401
Population Receiving Digital Service	42,481
Analog Population Losing Service	4,735
Population Gaining Digital Service	
Net Gain	3,920

CP (solid): 281 kW ERP at 204 m HAAT, Network: PBS vs. Analog (dashed): 100 kW ERP at 232 m HAAT, Network: PBS



Market: Sioux Falls-Mitchell, SD

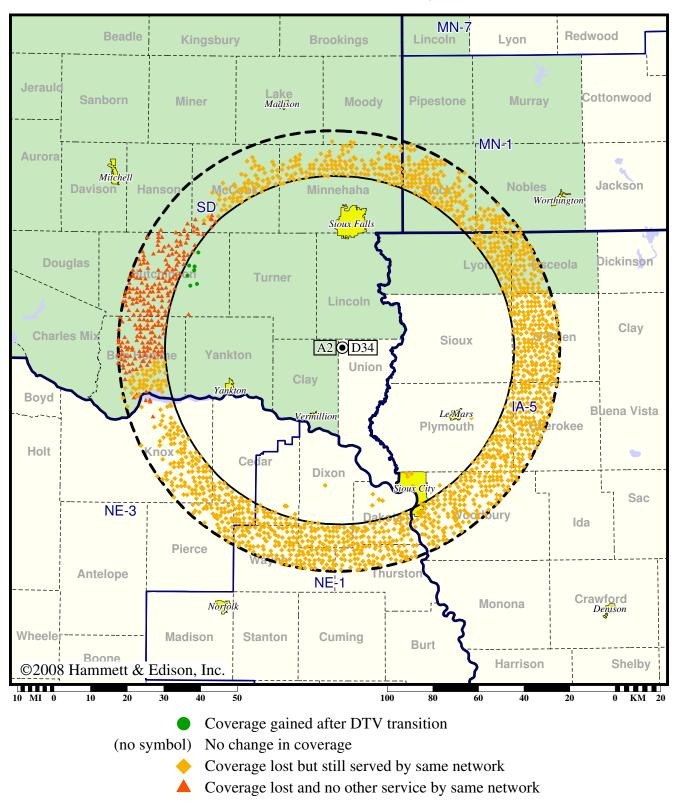
Coverage lost and no other service by same network

KUSD-TV

Population Receiving Analog Service	476,629
Population Receiving Digital Service	390,898

Analog Population Losing Service	68,034
Population Gaining Digital Service	0
Net Gain	68,034

CP (solid): 281 kW ERP at 204 m HAAT, Network: PBS vs. Analog (dashed): 100 kW ERP at 232 m HAAT, Network: PBS



KUSD-TV

Population Receiving Analog Service	476,629
Population Receiving Digital Service	390,898
Analog Population Losing Service	85,766
Population Gaining Digital Service	
Net Gain	