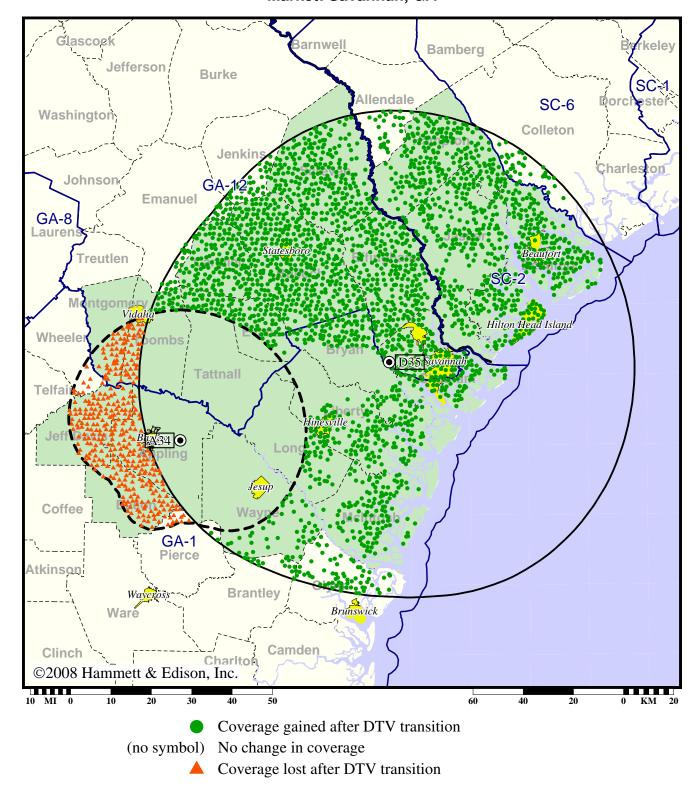
TV Station WGSA • Analog Channel 34, DTV Channel 35 • Baxley, GA

Expected Change In Coverage: Licensed Operation

Licensed (solid): 1000 kW ERP at 349 m HAAT vs. Analog (dashed): 316 kW ERP at 147 m HAAT



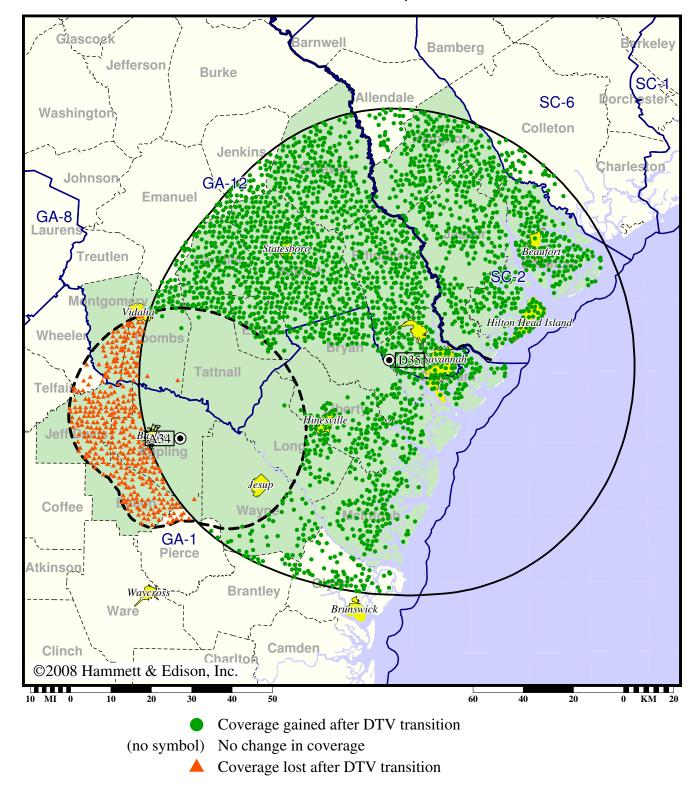
WGSA

Population Receiving Analog Service	106,192
Population Receiving Digital Service	728,975
The following statistics pertain only to the analog service contour:	ne area outside
Analog Population Losing Service	29,359
Population Gaining Digital Service	650,466
Net Gain	621 107

TV Station WGSA • Analog Channel 34, DTV Channel 35 • Baxley, GA

Expected Change In Coverage: Licensed Operation

Licensed (solid): 1000 kW ERP at 349 m HAAT vs. Analog (dashed): 316 kW ERP at 147 m HAAT



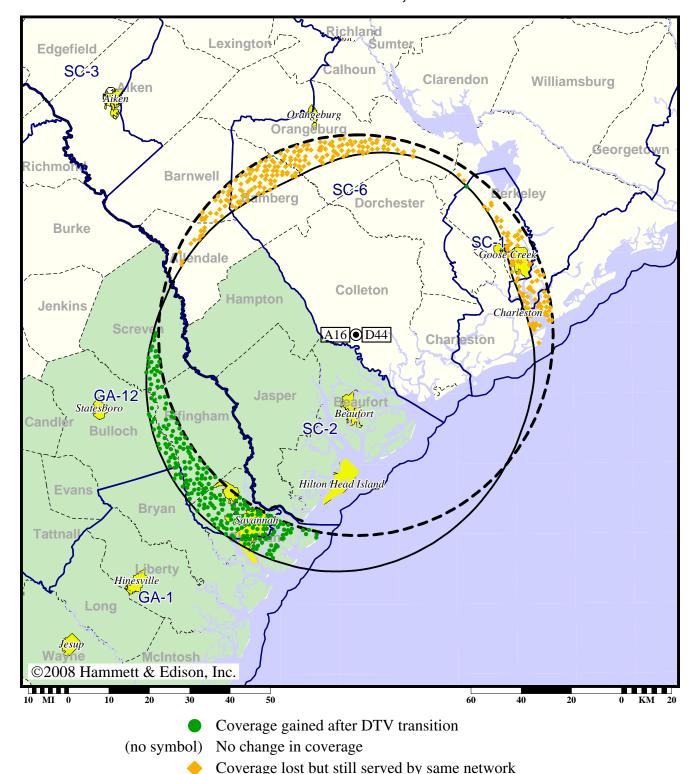
WGSA

Population Receiving Analog Service	106,192
Population Receiving Digital Service	728,975
Analog Population Losing Service	29,435
Population Gaining Digital Service	652,218
Net Gain	622,783

Station WJWJ-TV • Analog Channel 16, DTV Channel 44 • Beaufort, SC

Expected Change In Coverage: Licensed Operation

Licensed (solid): 440 kW ERP at 364 m HAAT, Network: PBS vs. Analog (dashed): 847 kW ERP at 388 m HAAT, Network: PBS



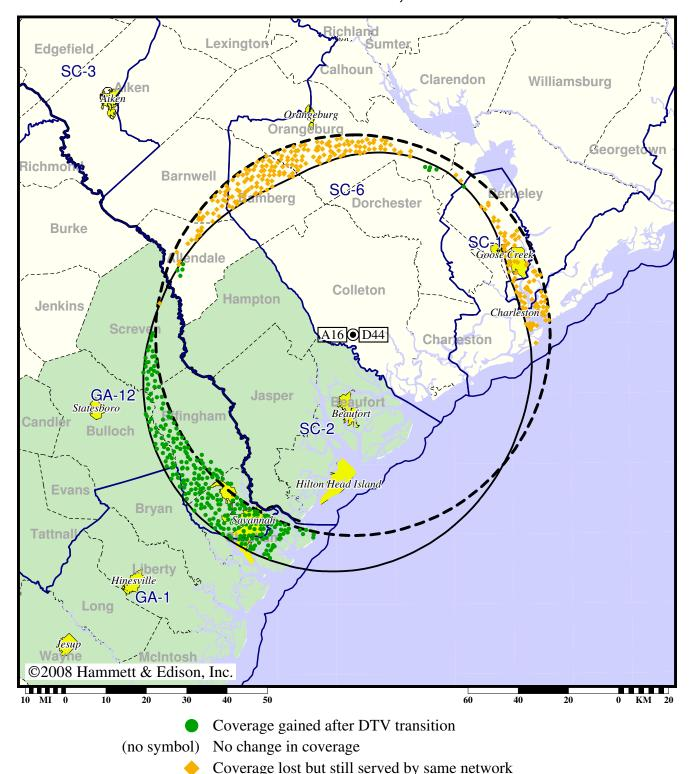
WJWJ-TV

Population Receiving Analog Service	738,508
Population Receiving Digital Service	833,767
The following statistics pertain only to the the analog service contour:	e area outside
Analog Population Losing Service	134,867
Population Gaining Digital Service	226,956
Not Gain	02.080

Station WJWJ-TV • Analog Channel 16, DTV Channel 44 • Beaufort, SC

Expected Change In Coverage: Licensed Operation

Licensed (solid): 440 kW ERP at 364 m HAAT, Network: PBS vs. Analog (dashed): 847 kW ERP at 388 m HAAT, Network: PBS



WJWJ-TV

Population Receiving Analog Service	738,508
Population Receiving Digital Service	833,767
Analog Population Losing Service	135,258
Population Gaining Digital Service	230,517
Net Gain	95,259