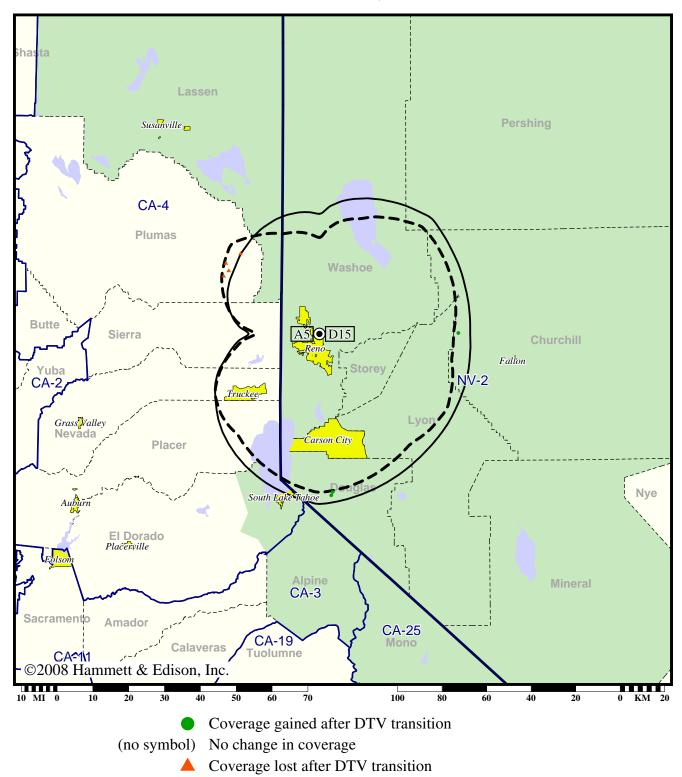
#### TV Station KNPB · Analog Channel 5, DTV Channel 15 · Reno, NV

### **Expected Change In Coverage: Licensed Operation**

Licensed (solid): 32.3 kW ERP at 149 m HAAT, Network: PBS vs. Analog (dashed): 4.61 kW ERP at 145 m HAAT, Network: PBS



## KNPB

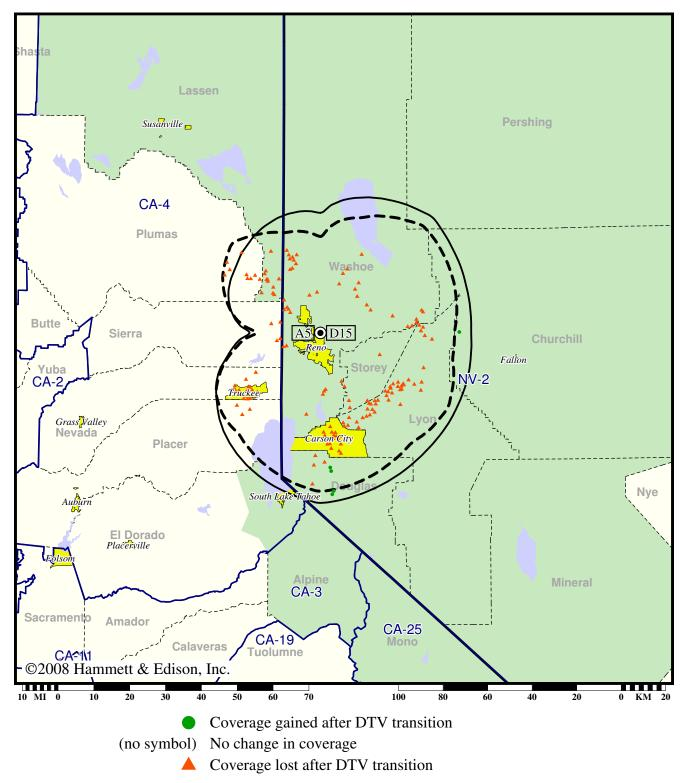
Population Receiving Analog Service	400,841
Population Receiving Digital Service	349,835
The following statistics pertain only to the the analog service contour:	e area outside
Analog Population Losing Service	82
Population Gaining Digital Service	1,233
Net Gain	1 151

#### TV Station KNPB · Analog Channel 5, DTV Channel 15 · Reno, NV

### **Expected Change In Coverage: Licensed Operation**

Licensed (solid): 32.3 kW ERP at 149 m HAAT, Network: PBS vs. Analog (dashed): 4.61 kW ERP at 145 m HAAT, Network: PBS





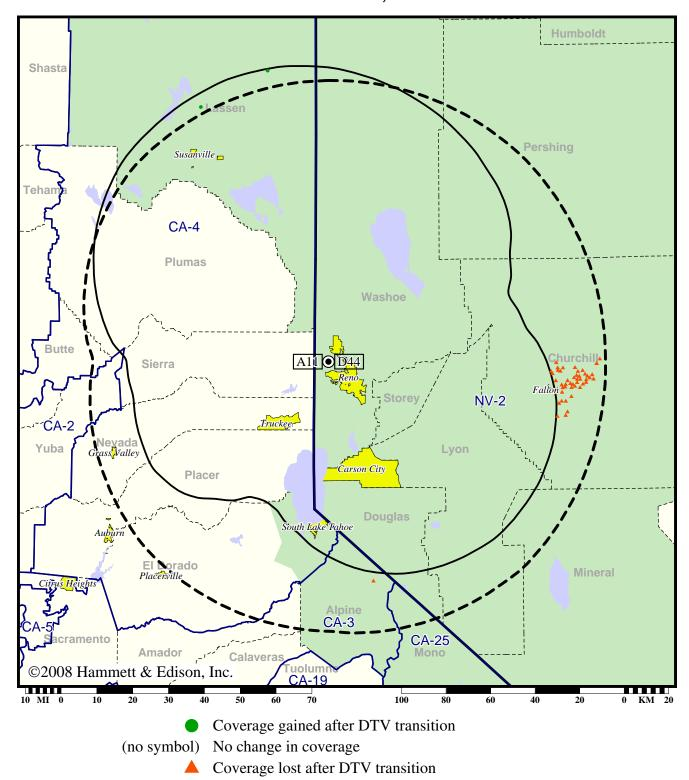
# KNPB

Population Receiving Analog Service	400,841
Population Receiving Digital Service	349,835
Analog Population Losing Service	54,427
Population Gaining Digital Service	3,421
Net Gain	51,006

#### Station KRXI-TV • Analog Channel 11, DTV Channel 44 • Reno, NV

### **Expected Change In Coverage: Licensed Operation**

Licensed (solid): 1000 kW ERP at 836 m HAAT, Network: Fox vs. Analog (dashed): 178 kW ERP at 854 m HAAT, Network: Fox



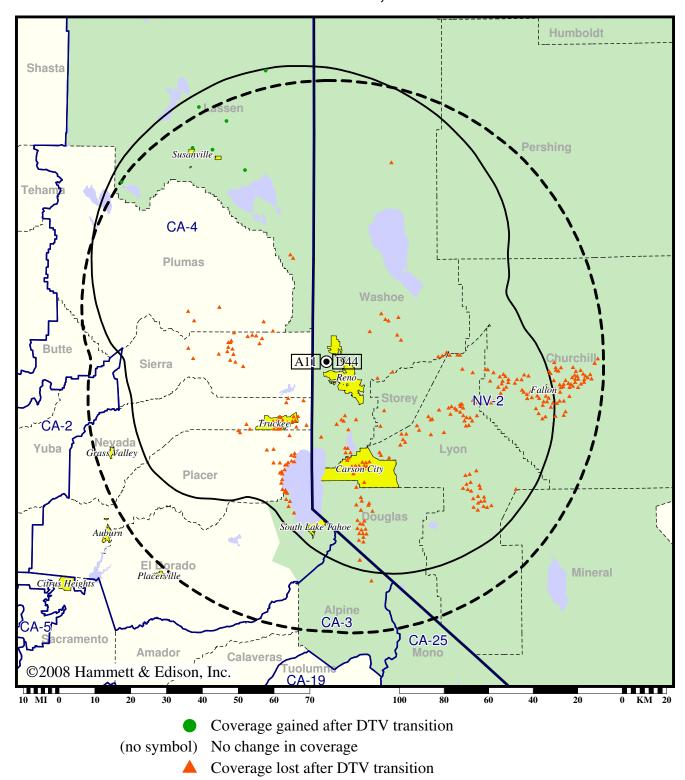
## KRXI-TV

Population Receiving Analog Service	462,654
Population Receiving Digital Service	381,249
The following statistics pertain only to the analog service contour:	e area outside
Analog Population Losing Service	2,420
Population Gaining Digital Service	15
Net Gain	-2.405

#### Station KRXI-TV • Analog Channel 11, DTV Channel 44 • Reno, NV

### **Expected Change In Coverage: Licensed Operation**

Licensed (solid): 1000 kW ERP at 836 m HAAT, Network: Fox vs. Analog (dashed): 178 kW ERP at 854 m HAAT, Network: Fox



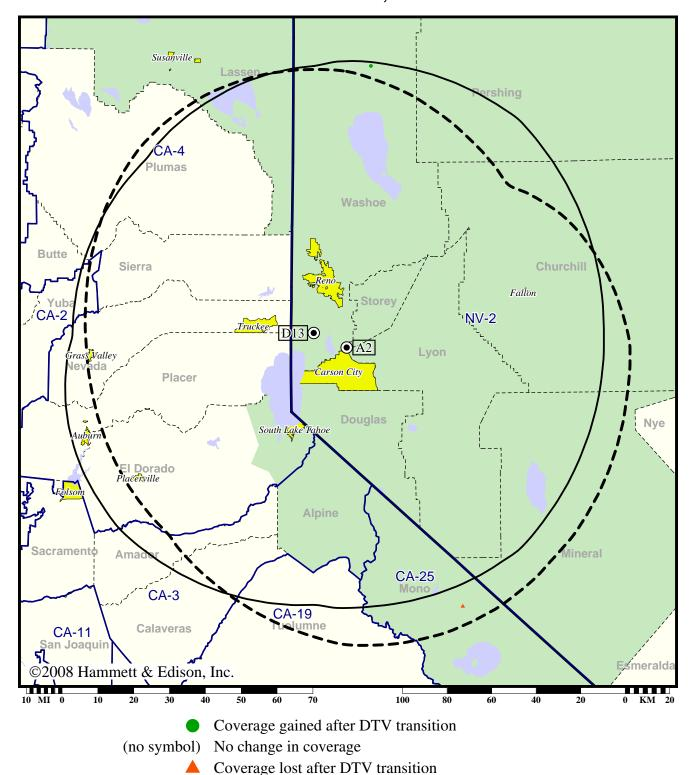
## KRXI-TV

Population Receiving Analog Service	462,654
Population Receiving Digital Service	381,249
The following statistics pertain only to the analog service contour:	e area outside
Analog Population Losing Service	2,420
Population Gaining Digital Service	15
Net Gain	-2.405

#### TV Station KTVN • Analog Channel 2, DTV Channel 13 • Reno, NV

### **Expected Change In Coverage: Licensed Operation**

Licensed (solid): 16.1 kW ERP at 876 m HAAT, Network: CBS vs. Analog (dashed): 89.1 kW ERP at 656 m HAAT, Network: CBS

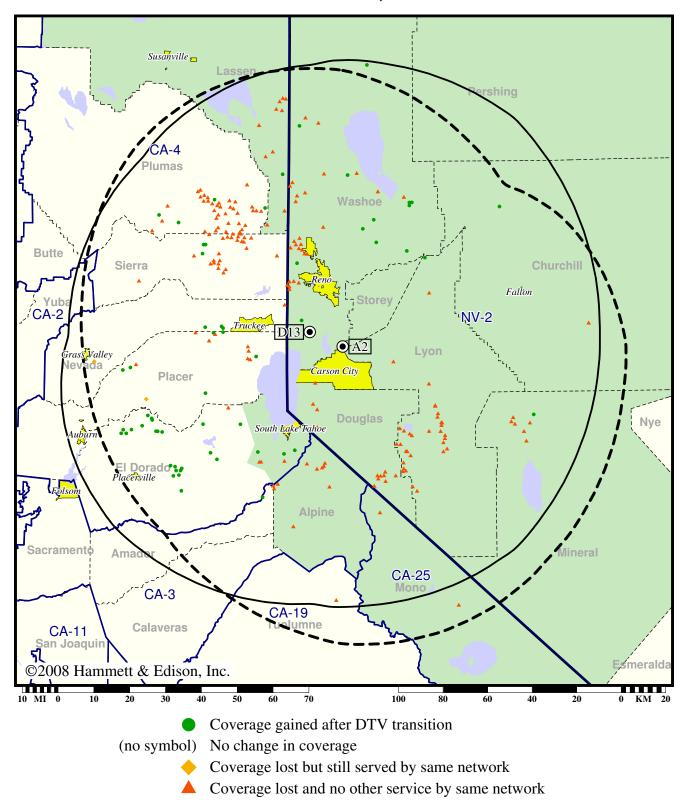


## KTVN

Population Receiving Analog Service	562,414
Population Receiving Digital Service	552,266
The following statistics pertain only to the analog service contour:	e area outside
Analog Population Losing Service	8
Population Gaining Digital Service	88
Net Gain	80

### **Expected Change In Coverage: Licensed Operation**

Licensed (solid): 16.1 kW ERP at 876 m HAAT, Network: CBS vs. Analog (dashed): 89.1 kW ERP at 656 m HAAT, Network: CBS



# KTVN

Population Receiving Analog Service	562,414
Population Receiving Digital Service	552,266
Analog Population Losing Service	17,558
Population Gaining Digital Service	7,410
Net Gain	10,148