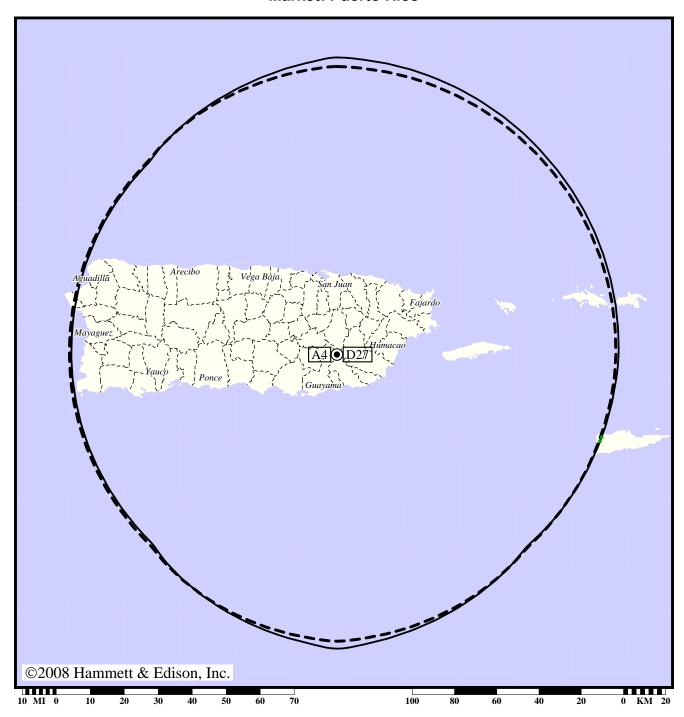
Station WAPA-TV • Analog Channel 4, DTV Channel 27 • San Juan, PR

Expected Change In Coverage: Licensed Operation

Licensed (solid): 1000 kW ERP at 794 m HAAT vs. Analog (dashed): 53.7 kW ERP at 873 m HAAT

Market: Puerto Rico



Coverage gained after DTV transition

(no symbol) No change in coverage

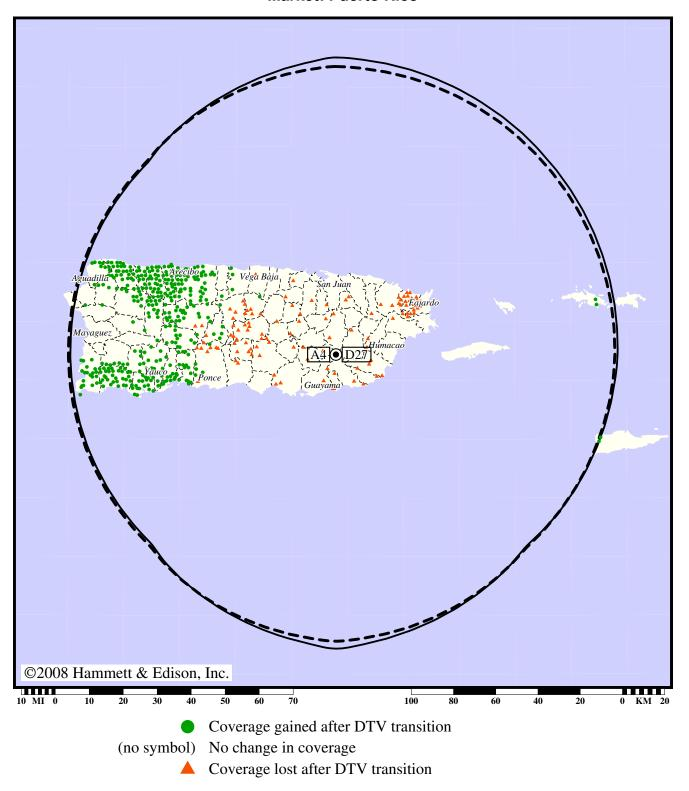
WAPA-TV

Population Receiving Analog Service	2,883,079
Population Receiving Digital Service	3,192,251
The following statistics pertain only to the analog service contour:	e area outside
Analog Population Losing Service	0
Population Gaining Digital Service	98
Not Gain	08

Station WAPA-TV • Analog Channel 4, DTV Channel 27 • San Juan, PR

Expected Change In Coverage: Licensed Operation

Licensed (solid): 1000 kW ERP at 794 m HAAT vs. Analog (dashed): 53.7 kW ERP at 873 m HAAT



WAPA-TV

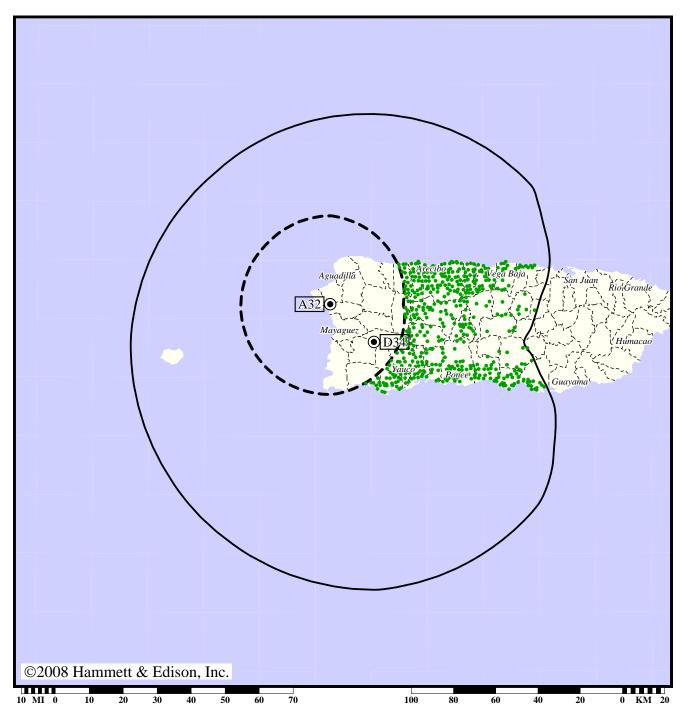
Population Receiving Analog Service	2,883,079
Population Receiving Digital Service	3,192,251
Analog Population Losing Service	120,846
Population Gaining Digital Service	430,018
Net Gain	309.172

TV Station WELU • Analog Channel 32, DTV Channel 34 • Aguadilla, PR

Expected Change In Coverage: Post-Transition Appendix B Facility

Appendix B (solid): 250 kW ERP at 605 m HAAT vs. Analog (dashed): 9.33 kW ERP at 296 m HAAT

Market: Puerto Rico



Coverage gained after DTV transition

(no symbol) No change in coverage

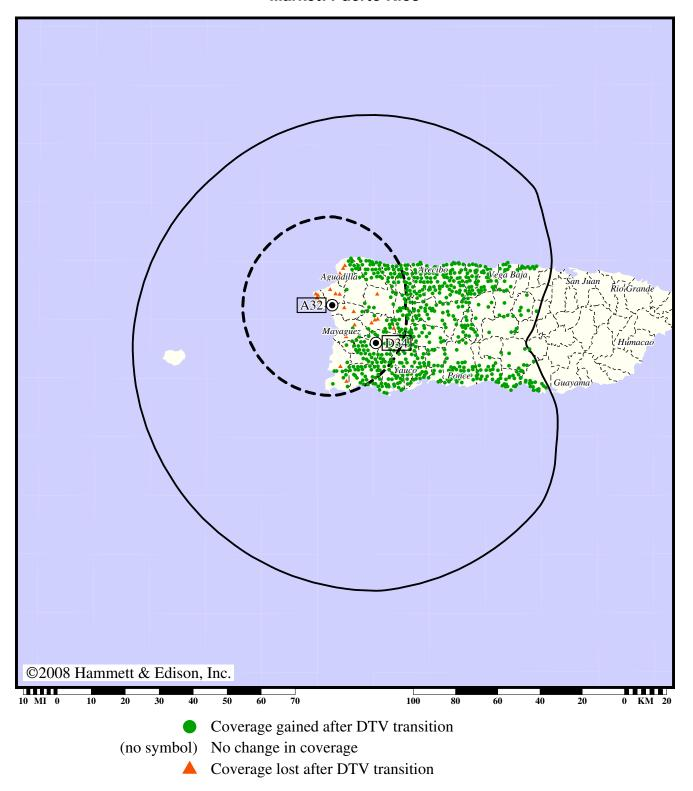
WELU

Population Receiving Analog Service	393,423
Population Receiving Digital Service	1,218,670
The following statistics pertain only to the analog service contour:	e area outside
Analog Population Losing Service	0
Population Gaining Digital Service	669,128
Net Gain	669 128

TV Station WELU • Analog Channel 32, DTV Channel 34 • Aguadilla, PR

Expected Change In Coverage: Post-Transition Appendix B Facility

Appendix B (solid): 250 kW ERP at 605 m HAAT vs. Analog (dashed): 9.33 kW ERP at 296 m HAAT



WELU

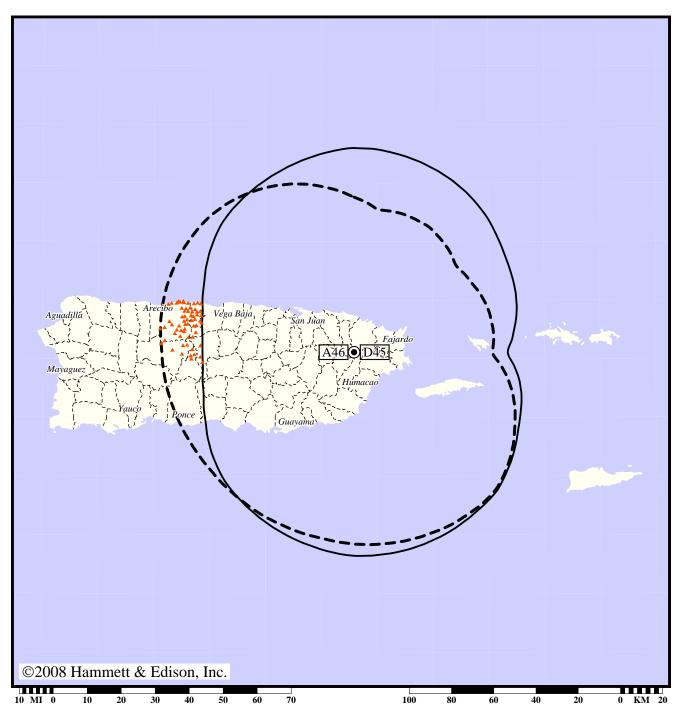
Population Receiving Analog Service	393,423
Population Receiving Digital Service	1,218,670
Analog Population Losing Service	39,591
Population Gaining Digital Service	864,838
Net Gain	825.247

TV Station WIDP • Analog Channel 46, DTV Channel 45 • Guayama, PR

Expected Change In Coverage: Licensed Operation

Licensed (solid): 50.1 kW ERP at 631 m HAAT vs. Analog (dashed): 1480 kW ERP at 631 m HAAT

Market: Puerto Rico



(no symbol) No change in coverage

▲ Coverage lost after DTV transition

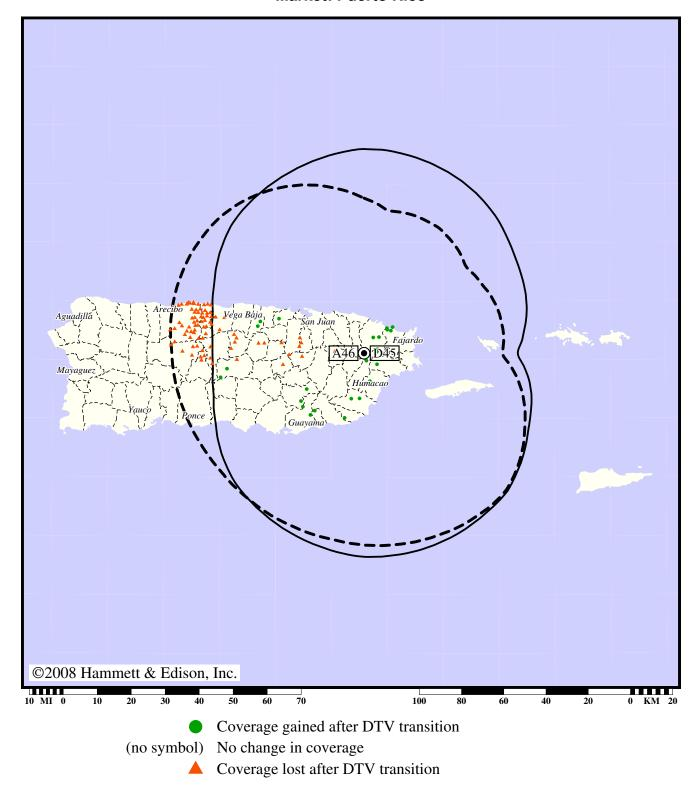
WIDP

Population Receiving Analog Service	2,113,094
Population Receiving Digital Service	2,069,119
The following statistics pertain only to the analog service contour:	ne area outside
Analog Population Losing Service	54,609
Population Gaining Digital Service	0
Net Gain	-54 609

TV Station WIDP • Analog Channel 46, DTV Channel 45 • Guayama, PR

Expected Change In Coverage: Licensed Operation

Licensed (solid): 50.1 kW ERP at 631 m HAAT vs. Analog (dashed): 1480 kW ERP at 631 m HAAT



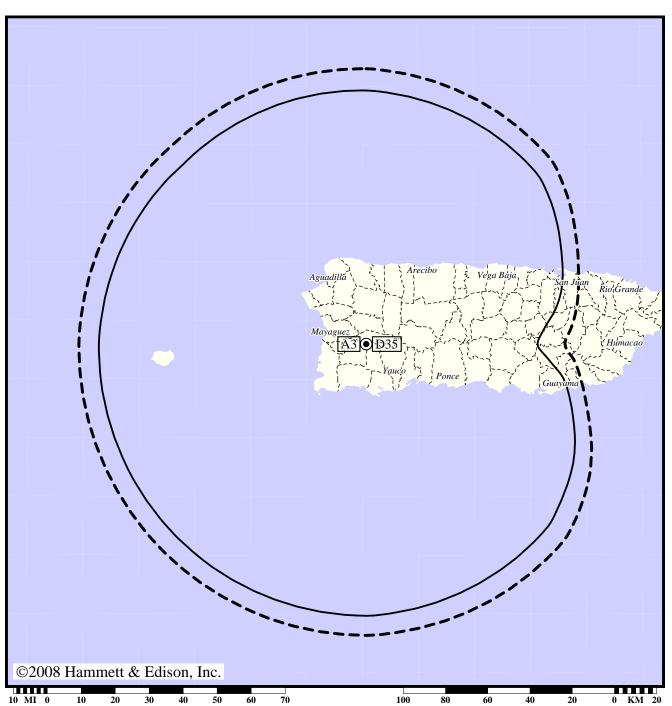
WIDP

Population Receiving Analog Service	2,113,094
Population Receiving Digital Service	2,069,119
Analog Population Losing Service	88,751
Population Gaining Digital Service	44,776
Net Gain	43.975

Station WIPM-TV • Analog Channel 3, DTV Channel 35 • Mayaguez, PR

Expected Change In Coverage: Post-Transition Appendix B Facility

Appendix B (solid): 620 kW ERP at 674 m HAAT, Network: PBS vs. Analog (dashed): 81.3 kW ERP at 691 m HAAT, Network: PBS



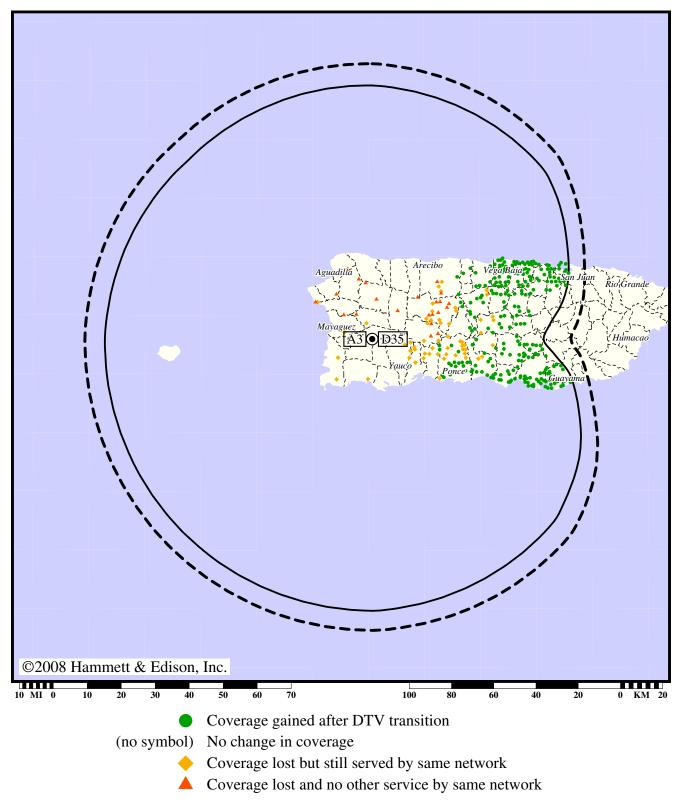
(no symbol) No change in coverage

WIPM-TV

Population Receiving Analog Service	1,233,828
Population Receiving Digital Service	1,711,787
The following statistics pertain only to the the analog service contour:	e area outside
Analog Population Losing Service	
Population Gaining Digital Service	0
Net Gain	0

Expected Change In Coverage: Post-Transition Appendix B Facility

Appendix B (solid): 620 kW ERP at 674 m HAAT, Network: PBS vs. Analog (dashed): 81.3 kW ERP at 691 m HAAT, Network: PBS



WIPM-TV

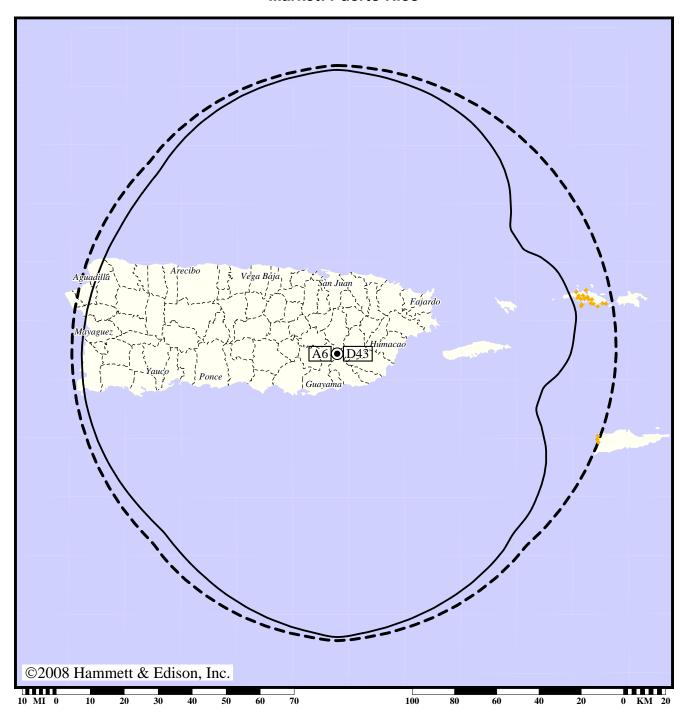
Population Receiving Analog Service	1,233,828
Population Receiving Digital Service	1,711,787
Analog Population Losing Service	56,782
Population Gaining Digital Service	534,741
Net Gain	477.959

Station WIPR-TV • Analog Channel 6, DTV Channel 43 • San Juan, PR

Expected Change In Coverage: Granted Construction Permit

CP (solid): 1000 kW ERP at 776 m HAAT, Network: PBS vs. Analog (dashed): 58.9 kW ERP at 825 m HAAT, Network: PBS

Market: Puerto Rico



(no symbol) No change in coverage

Coverage lost but still served by same network

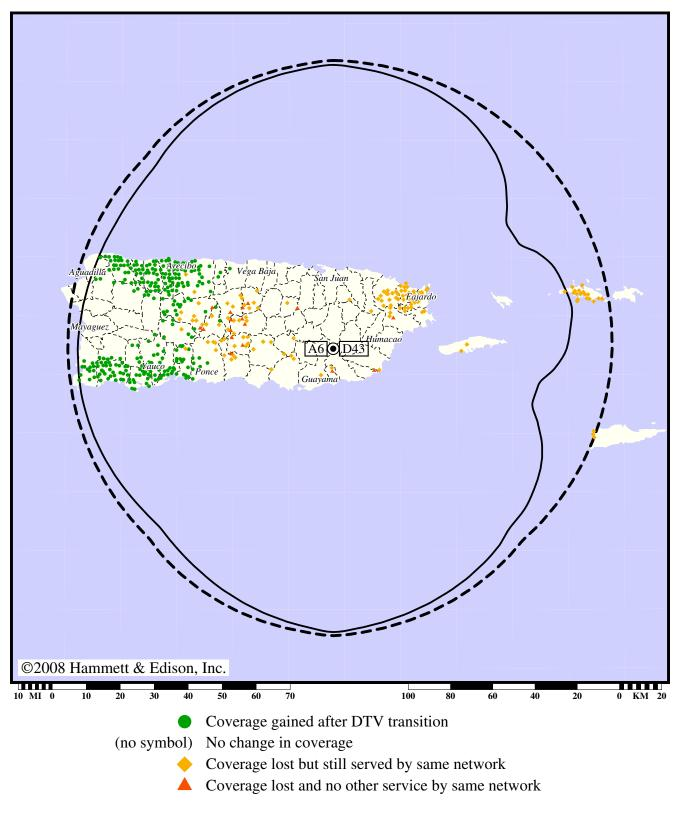
WIPR-TV

Population Receiving Analog Service	2,892,007
Population Receiving Digital Service	3,067,657
The following statistics pertain only to the analog service contour:	ne area outside
Analog Population Losing Service	30,734
Population Gaining Digital Service	0
Net Gain	-30 734

Station WIPR-TV • Analog Channel 6, DTV Channel 43 • San Juan, PR

Expected Change In Coverage: Granted Construction Permit

CP (solid): 1000 kW ERP at 776 m HAAT, Network: PBS vs. Analog (dashed): 58.9 kW ERP at 825 m HAAT, Network: PBS



WIPR-TV

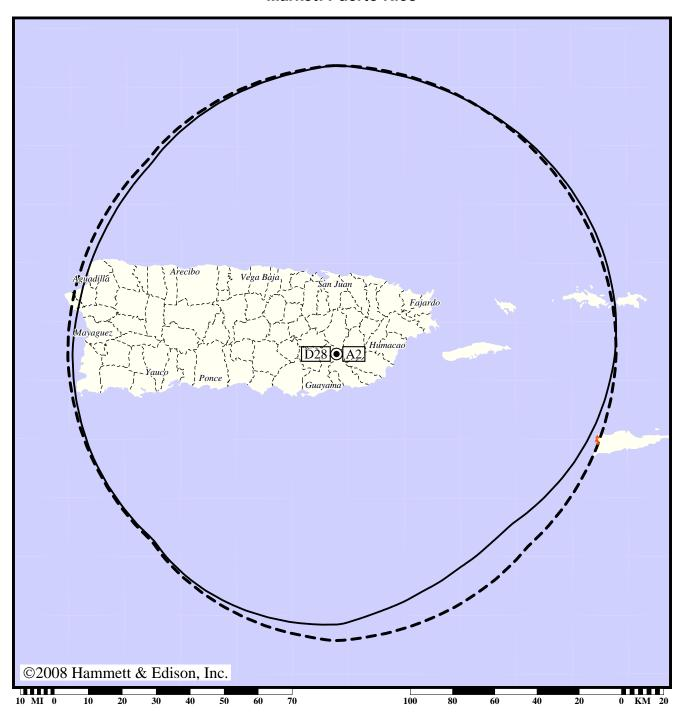
Population Receiving Analog Service	2,892,007
Population Receiving Digital Service	3,067,657
Analog Population Losing Service	152,325
Population Gaining Digital Service	327,975
Net Gain	175,650

Station WKAQ-TV • Analog Channel 2, DTV Channel 28 • San Juan, PR

Expected Change In Coverage: Licensed Operation

Licensed (solid): 924 kW ERP at 826 m HAAT vs. Analog (dashed): 55.0 kW ERP at 861 m HAAT

Market: Puerto Rico



(no symbol) No change in coverage

Coverage lost after DTV transition

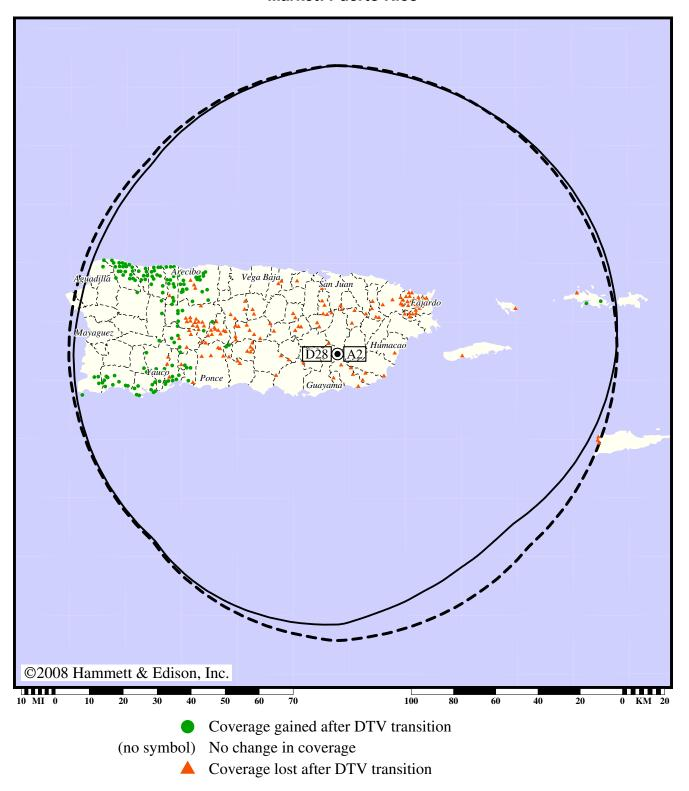
WKAQ-TV

Population Receiving Analog Service	3,011,746
Population Receiving Digital Service	3,006,072
The following statistics pertain only to the analog service contour:	e area outside
Analog Population Losing Service	175
Population Gaining Digital Service	0
Net Gain	_175

Station WKAQ-TV • Analog Channel 2, DTV Channel 28 • San Juan, PR

Expected Change In Coverage: Licensed Operation

Licensed (solid): 924 kW ERP at 826 m HAAT vs. Analog (dashed): 55.0 kW ERP at 861 m HAAT



WKAQ-TV

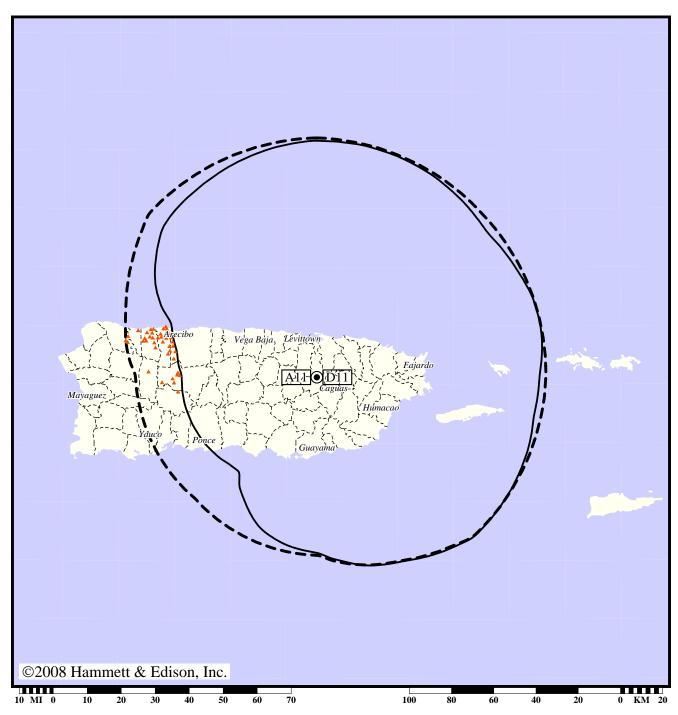
Population Receiving Analog Service	3,011,746
Population Receiving Digital Service	3,006,072
Analog Population Losing Service	156,674
Population Gaining Digital Service	151,000
Net Gain	5.674

TV Station WLII • Analog Channel 11, DTV Channel 11 • Caguas, PR

Expected Change In Coverage: Granted Construction Permit

CP (solid): 18.0 kW ERP at 355 m HAAT vs. Analog (dashed): 316 kW ERP at 355 m HAAT

Market: Puerto Rico



(no symbol) No change in coverage

▲ Coverage lost after DTV transition

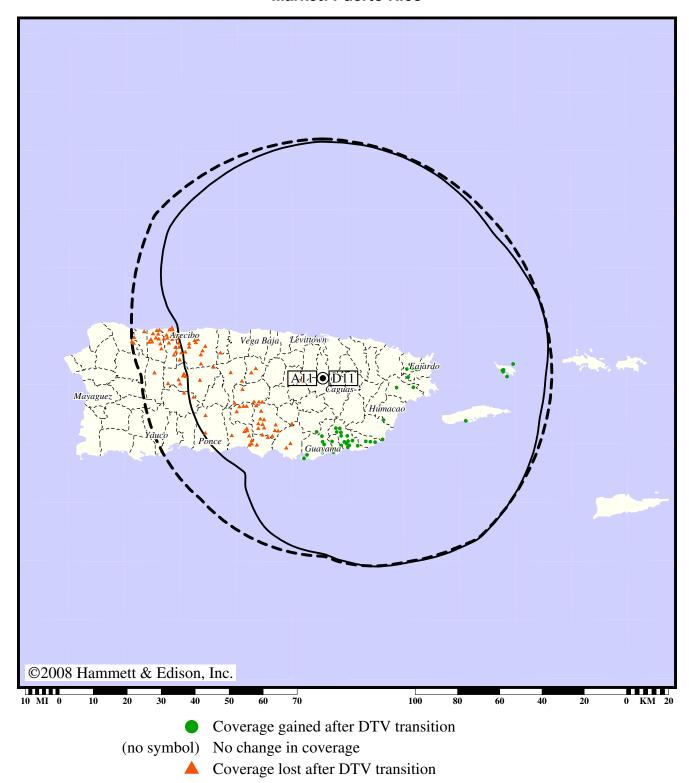
WLII

Population Receiving Analog Service	2,521,880
Population Receiving Digital Service	2,486,718
The following statistics pertain only to the analog service contour:	ne area outside
Analog Population Losing Service	54,696
Population Gaining Digital Service	0
Net Gain	

TV Station WLII • Analog Channel 11, DTV Channel 11 • Caguas, PR

Expected Change In Coverage: Granted Construction Permit

CP (solid): 18.0 kW ERP at 355 m HAAT vs. Analog (dashed): 316 kW ERP at 355 m HAAT



WLII

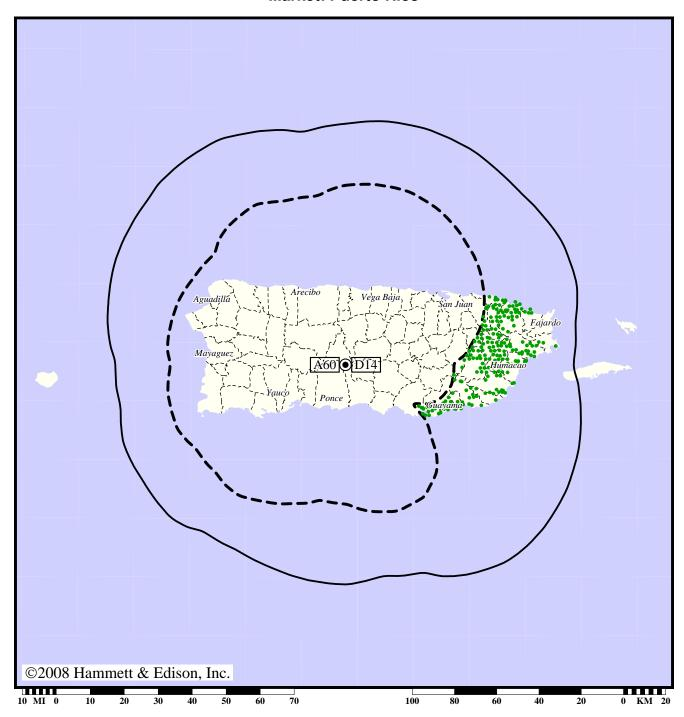
Population Receiving Analog Service	2,521,880
Population Receiving Digital Service	2,486,718
Analog Population Losing Service	94,263
Population Gaining Digital Service	59,101
Net Gain	35,162

TV Station WMEI · Analog Channel 60, DTV Channel 14 · Arecibo, PR

Expected Change In Coverage: Granted Construction Permit

CP (solid): 315 kW ERP at 833 m HAAT vs. Analog (dashed): 1000 kW ERP at 833 m HAAT

Market: Puerto Rico



Coverage gained after DTV transition

(no symbol) No change in coverage

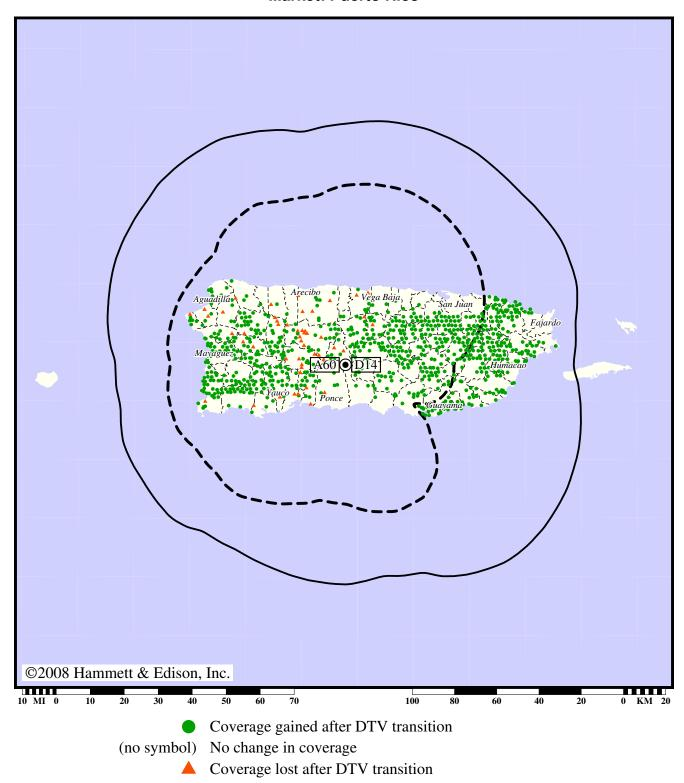
WMEI

Population Receiving Analog Service	1,982,923
Population Receiving Digital Service	3,242,775
The following statistics pertain only to the analog service contour:	he area outside
Analog Population Losing Service	0
Population Gaining Digital Service	363,480
Net Gain	363 480

TV Station WMEI · Analog Channel 60, DTV Channel 14 · Arecibo, PR

Expected Change In Coverage: Granted Construction Permit

CP (solid): 315 kW ERP at 833 m HAAT vs. Analog (dashed): 1000 kW ERP at 833 m HAAT



WMEI

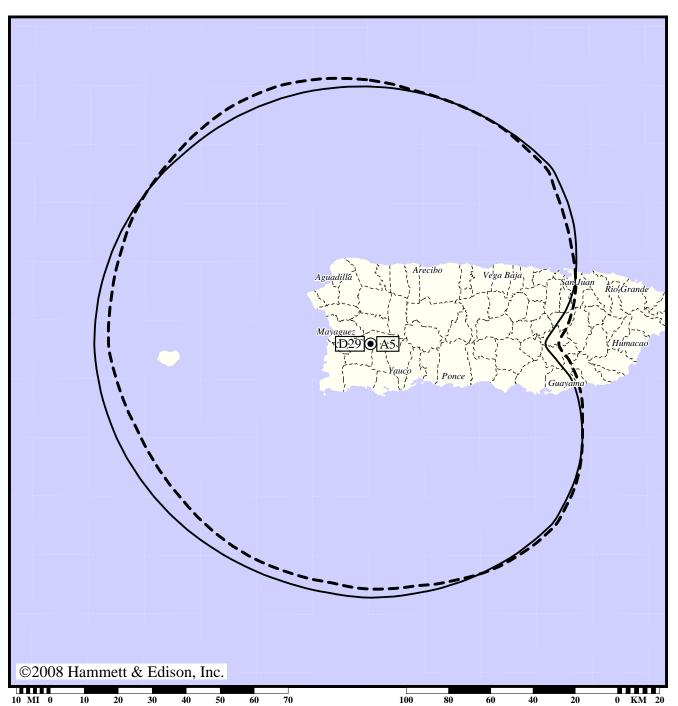
Population Receiving Analog Service	1,982,923
Population Receiving Digital Service	3,242,775
Analog Population Losing Service	40,778
Population Gaining Digital Service	1,300,630
Net Gain	1.259.852

Station WORA-TV • Analog Channel 5, DTV Channel 29 • Mayaguez, PR

Expected Change In Coverage: Granted Construction Permit

CP (solid): 1000 kW ERP at 634 m HAAT vs. Analog (dashed): 100 kW ERP at 610 m HAAT

Market: Puerto Rico



(no symbol) No change in coverage

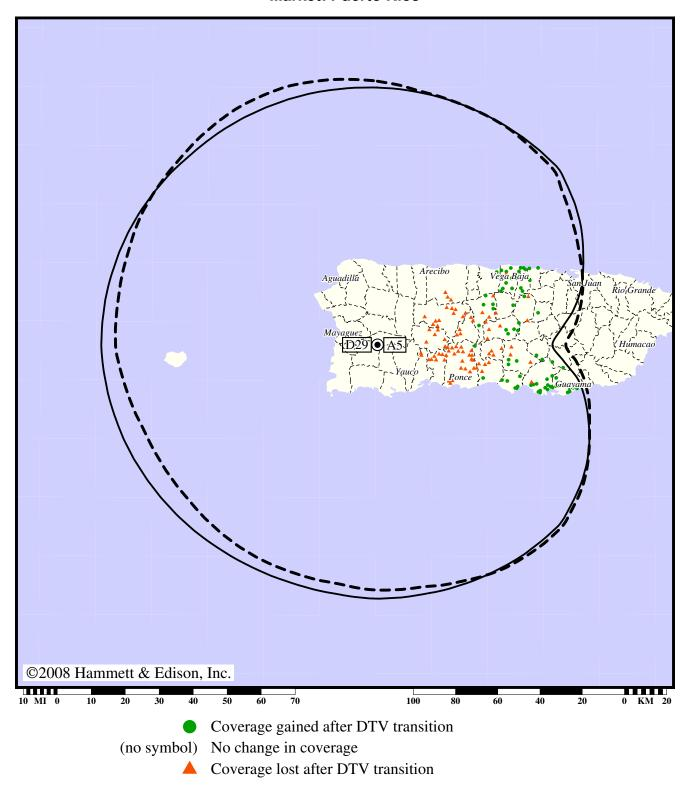
WORA-TV

Population Receiving Analog Service	1,360,951
Population Receiving Digital Service	1,378,671
The following statistics pertain only to the the analog service contour:	area outside
Analog Population Losing Service	0
Population Gaining Digital Service	0
Net Gain	0

Station WORA-TV • Analog Channel 5, DTV Channel 29 • Mayaguez, PR

Expected Change In Coverage: Granted Construction Permit

CP (solid): 1000 kW ERP at 634 m HAAT vs. Analog (dashed): 100 kW ERP at 610 m HAAT



WORA-TV

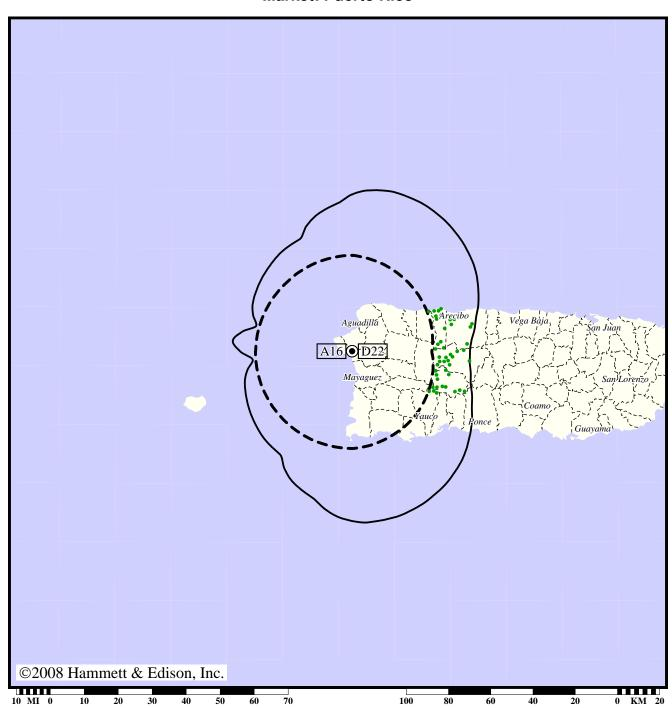
Population Receiving Analog Service	1,360,951
Population Receiving Digital Service	1,378,671
Analog Population Losing Service	66,206
Population Gaining Digital Service	83,926
Net Gain	17,720

TV Station WOST • Analog Channel 16, DTV Channel 22 • Mayaguez, PR

Expected Change In Coverage: Granted Construction Permit

CP (solid): 50.0 kW ERP at 327 m HAAT vs. Analog (dashed): 9.55 kW ERP at 338 m HAAT

Market: Puerto Rico



Coverage gained after DTV transition

(no symbol) No change in coverage

WOST

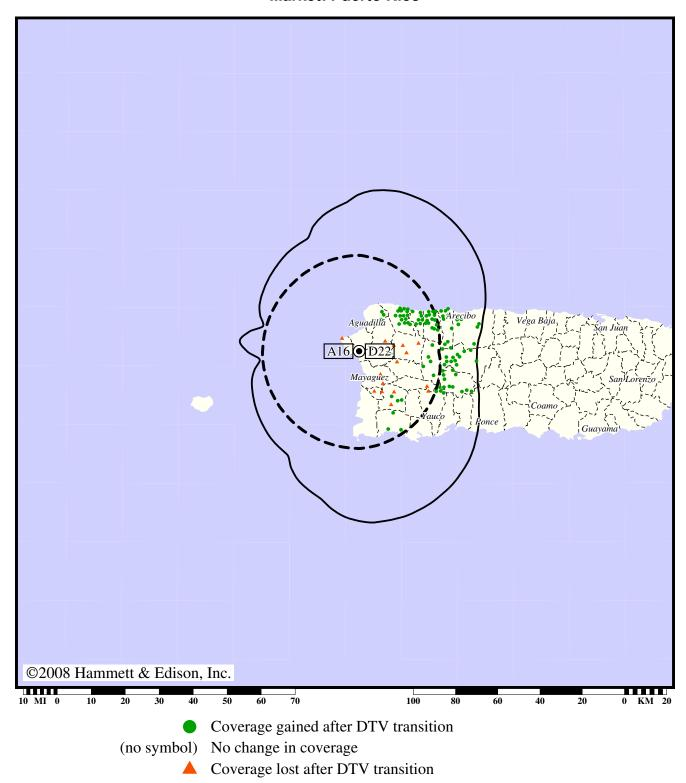
Population Receiving Analog Service	449,403
Population Receiving Digital Service	530,291
The following statistics pertain only to the the analog service contour:	e area outside
Analog Population Losing Service	0
Population Gaining Digital Service	43,357
Net Gain	43 357

TV Station WOST • Analog Channel 16, DTV Channel 22 • Mayaguez, PR

Expected Change In Coverage: Granted Construction Permit

CP (solid): 50.0 kW ERP at 327 m HAAT vs. Analog (dashed): 9.55 kW ERP at 338 m HAAT

Market: Puerto Rico



WOST

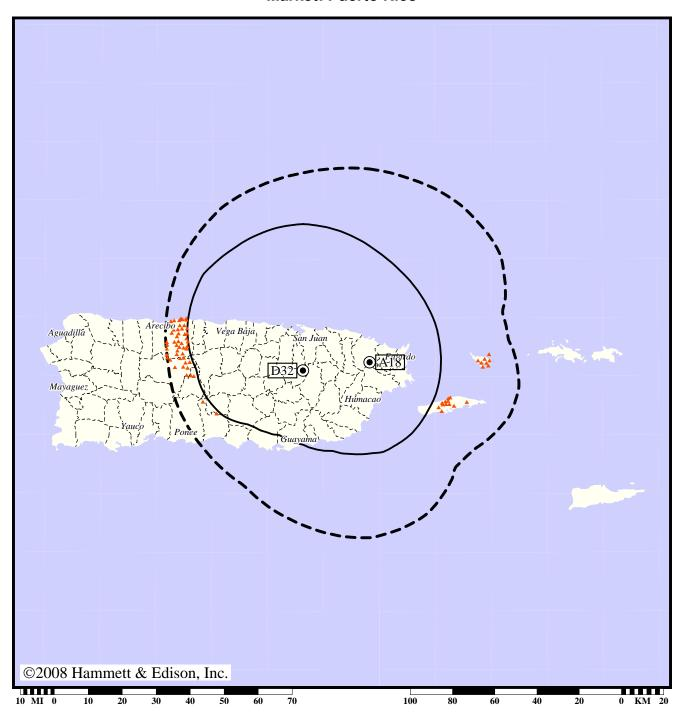
Population Receiving Analog Service	449,403
Population Receiving Digital Service	530,291
Analog Population Losing Service	24,965
Population Gaining Digital Service	105,853
Net Gain	80,888

TV Station WTCV • Analog Channel 18, DTV Channel 32 • San Juan, PR

Expected Change In Coverage: Licensed Operation

Licensed (solid): 3.90 kW ERP at 290 m HAAT vs. Analog (dashed): 759 kW ERP at 847 m HAAT

Market: Puerto Rico



(no symbol) No change in coverage

▲ Coverage lost after DTV transition

WTCV

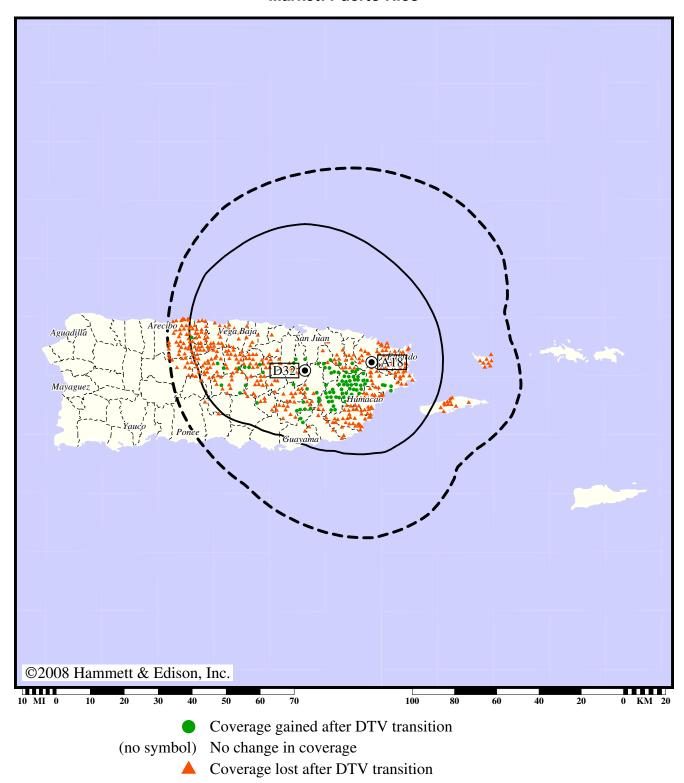
Population Receiving Analog Service	2,179,301
Population Receiving Digital Service	1,799,238
The following statistics pertain only to the analog service contour:	ne area outside
Analog Population Losing Service	47,982
Population Gaining Digital Service	0
Net Gain	-47 982

TV Station WTCV • Analog Channel 18, DTV Channel 32 • San Juan, PR

Expected Change In Coverage: Licensed Operation

Licensed (solid): 3.90 kW ERP at 290 m HAAT vs. Analog (dashed): 759 kW ERP at 847 m HAAT

Market: Puerto Rico



WTCV

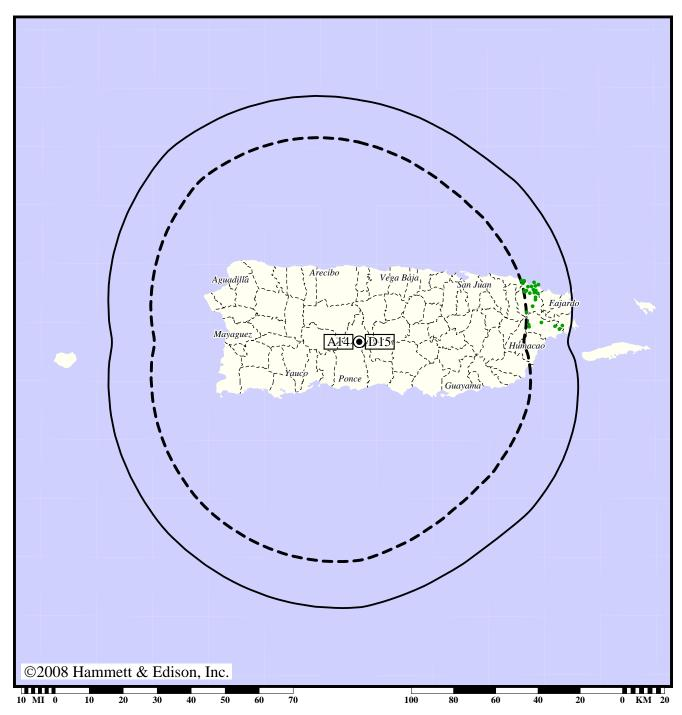
Population Receiving Analog Service	2,179,301
Population Receiving Digital Service	1,799,238
Analog Population Losing Service	521,289
Population Gaining Digital Service	141,226
Net Gain	380.063

TV Station WTIN • Analog Channel 14, DTV Channel 15 • Ponce, PR

Expected Change In Coverage: Post-Transition Appendix B Facility

Appendix B (solid): 380 kW ERP at 839 m HAAT vs. Analog (dashed): 1070 kW ERP at 861 m HAAT

Market: Puerto Rico



Coverage gained after DTV transition

(no symbol) No change in coverage

WTIN

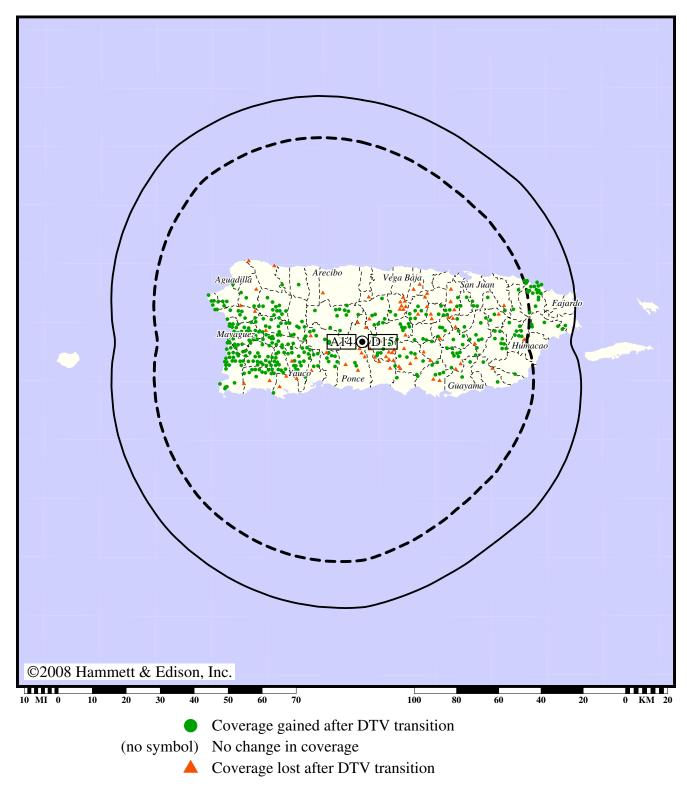
Population Receiving Analog Service	2,529,486
Population Receiving Digital Service	2,913,027
The following statistics pertain only to the analog service contour:	ne area outside
Analog Population Losing Service	0
Population Gaining Digital Service	39,054
Net Gain	39.054

TV Station WTIN • Analog Channel 14, DTV Channel 15 • Ponce, PR

Expected Change In Coverage: Post-Transition Appendix B Facility

Appendix B (solid): 380 kW ERP at 839 m HAAT vs. Analog (dashed): 1070 kW ERP at 861 m HAAT

Market: Puerto Rico



WTIN

Population Receiving Analog Service	2,529,486
Population Receiving Digital Service	2,913,027
Analog Population Losing Service	104,250
Population Gaining Digital Service	487,791
Net Gain	383.541