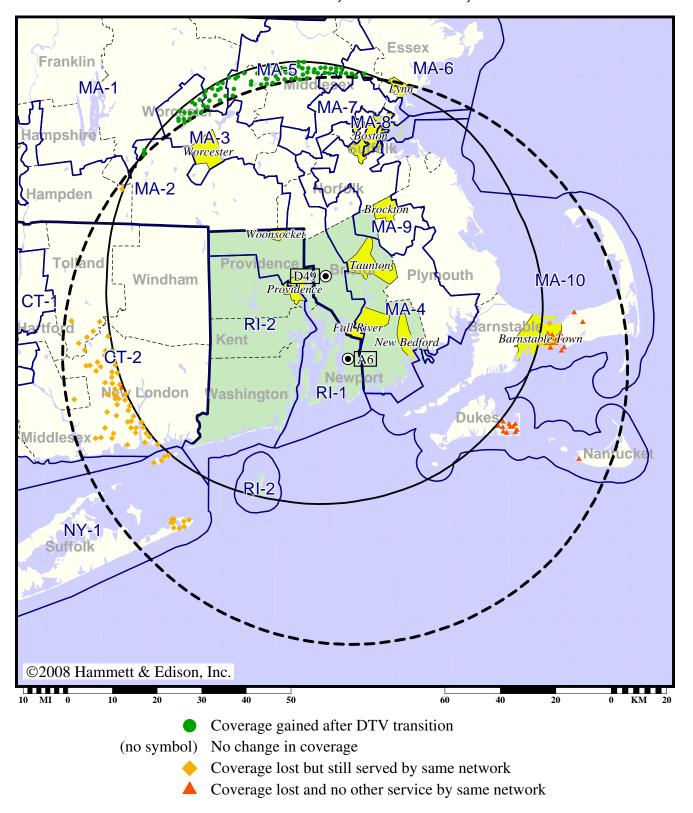
Station WLNE-TV • Analog Channel 6, DTV Channel 49 • New Bedford, MA

Expected Change In Coverage: Licensed Operation

Licensed (solid): 350 kW ERP at 284 m HAAT, Network: ABC vs. Analog (dashed): 100 kW ERP at 283 m HAAT, Network: ABC

Market: Providence, RI-New Bedford, MA



WLNE-TV

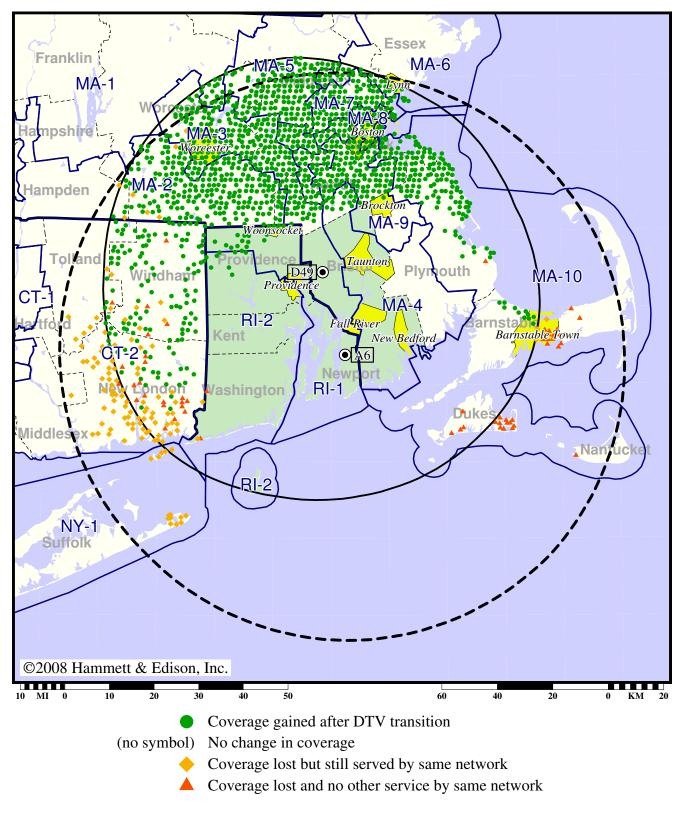
Population Receiving Analog Service	2,286,459
Population Receiving Digital Service	5,330,474
The following statistics pertain only to the analog service contour:	ne area outside
Analog Population Losing Service	88,054
Population Gaining Digital Service	68,385
Net Gain	-10 660

Station WLNE-TV • Analog Channel 6, DTV Channel 49 • New Bedford, MA

Expected Change In Coverage: Licensed Operation

Licensed (solid): 350 kW ERP at 284 m HAAT, Network: ABC vs. Analog (dashed): 100 kW ERP at 283 m HAAT, Network: ABC

Market: Providence, RI-New Bedford, MA



WLNE-TV

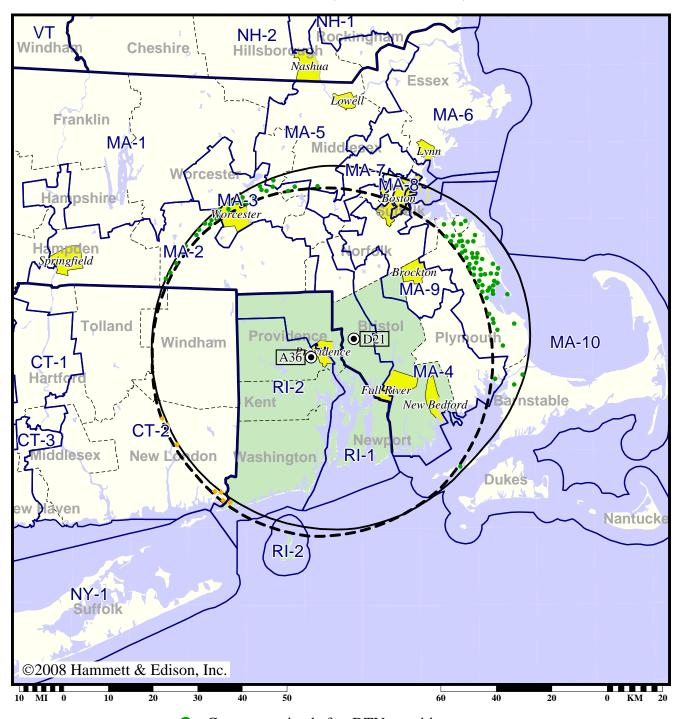
Population Receiving Analog Service	2,286,459	
Population Receiving Digital Service	5,330,474	
Analog Population Losing Service	126,560	
Population Gaining Digital Service	3,170,575	
Net Gain	3.044.015	

Station WSBE-TV • Analog Channel 36, DTV Channel 21 • Providence, RI

Expected Change In Coverage: Licensed Operation

Licensed (solid): 50.0 kW ERP at 268 m HAAT, Network: PBS vs. Analog (dashed): 1230 kW ERP at 182 m HAAT, Network: PBS

Market: Providence, RI-New Bedford, MA



Coverage gained after DTV transition

(no symbol) No change in coverage

Coverage lost but still served by same network

WSBE-TV

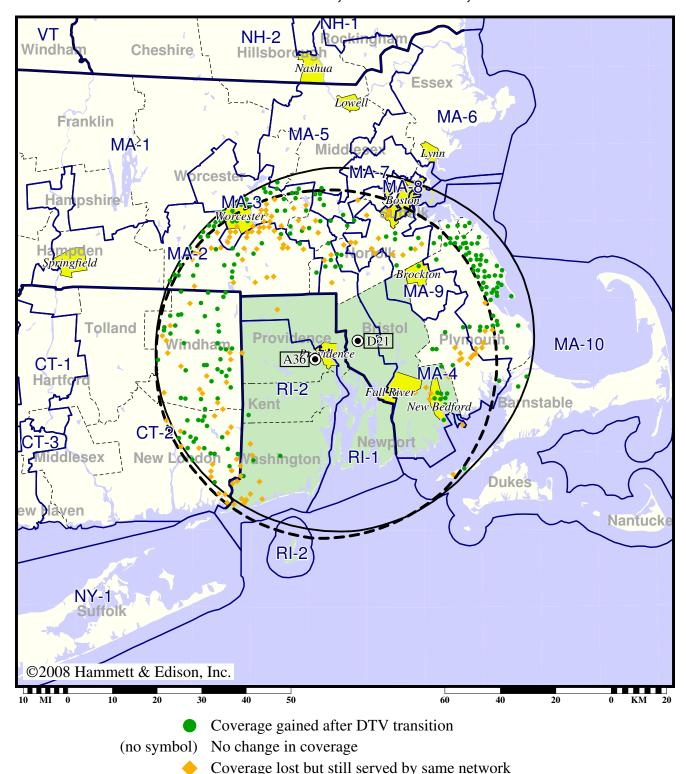
Population Receiving Analog Service	2,520,454
Population Receiving Digital Service	2,663,418
The following statistics pertain only to the analog service contour:	ne area outside
Analog Population Losing Service	4,128
Population Gaining Digital Service	107,466
Net Gain	103 338

Station WSBE-TV • Analog Channel 36, DTV Channel 21 • Providence, RI

Expected Change In Coverage: Licensed Operation

Licensed (solid): 50.0 kW ERP at 268 m HAAT, Network: PBS vs. Analog (dashed): 1230 kW ERP at 182 m HAAT, Network: PBS

Market: Providence, RI-New Bedford, MA



WSBE-TV

Population Receiving Analog Service	2,520,454
Population Receiving Digital Service	2,663,418
Analog Population Losing Service	159,708
Population Gaining Digital Service	302,672
Net Gain	142,964