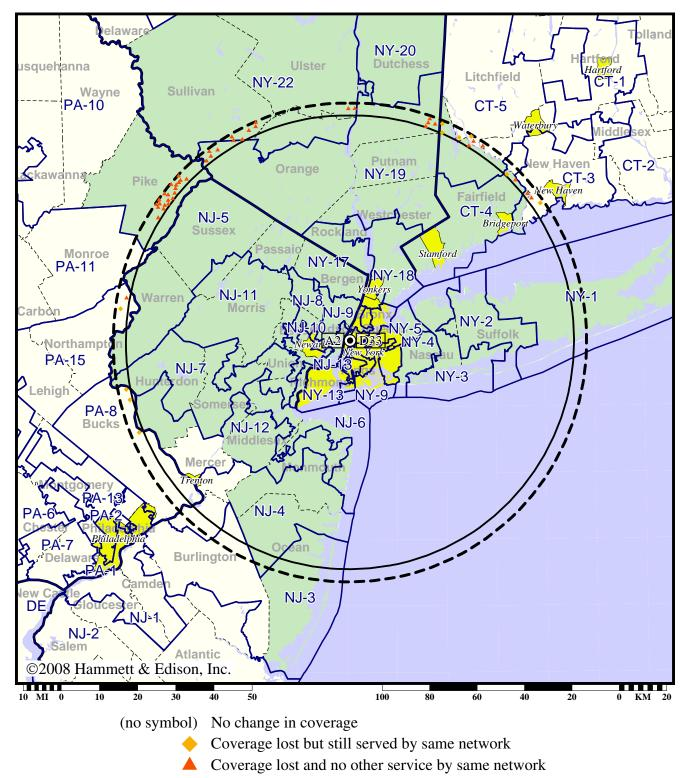
Expected Change In Coverage: Granted Construction Permit

# CP (solid): 284 kW ERP at 397 m HAAT, Network: CBS vs. Analog (dashed): 45.0 kW ERP at 389 m HAAT, Network: CBS



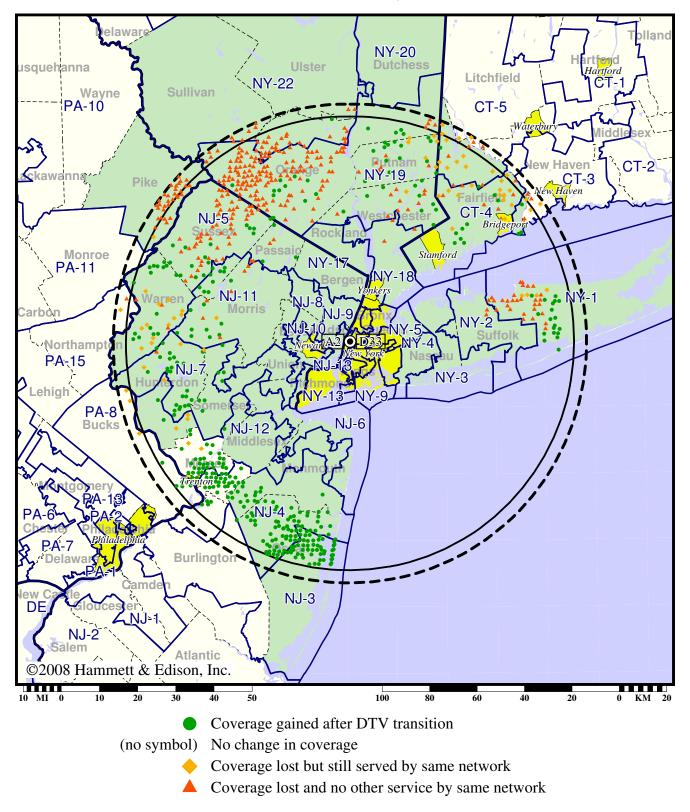
#### WCBS-TV

Population Receiving Analog Service	18,218,121
Population Receiving Digital Service	18,389,952

Analog Population Losing Service	24,613
Population Gaining Digital Service	0
Net Gain	24,613

**Expected Change In Coverage: Granted Construction Permit** 

# CP (solid): 284 kW ERP at 397 m HAAT, Network: CBS vs. Analog (dashed): 45.0 kW ERP at 389 m HAAT, Network: CBS

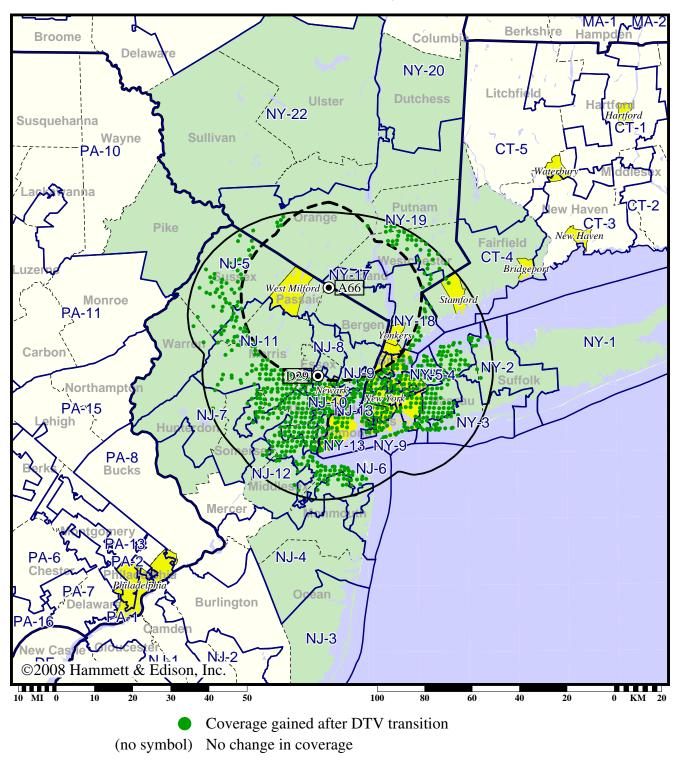


### WCBS-TV

Population Receiving Analog Service	
Population Receiving Digital Service	
Analog Population Losing Service	
Population Gaining Digital Service	
Net Gain	

#### **Expected Change In Coverage: Licensed Operation**

# Licensed (solid): 200 kW ERP at 167 m HAAT vs. Analog (dashed): 24.0 kW ERP at 217 m HAAT



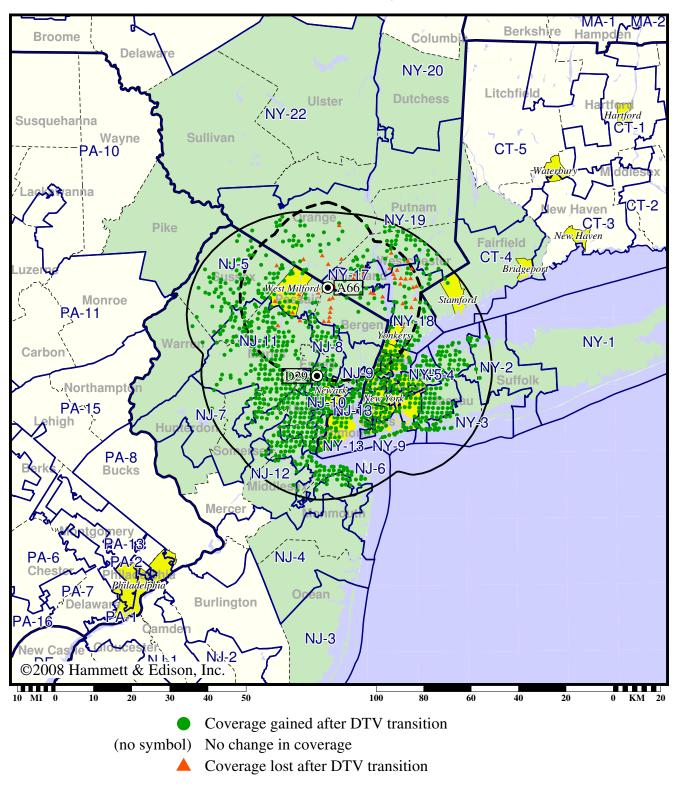
#### WFME-TV

Population Receiving Analog Service	1,881,252
Population Receiving Digital Service	13,179,860

Analog Population Losing Service	0
Population Gaining Digital Service	
Net Gain	9,203,022

#### **Expected Change In Coverage: Licensed Operation**

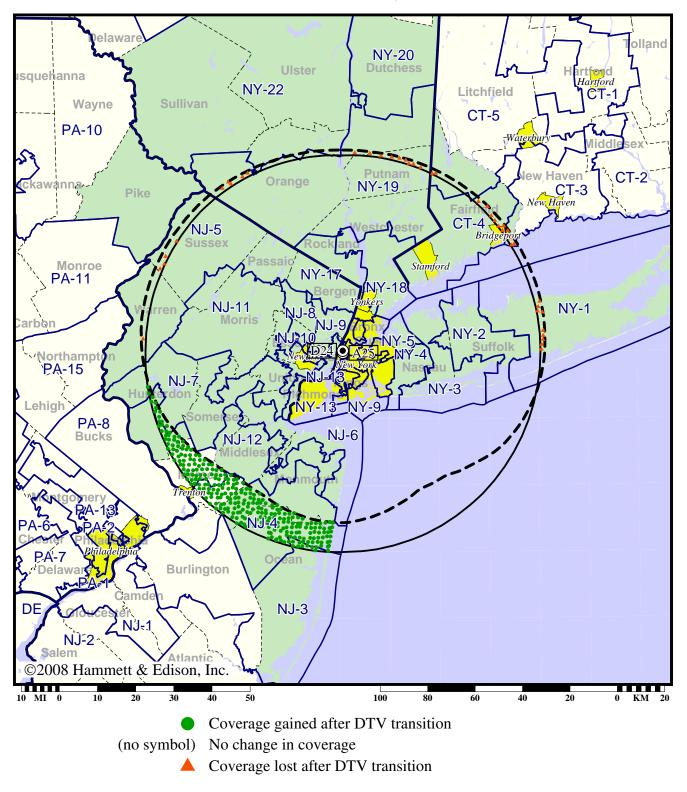
# Licensed (solid): 200 kW ERP at 167 m HAAT vs. Analog (dashed): 24.0 kW ERP at 217 m HAAT



### WFME-TV

Population Receiving Analog Service	1,881,252
Population Receiving Digital Service	13,179,860
Analog Population Losing Service	
Population Gaining Digital Service	11,389,527
Net Gain	11,298,608

# Appendix B (solid): 151 kW ERP at 310 m HAAT vs. Analog (dashed): 2450 kW ERP at 395 m HAAT

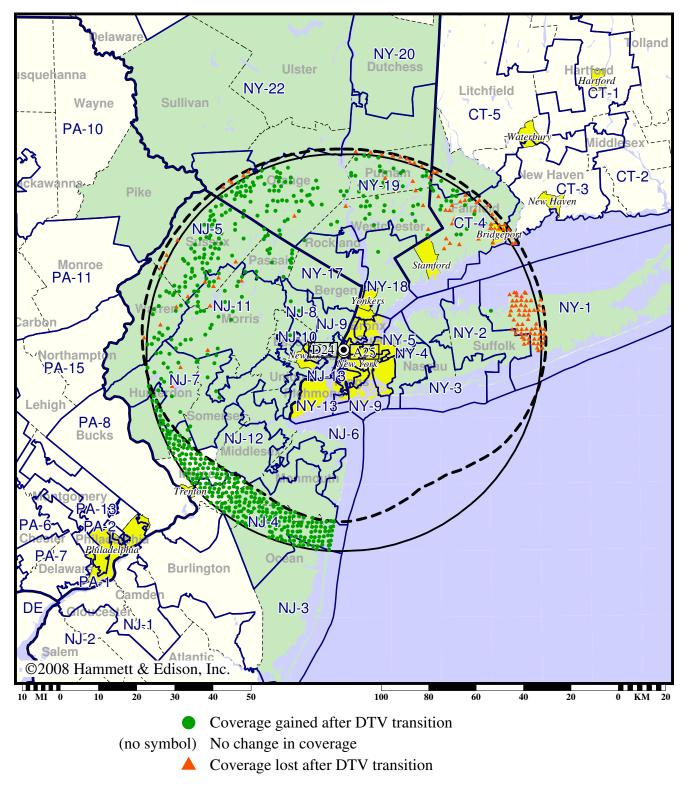


#### WNYE-TV

Population Receiving	Analog Service	17,708,062
Population Receiving	Digital Service	17,966,672

Analog Population Losing Service	111,401
Population Gaining Digital Service	423,290
Net Gain	311,889

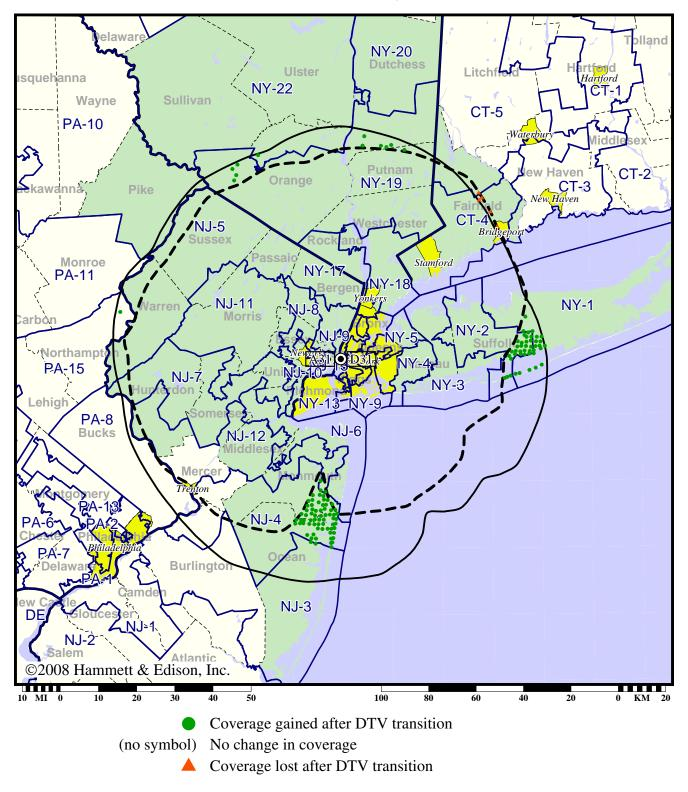
## Appendix B (solid): 151 kW ERP at 310 m HAAT vs. Analog (dashed): 2450 kW ERP at 395 m HAAT



### WNYE-TV

Population Receiving Analog Service	17,708,062
Population Receiving Digital Service	17,966,672
Analog Population Losing Service	
Population Gaining Digital Service	
Net Gain	

## Appendix B (solid): 225 kW ERP at 458 m HAAT vs. Analog (dashed): 2820 kW ERP at 475 m HAAT

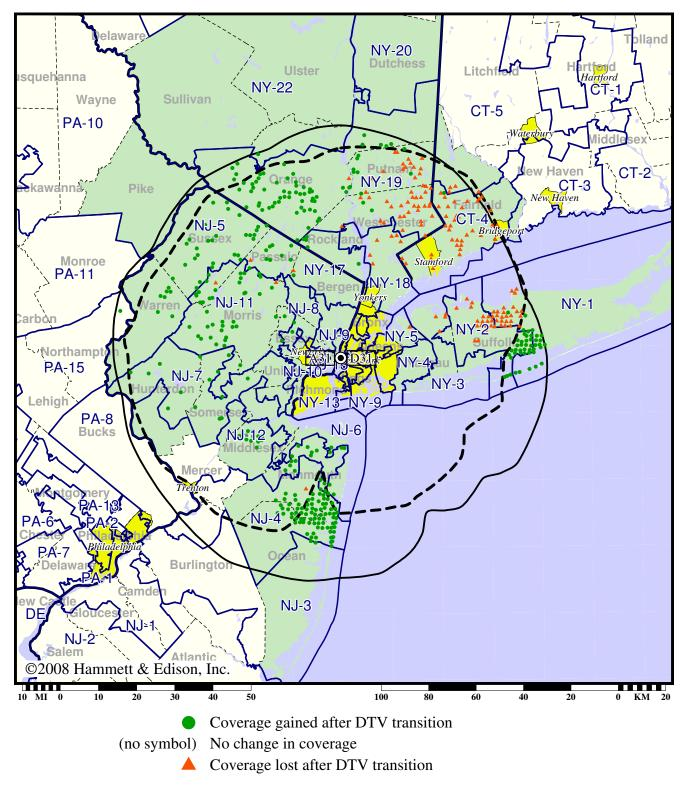


### WPXN-TV

Population Receiving Analog Service	.16,770,876
Population Receiving Digital Service	.16,935,837

Analog Population Losing Service	34,679
Population Gaining Digital Service	
Net Gain	263,389

# Appendix B (solid): 225 kW ERP at 458 m HAAT vs. Analog (dashed): 2820 kW ERP at 475 m HAAT



### WPXN-TV

16,770,876
16,935,837
541,044
164,961