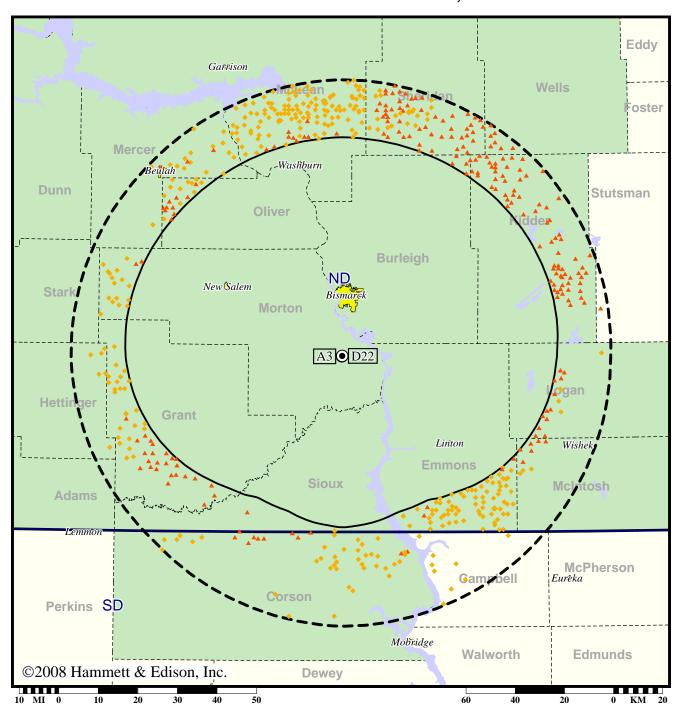
#### Station KBME-TV • Analog Channel 3, DTV Channel 22 • Bismarck, ND

### **Expected Change In Coverage: Licensed Operation**

Licensed (solid): 97.3 kW ERP at 392 m HAAT, Network: PBS vs. Analog (dashed): 79.4 kW ERP at 425 m HAAT, Network: PBS

Market: Minot-Bismarck-Dickinson, ND



(no symbol) No change in coverage

Coverage lost but still served by same network

### KBME-TV

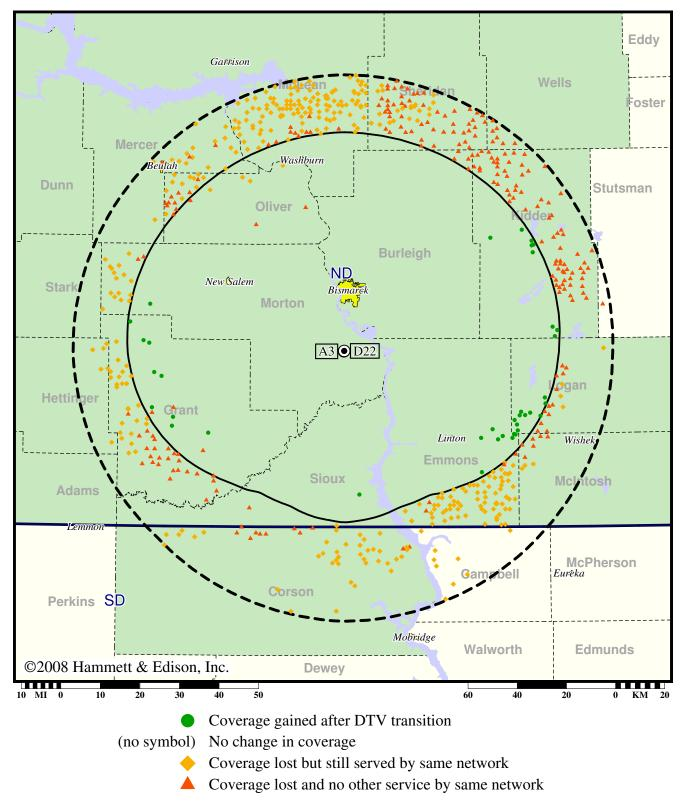
Population Receiving Analog Service	121,020
Population Receiving Digital Service	110,625
The following statistics pertain only to the analog service contour:	ne area outside
Analog Population Losing Service	10,851
Population Gaining Digital Service	0
Not Goin	10 951

### Station KBME-TV • Analog Channel 3, DTV Channel 22 • Bismarck, ND

#### **Expected Change In Coverage: Licensed Operation**

Licensed (solid): 97.3 kW ERP at 392 m HAAT, Network: PBS vs. Analog (dashed): 79.4 kW ERP at 425 m HAAT, Network: PBS

Market: Minot-Bismarck-Dickinson, ND



## KBME-TV

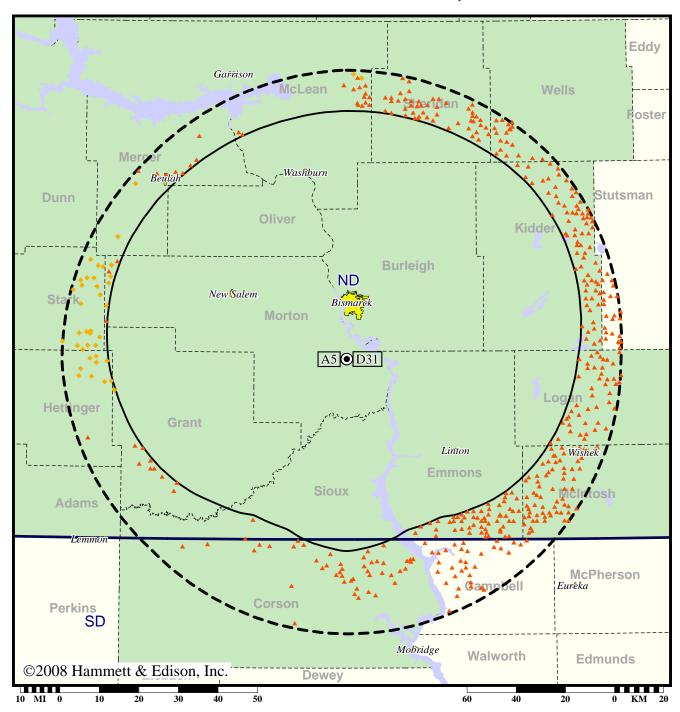
Population Receiving Analog Service	121,020
Population Receiving Digital Service	110,625
Analog Population Losing Service	10,941
Population Gaining Digital Service	546
Net Gain	10.395

#### Station KFYR-TV • Analog Channel 5, DTV Channel 31 • Bismarck, ND

#### **Expected Change In Coverage: Licensed Operation**

Licensed (solid): 500 kW ERP at 389 m HAAT, Network: NBC vs. Analog (dashed): 100 kW ERP at 427 m HAAT, Network: NBC

Market: Minot-Bismarck-Dickinson, ND



(no symbol) No change in coverage

Coverage lost but still served by same network

### KFYR-TV

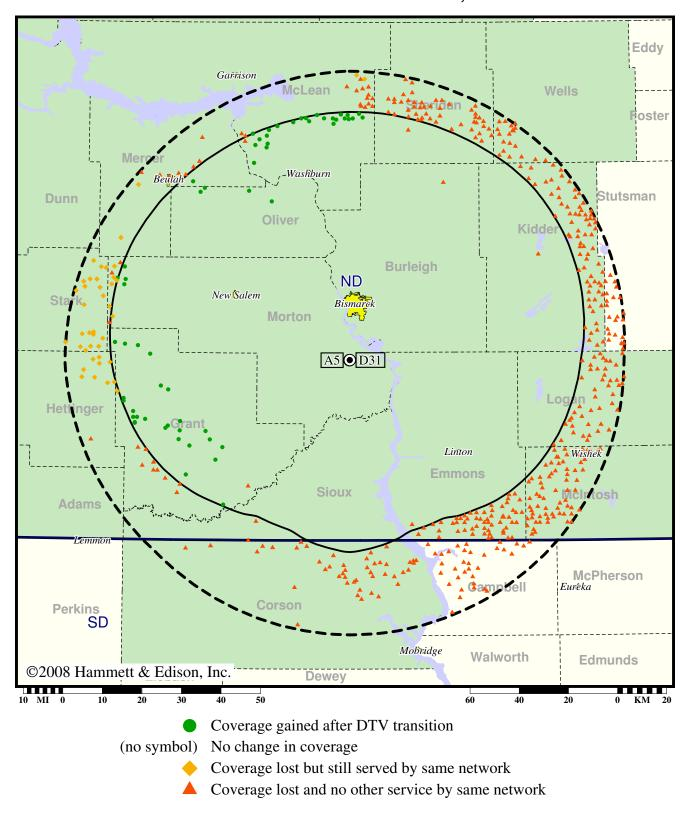
Population Receiving Analog Service	125,413
Population Receiving Digital Service	118,436
The following statistics pertain only to the the analog service contour:	area outside
Analog Population Losing Service	8,373
Population Gaining Digital Service	0
Net Gain	-8 373

#### Station KFYR-TV • Analog Channel 5, DTV Channel 31 • Bismarck, ND

#### **Expected Change In Coverage: Licensed Operation**

Licensed (solid): 500 kW ERP at 389 m HAAT, Network: NBC vs. Analog (dashed): 100 kW ERP at 427 m HAAT, Network: NBC

Market: Minot-Bismarck-Dickinson, ND



### KFYR-TV

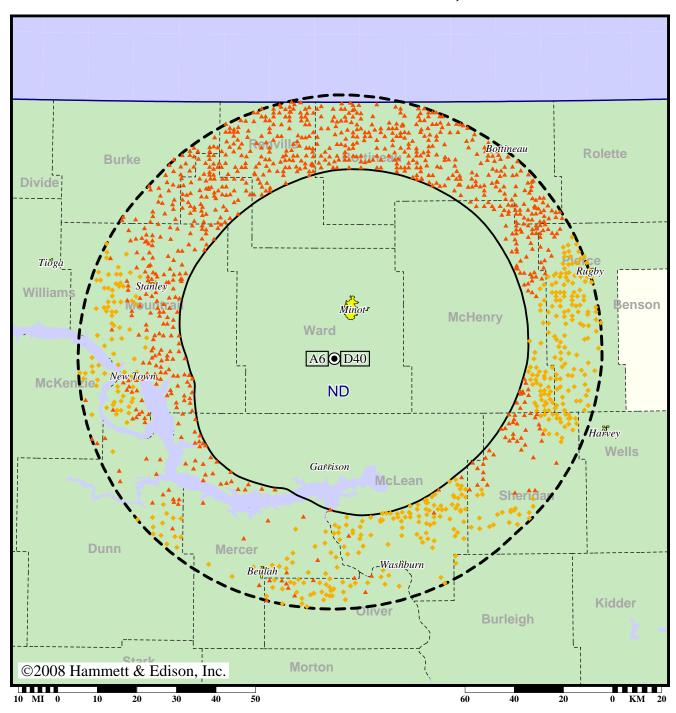
Population Receiving Analog Service	125,413
Population Receiving Digital Service	118,436
Analog Population Losing Service	8,387
Population Gaining Digital Service	1,410
Net Gain	6.977

#### TV Station KSRE • Analog Channel 6, DTV Channel 40 • Minot, ND

### **Expected Change In Coverage: Licensed Operation**

Licensed (solid): 146 kW ERP at 249 m HAAT, Network: PBS vs. Analog (dashed): 100 kW ERP at 323 m HAAT, Network: PBS

Market: Minot-Bismarck-Dickinson, ND



(no symbol) No change in coverage

Coverage lost but still served by same network

## KSRE

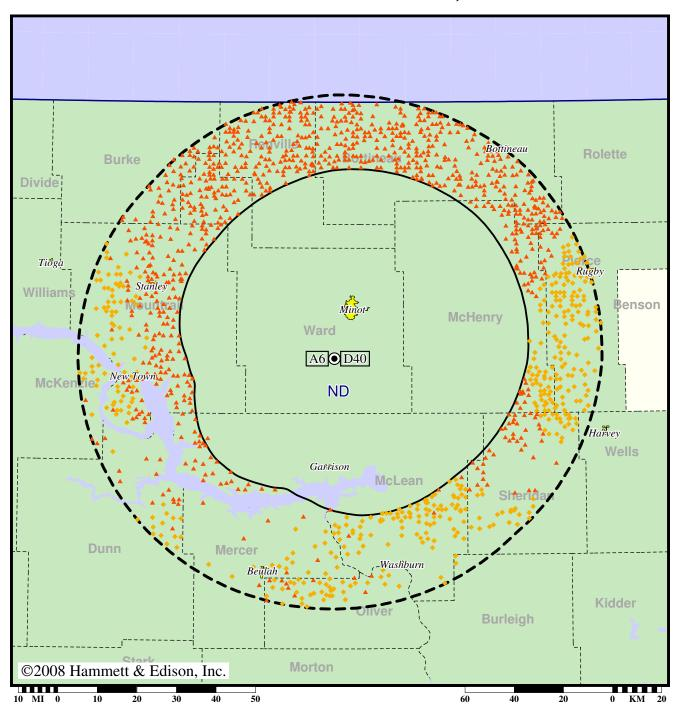
Population Receiving Analog Service	93,651
Population Receiving Digital Service	70,377
The following statistics pertain only to the the analog service contour:	area outside
Analog Population Losing Service	
Population Gaining Digital Service	0
Net Gain	23.271

#### TV Station KSRE • Analog Channel 6, DTV Channel 40 • Minot, ND

### **Expected Change In Coverage: Licensed Operation**

Licensed (solid): 146 kW ERP at 249 m HAAT, Network: PBS vs. Analog (dashed): 100 kW ERP at 323 m HAAT, Network: PBS

Market: Minot-Bismarck-Dickinson, ND



(no symbol) No change in coverage

Coverage lost but still served by same network

# KSRE

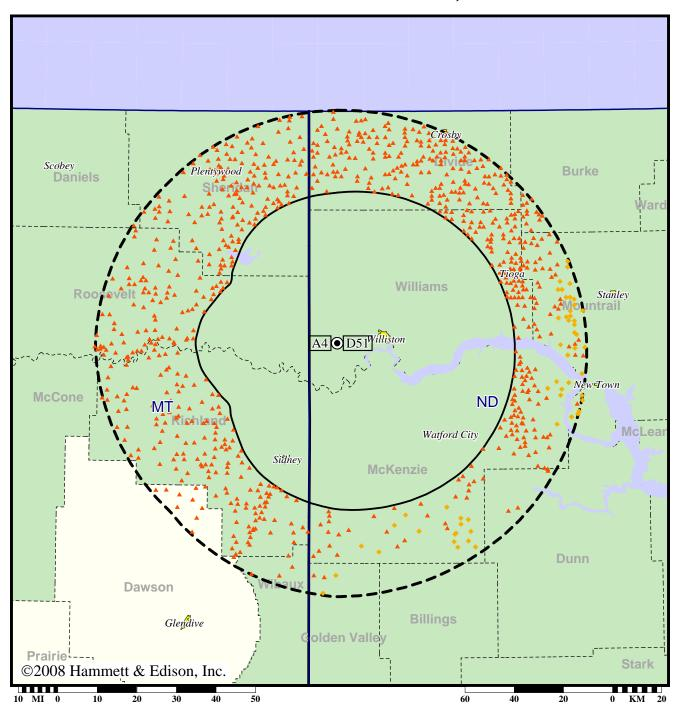
Population Receiving Analog Service	93,651
Population Receiving Digital Service	70,377
Analog Population Losing Service	23,274
Population Gaining Digital Service	0
Net Gain	23,274

#### TV Station KWSE • Analog Channel 4, DTV Channel 51 • Williston, ND

#### **Expected Change In Coverage: Licensed Operation**

Licensed (solid): 53.9 kW ERP at 248 m HAAT, Network: PBS vs. Analog (dashed): 79.4 kW ERP at 278 m HAAT, Network: PBS

Market: Minot-Bismarck-Dickinson, ND



(no symbol) No change in coverage

Coverage lost but still served by same network

## KWSE

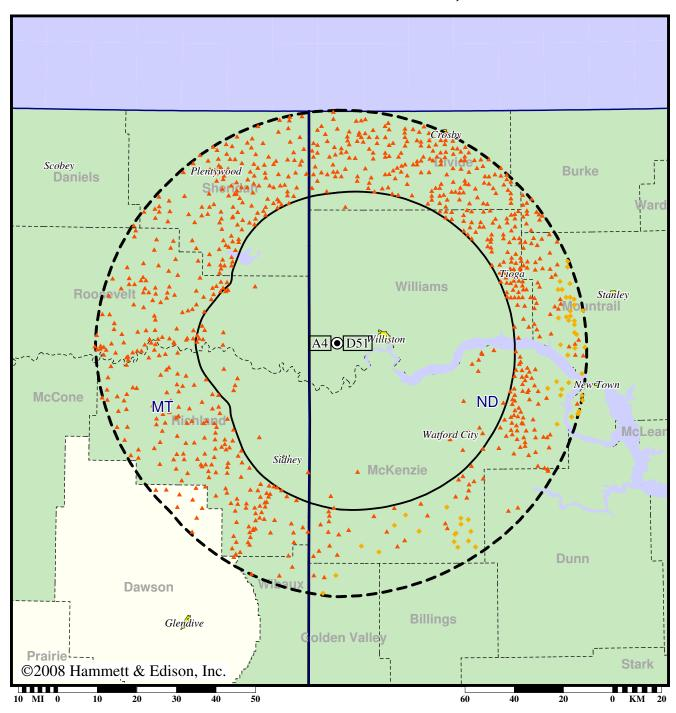
Population Receiving Analog Service	46,004
Population Receiving Digital Service	31,232
The following statistics pertain only to the the analog service contour:	area outside
Analog Population Losing Service	•
Population Gaining Digital Service	0
Net Gain	-14 264

#### TV Station KWSE • Analog Channel 4, DTV Channel 51 • Williston, ND

#### **Expected Change In Coverage: Licensed Operation**

Licensed (solid): 53.9 kW ERP at 248 m HAAT, Network: PBS vs. Analog (dashed): 79.4 kW ERP at 278 m HAAT, Network: PBS

Market: Minot-Bismarck-Dickinson, ND



(no symbol) No change in coverage

Coverage lost but still served by same network

## KWSE

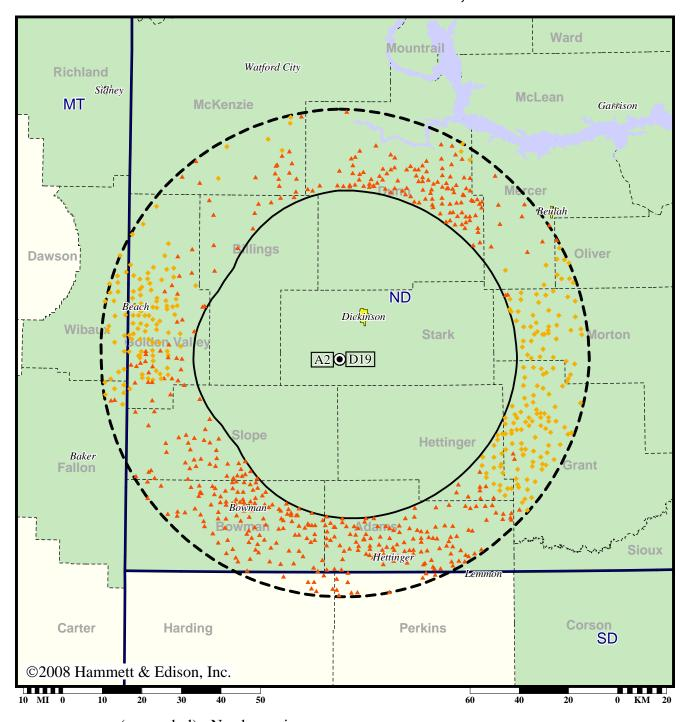
Population Receiving Analog Service	46,004
Population Receiving Digital Service	31,232
Analog Population Losing Service	14,772
Population Gaining Digital Service	0
Net Gain	14,772

#### Station KXMA-TV • Analog Channel 2, DTV Channel 19 • Dickinson, ND

### **Expected Change In Coverage: Post-Transition Appendix B Facility**

Appendix B (solid): 50.0 kW ERP at 217 m HAAT, Network: CBS vs. Analog (dashed): 100 kW ERP at 256 m HAAT, Network: CBS

Market: Minot-Bismarck-Dickinson, ND



(no symbol) No change in coverage

Coverage lost but still served by same network

### KXMA-TV

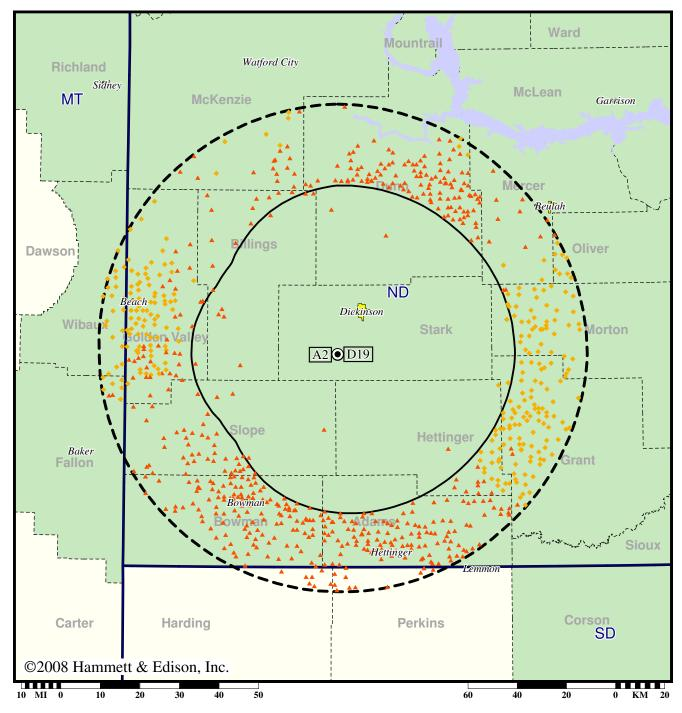
Population Receiving Analog Service	40,845
Population Receiving Digital Service	28,675
The following statistics pertain only to the analog service contour:	ne area outside
Analog Population Losing Service	11,984
Population Gaining Digital Service	0
Net Gain	-11 984

#### Station KXMA-TV • Analog Channel 2, DTV Channel 19 • Dickinson, ND

#### **Expected Change In Coverage: Post-Transition Appendix B Facility**

Appendix B (solid): 50.0 kW ERP at 217 m HAAT, Network: CBS vs. Analog (dashed): 100 kW ERP at 256 m HAAT, Network: CBS

Market: Minot-Bismarck-Dickinson, ND



(no symbol) No change in coverage

Coverage lost but still served by same network

## KXMA-TV

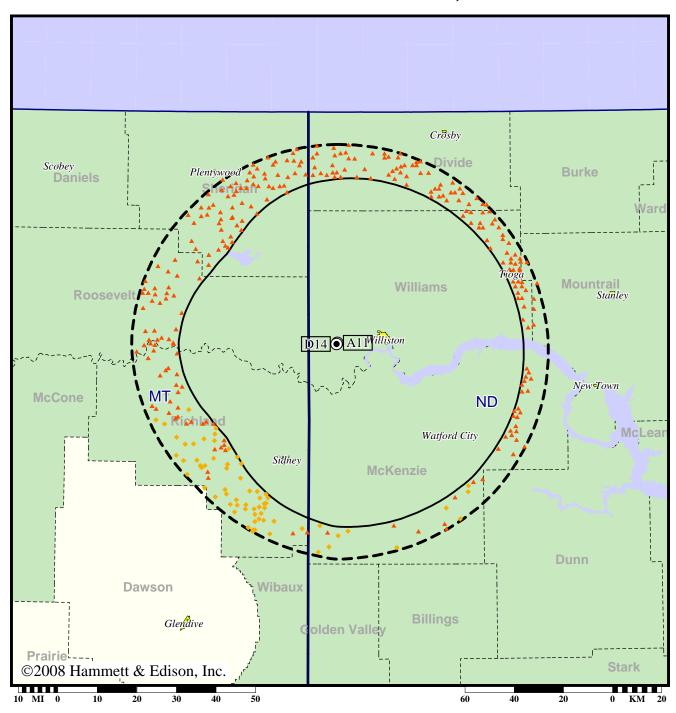
Population Receiving Analog Service	40,845
Population Receiving Digital Service	28,675
Analog Population Losing Service	12,170
Population Gaining Digital Service	0
Net Gain	12,170

#### Station KXMD-TV • Analog Channel 11, DTV Channel 14 • Williston, ND

#### **Expected Change In Coverage: Post-Transition Appendix B Facility**

Appendix B (solid): 50.0 kW ERP at 257 m HAAT, Network: CBS vs. Analog (dashed): 100 kW ERP at 291 m HAAT, Network: CBS

Market: Minot-Bismarck-Dickinson, ND



(no symbol) No change in coverage

Coverage lost but still served by same network

## KXMD-TV

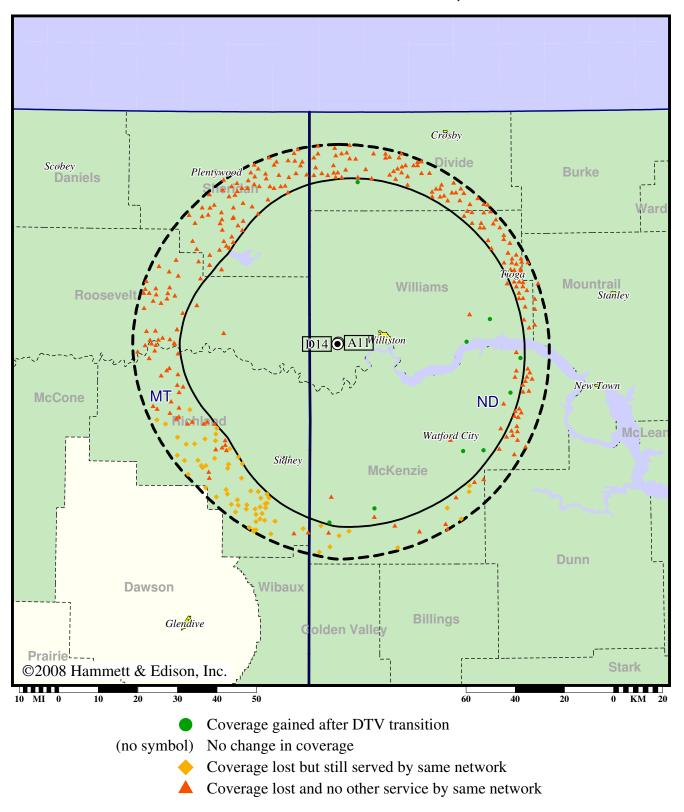
Population Receiving Analog Service	35,708
Population Receiving Digital Service	32,547
The following statistics pertain only to the the analog service contour:	area outside
Analog Population Losing Service	3,028
Population Gaining Digital Service	0
Net Gain	-3 028

#### Station KXMD-TV • Analog Channel 11, DTV Channel 14 • Williston, ND

### **Expected Change In Coverage: Post-Transition Appendix B Facility**

Appendix B (solid): 50.0 kW ERP at 257 m HAAT, Network: CBS vs. Analog (dashed): 100 kW ERP at 291 m HAAT, Network: CBS

Market: Minot-Bismarck-Dickinson, ND



# KXMD-TV

Population Receiving Analog Service	35,708
Population Receiving Digital Service	32,547
Analog Population Losing Service	3,228
Population Gaining Digital Service	67
Net Gain	3.161