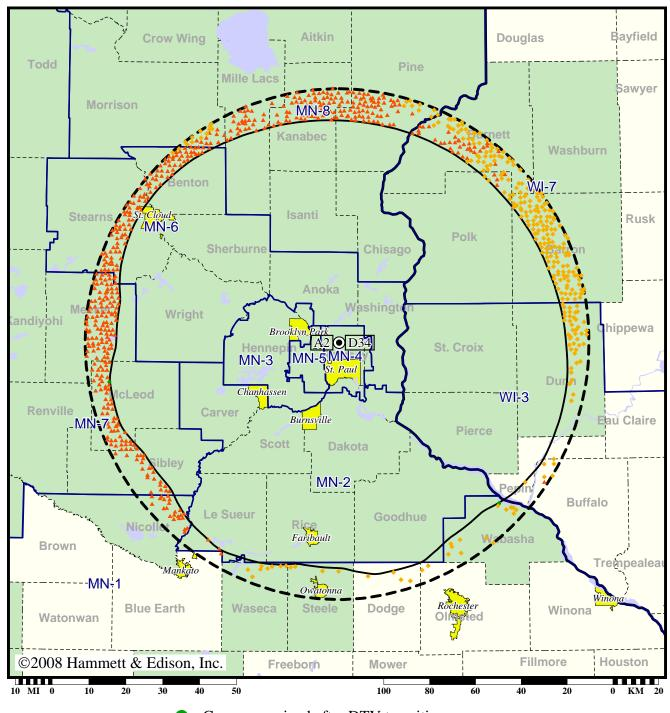
#### Station KTCA-TV • Analog Channel 2, DTV Channel 34 • St. Paul, MN

#### **Expected Change In Coverage: Licensed Operation**

Licensed (solid): 662 kW ERP at 411 m HAAT, Network: PBS vs. Analog (dashed): 100 kW ERP at 393 m HAAT, Network: PBS

Market: Minneapolis-St. Paul, MN



Coverage gained after DTV transition

(no symbol) No change in coverage

Coverage lost but still served by same network

▲ Coverage lost and no other service by same network

## KTCA-TV

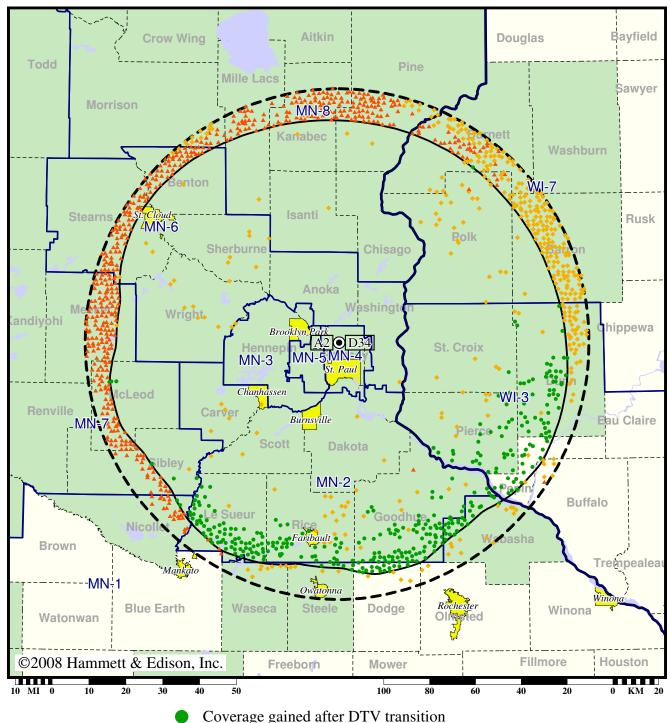
Population Receiving Analog Service	3,354,635
Population Receiving Digital Service	3,321,243
The following statistics pertain only to the the analog service contour:	e area outside
Analog Population Losing Service	69,648
Population Gaining Digital Service	0
Net Gain	-69 648

#### Station KTCA-TV • Analog Channel 2, DTV Channel 34 • St. Paul, MN

#### **Expected Change In Coverage: Licensed Operation**

Licensed (solid): 662 kW ERP at 411 m HAAT, Network: PBS vs. Analog (dashed): 100 kW ERP at 393 m HAAT, Network: PBS

Market: Minneapolis-St. Paul, MN



(no symbol) No change in coverage

Coverage lost but still served by same network

Coverage lost and no other service by same network

# KTCA-TV

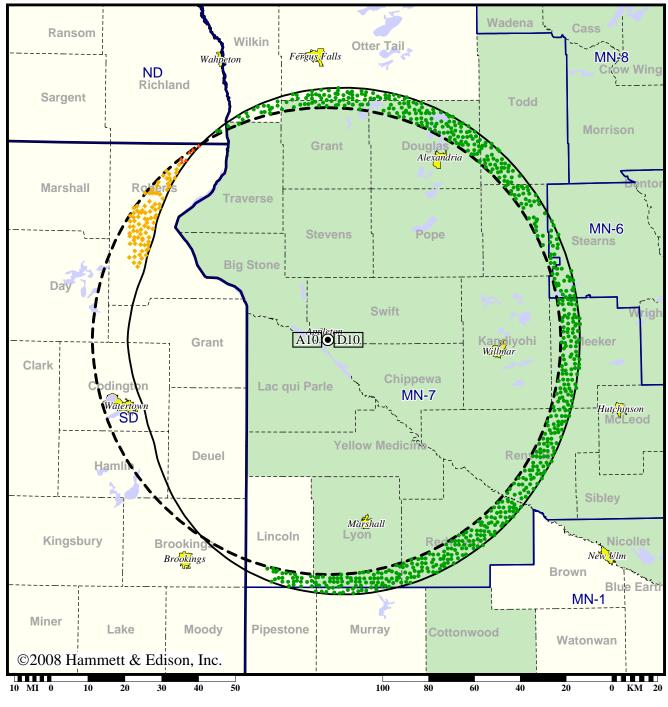
Population Receiving Analog Service	3,354,635
Population Receiving Digital Service	3,321,243
Analog Population Losing Service	83,736
Population Gaining Digital Service	50,344
Net Gain	33.392

#### Station KWCM-TV • Analog Channel 10, DTV Channel 10 • Appleton, MN

### **Expected Change In Coverage: Granted Construction Permit**

CP (solid): 50.0 kW ERP at 381 m HAAT, Network: PBS vs. Analog (dashed): 316 kW ERP at 381 m HAAT, Network: PBS

Market: Minneapolis-St. Paul, MN



Coverage gained after DTV transition

(no symbol) No change in coverage

Coverage lost but still served by same network

Coverage lost and no other service by same network

## KWCM-TV

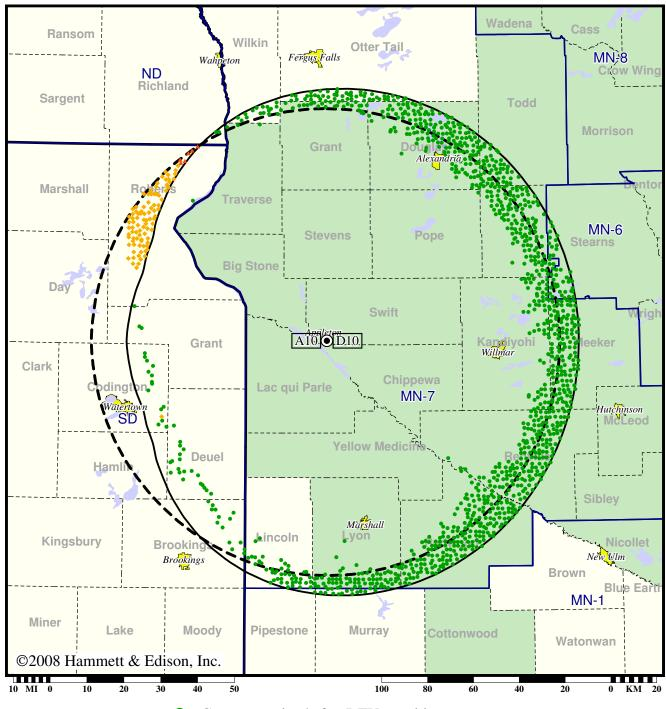
Population Receiving Analog Service	202,187
Population Receiving Digital Service	246,027
The following statistics pertain only to the analog service contour:	e area outside
Analog Population Losing Service	4,226
Population Gaining Digital Service	28,090
Not Coin	22 864

#### Station KWCM-TV • Analog Channel 10, DTV Channel 10 • Appleton, MN

### **Expected Change In Coverage: Granted Construction Permit**

CP (solid): 50.0 kW ERP at 381 m HAAT, Network: PBS vs. Analog (dashed): 316 kW ERP at 381 m HAAT, Network: PBS

Market: Minneapolis-St. Paul, MN



Coverage gained after DTV transition

(no symbol) No change in coverage

Coverage lost but still served by same network

Coverage lost and no other service by same network

# KWCM-TV

Population Receiving Analog Service	202,187
Population Receiving Digital Service	246,027
Analog Population Losing Service	4,242
Population Gaining Digital Service	48,082
Net Gain	43.840