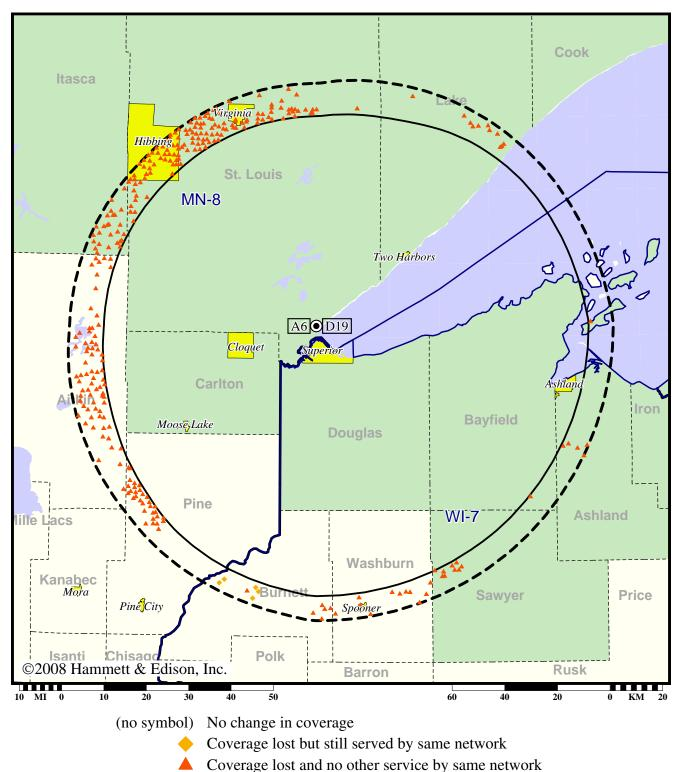
Licensed (solid): 384 kW ERP at 312 m HAAT, Network: NBC vs. Analog (dashed): 100 kW ERP at 302 m HAAT, Network: NBC



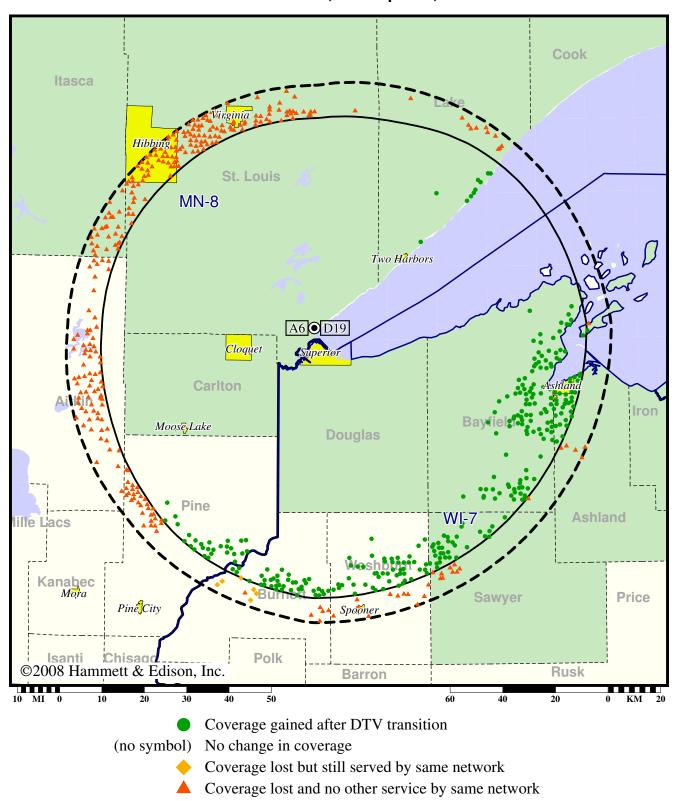
KBJR-TV

Population Receiving Analog Service	262,952
Population Receiving Digital Service	258,882

The following statistics pertain only to the area outside the analog service contour:

Analog Population Losing Service	24,861
Population Gaining Digital Service	0
Net Gain	24,861

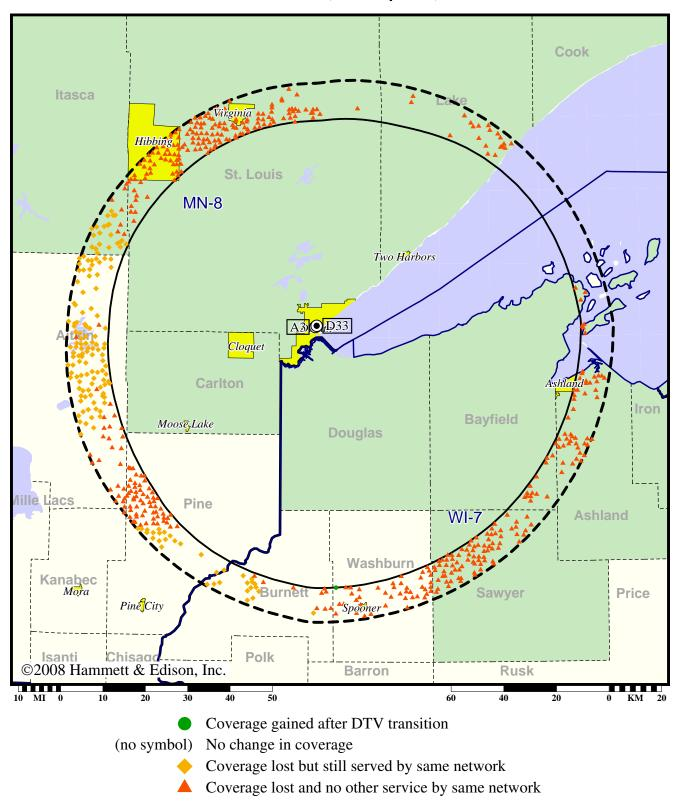
Licensed (solid): 384 kW ERP at 312 m HAAT, Network: NBC vs. Analog (dashed): 100 kW ERP at 302 m HAAT, Network: NBC



KBJR-TV

Population Receiving Analog Service	262,952
Population Receiving Digital Service	258,882
Analog Population Losing Service	
Population Gaining Digital Service	
Net Gain	4,070

Licensed (solid): 381 kW ERP at 312 m HAAT, Network: CBS vs. Analog (dashed): 100 kW ERP at 302 m HAAT, Network: CBS



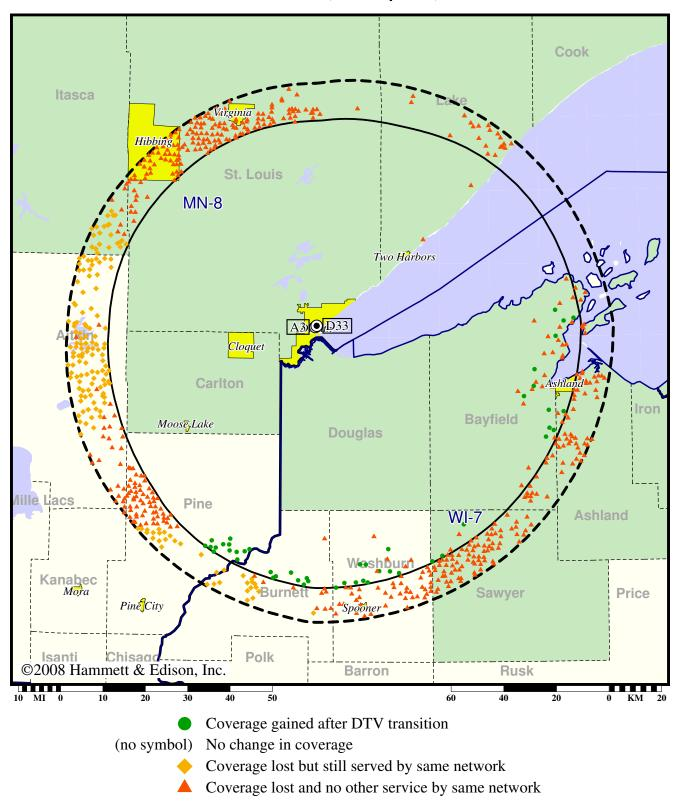
KDLH

Population Receiving Analog Service	287,851
Population Receiving Digital Service	249,218

The following statistics pertain only to the area outside the analog service contour:

Analog Population Losing Service	38,185
Population Gaining Digital Service	0
Net Gain	38,185

Licensed (solid): 381 kW ERP at 312 m HAAT, Network: CBS vs. Analog (dashed): 100 kW ERP at 302 m HAAT, Network: CBS



KDLH

287,851
249,218
40,530
1,897
38,633