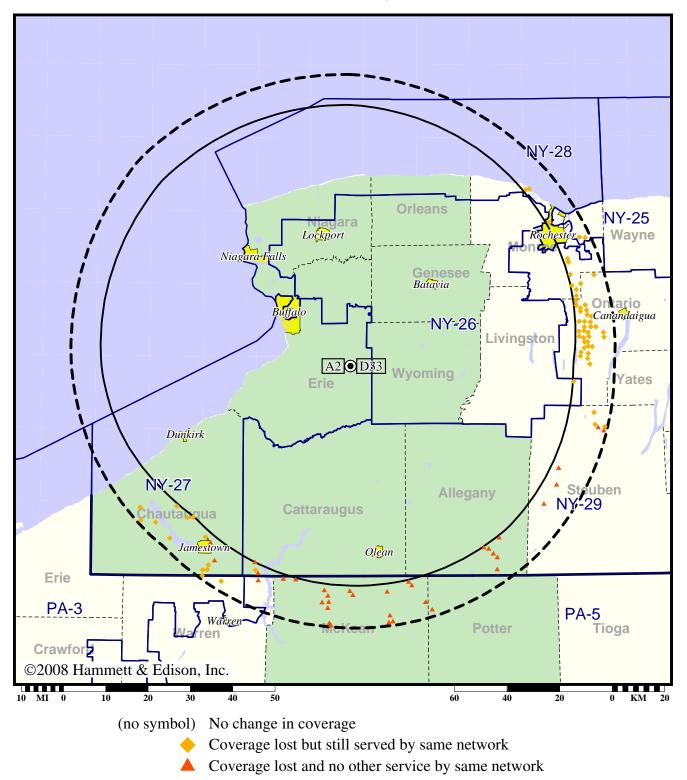
Licensed (solid): 480 kW ERP at 295 m HAAT, Network: NBC vs. Analog (dashed): 93.3 kW ERP at 311 m HAAT, Network: NBC



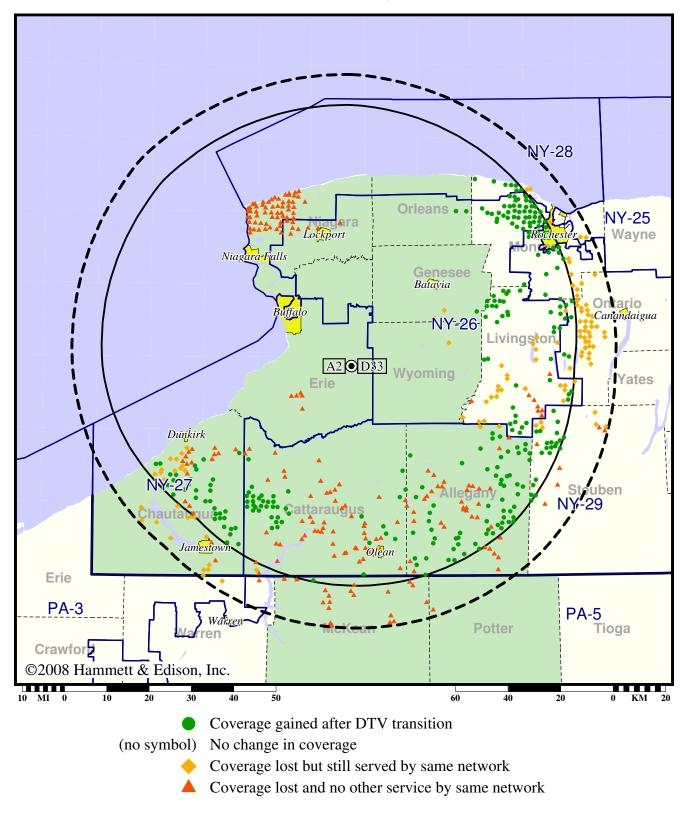
#### WGRZ-TV

Population Receiving Analog Service1,722,5	91
Population Receiving Digital Service1,813,4	-58

The following statistics pertain only to the area outside the analog service contour:

Analog Population Losing Service	29,269
Population Gaining Digital Service	0
Net Gain	29,269

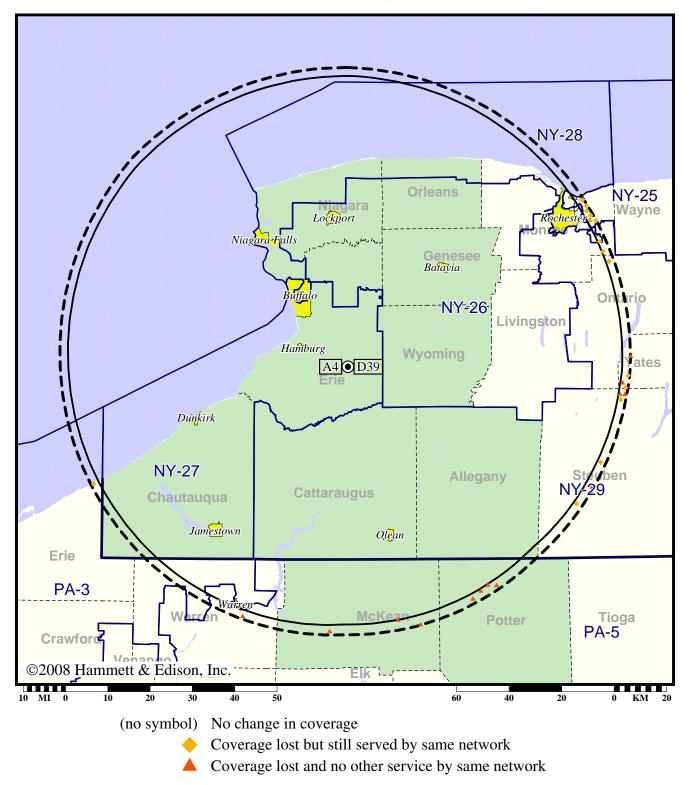
Licensed (solid): 480 kW ERP at 295 m HAAT, Network: NBC vs. Analog (dashed): 93.3 kW ERP at 311 m HAAT, Network: NBC



## WGRZ-TV

Population Receiving Analog Service	1,722,591
Population Receiving Digital Service	1,813,458
Analog Population Losing Service	
Population Gaining Digital Service	
Net Gain	90,867

# Licensed (solid): 790 kW ERP at 417 m HAAT, Network: CBS vs. Analog (dashed): 80.0 kW ERP at 396 m HAAT, Network: CBS



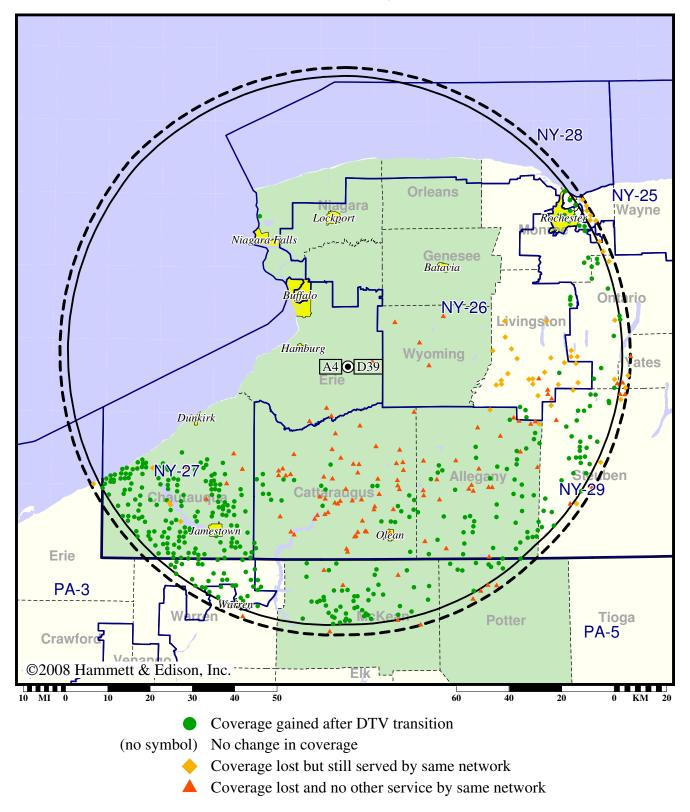
#### WIVB-TV

Population Receiving Analog Service	2,087,019
Population Receiving Digital Service	2,186,659

The following statistics pertain only to the area outside the analog service contour:

Analog Population Losing Service	19,142
Population Gaining Digital Service	0
Net Gain	19,142

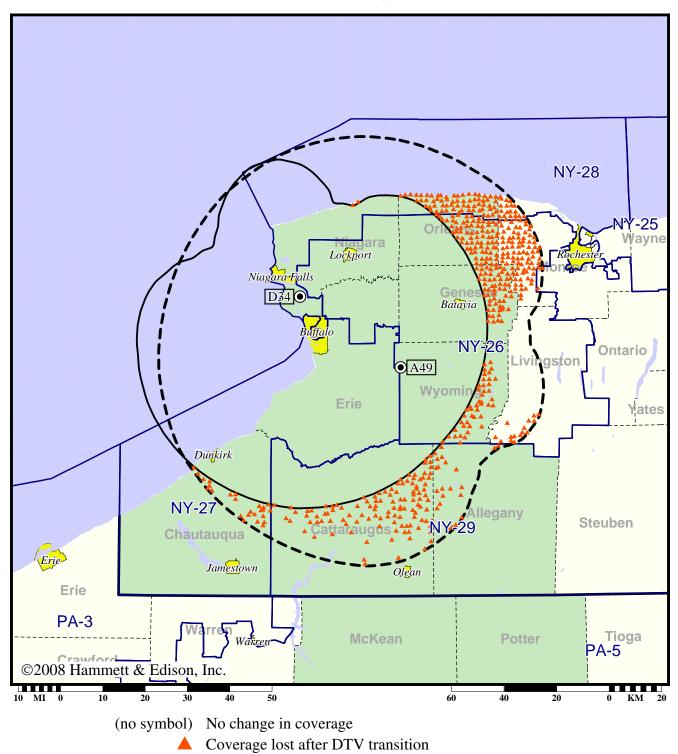
# Licensed (solid): 790 kW ERP at 417 m HAAT, Network: CBS vs. Analog (dashed): 80.0 kW ERP at 396 m HAAT, Network: CBS



## WIVB-TV

Population Receiving Analog Service	2,087,019
Population Receiving Digital Service	2,186,659
Analog Population Losing Service	
Population Gaining Digital Service	143,829
Net Gain	99,640

## Licensed (solid): 175 kW ERP at 288 m HAAT vs. Analog (dashed): 4900 kW ERP at 376 m HAAT



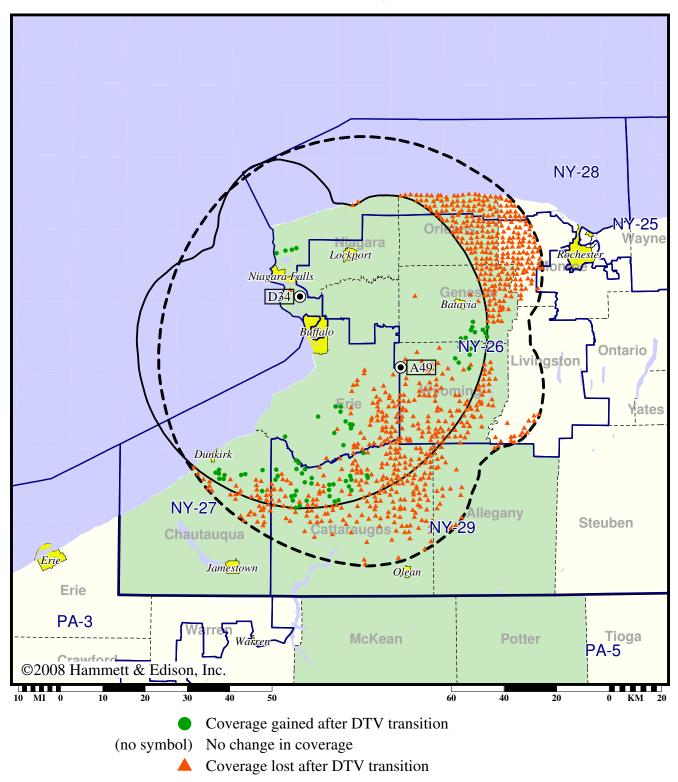
#### WNYO-TV

Population Receiving Analog Service1,40	02,052
Population Receiving Digital Service1,2	76,651

The following statistics pertain only to the area outside the analog service contour:

Analog Population Losing Service	99,579
Population Gaining Digital Service	0
Net Gain	99,579

## Licensed (solid): 175 kW ERP at 288 m HAAT vs. Analog (dashed): 4900 kW ERP at 376 m HAAT



#### WNYO-TV

Population Receiving Analog Service	1,402,052
Population Receiving Digital Service	1,276,651
Analog Population Losing Service	137,477
Population Gaining Digital Service	
Net Gain	125,401