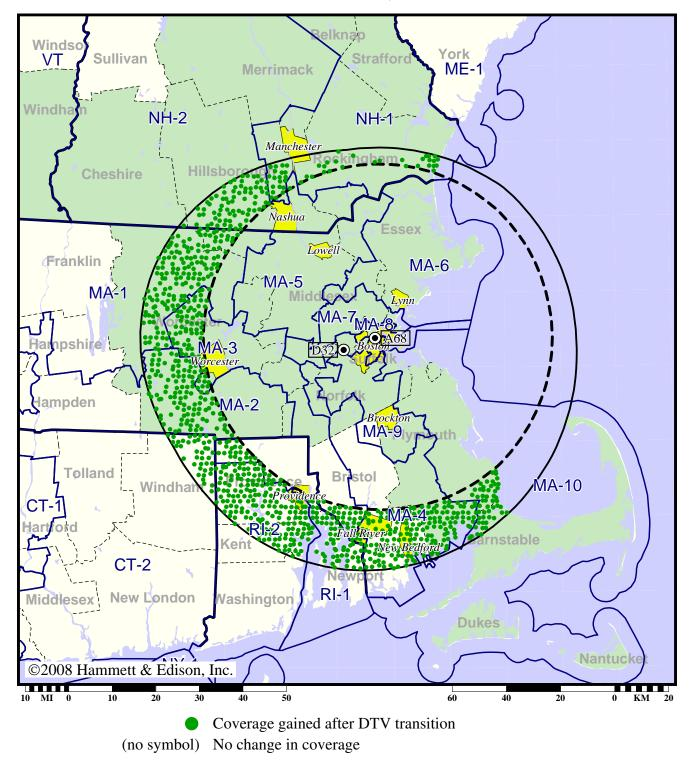
Licensed (solid): 300 kW ERP at 292 m HAAT vs. Analog (dashed): 1350 kW ERP at 249 m HAAT

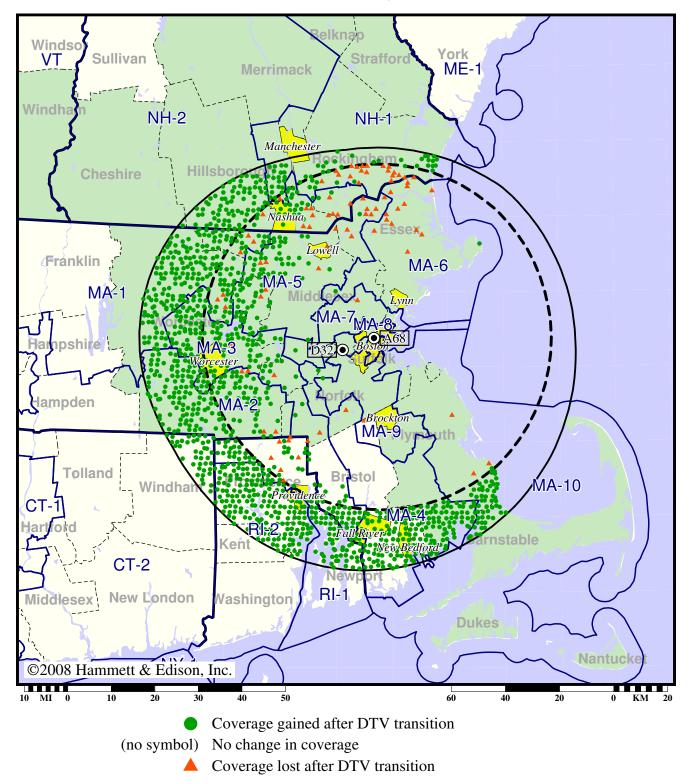


WBPX

Population Receiving Analog Service	
Population Receiving Digital Service6,107,170)

Analog Population Losing Service	0
Population Gaining Digital Service	
Net Gain	1,106,289

Licensed (solid): 300 kW ERP at 292 m HAAT vs. Analog (dashed): 1350 kW ERP at 249 m HAAT

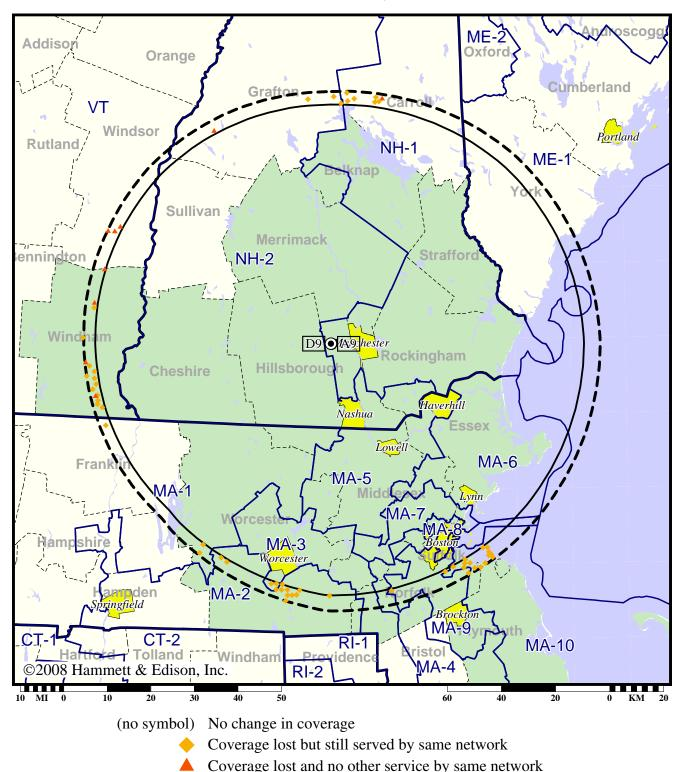


WBPX

Population Receiving Analog Service	4,681,327
Population Receiving Digital Service	6,107,170
Analog Population Losing Service	114,245
Population Gaining Digital Service	1,540,088
Net Gain	1,425,843

Expected Change In Coverage: Granted Construction Permit

CP (solid): 6.50 kW ERP at 314 m HAAT, Network: ABC vs. Analog (dashed): 282 kW ERP at 314 m HAAT, Network: ABC



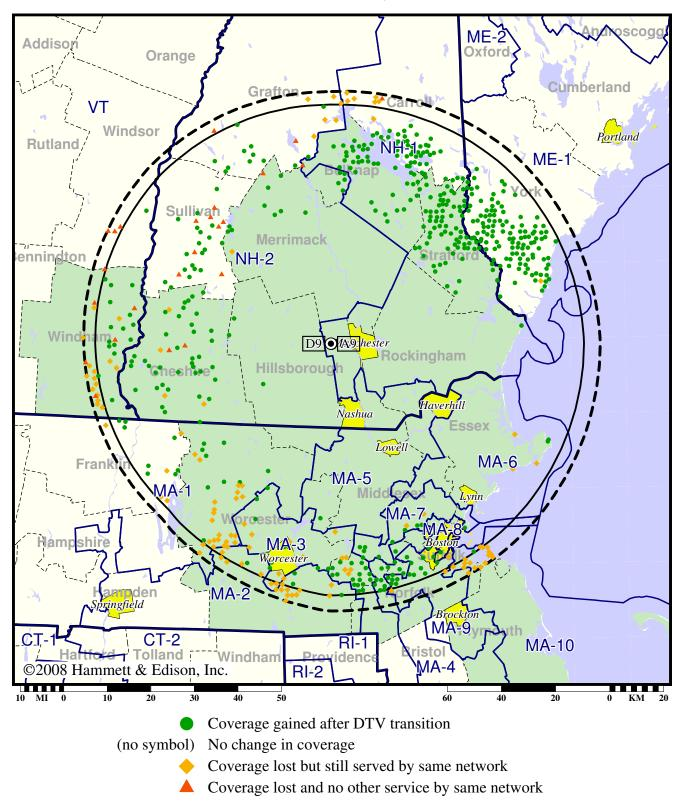
WMUR-TV

Population Receiving Analog Service	
Population Receiving Digital Service4,423,573	

Analog Population Losing Service	67,143
Population Gaining Digital Service	0
Net Gain	67,143

Expected Change In Coverage: Granted Construction Permit

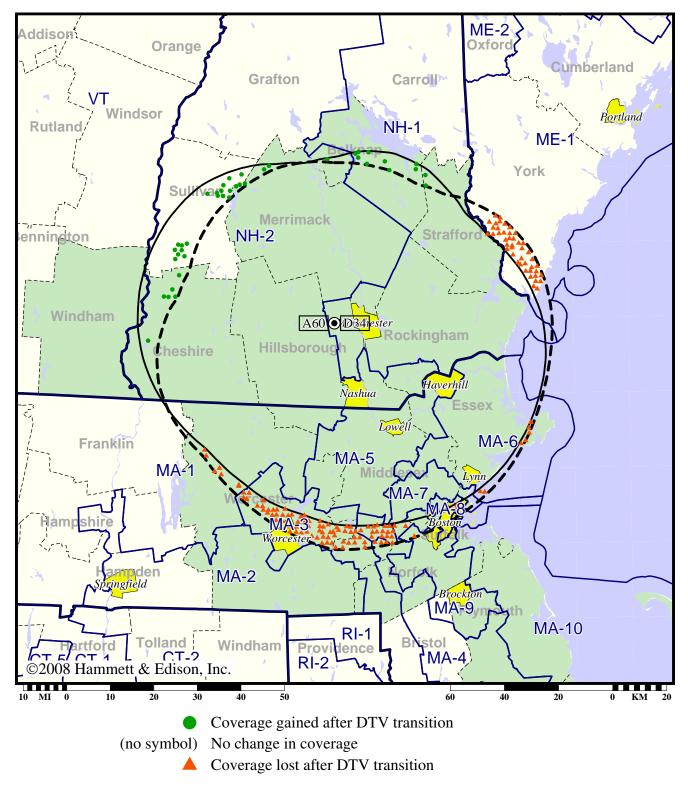
CP (solid): 6.50 kW ERP at 314 m HAAT, Network: ABC vs. Analog (dashed): 282 kW ERP at 314 m HAAT, Network: ABC



WMUR-TV

Population Receiving Analog Service	4,292,119
Population Receiving Digital Service	4,423,573
Analog Population Losing Service	144,910
Population Gaining Digital Service	276,364
Net Gain	131,454

Licensed (solid): 80.0 kW ERP at 293 m HAAT vs. Analog (dashed): 5000 kW ERP at 308 m HAAT

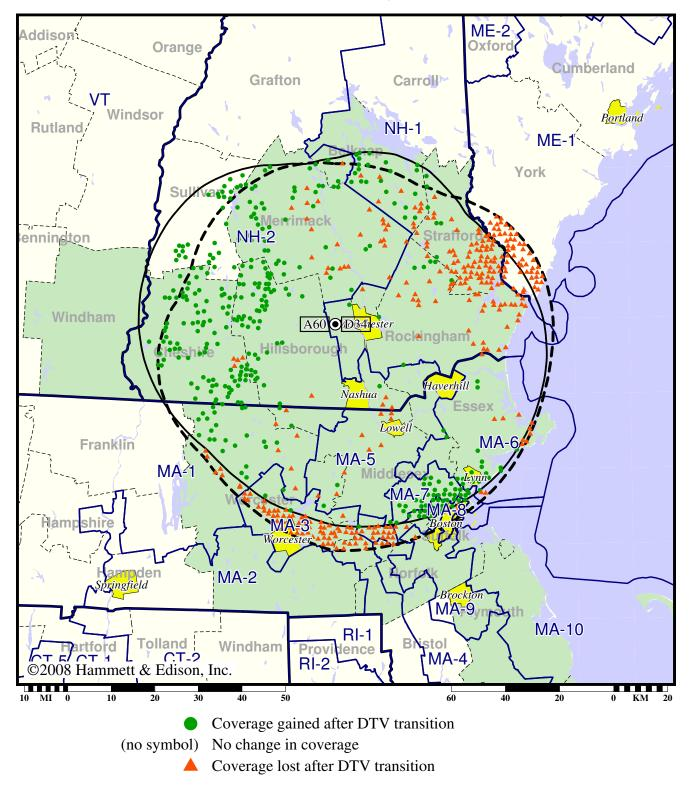


WNEU

Population Receiving Analog Service	2,541,070
Population Receiving Digital Service	2,956,254

Analog Population Losing Service	237,877
Population Gaining Digital Service	
Net Gain	227,927

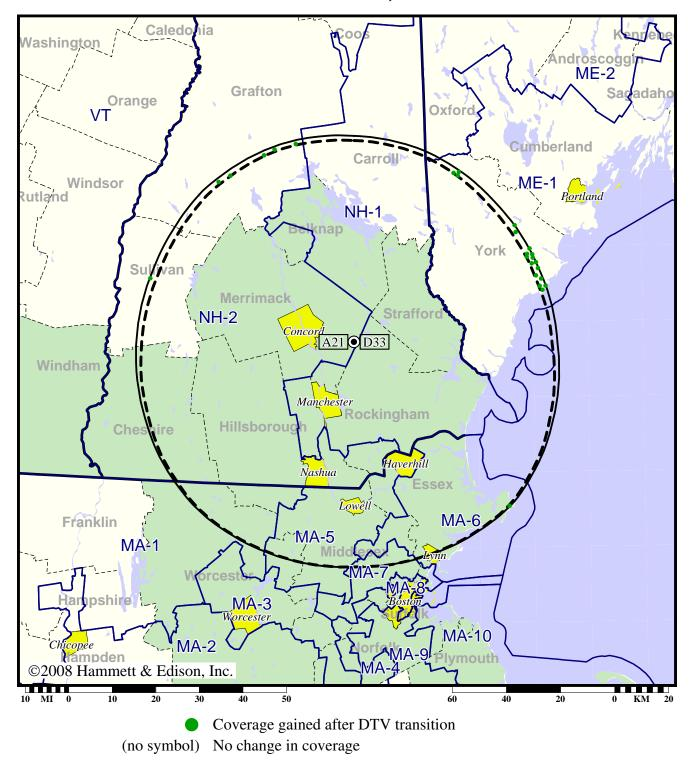
Licensed (solid): 80.0 kW ERP at 293 m HAAT vs. Analog (dashed): 5000 kW ERP at 308 m HAAT



WNEU

Population Receiving Analog Service	2,541,070
Population Receiving Digital Service	2,956,254
Analog Population Losing Service	
Population Gaining Digital Service	776,766
Net Gain	415,184

Licensed (solid): 100 kW ERP at 344 m HAAT vs. Analog (dashed): 2300 kW ERP at 344 m HAAT

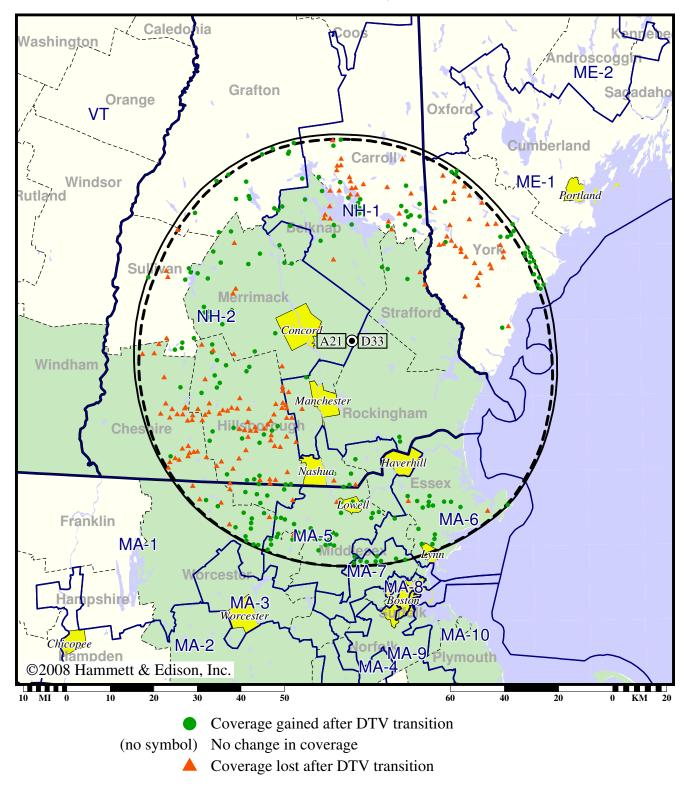


WPXG

Population Receiving Analog Service1,783,265	
Population Receiving Digital Service1,905,578	

Analog Population Losing Service	0
Population Gaining Digital Service	6,249
Net Gain	6,249

Licensed (solid): 100 kW ERP at 344 m HAAT vs. Analog (dashed): 2300 kW ERP at 344 m HAAT

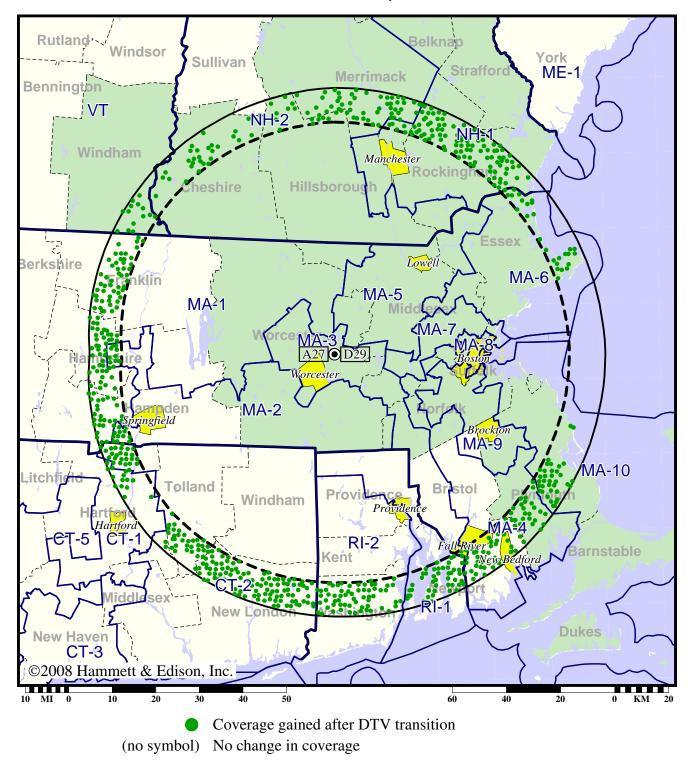


WPXG

Population Receiving Analog Service	1,783,265
Population Receiving Digital Service	1,905,578
Analog Population Losing Service	
Population Gaining Digital Service	164,424
Net Gain	122,313

Expected Change In Coverage: Post-Transition Appendix B Facility

Appendix B (solid): 200 kW ERP at 453 m HAAT vs. Analog (dashed): 1150 kW ERP at 466 m HAAT



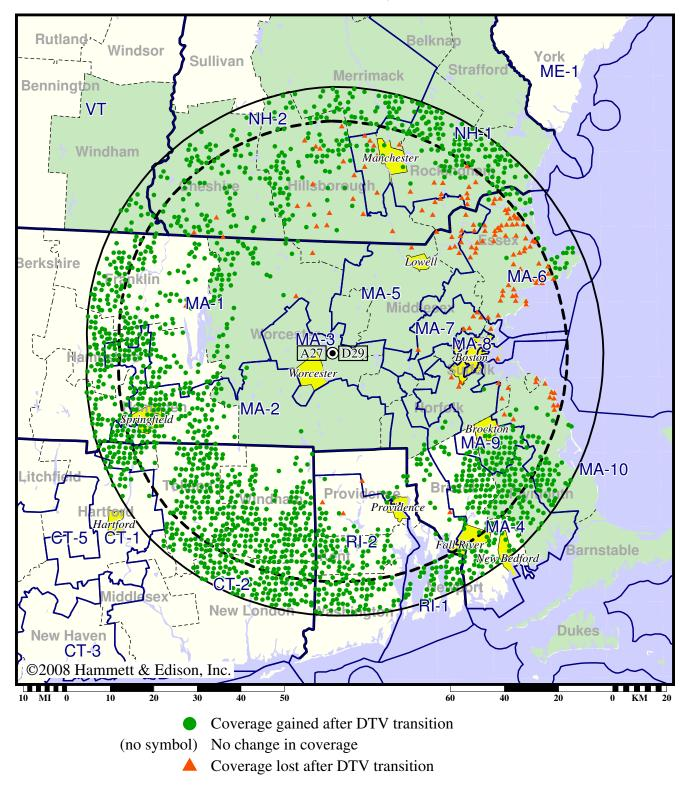
WUNI

Population Receiving Analog Service	5,485,927
Population Receiving Digital Service	6,570,542

Analog Population Losing Service	0
Population Gaining Digital Service	408,918
Net Gain	408,918

Expected Change In Coverage: Post-Transition Appendix B Facility

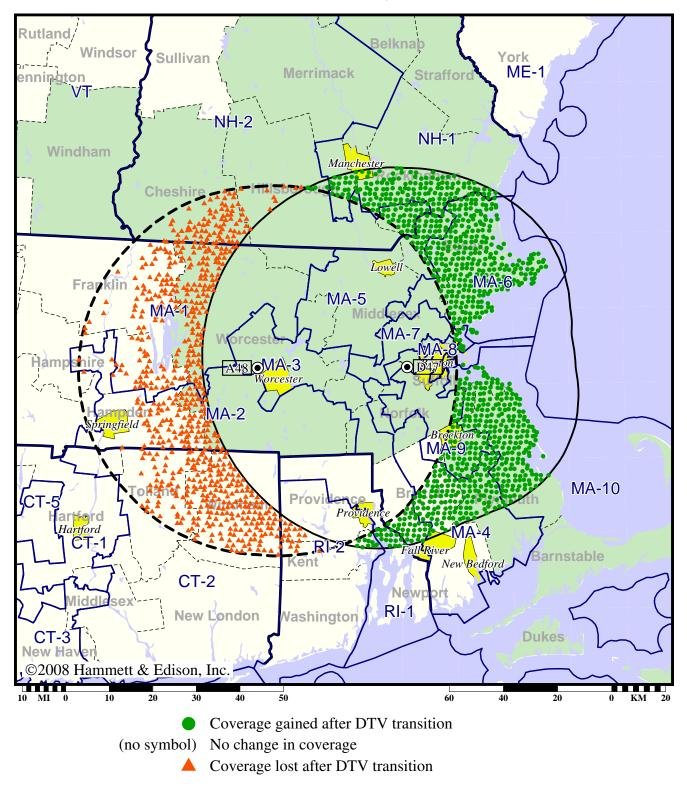
Appendix B (solid): 200 kW ERP at 453 m HAAT vs. Analog (dashed): 1150 kW ERP at 466 m HAAT



WUNI

Population Receiving Analog Service	5,485,927
Population Receiving Digital Service	6,570,542
Analog Population Losing Service	316,159
Population Gaining Digital Service	1,400,774
Net Gain	1,084,615

Licensed (solid): 365 kW ERP at 217 m HAAT vs. Analog (dashed): 2290 kW ERP at 246 m HAAT

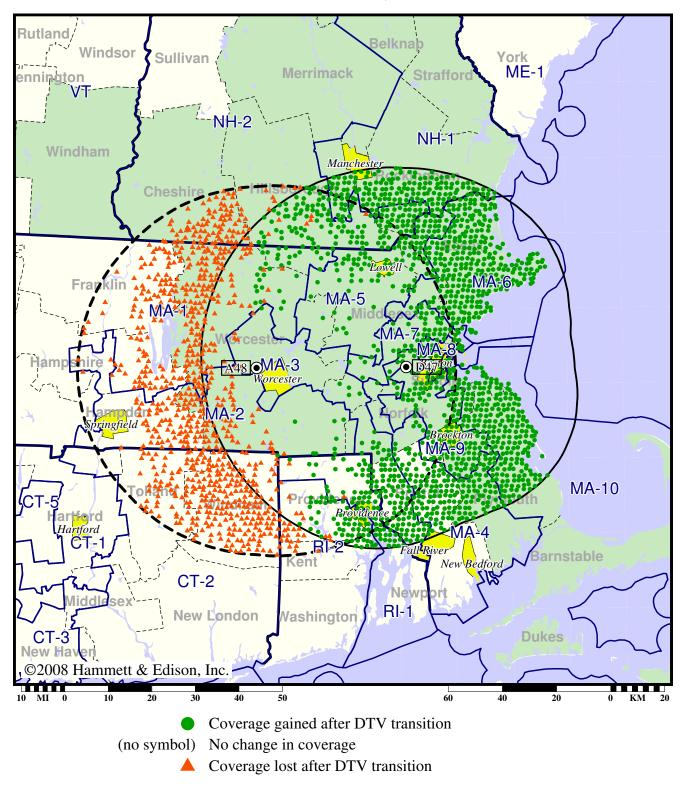


WYDN

Population Receiving Analog Service	2,342,515
Population Receiving Digital Service	5,936,583

Analog Population Losing Service	
Population Gaining Digital Service	1,641,468
Net Gain	1,456,203

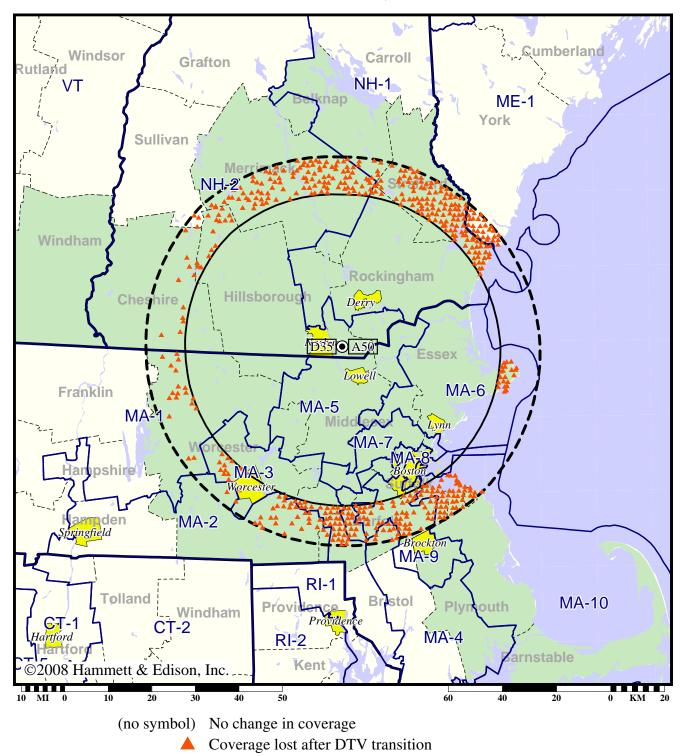
Licensed (solid): 365 kW ERP at 217 m HAAT vs. Analog (dashed): 2290 kW ERP at 246 m HAAT



WYDN

Population Receiving Analog Service	2,342,515
Population Receiving Digital Service	5,936,583
Analog Population Losing Service	
Population Gaining Digital Service	3,834,115
Net Gain	3,594,068

Licensed (solid): 7.30 kW ERP at 205 m HAAT vs. Analog (dashed): 4790 kW ERP at 213 m HAAT

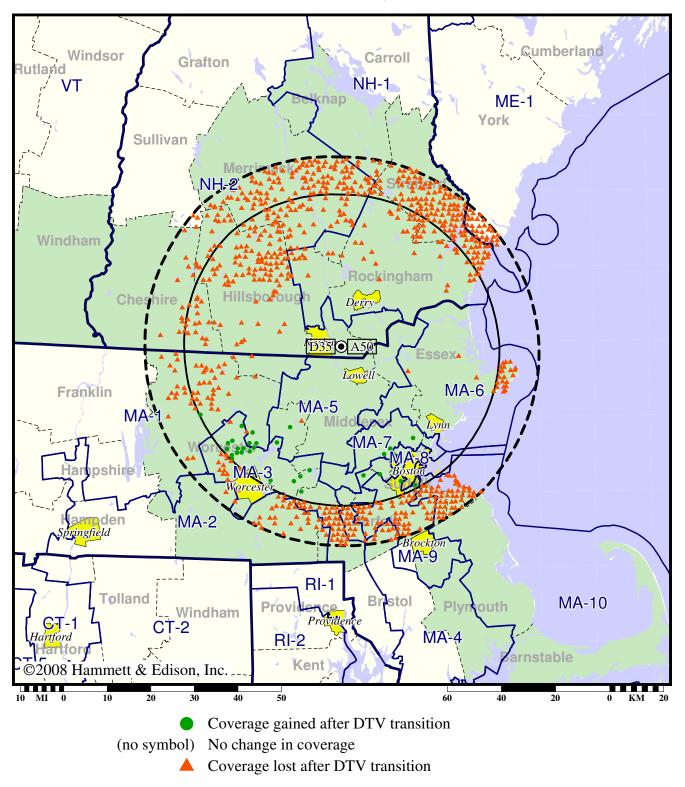


WZMY-TV

Population Receiving Analog Servic	e4,315,024
Population Receiving Digital Service	e3,812,032

Analog Population Losing Service	555,045
Population Gaining Digital Service	0
Net Gain	555,045

Licensed (solid): 7.30 kW ERP at 205 m HAAT vs. Analog (dashed): 4790 kW ERP at 213 m HAAT



WZMY-TV

Population Receiving Analog Service	4,315,024
Population Receiving Digital Service	3,812,032
Analog Population Losing Service	
Population Gaining Digital Service	
Net Gain	