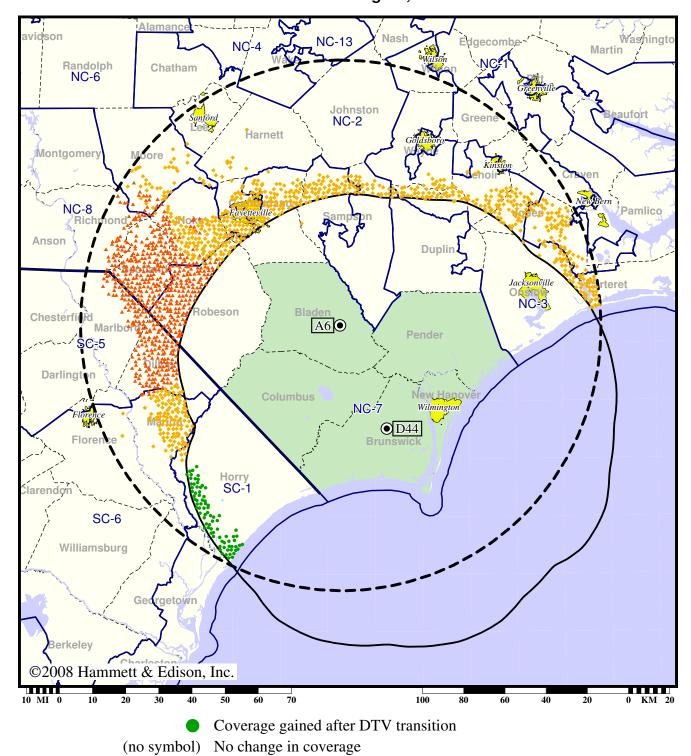
TV Station WECT • Analog Channel 6, DTV Channel 44 • Wilmington, NC

Expected Change In Coverage: Granted Construction Permit

CP (solid): 710 kW ERP at 590 m HAAT, Network: NBC vs. Analog (dashed): 100 kW ERP at 588 m HAAT, Network: NBC

Market: Wilmington, NC



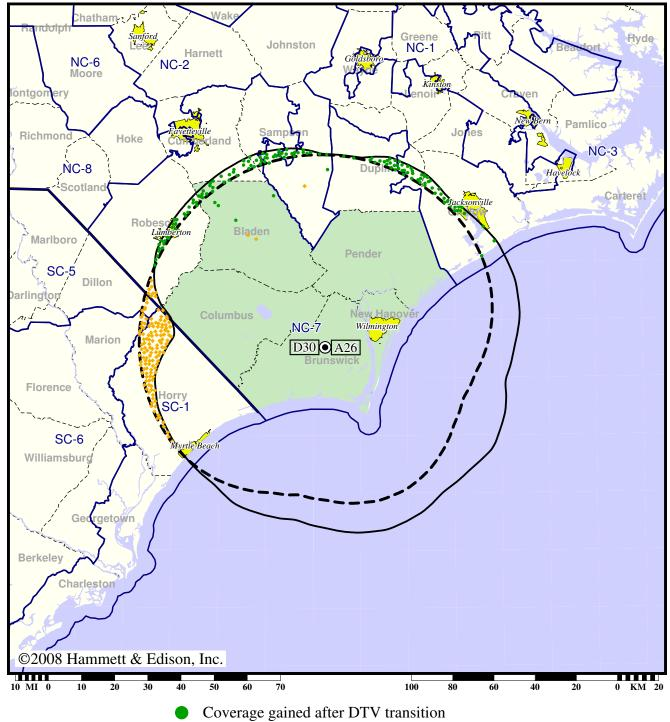
Coverage lost and no other service by same network

Station WSFX-TV • Analog Channel 26, DTV Channel 30 • Wilmington, NC

Expected Change In Coverage: Licensed Operation

Licensed (solid): 80.0 kW ERP at 590 m HAAT, Network: Fox vs. Analog (dashed): 2190 kW ERP at 500 m HAAT, Network: Fox

Market: Wilmington, NC



(no symbol) No change in coverage

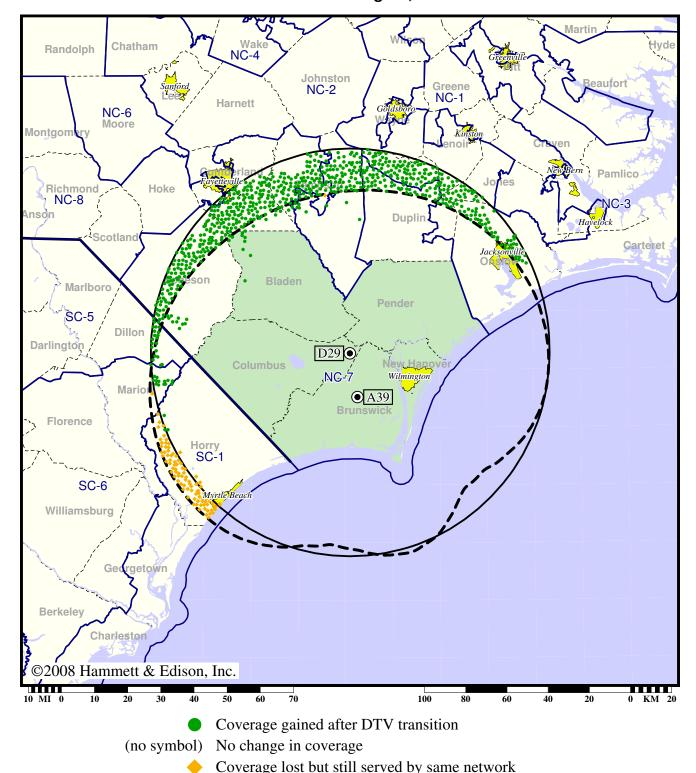
Coverage lost but still served by same network

Station WUNJ-TV • Analog Channel 39, DTV Channel 29 • Wilmington, NC

Expected Change In Coverage: Granted Construction Permit

CP (solid): 1000 kW ERP at 297 m HAAT, Network: PBS vs. Analog (dashed): 4470 kW ERP at 553 m HAAT, Network: PBS

Market: Wilmington, NC

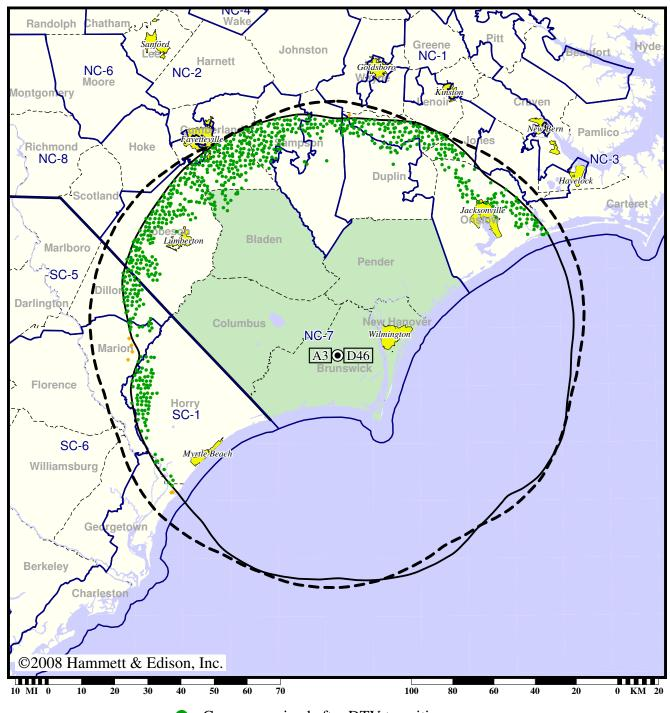


TV Station WWAY • Analog Channel 3, DTV Channel 46 • Wilmington, NC

Expected Change In Coverage: Licensed Operation

Licensed (solid): 1000 kW ERP at 590 m HAAT, Network: ABC vs. Analog (dashed): 100 kW ERP at 565 m HAAT, Network: ABC

Market: Wilmington, NC



Coverage gained after DTV transition

(no symbol) No change in coverage

Coverage lost but still served by same network