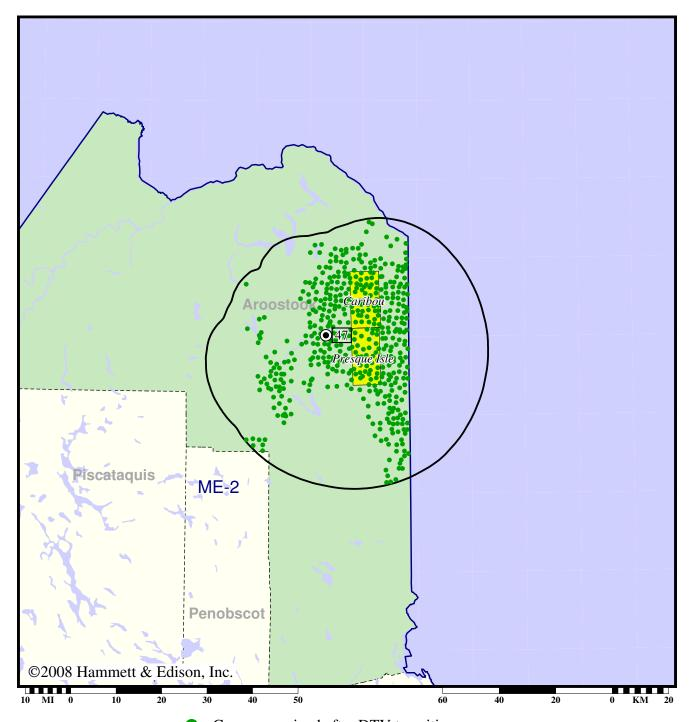
New DTV Station • Channel 47 • Presque Isle, ME

Expected Change In Coverage: Post-Transition Appendix B Facility

Appendix B (solid): 50.0 kW ERP at 86 m HAAT

Market: Presque Isle, ME



Coverage gained after DTV transition

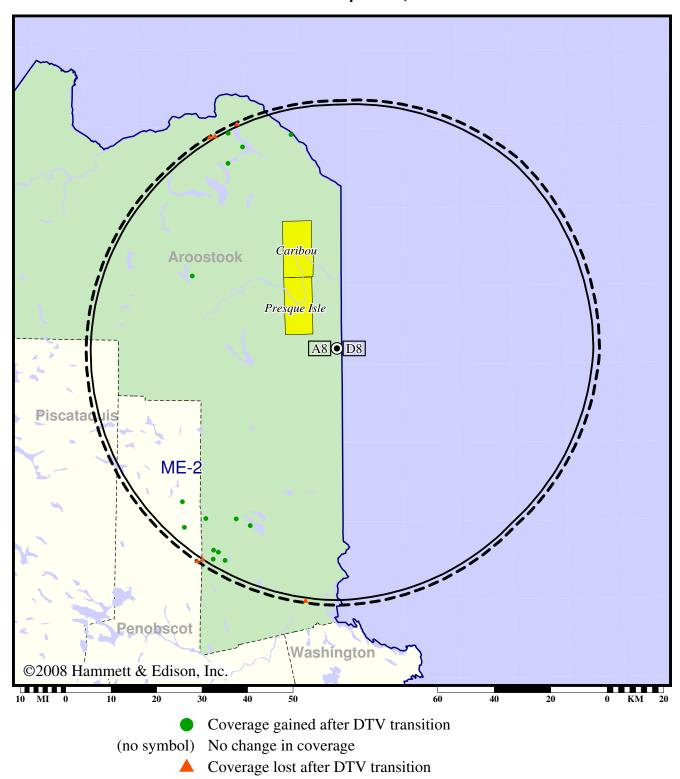
(no symbol) No change in coverage

Station WAGM-TV • Analog Channel 8, DTV Channel 8 • Presque Isle, ME

Expected Change In Coverage: Granted Construction Permit

CP (solid): 3.70 kW ERP at 350 m HAAT, Networks: CBS, Fox vs. Analog (dashed): 120 kW ERP at 350 m HAAT, Network: CBS

Market: Presque Isle, ME

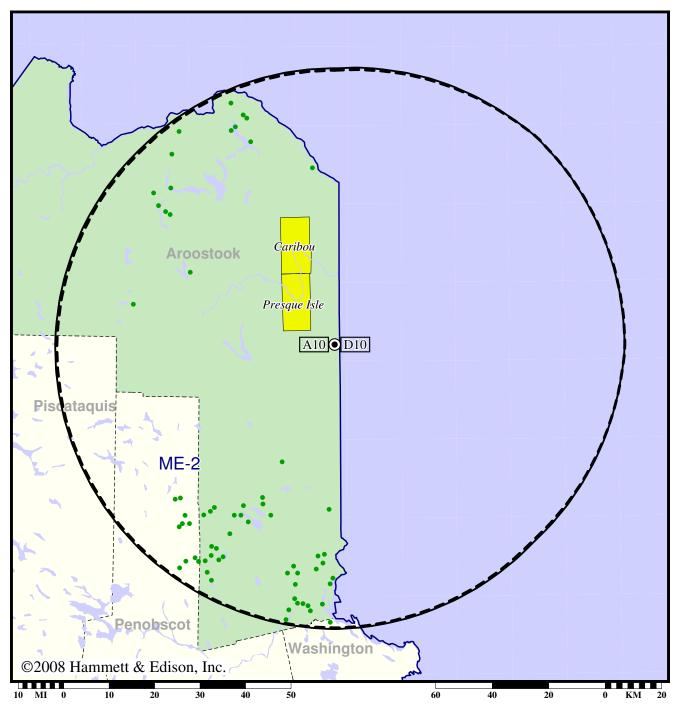


Station WMEM-TV • Analog Channel 10, DTV Channel 10 • Presque Isle, ME

Expected Change In Coverage: Granted Construction Permit

CP (solid): 14.5 kW ERP at 353 m HAAT, Network: PBS vs. Analog (dashed): 281 kW ERP at 353 m HAAT, Network: PBS

Market: Presque Isle, ME



Coverage gained after DTV transition

(no symbol) No change in coverage