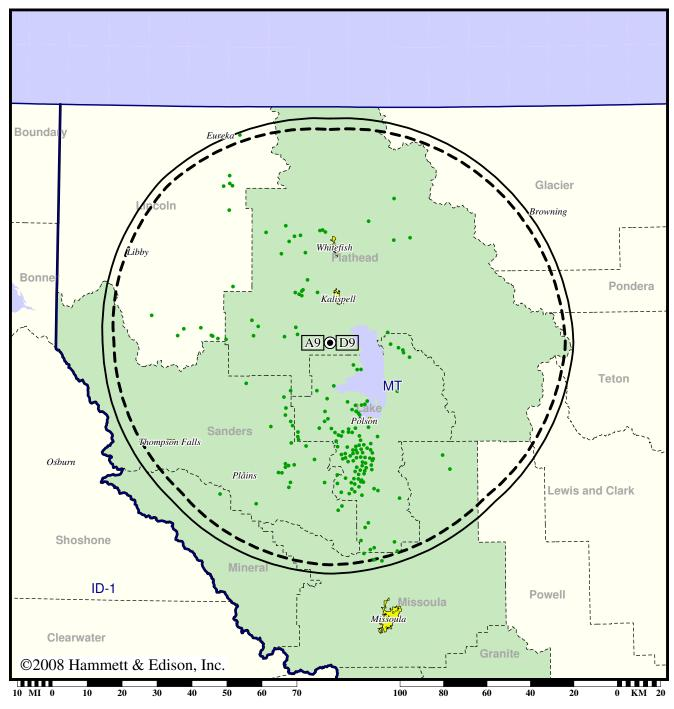
### Station KCFW-TV • Analog Channel 9, DTV Channel 9 • Kalispell, MT

## **Expected Change In Coverage: Granted Construction Permit**

CP (solid): 2.50 kW ERP at 850 m HAAT, Network: NBC vs. Analog (dashed): 26.3 kW ERP at 850 m HAAT, Network: NBC

Market: Missoula, MT



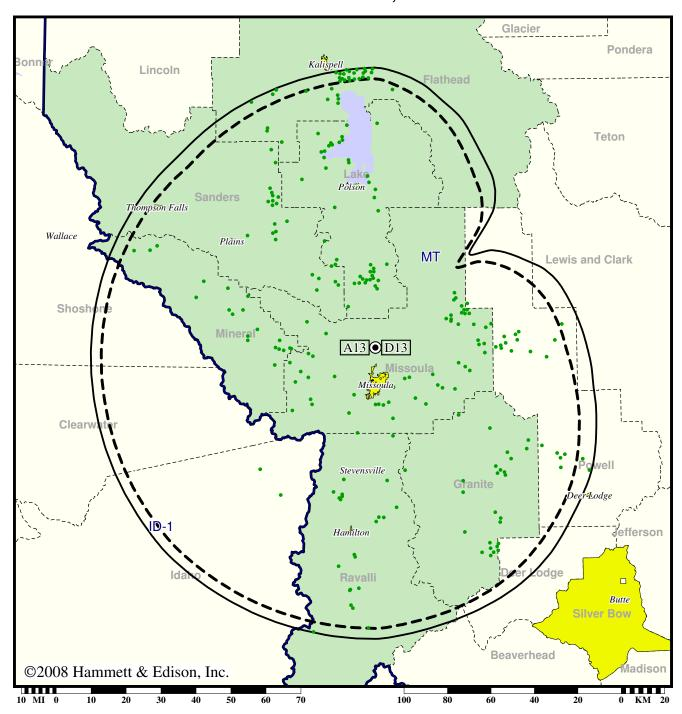
Coverage gained after DTV transition

### Station KECI-TV · Analog Channel 13, DTV Channel 13 · Missoula, MT

# **Expected Change In Coverage: Granted Construction Permit**

CP (solid): 30.0 kW ERP at 610 m HAAT, Network: NBC vs. Analog (dashed): 229 kW ERP at 610 m HAAT, Network: NBC

Market: Missoula, MT



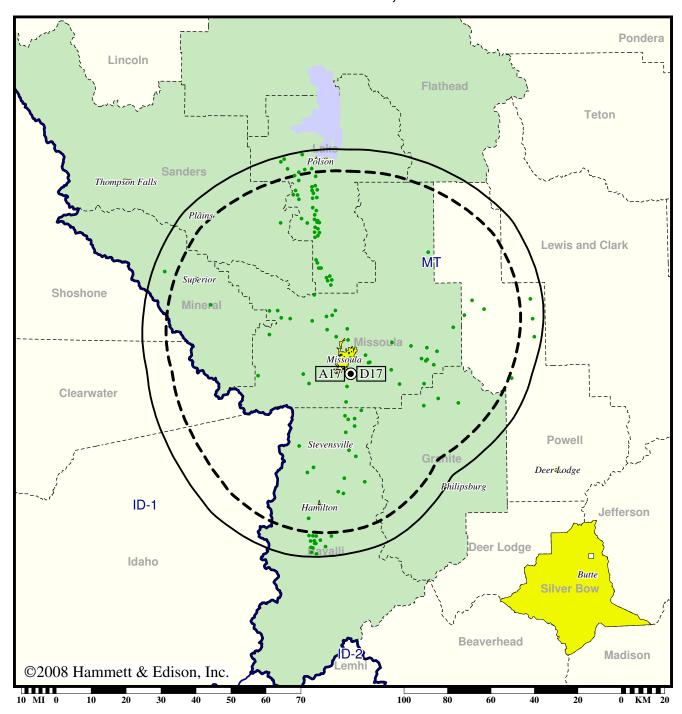
Coverage gained after DTV transition

### TV Station KMMF • Analog Channel 17, DTV Channel 17 • Missoula, MT

# **Expected Change In Coverage: Granted Construction Permit**

CP (solid): 50.0 kW ERP at 628 m HAAT, Network: Fox vs. Analog (dashed): 589 kW ERP at 628 m HAAT, Network: Fox

Market: Missoula, MT



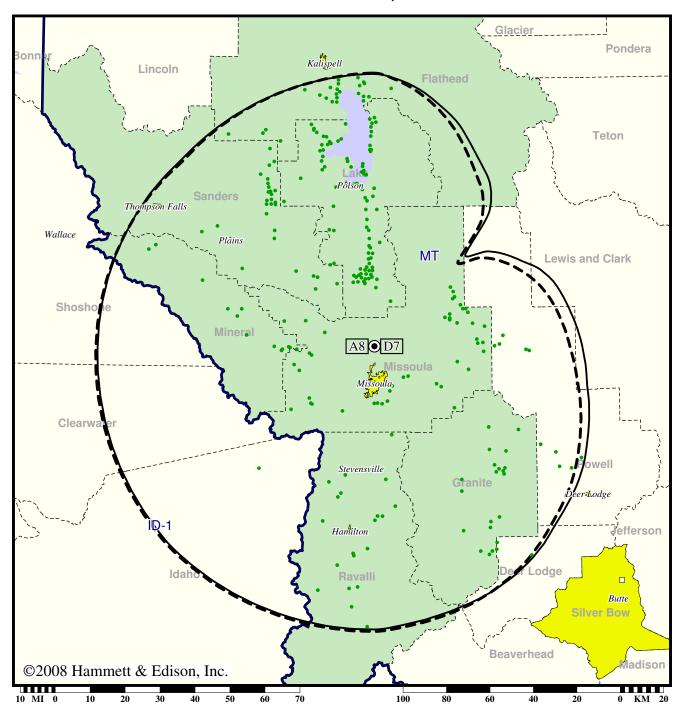
Coverage gained after DTV transition

## Station KPAX-TV • Analog Channel 8, DTV Channel 7 • Missoula, MT

# **Expected Change In Coverage: Post-Transition Appendix B Facility**

Appendix B (solid): 22.5 kW ERP at 654 m HAAT, Network: CBS vs. Analog (dashed): 275 kW ERP at 655 m HAAT, Network: CBS

Market: Missoula, MT



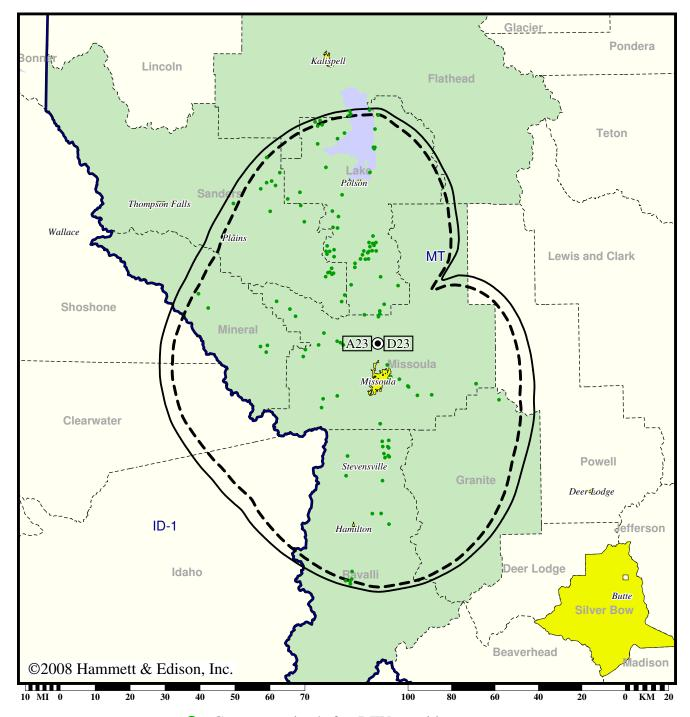
Coverage gained after DTV transition

### TV Station KTMF · Analog Channel 23, DTV Channel 23 · Missoula, MT

## **Expected Change In Coverage: Granted Construction Permit**

CP (solid): 92.6 kW ERP at 642 m HAAT, Network: ABC vs. Analog (dashed): 1820 kW ERP at 642 m HAAT, Network: ABC

Market: Missoula, MT



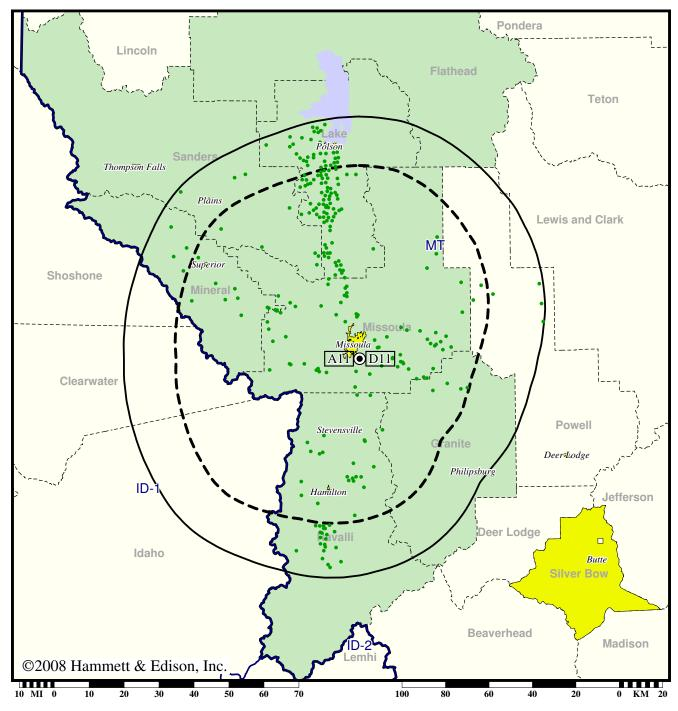
Coverage gained after DTV transition

### Station KUFM-TV • Analog Channel 11, DTV Channel 11 • Missoula, MT

# **Expected Change In Coverage: Granted Construction Permit**

CP (solid): 5.80 kW ERP at 634 m HAAT, Network: PBS vs. Analog (dashed): 9.06 kW ERP at 631 m HAAT, Network: PBS

Market: Missoula, MT



Coverage gained after DTV transition