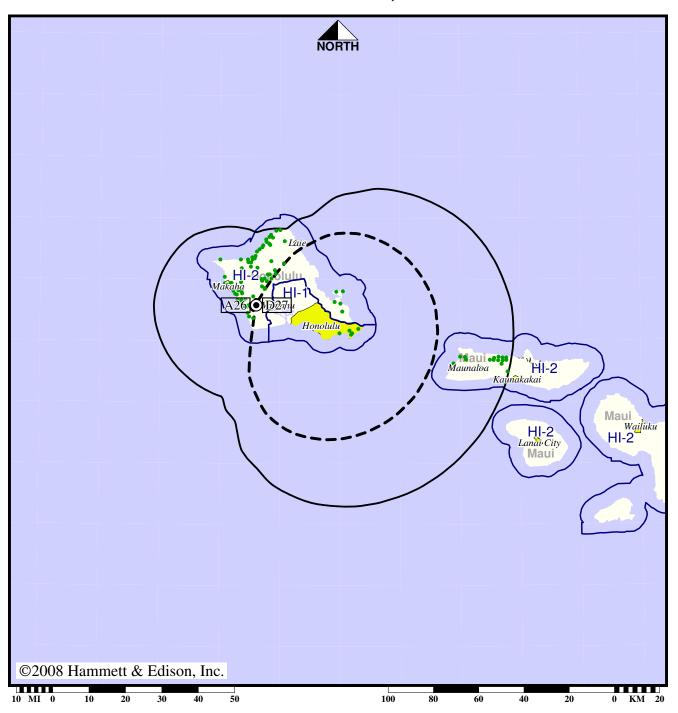
### Station KAAH-TV • Analog Channel 26, DTV Channel 27 • Honolulu, HI

# **Expected Change In Coverage: Licensed Operation**

Licensed (solid): 262 kW ERP at 580 m HAAT vs. Analog (dashed): 269 kW ERP at 580 m HAAT

Market: Honolulu, HI



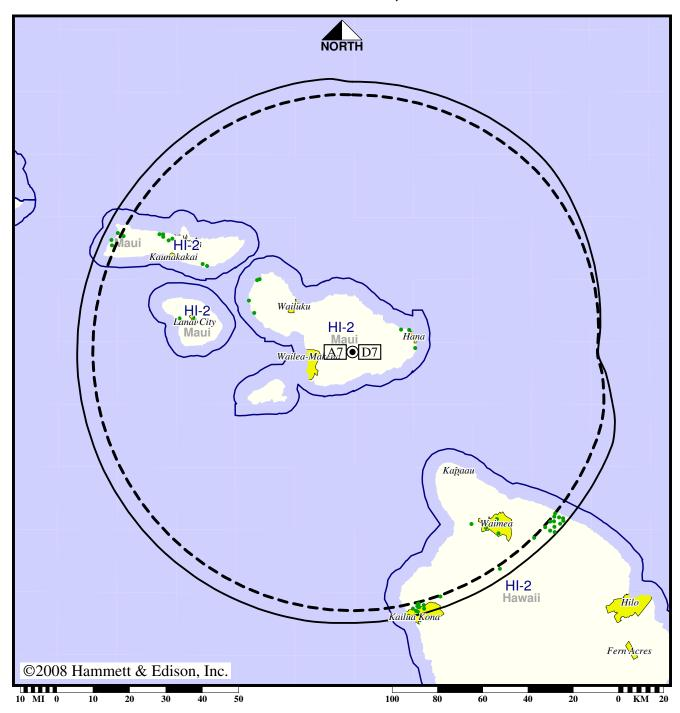
Coverage gained after DTV transition

#### Station KAII-TV • Analog Channel 7, DTV Channel 7 • Wailuku, HI

### **Expected Change In Coverage: Post-Transition Appendix B Facility**

Appendix B (solid): 3.69 kW ERP at 1809 m HAAT, Network: Fox vs. Analog (dashed): 29.5 kW ERP at 1811 m HAAT, Network: Fox

Market: Honolulu, HI

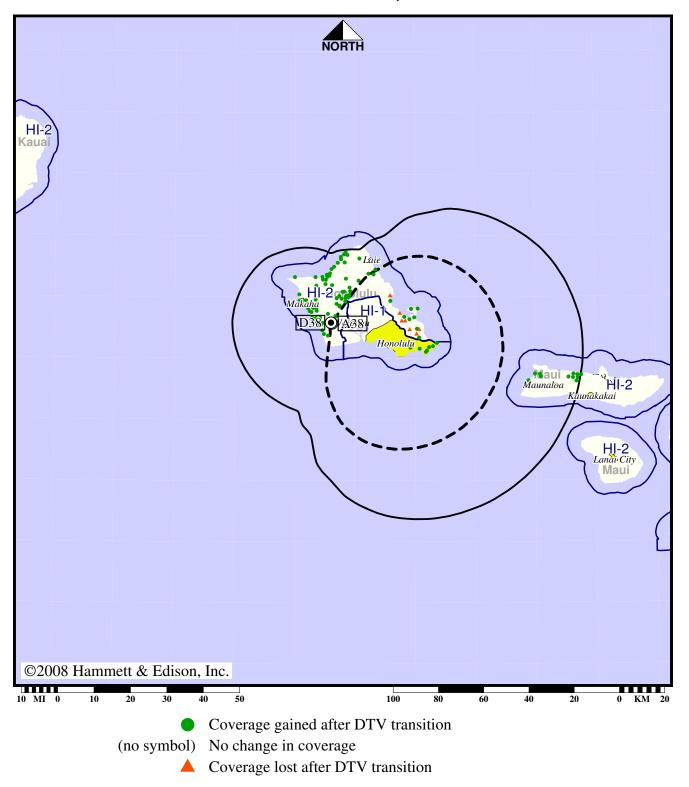


Coverage gained after DTV transition

#### TV Station KALO • Analog Channel 38, DTV Channel 38 • Honolulu, HI

# **Expected Change In Coverage: Granted Rulemaking Petition**

Granted Rulemaking (solid): 262 kW ERP at 577 m HAAT vs. Analog (dashed): 206 kW ERP at 579 m HAAT

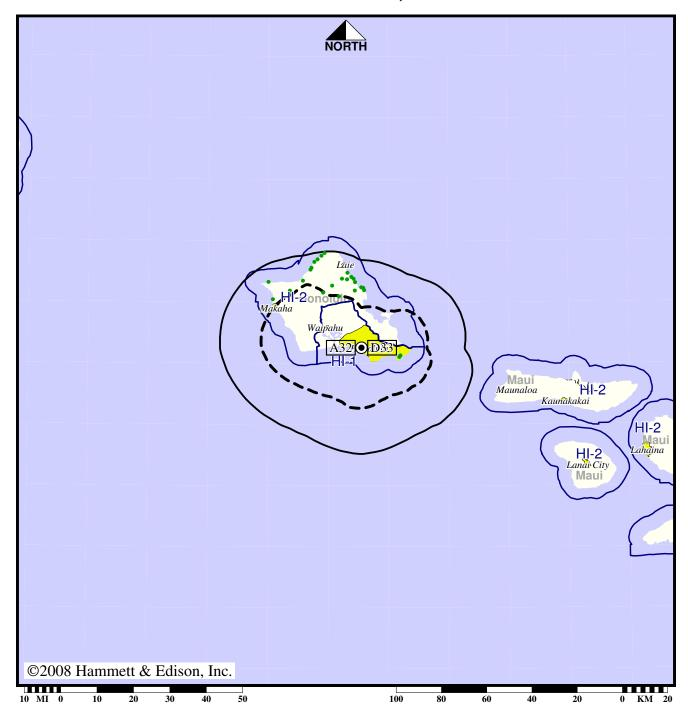


#### TV Station KBFD • Analog Channel 32, DTV Channel 33 • Honolulu, HI

# **Expected Change In Coverage: Post-Transition Appendix B Facility**

Appendix B (solid): 49.6 kW ERP at 1 m HAAT vs. Analog (dashed): 145 kW ERP at -5 m HAAT

Market: Honolulu, HI



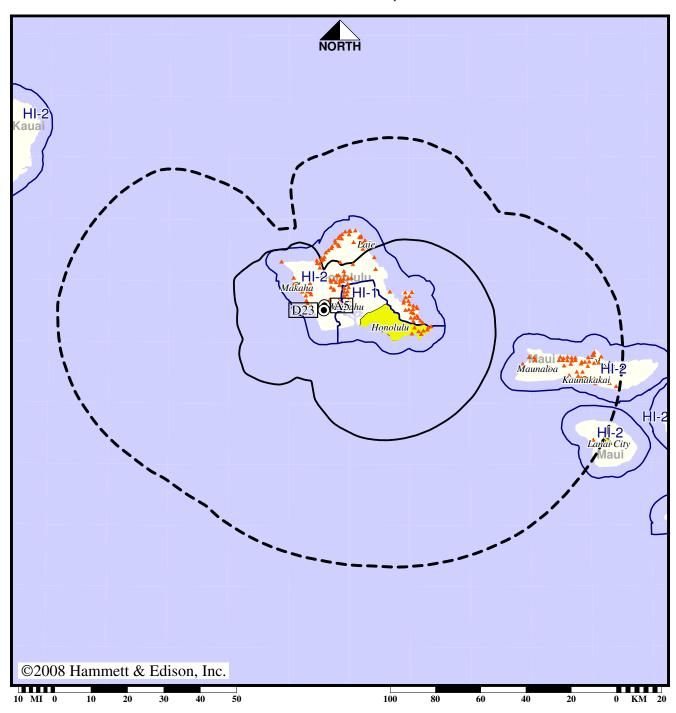
Coverage gained after DTV transition

## TV Station KFVE • Analog Channel 5, DTV Channel 23 • Honolulu, HI

# **Expected Change In Coverage: Granted Construction Permit**

CP (solid): 5.40 kW ERP at 446 m HAAT vs. Analog (dashed): 95.5 kW ERP at 629 m HAAT

Market: Honolulu, HI



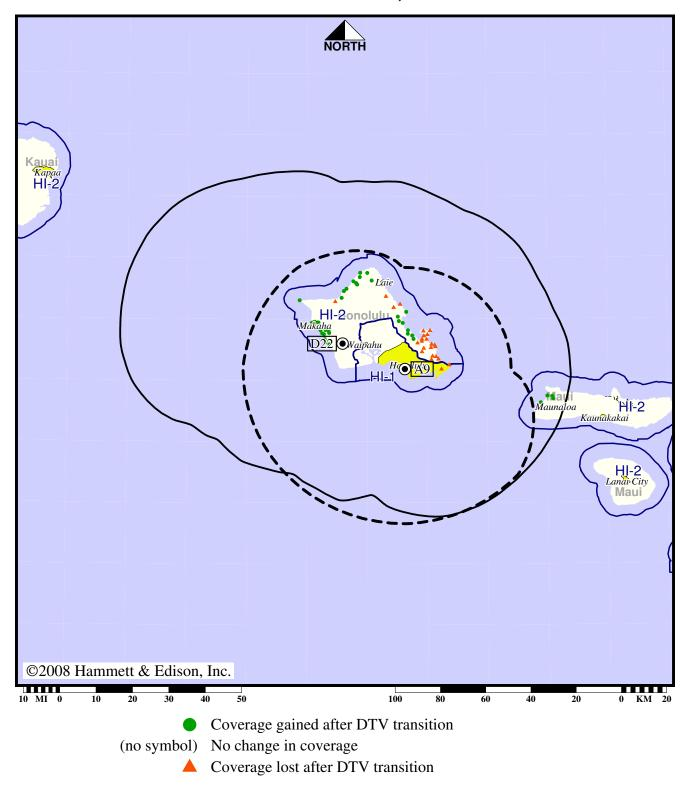
(no symbol) No change in coverage

▲ Coverage lost after DTV transition

#### TV Station KGMB • Analog Channel 9, DTV Channel 22 • Honolulu, HI

### **Expected Change In Coverage: Granted Rulemaking Petition**

Granted Rulemaking (solid): 40.0 kW ERP at 666 m HAAT, Network: CBS vs. Analog (dashed): 105 kW ERP at -12 m HAAT, Network: CBS

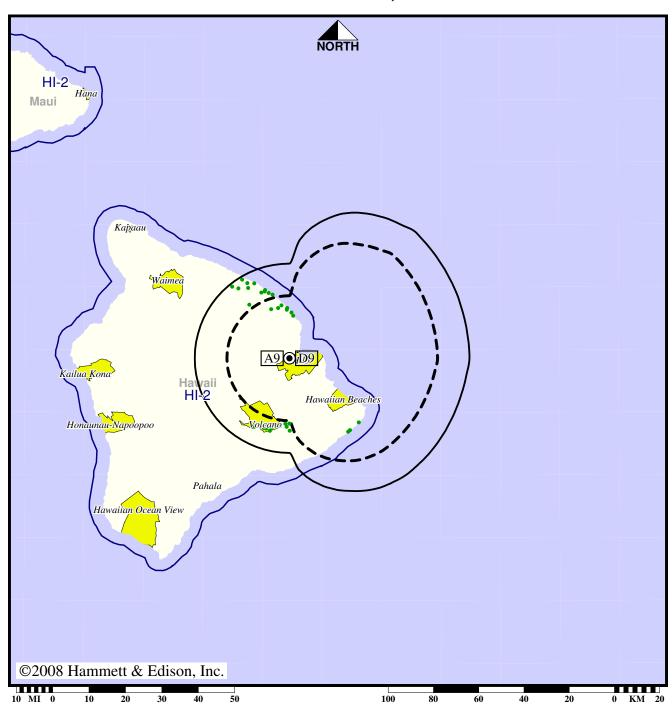


#### Station KGMD-TV • Analog Channel 9, DTV Channel 9 • Hilo, HI

### **Expected Change In Coverage: Granted Construction Permit**

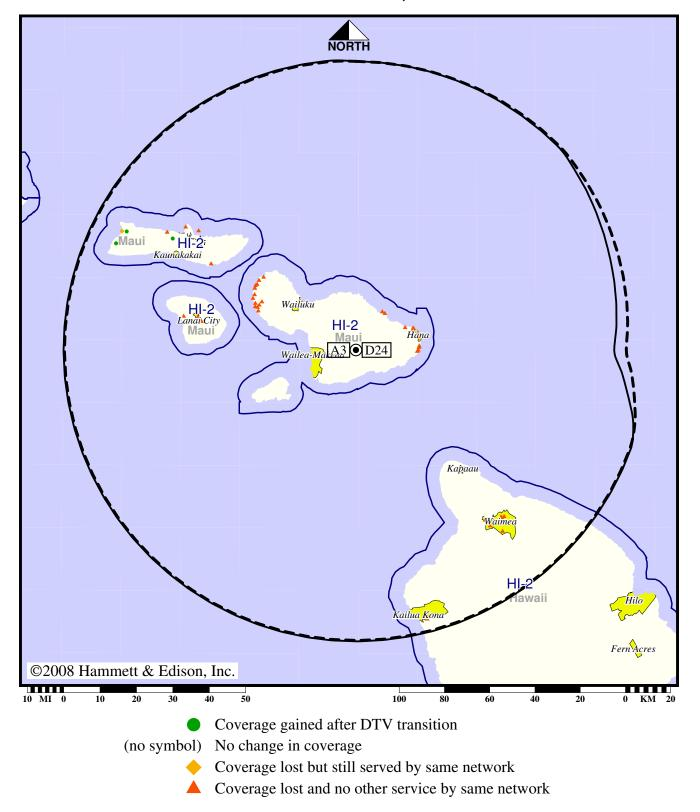
CP (solid): 1.55 kW ERP at -89 m HAAT, Network: CBS vs. Analog (dashed): 10.0 kW ERP at -89 m HAAT, Network: CBS

Market: Honolulu, HI



Coverage gained after DTV transition

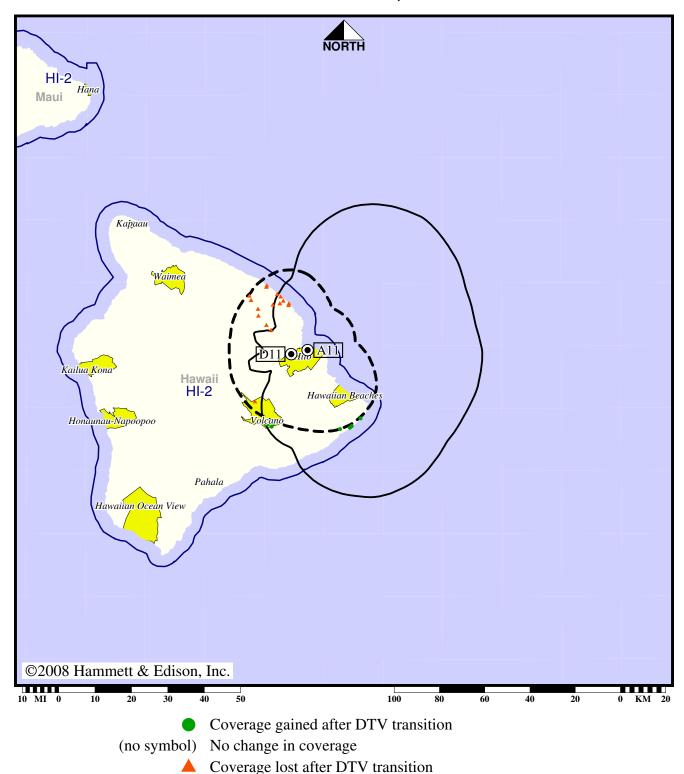
Appendix B (solid): 72.4 kW ERP at 1814 m HAAT, Network: CBS vs. Analog (dashed): 14.1 kW ERP at 1814 m HAAT, Network: CBS



#### Station KHAW-TV • Analog Channel 11, DTV Channel 11 • Hilo, HI

### **Expected Change In Coverage: Granted Construction Permit**

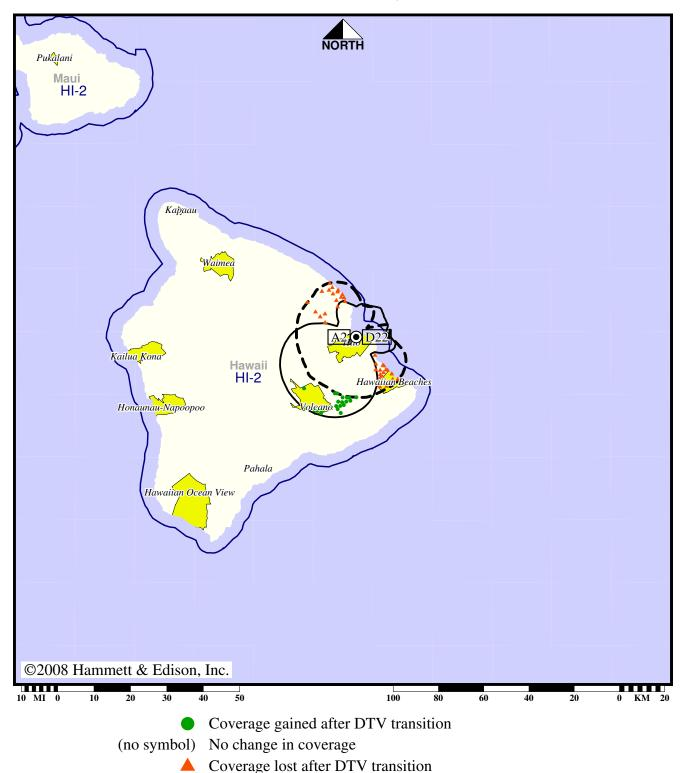
CP (solid): 3.35 kW ERP at 30 m HAAT, Network: Fox vs. Analog (dashed): 30.9 kW ERP at -180 m HAAT, Network: Fox



#### Station KHBC-TV • Analog Channel 2, DTV Channel 22 • Hilo, HI

# **Expected Change In Coverage: Licensed Operation**

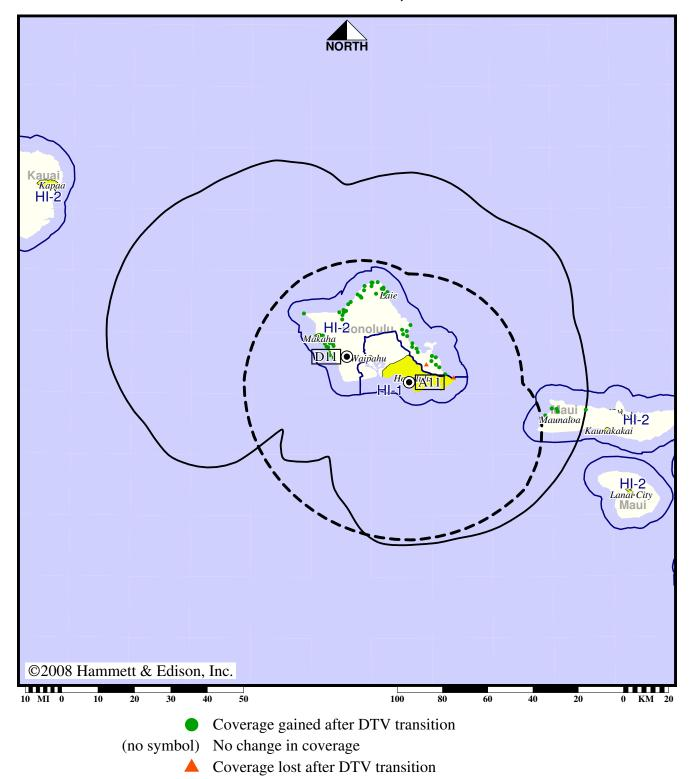
Licensed (solid): 8.00 kW ERP at -170 m HAAT, Network: NBC vs. Analog (dashed): 2.29 kW ERP at -176 m HAAT, Network: NBC



#### TV Station KHET • Analog Channel 11, DTV Channel 11 • Honolulu, HI

## **Expected Change In Coverage: Granted Construction Permit**

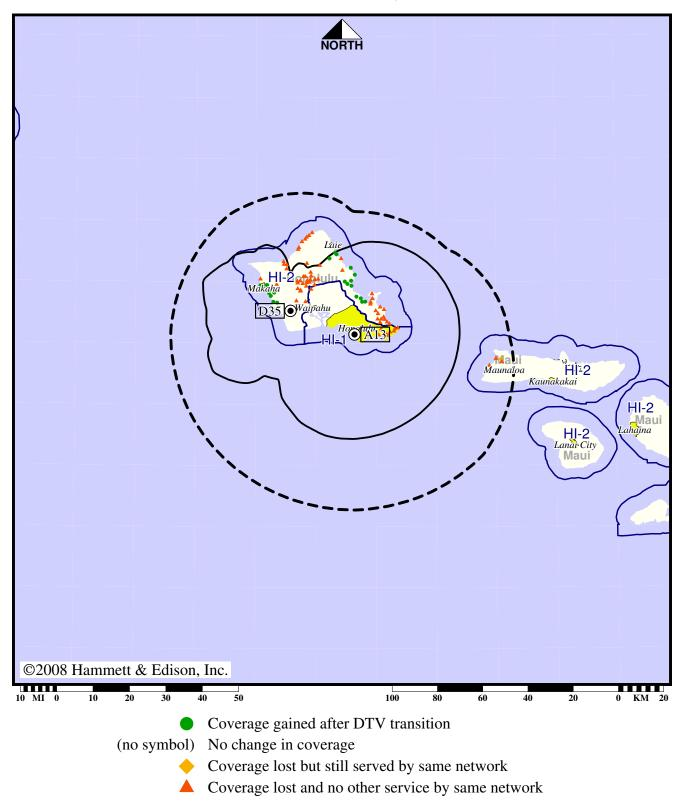
CP (solid): 3.20 kW ERP at 625 m HAAT, Network: PBS vs. Analog (dashed): 148 kW ERP at -25 m HAAT, Network: PBS



#### TV Station KHNL • Analog Channel 13, DTV Channel 35 • Honolulu, HI

### **Expected Change In Coverage: Licensed Operation**

Licensed (solid): 5.90 kW ERP at 453 m HAAT, Network: NBC vs. Analog (dashed): 316 kW ERP at 48 m HAAT, Network: NBC

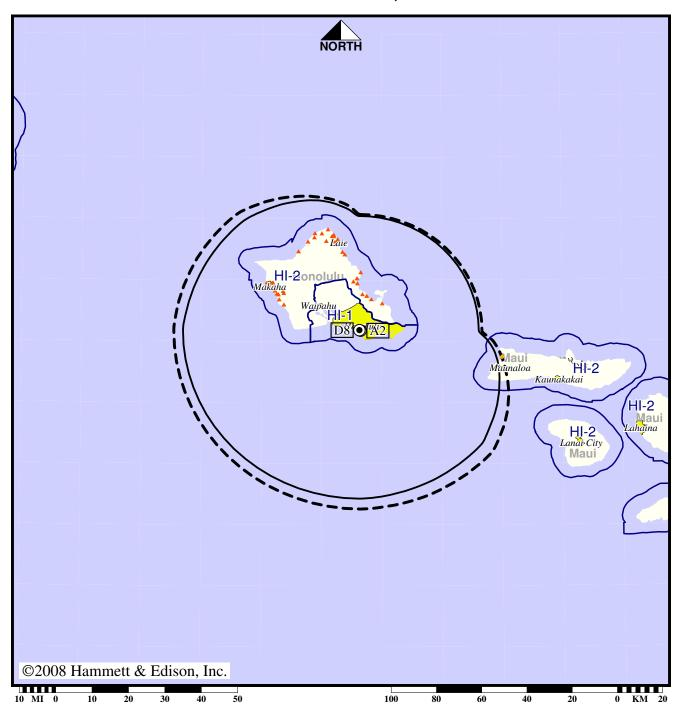


#### Station KHON-TV • Analog Channel 2, DTV Channel 8 • Honolulu, HI

## **Expected Change In Coverage: Licensed Operation**

Licensed (solid): 7.20 kW ERP at -12 m HAAT, Network: Fox vs. Analog (dashed): 50.0 kW ERP at 18 m HAAT, Network: Fox

Market: Honolulu, HI



(no symbol) No change in coverage

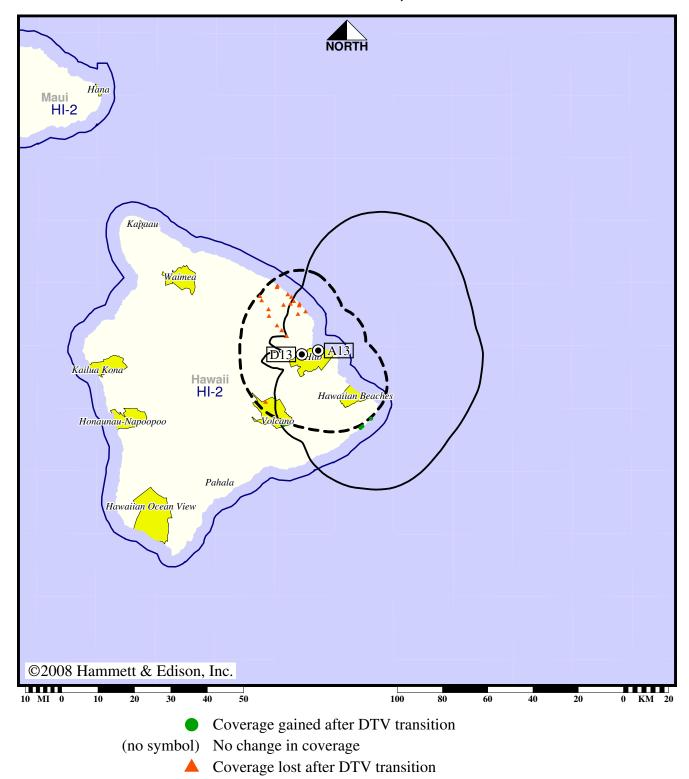
Coverage lost but still served by same network

Coverage lost and no other service by same network

#### TV Station KHVO • Analog Channel 13, DTV Channel 13 • Hilo, HI

### **Expected Change In Coverage: Granted Construction Permit**

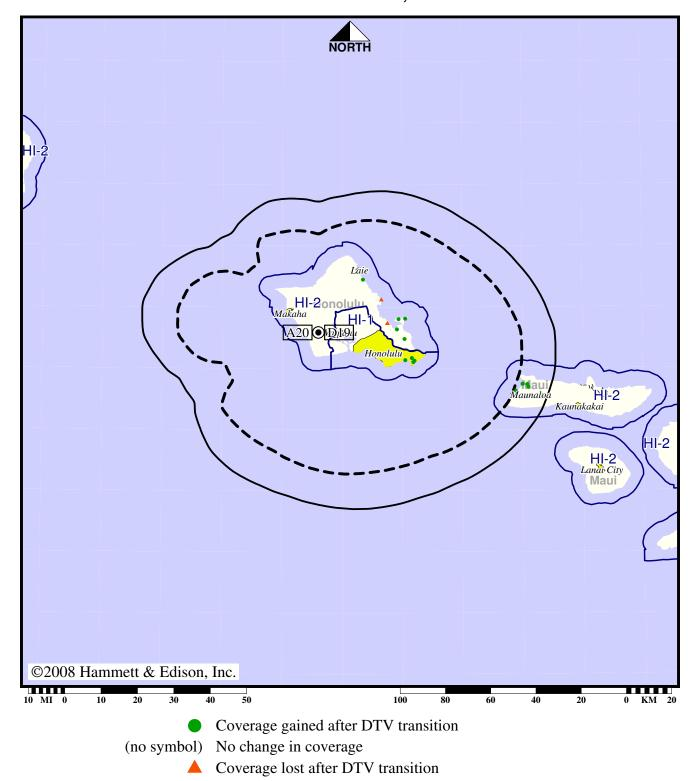
CP (solid): 2.00 kW ERP at -92 m HAAT, Network: ABC vs. Analog (dashed): 30.9 kW ERP at -180 m HAAT, Network: ABC



#### TV Station KIKU • Analog Channel 20, DTV Channel 19 • Honolulu, HI

# **Expected Change In Coverage: Licensed Operation**

Licensed (solid): 60.7 kW ERP at 606 m HAAT vs. Analog (dashed): 468 kW ERP at 622 m HAAT

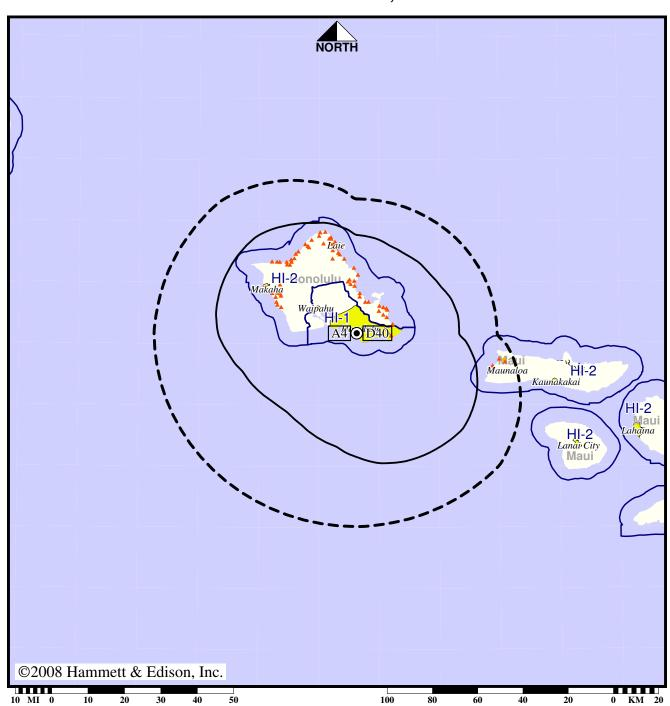


#### TV Station KITV • Analog Channel 4, DTV Channel 40 • Honolulu, HI

# **Expected Change In Coverage: Licensed Operation**

Licensed (solid): 85.0 kW ERP at 1 m HAAT, Network: ABC vs. Analog (dashed): 100 kW ERP at 14 m HAAT, Network: ABC

Market: Honolulu, HI



(no symbol) No change in coverage

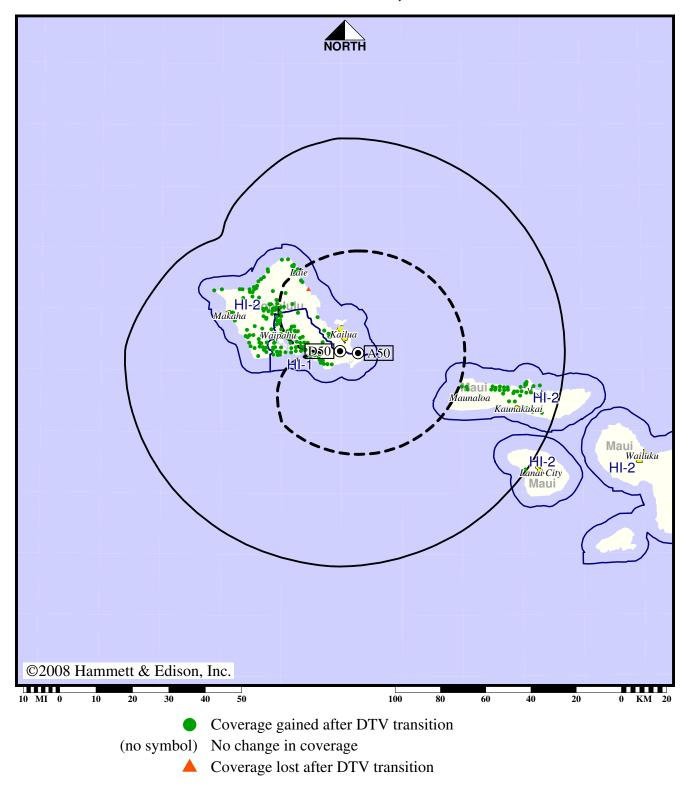
Coverage lost but still served by same network

Coverage lost and no other service by same network

#### TV Station KKAI • Analog Channel 50, DTV Channel 50 • Kailua, HI

### **Expected Change In Coverage: Post-Transition Appendix B Facility**

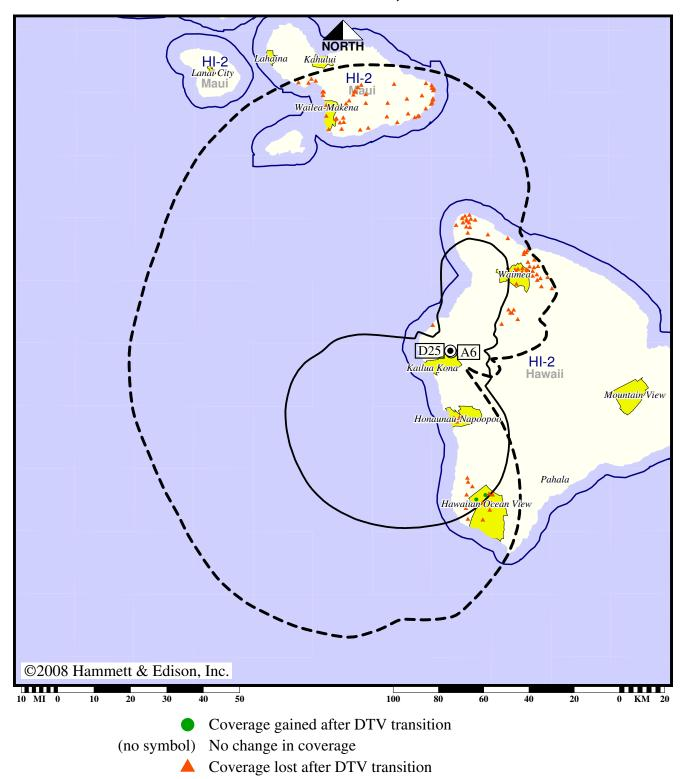
Appendix B (solid): 50.0 kW ERP at 632 m HAAT vs. Analog (dashed): 19.0 kW ERP at 340 m HAAT



#### TV Station KLEI · Analog Channel 6, DTV Channel 25 · Kailua Kona, HI

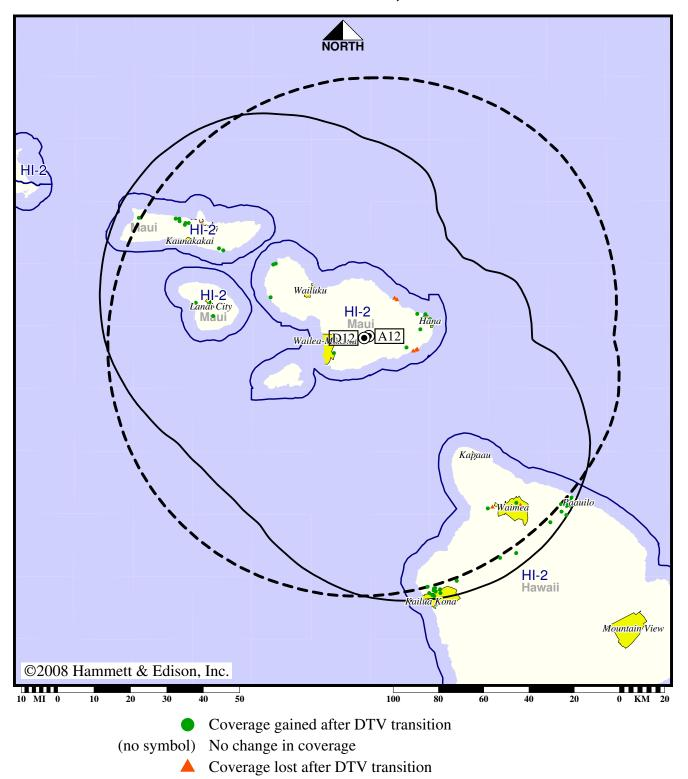
## **Expected Change In Coverage: Licensed Operation**

Licensed (solid): 2.50 kW ERP at 871 m HAAT vs. Analog (dashed): 52.5 kW ERP at 887 m HAAT



### **Expected Change In Coverage: Post-Transition Appendix B Facility**

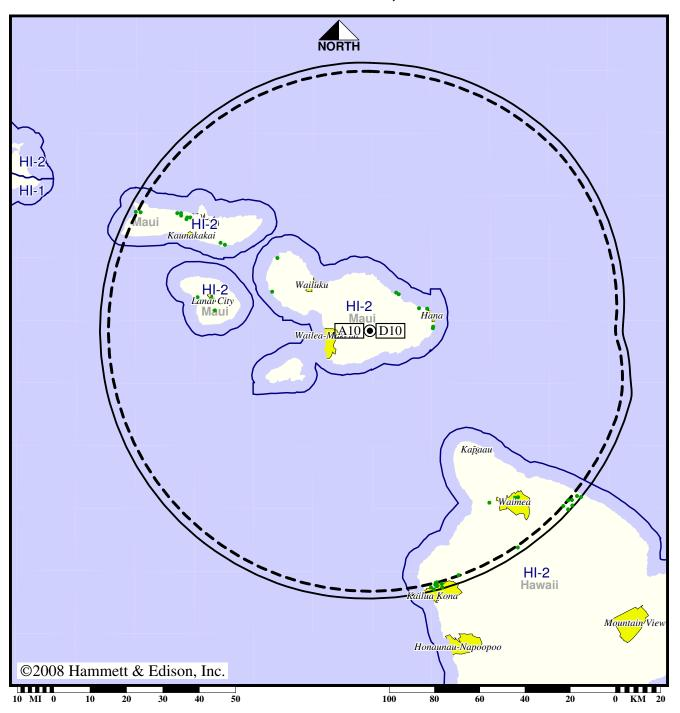
Appendix B (solid): 3.94 kW ERP at 1664 m HAAT, Network: ABC vs. Analog (dashed): 37.2 kW ERP at 1759 m HAAT, Network: ABC



### **Expected Change In Coverage: Post-Transition Appendix B Facility**

Appendix B (solid): 3.20 kW ERP at 1811 m HAAT, Network: PBS vs. Analog (dashed): 31.6 kW ERP at 1811 m HAAT, Network: PBS

Market: Honolulu, HI

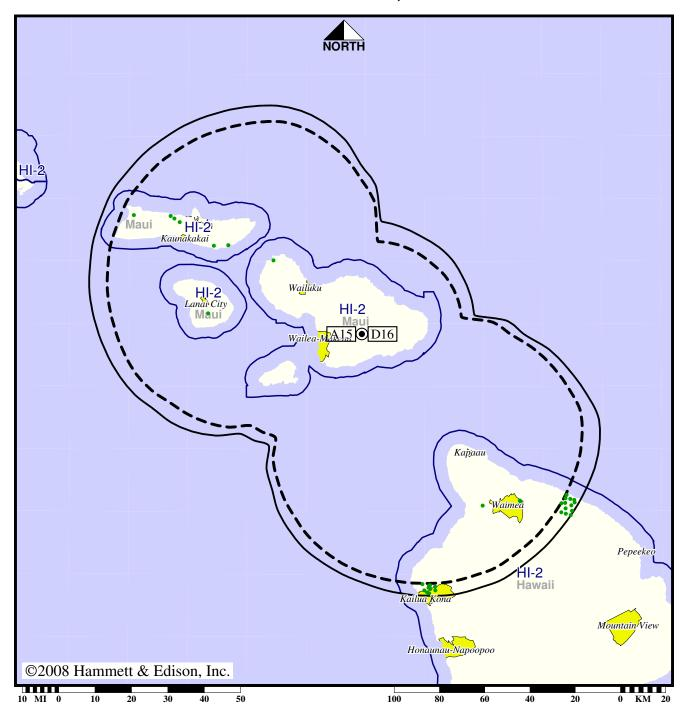


Coverage gained after DTV transition

### **Expected Change In Coverage: Post-Transition Appendix B Facility**

Appendix B (solid): 50.0 kW ERP at 1723 m HAAT, Network: NBC vs. Analog (dashed): 759 kW ERP at 1723 m HAAT, Network: NBC

Market: Honolulu, HI

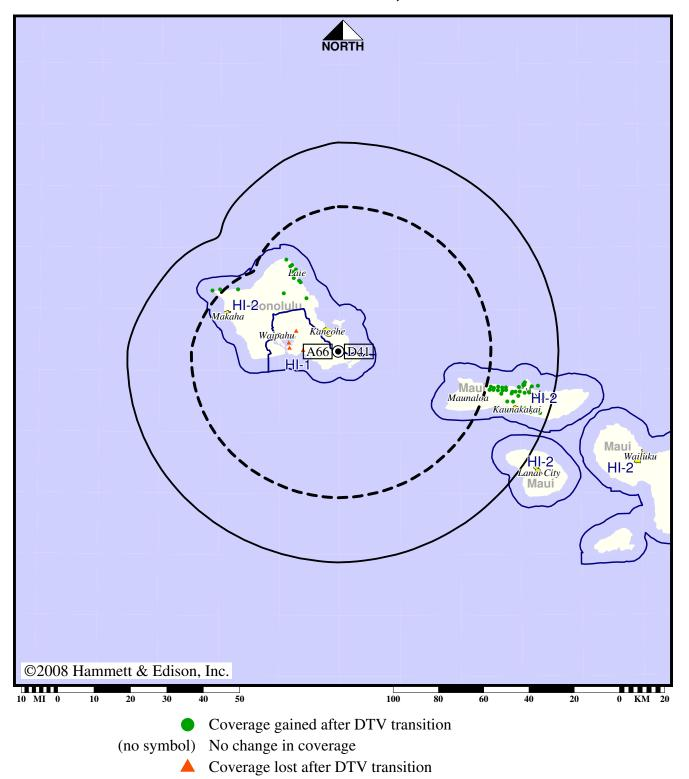


Coverage gained after DTV transition

#### TV Station KPXO • Analog Channel 66, DTV Channel 41 • Kaneohe, HI

### **Expected Change In Coverage: Licensed Operation**

Licensed (solid): 34.0 kW ERP at 632 m HAAT vs. Analog (dashed): 95.5 kW ERP at 632 m HAAT

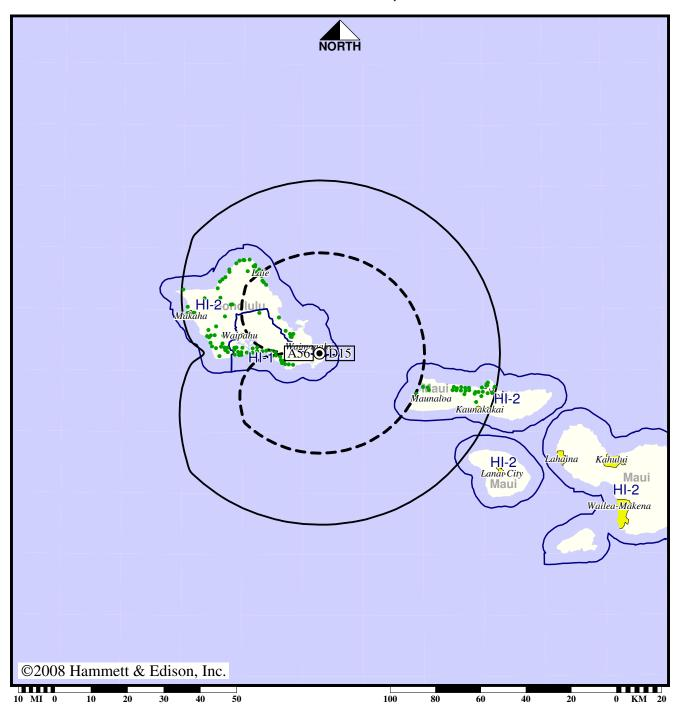


### TV Station KUPU • Analog Channel 56, DTV Channel 15 • Waimanalo, HI

## **Expected Change In Coverage: Granted Rulemaking Petition**

Granted Rulemaking (solid): 12.0 kW ERP at 373 m HAAT vs. Analog (dashed): 19.0 kW ERP at 340 m HAAT

Market: Honolulu, HI



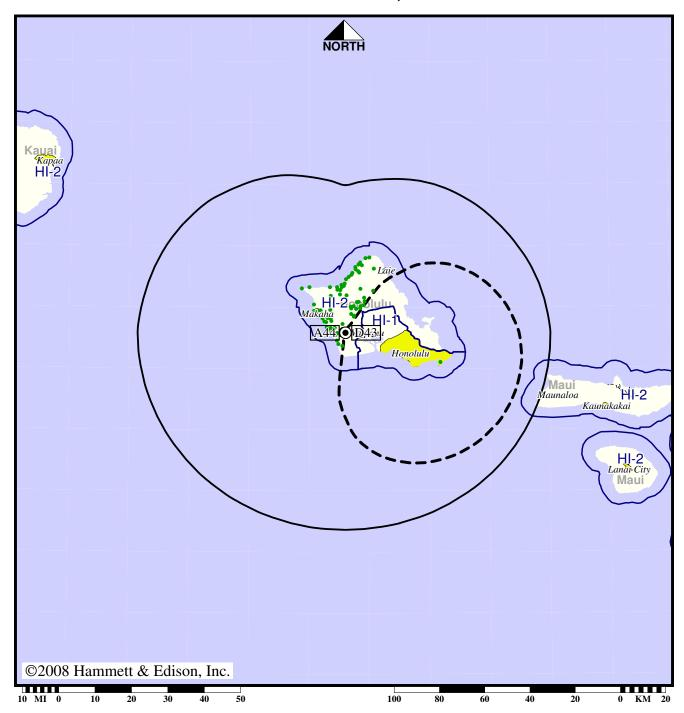
Coverage gained after DTV transition

### TV Station KWBN • Analog Channel 44, DTV Channel 43 • Honolulu, HI

# **Expected Change In Coverage: Granted Construction Permit**

CP (solid): 22.0 kW ERP at 577 m HAAT vs. Analog (dashed): 303 kW ERP at 580 m HAAT

Market: Honolulu, HI



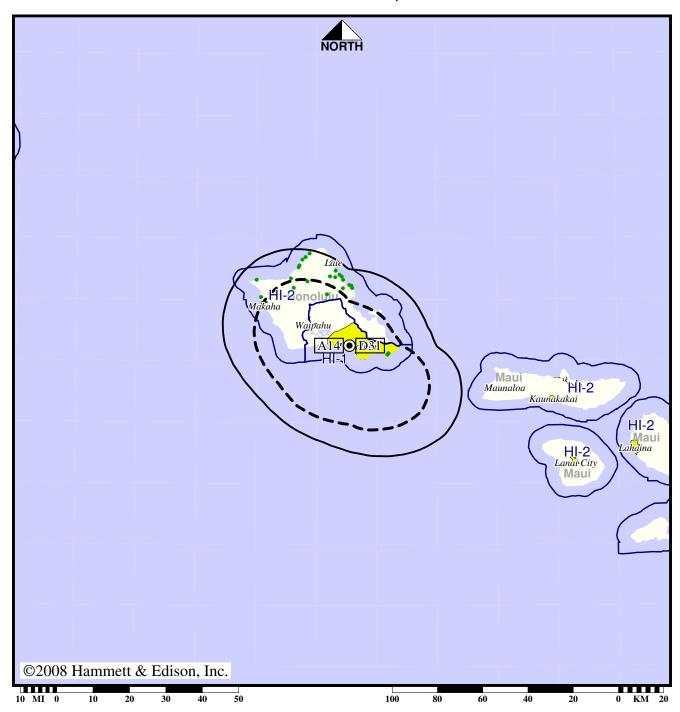
Coverage gained after DTV transition

#### TV Station KWHE • Analog Channel 14, DTV Channel 31 • Honolulu, HI

# **Expected Change In Coverage: Licensed Operation**

Licensed (solid): 20.1 kW ERP at 5 m HAAT vs. Analog (dashed): 75.9 kW ERP at 8 m HAAT

Market: Honolulu, HI

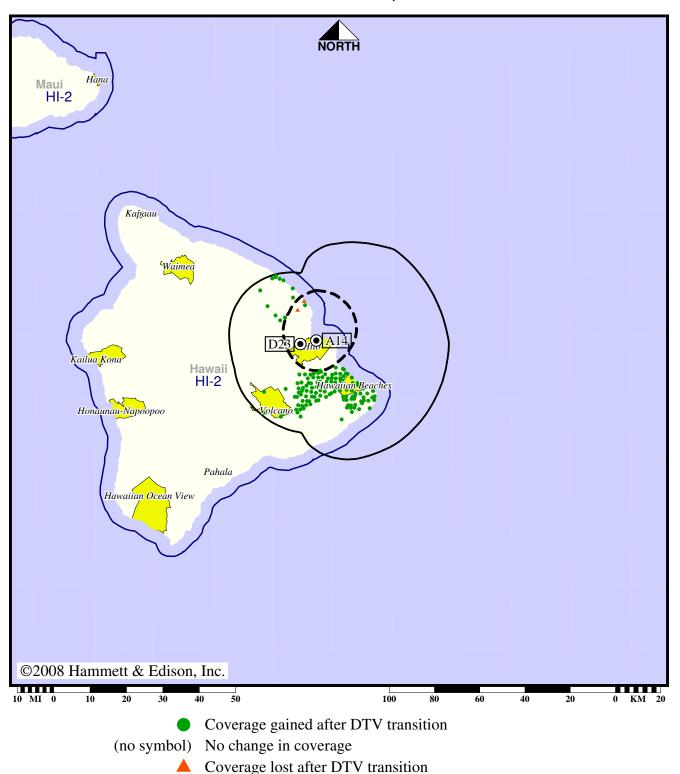


Coverage gained after DTV transition

### TV Station KWHH • Analog Channel 14, DTV Channel 23 • Hilo, HI

# **Expected Change In Coverage: Licensed Operation**

Licensed (solid): 14.9 kW ERP at 33 m HAAT vs. Analog (dashed): 13.2 kW ERP at -170 m HAAT

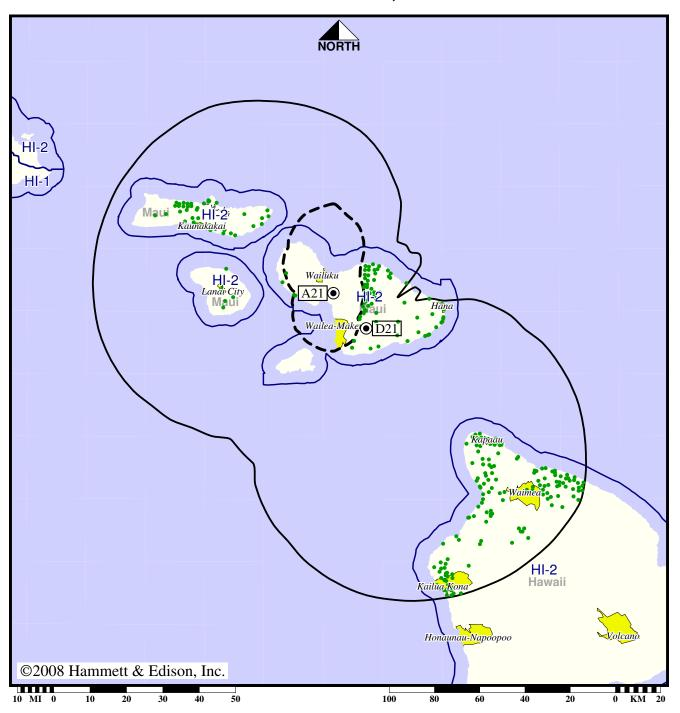


### TV Station KWHM • Analog Channel 21, DTV Channel 21 • Wailuku, HI

### **Expected Change In Coverage: Post-Transition Appendix B Facility**

Appendix B (solid): 53.1 kW ERP at 1298 m HAAT vs. Analog (dashed): 126 kW ERP at -113 m HAAT

Market: Honolulu, HI



Coverage gained after DTV transition