Content Domain	Main Topic	Cognitive Domain
EARTH SCIENCE	Earth in the Solar System and Universe	Conceptual Understanding

# Which diagram shows shadow

At different times during a sunny day a tree was seen to cast a shadow of different length as shown in the diagrams below. Which diagram shows the shadow at mid-day (12 noon)?











A

B

)

(E)

Item Number: S011027

# **Overall Percent Correct**

Chinese Taipei	88	<b>A</b>
Hong Kong, SAR	86	
Japan	86	
Hungary	83	
England	83	
Lithuania	78	
Singapore	78	
Italy	77	
Australia	75	
Latvia	75	
Moldova, Republic of	75	
New Zealand	75	
Belgium (Flemish)	75	
Norway	72	0
Netherlands	70	0
Slovenia	70	O
United States	70	O
International average	70	
Russian Federation	69	0
Scotland	69	0
Armenia	60	$\blacksquare$
Philippines	57	▼ ▼ ▼
Cyprus	52	$\blacksquare$
Iran, Islamic Republic of	47	$\blacksquare$
Tunisia	42	▼
Morocco	35	$\blacksquare$

Country average vs. International average:

Higher A
Not different O
Lower 

Not different O

**Correct Response:** 

C

Content Domain	Main Topic	Cognitive Domain
EARTH SCIENCE	Earth in the Solar System and Universe	Factual Knowledge

## Which is hottest

Which of these is hottest?

(A) The Earth
(B) Mars
(C) The Moon
(D) The Sun

# **Overall Percent Correct**

Norway	99	<b>A</b>
Latvia	98	
Lithuania	98	
Moldova, Republic of	98	
Russian Federation	98	
Scotland	98	
Belgium (Flemish)	98	
New Zealand	97	
Slovenia	97	
United States	97	
England	97	
Australia	96	
Hungary	96	
Netherlands	96	
Singapore	96	
Armenia	92	0
Italy	92	O
International average	91	
Japan	90	0
Hong Kong, SAR	85	$\blacksquare$
Iran, Islamic Republic of	85	<b>▼</b>
Cyprus	83	$\blacksquare$
Tunisia	82	$\blacksquare$
Chinese Taipei	81	$\blacksquare$
Morocco	68	$\blacksquare$
Philippines	68	•

Country average vs.
International average:
Higher

Higher O
Lower 

A

O

Item Number: S011018

**Correct Response:** 

D

Content Domain	Main Topic	Cognitive Domain
EARTH SCIENCE	Earth in the Solar System and Universe	Factual Knowledge

## Earth's movement

Each year the Earth moves once around

- (A) Mars
- B the Sun
- © the Moon
- (D) all of the other planets

Item Number: S011022

# **Overall Percent Correct**

Russian Federation	87	•
Latvia	87 86	<u> </u>
Hungary	84	
]	84	
Iran, Islamic Republic of	82	
Armenia	-	
Lithuania	80	<b>A</b>
Norway	80	
England	79	
Moldova, Republic of	78	
United States	74	
Hong Kong, SAR	70	0
Australia	69	O
Belgium (Flemish)	69	O
Italy	68	0
International average	67	
New Zealand	66	0
Scotland	66	0
Chinasa Tainai	63	_
Chinese Taipei	03	•
Netherlands	62	<b>*</b>
'	0.5	<b>* *</b>
Netherlands	62	<ul><li>○</li><li>▼</li><li>▼</li><li>▼</li></ul>
Netherlands Singapore	62 62	$\blacksquare$
Netherlands Singapore Slovenia	62 62 60	$\blacksquare$
Netherlands Singapore Slovenia Japan	62 62 60 58	<b>* * *</b>
Netherlands Singapore Slovenia Japan Cyprus	62 62 60 58 55	$\blacksquare$
Netherlands Singapore Slovenia Japan Cyprus Philippines	62 62 60 58 55 46	<b>* * *</b>

Country average vs.
International average:
Higher

Higher O
Lower 

A

O

**Correct Response:** 

В

Content Domain	Main Topic	Cognitive Domain
EARTH SCIENCE	Earth in the Solar System and Universe	Factual Knowledge

## How much time to next full moon

Kate sees a full moon. About how much time will go by before the next full moon?

- (A) one week
- (B) two weeks
- © one month
- $\bigcirc$  one year

# **Overall Percent Correct**

Chinese Taipei	62	<b>A</b>
Latvia	47	<u> </u>
Moldova, Republic of	46	
New Zealand	45	
Slovenia	45	<u> </u>
United States	43	<u> </u>
Norway	40	Ō
Australia	39	0
Japan	38	0
Russian Federation	38	0
	38	0
England	38 37	0
Hong Kong, SAR Netherlands	37 37	0
1100100		0
International average	37	$\sim$
Singapore	36	0
Singapore Scotland	36 36	Ο
Singapore Scotland Iran, Islamic Republic of	36 36 34	0
Singapore Scotland Iran, Islamic Republic of Italy	36 36 34 34	0 0 0
Singapore Scotland Iran, Islamic Republic of Italy Belgium (Flemish)	36 36 34 34 34	0 0 0
Singapore Scotland Iran, Islamic Republic of Italy Belgium (Flemish) Philippines	36 36 34 34 34 33	0 0 0 0
Singapore Scotland Iran, Islamic Republic of Italy Belgium (Flemish) Philippines Lithuania	36 36 34 34 34 33 32	0 0 0 0
Singapore Scotland Iran, Islamic Republic of Italy Belgium (Flemish) Philippines Lithuania Armenia	36 36 34 34 34 33 32 30	0 0 0 0
Singapore Scotland Iran, Islamic Republic of Italy Belgium (Flemish) Philippines Lithuania Armenia Tunisia	36 36 34 34 34 33 32 30 27	0 0 0 0
Singapore Scotland Iran, Islamic Republic of Italy Belgium (Flemish) Philippines Lithuania Armenia Tunisia Cyprus	36 36 34 34 34 33 32 30 27 26	0 0 0
Singapore Scotland Iran, Islamic Republic of Italy Belgium (Flemish) Philippines Lithuania Armenia Tunisia Cyprus Hungary	36 36 34 34 33 32 30 27 26 26	0 0 0 0
Singapore Scotland Iran, Islamic Republic of Italy Belgium (Flemish) Philippines Lithuania Armenia Tunisia Cyprus	36 36 34 34 34 33 32 30 27 26	0 0 0 0

Country average vs. International average:

Higher O
Lower 

A

O

O

Item Number: S031060

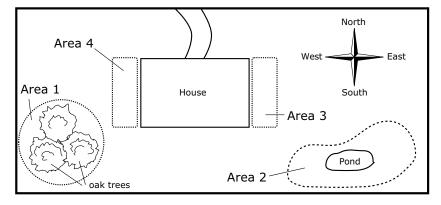
**Correct Response:** 

C

Content Domain	Main Topic	Cognitive Domain
EARTH SCIENCE	Earth in the Solar System and Universe	Reasoning and Analysis

## Garden: which side of the house gets most sun

A plan of Rebecca's house and garden is shown below. There are four areas in the garden where she would like to grow some plants (Areas 1, 2, 3, and 4).



Which side of Rebecca's house will receive the most sun in the morning?

(Check one box.)

East side (Area 3)

West side (Area 4)

Explain your answer.

Item Number: S031440

## SCORING

### **Correct Response**

EAST with explanation stating that the Sun rises in the East (or similar).

Examples: East. The Sun comes up on the East side.

East. The Sun travels from East to West.

East. When the sun comes up on that side it makes a shadow on the west side.

East. Area 4 is shaded in the morning because the Sun in on the East side.

· Other correct

### **Incorrect Response**

• EAST with no explanation or incorrect explanation. [May include a true statement that does not answer the question.]

Examples: East. Because it is closest to the pond.

East. Because it's on the East side.

East. Because the Sun travels across the sky.

• WEST with an explanation stating that the Sun rises in the West (or similar).

Examples: West. When the sun rises in the morning it's on the west.

• WEST with no explanation or other incorrect explanation.

Examples: West. The oak trees are there.

· Other incorrect (including crossed out/erased, stray marks, illegible or off task)

### **Overall Percent Correct**

Chinese Taipei Hong Kong, SAR Japan	55 51 45	<b>A A</b>
Singapore Hungary	42 41	<b>A</b>
Latvia Netherlands	34 33	<b>A</b>
Italy Slovenia	30 30	0
United States	29	0
Australia Cyprus	28 28	0
New Zealand	27	0
International average	26_	
International average	<b>26</b>	0
International average Lithuania Belgium (Flemish)	26 23 22	0
Lithuania	23	O ▼
Lithuania Belgium (Flemish)	23 22	O ▼ O
Lithuania Belgium (Flemish) Russian Federation England Moldova, Republic of	23 22 21 21 16	O ▼ O
Lithuania Belgium (Flemish) Russian Federation England Moldova, Republic of Norway	23 22 21 21 16 14	<ul><li>○</li><li>▼</li><li>○</li><li>▼</li><li>▼</li></ul>
Lithuania Belgium (Flemish) Russian Federation England Moldova, Republic of Norway Iran, Islamic Republic of	23 22 21 21 16 14 13	<ul><li>○</li><li>▼</li><li>○</li><li>▼</li><li>▼</li></ul>
Lithuania Belgium (Flemish) Russian Federation England Moldova, Republic of Norway Iran, Islamic Republic of Scotland	23 22 21 21 16 14 13	0 V V V
Lithuania Belgium (Flemish) Russian Federation England Moldova, Republic of Norway Iran, Islamic Republic of Scotland Morocco	23 22 21 21 16 14 13 11	0 V V V
Lithuania Belgium (Flemish) Russian Federation England Moldova, Republic of Norway Iran, Islamic Republic of Scotland Morocco Philippines	23 22 21 21 16 14 13 11 10	<ul><li>○</li><li>▼</li><li>○</li><li>▼</li><li>▼</li></ul>
Lithuania Belgium (Flemish) Russian Federation England Moldova, Republic of Norway Iran, Islamic Republic of Scotland Morocco	23 22 21 21 16 14 13 11	0 V V V

# Country average vs. International average:

Higher O
Lower

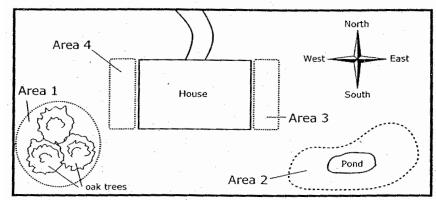
Garden: which side of the house gets most sun (continued)

Item Number: S031440

# **Student Responses**

### **Correct Response:**

A plan of Rebecca's house and garden is shown below. There are four areas in the garden where she would like to grow some plants (Areas 1, 2, 3, and 4).



Which side of Rebecca's house will receive the most sun in the morning?

(Check one box.)

East side (Area 3)

West side (Area 4)

Explain your answer.

Area 3 will get the most light because the sun rises the east and sets in the

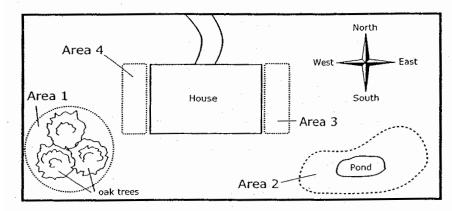
Garden: which side of the house gets most sun (continued)

Item Number: S031440

# **Student Responses** (continued)

### **Incorrect Response:**

A plan of Rebecca's house and garden is shown below. There are four areas in the garden where she would like to grow some plants (Areas 1, 2, 3, and 4).



Which side of Rebecca's house will receive the most sun in the morning?

(Check one box.)

East side (Area 3)

West side (Area 4)

Explain your answer.

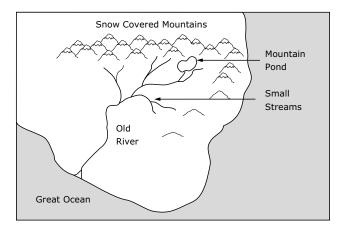
I choose west side (Area4) because

the sun rises on the west side. That's the Side that will get the most sun in the morning,

Content Domain	Main Topic	Cognitive Domain
EARTH SCIENCE	Earth Processes, Cycles, and History	Conceptual Understanding

### Direction of water

Draw an arrow on the Old River to show the direction that the water flows.



## **Overall Percent Correct**

Chinasa Tainai	C 1	
Chinese Taipei	64	<u> </u>
Russian Federation	64	
Moldova, Republic of	62	
Japan	58	
Latvia	56	
Netherlands	54	
England	52	
Italy	51	
Singapore	51	
Slovenia	50	
New Zealand	49	
Australia	48	0
Scotland	48	O
Cyprus	47	0
Hong Kong, SAR	47	O
Norway	45	0
Hungary	44	0
International average	44	
Armenia	42	0
Belgium (Flemish)	40	$\blacksquare$
United States	37	$\blacksquare$
Lithuania	30	$\blacksquare$
Iran, Islamic Republic of	18	•
Morocco	14	* * * * * * * * * * * * * * * * * * *
Tunisia	13	•
Philippines	12	•
''		

Country average vs. International average:

Higher A
Not different O
Lower 

A

Item Number: S011032

### **SCORING**

### **Correct Response**

- Draws an arrow on the diagram that is on river or along the river below the feeder rivers and streams with an arrowhead pointing towards the Great Ocean.
- · Other correct

### **Incorrect Response**

- Draws an arrow pointing the opposite way or a prose description of this direction.
- Draws an arrow that points in any other direction.
- Other incorrect (including crossed out/erased, stray marks, illegible, or off task)

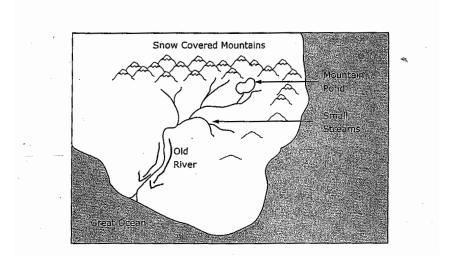
# Direction of water (continued)

Item Number: S011032

# **Student Responses**

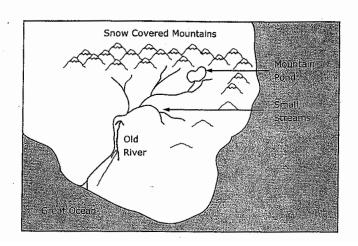
# **Correct Response:**

Draw an arrow on the Old River to show the direction that the water flows.



# **Incorrect Response:**

Draw an arrow on the Old River to show the direction that the water flows.



Content Domain	Main Topic	Cognitive Domain
EARTH SCIENCE	Earth Processes, Cycles, and History	Conceptual Understanding

## Water vapor when it gets cold

On a hot, humid day the air contains a lot of water vapor. What happens to the water vapor in the air when the air becomes very cold?

Item Number: S031382

#### **SCORING**

### **Correct Response**

· Refers to condensation or freezing (or equivalent).

Examples: It freezes.
It condenses.
Condensation.

It condenses and turns into rain.

• Mentions cloud formation or a form of precipitation (e.g., rain, snow, fog, etc.)

Examples: The water vapor changes to rain.

It changes to snow.

Water vapor turns into clouds.

It rises into the clouds and becomes rain droplets.

It turns foggy.

It rains.

· Other correct

Examples: It falls to the ground.

#### **Incorrect Response**

• Mentions only that the water becomes cold. [No mention of a change of state or precipitation.] Examples: The water vapor becomes cold.

Its temperature drops.

- Mentions only that water vapor rises (or similar). [No mention of condensation or precipitation.]
   Examples: The water vapor will rise on a hot day.
- Other incorrect (including crossed out/erased, stray marks, illegible, or off task) Examples: It disappears.

### **Overall Percent Correct**

Netherlands Singapore Belgium (Flemish) Hungary Latvia United States Chinese Taipei Russian Federation England Australia Italy Norway Moldova, Republic of	72 68 67 65 60 58 57 55 54 53 49 49	<b>A A A A O O O O O O O O O O</b>
New Zealand Lithuania	48 47	0
Scotland	47	0
International average	47	
Cyprus Japan Slovenia Armenia Hong Kong, SAR Iran, Islamic Republic of Philippines Tunisia Morocco	45 45 43 37 34 28 20 18 12	0 0 • • •

Country average vs. International average:

Higher △
Not different ○
Lower ▼

## Water vapor when it gets cold (continued)

Item Number: S031382

# **Student Responses**

## **Correct Response:**

On a hot, humid day the air contains a lot of water vapor. What happens to the water vapor in the air when the air becomes very cold?

The water vapor freezes and becomes snow or ice.

## **Incorrect Response:**

On a hot, humid day the air contains a lot of water vapor. What happens to the water vapor in the air when the air becomes very cold?

It bet really windy.

Content Domain	Main Topic	Cognitive Domain
EARTH SCIENCE	Earth Processes, Cycles, and History	Factual Knowledge

## Where are fossils found

The fossils of dinosaurs that lived millions of years ago can be found in

- (A) the water of oceans.
- (B) the ice on ponds.
- (c) the trunks of trees.
- $\bigcirc\hspace{-3pt}\rule{0mm}{3mm}$  rocks in the ground.

# **Overall Percent Correct**

	Chinese Taipei	93	<b>A</b>
ı	Japan	90	
ı	Australia	89	
ı	Hong Kong, SAR	89	
ı	United States	89	
ı	Latvia	88	
ı	Lithuania	88	
ı	Slovenia	88	
ı	Netherlands	87	
ı	New Zealand	87	
ı	England	87	
ı	Singapore	86	
ı	Belgium (Flemish)	86	
ı	Hungary	85	
ı	Russian Federation	85	
ı	Scotland	85	
l	Italy	79	О
	International average	76	
ľ	Cyprus	75	0
ı	Norway	75	O
ı	Moldova, Republic of	64	$\blacksquare$
ı	Armenia	59	<b>▼ ▼</b>
ı	Iran, Islamic Republic of	43	$\blacksquare$
١	Philippines	34	$\blacksquare$
١	Tunisia	34	•
١	Morocco	28	•

Country average vs. International average:

Higher O
Lower

Item Number: S011005

**Correct Response:** 

D

Content Domain	Main Topic	Cognitive Domain
EARTH SCIENCE	Earth Processes, Cycles, and History	Reasoning and Analysis

## Town where it is most likely to snow

	Clouds in the Sky	Lowest Temperature	Highest Temperature
Town A	no	10°C	25°C
Town B	yes	$20^{\circ}\mathrm{C}$	30°C
Town C	no	-10°C	-1°C
Town D	yes	-15°C	5°C

The table above shows some weather information for four different towns during a 24-hour period. In which town did it most likely snow?

- $\bigcirc$  Town A
- (B) Town B
- © Town C
- Town D

Item Number: S031383

# **Overall Percent Correct**

Belgium (Flemish) Japan Hungary Netherlands England Slovenia	57 56 54 54 49 43	<b>A A A A</b>
Cyprus Latvia	40 40	0
United States	40	<u> </u>
Italy	39	0
Lithuania	38	0
Norway	37	O
Russian Federation	37	0
Australia	36	O
New Zealand	36	Ο
International average	36	
Singapore	35	O
Chinese Taipei	34	O
Scotland	34	0
Moldova, Republic of	32	O
Hong Kong, SAR	31	$\blacksquare$
Armenia	19	<ul><li>○</li><li>▼</li><li>▼</li></ul>
Iran, Islamic Republic of	16	$\blacksquare$
Tunisia	13	$\blacksquare$
Philippines	12	<b>*</b>
Morocco	9	•

Country average vs. International average:

Higher A
Not different O
Lower 

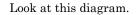
Not different O

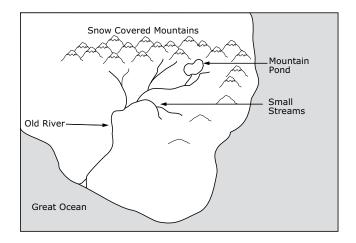
**Correct Response:** 

D

Content Domain	Main Topic	Cognitive Domain
EARTH SCIENCE	Earth's Structure and Physical Features	Conceptual Understanding

## Saltiest water





The saltiest water is in the

- (A) Great Ocean
- (B) Mountain Pond
- © Old River
- (D) Small Streams

Item Number: S011007

## **Overall Percent Correct**

Italy Chinese Taipei Japan Cyprus Slovenia Hungary Latvia United States Russian Federation	95 94 91 87 85 82 82 82 81	<b>A A A A A A A</b>
England Norway Belgium (Flemish) Scotland Moldova, Republic of Netherlands Australia New Zealand	81 80 80 79 76 76 74 73	<b>A A O O O O</b>
International average Hong Kong, SAR Armenia Lithuania Singapore Iran, Islamic Republic of Philippines Morocco Tunisia	71 65 65 63 47 43 37 23	○ ▼ ▼ ▼ ▼

Country average vs. International average:

Higher O
Lower

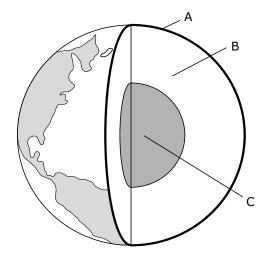
**Correct Response:** 

Δ

Content Domain	Main Topic	Cognitive Domain
EARTH SCIENCE	Earth's Structure and Physical Features	Conceptual Understanding

# Layers of Earth

The picture shows the three main layers of the Earth.



Where is it the hottest?

- (A) Layer A
- (B) Layer B
- © Layer C
- (D) All three layers are the same temperature.

Item Number: S012007

# **Overall Percent Correct**

United States	90	<b>A</b>
Italy	89	
Netherlands	88	
New Zealand	87	
Hong Kong, SAR	86	
England	86	
Moldova, Republic of	84	
Scotland	84	
Norway	83	
Hungary	81	
Slovenia	81	
Belgium (Flemish)	81	
Australia	80	
Latvia	80	
Japan	79	
Chinese Taipei	78	O
Singapore	76	0
International average	76	
Lithuania	75	0
Cyprus	73	0
Russian Federation	70	<b>▼ ▼</b>
Armenia	65	$\blacksquare$
Morocco	52	$\blacksquare$
Iran, Islamic Republic of	51	<b>▼</b>
Philippines	48	$\blacksquare$
Tunisia	47	$\blacksquare$

Country average vs. International average:

Higher O
Lower 

Higher O

Lower

**Correct Response:** 

C