Prime and Subcontracting Percentages

Department of State

% of SDV OSB Subcontract Dollars _ 8.00% 7.478% 7.00% 6.675% 6.00% of Contract Dollars 5.00% 4.00% 3.788% 3.035% **▲ 3.256%** 3.00% 2.845% 2.642% % 2.00% 1.827% 2.010% 1.769% ▶ 1.170% 1.00% **0.660%** 0.372% 0.533% 0.194% 0.153% 0.020% 0.00% 0.000% FY 2005 FY 2006 FY 2001 FY 2002 FY 2003 FY 2004 **Fiscal Year** .gov "%" represents the percentage of total prime contract dollars.

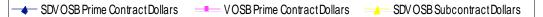
Source of information: SBA Office of Government Contracting http://www.sba.gov/aboutsba/sbaprograms/gc/index.html

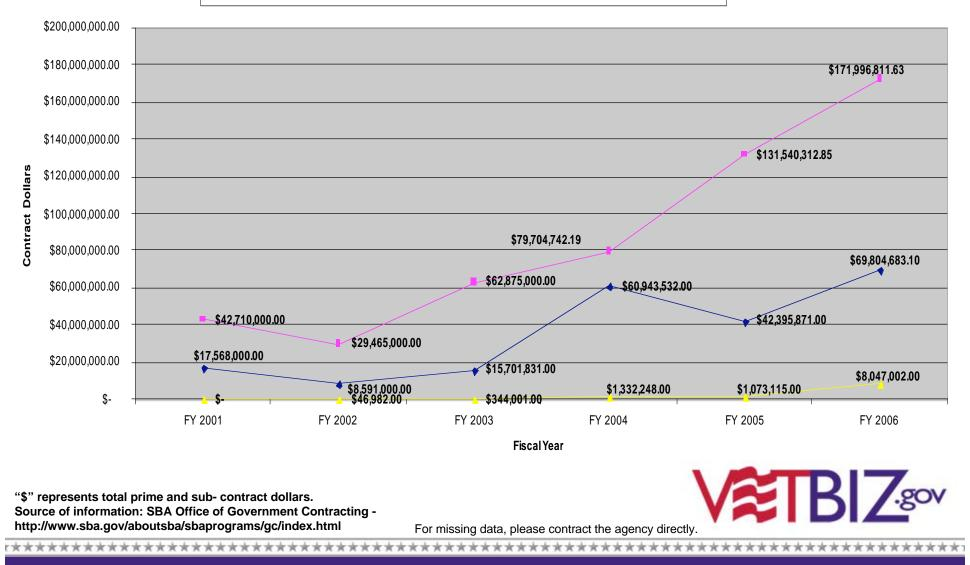
For missing data, please contract the agency directly.

*We are not responsible for the accuracy of the data depicted and questions about the data should be referred to the originating agency's Director for Small Business Programs. Contact information is available at www.OSDBU.gov.

Total Contract Dollars

Department of State



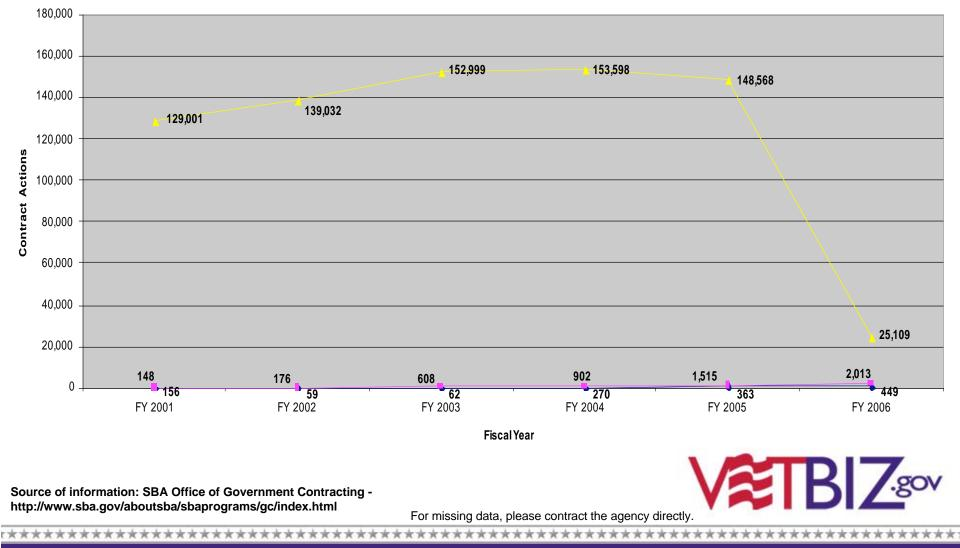


*We are not responsible for the accuracy of the data depicted and questions about the data should be referred to the originating agency's Director for Small Business Programs. Contact information is available at www.OSDBU.gov.

Contract Actions

Department of State

← SDV OSB Actions — VOSB Actions — ▲ All SB Actions



*We are not responsible for the accuracy of the data depicted and questions about the data should be referred to the originating agency's Director for Small Business Programs. Contact information is available at www.OSDBU.gov.