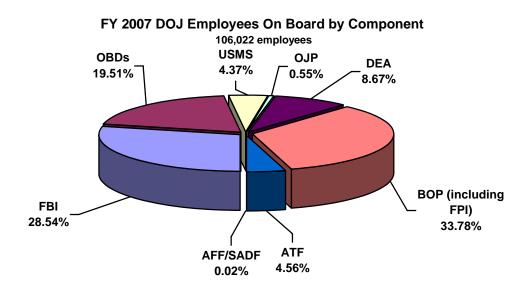
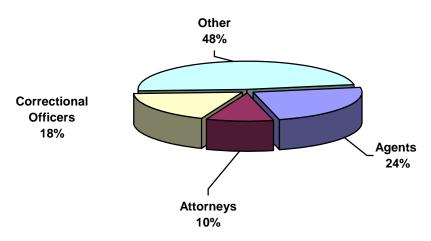
## **FY 2007 Resource Information**

The following pages provide summary-level resource and performance information regarding the Department's operations for FY 2007.



## FY 2007 DOJ Employees On Board Agents, Attorneys, Correctional Officers, and Other\*



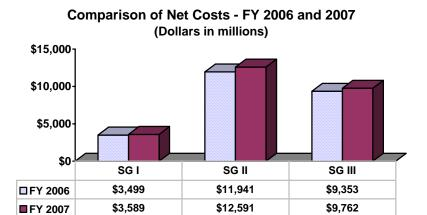
<sup>\*&</sup>quot;Other" includes pay class categories such as: general administrative, clerical, analyst, information technology specialist, security specialist, legal services, and security specialist. This chart reflects employees on board as of September 30, 2007.

Table 1. Sources of DOJ Resources (Dollars in thousands)

	_		
Source	FY 2007	FY 2006	% Change
Earned Revenue:	\$2,868,127	\$2,691,331	6.57%
Budgetary Financing Sources:			
Appropriations Received	23,278,824	22,082,303	5.42%
Appropriations Transferred In/Out	575,671	240,948	138.92%
Nonexchange Revenues	1,132,312	711,973	59.04%
Donations and Forfeitures of Cash or Cash			
Equivalents	1,409,015	1,009,217	39.61%
Transfers In/Out Without Reimbursement	59,021	122,374	-51.77%
Other Adjustments and Other Budgetary Financing			
Sources	(215,699)	(651,388)	-66.89%
Other Financing Sources:			
Donations and Forfeitures of Property	107,049	116,189	-7.87%
Transfers In/Out Without Reimbursement	(13,737)	(35,871)	-61.70%
Imputed Financing from Costs Absorbed by Others	756,548	650,258	16.35%
Total	\$29,957,131	\$26,937,334	11.21%

Table 2. How DOJ Resources Were Spent (Dollars in thousands)

	Strategic Goal (SG)	FY 2007	FY 2006	% Change
I	Prevent Terrorism and Promote the Nation's Security			
	Gross Cost	\$3,843,184	\$3,766,228	
	Less: Earned Revenue	<u>254,139</u>	<u>267,430</u>	
	Net Cost	3,589,045	3,498,798	3%
II	Prevent Crime, Enforce Federal Laws, and Represent the Rights and Interests of the American People			
	Gross Cost	13,844,437	13,279,646	
	Less: Earned Revenue	1,253,871	<u>1,339,109</u>	
	Net Cost	12,590,566	11,940,537	5%
Ш	Ensure the Fair and Efficient Administration of Justice			
	Gross Cost	11,122,188	10,438,134	
	Less: Earned Revenue	<u>1,360,117</u>	<u>1,084,792</u>	
	Net Cost	9,762,071	9,353,342	4%
	Total Gross Cost	28,809,809	27,484,008	
	Less: Total Earned Revenue	<u>2,868,127</u>	<u>2,691,331</u>	
	Total Net Cost of Operations	\$25,941,682	\$24,792,677	5%



FY 2007 Percentage of Net Costs by Strategic Goal

