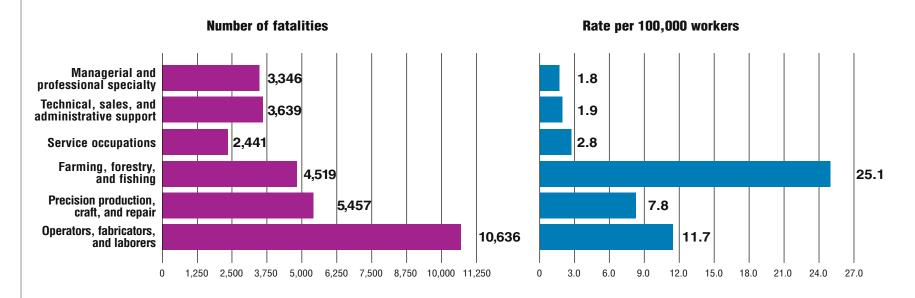


# Occupations and Employee Status



<sup>\*</sup>Please see caveats regarding the calculation of rates in appendix II.

#### OCCUPATIONS WITH A LARGE NUMBER OF WORK-RELATED FATALITIES

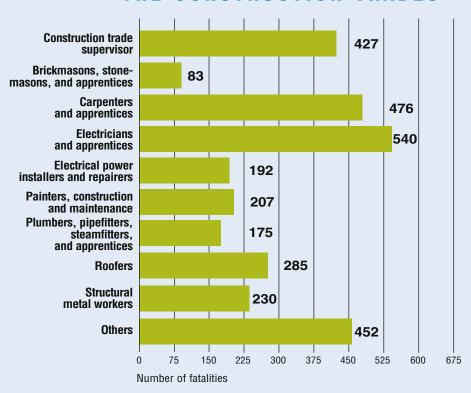
OCCUPATION	TOTAL
Truck drivers	4,198
Construction laborers	1,616
Farmers, except horticultural	1,360
Managers and administrators, n.e.c.	1,096
Farm workers	1,032
Laborers, except construction	1,030
Supervisors and proprietors, sales occupations	1,004
Timber cutting and logging occupations (including supervisors)	584
Electricians and apprentices	540
Military occupations	537

#### **OCCUPATIONS WITH A HIGH WORK-**RELATED FATALITY RATE\*\*

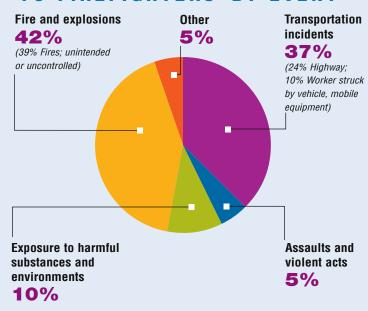
OCCUPATION	TOTAL
Fishers and fishing vessel captains	134.9
Timber cutters and supervisors	126.7
Airplane pilots	83.1
Farm managers, except horticulture	51.3
Construction laborers	38.9
Taxi drivers and chauffeurs	34.9
Truck drivers	27.8
Roofers	27.0
Farmers, except horticulture	25.9
Farm workers	23.5

<sup>\*\*</sup>Please see caveats regarding the calculation of rates in appendix II; selected occupations have minimum average of 25 fatalities per year.

### **WORK-RELATED FATALITIES IN** THE CONSTRUCTION TRADES

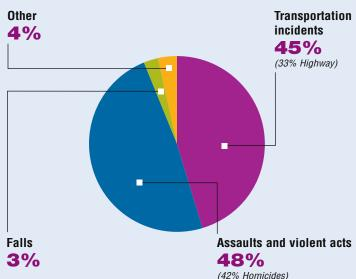


#### **WORK-RELATED FATALITIES** TO FIREFIGHTERS\* BY EVENT



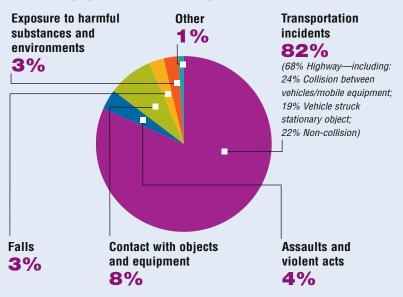
\*Includes fire inspection and fire prevention occupations, firefighting occupations, and supervisors

#### **WORK-RELATED FATALITIES TO** POLICE AND DETECTIVES\* BY EVENT

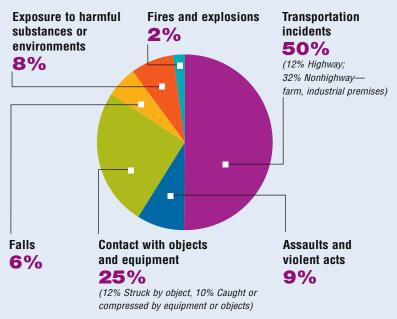


\*Includes police and detectives (public service); sheriffs, bailiffs, and other law enforcement officers; correctional institution officers; and supervisors.

#### **WORK-RELATED FATALITIES TO** TRUCK DRIVERS BY EVENT

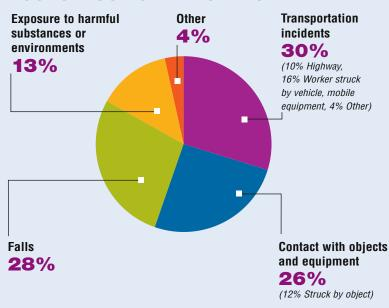


#### **WORK-RELATED FATALITIES TO** FARM OCCUPATIONS\* BY EVENT

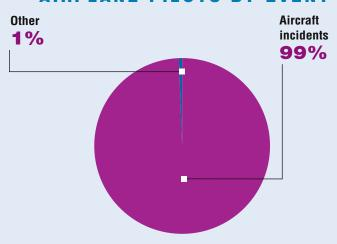


<sup>\*</sup>Includes farmers, except horticultural; farm managers, except horticultural; farm workers; and farm workers' supervisors.

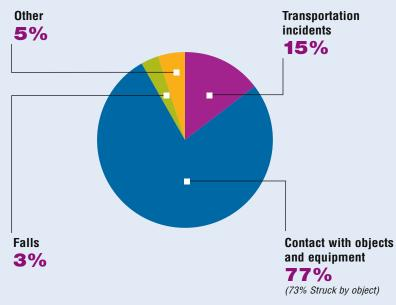
#### **WORK-RELATED FATALITIES TO CONSTRUCTION LABORERS BY EVENT**



## WORK-RELATED FATALITIES TO AIRPLANE PILOTS BY EVENT

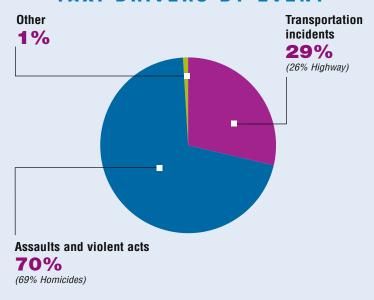


#### **WORK-RELATED FATALITIES TO** TIMBER CUTTERS\* BY EVENT

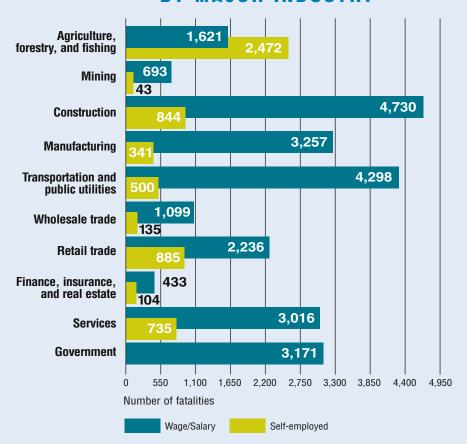


<sup>\*</sup>Includes timber cutting and logging occupations; and supervisors.

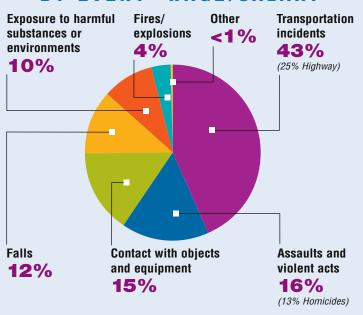
#### **WORK-RELATED FATALITIES TO** TAXI DRIVERS BY EVENT



#### **WORK-RELATED FATALITIES** BY MAJOR INDUSTRY



#### WORK-RELATED FATALITIES BY EVENT-WAGE/SALARY



#### WORK-RELATED FATALITIES BY EVENT-SELF-EMPLOYED

