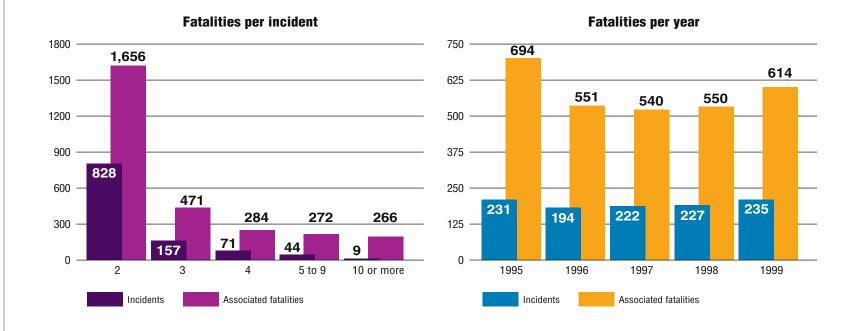
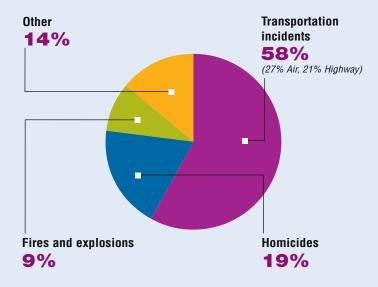
Number of fatalities, 1995–99:	2,949	Number of incidents, 1995–99:	1,109
Average fatalities per year:	590	Average incidents per year:	222

Multiple Fatality Incidents*

WORK-RELATED FATALITY NUMBERS AND RATES



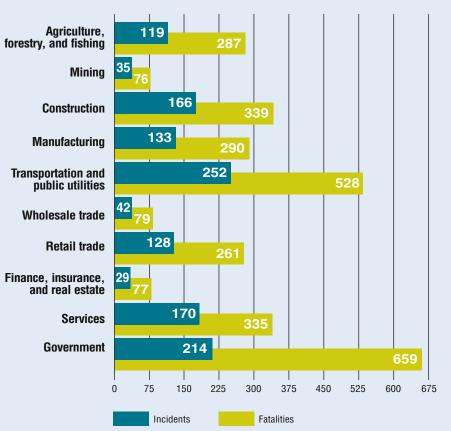
WORK-RELATED FATALITIES BY EVENT



OCCUPATIONS WITH A LARGE SHARE of multiple fatality incidents

	NUMBER OF FATALITIES	
OCCUPATION	MULTIPLE ONLY	OVERALL
Civilian airline pilots and navigators	215	502
Military	223	537
Fishers (inc. captains, officers)	122	339
Firefighters (inc. supervisors)	72	227
Lawyers	20	74

MULTIPLE FATALITY INCIDENTS PER MAJOR INDUSTRY



*Based on special research by CFOI staff.

