Federal	Agencies
U.S. Environmental Protection Agency	7.90110100
U.S. Environmental Protection Agency	Ms. Betsy Higgins
Office of Federal Activities	Environmental Review Coordinator
EIS Filing Section	U.S. Environmental Protection Agency,
Ariel Rios Building (South Oval Lobby)	Region 1
Mail Code 2252-A	One Congress Street, 11 th Floor
1200 Pennsylvania Avenue NW	Boston, MA 02203-0001
Washington, D.C. 20460	B03t011, 1VI/X 02203 0001
Ms. Grace Musumeci	Mr. Bill Arguto
Environmental Review Coordinator	Environmental Review Coordinator
U.S. Environmental Protection Agency,	U.S. Environmental Protection Agency,
Region 2	Region 3
290 Broadway, 25 th Floor	1650 Arch Street
New York City, NY 10007	Philadelphia, PA 19106
Mr. Heinz Mueller	Ms. Cathy Gilmore
Environmental Review Coordinator	Environmental Review Coordinator
U.S. Environmental Protection Agency,	U.S. Environmental Protection Agency,
Region 4	Region 6
61 Forsyth Street	1445 Ross Avenue, 12 th Floor, Suite 1200
Atlanta, GA 30303	Dallas, TX 75202-2733
Nova Blazej	Ms. Christine Reichgott
Environmental Review Coordinator	Environmental Review Coordinator
U.S. Environmental Protection Agency,	U.S. Environmental Protection Agency,
Region 9	Region 10
75 Hawthorne Street	1200 Sixth Avenue
San Francisco, CA 94105	Seattle, WA 98101
U.S. Department of Commerce	,
Ms. Mary Colligan	Ms. Donna Darm
Assistant Regional Administrator,	Assistant Regional Administrator,
Protected Resources	Protected Resources
National Marine Fisheries Service	National Marine Fisheries Service
55 Great Republic Drive	7600 Sand Point Way NE
Gloucester, MA 01930	Seattle, WA 98115-0070
Mr. David Bernhart	Mr. Russ Strach
Assistant Regional Administrator,	Assistant Regional Administrator,
Protected Resources	Protected Resources
National Marine Fisheries Service	National Marine Fisheries Service
263 13 th Avenue, South	501 West Ocean Boulevard, Suite 4200
St. Petersburg, FL 33701	Long Beach, CA 90802-4213
Ms. Kaja Brix	Ms. Lisa Van Attta
Assistant Regional Administrator,	Assistant Regional Administrator,
Protected Resources	Protected Resources
National Marine Fisheries Service	National Marine Fisheries Service
P.O. Box 21668	1601 Kapiolani Boulevard, Suite 1110
Juneau, AK 99802-1668	Honolulu, HI 96814
Ms. Patricia Kurkul	Mr. Barry Thom
Regional Administrator	Acting Regional Administrator
Northeast Region	Northwest Region
National Marine Fisheries Service	National Marine Fisheries Service
55 Great Republic Drive	7600 Sand Point Way NE
Gloucester, MA 01930	Bin C 15700, Building 1
	Seattle, WA 98115

Dr. Doy E. Crobtroo	Mr. Dodnov D. Molonia
Dr. Roy E. Crabtree	Mr. Rodney R. McInnis
Regional Administrator	Regional Administrator
Southeast Region	Southwest Region
National Marine Fisheries Service	National Marine Fisheries Service
263 13 th Avenue, South	501 West Ocean Boulevard, Suite 4200
St. Petersburg, FL 33701	Long Beach, CA 90802-4213
Mr. Doug Mecum	Mr. William L. Robinson
Acting Regional Administrator	Regional Administrator
Alaska Region	Pacific Islands Region
National Marine Fisheries Service	National Marine Fisheries Service
P.O. Box 21668	1601 Kapiolani Boulevard, Suite 1110
Juneau, AK 99802-1668	Honolulu, HI 96814
Dr. Nancy Thompson	Dr. Usha Varanasi
Director	Director
Northeast Fisheries Science Center	Northwest Fisheries Science Center
National Marine Fisheries Service	National Marine Fisheries Service
166 Water Street	2725 Montlake Boulevard East
Woods Hole, MA 02543-1026	
Dr. Bonnie Ponwith	Seattle, WA 98112 Dr. Norm Bartoo
Director	Director
Southeast Fisheries Science Center	Southwest Fisheries Science Center
National Marine Fisheries Service	National Marine Fisheries Service
75 Virginia Beach Drive	8604 LaJolla Shores Drive
Miami, FL 33149	LaJolla, CA 92037-1508
Dr. Samuel Pooley	Dr. Douglas DeMaster
Director	Director
Pacific Islands Fisheries Science Center	Alaska Fisheries Science Center, National Marine
National Marine Fisheries Service	Mammal Laboratory
2750 Dole Street	National Marine Fisheries Service
Honolulu, HI 96822	7600 Sand Point Way NE
	Seattle, WA 98115-6349
Ms. Mendy Garron	Mr. Brent Norberg
Northeast Regional Stranding Coordinator	Northwest Regional Stranding Coordinator
National Marine Fisheries Service	National Marine Fisheries Service
55 Great Republic Drive	7600 Sand Point Way NE
Gloucester, MA 01930	Seattle, WA 98115
Ms. Blair Mase-Guthrie	Mr. Joseph Cordaro
Southeast Regional Stranding Coordinator	Southwest Regional Stranding Coordinator
National Marine Fisheries Service	National Marine Fisheries Service
75 Virginia Beach Drive	501 West Ocean Boulevard, Suite 4200
Miami, FL 33149	Long Beach, CA 90802-4213
Ms. Aleria Jensen	Mr. David Schofield
Alaska Regional Stranding Coordinator	Pacific Islands Regional Stranding Coordinator
National Marine Fisheries Service	National Marine Fisheries Service
P.O. Box 21668	1601 Kapiolani Boulevard, Suite 1110
Juneau, AK 99802-1668	Honolulu, HI 96814
Mr. Jamison Smith	Ms. Laura Engleby
East Coast Disentanglement Coordinator	Marine Mammal Branch Chief, Southeast Region
National Marine Fisheries Service	National Marine Fisheries Service
55 Great Republic Drive	263 13th Avenue, South
Gloucester, MA 01930	St. Petersburg, FL 33701
,	

A-2

Ms. Lanni Hall	Ms. Lynne Barre
Northeast Region	Northwest Region
National Marine Fisheries Service	National Marine Fisheries Service
55 Great Republic Drive	7600 Sand Point Way NE
Gloucester, MA 01930	Seattle, WA 98115
Ms. Kristin Wilkinson	Dr. Erin Fougeres
Northwest Region	Stranding Program Administrator
National Marine Fisheries Service	Southeast Region
7600 Sand Point Way NE	National Marine Fisheries Service
Seattle, WA 98115	263 13th Avenue, South
Seattle, WA 90113	St. Petersburg, FL 33701
Ma Park Mahanay	Ms. Sarah Wilkin
Ms. Barb Mahoney	
Alaska Region	Southwest Regional Office
National Marine Fisheries Service	National Marine Fisheries Service
P.O. Box 43	501 West Ocean Boulevard, Suite 4200
Anchorage, AK 99513-7577	Long Beach, CA 90802-4213
Dr. George A. Antonelis, Jr.	Dr. Paul R. Becker
Pacific Islands Fisheries Science Center	Hollings Marine Laboratory
National Marine Fisheries Service	National Institute of Standards and Technology
2570 Dole Street	331 Fort Johnson Road
Honolulu, HI 96822-2396	Charleston, SC 29412
Mr. Timothy Cole	Dr. Tracy K. Collier
Northeast Fisheries Science Center	Environmental Conservation Division
National Marine Fisheries Service	Northwest Fisheries Science Center
166 Water Street	National Marine Fisheries Service
Woods Hole, MA 02543-1027	2725 Montlake Boulevard East
WOOds Hole, WA 02545-1027	Seattle, WA 98112
Dr. Ruth Ewing	Mr. Larry Hansen
Southeast Fisheries Science Center	
	Southeast Fisheries Science Center
National Marine Fisheries Service	National Marine Fisheries Service
75 Virginia Beach Drive	101 Pivers Island Road
Miami, FL 33149-1004	Beaufort, NC 28517
Dr. Lori Schwacke	Mr. Edward Lyman
USDOC/NOAA/NOS/NCCOS	Hawaiian Islands Humpback Whale National
CCEHBR at Charleston	Marine Sanctuary
331 Fort Johnson Road	NOAA/National Ocean Service
Charleston, SC 29412	726 South Kihei Road
	Kihei, HI 96753
Dr. David Mattila	Ms. Rebecca Pugh
Hawaiian Islands Humpback Whale National	Hollings Marine Laboratory
Marine Sanctuary	National Institute of Standards and Technology
NOAA/National Ocean Service	331 Fort Johnson Road
726 South Kihei Road	Charleston, SC 29412
Kihei, HI 96753	Ondrieston, GO 25712
	Dr. John E. Stein
Dr. David Rotstein	
NOAA Center for Marine Animal Health	Northwest Fisheries Science Center
Department of Pathobiology	National Marine Fisheries Service
College of Veterinary Medicine	2725 Montlake Boulevard East
University of Tennessee	Seattle, WA 98112
2407 River Drive, Room A201	
Knoxville, TN 37996-4542	

Mar Assala Ossasa	NA. A. Olasa
Ms. Angela Somma	Ms. Amy Sloan
Chief, Endangered Species Division	Permits, Conservation and Education Division
Office of Protected Resources	Office of Protected Resources
National Marine Fisheries Service	National Marine Fisheries Service
1315 East-West Highway	1315 East-West Highway
Silver Spring, MD 20910	Silver Spring, MD 20910
Ms. Tamra Faris	Mr. Daniel Basta
National Marine Fisheries Service	Director
1201 North-East Lloyd Boulevard	NOAA's National Marine Sanctuaries
Portland, OR 97232	1305 East-West Highway, Rm. 11523
1 Ordana, Ort 37202	Silver Spring, MD 20910
U.S. Department of the Interior	Oliver Opinig, MD 20010
Ms. Pat Carter	Ma Mariaria Nalaan
	Ms. Marjorie Nelson
NEPA Coordinator	Chief, Branch of Consultation and HCPs
U.S. Fish and Wildlife Service	Endangered Species Program
4401 North Fairfax Drive	U.S. Fish and Wildlife Service
Arlington, VA 22203	4401 North Fairfax Drive
	Arlington, VA 22203
Dr. John Fay	Dr. Kenneth J. Havran
Branch of Consultation and HCPs	Office of Environmental Policy and Compliance
Endangered Species Program	U.S. Department of the Interior (MS 2342)
U.S. Fish and Wildlife Service	1849 C Street, NW,
4401 North Fairfax Drive	Washington, DC 20240
Arlington, VA 22203	1 Tradimington, 20 20210
Dr. Willie R. Taylor	Ms. Diane Bowen
Director	U.S. Fish and Wildlife Service
Office of Environmental Policy and Compliance	4401 North Fairfax Drive
U.S. Department of the Interior (MS 2342)	
	Arlington, VA 22203
1849 C Street, NW,	
Washington, DC 20240	
U.S. Department of Agriculture	
Dr. Barbara Kohn	Dr. Laurie Gage
U.S. Department of Agriculture	U.S. Department of Agriculture
Animal and Plant Health Inspection Service	Animal and Plant Health Inspection Service
4700 River Road, Unit 84	1131 Second Avenue
Riverdale, MD 20737	Napa, CA 94558
U.S. Department of Homeland Security	
Vice Admiral D. Brian Peterman	Vice Admiral Charles D. Wurster
Commander, Atlantic Area	Commander, Pacific Area
U.S. Coast Guard	U.S. Coast Guard
431 Crawford Street	Coast Guard Island, Bldg. 51-5
Portsmouth, VA 23704-5004	Alameda, CA 94501
Marine Mammal Commission	, nameda, 67(0 100 1
Mr. David Laist	Dr. Timothy I. Bogon
	Dr. Timothy J. Ragen
Marine Mammal Commission	Executive Director
4340 East-West Highway, Suite 905	Marine Mammal Commission
Bethesda, MD 20814	4340 East-West Highway, Suite 905 Bethesda, MD 20814

State Coastal Zone Manageme	nt- Federal Consistency Contacts
Mr. Scott Brown	Mr. Randy Bates
Program Chief	Program Manager
Coastal Programs Office	Alaska Coastal Management Program
Department of Environmental Management	Office of Project Management & Permitting
4171 Commanders Drive	Department of Natural Resources
Mobile, AL 36615	302 Gold Street, Suite 202
Mobile, AL 30015	Juneau, AK 99811-0030
Ma Cana Brighauga Failauga	Mr. Mark Delaplaine
Ms. Gene Brighouse-Failauga	
Program Manager	Federal Consistency Manager
Department of Commerce	California Coastal Commission
Government of American Samoa	45 Fremont Street, Suite 2000
Pago Pago, AS 96799	San Francisco, CA 94105-2219
Mr. Tim Eichenberg	Mr. Tom Ouellette
San Francisco Bay Conservation &	Office of Long Island Sound Programs
Development Commission	Department of Environmental Protection
50 California Street, Suite 2600	79 Elm Street, 3 rd Floor
San Francisco, CA 94111-4704	Hartford, CT 06106-5127
Ms. Susan Love	Mr. Danny Clayton
Delaware Coastal Programs	Florida Coastal Management Program
Department of Natural Resources &	Department of Environmental Protection
Environmental Control	3900 Commonwealth Boulevard
89 Kings Highway	Douglas Building, Mail Station 47
Dover, DE 19901	Tallahassee, FL 32399-3000
Ms. Kelie Moore	Ms. Amelia DeLeon
Coastal Zone Management Program	Bureau of Planning
Department of Natural Resources	Government of Guam
One Conservation Way, Suite 300	P.O. Box 2950
Brunswick, GA 31520-8687	Agana, GU 96910
Mr. John Nakagawa	Mr. Gregory J. DuCote
Hawaii Coastal Zone Management Program	Department of Natural Resources
Department of Business, Economic	P.O. Box 44487
Development, & Tourism	617 North 3 rd Street, Suite 1048
P.O. Box 2359	Baton Rouge, LA 70808-4487
Honolulu, HI 96804	Date: Heage, 2.170000 1107
Mr. Todd Burrowes	Mr. Elder Ghigiarelli, Jr.
State Planning Office	Wetlands and Waterways Program
State House Station #38	Maryland Department of the Environment
184 State Street	Montgomery Park Business Center
Augusta, ME 04333	1800 Washington Boulevard, Suite 430
Augusta, ML 04333	Baltimore, MD 21230-1708
Mr. Robert Boeri	Mr. Mike Walker
Acting Project Review Coordinator	Mississippi Coastal Program
Office of Coastal Zone Management	Department of Marine Resources
Executive Office of Environmental Affairs	
	1141 Bayview Avenue, Suite 101
251 Causeway Street, Suite 900	Biloxi, MS 39530
Boston, MA 02114	Mo Vim Chringer
Mr. Chris Williams	Ms. Kim Springer
New Hampshire Coastal Program	Land Use Regulation Program
Department of Environmental Services	Department of Environmental Protection
50 International Drive, Suite 200	P.O. Box 439
Pease International Tradeport	Trenton, NJ 08625
Portsmouth, NH 03801	

	Ţ	
Mr. Steven C. Resler Deputy Bureau Chief Division of Coastal Resources & Waterfront Revitalization Department of State 41 State Street	Mr. Steve Rynas Division of Coastal Management Department of Environment & Natural Resources 400 Commerce Avenue Morehead City, NC 28557-3421	
Albany, NY 12231-0001		
Ms. Anne Agulto Commonwealth of the Northern Mariana Islands Coastal Resources Management Office Morgen Building, 2 nd Floor	Mr. Dale Banton Federal Program Officer Ocean and Coastal Program Department of Land Conservation & Development 635 Capitol Street, NE, Room 150	
San Jose, Saipan, MP 96950	Salem, OR 97301	
Mr. Larry Toth Water Planning Office Department of Environmental Protection 400 Market Street, 15 th Floor P.O. Box 2063 Harrisburg, PA 17105-2063	Ms. Rose A. Ortiz Planning Analyst Puerto Rico Planning Board P.O. Box 41119 San Juan, PR 00940-1119	
Mr. Jeff Willis Coastal Resources Management Council Stedman Office Building 4808 Tower Hill Road Wakefield, RI 02879-1900	Ms. Barbara Neale Director Regulatory Programs Division Office of Ocean & Coastal Resource Management Department of Health & Environmental Control 1362 McMillian Avenue, Suite 400 Charleston, SC 29405-2029	
Ms. Tammy Brooks Coastal Division, Texas General Land Office Stephen F. Austin Building 1700 North Congress Street Austin, TX 78701	Mr. Charles H. Ellis III EIR/Consistency Coordinator Office of Environmental Impact Review 629 East Main Street Richmond, VA 23219	
Mr. Jean-Pierre Oriol Division of Coastal Zone Management Department of Planning and Natural Resources C.E.K. Airport, Terminal Building, 2 nd Floor St. Thomas, VI 00802	Ms. Loree Randall Shorelands & Environmental Assistance Program Department of Ecology P.O. Box 47600 Olympia, WA 98504-7600	
State/Territory Histor	ic Preservation Offices	
Dr. David A Poirier Connecticut State Historic Preservation Office 59 South Prospect Street Hartford, CT 06106	Mr. Frederick Gaske State Historic Preservation Officer Florida Division of Historical Resources Department of State 500 S. Bronough Street, Room 305 Tallahassee, FL 32399-0250	
Mr. Jay Schleier Oregon State Parks & Recreation Department 725 Summer Street, NE, Suite C Salem, OR 97301-1271	Ms. Aida Belen Rivera Ruiz Historic Preservation Officer Puerto Rico Office of Historic Preservation P.O. Box 9066581 San Juan, PR 00906-6581	
State/Territory Environmental Resource Departments		
Mr. Tom McCloy New Jersey Department of Environmental Protection and Energy Division of Fish and Wildlife P.O. Box 400 Trenton, NJ 08625	New York Department of Environmental Conservation Division of Fish, Wildlife, and Marine Resources 625 Broadway Albany, NY 12233	

Mr. Michael Lapisky	Mr. William Rohring
Rhode Island Department of Environmental	Assistant Director of CZM
Management	C.E.K. Airport Terminal Building, 2nd Floor
Division of Fish and Wildlife	St. Thomas, VI 00802
4808 Tower Hill Road	
Wakefield, RI 02879	
National Marine Mam	nmal Stranding Network
Dr. Sean Todd	Ms. Lynda Doughty
Allied Whale, College of the Atlantic	Maine Department of Marine Resources
105 Eden Street	P.O. Box 8
Bar Harbor, ME 04609	Boothbay Harbor, ME 04575
Mr. Keith A. Matassa	Mr. Claudio Corbelli
University of New England	The Whale Center of New England
11 Hills Beach Road	24 Harbor Loop
Biddeford, ME 04005	Gloucester, MA 01930
Ms. Connie Merigo	Ms. Katie Touhey
New England Aquarium	IFAW/Cape Cod Stranding Network
Central Wharf	290 Summer Street
Boston, MA 02110	Yarmouth Port, MA 02675
Ms. Heather Medic	Ms. Kim Durham
Mystic Aquarium	New York Riverhead Foundation
55 Coogan Boulevard	for Marine Research
Mystic, CT 06355-1997	467 East Main Street
	Riverhead, NY 11901
Mr. Robert Schoelkopf	Ms. Suzanne Thurman
Marine Mammal Stranding Center	MERR Institute, Inc.
P.O. Box 773	P.O. Box 411
Brigantine, NJ 08203	Nassau, DE 19969
Ms. Cindy Driscoll	Mr. Brent Whittaker
Maryland Department of Natural Resources	National Aquarium in Baltimore
Cooperative Oxford Laboratory	501 East Pratt Street, Pier 3
904 South Morris Street	Baltimore, MD 21202-3194
Oxford, MD 21654	Ma Curan C Davis
Mr. Charley Potter	Ms. Susan G. Barco
Smithsonian Institution	Virginia Aquarium & Marine Science Center
National Museum of Natural History	717 General Booth Boulevard
Washington, D.C. 20560	Virginia Beach, VA 23451
Ms. Kathryn Zagzebski National Marine Life Center	Dr. Jack Musick Virginia Institute of Marine Science
P.O. Box 269	College of William and Mary
Buzzards Bay, MA 02532	P.O. Box 1346
DUZZATUS DAY, IVIA UZUSZ	Gloucester Point, VA 23062
Ms. Gretchen Lovewell	Duke University Marine Laboratory
National Marine Fisheries Service	Nicholas School of the Environment & Earth
Southeast Fisheries Science Center	Sciences
Beaufort Laboratory	135 Duke Marine Lab Road
101 Pivers Island Road	Beaufort, NC 28516-9721
Beaufort, NC 28516	2500000,110 20010 0121
Mr. William McLellan	Dr. Craig Harms
UNCW Marine Mammal Stranding Program	North Carolina State University
Biological Sciences, UNCW	College of Veterinary Medicine
601 South College Road	Center for Marine Sciences and Technology
Wilmington, NC 28403	303 College Circle
g,	Morehead City, NC 28557

Do Dobout Vo	NA. 10/ NA.F
Dr. Robert Young	Mr. Wayne McFee
Department of Marine Science	USDOC/NOAA/NOS/NCCOS
Coastal Carolina University	CCEHBR at Charleston
P.O. Box 261954	219 Fort Johnson Rd
Conway, SC 29528-6054	Charleston, SC 29412-9110
South Carolina Department of Natural	Georgia Marine Mammal Stranding Network
Resources	Georgia Department of Natural Resources
Marine Resources Division P.O. Box 12559	One Conservation Way Brunswick, GA 31520
Charleston, SC 29422	Bruriswick, GA 31320
FWC Apalachicola National Reserve	Dynamac Corporation
350 Carroll Street	DYN-2
Eastpoint, FL 32399	Kennedy Space Center, FL 32899
Clearwater Marine Aquarium	Gulf World Marine Park
249 Windward Passage	15412 Front Beach Road
Clearwater, FL 33767	Panama City, FL 32413
Gulf Islands National Seashore	Ms. Amanda Wilkerson
1801 Gulf Breeze Parkway	Emerald Coast Wildlife Refuge Inc.
Gulf Breeze, FL 32563	406 Mountain Drive
Guil Biccze, i E 32303	Destin, FL 32541
Ms. Pamela Sweeney	Mr. Steve McCulloch
Marine Animal Rescue Society	Harbor Branch Oceanographic Institute, Inc.
P.O. Box 833356	5600 US 1 North
Miami, FL 33283	Fort Pierce, FL 34946
Marine Mammal Stranding Network-Southwest	Mr. Robert Lingenfelser
Region	Marine Mammal Conservancy
1210 SE 21 st Street	P.O. Box 1625
Cape Coral, FL 33990	102200 Overseas Highway
	Key Largo, FL 33037-1625
Mote Marine Laboratory	Florida Fish and Wildlife Conservation
1600 Ken Thompson Parkway	Commission, Fish and Wildlife Research Institute
Sarasota, FL 34236-1096	Marine Mammal Pathobiology Laboratory
	3700 54 th Avenue S
	St. Petersburg, FL 33711
The Florida Aquarium	Mr. Bill Hughes
701 Channelside Drive	SeaWorld Orlando
Tampa, FL 33602	7007 SeaWorld Drive
	Orlando, FL 32821
Florida Fish and Wildlife Conservation	Ms. Delphine Vanderpool
Northeast Field Laboratory	Institute for Marine Mammal Studies
6164 Authority Avenue	P.O. Box 207
Jacksonville, FL 32221	Gulfport, MS 39502
Marterra Foundation, Inc.	Hubbs-Sea World Research institute
P.O.Box 646	6295 Sea Harbor Drive
Gulf Shores, AL 36547	Orlando, FL 32821
Ms. Grisel Rodriguez-Ferrer	Dr. Luis E. Figueroa
Puerto Rico Department of Natural and	Mayaguez Zoo
Environmental Resources	Puerto Rico National Park Company
P.O. Box 9066600	108 Street Bo Miradero
San Juan, PR 00906-6600	Mayaguez, PR 00661
National Marine Fisheries Service	Mississippi Department of Marine Resources
Southeast Fisheries Science Center	1141 Bayview Avenue, Suite 101
Pascagoula Laboratory	Biloxi, MS 39530
3209 Frederic Street	
Pascagoula, MS 39567	

John Hewitt	National Marine Fisheries Service
Audubon Aquarium of the Americas	Southeast Fisheries Science Center
#1 Canal Street	Galveston Laboratory
New Orleans, LA 70130	4700 Avenue U
New Orleans, LA 70130	
Tayon Marina Maranal Ctronding Nationals	Galveston, TX 77551-5997
Texas Marine Mammal Stranding Network	Texas State Aquarium
4700 Avenue U, Building 303	2710 North Shoreline Boulevard
Galveston, TX 77551	Corpus Christi, TX 78402-1004
Northcoast Marine Mammal Center	Ms. Michelle Berman
424 Howe Drive	Santa Barbara Museum of Natural History
Crescent City, CA 95531	Vertebrate Laboratory
	2559 Puesta Del Sol Road
	Santa Barbara, CA 93105
Ms. Jackie Jaakola	Ms. Shelbi Stoudt
Fort MacArthur Marine Mammal Care Center	The Marine Mammal Center
3601 South Gaffey Street	Marin Headlands
San Pedro, CA 90731	1065 Fort Cronkhite
,	Sausalito, CA 94965
Ms. Michelle Hunter	Mr. Peter Howorth
Pacific Marine Mammal Center	Santa Barbara Marine Mammal Center
20612 Laguna Canyon Road	389 North Hope Avenue
Laguna Beach, CA 92651	Santa Barbara, CA 93110
Ms. Cynthia Reyes	Mr. Tom Goff
California Wildlife Center	
P.O. Box 2022	SeaWorld San Diego
	Department of Animal Care
Malibu, CA 90265	500 Sea World Drive
0.11/	San Diego, CA 92109
California Academy of Sciences	Marine Animal Rescue
Department of Ornithology & Mammalogy	P.O. Box 821
875 Howard Street	El Segundo, CA 90245
San Francisco, CA 94103	
Humboldt State University	Wildrescue
Vertebrate Museum	20178 Rockport Way
1 Harpst Street	Malibu, CA 90265
Arcata, CA 95521	
Moss Landing Marine Laboratories	Mr. Jim Dines
Vertebrate Ecology Laboratory	Los Angeles County Museum of Natural History
P.O. Box 233	Section of Mammals
Moss Landing, CA 95039	900 Exposition Boulevard
	Los Angeles, CA 90007
Long Beach Animal Control	Long Marine Laboratory
333 West Ocean Boulevard	Center for Ocean Health
Long Beach, CA 90802	100 Shaffer Road
Long Dodon, OA 50002	Santa Cruz, CA 95060
Ms. Susan Berta	Ms. Serena Lockwood
Orca Network	Wolf Hollow Wildlife Rehabilitation Center
2403 North Bluff	P.O. Box 391
Greenbank, WA 98253	Friday Harbor, WA 98250
Ms. Dyanna Lambourn	Ms. Amy Traxler
Washington Department of Fish and Wildlife	The Whale Museum
7810 Phillips Road, S.W.	P.O. Box 945
Tacoma, WA 98498	Friday Harbor, WA 98250

1. 1. 1. 0. 11	
Mr. Jonathan Scordino	Dr. John Calambokidis
Makah Tribe	Cascadia Research Collective
P.O. Box 115	218 ½ West 4 th Ave,
Neah Bay, WA 98357	Olympia, WA 98501
Ms. Jennifer Convy	Ms. Mary Sue Brancato
PAWS Wildlife Rehabilitation Center	Olympic Coast National Marine Sanctuary
P.O. Box 1037	115 Railroad Ave, East, Suite 301
Lynwood, WA 98046	Port Angeles, WA 98362
Ms. Patti Happe	Ms. Cinamon Moffett
Olympic Coast National Park	Port Townsend Marine Science Center
600 East Park Avenue	Fort Worden State Park
Port Angeles, WA 98362-6798	532 Battery Way
	Port Townsend, WA 98368
Chrissy McLean	Ms. Mariann Brown
East Jefferson County Marine Mammal	Whatcom County Marine Mammal Stranding
Stranding Network	Network
532 Battery Way	3883 Everett Lane
Port Townsend, WA 98320	Ferndale, WA 98248
Ms. Deanna Lynch	Wolftown Rehabilitation
U.S. Fish and Wildlife Service	P.O. Box 13115
510 Desmond Drive	Burton, WA 98013
Lacey, WA 98503	
Mr. Al Rechtorman	Ms. Deb Dawson
Seattle Animal Control	Edmonds Animal Control
2061 15th Avenue West	250 5 th Ave N
Seattle, WA 98119	Edmonds, WA 98020
Ms. Pam Sanguinetti	Ms. Mary Jane Deuel
Dungeness National Wildlife Refuge	Free Flight Wildlife Rehabilitation Center
33 S. Barr Road	1185 Portland Avenue
Port Angeles, WA 98382	Bandon, OR 97411
Ms. Deb Duffield	Mr. Jim Rice
Portland State University	Oregon State University
Department of Biology	2030 S. Marine Science Drive
P.O. Box 751	Newport, OR 97365
Portland, OR 97207	
Ms. Jan Hodder	Robin Brown
Oregon Institute of Marine Biology	Oregon Department of Fish and Wildlife
P.O. Box 5389	Fish Division: Marine Resources Program
Charleston, OR 97420	7118 NE Vandenberg Avenue
,	Corvallis, OR 97330-9446
Ms. Judy Tuttle	Mr. Fred Sharpe
Oregon Coast Aquarium	Alaska Whale Foundation
2820 SE Ferry Slip Road	4739 University Way NE, #1239
Newport, OR 97365	Seattle, WA 98105
Mr. Tim Lebling	Ms. Kate Wynne
Alaska SeaLife Center	Alaska Sea Grant Marine Advisory Program
PO Box 1329	, , ,
	900 Trident Way
Seward, AK 99664	Kodiak, AK 99615-7401

Mr. Conv Frieton	Dr. Kothy Burok
Mr. Gary Frietag	Dr. Kathy Burek
5786 Roosevelt Drive	Alaska Veterinary Pathology Services
Ketchikan, AK 99835	P.O. Box 773072
14 0 1 1 1	Eagle River, AK 99577
Ms. Sylvia Brunner and Mr. Gordon Jarrell	Mr. Reid Brewer
University of Alaska Fairbanks	Unalaska Agent, Marine Advisory Program
Museum of the North	School of Fisheries and Ocean Sciences, UAF
907 Yukon Drive	P.O. Box 526
Fairbanks, AK 99775-1200	Unalaska, AK 99685
Dr. Rachel Dziuba	Mr. Craig Matkin
Bridge Veterinary Services	North Gulf Oceanic Society
10008 Crazy Horse Drive A-2	3430 Main St. B1
Juneau, AK 99801	Homer, AK 99603
Ms. Jan Straley	Ms. Verena Gill
University of Alaska Sitka	U.S. Fish and Wildlife Service
P.O. Box 273	Marine Mammals Management
Sitka, AK 99835	1011 East Tudor Road, MS 341
	Anchorage, AK 99503
Mr. Andy Aderman	Ms. Angela Doroff
Togiak National Wildlife Refuge	U.S. Fish and Wildlife Service
P.O. Box 270	Marine Mammals Management
Dillingham, AK 99575	1011 East Tudor Road, MS 341
Billingham, 7 il Cooro	Anchorage, AK 99503
Jamie Womble	Ms. Chris Gabriele and Ms. Janet Neilson
National Park Service	National Park Service
Glacier Bay National Park	Glacier Bay National Park
P.O. Box 140	P.O. Box 140
Gustavus, AK 99826	Gustavus, AK 99826
Ms. Eileen Henniger	Ms. Lianna Jack and Ms. Donna Willoya
Yakutat Tlingit Tribe	Alaska Sea Otter and
P.O. Box 418	
	Steller Sea Lion Commission
Yakutat, AK 99689	505 W. Northern Lights Boulevard, Suite 2
Ma Lad O al call al	Anchorage, AK 99503
Ms. Lori Quakenbush	Ms. Kimberlee B. Beckmen
Arctic Marine Mammals	Division of Wildlife Conservation
Alaska Department of Fish and Game	Alaska Department of Fish and Game
1300 College Road	1300 College Road
Fairbanks, AK 99701	Fairbanks, AK 99701-1599
Mr. Phillip Zavadil and Ms. Aquilina Lestenkof	Dr. Jason Turner
Aleut Community of St. Paul	Department of Marine Science
P.O. Box 86	University of Hawaii at Hilo
St. Paul Island, AK 99660	200 W. Kawili Street
	Hilo, HI 96720
Jay T. Gutierrez	Dr. Kristi West
Guam Department of Agriculture	Hawaii Pacific University
Division of Aquatic and Wildlife Resources	45-045 Kamahameha Highway
163 Dairy Road	Kaneohe, HI 96744-5297
Mangilao, GU 96913	
Other	Contacts
Dr. Michael Moore	Mr. John C. George
Biology Department, MS #33	North Slope Borough
Woods Hole Oceanographic Institution	Department of Wildlife Management
Woods Hole, MA 02543-1050	P.O. Box 69
170000 11010, 191/1 020-10 1000	Barrow, AK 99724
1	Danow, Alt Jorza

Dr. Hoother Koopman	Dr. Christina Lockwor
Dr. Heather Koopman	Dr. Christina Lockyer North Atlantic Marine Mammal Commission
Biological Sciences	Polar Environmental Center
University of North Carolina, Wilmington	
601 S. College Road	N-9296 Tromsø
Wilmington, NC 28402	Norway Mr. Pieter Folkens
Dr. Charles Mayo Provincetown Center for Coastal Studies	
	Alaska Whale Foundation
59 Commercial Street	940 Adams Street, Suite F
Box 1036	Benicia, CA 94510-2950
Provincetown, MA 02658	Dr. Randall Wells
Dr. James Mead	
Smithsonian Institution	Chicago Zoological Society
Division of Marine Mammals	c/o Mote Marine Laboratory
NHB 390, MRC 108	1600 Ken Thompson Parkway
P.O. Box 30712	Sarasota, FL 34237
Washington, D.C. 20013-7013	De Cellere Deleter the Kental
Dr. Todd O'Hara	Dr. Colleen Reichmuth Kastak
Institute of Arctic Biology	Long Marine Laboratory
University of Alaska, Fairbanks	University of California-Santa Cruz
P.O. Box 757000	100 Shaffer Road
Fairbanks, AK 99775-7000	Santa Cruz, CA 95060
Dr. Jerome Barakos	Dr. Vicky Rowntree
Pacific Campus of California Pacific Medical	Department of Biology
Center, 2 nd Floor	University of Utah
Department of Radiology	257 South 1400 East
Radiology Conference Center	Salt Lake City, UT 84113
2333 Buchanan Street	
San Francisco, CA 94115	
Dr. Robert Braun	Dr. Gregg Levine
47-928 Kamokoi Road	National Marine Fisheries Service
Kaneohe, HI 96744	1601 Kapiolani Boulevard, Suite 1110
	Honolulu, HI 96814
Dr. Beth Doescher and Mr. Jeff Pawloski	Dr. Richard DeJournett and Mr. Karl LaCour
Seal Life Park by Dolphin Discovery	Koolau Radiology
41-202 Kalanianaole Highway, Suite 7	1380 Lusitana Street
Waimanalo, HI 96795	Honolulu, HI 96813
Mr. Octavius Covington, Jr.	Mr. Bart Bottoms
Chief, Harbor Patrol	532 Hot Springs Road
Port of Long Beach	Santa Barbara, CA 93108
925 Harbor Plaza Drive	
Long Beach, CA 90802	N 5 7 11 11
Environmental Management Division	Mr. Dean Tokishi
Harbor Department	Kaho'olawe Island Reserve Commission
Port of Los Angeles	State of Hawaii
P.O. Box 151	811 Kolu StreetSuite 201
San Pedro, CA 90733-0151	Wailuku, HI 96793
Mr. Todd Costa	Ms. Karen Pletnikoff
Department of Marine Safety	Aleutian Pribilof Islands Association
City of Solana Beach	201 East Third Avenue
P.O. Box 311	Anchorage, AK 99501
Solana Beach, CA 92075	
Vice President, Natural Resources	Ms. Hannah Bernard and Mr. Bill Gilmartin
Kawerak, Inc.	Hawaii Wildlife Fund
P.O. Box 948	P.O. Box 637
Nome, AK 99762	Paia, Maui, HI 96779

American Zoo and Aquarium Association	American Cetacean Society			
8403 Colesville Road, Suite 710	P.O. Box 1391			
Silver Spring, MD 20910-3314	San Pedro, CA 90733-1391			
Earth Island Institute	Animal Welfare Institute			
300 Broadway, Suite 28	P.O. Box 3650			
San Francisco, CA 94133	Washington DC 20027			
Friends of the Elephant Seal	Cabrillo Marine Aquarium			
P.O. Box 490	3720 Stephen White Drive			
Cambria, CA 93428	San Pedro, CA 90731			
Mr. Alan Sanders	Mr. Daniel Hayes Pearson			
Sierra Club	Point Mugu Wildlife Center			
232 North 3 rd Street	P.O. Box 1053			
Port Hueneme, CA 93041	Port Hueneme, CA 93044			
Dr. Paul Nachtigall and Ms. Marlee Breeze	Ms. Rebecca M.K. Hommon			
P.O. Box 1106	Region Counsel			
Kailua, HI 96734	Navy Region Hawaii			
	850 Ticonderoga Street, Room 303			
	Pearl Harbor, HI 96860-5101			
Cha Smith	Ms. Kate Zolezzi			
KAHEA	General Manager			
P.O. Box 27112	Maui Ocean Center			
Honolulu, HI 96827	129 Ma'alaea Road			
	Wailuku, HI 96793			
Ms. Regina Asmutis-Silvia	Ms. Marilee Menard			
Whale and Dolphin Conservation Society	Alliance of Marine Mammal Parks and			
3 Jacqueline Lane	Aquariums			
Plymouth, MA 02360	418 North Pitt Street			
	Alexandria, VA 22314			
Public Libraries				
Boston Public Library	Government Information Center			
Attn: Gale Fithian	San Francisco Public Library			
700 Boylston Street	100 Larkin Street			
Boston, MA 02116	San Francisco, CA 94102			
Seattle Public Library	St. Petersburg Public Library			
Attn: Craig Kyte	Attn: Joanne Balistreri			
1000 4 th Avenue	3745 9 th Avenue North			
Seattle, WA 98104	St. Petersburg, FL 33713			
NOAA Central Library				
1315 East-West Highway				
SSMC3, Second Floor				
Silver Spring, MD 20910				

APPENDIX B

AGENCY COORDINATION AND CONSULTATION

NATIONAL MARINE FISHERIES SERVICE Silver Spring, MD 20910

JUN 2 0 2006

David A. Bergsten U.S. Department of Agriculture Animal and Plant Health Inspection Service 4700 River Road, Unit 14 Riverdale, MD 20737-1238

Dear Mr. Bergsten:

The National Marine Fisheries Service (NMFS) is working on an Environmental Impact Statement (EIS) for the Marine Mammal Health and Stranding Response Program (MMHSRP). Some activities of the MMHSRP are conducted under a permit issued under the MMPA and Section 10(a)(1)(A) of the Endangered Species Act (ESA) by the Permits, Conservation, and Education Division of the NMFS Office of Protected Resources. The current MMPA/ESA permit expires on June 30, 2007. A National Environmental Policy Act (NEPA) analysis of the activities covered under the permit must be completed prior to the issuance of a new permit. Potential future activities of the MMHSRP will also be analyzed in the EIS.

NMFS has also developed several policy documents that are collectively named the *Policies and Best Practices for Marine Mammal Stranding Response, Rehabilitation and Release.* These documents are currently issued on an interim basis, and the MMHSRP is proposing to issue them as final guidance after the NEPA analysis is concluded. The EIS is intended to satisfy the requirements of NEPA and implementing regulations for all pertinent agency actions.





Sincerely,

Stewart Harris

Stewart Harris

Acting Chief,

Marine Mammal and Sea Turtle Division

Office of Protected Resources





United States Department of Agriculture

Animal and Plant Health Inspection Service

4700 River Road Unit 84 Riverdale, MD 20737 July 14, 2006

Mr. Stewart Harris
Acting Chief, Marine Mammal and Sea Turtle Division
Office of Protected Resources
NOAA, NMFS
1315 East West Highway
Silver Spring, MD 20910

Dear Mr. Harris:

This is in regard to your letter of June 20, 2006, to David Bergsten, USDA, regarding cooperation on the EIS for the Marine Mammal Health and Stranding Response Program. This letter has been referred to me, and I have been asked to serve as the liaison and consultant. I work for the Animal Care program, and am the Staff Veterinarian for Exhibition Animals, including marine mammals. I work closely with your office, both with Drs. Whelan and Rowles, and with the Permits, Conservation, and Education Division.

Please feel free to contact me as needed during the EIS project. I have been involved in the development of the standards you reference. Thank you for you cooperation in this matter.

If there any questions, please feel free to contact this office.

Sincerely,

B∕arbara Kol∕m

Senior Staff Veterinarian

Animal Care

301-734-8271

301-734-4978 (FAX)





NATIONAL MARINE FISHERIES SERVICE Silver Spring, MD 20910

JUN 2 0 2006

Michael L. Gosliner, Esq. NEPA Coordinator Marine Mammal Commission 4340 East-West Highway, Suite 905 Bethesda, MD 20814

Dear Mr. Gosliner:

The National Marine Fisheries Service (NMFS) is working on an Environmental Impact Statement (EIS) for the Marine Mammal Health and Stranding Response Program (MMHSRP). Some activities of the MMHSRP are conducted under a permit issued under the MMPA and Section 10(a)(1)(A) of the Endangered Species Act (ESA) by the Permits, Conservation, and Education Division of the NMFS Office of Protected Resources. The current MMPA/ESA permit expires on June 30, 2007. A National Environmental Policy Act (NEPA) analysis of the activities covered under the permit must be completed prior to the issuance of a new permit. Potential future activities of the MMHSRP will also be analyzed in the EIS.

NMFS has also developed several policy documents that are collectively named the *Policies and Best Practices for Marine Mammal Stranding Response, Rehabilitation and Release.* These documents are currently issued on an interim basis, and the MMHSRP is proposing to issue them as final guidance after the NEPA analysis is concluded. The EIS is intended to satisfy the requirements of NEPA and implementing regulations for all pertinent agency actions.





Sincerely,

Stewart Harris

Stewart Hanis

Acting Chief,

Marine Mammal and Sea Turtle Division

Office of Protected Resources

NATIONAL MARINE FISHERIES SERVICE Silver Spring, MD 20910

JUN 2 0 2006

Pat Carter NEPA Coordinator U.S. Fish and Wildlife Service 4401 N. Fairfax Drive Arlington, VA 22203

Dear Ms. Carter:

The National Marine Fisheries Service (NMFS) is working on an Environmental Impact Statement (EIS) for the Marine Mammal Health and Stranding Response Program (MMHSRP). Some activities of the MMHSRP are conducted under a permit issued under the MMPA and Section 10(a)(1)(A) of the Endangered Species Act (ESA) by the Permits, Conservation, and Education Division of the NMFS Office of Protected Resources. The current MMPA/ESA permit expires on June 30, 2007. A National Environmental Policy Act (NEPA) analysis of the activities covered under the permit must be completed prior to the issuance of a new permit. Potential future activities of the MMHSRP will also be analyzed in the EIS.

NMFS has also developed several policy documents that are collectively named the *Policies and Best Practices for Marine Mammal Stranding Response, Rehabilitation and Release.* These documents are currently issued on an interim basis, and the MMHSRP is proposing to issue them as final guidance after the NEPA analysis is concluded. The EIS is intended to satisfy the requirements of NEPA and implementing regulations for all pertinent agency actions.





Sincerely,

Stewart Harris

Alexand Harris

Acting Chief,

Marine Mammal and Sea Turtle Division

Office of Protected Resources



United States Department of the Interior



FISH AND WILDLIFE SERVICE Washington, D.C. 20240

In Reply Refer To: FWS/DHRC/BRMS/028856

DEC 19 306

David Cottingham
Chief, Marine Mammal and Sea Turtle Division
NOAA-Fisheries Office of Protected Resources
1315 East-West Highway
Silver Spring, Maryland 20910

Dear Mr. Cottingham:

The Fish and Wildlife Service has received your letter dated December 1, 2006, concerning the preliminary Draft Programmatic Environmental Impact State (DPEIS) for the Marine Mammal Health and Stranding Response Program (MMHSRP). We appreciate the offer to serve as a cooperating agency and the opportunity to review this document in advance of its submission to the Environmental Protection Agency and subsequent publication of the Notice of Availability in the Federal Register.

Unfortunately, due to resource limitations, the Service is unable to participate as a cooperating agency at this time on this DPEIS and should not be identified as such. In addition, we will not be able to review and provide comments on the DPEIS prior to its submission to the *Federal Register*. Instead, we will use the *Federal Register* public comment period as our opportunity to provide any comments.

The Service supports collaborative efforts with NOAA-Fisheries for our joint responsibilities. We note that under the Marine Mammal Protection Act, with the exception of section 408, the MMHSRP is a program created and implemented by the Secretary of Commerce. The Service does not have the resources to provide an equivalent participation in this program. However, the Service will continue to work with NOAA-Fisheries as we finalize the associated *Interim Standards for the Release of Rehabilitated Marine Mammals*, which are identified as a part of the MMHSRP, and will provide input on any aspect of the DPEIS as it relates to the management of those marine mammals under the jurisdiction of the Secretary of the Interior during the public review process.



We look forward to our continued working relationship with NOAA-Fisheries on these and other issues that impact management of marine mammals. Please contact Martin Kodis, Chief of the Branch of Resource Management Support, at 703-358-2161 with any questions.

Sincerely, David HStout

Chief,

Division of Habitat and Resource Conservation

NATIONAL MARINE FISHERIES SERVICE Silver Spring, MD 20910

JUN 2 2 2006

James F. Devine U.S. Geological Survey 12201 Sunrise Valley Drive Reston, VA 20192

Dear Mr. Devine:

The National Marine Fisheries Service (NMFS) is working on an Environmental Impact Statement (EIS) for the Marine Mammal Health and Stranding Response Program (MMHSRP). Some activities of the MMHSRP are conducted under a permit issued under the MMPA and Section 10(a)(1)(A) of the Endangered Species Act (ESA) by the Permits, Conservation, and Education Division of the NMFS Office of Protected Resources. The current MMPA/ESA permit expires on June 30, 2007. A National Environmental Policy Act (NEPA) analysis of the activities covered under the permit must be completed prior to the issuance of a new permit. Potential future activities of the MMHSRP will also be analyzed in the EIS.

NMFS has also developed several policy documents that are collectively named the *Policies and Best Practices for Marine Mammal Stranding Response, Rehabilitation and Release.* These documents are currently issued on an interim basis, and the MMHSRP is proposing to issue them as final guidance after the NEPA analysis is concluded. The EIS is intended to satisfy the requirements of NEPA and implementing regulations for all pertinent agency actions.





Sincerely,

Stewart Harris

Stewart Harris

Acting Chief,

Marine Mammal and Sea Turtle Division

Office of Protected Resources

STATE OF THE PROPERTY OF THE P

United States Department of the Interior

U. S. GEOLOGICAL SURVEY

Reston, VA 20192

In Reply Refer To: Mail Stop 423 June 29, 2006

Stewart Harris, Acting Chief Marine Mammal and Sea Turtle Division Office of Protected Resources National Marine Fisheries Service Silver Spring, Maryland 20910

Dear Mr. Harris,

This is in response to your letter dated June 22, 2006, requesting that the U.S. Geological Survey (USGS) participate as a Cooperating Agency on an Environmental Impact Statement (EIS) for the Marine Mammal Health and Stranding Response Program (MMHSRP). It is the policy of the USGS to decline requests to be an official Cooperating Agency in the NEPA activities of another Federal agency except where the proposed Federal action may directly affect our facilities or the conduct of our work. However, the Survey as part of our mission will continue to provide science support to other agencies when our data and scientific expertise have relevance to their proposed actions undergoing NEPA review. Such assistance could include attending or making presentations at scoping and technical meetings, and conducting special studies and data collection projects.

If you have any question concerning our decision, you can contact me at (703) 648-4423 or Susan D. Haseltine, Associate Director of the USGS Biological Resources Discipline at (703) 648-4050.

Sincerely,

James F. Devine

Senior Advisor for Science Applications

Them



NATIONAL MARINE FISHERIES SERVICE Silver Spring, MD 20910

«Prefix» «First_Name» «Last_Name» «Title» «Organization_Name» «Department» «Address_1» «Address_2» «Address_3»

Subject: Consistency Determination – Marine Mammal Health and Stranding Response Program Programmatic Environmental Impact Statement

Dear «Prefix» «Last Name»:

The National Oceanic and Atmospheric Administration's (NOAA) National Marine Fisheries Service (NMFS) is announcing the availability of a Draft Programmatic Environmental Impact Statement (PEIS) for the Marine Mammal Health and Stranding Response Program (MMHSRP). Preparation of the PEIS is being conducted in accordance with the National Environmental Policy Act (NEPA) of 1969 and the Council on Environmental Quality Regulations for Implementing NEPA (40 Code of Federal Regulations [CFR] 1500-1508). The Draft PEIS is enclosed and may also be downloaded from the NMFS Office of Protected Resources MMHSRP website at http://www.nmfs.noaa.gov/pr/health/eis.htm.

Enclosed for review is NMFS' Consistency Determination under the Coastal Zone Management Act (16 U.S.C. 1451 et seq.) and 15 CFR Part 930, subpart C for the Proposed Actions and Preferred Alternatives associated with the MMHSRP. Please submit your state agency's concurrence with, or comments on, this Determination within 60 days from the receipt of this letter (15 CFR 930.41) by one of the following methods:

(1) By mail to:

Mr. David Cottingham
Chief, Marine Mammal and Sea Turtle Conservation Division
Office of Protected Resources
National Marine Fisheries Service
1315 East-West Highway
Room 13635
Silver Spring, MD 20910-3226

- (2) Or by fax to: (301) 427-2584
- (3) Or by e-mail to: mmhsrpeis.comments@noaa.gov

If NMFS does not receive a reply from a state agency within 60 days from the receipt of the consistency determination and supporting information as required by 15 CFR 930.39(a) and there has not been an extension of the 60-day review period, then NMFS will assume concurrence.





Thank you for your assistance.	If you have any ques	stions about the	MMHSRP	or the Draft PEIS	s, please
contact Ms. Sarah Howlett or M	ls. Sarah Wilkin at (3	301) 713-2322.			

Sincerely,

David Cottingham Chief, Marine Mammal and Sea Turtle Conservation Division Office of Protected Resources

Enclosures: Consistency Determination and Draft PEIS

NATIONAL MARINE FISHERIES SERVICE COASTAL ZONE MANAGEMENT ACT CONSISTENCY DETERMINATION

This document provides the Alabama Department of Environmental Management (ADEM), Coastal Area Management Program with the National Marine Fisheries Service (NMFS) Consistency Determination under the Coastal Zone Management Act (CZMA) (16 U.S.C. 1451 et seq.) and 15 CFR Part 930, subpart C, for activities coordinated and conducted by the Marine Mammal Health and Stranding Response Program (MMHSRP).

Necessary Data and Information:

1. NMFS is announcing the availability of a draft Programmatic Environmental Impact Statement (PEIS) for the MMHSRP. Some activities of the MMHSRP are conducted under a permit issued under the Marine Mammal Protection Act (MMPA) (16 U.S.C. 1361-1421) and Section 10(a)(1)(A) of the Endangered Species Act (ESA) (16 U.S.C. 1531-1544) by the Permits, Conservation, and Education Division of the NMFS Office of Protected Resources. The current ESA/MMPA permit expires on June 30, 2007. A National Environmental Policy Act (NEPA) analysis of the current and future activities covered under the permit must be completed prior to the issuance of a new permit. The potential impacts of the permitted activities as well as the day-to-day operations of the MMHSRP are analyzed in the draft PEIS. Day-to-day operations include the coordination and oversight of the National Marine Mammal Stranding and Disentanglement Networks, the National Marine Mammal Tissue Bank, the Working Group on Unusual Marine Mammal Mortality Events, and the John H. Prescott Marine Mammal Rescue Assistance Grant Program.

NMFS has also developed several policy documents that are collectively named the *Policies and Best Practices for Marine Mammal Stranding Response, Rehabilitation and Release.* These documents are currently issued on an interim basis, and the MMHSRP is proposing to issue them as final guidance after the NEPA analysis is concluded. The PEIS is intended to satisfy the requirements of NEPA and implementing regulations for all pertinent agency actions.

- 2. Under the Code of Alabama, Title 9, Chapter 7, Section 16, and pursuant to the CZMA (16 U.S.C. 1452), ADEM is responsible for ensuring that Federal activities in the coastal zone are consistent to the maximum extent possible with the enforceable policies of the Alabama Coastal Area Management Program (ACAMP). Therefore, the PEIS will assess the impacts of the proposed alternatives on coastal resources within the context of ACAMP's Provisions Relating to Coastal Activities (ADEM Administrative Code, Chapter 335, Division 8, Section 2).
- 3. Informal consultation has been initiated with NMFS Office of Protected Resources and the U.S. Fish and Wildlife to explore potential impacts to species protected under the ESA and the MMPA. A permit application for the MMHSRP activities involving ESA and MMPA species is currently being evaluated by the NMFS Office of Protected Resources Permits, Conservation and Education Division.

However, at this time no significant impacts on Alabama's coastal resources are anticipated. In accordance with ADEM Administrative Code 335-8-2 the preferred alternatives, with mitigation, would not adversely affect: historical, architectural or archeological sites; wildlife and fishery habitat; or public access to tidal and submerged lands, navigable waters and beaches or other public recreational resources.

Based upon the preceding information, data and analysis, NMFS finds that the MMHSRP is consistent to the maximum extent practicable with the enforceable policies of the ACAMP. The ACAMP has 60 days (plus any appropriate extension under 15 CFR 930.41(b)) from the receipt of this letter and accompanying information in which to concur with or object to the NMFS Consistency Determination. Concurrence will be presumed if the State's response is not received by NMFS on the 60th day from receipt of this Determination.





POST OFFICE BOX 301463 36130-1463 • 1400 COLISEUM BLVD. 36110-2059

MONTGOMERY, ALABAMA WWW.ADEM.STATE.AL.US (334) 271-7700

BOB RILEY

GOVERNOR

Facsimiles: (334)

Administration: 271-7950 General Counsel: 394-4332 Communication: 394-4383

279-3044

Land: 279-3050 Water: 279-3051 Groundwater: 270-5631 Field Operations: 272-8131 Laboratory: 277-6718 Mining: 394-4326

May 4, 2007

David Cottingham Chief, Marine Mammal and Sea Turtle Conservation Division Office of Protected Resources National Marine Fisheries Service 1315 East-West Highway Room 13635 Silver Spring, MD 20910-3226

Proposed Federal Action: "Draft Programmatic Environmental Impact Statement (PEIS) for the Marine Mammal RE: Health and Stranding Response Program (MMHSRP)."

Dear Mr. Cottingham:

ONIS "TREY" GLENN, III, P.E.

DIRECTOR

Reference is made to the March 9, 2007 request submitted by the United States Department of Commerce National Oceanic and Atmospheric Administration, National Marine Fisheries Service, for the State of Alabama's coastal consistency determination regarding the referenced proposed draft programmatic environmental impact statement. A coastal consistency determination was requested pursuant to 15 CFR § 930.41.

The South Alabama Regional Planning Commission's (SARPC) advertisement of this proposed federal action by public notice has been completed. Based upon review of the information submitted with the request for coastal zone management consistency determination, it appears the proposed draft programmatic environmental impact statement would not result in significant negative impacts to Alabama's coastal resources pursuant to ADEM Administrative Code Rule 335-8-2-.01 (2(b & c)). Therefore, the Alabama Department of Environmental Management has no objections to the National Marine Fisheries Service's statement of coastal consistency.

If you have any questions, please contact Jennifer Robinson of the ADEM Coastal/Facility Section office in Mobile at 251/432-6533 or jrobinson@adem.state.al.us.

Sincerely,

Steven O. Jenkins, Chief Field Operations Division

Cc: Steve Heath - ADCNR-MRD Gulf Shores





NATIONAL MARINE FISHERIES SERVICE COASTAL ZONE MANAGEMENT ACT CONSISTENCY DETERMINATION

This document provides the Alaska Department of Natural Resources, Office of Project Management and Permitting, Coastal Management Program with the National Marine Fisheries Service (NMFS) Consistency Determination under the Coastal Zone Management Act (CZMA) (16 U.S.C. 1451 et seq.) and 15 CFR Part 930, subpart C, for activities coordinated and conducted by the Marine Mammal Health and Stranding Response Program (MMHSRP).

Necessary Data and Information:

1. NMFS is announcing the availability of a draft Programmatic Environmental Impact Statement (PEIS) for the MMHSRP. Some activities of the MMHSRP are conducted under a permit issued under the Marine Mammal Protection Act (MMPA) (16 U.S.C. 1361-1421) and Section 10(a)(1)(A) of the Endangered Species Act (ESA) (16 U.S.C. 1531-1544) by the Permits, Conservation, and Education Division of the NMFS Office of Protected Resources. The current ESA/MMPA permit expires on June 30, 2007. A National Environmental Policy Act (NEPA) analysis of the current and future activities covered under the permit must be completed prior to the issuance of a new permit. The potential impacts of the permitted activities as well as the day-to-day operations of the MMHSRP are analyzed in the draft PEIS. Day-to-day operations include the coordination and oversight of the National Marine Mammal Stranding and Disentanglement Networks, the National Marine Mammal Tissue Bank, the Working Group on Unusual Marine Mammal Mortality Events, and the John H. Prescott Marine Mammal Rescue Assistance Grant Program.

NMFS has also developed several policy documents that are collectively named the *Policies and Best Practices for Marine Mammal Stranding Response, Rehabilitation and Release.* These documents are currently issued on an interim basis, and the MMHSRP is proposing to issue them as final guidance after the NEPA analysis is concluded. The PEIS is intended to satisfy the requirements of NEPA and implementing regulations for all pertinent agency actions.

- 2. Under Alaska's Coastal Management Program Statute (Title 46, Chapter 39, Section 10), "the Department of Natural Resources shall render, on behalf of the state, all federal consistency determinations and considerations authorized by 16 U.S.C. 1456 (Section 307, Coastal Zone Management Act of 1972)." The PEIS will assess the impacts of the proposed alternatives on coastal resources that are provided under 1) the Standards of the Alaska Coastal Management Program (Alaska Administrative Code, Title 6, Chapter 80, Article 2, Uses and Activities) and 2) the Anchorage Coastal District Enforceable Policies.
- 3. Informal consultation has been initiated with NMFS Office of Protected Resources and the U.S. Fish and Wildlife Service to explore potential impacts to species protected under the ESA and the MMPA. A permit application for the MMHSRP activities involving ESA and MMPA species is currently being evaluated by the NMFS Office of Protected Resources Permits, Conservation and Education Division.

However, at this time, no significant impacts on Alaska's coastal resources are anticipated. The preferred alternatives, with mitigation, are consistent with the enforceable policies regarding, marine habitats, water quality, coastal resources in subsistence areas, and cultural and architectural resources, and should present no foreseeable effects to these areas.

Based upon the preceding information, data and analysis, NMFS finds that the MMHSRP is consistent to the maximum extent practicable with the enforceable policies of the Alaska Coastal Management Program.

The Alaska Coastal Management Program has 60 days (plus any appropriate extension under 15 CFR 930.41(b)) from the receipt of this letter and accompanying information in which to concur with or object to the NMFS Consistency Determination. Concurrence will be presumed if the State's response is not received by NMFS on the 60th day from receipt of this Determination.

This document provides the San Francisco Bay Conservation and Development Commission (BCDC) with the National Marine Fisheries Service (NMFS) Consistency Determination under the Coastal Zone Management Act (CZMA) (16 U.S.C. 1451 et seq.) and 15 CFR Part 930, subpart C, for activities coordinated and conducted by the Marine Mammal Health and Stranding Response Program (MMHSRP).

Necessary Data and Information:

1. NMFS is announcing the availability of a draft Programmatic Environmental Impact Statement (PEIS) for the MMHSRP. Some activities of the MMHSRP are conducted under a permit issued under the Marine Mammal Protection Act (MMPA) (16 U.S.C. 1361-1421) and Section 10(a)(1)(A) of the Endangered Species Act (ESA) (16 U.S.C. 1531-1544) by the Permits, Conservation, and Education Division of the NMFS Office of Protected Resources. The current ESA/MMPA permit expires on June 30, 2007. A National Environmental Policy Act (NEPA) analysis of the current and future activities covered under the permit must be completed prior to the issuance of a new permit. The potential impacts of the permitted activities as well as the day-to-day operations of the MMHSRP are analyzed in the draft PEIS. Day-to-day operations include the coordination and oversight of the National Marine Mammal Stranding and Disentanglement Networks, the National Marine Mammal Tissue Bank, the Working Group on Unusual Marine Mammal Mortality Events, and the John H. Prescott Marine Mammal Rescue Assistance Grant Program.

NMFS has also developed several policy documents that are collectively named the *Policies and Best Practices for Marine Mammal Stranding Response, Rehabilitation and Release.* These documents are currently issued on an interim basis, and the MMHSRP is proposing to issue them as final guidance after the NEPA analysis is concluded. The PEIS is intended to satisfy the requirements of NEPA and implementing regulations for all pertinent agency actions.

- 2. Under McAteer-Petris Act, the BCDC is authorized to prepare an enforceable plan to protect the San Francisco Bay and its shoreline. Under this authority, and pursuant to the CZMA, BCDC is responsible for ensuring that Federal activities in the coastal zone are consistent to the maximum extent possible with the enforceable policies of the San Francisco Bay Plan. The PEIS will assess the impacts of the proposed alternatives on coastal resources within the context of these policies.
- 3. Informal consultation has been initiated with NMFS Office of Protected Resources and the U.S. Fish and Wildlife Service to explore potential impacts to species protected under the ESA and the MMPA. A permit application for the MMHSRP activities involving ESA and MMPA species is currently being evaluated by the NMFS Office of Protected Resources Permits, Conservation and Education Division.

At this time, no significant impacts on San Francisco's coastal resources are anticipated. The preferred alternatives, with mitigation, are consistent with enforceable policies regarding water quality, wetlands, tidal marshes, and tidal flatlands, and should present no foreseeable effects on these resources.

Based upon the preceding information, data and analysis, NMFS finds that the MMHSRP is consistent to the maximum extent practicable with the enforceable policies of the San Francisco Bay Plan. The BCDC has 60 days (plus any appropriate extension under 15 CFR 930.41(b)) from the receipt of this letter and accompanying information in which to concur with or object to the NMFS Consistency Determination. Concurrence will be presumed if the State's response is not received by NMFS on the 60th day from receipt of this Determination.

This document provides the California Coastal Commission (Commission) with the National Marine Fisheries Service (NMFS) Consistency Determination under the Coastal Zone Management Act (CZMA) (16 U.S.C. 1451 et seq.) and 15 CFR Part 930, subpart C, for activities coordinated and conducted by the Marine Mammal Health and Stranding Response Program (MMHSRP).

Necessary Data and Information:

1. NMFS is announcing the availability of a draft Programmatic Environmental Impact Statement (PEIS) for the MMHSRP. Some activities of the MMHSRP are conducted under a permit issued under the Marine Mammal Protection Act (MMPA) (16 U.S.C. 1361-1421) and Section 10(a)(1)(A) of the Endangered Species Act (ESA) (16 U.S.C. 1531-1544) by the Permits, Conservation, and Education Division of the NMFS Office of Protected Resources. The current ESA/MMPA permit expires on June 30, 2007. A National Environmental Policy Act (NEPA) analysis of the current and future activities covered under the permit must be completed prior to the issuance of a new permit. The potential impacts of the permitted activities as well as the day-to-day operations of the MMHSRP are analyzed in the draft PEIS. Day-to-day operations include the coordination and oversight of the National Marine Mammal Stranding and Disentanglement Networks, the National Marine Mammal Tissue Bank, the Working Group on Unusual Marine Mammal Mortality Events, and the John H. Prescott Marine Mammal Rescue Assistance Grant Program.

NMFS has also developed several policy documents that are collectively named the *Policies and Best Practices for Marine Mammal Stranding Response, Rehabilitation and Release.* These documents are currently issued on an interim basis, and the MMHSRP is proposing to issue them as final guidance after the NEPA analysis is concluded. The PEIS is intended to satisfy the requirements of NEPA and implementing regulations for all pertinent agency actions.

- 2. Under the California Coastal Act of 1976 (Public Resources Code, Division 20, Section 30330), the Commission is "designated as the state coastal zone planning and management agency for any and all purposes, and may exercise any and all powers set forth in the Federal Coastal Zone Management Act of 1972 (16 U.S.C. 1451, et seq.)." Therefore, all activities authorized, funded, or carried out by the Federal Government that affect coastal zone resources must be reviewed by the Commission for consistency with the federally approved California Coastal Management Program and the California Coastal Act. The PEIS will assess the impacts of the proposed alternatives on coastal resources that are provided under the California Coastal Act. Chapter 3, Coastal Resources Planning and Management Policies.
- 3. Informal consultation has been initiated with NMFS Office of Protected Resources and the U.S. Fish and Wildlife Service to explore potential impacts to species protected under the ESA and the MMPA. A permit application for the MMHSRP activities involving ESA and MMPA species is currently being evaluated by the NMFS Office of Protected Resources Permits, Conservation and Education Division.

However, at this time no significant impacts on California's coastal resources are anticipated. The preferred alternatives, with mitigation, are consistent with enforceable policies regarding the

marine environment, particularly Article 4, Section 30230, which states that "marine resources shall be maintained, enhanced, and where feasible, restored" and that "Uses of the marine environment should be carried out in a manner that will sustain the biological productivity of coastal waters and that will maintain healthy populations of all species of marine organisms…"

Based upon the preceding information, data and analysis, NMFS finds that the MMHSRP is consistent to the maximum extent practicable with the enforceable policies of the California Coastal Management Program.

The California Coastal Management Program has 60 days (plus any appropriate extension under 15 CFR 930.41(b)) from the receipt of this letter and accompanying information in which to concur with or object to the NMFS Consistency Determination. Concurrence will be presumed if the State's response is not received by NMFS on the 60th day from receipt of this Determination.

This document provides the Commonwealth of Northern Mariana Islands (CNMI), Office of the Governor, Coastal Resources Management Office with the National Marine Fisheries Service (NMFS) Consistency Determination under the Coastal Zone Management Act (CZMA) (16 U.S.C. 1451 et seq.) and 15 CFR Part 930, subpart C, for activities coordinated and conducted by the Marine Mammal Health and Stranding Response Program (MMHSRP).

Necessary Data and Information:

1. NMFS is announcing the availability of a draft Programmatic Environmental Impact Statement (PEIS) for the MMHSRP. Some activities of the MMHSRP are conducted under a permit issued under the Marine Mammal Protection Act (MMPA) (16 U.S.C. 1361-1421) and Section 10(a)(1)(A) of the Endangered Species Act (ESA) (16 U.S.C. 1531-1544) by the Permits, Conservation, and Education Division of the NMFS Office of Protected Resources. The current ESA/MMPA permit expires on June 30, 2007. A National Environmental Policy Act (NEPA) analysis of the current and future activities covered under the permit must be completed prior to the issuance of a new permit. The potential impacts of the permitted activities as well as the day-to-day operations of the MMHSRP are analyzed in the draft PEIS. Day-to-day operations include the coordination and oversight of the National Marine Mammal Stranding and Disentanglement Networks, the National Marine Mammal Tissue Bank, the Working Group on Unusual Marine Mammal Mortality Events, and the John H. Prescott Marine Mammal Rescue Assistance Grant Program.

NMFS has also developed several policy documents that are collectively named the *Policies and Best Practices for Marine Mammal Stranding Response, Rehabilitation and Release.* These documents are currently issued on an interim basis, and the MMHSRP is proposing to issue them as final guidance after the NEPA analysis is concluded. The PEIS is intended to satisfy the requirements of NEPA and implementing regulations for all pertinent agency actions.

- 2. Under Public Law 3-47, the Office of Coastal Resources Management is authorized to prepare an enforceable plan promote the conservation and wise development of coastal resources of the CNMI. Under this authority, and pursuant to the CZMA, the Office of Coastal Resources Management is responsible for ensuring that Federal activities in the coastal zone are consistent to the maximum extent possible with the enforceable policies of Title 15. The PEIS will assess the impacts of the proposed alternatives on coastal resources within the context of these policies.
- 3. Informal consultation has been initiated with NMFS Office of Protected Resources and the U.S. Fish and Wildlife Service to explore potential impacts to species protected under the ESA and the MMPA. A permit application for the MMHSRP activities involving ESA and MMPA species is currently being evaluated by the NMFS Office of Protected Resources Permits, Conservation and Education Division.

At this time, no significant impacts on CNMI coastal resources are anticipated. The preferred alternatives, with mitigation, would have no direct effects on areas of particular concern including shoreline, lagoon and reef, wetlands and mangrove, and coastal hazards areas. The MMHSRP is consistent with the goals of CNMI Public Law 3-47, the standards and policies in Title 15, Chapter 10, and federal water quality standards.

Based upon the preceding information, data and analysis, NMFS finds that the MMHSRP is consistent to the maximum extent practicable with the enforceable policies of the CNMI Coastal Resources Management program. The Office of Coastal Resources Management has 60 days (plus any appropriate extension under 15 CFR 930.41(b)) from the receipt of this letter and accompanying information in which to concur with or object to the NMFS Consistency Determination. Concurrence will be presumed if the State's response is not received by NMFS on the 60th day from receipt of this Determination.

This document provides the Connecticut Department of Environmental Protection, Office of Long Island Sound Programs, Coastal Management Program with the National Marine Fisheries Service (NMFS) Consistency Determination under the Coastal Zone Management Act (CZMA) (16 U.S.C. 1451 et seq.) and 15 CFR Part 930, subpart C, for activities coordinated and conducted by the Marine Mammal Health and Stranding Response Program (MMHSRP).

Necessary Data and Information:

1. NMFS is announcing the availability of a draft Programmatic Environmental Impact Statement (PEIS) for the MMHSRP. Some activities of the MMHSRP are conducted under a permit issued under the Marine Mammal Protection Act (MMPA) (16 U.S.C. 1361-1421) and Section 10(a)(1)(A) of the Endangered Species Act (ESA) (16 U.S.C. 1531-1544) by the Permits, Conservation, and Education Division of the NMFS Office of Protected Resources. The current ESA/MMPA permit expires on June 30, 2007. A National Environmental Policy Act (NEPA) analysis of the current and future activities covered under the permit must be completed prior to the issuance of a new permit. The potential impacts of the permitted activities as well as the day-to-day operations of the MMHSRP are analyzed in the draft PEIS. Day-to-day operations include the coordination and oversight of the National Marine Mammal Stranding and Disentanglement Networks, the National Marine Mammal Tissue Bank, the Working Group on Unusual Marine Mammal Mortality Events, and the John H. Prescott Marine Mammal Rescue Assistance Grant Program.

NMFS has also developed several policy documents that are collectively named the *Policies and Best Practices for Marine Mammal Stranding Response, Rehabilitation and Release.* These documents are currently issued on an interim basis, and the MMHSRP is proposing to issue them as final guidance after the NEPA analysis is concluded. The PEIS is intended to satisfy the requirements of NEPA and implementing regulations for all pertinent agency actions.

- 2. Under Connecticut's Coastal Management Act, (Connecticut General Statute, Title 22a, Chapter 444, Section 96), the Department of Environmental Protection is granted the authority to "represent the state in formal proceedings regarding "federal consistency" as defined in the federal act," and to "into written agreements with federal agencies concerning matters having an interest in or regulatory authority in the coastal area." Such matters are to "provide for cooperation and coordination in the implementation of state and federal programs with jurisdiction in the coastal area in a manner consistent with (the Coastal Management Act) Sections 22a-90 to 22a-96, inclusive." The PEIS will assess the impacts of the proposed alternatives on coastal resources that are provided under the Coastal Management Act and the Connecticut Coastal Manual.
- 3. Informal consultation has been initiated with NMFS Office of Protected Resources and the U.S. Fish and Wildlife Service to explore potential impacts to species protected under the ESA and the MMPA. A permit application for the MMHSRP activities involving ESA and MMPA species is currently being evaluated by the NMFS Office of Protected Resources Permits, Conservation and Education Division.

However, at this time, no significant impacts on Connecticut's coastal resources are anticipated.

The preferred alternatives, with mitigation, are consistent with the Coastal Management Act and would have no significant effects on beaches, dunes, shorelands, tidal wetlands, or archeological and paleontological resources.

Based upon the preceding information, data and analysis, NMFS finds that the MMHSRP is consistent to the maximum extent practicable with the enforceable policies of the Connecticut Coastal Management Program. The Connecticut Coastal Management Program has 60 days (plus any appropriate extension under 15 CFR 930.41(b)) from the receipt of this letter and accompanying information in which to concur with or object to the NMFS Consistency Determination. Concurrence will be presumed if the State's response is not received by NMFS on the 60th day from receipt of this Determination.

MAY-21-2007 09:06 DEP OLISP 860 424 4054 P.02/02



STATE OF CONNECTICUT DEPARTMENT OF ENVIRONMENTAL PROTECTION



May 17, 2007

David Cottingham, Chief
Office of Protected Resources
Marine Mammal and Sea Turtle Conservation Division
National Marine Fisheries Service
1315 East-West Highway
Silver Spring, MD 20910

Re: Marine Mammal Health and Stranding Response Program; Consistency Concurrence

Dear Mr. Cottingham:

This is in response to your consistency determination, received on March 14, 2007, for the proposed Marine Mammal Health and Stranding Response Program (MMHSRP). That determination is required by Section 307(c)(1) of the Coastal Zone Management Act of 1972, as amended, Subpart C of 15 Code of Federal Regulations (CFR) Part 930, and Section II, Part VII(c) of the State of Connecticut Coastal Management Program and Final Environmental Impact Statement.

The proposed program would include issuance of the *Policies and Best Practices for Marine Mammal Stranding Response, Rehabilitation, and Release* as final guidance; issuance of a new Endangered Species Act (ESA)/Marine Mammal Protection Act (MMPA) permit to the MMHSRP; continuation of current response, rehabilitation, release, and research activities; and continuation of the John H. Prescott Marine Mammal Rescue Assistance Grant Program. This Department concurs with your determination that the proposed action is consistent to the maximum extent practicable with Connecticut's approved Coastal Management Program, pursuant to Section 22a-96(e) of the Connecticut General Statutes.

Any fisheries management plans that have a potential to affect the Connecticut coastal area, as well as any related Environmental Impact Statements and Regulatory Impact Reviews, should be sent to Mr. Brian P. Thompson, Director of the DEP Office of Long Island Sound Programs as early as possible in the established review period, after the final contents of the documents have been determined.

Yours truly,

Gina McCarthy
Commissioner

GM/TO/to

ce: Allison Castellan, OCRM Edward Parker, CT DEP David Simpson, CT DEP



This document provides the Delaware Department of Natural Resources and Environmental Control (DNREC), Division of Soil and Water Conservation, Coastal Zone Program with the National Marine Fisheries Service (NMFS) Consistency Determination under the Coastal Zone Management Act (CZMA) (16 U.S.C. 1451 et seq.) and 15 CFR Part 930, subpart C, for activities coordinated and conducted by the Marine Mammal Health and Stranding Response Program (MMHSRP).

Necessary Data and Information:

1. NMFS is announcing the availability of a draft Programmatic Environmental Impact Statement (PEIS) for the MMHSRP. Some activities of the MMHSRP are conducted under a permit issued under the Marine Mammal Protection Act (MMPA) (16 U.S.C. 1361-1421) and Section 10(a)(1)(A) of the Endangered Species Act (ESA) (16 U.S.C. 1531-1544) by the Permits, Conservation, and Education Division of the NMFS Office of Protected Resources. The current ESA/MMPA permit expires on June 30, 2007. A National Environmental Policy Act (NEPA) analysis of the current and future activities covered under the permit must be completed prior to the issuance of a new permit. The potential impacts of the permitted activities as well as the day-to-day operations of the MMHSRP are analyzed in the draft PEIS. Day-to-day operations include the coordination and oversight of the National Marine Mammal Stranding and Disentanglement Networks, the National Marine Mammal Tissue Bank, the Working Group on Unusual Marine Mammal Mortality Events, and the John H. Prescott Marine Mammal Rescue Assistance Grant Program.

NMFS has also developed several policy documents that are collectively named the *Policies and Best Practices for Marine Mammal Stranding Response, Rehabilitation and Release.* These documents are currently issued on an interim basis, and the MMHSRP is proposing to issue them as final guidance after the NEPA analysis is concluded. The PEIS is intended to satisfy the requirements of NEPA and implementing regulations for all pertinent agency actions.

- 2. Under Delaware's Coastal Zone Act (Delaware Code, Title 7, Chapter 70), DNREC is authorized to develop regulations regarding the development and use of Delaware's coastal zone. Under this authority, and pursuant to the CZMA, DNREC is responsible for ensuring that Federal activities in the coastal zone are consistent to the maximum extent possible with the enforceable policies of the Delaware Coastal Management Program. These policies include the Coastal Zone Act, the Beach Preservation Act, the Wetlands Act, and the Subaqueous Lands Act. The PEIS will assess the impacts of the proposed alternatives on coastal resources within the context of these policies.
- 3. Informal consultation has been initiated with NMFS Office of Protected Resources and the U.S. Fish and Wildlife Service to explore potential impacts to species protected under the ESA and the MMPA. A permit application for the MMHSRP activities involving ESA and MMPA species is currently being evaluated by the NMFS Office of Protected Resources Permits, Conservation and Education Division.

However, at this time no significant impacts on Delaware's coastal resources are anticipated. The preferred alternatives, with mitigation, are consistent with enforceable policies regarding

wetlands, beach and coastal waters management, subaqueous lands, and should present no foreseeable effects on these resources.

Based upon the preceding information, data and analysis, NMFS finds that the MMHSRP is consistent to the maximum extent practicable with the enforceable policies of the Delaware Coastal Management Program. The Delaware Coastal Management Program has 60 days (plus any appropriate extension under 15 CFR 930.41(b)) from the receipt of this letter and accompanying information in which to concur with or object to the NMFS Consistency Determination. Concurrence will be presumed if the State's response is not received by NMFS on the 60th day from receipt of this Determination.



DEPARTMENT OF NATURAL RESOURCES & ENVIRONMENTAL CONTROL DIVISION OF SOIL AND WATER CONSERVATION

89 KINGS HIGHWAY DOVER, DELAWARE 19901

DELAWARE COASTAL
MANAGEMENT PROGRAM

TELEPHONE: (302) 739-9283 FAX: (302) 739-2048

May 10, 2007

David Cottingham
Marine Mammal and Sea Turtle Conservation Division
National Marine Fisheries Service
1315 East-West Highway
Room 13635
Silver Spring, MD 20910-3226

RE: Delaware Coastal Management Federal Consistency Certification Marine Mammal Health and Stranding Response Program Draft Programmatic Environmental Impact Statement

Dear Mr. Cottingham:

The Delaware Coastal Management Program (DCMP) has received and reviewed your consistency determination for the above referenced project. Based upon our review and pursuant to National Oceanic & Atmospheric Administration regulations (15 CFR 930), the DCMP concurs with your consistency determination for the Marine Mammal Health and Stranding Response Program Draft Programmatic Environmental Impact Statement. Our concurrence is based upon the restrictions and/or conditions placed on any and all permits issued to you for this project.

If you have any questions regarding this determination please do not hesitate to contact me or Tricia Arndt of my staff at (302) 739-9283.

Sincerely,

Sarah W. Cooksey, Administrator

Delaware Coastal Management Program

SWC/tka

cc: File 07.062 Roy Miller-DFW



This document provides the Florida Department of Environmental Protection, Office of Intergovernmental Programs, Coastal Zone Management Program with the National Marine Fisheries Service (NMFS) Consistency Determination under the Coastal Zone Management Act (CZMA) (16 U.S.C. 1451 et seq.) and 15 CFR Part 930, subpart C, for activities coordinated and conducted by the Marine Mammal Health and Stranding Response Program (MMHSRP).

Necessary Data and Information:

1. NMFS is announcing the availability of a draft Programmatic Environmental Impact Statement (PEIS) for the MMHSRP. Some activities of the MMHSRP are conducted under a permit issued under the Marine Mammal Protection Act (MMPA) (16 U.S.C. 1361-1421) and Section 10(a)(1)(A) of the Endangered Species Act (ESA) (16 U.S.C. 1531-1544) by the Permits, Conservation, and Education Division of the NMFS Office of Protected Resources. The current ESA/MMPA permit expires on June 30, 2007. A National Environmental Policy Act (NEPA) analysis of the current and future activities covered under the permit must be completed prior to the issuance of a new permit. The potential impacts of the permitted activities as well as the day-to-day operations of the MMHSRP are analyzed in the draft PEIS. Day-to-day operations include the coordination and oversight of the National Marine Mammal Stranding and Disentanglement Networks, the National Marine Mammal Tissue Bank, the Working Group on Unusual Marine Mammal Mortality Events, and the John H. Prescott Marine Mammal Rescue Assistance Grant Program.

NMFS has also developed several policy documents that are collectively named the *Policies and Best Practices for Marine Mammal Stranding Response, Rehabilitation and Release.* These documents are currently issued on an interim basis, and the MMHSRP is proposing to issue them as final guidance after the NEPA analysis is concluded. The PEIS is intended to satisfy the requirements of NEPA and implementing regulations for all pertinent agency actions.

- 2. Under Florida's Coastal Management Act (Title XXVIII, Chapter 380, Section 23), the Florida Department of Environmental Protection may review all "federal development projects and activities of federal agencies which significantly affect coastal waters and the adjacent shorelands of the state" to ensure that they "are conducted in accordance with the state's coastal management program." The PEIS will assess the impacts of the proposed alternatives on coastal resources that are provided under the 23 State Statutes that compose the Florida Coastal Management Plan.
- 3. Informal consultation has been initiated with NMFS Office of Protected Resources and the U.S. Fish and Wildlife Service to explore potential impacts to species protected under the ESA and the MMPA. A permit application for the MMHSRP activities involving ESA and MMPA species is currently being evaluated by the NMFS Office of Protected Resources Permits, Conservation and Education Division

However, at this time no significant impacts on Florida's coastal resources are anticipated. The preferred alternatives, with mitigation, are consistent with state policies regarding wildlife, water resources, state parks and preserves, environmental control, and historical and archeological resources, and should not present any foreseeable effects on these resources.

Based upon the preceding information, data and analysis, NMFS finds that the MMHSRP is

consistent to the maximum extent practicable with the enforceable policies of the Florida Coastal Management Program. The Florida Coastal Management Program has 60 days (plus any appropriate extension under 15 CFR 930.41(b)) from the receipt of this letter and accompanying information in which to concur with or object to the NMFS Consistency Determination. Concurrence will be presumed if the State's response is not received by NMFS on the 60th day from receipt of this Determination.



Florida Department of Environmental Protection

Marjory Stoneman Douglas Building 3900 Commonwealth Boulevard Tallahassee, Florida 32399-3000 Charlie Crist Governor

Jeff Kottkamp Lt. Governor

Michael W. Sole Secretary

May 22, 2007

Mr. David Cottingham, Chief Marine Mammal & Sea Turtle Conservation Division NOAA/National Marine Fisheries Service 1315 East-West Highway, Room 13635 Silver Spring, MD 20910-3226

RE: National Marine Fisheries Service - Draft Programmatic Environmental Impact Statement (PEIS) for the Marine Mammal Health and Stranding Response Program (MMHSRP) - of Interest to the State of Florida.

SAI # FL200703133137C

Dear Mr. Cottingham:

The Florida State Clearinghouse, pursuant to Presidential Executive Order 12372, Gubernatorial Executive Order 95-359, the Coastal Zone Management Act, 16 U.S.C. §§ 1451-1464, as amended, and the National Environmental Policy Act, 42 U.S.C. §§ 4321, 4331-4335, 4341-4347, as amended, has coordinated a review of the draft PEIS.

Based on the information contained in the document submitted and comments provided by the Florida Fish and Wildlife Conservation Commission, the state has determined that the proposed federal action is consistent with the Florida Coastal Management Program.

Thank you for the opportunity to review this proposal. Should you have any questions regarding this letter, please contact Ms. Lauren P. Milligan at (850) 245-2170.

Yours sincerely,

Sally B. Mann, Director

Office of Intergovernmental Programs

tally 45. Manu

SBM/lm



This document provides Georgia Department of Natural Resources, Coastal Resources Division with the National Marine Fisheries Service (NMFS) Consistency Determination under the Coastal Zone Management Act (CZMA) (16 U.S.C. 1451 et seq.) and 15 CFR Part 930, subpart C, for activities coordinated and conducted by the Marine Mammal Health and Stranding Response Program (MMHSRP).

Necessary Data and Information:

1. NMFS is announcing the availability of a draft Programmatic Environmental Impact Statement (PEIS) for the MMHSRP. Some activities of the MMHSRP are conducted under a permit issued under the Marine Mammal Protection Act (MMPA) (16 U.S.C. 1361-1421) and Section 10(a)(1)(A) of the Endangered Species Act (ESA) (16 U.S.C. 1531-1544) by the Permits, Conservation, and Education Division of the NMFS Office of Protected Resources. The current ESA/MMPA permit expires on June 30, 2007. A National Environmental Policy Act (NEPA) analysis of the current and future activities covered under the permit must be completed prior to the issuance of a new permit. The potential impacts of the permitted activities as well as the day-to-day operations of the MMHSRP are analyzed in the draft PEIS. Day-to-day operations include the coordination and oversight of the National Marine Mammal Stranding and Disentanglement Networks, the National Marine Mammal Tissue Bank, the Working Group on Unusual Marine Mammal Mortality Events, and the John H. Prescott Marine Mammal Rescue Assistance Grant Program.

NMFS has also developed several policy documents that are collectively named the *Policies and Best Practices for Marine Mammal Stranding Response, Rehabilitation and Release.* These documents are currently issued on an interim basis, and the MMHSRP is proposing to issue them as final guidance after the NEPA analysis is concluded. The PEIS is intended to satisfy the requirements of NEPA and implementing regulations for all pertinent agency actions.

- 2. Under Georgia's Coastal Management Act (Official Code of Georgia, Title 12, Chapter 5, Section 323), the Department of Natural Resources has the authority to "concur or object to a determination of consistency filed by a federal agency in connection with a federal activity based on the policies of the Georgia coastal management program...." The PEIS will assess the impacts of the proposed alternatives on coastal resources that are provided under the Georgia Coastal Management Program Document and all state laws subject to the Federal Consistency provisions of the CZMA.
- 3. Informal consultation has been initiated with NMFS Office of Protected Resources and the U.S. Fish and Wildlife Service to explore potential impacts to species protected under the ESA and the MMPA. A permit application for the MMHSRP activities involving ESA and MMPA species is currently being evaluated by the NMFS Office of Protected Resources Permits, Conservation and Education Division.

However, at this time no significant impacts on Georgia's coastal resources are anticipated. The preferred alternatives, with mitigation, are consistent with state policies regarding coastal marshlands, tidelands, protected areas, shore protection, and historic areas, and should not present any foreseeable effects on these resources.

Based upon the preceding information, data and analysis, NMFS finds that the MMHSRP is consistent to the maximum extent practicable with the enforceable policies of the Georgia Coastal Management Program. The Georgia Coastal Management Program has 60 days (plus any appropriate extension under 15 CFR 930.41(b)) from the receipt of this letter and accompanying information in which to concur with or object to the NMFS Consistency Determination. Concurrence will be presumed if the State's response is not received by NMFS on the 60th day from receipt of this Determination.

May 21, 2007



Mr. David Cottingham, Chief

Marine Mammal and Sea Turtle Conservation Division
Office of Protected Resources
NOAA/NMFS
1315 East West Highway
Silver Spring, Maryland 20910

RE: Consistency Determination for Marine Mammal Health and Stranding Response Program Programmatic Environmental Impact Statement

Dear Mr. Cottingham:

Staff of the Coastal Management Program has reviewed your March 9, 2007 letter and attached Programmatic Environmental Impact Statement on the above referenced action. The current Endangered Species Act / Marine Mammal Protection Act permit expires June 30, 2007 and the EIS is required prior to issuance of a new permit.

The Program concurs with your consistency determination. This determination ensures that the proposed project has been designed to comply to the maximum extent practicable with the applicable enforceable policies of the Georgia Coastal Management Program.

Please feel free to contact Kelie Moore or me if we can be of further assistance.

Sincerely,

Susan Shipman

Director

SS/km

cc: DNR/WRD/Nongame

Susan Shipman





This document provides the Hawaii Department of Business, Economic Development and Tourism, Office of Planning, Coastal Zone Management Program with the National Marine Fisheries Service (NMFS) Consistency Determination under the Coastal Zone Management Act (CZMA) (16 U.S.C. 1451 et seq.) and 15 CFR Part 930, subpart C, for activities coordinated and conducted by the Marine Mammal Health and Stranding Response Program (MMHSRP).

Necessary Data and Information:

1. NMFS is announcing the availability of a draft Programmatic Environmental Impact Statement (PEIS) for the MMHSRP. Some activities of the MMHSRP are conducted under a permit issued under the Marine Mammal Protection Act (MMPA) (16 U.S.C. 1361-1421) and Section 10(a)(1)(A) of the Endangered Species Act (ESA) (16 U.S.C. 1531-1544) by the Permits, Conservation, and Education Division of the NMFS Office of Protected Resources. The current ESA/MMPA permit expires on June 30, 2007. A National Environmental Policy Act (NEPA) analysis of the current and future activities covered under the permit must be completed prior to the issuance of a new permit. The potential impacts of the permitted activities as well as the day-to-day operations of the MMHSRP are analyzed in the draft PEIS. Day-to-day operations include the coordination and oversight of the National Marine Mammal Stranding and Disentanglement Networks, the National Marine Mammal Tissue Bank, the Working Group on Unusual Marine Mammal Mortality Events, and the John H. Prescott Marine Mammal Rescue Assistance Grant Program.

NMFS has also developed several policy documents that are collectively named the *Policies and Best Practices for Marine Mammal Stranding Response, Rehabilitation and Release.* These documents are currently issued on an interim basis, and the MMHSRP is proposing to issue them as final guidance after the NEPA analysis is concluded. The PEIS is intended to satisfy the requirements of NEPA and implementing regulations for all pertinent agency actions.

- 2. Under Hawaii's Coastal Zone Management Statute (Hawaii Revised Statues, Chapter 205A, Section 3), the Department of Business, Economic Development and Tourism, Office of Planning is authorized to "review federal programs, federal permits, federal licenses, and federal development proposals for consistency with the coastal zone management program." The PEIS will assess the impacts of the proposed alternatives on coastal resources that are provided under Hawaii Revised Statues, Chapter 205A, Section 2, Coastal Zone Management Program, Objectives and Policies.
- 3. Informal consultation has been initiated with NMFS Office of Protected Resources and the U.S. Fish and Wildlife Service to explore potential impacts to species protected under the ESA and the MMPA. A permit application for the MMHSRP activities involving ESA and MMPA species is currently being evaluated by the NMFS Office of Protected Resources Permits, Conservation and Education Division.

However, at this time no significant impacts on Hawaii's coastal resources are anticipated. The preferred alternatives, with mitigation, are consistent with enforceable state policies regarding coastal ecosystems, beach protection, marine resources, and historic resources, and should present no foreseeable effects in these areas.

Based upon the preceding information, data and analysis, NMFS finds that the MMHSRP is consistent to the maximum extent practicable with the enforceable policies of the Hawaii Coastal Management Program. The Hawaii Coastal Management Program has 60 days (plus any appropriate extension under 15 CFR 930.41(b)) from the receipt of this letter and accompanying information in which to concur with or object to the NMFS Consistency Determination. Concurrence will be presumed if the State's response is not received by NMFS on the 60th day from receipt of this Determination.



DEPARTMENT OF BUSINESS, ECONOMIC DEVELOPMENT & TOURISM

LINDA LINGLE
GOVERNOR
THEODORE E. LIU
DIRECTOR
MARK K. ANDERSON
DEPUTY DIRECTOR
LAURA H. THIELEN
DIRECTOR
OFFICE OF PLANNING

Telephone: (808) 587-2846 Fax: (808) 587-2824

OFFICE OF PLANNING

235 South Beretania Street, 6th Floor, Honolulu, Hawaii 96813 Mailing Address: P.O. Box 2359, Honolulu, Hawaii 96804

Ref. No. P-11761

April 30, 2007

Mr. David Cottingham, Chief Marine Mammal and Sea Turtle Conservation Division Office of Protected Resources National Marine Fisheries Service 1315 East-West Highway, Room 13635 Silver Spring, Maryland 20910-3226

Dear Mr. Cottingham:

Subject: Hawaii Coastal Zone Management (CZM) Program Federal Consistency

Review for Marine Mammal Health and Stranding Response Program

The proposed actions and preferred alternatives associated with the Marine Mammal Health and Stranding Response Program (MMHSRP) have been reviewed for consistency with the Hawaii CZM Program. We concur with your determination that the activities coordinated and conducted by MMHSRP are consistent to the maximum extent practicable with the Hawaii CZM Program.

CZM consistency concurrence is not an endorsement of the project nor does it convey approval with any other regulations administered by any State or County agency. Thank you for your cooperation in complying with the Hawaii CZM Program. If you have any questions, please call John Nakagawa of our CZM Program at (808) 587-2878.

Sincerely,

Laura H. Thielen

Director

c: U.S. National Marine Fisheries Service, Pacific Area Office U.S. Fish and Wildlife Service, Pacific Islands Ecoregion

Dr. Jeffrey Walters, HIHWNMS, Department of Land and Natural Resources





This document provides the Louisiana Department of Environmental Resource, Office of Coastal Restoration and Management, Coastal Management Division with the National Marine Fisheries Service (NMFS) Consistency Determination under the Coastal Zone Management Act (CZMA) (16 U.S.C. 1451 et seq.) and 15 CFR Part 930, subpart C, for activities coordinated and conducted by the Marine Mammal Health and Stranding Response Program (MMHSRP).

Necessary Data and Information:

1. NMFS is announcing the availability of a draft Programmatic Environmental Impact Statement (PEIS) for the MMHSRP. Some activities of the MMHSRP are conducted under a permit issued under the Marine Mammal Protection Act (MMPA) (16 U.S.C. 1361-1421) and Section 10(a)(1)(A) of the Endangered Species Act (ESA) (16 U.S.C. 1531-1544) by the Permits, Conservation, and Education Division of the NMFS Office of Protected Resources. The current ESA/MMPA permit expires on June 30, 2007. A National Environmental Policy Act (NEPA) analysis of the current and future activities covered under the permit must be completed prior to the issuance of a new permit. The potential impacts of the permitted activities as well as the day-to-day operations of the MMHSRP are analyzed in the draft PEIS. Day-to-day operations include the coordination and oversight of the National Marine Mammal Stranding and Disentanglement Networks, the National Marine Mammal Tissue Bank, the Working Group on Unusual Marine Mammal Mortality Events, and the John H. Prescott Marine Mammal Rescue Assistance Grant Program.

NMFS has also developed several policy documents that are collectively named the *Policies and Best Practices for Marine Mammal Stranding Response, Rehabilitation and Release.* These documents are currently issued on an interim basis, and the MMHSRP is proposing to issue them as final guidance after the NEPA analysis is concluded. The PEIS is intended to satisfy the requirements of NEPA and implementing regulations for all pertinent agency actions.

- 2. Under Louisiana's State and Local Coastal Resources Management Act (Louisiana Revised Statutes, Title 49, Section 214.32), "any governmental body undertaking, conducting, or supporting activities directly affecting the coastal zone shall ensure that such activities shall be consistent to the maximum extent practicable with the state program and any affected approved local program having geographical jurisdiction over the action." The PEIS will assess the impacts of the proposed alternatives on coastal resources in accordance with the policies enumerated in Louisiana Administrative Code (L.A.C.), Title 43, Chapter 7, Section 701, Guidelines Applicable to All Uses.
- 3. Informal consultation has been initiated with NMFS Office of Protected Resources and the U.S. Fish and Wildlife Service to explore potential impacts to species protected under the ESA and the MMPA. A permit application for the MMHSRP activities involving ESA and MMPA species is currently being evaluated by the NMFS Office of Protected Resources Permits, Conservation and Education Division.

However, at this time, no significant impacts on Louisiana's coastal resources are anticipated. The preferred alternatives, with mitigation, are consistent with the guidelines listed in 43 L.A.C 701 regarding beaches, barrier islands, wildlife and aquatic habitats, and historic and cultural resources.

Based upon the preceding information, data and analysis, NMFS finds that the MMHSRP is consistent to the maximum extent practicable with the enforceable policies of the Louisiana Coastal Management Program. The Louisiana Coastal Management Program has 60 days (plus any appropriate extension under 15 CFR 930.41(b)) from the receipt of this letter and accompanying information in which to concur with or object to the NMFS Consistency Determination. Concurrence will be presumed if the State's response is not received by NMFS on the 60th day from receipt of this Determination.



KATHLEEN BABINEAUX BLANCO GOVERNOR

SCOTT A. ANGELLE SECRETARY

DEPARTMENT OF NATURAL RESOURCES OFFICE OF COASTAL RESTORATION AND MANAGEMENT

April 17, 2007

David Cottingham, Chief Marine Mammal and Sea Turtle Conservation Division Office of Protected Resources National Marine Fisheries Service National Oceanic and Atmospheric Administration 1315 East-West Highway Silver Springs, MD 20910

RE C20070156, Coastal Zone Consistency

National Oceanic and Atmospheric Administration

Direct Federal Action

Draft Programmatic Environmental Impact Statement for the Marine Mammals Health and Stranding Response Program, **Offshore Louisiana**.

Dear Mr. Cottingham:

The above referenced project has been reviewed for consistency with the approved Louisiana Coastal Resource Program (LCRP) as required by Section 307 of the Coastal Zone Management Act of 1972, as amended. The project, as proposed in the application, is consistent with the LCRP. If you have any questions concerning this information request, please contact Agaha Brass of the Consistency Section at (225)342-9425 or 1-800-267-4019.

Sincerely,

Jim Rives

Acting Administrator

JR/JH/ayb

cc Roy Crabtree, NMFS, St. Petersburg, FL Heather Finley, LDWF



This document provides the Maine State Planning Office, Coastal Program with the National Marine Fisheries Service (NMFS) Consistency Determination under the Coastal Zone Management Act (CZMA) (16 U.S.C. 1451 et seq.) and 15 CFR Part 930, subpart C, for activities coordinated and conducted by the Marine Mammal Health and Stranding Response Program (MMHSRP).

Necessary Data and Information:

1. NMFS is announcing the availability of a draft Programmatic Environmental Impact Statement (PEIS) for the MMHSRP. Some activities of the MMHSRP are conducted under a permit issued under the Marine Mammal Protection Act (MMPA) (16 U.S.C. 1361-1421) and Section 10(a)(1)(A) of the Endangered Species Act (ESA) (16 U.S.C. 1531-1544) by the Permits, Conservation, and Education Division of the NMFS Office of Protected Resources. The current ESA/MMPA permit expires on June 30, 2007. A National Environmental Policy Act (NEPA) analysis of the current and future activities covered under the permit must be completed prior to the issuance of a new permit. The potential impacts of the permitted activities as well as the day-to-day operations of the MMHSRP are analyzed in the draft PEIS. Day-to-day operations include the coordination and oversight of the National Marine Mammal Stranding and Disentanglement Networks, the National Marine Mammal Tissue Bank, the Working Group on Unusual Marine Mammal Mortality Events, and the John H. Prescott Marine Mammal Rescue Assistance Grant Program.

NMFS has also developed several policy documents that are collectively named the *Policies and Best Practices for Marine Mammal Stranding Response, Rehabilitation and Release.* These documents are currently issued on an interim basis, and the MMHSRP is proposing to issue them as final guidance after the NEPA analysis is concluded. The PEIS is intended to satisfy the requirements of NEPA and implementing regulations for all pertinent agency actions.

- 2. Under Maine Revised Statute (Annotated) (M.R.S.A.), Title 38, Chapter 19, Section 1801, "state and local agencies and federal agencies with responsibility for regulating, planning, developing or managing coastal resources, shall conduct their activities affecting the coastal area consistent with the following policies...." The Statute then enumerates several enforceable policies that are further delineated by the federally-approved Maine Coastal Program. The PEIS will assess the impacts of the proposed alternatives on coastal resources that are provided under 38 M.R.S.A. 1801 and the "Maine Guide to Federal Consistency Review."
- 3. Informal consultation has been initiated with NMFS Office of Protected Resources and the U.S. Fish and Wildlife Service to explore potential impacts to species protected under the ESA and the MMPA. A permit application for the MMHSRP activities involving ESA and MMPA species is currently being evaluated by the NMFS Office of Protected Resources Permits, Conservation and Education Division.

However, at this time, no significant impacts on Maine's coastal resources are anticipated. The preferred alternatives, with mitigation, are consistent with policies pertaining, but not limited to, water quality, recreation and tourism, and marine resource management, and should present no

foreseeable effects in these areas.

Based upon the preceding information, data and analysis, NMFS finds that the MMHSRP is consistent to the maximum extent practicable with the enforceable policies of the Maine Coastal Program. The Maine Coastal Program has 60 days (plus any appropriate extension under 15 CFR 930.41(b)) from the receipt of this letter and accompanying information in which to concur with or object to the NMFS Consistency Determination. Concurrence will be presumed if the State's response is not received by NMFS on the 60th day from receipt of this Determination.

This document provides the Maryland Department of the Environment (MDE), Wetlands and Waterways Program, Coastal Zone Consistency Division with the National Marine Fisheries Service (NMFS) Consistency Determination under the Coastal Zone Management Act (CZMA) (16 U.S.C. 1451 et seq.) and 15 CFR Part 930, subpart C, for activities coordinated and conducted by the Marine Mammal Health and Stranding Response Program (MMHSRP).

Necessary Data and Information:

1. NMFS is announcing the availability of a draft Programmatic Environmental Impact Statement (PEIS) for the MMHSRP. Some activities of the MMHSRP are conducted under a permit issued under the Marine Mammal Protection Act (MMPA) (16 U.S.C. 1361-1421) and Section 10(a)(1)(A) of the Endangered Species Act (ESA) (16 U.S.C. 1531-1544) by the Permits, Conservation, and Education Division of the NMFS Office of Protected Resources. The current ESA/MMPA permit expires on June 30, 2007. A National Environmental Policy Act (NEPA) analysis of the current and future activities covered under the permit must be completed prior to the issuance of a new permit. The potential impacts of the permitted activities as well as the day-to-day operations of the MMHSRP are analyzed in the draft PEIS. Day-to-day operations include the coordination and oversight of the National Marine Mammal Stranding and Disentanglement Networks, the National Marine Mammal Tissue Bank, the Working Group on Unusual Marine Mammal Mortality Events, and the John H. Prescott Marine Mammal Rescue Assistance Grant Program.

NMFS has also developed several policy documents that are collectively named the *Policies and Best Practices for Marine Mammal Stranding Response, Rehabilitation and Release.* These documents are currently issued on an interim basis, and the MMHSRP is proposing to issue them as final guidance after the NEPA analysis is concluded. The PEIS is intended to satisfy the requirements of NEPA and implementing regulations for all pertinent agency actions.

- 2. Maryland Executive Order 01.01.1978.05 establishes the state's CZMP and grants the Maryland Department of Natural Resources the authority to administer the program. Under this authority, and pursuant to the CZMA, the MDE Coastal Zone Consistency Division is responsible for ensuring that Federal activities in the coastal zone are consistent to the maximum extent possible with the enforceable policies of the Maryland CZMP. The PEIS will assess the impacts of the proposed alternatives on coastal resources within the context of the Maryland CZMP's Goals.
- 3. Informal consultation has been initiated with NMFS Office of Protected Resources and the U.S. Fish and Wildlife Service to explore potential impacts to species protected under the ESA and the MMPA. A permit application for the MMHSRP activities involving ESA and MMPA species is currently being evaluated by the NMFS Office of Protected Resources Permits, Conservation and Education Division.

However, at this time, no significant impacts on Maryland's coastal resources are anticipated. The preferred alternatives, with mitigation, support the Maryland CZMP's goals by protecting coastal land and water habitats and preserving historic and cultural resources.

Based upon the preceding information, data and analysis, NMFS finds that the MMHSRP is consistent to the maximum extent practicable with the enforceable policies of the Maryland CZMP. The MDE Coastal Zone Consistency Division has 60 days (plus any appropriate extension under 15 CFR 930.41(b)) from the receipt of this letter and accompanying information in which to concur with or object to the NMFS Consistency Determination. Concurrence will be presumed if the State's response is not received by NMFS on the 60th day from receipt of this Determination.

This document provides the Massachusetts Executive Office of Environmental Affairs, Office of Coastal Zone Management (CZM) with the National Marine Fisheries Service (NMFS) Consistency Determination under the Coastal Zone Management Act (CZMA) (16 U.S.C. 1451 et seq.) and 15 CFR Part 930, subpart C, for activities coordinated and conducted by the Marine Mammal Health and Stranding Response Program (MMHSRP).

Necessary Data and Information:

1. NMFS is announcing the availability of a draft Programmatic Environmental Impact Statement (PEIS) for the MMHSRP. Some activities of the MMHSRP are conducted under a permit issued under the Marine Mammal Protection Act (MMPA) (16 U.S.C. 1361-1421) and Section 10(a)(1)(A) of the Endangered Species Act (ESA) (16 U.S.C. 1531-1544) by the Permits, Conservation, and Education Division of the NMFS Office of Protected Resources. The current ESA/MMPA permit expires on June 30, 2007. A National Environmental Policy Act (NEPA) analysis of the current and future activities covered under the permit must be completed prior to the issuance of a new permit. The potential impacts of the permitted activities as well as the day-to-day operations of the MMHSRP are analyzed in the draft PEIS. Day-to-day operations include the coordination and oversight of the National Marine Mammal Stranding and Disentanglement Networks, the National Marine Mammal Tissue Bank, the Working Group on Unusual Marine Mammal Mortality Events, and the John H. Prescott Marine Mammal Rescue Assistance Grant Program.

NMFS has also developed several policy documents that are collectively named the *Policies and Best Practices for Marine Mammal Stranding Response, Rehabilitation and Release.* These documents are currently issued on an interim basis, and the MMHSRP is proposing to issue them as final guidance after the NEPA analysis is concluded. The PEIS is intended to satisfy the requirements of NEPA and implementing regulations for all pertinent agency actions.

- 2. According to the Massachusetts Coastal Zone Management Program Federal Consistency Review Regulations (Code of Massachusetts Regulation, Title 301, Chapter 21, Section 6), CZM is responsible for "determining the consistency, to the maximum extent practicable, of federal activities in or affecting the Massachusetts Coastal Zone with CZM policies." The PEIS will assess the impacts of the proposed alternatives on coastal resources with the enforceable policies that are enumerated in 301 CMR 21.98 and the federally-approved CZM Program Plan.
- 3. Informal consultation has been initiated with NMFS Office of Protected Resources and the U.S. Fish and Wildlife Service to explore potential impacts to species protected under the ESA and the MMPA. A permit application for the MMHSRP activities involving ESA and MMPA species is currently being evaluated by the NMFS Office of Protected Resources Permits, Conservation and Education Division.

However, at this time, no significant impacts on Massachusetts' coastal resources are anticipated. The preferred alternatives, with mitigation, are consistent with CZM policies pertaining to water quality, habitat, and protected areas, and should not present any foreseeable effects on these resources.

Based upon the preceding information, data and analysis, NMFS finds that the MMHSRP is consistent to the maximum extent practicable with the enforceable policies of the Massachusetts Coastal Management Program. The Massachusetts Coastal Management Program has 60 days (plus any appropriate extension under 15 CFR 930.41(b)) from the receipt of this letter and accompanying information in which to concur with or object to the NMFS Consistency Determination. Concurrence will be presumed if the State's response is not received by NMFS on the 60th day from receipt of this Determination.

This document provides the Mississippi Department of Marine Resources with the National Marine Fisheries Service (NMFS) Consistency Determination under the Coastal Zone Management Act (CZMA) (16 U.S.C. 1451 et seq.) and 15 CFR Part 930, subpart C, for activities coordinated and conducted by the Marine Mammal Health and Stranding Response Program (MMHSRP).

Necessary Data and Information:

1. NMFS is announcing the availability of a draft Programmatic Environmental Impact Statement (PEIS) for the MMHSRP. Some activities of the MMHSRP are conducted under a permit issued under the Marine Mammal Protection Act (MMPA) (16 U.S.C. 1361-1421) and Section 10(a)(1)(A) of the Endangered Species Act (ESA) (16 U.S.C. 1531-1544) by the Permits, Conservation, and Education Division of the NMFS Office of Protected Resources. The current ESA/MMPA permit expires on June 30, 2007. A National Environmental Policy Act (NEPA) analysis of the current and future activities covered under the permit must be completed prior to the issuance of a new permit. The potential impacts of the permitted activities as well as the day-to-day operations of the MMHSRP are analyzed in the draft PEIS. Day-to-day operations include the coordination and oversight of the National Marine Mammal Stranding and Disentanglement Networks, the National Marine Mammal Tissue Bank, the Working Group on Unusual Marine Mammal Mortality Events, and the John H. Prescott Marine Mammal Rescue Assistance Grant Program.

NMFS has also developed several policy documents that are collectively named the *Policies and Best Practices for Marine Mammal Stranding Response, Rehabilitation and Release.* These documents are currently issued on an interim basis, and the MMHSRP is proposing to issue them as final guidance after the NEPA analysis is concluded. The PEIS is intended to satisfy the requirements of NEPA and implementing regulations for all pertinent agency actions.

- 2. Under Mississippi Code, Title 57, Chapter 15, Section 6, the Mississippi Marine Resources Council (Council) is "directed to prepare and implement a coastal program." Under this authority, and pursuant to the CZMA, the Council is responsible for ensuring that Federal activities in the coastal zone are consistent to the maximum extent possible with the enforceable policies of the Mississippi Coastal Program. The PEIS will assess the impacts of the proposed alternatives on coastal resources within the context of the policies enumerated in Mississippi Code, Sections 39-7-3, 49-15-1, 49-17-3, 49-27-3 and 51-3-1.
- 3. Informal consultation has been initiated with NMFS Office of Protected Resources and the U.S. Fish and Wildlife Service to explore potential impacts to species protected under the ESA and the MMPA. A permit application for the MMHSRP activities involving ESA and MMPA species is currently being evaluated by the NMFS Office of Protected Resources Permits, Conservation and Education Division

However, at this time, no significant impacts on Mississippi's coastal resources are anticipated. The preferred alternatives, with mitigation, are consistent with the Mississippi Coastal Program's policies in that it protects aquatic life, coastal wetlands, water quality, and historical and archeological resources.

Based upon the preceding information, data and analysis, NMFS finds that the MMHSRP is consistent to the maximum extent practicable with the enforceable policies of the Mississippi Coastal Program. The Mississippi Coastal Program has 60 days (plus any appropriate extension under 15 CFR 930.41(b)) from the receipt of this letter and accompanying information in which to concur with or object to the NMFS Consistency Determination. Concurrence will be presumed if the State's response is not received by NMFS on the 60th day from receipt of this Determination.



MISSISSIPPI DEPARTMENT OF MARINE RESOURCES

March 15, 2007

David Cottingham, Chief
Marine Mammal and Sea Turtle Conservation Division
Office of Protected Resources
National Marine Fisheries Service
1315 East-West Highway, Room 13635
Silver Springs, MD 20910-3226

Subject: Proposed Draft PEIS

DMR File 070428

Dear Mr. Cottingham:

The State of Mississippi has completed its review of the consistency determination for the above-referenced proposed Draft Programmatic Environmental Impact Statement for the Marine Mammal Health and Stranding Response Program under the Coastal Zone Management Act of 1972 (as amended). The Department of Marine Resources, as the lead coastal program agency for the State of Mississippi pursuant to 16 U.S.C. Section 1456(c) and Section 57-15-5 of the Mississippi Code, concurs with the National Marine Fishery Service's consistency certification for this action. The actions described in the text of the proposed rule have been determined to be consistent to the maximum extent practicable with the Mississippi Coastal Program.

If you have any questions about this correspondence, please do not hesitate to contact us.

Sincerely,

Willa Henriksen

Willet H. A

Bureau Director, Wetlands Permitting

WJH/mfw

cc: MS Clearinghouse Officer



This document provides the New Hampshire Department of Environmental Services (DES), Coastal Program with the National Marine Fisheries Service (NMFS) Consistency Determination under the Coastal Zone Management Act (CZMA) (16 U.S.C. 1451 et seq.) and 15 CFR Part 930, subpart C, for activities coordinated and conducted by the Marine Mammal Health and Stranding Response Program (MMHSRP).

Necessary Data and Information:

1. NMFS is announcing the availability of a draft Programmatic Environmental Impact Statement (PEIS) for the MMHSRP. Some activities of the MMHSRP are conducted under a permit issued under the Marine Mammal Protection Act (MMPA) (16 U.S.C. 1361-1421) and Section 10(a)(1)(A) of the Endangered Species Act (ESA) (16 U.S.C. 1531-1544) by the Permits, Conservation, and Education Division of the NMFS Office of Protected Resources. The current ESA/MMPA permit expires on June 30, 2007. A National Environmental Policy Act (NEPA) analysis of the current and future activities covered under the permit must be completed prior to the issuance of a new permit. The potential impacts of the permitted activities as well as the day-to-day operations of the MMHSRP are analyzed in the draft PEIS. Day-to-day operations include the coordination and oversight of the National Marine Mammal Stranding and Disentanglement Networks, the National Marine Mammal Tissue Bank, the Working Group on Unusual Marine Mammal Mortality Events, and the John H. Prescott Marine Mammal Rescue Assistance Grant Program.

NMFS has also developed several policy documents that are collectively named the *Policies and Best Practices for Marine Mammal Stranding Response, Rehabilitation and Release.* These documents are currently issued on an interim basis, and the MMHSRP is proposing to issue them as final guidance after the NEPA analysis is concluded. The PEIS is intended to satisfy the requirements of NEPA and implementing regulations for all pertinent agency actions.

- 2. The DES currently administers the New Hampshire Coastal Program. As such, DES is responsible for ensuring that direct federal activities are conducted in a manner that is consistent to the maximum extent practicable with the state coastal management program. The PEIS will assess the impacts of the proposed alternatives on coastal resources in accordance with the enforceable policies delineated in the New Hampshire Coastal Program Final EIS.
- 3. Informal consultation has been initiated with NMFS Office of Protected Resources and the U.S. Fish and Wildlife Service to explore potential impacts to species protected under the ESA and the MMPA. A permit application for the MMHSRP activities involving ESA and MMPA species is currently being evaluated by the NMFS Office of Protected Resources Permits, Conservation and Education Division.

However, at this time, no significant impacts on New Hampshire's coastal resources are anticipated. The preferred alternatives, with mitigation, are consistent with policies pertaining coastal resources, recreation and public access, and historic and cultural resources, and should present no foreseeable effects in these areas.

Based upon the preceding information, data and analysis, NMFS finds that the MMHSRP is

consistent to the maximum extent practicable with the enforceable policies of the New Hampshire Coastal Program. The New Hampshire Coastal Program has 60 days (plus any appropriate extension under 15 CFR 930.41(b)) from the receipt of this letter and accompanying information in which to concur with or object to the NMFS Consistency Determination. Concurrence will be presumed if the State's response is not received by NMFS on the 60th day from receipt of this Determination.

NHDES

The State of New Hampshire

DEPARTMENT OF ENVIRONMENTAL SERVICES



Thomas S. Burack, Commissioner

April 16, 2007

David Cottingham, Chief
Marine Mammal & Sea Turtle Conservation Division
Office of Protected Resources
National Marine Fisheries Service
1315 East-West Highway
Silver Spring, MD 20910-3226

RE: <u>File No. 2007-09</u>; <u>Marine Mammal Health and Stranding Response Program Draft Programmatic Environmental Impact Statement</u>

Dear Mr. Cottingham:

The New Hampshire Coastal Program (NHCP) has received the National Marine Fisheries Service's federal consistency determination for the Marine Mammal Health and Stranding Response Program Draft Programmatic Environmental Impact Statement (PEIS), pursuant to Section 307(c)(1) of the Coastal Zone Management Act, 16 U.S.C. § 1456(c)(1). After reviewing the draft PEIS, we find it to be consistent, to the maximum extent practicable, with the enforceable policies of the NHPC's federally approved coastal management program.

Should you have any questions, please feel free to contact me at (603) 559-0025.

Sincerely,

Christian P. Williams

Federal Consistency Coordinator New Hampshire Coastal Program



This document provides the New Jersey Department of Environmental Protection (DEP), Office of Policy, Planning and Science, Coastal Management Program with the National Marine Fisheries Service (NMFS) Consistency Determination under the Coastal Zone Management Act (CZMA) (16 U.S.C. 1451 et seq.) and 15 CFR Part 930, subpart C, for activities coordinated and conducted by the Marine Mammal Health and Stranding Response Program (MMHSRP).

Necessary Data and Information:

1. NMFS is announcing the availability of a draft Programmatic Environmental Impact Statement (PEIS) for the MMHSRP. Some activities of the MMHSRP are conducted under a permit issued under the Marine Mammal Protection Act (MMPA) (16 U.S.C. 1361-1421) and Section 10(a)(1)(A) of the Endangered Species Act (ESA) (16 U.S.C. 1531-1544) by the Permits, Conservation, and Education Division of the NMFS Office of Protected Resources. The current ESA/MMPA permit expires on June 30, 2007. A National Environmental Policy Act (NEPA) analysis of the current and future activities covered under the permit must be completed prior to the issuance of a new permit. The potential impacts of the permitted activities as well as the day-to-day operations of the MMHSRP are analyzed in the draft PEIS. Day-to-day operations include the coordination and oversight of the National Marine Mammal Stranding and Disentanglement Networks, the National Marine Mammal Tissue Bank, the Working Group on Unusual Marine Mammal Mortality Events, and the John H. Prescott Marine Mammal Rescue Assistance Grant Program.

NMFS has also developed several policy documents that are collectively named the *Policies and Best Practices for Marine Mammal Stranding Response, Rehabilitation and Release.* These documents are currently issued on an interim basis, and the MMHSRP is proposing to issue them as final guidance after the NEPA analysis is concluded. The PEIS is intended to satisfy the requirements of NEPA and implementing regulations for all pertinent agency actions.

- 2. Under New Jersey's Coastal Zone Management Rules (NJ Administrative Code, Title 7, Chapter 7E, Section 1.2(e)), DEP has the authority to determine "the consistency or compatibility of proposed actions by Federal, State and local agencies within or affecting the coastal zone, including, but not limited to, determinations of Federal consistency under Section 307 of the Federal Coastal Zone Management Act...." The PEIS will assess the impacts of the proposed alternatives on coastal resources in accordance with the Coastal Zone Management Rules.
- 3. Informal consultation has been initiated with NMFS Office of Protected Resources and the U.S. Fish and Wildlife Service to explore potential impacts to species protected under the ESA and the MMPA. A permit application for the MMHSRP activities involving ESA and MMPA species is currently being evaluated by the NMFS Office of Protected Resources Permits, Conservation and Education Division.

However, at this time, no significant impacts on New Jersey's coastal resources are anticipated. The preferred alternatives, with mitigation, are consistent with New Jersey State law and consistent with the policies enumerated in the Coastal Zone Management Rules (NJAC 7:7E-1.5) in that they protect the health and safety of the public and protect and enhance the coastal ecosystem.

Based upon the preceding information, data and analysis, NMFS finds that the MMHSRP is consistent to the maximum extent practicable with the enforceable policies of the New Jersey Coastal Management Program. The New Jersey Coastal Management Program has 60 days (plus any appropriate extension under 15 CFR 930.41(b)) from the receipt of this letter and accompanying information in which to concur with or object to the NMFS Consistency Determination. Concurrence will be presumed if the State's response is not received by NMFS on the 60th day from receipt of this Determination.

This document provides the New York Department of State, Division of Coastal Resources with the National Marine Fisheries Service (NMFS) Consistency Determination under the Coastal Zone Management Act (CZMA) (16 U.S.C. 1451 et seq.) and 15 CFR Part 930, subpart C, for activities coordinated and conducted by the Marine Mammal Health and Stranding Response Program (MMHSRP).

Necessary Data and Information:

1. NMFS is announcing the availability of a draft Programmatic Environmental Impact Statement (PEIS) for the MMHSRP. Some activities of the MMHSRP are conducted under a permit issued under the Marine Mammal Protection Act (MMPA) (16 U.S.C. 1361-1421) and Section 10(a)(1)(A) of the Endangered Species Act (ESA) (16 U.S.C. 1531-1544) by the Permits, Conservation, and Education Division of the NMFS Office of Protected Resources. The current ESA/MMPA permit expires on June 30, 2007. A National Environmental Policy Act (NEPA) analysis of the current and future activities covered under the permit must be completed prior to the issuance of a new permit. The potential impacts of the permitted activities as well as the day-to-day operations of the MMHSRP are analyzed in the draft PEIS. Day-to-day operations include the coordination and oversight of the National Marine Mammal Stranding and Disentanglement Networks, the National Marine Mammal Tissue Bank, the Working Group on Unusual Marine Mammal Mortality Events, and the John H. Prescott Marine Mammal Rescue Assistance Grant Program.

NMFS has also developed several policy documents that are collectively named the *Policies and Best Practices for Marine Mammal Stranding Response, Rehabilitation and Release.* These documents are currently issued on an interim basis, and the MMHSRP is proposing to issue them as final guidance after the NEPA analysis is concluded. The PEIS is intended to satisfy the requirements of NEPA and implementing regulations for all pertinent agency actions.

- 2. Under New York's Waterfront Revitalization and Coastal Resources Act (New York State Executive Law 42, Section 912), it is New York state policy to ensure consistency of federal actions with "policies of the coastal area and inland waterways, and with accepted waterfront revitalization programs of the area defined or addressed by such programs." The PEIS will assess the impacts of the proposed alternatives on coastal resources within the context of the policies described in Part II, Section 6 of the New York Coastal Management Program (CMP) document.
- 3. Informal consultation has been initiated with NMFS Office of Protected Resources and the U.S. Fish and Wildlife Service to explore potential impacts to species protected under the ESA and the MMPA. A permit application for the MMHSRP activities involving ESA and MMPA species is currently being evaluated by the NMFS Office of Protected Resources Permits, Conservation and Education Division.

However, at this time, no significant impacts on New York's coastal resources are anticipated. The preferred alternatives, with mitigation, are consistent with CMP policies regarding fish and wildlife, historic and scenic resources, water resources, and wetlands, and should not present any foreseeable effects on these resources.

Based upon the preceding information, data and analysis, NMFS finds that the MMHSRP is consistent to the maximum extent practicable with the enforceable policies of the New York Coastal Management Program. The New York Coastal Management Program has 60 days (plus any appropriate extension under 15 CFR 930.41(b)) from the receipt of this letter and accompanying information in which to concur with or object to the NMFS Consistency Determination. Concurrence will be presumed if the State's response is not received by NMFS on the 60th day from receipt of this Determination.



STATE OF NEW YORK DEPARTMENT OF STATE

41 STATE STREET ALBANY, NY 12231-0001

ELIOT SPITZER GOVERNOR LORRAINE A. CORTÉS-VÁZQUEZ SECRETARY OF STATE

May 21, 2007

Mr. David Cottingham Office of Protected Resources National Marine Fisheries Service 1315 East-West Highway Room 13635 Silver Spring, MD 20910-3226

Re: F-2006-0261 DA

NOAA / National Marine Fisheries Service Marine Mammal Health and Stranding Response

Program

Concurrence with Consistency Determination

Dear Mr. Cottingham:

The Department of State has completed its review of the National Marine Fisheries Service's consistency determination regarding the consistency of the Marine Mammal Health and Stranding Response Program with the New York State Coastal Management Program.

Based upon the information submitted, the Department of State concurs with the National Marine Fisheries Service's consistency determination regarding this matter.

Sincerely

Sally Ball Deputy Director

Division of Coastal Resources

SEM/rm





This document provides the North Carolina Department of Environment and Natural Resources, Division of Coastal Management with the National Marine Fisheries Service (NMFS) Consistency Determination under the Coastal Zone Management Act (CZMA) (16 U.S.C. 1451 et seq.) and 15 CFR Part 930, subpart C, for activities coordinated and conducted by the Marine Mammal Health and Stranding Response Program (MMHSRP).

Necessary Data and Information:

1. NMFS is announcing the availability of a draft Programmatic Environmental Impact Statement (PEIS) for the MMHSRP. Some activities of the MMHSRP are conducted under a permit issued under the Marine Mammal Protection Act (MMPA) (16 U.S.C. 1361-1421) and Section 10(a)(1)(A) of the Endangered Species Act (ESA) (16 U.S.C. 1531-1544) by the Permits, Conservation, and Education Division of the NMFS Office of Protected Resources. The current ESA/MMPA permit expires on June 30, 2007. A National Environmental Policy Act (NEPA) analysis of the current and future activities covered under the permit must be completed prior to the issuance of a new permit. The potential impacts of the permitted activities as well as the day-to-day operations of the MMHSRP are analyzed in the draft PEIS. Day-to-day operations include the coordination and oversight of the National Marine Mammal Stranding and Disentanglement Networks, the National Marine Mammal Tissue Bank, the Working Group on Unusual Marine Mammal Mortality Events, and the John H. Prescott Marine Mammal Rescue Assistance Grant Program.

NMFS has also developed several policy documents that are collectively named the *Policies and Best Practices for Marine Mammal Stranding Response, Rehabilitation and Release.* These documents are currently issued on an interim basis, and the MMHSRP is proposing to issue them as final guidance after the NEPA analysis is concluded. The PEIS is intended to satisfy the requirements of NEPA and implementing regulations for all pertinent agency actions.

- 2. Under North Carolina's Administrative Code, Title 15A, Chapter 7A, "the purpose of the Division of Coastal Management is to "provide staff support to the Secretary of Environment, (Health) and Natural Resources...in the administration of the Coastal Area Management Act of 1974 and North Carolina's participation in the Federal Coastal Zone Management Act of 1972." As such, the Division is responsible for ensuring that Federal activities in the coastal zone are consistent to the maximum extent possible with the enforceable policies of the North Carolina Coastal Management Program. The PEIS will assess the impacts of the proposed alternatives on coastal resources within the context of the Coastal Area Management Act (CAMA) (NC General Statute, Article 7, Chapter 113A, Sections 100-134.3).
- 3. Informal consultation has been initiated with NMFS Office of Protected Resources and the U.S. Fish and Wildlife Service to explore potential impacts to species protected under the ESA and the MMPA. A permit application for the MMHSRP activities involving ESA and MMPA species is currently being evaluated by the NMFS Office of Protected Resources Permits, Conservation and Education Division.

However, at this time, no significant impacts on North Carolina's coastal resources are anticipated. In accordance with CAMA policies on development and use of Estuarine and Ocean

Systems, the preferred alternatives, with mitigation conserve the biological, economic, and social values of coastal wetlands, estuarine waters, and public trust areas and would not cause major or irreversible damage to valuable archeological or historic resources

Based upon the preceding information, data and analysis, NMFS finds that the MMHSRP is consistent to the maximum extent practicable with the enforceable policies of the North Carolina Coastal Management Program. The North Carolina Coastal Management Program has 60 days (plus any appropriate extension under 15 CFR 930.41(b)) from the receipt of this letter and accompanying information in which to concur with or object to the NMFS Consistency Determination. Concurrence will be presumed if the State's response is not received by NMFS on the 60th day from receipt of this Determination.



North Carolina Department of Environment and Natural Resources

Division of Coastal Management

Michael F. Easley, Governor

Charles S. Jones, Director

William G. Ross Jr., Secretary

April 10, 2007

David Cottingham, Chief
Marine Mammal and Sea Turtle Conservation Division
National Marine Fisheries Service
Room 13635
1315 East-West Highway
Silver Spring, MD 20910-3226

SUBJECT:

CD07-014 - Consistency Concurrence for the Proposed Marine Mammal

Health and Stranding Response Program. (DCM#20070023)

Dear Mr. Cottingham:

The Division of Coastal Management received (March 12, 2007) a consistency determination from the National Marine Fisheries Service (NMFS) finding that the proposed implementation of the Marine Mammal Health and Stranding Response Program would be consistent with the State's coastal management program. North Carolina's coastal zone management program consists of, but is not limited to, the Coastal Area Management Act, the State's Dredge and Fill Law, Chapter 7 of Title 15A of North Carolina's Administrative Code, and the land use plan of the County and/or local municipality in which the proposed project is located. It is the objective of the Division of Coastal Management (DCM) to manage the State's coastal resources to ensure that proposed Federal activities would be compatible with safeguarding and perpetuating the biological, social, economic, and aesthetic values of the State's coastal waters.

To solicit public comments, DCM circulated a description of the proposed project to State agencies that would have a regulatory interest. No comments asserting that the proposed activity would be inconsistent with the State's coastal management program were received. A copy of each response received has been attached for reference.

DCM has reviewed the submitted information pursuant to the management objectives and enforceable policies of Subchapters 7H and 7M of Chapter 7 of Title 15A of North Carolina's Administrative Code which are a part of the State's certified coastal management program and concurs that the proposed Federal activity is consistent, to the maximum extent practicable, with the enforceable policies of North Carolina's coastal management program.

400 Commerce Avenue, Morehead City, North Carolina 28557-3421 Phone: 252-808-2808 \ FAX: 252-247-3330 \ Internet: www.nccoastalmanagement.net

Should the proposed action be modified, a revised consistency determination could be necessary. This might take the form of either a supplemental consistency determination pursuant to 15 CFR 930.46, or a new consistency determination pursuant to 15 CFR 930.36. Likewise, if further project assessments reveal environmental effects not previously considered by the proposed action, a supplemental consistency certification may be required. If you have any questions, please contact Stephen Rynas at 252-808-2808. Thank you for your consideration of the North Carolina Coastal Management Program.

Sincerely,

Charles S. Jones

Mike Street, NC Division of Marine Fisheries Steve Everhart, NC Wildlife Resources Commission



North Carolina Department of Environment and Natural Resources

Division of Coastal Management

Michael F. Easley, Governor

Charles S. Jones, Director

William G. Ross Jr., Secretary

MEMORANDUM

March 13, 2007

TO:

Steve Everhart

Division of Inland Fisheries, Habitat Conservation Program

NC Wildlife Resources Commission

127 Cardinal Drive Extension Wilmington, NC 28405-5406

FROM.

Stephen Rynas, AICP: Federal Consistency Coordinator

SUBJECT:

Proposed Implementation of a Marine Mammal Health and Stranding Response Program

(DCM#20070023)

LOCATION:

Offshore Coastal North Carolina

The above listed document is being circulated for consistency review and comment by April 6, 2007. Your responses will assist us in determining whether the proposed project would be consistent with the State's Coastal Management Program. If the proposed project does not conform to your requirements, please identify the measures that would be necessary to bring the proposed project into conformance. If you have any additional questions regarding the proposed project you may contact me at 252-808-2808.

Date: 3/27/07

CORRECTIONS

Please identify any corrections, additions, or deletions that should be made in terms of contact information.

RETURN COMPLETED FORM

to

Stephen Rynus, Federal Consistency Coordinator NC Division of Coastal Management 400 Commerce Avenue Morehead City, NC 28557-3421



North Carolina Department of Environment and Natural Resources City DCM

Michael F. Easley, Governor William G. Ross Jr., Secretary **Division of Marine Fisheries**

Dr. Louis B. Daniel III, Director

MEMORANDUM

TO:

Stephen Rynas

Federal Consistency Coordinator

Morehead City DCM

FROM

Mike Street flarm Hardy for mule Street

DATE:

April 5, 2007

SUBJECT: Proposed Implementation of a Marine Mammal Health and Stranding Response

Program (DCM#20070023)

Attached is the Divisions' reply for the above referenced project. If you have any questions, please do not hesitate to contact me.

MS/jjh









North Carolina Department of Environment and Natural Resources

2007

A 2007

Division of Coastal Management

Charles S. Jones, Director

Morehead City DCM

Michael F. Easley, Governor

MEMORANDUM

March 13, 2007

TO:

Mike Street

NCDENR - Division of Marine Fisheries

P.O. Box 769

Morehead City, NC 28557-0769

FROM:

Stephen Rynas, AICP; Federal Consistency Coordinator

SUBJECT:

Proposed Implementation of a Marine Mammal Health and Stranding Response Program

(DCM#20070023)

LOCATION:

Offshore Coastal North Carolina

The above listed document is being circulated for consistency review and comment by **April 6**, 2007. Your responses will assist us in determining whether the proposed project would be consistent with the State's Coastal Management Program. If the proposed project does not conform to your requirements, please identify the measures that would be necessary to bring the proposed project into conformance. If you have any additional questions regarding the proposed project you may contact me at 252-808-2808.

REPLY			
	No Comment.		
	This office supports the project as proposed.		
	Comments to this project are attached.		
	This office objects to the project as proposed.		
Signed:	Atrem H. Munda	Date: 04/05/07	

CORRECTIONS

Please identify any corrections, additions, or deletions that should be made in terms of contact information.

RETURN COMPLETED FORM

to

Stephen Rynas, Federal Consistency Coordinator NC Division of Coastal Management 400 Commerce Avenue Morehead City, NC 28557-3421



This document provides the Oregon Department of Land Conservation and Development (DLCD), Coastal Management Program with the National Marine Fisheries Service (NMFS) Consistency Determination under the Coastal Zone Management Act (CZMA) (16 U.S.C. 1451 et seq.) and 15 CFR Part 930, subpart C, for activities coordinated and conducted by the Marine Mammal Health and Stranding Response Program (MMHSRP).

Necessary Data and Information:

1. NMFS is announcing the availability of a draft Programmatic Environmental Impact Statement (PEIS) for the MMHSRP. Some activities of the MMHSRP are conducted under a permit issued under the Marine Mammal Protection Act (MMPA) (16 U.S.C. 1361-1421) and Section 10(a)(1)(A) of the Endangered Species Act (ESA) (16 U.S.C. 1531-1544) by the Permits, Conservation, and Education Division of the NMFS Office of Protected Resources. The current ESA/MMPA permit expires on June 30, 2007. A National Environmental Policy Act (NEPA) analysis of the current and future activities covered under the permit must be completed prior to the issuance of a new permit. The potential impacts of the permitted activities as well as the day-to-day operations of the MMHSRP are analyzed in the draft PEIS. Day-to-day operations include the coordination and oversight of the National Marine Mammal Stranding and Disentanglement Networks, the National Marine Mammal Tissue Bank, the Working Group on Unusual Marine Mammal Mortality Events, and the John H. Prescott Marine Mammal Rescue Assistance Grant Program.

NMFS has also developed several policy documents that are collectively named the *Policies and Best Practices for Marine Mammal Stranding Response, Rehabilitation and Release.* These documents are currently issued on an interim basis, and the MMHSRP is proposing to issue them as final guidance after the NEPA analysis is concluded. The PEIS is intended to satisfy the requirements of NEPA and implementing regulations for all pertinent agency actions.

- 2. Under Oregon Revised Statute 196, Section 435, the DLCD is the "designated Coastal Management Agency for purposes of carrying out and responding to the Coastal Zone Management Act of 1972." As such, under the provisions of Oregon Administrative Code 660, Division 35, Section 20, "all consistency determinations, consistency certifications and proposals for federal assistance shall be sent to and reviewed by (DLCD) for consistency with the approved Oregon Coastal Management Program." The PEIS will assess the impacts of the proposed alternatives on coastal resources in accordance with the Statewide Planning Goals (Goals 16-19) that comprise the Oregon Coastal Management Program.
- 3. Informal consultation has been initiated with NMFS Office of Protected Resources and the U.S. Fish and Wildlife Service to explore potential impacts to species protected under the ESA and the MMPA. A permit application for the MMHSRP activities involving ESA and MMPA species is currently being evaluated by the NMFS Office of Protected Resources Permits, Conservation and Education Division.

However, at this time, no significant impacts on Oregon's ocean and coastal resources are anticipated. The preferred alternatives, with mitigation, are consistent with Goal 16 (Estuarine Resources) and 17 (Coastal Shorelands) in that it is a use that maintains the integrity of estuarine

and coastal waters. It is consistent with Goals 18 (Beaches and Dunes) and 19 (Ocean Resources) in that it protects beaches and dunes and encourages the beneficial uses of ocean resources.

Based upon the preceding information, data and analysis, NMFS finds that the MMHSRP is consistent to the maximum extent practicable with the enforceable policies of the Oregon Coastal Management Program. The Oregon Coastal Management Program has 60 days (plus any appropriate extension under 15 CFR 930.41(b)) from the receipt of this letter and accompanying information in which to concur with or object to the NMFS Consistency Determination. Concurrence will be presumed if the State's response is not received by NMFS on the 60th day from receipt of this Determination.

This document provides the Pennsylvania Department of Environmental Protection (DEP), Water Planning Office with the National Marine Fisheries Service (NMFS) Consistency Determination under the Coastal Zone Management Act (CZMA) (16 U.S.C. 1451 et seq.) and 15 CFR Part 930, subpart C, for activities coordinated and conducted by the Marine Mammal Health and Stranding Response Program (MMHSRP).

Necessary Data and Information:

1. NMFS is announcing the availability of a draft Programmatic Environmental Impact Statement (PEIS) for the MMHSRP. Some activities of the MMHSRP are conducted under a permit issued under the Marine Mammal Protection Act (MMPA) (16 U.S.C. 1361-1421) and Section 10(a)(1)(A) of the Endangered Species Act (ESA) (16 U.S.C. 1531-1544) by the Permits, Conservation, and Education Division of the NMFS Office of Protected Resources. The current ESA/MMPA permit expires on June 30, 2007. A National Environmental Policy Act (NEPA) analysis of the current and future activities covered under the permit must be completed prior to the issuance of a new permit. The potential impacts of the permitted activities as well as the day-to-day operations of the MMHSRP are analyzed in the draft PEIS. Day-to-day operations include the coordination and oversight of the National Marine Mammal Stranding and Disentanglement Networks, the National Marine Mammal Tissue Bank, the Working Group on Unusual Marine Mammal Mortality Events, and the John H. Prescott Marine Mammal Rescue Assistance Grant Program.

NMFS has also developed several policy documents that are collectively named the *Policies and Best Practices for Marine Mammal Stranding Response, Rehabilitation and Release.* These documents are currently issued on an interim basis, and the MMHSRP is proposing to issue them as final guidance after the NEPA analysis is concluded. The PEIS is intended to satisfy the requirements of NEPA and implementing regulations for all pertinent agency actions.

- 2. Under Pennsylvania Code Title 4 Chapter 1 Subchapter EE, the Pennsylvania DEP is designated as the lead agency for implementing and administering the Federal Coastal Zone Management Program for the Commonwealth of Pennsylvania. The PEIS will assess the impacts of the proposed alternatives on coastal resources of Pennsylvania.
- 3. Informal consultation has been initiated with NMFS Office of Protected Resources and the U.S. Fish and Wildlife Service to explore potential impacts to species protected under the ESA and the MMPA. A permit application for the MMHSRP activities involving ESA and MMPA species is currently being evaluated by the NMFS Office of Protected Resources Permits, Conservation and Education Division.

However, at this time no impacts on Pennsylvania's coastal resources are anticipated from the preferred alternatives (with mitigation). Based upon the preceding information, data and analysis, NMFS finds that the MMHSRP is consistent to the maximum extent practicable with the enforceable policies of Pennsylvania's approved coastal management program that are provided in the Chapters 2 and 4 and Appendix A of the Commonwealth of Pennsylvania's Coastal Zone Program Guidance Document. The Pennsylvania DEP has 60 days (plus any appropriate extension under 15 CFR 930.41(b)) from the receipt of this letter and accompanying information

in which to concur with or object to the NMFS Consistency Determination. Concurrence will be presumed if the State's response is not received by NMFS on the 60^{th} day from receipt of this Determination.



Pennsylvania Department of Environmental Protection

Rachel Carson State Office Building P.O. Box 2063 Harrisburg, PA 17105-2063 May 2, 2007

Water Planning Office

717-772-5622

Mr. David Cottingham, Chief
Marine Mammal and Sea Turtle Conservation Division
Office of Protected Resources
Department of Commerce
National Oceanic and Atmospheric Administration
National Marine Fisheries Service
Silver Spring, MD 20910-3226

Re: DEP File No. CZ7:FDP

Dear Mr. Cottingham:

The Pennsylvania Coastal Resources Management (CRM) Program has reviewed information received in this office on March 9, 2007, concerning the proposed project titled "Draft Programmatic Environmental Impact Statement for the Marine Mammal Health and Stranding Response Program".

We concur with your determination that this federal action is consistent with Pennsylvania's CRM Program.

Sincerely,

Lawrence J. Toth Environmental Planner

James of Toth

Coastal Resources Management Program





This document provides the Rhode Island Coastal Resources Management Council (CRMC) with the National Marine Fisheries Service (NMFS) Consistency Determination under the Coastal Zone Management Act (CZMA) (16 U.S.C. 1451 et seq.) and 15 CFR Part 930, subpart C, for activities coordinated and conducted by the Marine Mammal Health and Stranding Response Program (MMHSRP).

Necessary Data and Information:

1. NMFS is announcing the availability of a draft Programmatic Environmental Impact Statement (PEIS) for the MMHSRP. Some activities of the MMHSRP are conducted under a permit issued under the Marine Mammal Protection Act (MMPA) (16 U.S.C. 1361-1421) and Section 10(a)(1)(A) of the Endangered Species Act (ESA) (16 U.S.C. 1531-1544) by the Permits, Conservation, and Education Division of the NMFS Office of Protected Resources. The current ESA/MMPA permit expires on June 30, 2007. A National Environmental Policy Act (NEPA) analysis of the current and future activities covered under the permit must be completed prior to the issuance of a new permit. The potential impacts of the permitted activities as well as the day-to-day operations of the MMHSRP are analyzed in the draft PEIS. Day-to-day operations include the coordination and oversight of the National Marine Mammal Stranding and Disentanglement Networks, the National Marine Mammal Tissue Bank, the Working Group on Unusual Marine Mammal Mortality Events, and the John H. Prescott Marine Mammal Rescue Assistance Grant Program.

NMFS has also developed several policy documents that are collectively named the *Policies and Best Practices for Marine Mammal Stranding Response, Rehabilitation and Release.* These documents are currently issued on an interim basis, and the MMHSRP is proposing to issue them as final guidance after the NEPA analysis is concluded. The PEIS is intended to satisfy the requirements of NEPA and implementing regulations for all pertinent agency actions.

- 2. Under Rhode Island's Coastal Resources Management Act (Rhode Island General Law [RIGL], Title 46, Chapter 23, Section 1), the CRMC is directed to "exercise effectively its responsibilities in the coastal zone through the development and implementation of management programs to achieve wise use of the land and water resources of the coastal zone." Under this authority, and pursuant to the CZMA, the CRMC is responsible for ensuring that Federal activities in the coastal zone are consistent to the maximum extent possible with the enforceable policies of the Rhode Island Coastal Resources Management Program (CRMP). The PEIS will assess the impacts of the proposed alternatives on coastal resources within the context of the policies enumerated in the Coastal Resource Management Act and the CRMP.
- 3. Informal consultation has been initiated with NMFS Office of Protected Resources and the U.S. Fish and Wildlife Service to explore potential impacts to species protected under the ESA and the MMPA. A permit application for the MMHSRP activities involving ESA and MMPA species is currently being evaluated by the NMFS Office of Protected Resources Permits, Conservation and Education Division.

However, at this time, no significant impacts on Rhode Island's coastal resources are anticipated.

In accordance with RIGL 46-23-6(B)(2), the preferred alternatives, with mitigation, do not, conflict with any resource management plan or program; make any area unsuitable for any uses or activities to which it is allocated by a resource management plan; or significantly damage the environment of the coastal region.

Based upon the preceding information, data and analysis, NMFS finds that the MMHSRP is consistent to the maximum extent practicable with the enforceable policies of the Rhode Island CRMP. The Rhode Island CRMC has 60 days (plus any appropriate extension under 15 CFR 930.41(b)) from the receipt of this letter and accompanying information in which to concur with or object to the NMFS Consistency Determination. Concurrence will be presumed if the State's response is not received by NMFS on the 60th day from receipt of this Determination.

STATE OF RHODE ISLAND AND PROVIDENCE PLANTATIONS

COASTAL RESOURCES MANAGEMENT COUNCIL

Oliver H. Stedman Government Center 4808 Tower Hill Road, Suite 3 Wakefield, R.I. 02879-1900

(401) 783-3370 FAX: (401) 783-3767

March 14, 2007

Mr. David Cottingham
Chief, Marine Mammal and Sea Turtle Conservation Division
Office of Protected Resources
National Marine Fisheries Service
1315 East-West Highway
Silver Spring, MD 20910

RE: CRMC File No. 2007-03-037.

Dear Sirs:

In accordance with Title 15 of the Code of Federal Regulations, Part 930, Subpart C (Consistency for Federal Activities) and review of plans entitled:

Marine Mammal Health and Stranding Response Program programmatic Environmental Impact Statement,

The Coastal Resources Management Council hereby concurs with the determination that the referenced project is consistent with the federally approved Rhode Island Coastal Resources Management Program and applicable regulations therein.

Please contact this office at (401) 783-3370 should you have any questions.

Sincerely,

Grover J. Fugale, Executive Director Coastal Resources Management Council

/lam



This document provides the South Carolina Department of Health and Environmental Control, Office of Ocean and Coastal Resource Management (OCRM) with the National Marine Fisheries Service (NMFS) Consistency Determination under the Coastal Zone Management Act (CZMA) (16 U.S.C. 1451 et seq.) and 15 CFR Part 930, subpart C, for activities coordinated and conducted by the Marine Mammal Health and Stranding Response Program (MMHSRP).

Necessary Data and Information:

1. NMFS is announcing the availability of a draft Programmatic Environmental Impact Statement (PEIS) for the MMHSRP. Some activities of the MMHSRP are conducted under a permit issued under the Marine Mammal Protection Act (MMPA) (16 U.S.C. 1361-1421) and Section 10(a)(1)(A) of the Endangered Species Act (ESA) (16 U.S.C. 1531-1544) by the Permits, Conservation, and Education Division of the NMFS Office of Protected Resources. The current ESA/MMPA permit expires on June 30, 2007. A National Environmental Policy Act (NEPA) analysis of the current and future activities covered under the permit must be completed prior to the issuance of a new permit. The potential impacts of the permitted activities as well as the day-to-day operations of the MMHSRP are analyzed in the draft PEIS. Day-to-day operations include the coordination and oversight of the National Marine Mammal Stranding and Disentanglement Networks, the National Marine Mammal Tissue Bank, the Working Group on Unusual Marine Mammal Mortality Events, and the John H. Prescott Marine Mammal Rescue Assistance Grant Program.

NMFS has also developed several policy documents that are collectively named the *Policies and Best Practices for Marine Mammal Stranding Response, Rehabilitation and Release.* These documents are currently issued on an interim basis, and the MMHSRP is proposing to issue them as final guidance after the NEPA analysis is concluded. The PEIS is intended to satisfy the requirements of NEPA and implementing regulations for all pertinent agency actions.

- 2. Under South Carolina's Coastal Zone Management Act (S.C. Code of Laws, Title 48, Chapter 39, Section 80), the State Coastal Management Program "shall provide for consideration of whether a proposed activity of any applicant for a federal license or permit complies with the State's coastal zone program and for the issuance of notice to any concerned federal agency as to whether the State concurs with or objects to the proposed activity." The PEIS will assess the impacts of the proposed alternatives on coastal resources that are provided under South Carolina's Coastal Zone Management Act.
- 3. Informal consultation has been initiated with NMFS Office of Protected Resources and the U.S. Fish and Wildlife Service to explore potential impacts to species protected under the ESA and the MMPA. A permit application for the MMHSRP activities involving ESA and MMPA species is currently being evaluated by the NMFS Office of Protected Resources Permits, Conservation and Education Division.

However, at this time, no significant impacts on South Carolina's coastal resources are anticipated. The preferred alternatives, with mitigation, are consistent with the State Coastal Zone Management Act policies regarding barrier islands, dunes, wetlands, natural areas, marine and estuarine sanctuaries, and cultural resources.

Based upon the preceding information, data and analysis, NMFS finds that the MMHSRP is consistent to the maximum extent practicable with the enforceable policies of the South Carolina Coastal Management Program. The OCRM has 60 days (plus any appropriate extension under 15 CFR 930.41(b)) from the receipt of this letter and accompanying information in which to concur with or object to the NMFS Consistency Determination. Concurrence will be presumed if the State's response is not received by NMFS on the 60th day from receipt of this Determination.



C. Earl Hunter, Commissioner Promoting and protecting the health of the public and the environment.

April 28, 2007

DAVID COTTINGHAM
UNITED STATES DEPARTMENT OF COMMERCE
NATIONAL MARINE FISHERIES SERVICE
SILVER SPRING MD 20910

Re: Marine Mammal Health & Stranding

CHARLESTON County Federal Consistency - 58030

Dear Mr. Cottingham:

The staff of the Office of Ocean and Coastal Resource Management (OCRM) certifies that the above referenced project is consistent with the S.C. Coastal Zone Management Program provided that (1) no freshwater wetlands are disturbed or altered and that (2) all necessary erosion and sediment control practices are maintained until the entire site is stabilized. This certification shall serve as the final approval for the referenced permit only, by OCRM.

Sincerely,

BARBARA NEALE

Regulatory Programs Division



NATIONAL MARINE FISHERIES SERVICE COASTAL ZONE MANAGEMENT ACT CONSISTENCY DETERMINATION

This document provides the Texas General Land Office, Coastal Resources Program with the with the National Marine Fisheries Service (NMFS) Consistency Determination under the Coastal Zone Management Act (CZMA) (16 U.S.C. 1451 et seq.) and 15 CFR part 930, subpart C, for activities coordinated and conducted by the Marine Mammal Health and Stranding Response Program (MMHSRP).

Necessary Data and Information:

1. NMFS is announcing the availability of a draft Programmatic Environmental Impact Statement (PEIS) for the MMHSRP. Some activities of the MMHSRP are conducted under a permit issued under the Marine Mammal Protection Act (MMPA) (16 U.S.C. 1361-1421) and Section 10(a)(1)(A) of the Endangered Species Act (ESA) (16 U.S.C. 1531-1544) by the Permits, Conservation, and Education Division of the NMFS Office of Protected Resources. The current ESA/MMPA permit expires on June 30, 2007. A National Environmental Policy Act (NEPA) analysis of the current and future activities covered under the permit must be completed prior to the issuance of a new permit. The potential impacts of the permitted activities as well as the day-to-day operations of the MMHSRP are analyzed in the draft PEIS. Day-to-day operations include the coordination and oversight of the National Marine Mammal Stranding and Disentanglement Networks, the National Marine Mammal Tissue Bank, the Working Group on Unusual Marine Mammal Mortality Events, and the John H. Prescott Marine Mammal Rescue Assistance Grant Program.

NMFS has also developed several policy documents that are collectively named the *Policies and Best Practices for Marine Mammal Stranding Response, Rehabilitation and Release.* These documents are currently issued on an interim basis, and the MMHSRP is proposing to issue them as final guidance after the NEPA analysis is concluded. The PEIS is intended to satisfy the requirements of NEPA and implementing regulations for all pertinent agency actions.

- 2. Under Texas' Natural Resource Code, Section 33.053, the Texas Coastal Management Program (CMP) includes a procedure for "determining the consistency of a federal action or activity with the goals and policies of the coastal management program." The PEIS will assess the impacts of the proposed alternatives on coastal resources in the context of the goals and policies detailed in the Texas Coastal Management Program Final EIS. These goals and policies are enforceable under Texas Administrative Code (TAC), Title 31, Chapter 501.
- 3. Informal consultation has been initiated with NMFS Office of Protected Resources and the U.S. Fish and Wildlife Service to explore potential impacts to species protected under the ESA and the MMPA. A permit application for the MMHSRP activities involving ESA and MMPA species is currently being evaluated by the NMFS Office of Protected Resources Permits, Conservation and Education Division.

However, at this time, no significant impacts on Texas' coastal resources are anticipated. The preferred alternatives, with mitigation, are consistent with the policies enumerated in 31 TAC §501.20.

Based upon the preceding information, data and analysis, NMFS finds that the MMHSRP is consistent to the maximum extent practicable with the enforceable policies of the Texas Coastal Management Program. The Texas Coastal Management Program has 60 days (plus any appropriate extension under 15 CFR 930.41(b)) from the receipt of this letter and accompanying information in which to concur with or object to the NMFS Consistency Determination. Concurrence will be presumed if the State's response is not received by NMFS on the 60th day from receipt of this Determination.

NATIONAL MARINE FISHERIES SERVICE COASTAL ZONE MANAGEMENT ACT CONSISTENCY DETERMINATION

This document provides the Virginia Department of Environmental Quality, Office of Environmental Impact Review with the National Marine Fisheries Service (NMFS) Consistency Determination under the Coastal Zone Management Act (CZMA) (16 U.S.C. 1451 et seq.) and 15 CFR Part 930, subpart C, for activities coordinated and conducted under the Marine Mammal Health and Stranding Response Program (MMHSRP).

Necessary Data and Information:

1. NMFS is announcing the availability of a draft Programmatic Environmental Impact Statement (PEIS) for the MMHSRP. Some activities of the MMHSRP are conducted under a permit issued under the Marine Mammal Protection Act (MMPA) (16 U.S.C. 1361-1421) and Section 10(a)(1)(A) of the Endangered Species Act (ESA) (16 U.S.C. 1531-1544) by the Permits, Conservation, and Education Division of the NMFS Office of Protected Resources. The current ESA/MMPA permit expires on June 30, 2007. A National Environmental Policy Act (NEPA) analysis of the current and future activities covered under the permit must be completed prior to the issuance of a new permit. The potential impacts of the permitted activities as well as the day-to-day operations of the MMHSRP are analyzed in the draft PEIS. Day-to-day operations include the coordination and oversight of the National Marine Mammal Stranding and Disentanglement Networks, the National Marine Mammal Tissue Bank, the Working Group on Unusual Marine Mammal Mortality Events, and the John H. Prescott Marine Mammal Rescue Assistance Grant Program.

NMFS has also developed several policy documents that are collectively named the *Policies and Best Practices for Marine Mammal Stranding Response, Rehabilitation and Release.* These documents are currently issued on an interim basis, and the MMHSRP is proposing to issue them as final guidance after the NEPA analysis is concluded. The PEIS is intended to satisfy the requirements of NEPA and implementing regulations for all pertinent agency actions.

- 2. Under the Code of Virginia, Title 10, Chapter 1, Section 1183, the Department of Environmental Quality has the authority to "coordinate state reviews with federal agencies on environmental issues, such as environmental impact statements." Under Executive Order Thirty-Three, this authority extends to ensuring that federal programs and activities are carried out in a manner that is consistent with the federally-approved Virginia Coastal Management Program. The PEIS will assess the impacts of the proposed alternatives on coastal resources.
- 3. Informal consultation has been initiated with NMFS Office of Protected Resources and the U.S. Fish and Wildlife Service to explore potential impacts to species protected under the ESA and MMPA. A permit application for the MMHSRP activities involving ESA and MMPA species is currently being evaluated by the NMFS Office of Protected Resources Permits, Conservation and Education Division.

However, at this time, no significant impacts on Virginia's coastal resources are anticipated. The preferred alternatives, with mitigation, are consistent with policies regarding wetlands, dunes, coastal lands, and historical sites. Based upon the preceding information, data and analysis, NMFS finds that the MMHSRP is consistent to the maximum extent practicable with the enforceable policies of the Virginia Coastal Resources Management Program. The Virginia Coastal Management Program has 60 days (plus any appropriate extension under 15 CFR

930.41(b)) from the receipt of this letter and accompanying information in which to concur with or object to the NMFS Consistency Determination. Concurrence will be presumed if the State's response is not received by NMFS on the 60^{th} day from receipt of this Determination.



L. Preston Bryant, Jr. Secretary of Natural Resources DEPARTMENT OF ENVIRONMENTAL QUALITY
Street address: 629 East Main Street, Richmond, Virginia 23219
Mailing address: P.O. Box 1105, Richmond, Virginia 23218
Fax (804) 698-4500 TDD (804) 698-4021
www.deg.virginia.gov

David K. Paylor Director

(804) 698-4000 1-800-592-5482

May 1, 2007

Mr. David Cottingham
Chief, Marine Mammal and Sea Turtle Conservation Division
Office of Protected Resources
National Marine Fisheries Service
1315 East-West Highway
Room 13635
Silver Spring, Maryland 20910

RE: Marine Mammal Health and Stranding Response Program, Federal Consistency Determination and Draft Programmatic Environmental Impact Statement DEQ-07-043F

Dear Mr. Cottingham:

The Commonwealth of Virginia has completed its review of the above-listed Draft Programmatic Environmental Impact Statement (Draft PEIS) and federal consistency determination. The Department of Environmental Quality ("DEQ") is responsible for coordinating Virginia's review of federal environmental documents prepared pursuant to the National Environmental Policy Act ("NEPA") and responding to appropriate federal officials on behalf of the Commonwealth. DEQ is also responsible for coordinating Virginia's review of federal consistency determinations submitted pursuant to the Coastal Zone Management Act and providing the state's response to same. The following state agencies and regional planning district commission joined in this review:

Department of Environmental Quality
Department of Game and Inland Fisheries
Department of Conservation and Recreation
Marine Resources Commission
Hampton Roads Planning District Commission.

In addition, the Virginia Institute of Marine Science and the Accomack-Northampton Planning District Commission were invited to comment.

Description of Action

The National Marine Fisheries Service (NMFS) was charged by a 1992 amendment to the Marine Mammal Protection Act of 1972 to develop a marine mammal health and stranding response program aimed at facilitating the exchange of data on the health of marine mammals in the wild, correlating that health with available data on environmental and other conditions, and coordinating effective responses to unusual mortality events. In pursuit of these goals, NMFS proposes a program of four components:

- a) Issuance of a Policies and Best Practices guidance document;
- b) Issuance of a new 5-year permit under the Endangered Species Act and the Marine Mammal Protection Act to the program, covering anticipated future activities including disentangling, monitoring, and import and export of tissue samples:
- c) Continuation of current operations, including response, rehabilitation, release, and research; and
- d) Continuation of the Prescott Grant program, which provides funding to standing network members (including, in Virginia, the Virginia Institute of Marine Science and the Virginia Aquarium and Marine Science Center).

(Draft PEIS, pages ES-1 and ES-2, section ES.1.)

The Draft PEIS considers a number of alternative ways to address each of the six topics addressed by the program. The topics are:

- Stranding agreements and response
- Carcass disposal
- Rehabilitation activities
- Release activities
- Disentanglement
- Bio-monitoring and research activities

(Draft PEIS, pages ES-3 and ES-4; see also Chapter 2.)

Federal consistency determinations for coastal states, including Virginia, appear within Appendix B, "Agency Coordination and Consultation" in Volume 2 of the Draft PEIS.

Environmental Impacts and Mitigation

1. Waste Management. By assuming control of the carcass of a marine mammal, the marine mammal stranding teams may be subject to the

requirement to properly manage the carcass under the <u>Virginia Solid Waste Management Regulations</u>. These require the disposal of animal remains at a permitted solid waste management facility. DEQ recognizes, however, that movement of large carcasses to a permitted waste facility would be difficult, expensive, and possibly more destructive to the coastal environment than burial in place. Moreover, leaving the carcass to naturally decompose would also have multiple negative effects.

2. Wildlife Resources. The Department of Game and Inland Fisheries, as the Commonwealth's wildlife and freshwater fish management agency, exercises enforcement and regulatory jurisdiction over wildlife and freshwater fish, including state or federally listed endangered or threatened species, but excluding listed insects. The Department (hereinafter "DGIF") is a consulting agency under the U.S. Fish and Wildlife Coordination Act (16 U.S.C. sections 661 et seq.), and provides environmental analysis of projects or permit applications coordinated through the Department of Environmental Quality and several other state and federal agencies. DGIF determines likely impacts upon fish and wildlife resources and habitat, and recommends appropriate measures to avoid, reduce, or compensate for those impacts.

According to the Department of Game and Inland Fisheries (DGIF), the preferred alternatives appear reasonable.

- (a) Rehabilitation Activities. The Draft PEIS places considerable emphasis on rehabilitation activities. It should be noted that marine mammals are notoriously difficult to maintain in captivity; success in their treatment, rehabilitation, and release requires considerable staff and resources. Moreover, treating and releasing animals that are compromised, or otherwise genetically unfit to survive (e.g., a starving pinniped full of worms) without human intervention, may not be in the best interests of the population at large. NMFS's program should include criteria that clearly identify high-priority species (such as threatened or endangered species, or species of high conservation concern) that quality for some measures of human intervention. The criteria should also address the sources of debilitation that are appropriate to treat (i.e., human-induced versus natural).
- (b) Marine Mammal Carcass Disposal. The Draft EIS recommends the transport of all chemically euthanized carcasses off site (page 2-5, section 2.1.2.2). The premise behind this recommendation (Draft EIS, page 2-4, section 2.1.2.1) is valid, and in most cases the recommendation can be followed. However, in cases involving large whales or mass strandings, removal to off-site locations may not be feasible. Allowances should be made, therefore, for on-site

Mr. David Cottingham Page 4

disposal when it becomes logistically impossible to remove chemically euthanized animal carcasses from the beach.

3. Regional Comments. The Hampton Roads Planning District Commission, which represents the Virginia localities south of Hampton Roads, indicates that the proposed action is generally consistent with local and regional plans and policies.

Federal Consistency under the Coastal Zone Management Act

Pursuant to the Coastal Zone Management Act of 1972, as amended, federal activities located inside or outside of Virginia's designated coastal management area that can have reasonably foreseeable effects on coastal resources or coastal uses must, to the maximum extent practicable, be implemented in a manner consistent with the Virginia Coastal Resources Management Program (VCP). The VCP consists of a network of programs administered by several agencies. The DEQ coordinates the review of federal consistency determinations with agencies administering the Enforceable and Advisory Policies of the VCP.

DEQ published a public notice of this review from March 26, 2007 through April 19, 2007. No comments were received from the public.

Based on the information submitted and the comments of reviewing agencies, we concur that the proposed program elements are consistent with the Virginia Coastal Resources Management Program, provided that NMFS complies with all applicable requirements, and that no effort is made to dispose of carcasses in wetlands (see item 3, below).

- 1. Fisheries Management. The Department of Game and Inland Fisheries finds that implementation of the program is likely to have beneficial impacts on wildlife resources. The program will not adversely affect threatened, endangered, or critical wildlife resources under the Department's jurisdiction. The Department finds the program to be consistent with the fisheries management enforceable policy of the Virginia Coastal Resources Management Program.
- 2. Subaqueous Lands Management. The Marine Resources Commission requires a permit for any activities that encroach upon, or over, or take materials from the beds of the bays, ocean, rivers, streams, and creeks which are the property of the Commonwealth. If any such activities are contemplated, application for and issuance of a permit from the Commission will ensure that the

permitted activity is consistent with the subaqueous lands management enforceable policy of the Virginia Coastal Resources Management Program.

3. Wetlands Management. As DEQ's Tidewater Office and its Virginia Water Protection Permit Program Office indicate, any carcass disposal activities involving excavation in wetlands would be regulated under state law. Because of the time frame of the wetland permitting process (120 days from a complete application to permit issuance), it is unrealistic to expect that such activity could be appropriately permitted. For this reason, any land-based carcass disposal should be undertaken outside of wetland areas.

If wetland areas were to be proposed for use in this regard, a Virginia Water Protection Permit (VWPP) would be required for excavation or any other impacts in wetlands. VWPP regulations allow wetland impacts to be permitted only if the proposal is the least environmentally damaging practicable alternative. In this case, it appears that there may be alternatives to wetland disposal that are more practicable and less damaging to wetlands:

- disposal on-site at the beach;
- offshore disposal; or
- · disposal at an approved solid waste facility

For these reasons, it would be difficult to obtain a VWP permit for this activity.

- 4. Coastal Lands Management. According to the Department of Conservation and Recreation's Division of Chesapeake Bay Local Assistance (Division), which administers the Chesapeake Bay Preservation Act (*Virginia* Code sections 10-1-2100 et seq.), addressing the stranding of marine mammals is assumed to be an emergency situation requiring temporary land disturbance. This particular activity is neither allowed nor disallowed in Chesapeake Bay Preservation Areas (Resource Protection Areas and Resource Management Areas). However, should it be required, any land-disturbing activity should be minimized, and access through the Chesapeake Bay Preservation Areas should be restricted to one point. Some explanation follows (Baird/Ellis, 4/30/07).
- (a) Definitions. The Chesapeake Bay Preservation Act and the Chesapeake Bay Preservation Area Designation and Management Regulations implementing the Act (9 VAC 10-20-10 et seq.) set out a state and local government program defining two types of Chesapeake Bay Preservation Areas and setting out requirements for activities in each of them. The more restrictive designation, "Resource Protection Areas," is likely to apply to shorelines where stranding or proposed disposal might take place. Resource Protection Areas (RPAs), as defined in the Regulations (9 VAC 10-20-40) include the following:

Mr. David Cottingham Page 6

- tidal wetlands;
- non-tidal wetlands connected by surface flow and contiguous to tidal wetlands or water bodies with perennial flow;
- tidal shores: and
- a 100-foot buffer adjacent to and landward of the aforementioned features, and along both sides of any water body with perennial flow.
- (b) General Performance Criteria. Resource Management Areas (the less restrictive, locally defined designation) and Resource Protection Areas are subject to general performance criteria, which include the following (see 9 VAC 10-20-120):
 - minimizing land disturbance;
 - preserving indigenous vegetation;
 - · minimizing impervious surfaces;
 - · controlling stormwater runoff quality; and
 - developing Erosion and Sediment Control Plans for land disturbances greater than or equal to 2,500 square feet.

Regulatory and Coordination Needs

- 1. Subaqueous Lands Management. Any program activities affecting state-owned subaqueous lands may require a permit from the Marine Resources Commission. Questions on applicability and fulfillment of this requirement may be directed to the Commission (George Badger, telephone (757) 247-2200).
- 2. Marine Mammal Conservation. NMFS is encouraged to consult with the Department of Game and Inland Fisheries (Ruth Boettcher, telephone (757) 787-5911) as it implements proposed management actions.
- 3. Local Coordination. NMFS is encouraged to contact appropriate local authorities in implementing proposed management actions.

Thank you for the opportunity to review this Draft PEIS and federal consistency determination. If you have questions, please feel free to call

Mr. David Cottingham Page 7

me (telephone (804) 698-4325) or Charles Ellis of this Office (telephone (804) 698-4488).

Sincerely,

Ellie L. Irons

Program Manager

Office of Environmental Impact Review

Enclosures

cc: Andrew K. Zadnik, DGIF
Ruth Boettcher, DGIF
Michelle R. Hollis, DEQ-TRO
Michelle Henicheck, DEQ-VWP
George H. Badger III, MRC
David L. O'Brien, VIMS
Alice R. T. Baird, DCR-DCBLA
Arthur L. Collins, Hampton Roads PDC
Paul F. Berge, Accomack-Northampton PDC



Ellis, Charles

From:

Zadnik, Andrew (DGIF)

Sent:

Thursday, March 22, 2007 2:57 PM

To:

Ellis, Charles; Ruth Boettcher

Cc:

ProjectReview (E-mail); ProjectReview@dgif.virginia.gov

Subject:

07-043F ESS 21907 Marine Mammal Health and Stranding ResponseProgram

This project involves activities associated with the National Marine Fisheries Service's Marine Mammal Health and Stranding Response Program. The proposed actions include:

- 1. Issuance of the Policies and Best Practices for Marine Mammal Stranding Response, Rehabilitation, and Release as final guidance.
- 2. Issuance of a new Endangered Species Act (ESA)/MMPA permit to the MMHSRP. The new permit would include current and future response activities for endangered species, disentanglement activities, biomonitoring projects, and import and export of marine mammal tissue samples.
- 3. Continuation of current MMHSRP operations, including response, rehabilitation, release, and research activities, with renewal and authorization of Stranding Agreements (SAs) and Scientific Research Authorizations and other NMFS activities.
- 4. Continuation of the Prescott Grant Program, which provides funding to stranding network members. The two network members in Virginia are the Virginia Aquarium and Marine Science Center and the Virginia Institute of Marine Science, College of William and Mary.

We do not anticipate a significant adverse impact upon threatened, endangered, or critical wildlife resources under our jurisdiction to occur due to this project. Implementation of the preferred alternatives should result in overall beneficial impacts upon wildlife resources. To assist in implementing the proposed actions, we recommend that the NMFS coordinate with the primary VDGIF biologist responsible for marine mammal conservation, Ruth Boettcher (757-787-5911).

We find this project consistent with the Fisheries Section of the Virginia Coastal Resources Management Program.

Thank you,

Andrew Zadnik

Ruth,

If you have any questions or comments about this, please let me and/or Charlie know by April 19. NMFS is interested in any comments we might have regarding the sorts of activities in response to stranded marine mammals or disease outbreaks should be conducted nationwide, how the national stranding network should be organized at the local, state, regional, ecosystem, and national levels, and what the minimum qualifications should be for an individual or group to become a Stranding Agreement holder.

Sorry I went ahead and sent comments to DEQ, but I will be going on 2 weeks of paternity leave starting any day now, and I want to make sure our comments get to DEQ.

Thanks Andy

Andrew K. Zadnik Environmental Services Section Biologist Department of Game and Inland Fisheries 4010 West Broad Street Richmond, VA 23230

Comments on NMFS Marine mammal Health and Stranding Response Program EIS Ruth Boettcher, VDGIF 4/16/07

Overall, the preferred alternatives outlined in the document are reasonable and prudent and I agree with all of them in the context of this EIS. However, I do have some concern over the considerable emphasis that is place on rehabilitation activities. Marine mammals are notoriously difficult to maintain in captivity and require considerable staff and resources to successfully treat, rehabilitate and release. Moreover, treating and releasing animals that are compromised or otherwise genetically unfit to survive (e.g., a starving pinniped full of worms) without human intervention, may not be in the best interest of the population at large. The plan should include criteria that clearly identify high priority species (e.g., T/E species or species of high conservation concern) that qualify for some measure of human intervention and the sources of debilitation which are appropriate to treat (e.g., human-induced versus natural).

I also have a minor concern regarding the preferred alternative under Marine Mammal Carcass Disposal (2.1.2.2) which recommends the transport of all chemically euthanized carcasses off site. The premise behind this recommendation is valid and in most cases can be followed. However, cases involving large whales or mass strandings, this may not be feasible. As such, allowances should be made for on site disposal when it becomes logistically impossible to remove chemically euthanized animals carcasses from the beach.

Ellis, Charles

From: Henicheck, Michelle

Sent: Friday, April 13, 2007 4:06 PM

To: Ellis, Charles
Cc: Davis, David

Subject: Marine Mammal Health and Stranding Response Program

Charlie,

I have reviewed the documents provided to me today regarding the above referenced program. Central Office concurs with the Tidewater comments regarding disposal of the dead marine life. DEQ would require a VWP permit for excavation in, or other impacts to wetlands to dispose of marine life. VWPP Program regulations allow wetland impacts to be permitted only if the proposal is the least environmentally damaging, practicable alternative. It appears that other, more practicable alternatives may exist that would not impact wetlands, such as disposal on-site at the beach, off-shore disposal, or disposal at an approved solid waste facility, therefore, it may be extremely difficult to obtain a VWP permit. In addition, an individual VWP permit has a 120-day processing time and would not meet the time constraints that appear to be needed for disposal of a decomposing carcass.

Michelle Henicheck, PWS Dept. of Environmental Quality Environmental Specialist II Phone: 804-698-4007

Fax: 804-698-4347

mmhenicheck@deq.virginia.gov

*NEW mailing address:

P.O. Box 1105

Richmond, VA 23218



DEPARTMENT OF ENVIRONMENTAL QUALITY TIDEWATER REGIONAL OFFICE ENVIRONMENTAL IMPACT REVIEW COMMENTS

April 4, 2007

PROJECT NUMBER:

07-043F

PROJECT TITLE:

Marine Mammal Health and Stranding Response Program

As Requested, TRO staff has reviewed the supplied information and has the following comments:

Petroleum Storage Tank Cleanups:

No objections or concerns.

Petroleum Storage Tank Compliance/Inspections:

No objections or concerns.

Virginia Water Protection Permit Program (VWPP):

We have reviewed this document from our programmatic perspective and note that the location and methods of disposal will be based on the facts surrounding unpredictable individual stranding events. Any carcass disposal activities that would involve excavation in wetlands would be regulated under state law. Given the time constraints associated with the permit process (120 days from a complete application), it is unrealistic to expect that such activity could be appropriately permitted. As such, any land based carcass disposal should be undertaken outside of wetland areas.

Air Permit Program:

No comments.

Water Permit Program:

The TRO Water Permit Section has no comment on the document content as there is no activity described here that requires a water permit or is impacted by DEQ water pollution regulations to the best of my knowledge. However, it may be important to note that in general this project extends beyond the Tidewater region and may best be reviewed on a programmatic basis by personnel within the Central Office.

Waste Permit Program:

By assuming control of the carcass, the marine mammal stranding teams may be subject to the requirement to properly manage the carcass in accordance with the Virginia Solid Waste Management Regulations (VSWMR). Currently, the VSWMR requires the disposal of animal remains at a permitted solid waste management facility. However, it is realized that the movement of the large carcasses to a permitted facility would be difficult, expensive, and possibly more destructive to the coastal environment than burial in place and that leaving the carcass to naturally decompose would also have multiple negative effects. Because the proposal extends beyond the boundaries of the Tidewater Region and a possible variance may be required to continue to bury the carcasses on site it is recommended further discussions be conducted with DEQ staff at both the region and central office concerning the management and disposal of the carcasses.



DEPARTMENT OF ENVIRONMENTAL QUALITY TIDEWATER REGIONAL OFFICE ENVIRONMENTAL IMPACT REVIEW COMMENTS

April 4, 2007

PROJECT NUMBER: 07-043F

PROJECT TITLE: Marine Mammal Health and Stranding Response Program

The staff from the Tidewater Regional Office thanks you for the opportunity to provide comments.

Sincerely,

Michelle R. Hollis

Environmental Specialist 5636 Southern Blvd.

Malk R. Holls

VA Beach, VA 23462

(757) 518-2146

(757) 518-2009 Fax

mrhollis@deq.virginia.gov



COMMONWEALTH of VIRGINIA

L. Preston Bryant, Jr. Secretary of Natural Resources

Marine Resources Commission

Steven G. Bowman Commissioner

2600 Washington Avenue Third Floor Newport News, Virginia 23607

March 23, 2007

Mr. Charles H. Ellis III c/o Department. Of Environmental Quality Office of the Environmental Impact Review 629 East Main Street, Sixth Floor Richmond, Virginia 23219

Re: 07-043F, "Marine Mammal Health Program"

Dear Mr. Ellis:

You have inquired regarding the permitting requirements for Developing the Marine Mammal Health & Standing Response Program. The goal is to promote sound stewardship and improve the effectiveness of the National System.

The Marine Resources Commission requires a permit for any activities that encroach upon or over, or take use of materials from the beds of the bays, ocean, rivers and streams, or creeks, which are the property of the Commonwealth.

If I may be of further assistance, please do not hesitate to contact me at (757) 414-0710.

George H. Badger, III Environmental Engineer



PAUL D. FRAIM, CHAIRMAN - BRUCE C. GOODSON, VICE CHAIRMAN - JAMES O. McREYNOLDS, TREASURER
ARTHUR L. COLLINS, EXECUTIVE DIRECTOR/SECRETARY

RECEIVED

APR 2 200

DEQ-Office of Environmental Impact Review

CHESAPEAKE

Rebecca C.W. Adams, Council Member Amar Dwarkanath, Deputy City Manager Clifton E. Hayes, Council Member Anne F. Odell, Acting City Manager Ella P. Ward, Council Member

FRANKLIN

Joseph J. Scislowicz, Council Member Rowland L. Taylor, City Manager

GLOUCESTER COUNTY

John J. Adams, Sr., Board Member Williams H. Whitley, County Administrator

HAMPTON

Randall A. Gilliland, Vice Mayor Ross A. Kearney, II, Mayor Jesse T. Wallace, Jr., City Manager

ISLE OF WIGHT COUNTY

W. Douglas Caskey, County Administrator Stan D. Clark, Vice Chairman

JAMES CITY COUNTY

Bruce C. Goodson, Chairman Sanford B. Wanner, County Administrator

NEWPORT NEWS

Charles C. Allen, *Vice Mayor*Joe S. Frank, *Mayor*Randy W. Hildebrandt, *City Manager*

NORFOLK

Anthony L. Burfoot, Vice Mayor Paul D. Fraim, Mayor Dr. Theresa W. Whibley, Council Member Regina V.K. Williams, City Manager Barclay C. Winn, Council Member

POQUOSON

Charles W. Burgess, Jr., City Manager Gordon C. Helsel, Jr., Mayor

PORTSMOUTH

James B. Oliver, Jr., City Manager Douglas L. Smith, Council Member

SOUTHAMPTON COUNTY

Anita T. Felts, *Board Member* Michael W. Johnson, *County Administrator*

SUFFOLK

Linda T. Johnson, Mayor James G. Vacalis, City Manager

SURRY COUNTY

yrone W. Franklin, County Administrator Judy S. Lyttle, Board Member

VIRGINIA BEACH

Harry E. Diezel, Council Member Robert M. Dyer, Council Member Barbara M. Henley, Council Member Louis R. Jones, Vice Mayor Meyera E. Oberndorf, Mayor James K. Spore, City Manager John E. Uhrin, Council Member

WILLIAMSBURG

Jackson C. Tuttle, II, City Manager Jeanne Zeidler, Mayor

YORK COUNTY

Mr. Charles H. Ellis III
Department of Environmental Quality

Office of Environmental Impact Review 629 West Main Street, Sixth Floor Richmond, VA 23219

10011110110, 171 20210

Re: Marine Mammal Health and Stranding Response Program

#07-043F (ENV:GEN)

Dear Mr. Ellis:

April 19, 2007

Pursuant to your request of March 14, 2007, the staff of the Hampton Roads Planning District Commission has reviewed the Draft Programmatic Environmental Impact Statement and Consistency Determination for the Marine Mammal Health and Stranding Response Program.

Based on this review, the proposal is generally consistent with local and regional plans and policies.

We appreciate the opportunity to review this project. If you have any questions, please do not hesitate to call.

Sincerely,

Arthur L. Collins

Executive Director/Secretary

MLJ/kg



NATIONAL MARINE FISHERIES SERVICE COASTAL ZONE MANAGEMENT ACT CONSISTENCY DETERMINATION

This document provides the Washington Department of Ecology, Coastal Management Program with the National Marine Fisheries Service (NMFS) Consistency Determination under the Coastal Zone Management Act (CZMA) (16 U.S.C. 1451 et seq.) and 15 CFR Part 930, subpart C, for activities coordinated and conducted by the Marine Mammal Health and Stranding Response Program (MMHSRP).

Necessary Data and Information:

1. NMFS is announcing the availability of a draft Programmatic Environmental Impact Statement (PEIS) for the MMHSRP. Some activities of the MMHSRP are conducted under a permit issued under the Marine Mammal Protection Act (MMPA) (16 U.S.C. 1361-1421) and Section 10(a)(1)(A) of the Endangered Species Act (ESA) (16 U.S.C. 1531-1544) by the Permits, Conservation, and Education Division of the NMFS Office of Protected Resources. The current ESA/MMPA permit expires on June 30, 2007. A National Environmental Policy Act (NEPA) analysis of the current and future activities covered under the permit must be completed prior to the issuance of a new permit. The potential impacts of the permitted activities as well as the day-to-day operations of the MMHSRP are analyzed in the draft PEIS. Day-to-day operations include the coordination and oversight of the National Marine Mammal Stranding and Disentanglement Networks, the National Marine Mammal Tissue Bank, the Working Group on Unusual Marine Mammal Mortality Events, and the John H. Prescott Marine Mammal Rescue Assistance Grant Program.

NMFS has also developed several policy documents that are collectively named the *Policies and Best Practices for Marine Mammal Stranding Response, Rehabilitation and Release.* These documents are currently issued on an interim basis, and the MMHSRP is proposing to issue them as final guidance after the NEPA analysis is concluded. The PEIS is intended to satisfy the requirements of NEPA and implementing regulations for all pertinent agency actions.

- 2. Under Washington Administrative Code, Title 173, Chapter 27, Section 060, "Direct federal actions and projects (within the coastal counties) shall be consistent to the maximum extent practicable with the approved Washington state coastal zone management program." The PEIS will assess the impacts of the proposed alternatives on coastal resources in the context of the Washington Coastal Program's enforceable policies, including the Shoreline Management Act (Chapter 90.58 Revised Code of Washington [RCW]) and Ocean Resources Management Act (Chapter 43.143 RCW)
- 3. Informal consultation has been initiated with NMFS Office of Protected Resources and the U.S. Fish and Wildlife Service to explore potential impacts to species protected under the ESA and the MMPA. A permit application for the MMHSRP activities involving ESA and MMPA species is currently being evaluated by the NMFS Office of Protected Resources Permits, Conservation and Education Division.

However, at this time, no significant impacts on Washington's coastal resources are anticipated. The preferred alternatives, with mitigation, are consistent with the Shoreline Management Act, the Ocean Resources Management Act, and the State Environmental Policy Act (Chapter 43.21C RCW).

Based upon the preceding information, data and analysis, NMFS finds that the MMHSRP is consistent to the maximum extent practicable with the enforceable policies of the Washington Coastal Management Program. The Washington Coastal Management Program has 60 days (plus any appropriate extension under 15 CFR 930.41(b)) from the receipt of this letter and accompanying information in which to concur with or object to the NMFS Consistency Determination. Concurrence will be presumed if the State's response is not received by NMFS on the 60th day from receipt of this Determination.

Connecticut Commission on Culture & Tourism



March 16, 2007

Historic Preservation & Museum Division

Mr. David Cottingham
Marine Mammal and Sea Turtle Conservation Division
Office of Protected Resources, National Marine Fisheries Service
National Oceanic and Atmospheric Administration
1315 East-West Highway
Silver Spring, MD 20910

59 South Prospect Street Hartford, Connecticut 06106

(v) 860.566.3005 (f) 860.566.5078

Subject: Marine Mammal Health and Stranding Response Program

Dear Mr. Cottingham:

The State Historic Preservation Office has reviewed the *Draft Programmatic Environmental Impact Statement for the Marine Mammal Health and Strading Response Program* prepared by the National Oceanic and Atmospheric Administration, National Marine Fisheries Service, Office of Protected Resources. This office expects that the proposed actions will have <u>no</u> adverse effect on Connecticut's coastal and maritime heritage. This comment is conditional upon our understanding that the National Oceanic and Atmospheric Administration shall consult with our professional staff with respect to actual field implementation of appropriate case-by-case actions.

This office appreciates the opportunity to have reviewed and commented upon the proposed undertaking.

This comment is provided in accordance with the National Historic Preservation Act and the Connecticut Environmental Policy Act.

For further information, please contact Dr. David A. Poirier, Staff Archaeologist.

Sincerely,

Karen Senich

Deputy State Historic Preservation Officer





FLORIDA DEPARTMENT OF STATE

Kurt S. Browning

Secretary of State
DIVISION OF HISTORICAL RESOURCES

May 4, 2007

Mr. David Cottingham National Marine Fisheries Service National Oceanic and Atmospheric Administration 1315 East-West Highway Silver Spring, MD 20910

RE DHR Project File No: 2007-2045/Received by DHR: March 12, 2007
National Oceanic and Atmospheric Administration (NOAA)
Draft Programmatic Environmental Impact Statement for the Marine Mammal Health and Stranding Response Program
All Florida

Dear Mr. Cottingham:

This office received and reviewed the above referenced Environmental Impact Statement in accordance with Section 106 of the National Historic Preservation Act of 1966, as amended and 36 CFR Part 800: Protection of Historic Properties and the National Environmental Policy Act of 1969, as amended. The State Historic Preservation Officer is to advise Federal agencies as they identify historic properties (listed or eligible for listing in the National Register of Historic Places), assess effects upon them, and consider alternatives to avoid or minimize adverse effects.

This submission was well designed. Based on the information provided, this office concurs with NOAA that the above referenced federal plan (or action) will have only a minor adverse impact on historic properties. As a result, NOAA needs to make contingency plans in the case of fortuitous finds or unexpected discoveries during ground disturbing activities on the particular property. If prehistoric or historic artifacts, such as pottery or ceramics, projectile points, dugout canoes, metal implements, historic building materials, or any other physical remains that could be associated with early Native American, early European, or American settlement are encountered at any time within the project site area, the applicant shall contact the Florida Department of State, Division of Historical Resources, Review and Compliance Section at (850) 245-6333 once rescue or carcass removal activities are finished. Non emergency project activities shall not resume without verbal and/or written authorization. In the event that unmarked human remains are encountered during permitted activities, all work shall stop immediately and the proper authorities notified in accordance with Section 872.05, *Florida Statutes*.

500 S. Bronough Street • Tallahassee, FL 32399-0250 • http://www.flheritage.com

☐ Director's Office (850) 245-6300 • FAX: 245-6436

☐ Archaeological Research (850) 245-6444 • FAX: 245-6452

☑ Historic Preservation (850) 245-6333 • FAX: 245-6437

☐ Historical Museums (850) 245-6400 • FAX: 245-6433

☐ Southeast Regional Office (561) 416-2115 • FAX: 416-2149

☐ Northeast Regional Office (904) 825-5045 • FAX: 825-5044

☐ Central Florida Regional Office (813) 272-3843 • FAX: 272-2340

Mr. Cottingham May 4, 2007 Page 2

If you have any questions, please contact James Toner, Historic Sites Specialist, by electronic mail at jetoner@dos.state.fl.us, or at 850-245-6333.

Sincerely,

Frederick P. Gaske, Director, and State Historic Preservation Officer

from P. Garla





April 3, 2007

Mr. David Cottingham, Chief
Marine Mammal and Sea Turtle Conservation Division
Office of Protected Resources
National Marine Fisheries Service
National Oceanic
and Atmospheric Administration
3115 East-West Highway
Silver Spring, Maryland 20910

SHPO: 03-19-07-03 NATIONAL OCEANIC AND ATMOSPHERIC ADMINISTRATION DRAFT PROGRAMMATIC ENVIRONMENTAL IMPACT STATEMENT FOR THE MARINE MAMMAL HEALTH AND STRANDING RESPONSE PROGRAM, ISLANDWIDE, PUERTO RICO

Dear Mr. Cottingham:

Our Office received correspondence on March19, 2007 regarding the above referenced project. We have reviewed the Draft Programmatic Environmental Impact Statement for the Marine Mammal Health and Stranding Response Program. We concur with the coordination procedures presented in chapter 5.4 of the Draft EIS.

If you have any questions, please contact Miguel Bonini at (787) 721-3737 or mbonini@prshpo.gobierno.pr.

Sincerely

Aida Belen Rivera Ruiz, Archaeologist State Historic Preservation Officer

ABR/KG/MB/img




NATIONAL TEMPLATE

MARINE MAMMAL STRANDING AGREEMENT BETWEEN

NATIONAL MARINE FISHERIES SERVICE OF THE NATIONAL OCEANIC AND ATMOSPHERIC ADMINISTRATION DEPARTMENT OF COMMERCE

AND

[Stranding Network Organization]



Prepared by Janet E. Whaley, DVM Office of Protected Resources 1315 East-West Highway Silver Spring, MD 20910 February 2009

Shaded denotes reserved text at the discretion of the NMFS Regional Administrator

Articles III, IV, V, and VI are reserved and issued at the discretion of the NMFS Regional Administrator.

Table of Contents

ARTICLE I – General Provisions	3
ARTICLE II- Purpose and General Responsibilities	5
ARTICLE III- Dead Animal Response	11
ARTICLE IV- Live Animal Response: First Response	14
ARTICLE V- Live Animal Response: Rehabilitation and Final Disposition	19
ARTICLE VI- Participant's Authorized Personnel	25
ARTICLE VII- Rights of States and Local Governments	27
ARTICLE VIII- Effective Dates, Renewal, and Application Procedures	28
ARTICLE IX- Review, Modification, and Termination	30

ARTICLE I General Provisions

A. Authority

- 1. This Marine Mammal Stranding Agreement (hereinafter Agreement) is entered into between the Department of Commerce, National Oceanic and Atmospheric Administration (NOAA), National Marine Fisheries Service (NMFS)[insert Regional Office], and the Stranding Network Participant [insert Stranding Network Organization] (Participant), under the authority of section 112(c) and section 403 of the Marine Mammal Protection Act of 1972 (MMPA), as amended. This Agreement supersedes all pre-existing Stranding Agreements between these parties. An organizational representative with signatory authority (e.g. Executive Director, President, CEO) must sign this Agreement on behalf of the Stranding Network Organization.
- 2. NMFS has been delegated authority by the Department of Commerce to administer the MMPA. To assist in the implementation and administration of the MMPA, the Stranding Network has been established to respond to stranded marine mammals within NMFS' [insert Region] of the United States. The [insert Region] consists of the following coastal states and territories: [List states/territories].

B. Scope

- 1. Under the MMPA, NMFS is responsible for mammals of the **Order Cetacea** and the **Order Pinnipedia** other than walruses (hereinafter marine mammals).
- 2. The geographic response area assigned to Participant consists of the following: [(list response area including primary and secondary geographic response areas as necessary)]. The Participant may assist in stranding response within the Region outside of their assigned response area, if requested by NMFS or by another Participant. Outside the [insert Region], the Participant may assist with stranding response upon request from the appropriate regional NMFS Regional Stranding Coordinator(s).

C. Limitations

- 1. This Agreement creates an authorization for the Participant to take marine mammals, which would be otherwise prohibited by the MMPA. This taking authorization only applies to the Participant and its authorized personnel (see Article VI) for activities that are consistent with this Agreement.
- 2. In particular, this Agreement does <u>not</u> authorize:
 - a. The taking of any marine mammal species listed as endangered or threatened under the Endangered Species Act of 1973 (ESA), as amended. Authorization to

take ESA listed species is provided under an MMPA/ESA Permit No. 932-1489-09, as amended, issued to the NMFS National Marine Mammal Health and Stranding Response Program Coordinator and requires authorization and direction from the NMFS Regional Stranding Coordinator in the event of a stranding involving a threatened or endangered marine mammal.

b. The sale or offer of sale of any marine mammal or marine mammal parts including cells, gametes, or cell cultures.

D. Definitions

All terms used in the Agreement shall be interpreted to have the meaning specified in the MMPA section 3 and section 409 and NMFS implementing regulations 50 CFR 216.3 unless the context or specific language requires otherwise. For ease of reference, those definitions, as well as additional terms and definitions for this Agreement, are provided in Attachment A.

ARTICLE II Purpose and General Responsibilities

- **A. Purpose of Agreement.** NMFS and the Participant enter into this Agreement for the following purposes:
- 1. To provide for rapid response and investigation of stranded marine mammals *[insert* taxa] within the *[insert* Region] in accordance with the purposes and policies of the MMPA.
- 2. To implement Title IV (Marine Mammal Health and Stranding Response Program) of the MMPA:
 - a. to facilitate the collection and dissemination of reference data on the health of marine mammals and health trends of marine mammal populations in the wild;
 - b. to correlate the health of marine mammals and marine mammal populations in the wild with available data on physical, chemical, and biological environmental parameters; and
 - c. to detect and coordinate effective responses to Marine Mammal Unusual Mortality Events (UMEs).
- 3. To specify the activities during which the Participant may take stranded marine mammals [*insert* taxa] or marine mammal parts for the primary purpose of ensuring the appropriate response, [rehabilitation], disposition, and utilization of stranded marine mammals or marine mammal parts under MMPA sections 109(h), 112(c), and 403 and the Agreement.
- 4. To define the nature and extent of services that the Participant will provide NMFS under this Agreement and NMFS' responsibilities to the Participant.
- 5. To specify the requirements for the preparation and maintenance and reporting of records containing scientific data obtained from dead and live stranded marine mammals or parts from dead stranded marine mammals.
- 6. To provide for the timely exchange of information for use by both parties and other network members in furthering the objectives of the MMPA under this Agreement.

B. Joint Responsibilities

NMFS and the Participant will work cooperatively to:

1. Implement Title IV of the MMPA;

- 2. Effectively respond to and investigate the causes and impacts of UMEs;
- 3. Collect the appropriate data for determination of serious injuries and mortalities due to human interactions;
- 4. Collect reference data on marine mammal health and diseases;
- 5. Collect data on the frequency and causes of strandings; and
- 6. Interpret findings and identify health trends and diseases of concern to include emerging, reportable, and zoonotic diseases.

C. NMFS Responsibilities

NMFS Shall:

- 1. Provide the Participant with notice of any changes to laws, regulations, policies and/or guidelines applicable to or promulgated by NMFS that may apply to the Participant's activities. This includes criteria for issuance, renewal and termination of stranding agreements. Notwithstanding this provision, it is the responsibility of the Participant to comply with all laws, regulations, policies and/or guidelines that apply to the Participant's activities.
- 2. Conduct periodic (Reserved annual) compliance reviews of Stranding Agreements as stated in Article IX.
- 3. Provide guidance and assistance regarding investigation of marine mammal unusual mortality events including financial and physical resources (example: NOAA laboratory assistance) and financial resources when available and authorized (in accordance with section 405 of the MMPA UME National Contingency Fund) and in coordination with the Working Group on Marine Mammal Unusual Mortality Events.
- 4. Alert the Participant when NMFS has been notified that there are diseases of concern that are emerging, reportable, and/or zoonotic within the [insert Region].
- 5. Pursuant to criteria established under the MMPA section 407, provide access to the National Marine Mammal Health and Stranding Response Program Database, as developed, and access to marine mammal tissues in the National Marine Mammal Tissue Bank following NMFS data and tissue access procedures and policies.
- 6. As needed and as resources are available, provide specialized marine mammal stranding response and investigation training on a local, regional or national basis.

- 7. Pursuant to MMPA section 402, collect and update periodically and make available to stranding network participants and other qualified scientists, existing information on:
 - a. procedures and practices for rescuing and rehabilitating stranded marine mammals;
 - b. species by species criteria used by the stranding network participants, for determining at what point a marine mammal undergoing rescue and rehabilitation is returnable to the wild based on its ability to survive in the wild and risk to the wild population of marine mammals;
 - c. procedures and practices for collecting, preserving, labeling, and transporting marine mammal tissues for physical, chemical, and biological analyses;
 - d. relevant scientific literature on marine mammal health, disease, and rehabilitation;
 - e. compilation and analyses of strandings by region to monitor species, numbers, conditions, and causes of illness and death in stranded marine mammals; and
 - f. other life history and reference level data, including marine mammal tissue analyses that would allow comparison of the causes of illness and death in stranded marine mammals with physical, chemical, and biological environmental parameters.
- 8. Identify a Stranding Coordinator who will serve as the Participant's primary point of contact for notification, coordination, reporting, and response [and rehabilitation] activities as specified throughout this Agreement. The NMFS Regional Administrator will serve as the Participant's primary point of contact for administration of the Agreement, as well as dispositions and other management activities as specified throughout the Agreement. The NMFS Regional Administrator's designated point of contact for this Agreement is the NMFS Stranding Coordinator; [Regional stranding coordinator or administrator, Regional Office, Protected Resources Division] (see Attachment B for contact information).
- 9. In certain circumstances such as large scale events (e.g. mass stranding, unusual mortality events, live right whale stranding), NMFS may establish a formal Incident Command System (ICS) for response, including the identification of an Incident Commander. Events such as oil spills, NMFS will follow direction from United States Coast Guard (USCG). Opportunities for ICS training can be accessed through the Federal Emergency Management Agency (see http://www.training.fema.gov/EMIWeb/IS/is100.asp), USCG, or NMFS. If necessary, guidance will be provided by NMFS on a case-by-case basis.

- 10. Relay reports of stranded marine mammals (live or dead) within the Participant's geographic range to the Participant and inquire whether the Participant has the capability to respond. If the Participant cannot respond, the Stranding Coordinator may make requests to other regional Stranding Participants to respond.
- 11. Coordinate regional activities to maximize geographic coverage while facilitating appropriate division of responsibilities among regional Participants according to institutional abilities and authorities.
- 12. Respond to the Participant's completed requests for authorizations such as requests for parts authorizations, parts transfers, and release determinations.
- 13. Provide information regarding availability of Prescott Grants and any other relevant NMFS funding opportunities.
- 14. [Reserved {For emergency stranding events (live or dead), provide and maintain a 24-hour stranding hotline number: ### ###-###. NMFS shall also provide and maintain a backup stranding pager number:### ###-###.}]

D. Participant Responsibilities

The Participant shall:

- 1. Comply with laws, regulations, policies and/or guidelines applicable to or promulgated by NMFS that apply to activities under this Agreement; or any Federal, state or municipal laws that pertain to stranding network operations (e.g., municipal water management laws).
- 2. Cooperate with other members of the [*insert* Region] Stranding Network and the National Marine Mammal Stranding Program as well as Federal, state, and local officials and employees in matters supporting the purposes of this Agreement.
- 3. Be subject to the direction of a designated employee (e.g., NMFS Marine Mammal Stranding Coordinator or NMFS Special Agent) representing the NMFS [*insert* Region] Regional Administrator or Office of Law Enforcement with respect to the taking of a stranded marine mammal.
- 4. Manage any and all expenses that the Participant incurs associated with the activities authorized by this Agreement. NMFS does not have funds to reimburse volunteers for expenses incurred in responding to stranding events. However under the marine mammal UME process, funding may be available for costs associated with specific analyses and additional requests in accordance with section 405 of the MMPA UME National Contingency Fund and in coordination with the Working Group on Marine Mammal Unusual Mortality Events. Additionally, competitive funding opportunities for Stranding Network Participants may be available through the Prescott Stranding

Assistance Grant Program (see http://www.nmfs.noaa.gov/pr/health/prescott/).

- 5. Promote human and public safety by taking precautions against injury or disease to any network personnel, volunteers, and the general public when working with live or dead marine mammals.
- 6. Notify [immediately or] within 24 hours the NMFS Stranding Coordinator of learning of any diseases of concern (e.g., emerging, reportable, and/or zoonotic diseases) that are detected and/or confirmed that could be a potential hazard for public health or animal health (NMFS will provide guidance on reportable diseases as it becomes available);
- 7. Transfer of marine mammal parts (50 CFR 216.22 and 216.37):
 - a. Non-diagnostic parts, tissues, cells, gametes, or cell cultures to be used for scientific research, species enhancement, or education shall be transferred only to persons or labs that have received prior written authorization from the NMFS MMPA/ESA scientific research permit or a Regional Authorization. A unique field number assigned by NMFS (e.g., NMFS Registration Number) or the Participant must be marked on or affixed to the marine mammal part or container.
 - b. Diagnostic parts, tissue samples, fluid specimens, parts, or cells may be transferred to labs within the United States for diagnostic use without any additional authorizations.
- 8. Work cooperatively with the NMFS and the USCG in a hazardous waste spill (i.e., oil spills) ICS if implemented.
- 9. Notify the NMFS Regional Administrator in writing within 30 days of any changes in its Designee organizations, key personnel (see Attachment A), capabilities, and/or geographic area of response.
- 10. If requested, the Participant shall coordinate with NMFS to develop and implement a media plan relating to stranding events.
- 11. Photo documenting (still or video) for other than diagnostic or identification purposes (such as dorsal fin identification, documentation of lesions, scars, etc.) must not interfere or influence the conduct of the stranding responders and response in any way or cause additional harassment to marine mammals.
- 12. If requested by the NMFS Regional Stranding Coordinator, the Participant will provide copies of any photographs, films, and/or videotapes documenting any stranding, particularly for those strandings when human interactions are reported or suspected. Reimbursement for this request is subject to negotiation between NMFS and the Participant. Any photography, film and/or videotape of the stranding response used for educational or

commercial purposes of stranding response should by the Participant should include a credit, acknowledgment, or caption indicating that the stranding response was conducted under a Stranding Agreement between NMFS and the Participant under the authority of the MMPA. NMFS will not reproduce, modify, distribute, or publicly display the photograph, film, and/or videotape without consent of the owner, unless required to release a copy under Federal law or order (such as the Freedom of Information Act).

- 13. By its nature, the handling of stranded marine mammals (dead or alive) is potentially a dangerous activity. The Participant shall indemnify and hold harmless the United States Government from any and all losses, damages, or liability -or claims therefore -on account of personal injury, death, or property damage of any nature whatsoever, arising out of the activities of the Participant, his/her/its employees, his/her/its qualified representatives, designees, subcontractors, volunteers, or agents. Liability for person(s) acting under this agreement is addressed in sections 406(a) and (b) of the MMPA [16 U.S.C. 1421(e)].
- 14. Provide accurate and honest information in all reports to NMFS.
- 15. Except where a longer period is specified (e.g., 15 years for rehabilitation cases, see Attachment D NMFS Best Practices for Marine Mammal Stranding Response, Rehabilitation, and Release Standard for Rehabilitation Facilities), maintain records upon which required reports are based for at least 3 years on-site.
- 16. Upon request by the NMFS Regional Administrator, allow the Regional Stranding Coordinator, other appropriate NMFS employees, or any other appropriate person duly designated by the Regional Administrator, to inspect the facilities and inspect and/or request records that pertain to stranding network activities.
- 17. [Reserved Verbally report any right whale sightings that occur or are reported as part of their normal activities. See Attachment B for contact information.

ARTICLE III Dead Animal Response

Reserved **OR**

A. The Participant may take species of marine mammals under the MMPA for the purpose of dead animal investigation and response.

Subject to the conditions contained in this Agreement, the MMPA, and the implementing regulations, the Participant may take dead stranded marine mammals or parts therefrom for the collection of data on the health and health trends of wild populations, for the detection of marine mammal UMEs, for the detection of signs of human interaction, for research or education on marine mammal biology and life history, for the determination of cause of death, for the detection of human caused and natural mortality, or for other research as deemed appropriate by the NMFS. These activities specifically include: obtaining measurements and biological samples from dead stranded marine mammals; disposing, or assisting in the disposal, of dead stranded marine mammals at an appropriate landfill or other suitable location; and taking and transporting dead stranded or floating dead marine mammals, or parts therefrom, to facilities or individuals approved pursuant to 50 CFR. 216.22 for scientific research, maintenance in a properly curated, professionally accredited scientific collection, or for educational purposes.

B. Terms and Conditions for Dead Animal Response

1. Response

a. The Participant shall respond as practicable to reports of dead stranded marine mammals within the geographic range or response specified under Article I, Number B.2. [Reserved {If the Participant is the closest and/or first responder, the Participant is considered to be the on-site coordinating organization and is in charge of all on-site activities.}] In certain circumstances such as a UME, mass stranding, or endangered marine mammal stranding, NMFS may implement the ICS structure and designate an on-site coordinator to be in charge of the event (see Article II C9). In all situations, the Participant will cooperate with Federal, state and local government officials and employees and other stranding network participants when responding to these strandings. If the Participant receives a verified report of a dead stranded marine mammal and does not have the capability to respond appropriately to the report, the Participant shall notify the NMFS Regional Stranding Coordinator and/or adjacent stranding network participants within 24 hours if feasible.

- b. If the Participant leaves a dead animal at the stranding site or in the case of a UME or mass stranding response, the Participant shall, if feasible, mark each animal with a tag or mark, such as roto-tags or grease stick, to assist with data collection and to prevent multiple reports on the same animal(s).
- c. If requested by NMFS Regional Stranding Coordinator and if feasible and practicable, the Participant will assist with stranding response in neighboring areas outside the Participant geographic range (specified in Article I B2).
- **2. Data Collection and Reporting.** The Participant shall collect and provide the following information for each stranded marine mammal they respond to:
 - a. Complete the NOAA Form 89-864, OMB #0648-0178 (the Marine Mammal Stranding Report "Level A" Form) for each stranded marine mammal. Completed forms shall be sent to the NMFS Regional Stranding Coordinator via the NMFS National Marine Mammal Stranding Database or in writing (see Attachment B), no later than 30 days after responding to the stranding event. If requested by the NMFS Regional Stranding Coordinator and if feasible, the Participant shall provide preliminary data (verbal or written) from the Level A Marine Mammal Stranding Report within 24 hours.
 - b. As resources are available, collect additional Level B and Level C data.
 - c. Notify the Regional Stranding Coordinator of the following cases [immediately or] within 24 hours or according to the specific reporting guidance provided by the Stranding Coordinator:
 - 1). possible or confirmed human interactions (including military activity),
 - 2). suspected UMEs,
 - 3). extralimital or out-of-habitat situations,
 - 4). mass stranding events and/or mass mortalities,
 - 5). large whale strandings, and
 - 6). any stranding involving endangered or threatened species or identified species of concern [*list* species]
 - d. In certain circumstances (e.g., listed or rare species stranding, UME, possible human interaction case, extralimital or out-of-habitat situation), the NMFS Regional Stranding Coordinator may request necropsies be conducted by a Necropsy Team Leader, or that additional and expedited reporting (verbal or written) of Level B and C data such as analytical results and necropsy reports if available. NMFS will not reproduce, modify, distribute, or publish the data without consent of the Participant unless required to release the data under Federal law or order (such as the Freedom of Information Act);

- e. Collect and make available any gear, debris, or other objects (e.g., bullets, arrows, net webbing, etc.) recovered from a stranded marine mammal that may be evidence of human interaction. The Participant must comply with chain of custody procedures or any other instructions as specified and supported by NMFS [insert Region] and/or NMFS Office of Law Enforcement personnel.
- **3. Parts Disposition.** Diagnostic parts, tissue samples, fluid specimens, parts or cells may be transferred to labs within the United States for diagnostic use without any additional authorizations. For non-diagnostic parts or samples:
 - a. Retention: Marine mammal parts may be retained by the Participant for education and/or research purposes, provided they are properly indicated in the "Specimen Disposition" field of NOAA Form 89-864, OMB #0648-0178 (the Marine Mammal Stranding Report "Level A" Form). Parts and/or containers must be marked with the field identification number assigned by the Participant or by NMFS (i.e., NMFS registration number). Authorization to take parts from ESA listed species in the [insert Region] is currently provided under MMPA/ESA Permit No. 932-1489-09, as amended, issued to the NMFS Marine Mammal Health and Stranding Response Program Coordinator, and requires authorization and direction from the NMFS Regional Stranding Coordinator in the event of a stranding involving a threatened or endangered marine mammal, prior to any action by the Participant.
 - b. Transfer: Report to the NMFS Regional Administrator (See Attachment B) within 30 days of the stranding event, the transfer of any parts salvaged from the stranded marine mammal collected under this Agreement as required by 50 CFR 216.22 [or 50 CFR 216.37]. The Participant must provide the institution name where specimen materials have been deposited and ensure that the retained or transferred parts are marked with the field identification number or assigned NMFS Registration number in the "Specimen Disposition" field on the NOAA Form 89864, OMB #0648-0178 (the Marine Mammal Stranding Report Level "A" Form) and ensure that retained or transferred parts are marked with the field identification number or the NMFS Registration Number. If parts are being transferred, the Participant must ensure the receiving institution is authorized by the NMFS Regional Administrator to receive marine mammal parts.
- **4. Site cleanup**. The Participant shall make every reasonable effort to assist in the clean up of beach areas where their activities (e.g., necropsy or specimen collection) under this Agreement that may contribute to soiling of the site.

ARTICLE IV Live Animal Response: First Response

Reserved OR

- A. The Participant may take species of marine mammals covered under the MMPA for the purpose of live stranding first response (initial assessment and care at the site of stranding and assist in the appropriate disposition of the animal), beach triage, beach release, temporary holding for assessment and triage, translocation and/or transportation to a NMFS authorized rehabilitation center within the [insert Region].
- 1. The Participant must take live stranded marine mammals in a humane manner (as defined in 50 CFR 216.3, see Attachment A) for the protection or welfare of the marine mammal. [Reserve for those w/ Article III authorization: If the animal dies during the course of response and/or investigation, then the terms and responsibilities contained in Article III of this Agreement become operative.] In addition to the activities authorized in Articles I, II, (reserved Article III), the Participant is authorized to implement the following activities under this article:
 - a. Take measurements and collecting blood or other diagnostic samples from live stranded marine mammals for health assessment.
 - b. Return live stranded marine mammals, as directed by the NMFS Regional Stranding Coordinator, to their natural habitat and tagging such animals
 - c. Transport live stranded marine mammals for rescue and rehabilitation to a NMFS approved rehabilitation facility or temporary holding facility.
 - d. Perform humane euthanasia. Euthanasia shall only be performed by the attending veterinarian or by a person acting under the direction of the attending veterinarian and following approved guidelines such as those referenced in Attachment C (2007 Report of the American Veterinary Medical Association Panel on Euthanasia, 2nd Edition of the CRC Handbook of Marine Mammal Medicine, 2006 Journal of the American Association for Zoo Veterinarians). When using controlled drugs, such person(s) shall comply with all applicable state and Federal laws and regulations (i.e., registered with the Drug Enforcement Administration). Authorization for euthanasia of ESA-listed species provided under MMPA/ESA Permit No. 932-1489-09, as amended, and requires prior approval and direction from the NMFS Regional Stranding Coordinator.
- 2. This Agreement does <u>not</u> authorize any projects involving "intrusive research" (as defined in 50 CFR 216.3). Measurements or sampling for scientific research purposes (i.e., outside the scope of accepted diagnostic and treatment practices for the care of an

animal) must be authorized under a NMFS MMPA/ESA scientific research permit.

B. Terms and Conditions for Live Stranding: First Response

1. **Response**

- The Participant shall respond to reports of live stranded marine mammals a. [Reserved for taxa and schedule]. [Reserved { If the Participant is the closest and/or first responder, the [Participant acronym] is considered to be the on-site coordinator and is in charge of all on-site activities.}] In certain circumstances such as a UME, mass stranding, or endangered marine mammal stranding, NMFS may implement the ICS structure and designate an on-site coordinator to be in charge of the event (see Article II C9). In all situations, the Participant will cooperate with Federal, state and local government officials and employees and other stranding network participants when responding to these strandings. If the Participant receives a verified report of a live stranded marine mammal and does not have the capability to respond appropriately to the report, the Participant shall notify the NMFS Regional Stranding Coordinator without delay. Also, if the NMFS Regional Stranding Coordinator receives a report of a live stranded marine mammal, the Regional Stranding Coordinator may contact the Participant to determine whether the Participant has the capability to respond to the stranding. If the Participant cannot respond in a timely manner, the NMFS Regional Stranding Coordinator may request another Stranding Network participant to respond.
- b. The Participant shall take all steps reasonably practicable under the circumstances to prevent further injury to any live stranded marine mammal, injury to any network personnel, volunteers, government personnel and the general public.
- c. The Participant shall tag or mark any animals that are immediately released to their natural habitat using a NMFS approved tag, such as one-bolt roto tag, cattle ear tags, or freeze branding. Application of other tagging methods must first be approved by the NMFS Regional Stranding Coordinator. Tagging and post-tagging activities are restricted to monitoring the success of marine mammals released to the wild. Any projects outside the scope of monitoring the success of a release must be authorized under a NMFS MMPA/ESA scientific research permit.
- d. If the Participant determines that it is necessary to temporarily hold or triage a stranded marine mammal at a separate site from the NMFS approved rehabilitation facility, the animal(s) cannot be moved until the Participant obtains verbal approval from the NMFS Regional Stranding Coordinator.

- Written documentation of the need for an interim location and written concurrence from the NMFS Regional Stranding Coordinator with any associated conditions must be provided at the earliest time practicable within 24 hours.
- e. If the Participant considers responding to an "out-of-habitat" or free-swimming marine mammal [Reserve: replace marine mammal with listed species and cetaceans; or listed species and pinnipeds, or listed species] in distress (e.g., entanglement), the Participant must first contact the NMFS Regional Stranding Coordinator for approval and discuss plans for live capture and/or needs for assistance. The NMFS Regional Stranding Coordinator may require a NMFS employee to be present at the time of capture.
- f. [Reserved {The Participant shall follow the guidance provided by the [insert Region] in Attachment E, <u>Disposition of Live Stranded Marine Mammals</u>, and shall consult with the NMFS Stranding Coordinator and the attending veterinarian to make a determination regarding immediate release, rehabilitation, or euthanasia of live stranded marine mammals or cetaceans}].
- 2. **Data Collection and Reporting.** The Participant shall collect and provide the following information for each stranded marine mammal they respond to:
 - a. Complete the NOAA Form 89-864, OMB #0648-0178 (the Marine Mammal Stranding Report "Level A" Form) for each stranded marine mammal. Completed forms shall be sent to the NMFS Regional Stranding Coordinator via the NMFS National Marine Mammal Stranding Database or in writing (see Attachment B), no later than 30 days after responding to the stranding event. If requested by the NMFS Regional Stranding Coordinator and if feasible, the Participant shall provide preliminary data (verbal or written) from the Level A Marine Mammal Stranding Report within 24 hours.
 - b. If temporarily holding a stranded animal prior to transferring to a NMFS approved rehabilitation facility acting in accordance with this Article, the Participant shall complete the NOAA Form 89878, OMB # 0648-0178 (the Marine Mammal Rehabilitation Disposition Report). This report shall be sent to the NMFS Regional Stranding Coordinator via the NMFS National Marine Mammal Stranding Database or in writing (see Attachment B), no later than 30 days after responding to the stranding event. If requested by the NMFS Regional Stranding Coordinator and if feasible, the Participant shall provide preliminary data (verbal or written) from the Marine Mammal Rehabilitation Disposition Form within 24 hours.
 - c. As resources are available, collect additional Level B and Level C data.

- d. Notify the NMFS Regional Stranding Coordinator of the following cases [immediately or] within 24 or according to the specific reporting guidance provided by the Stranding Coordinator:
 - 1). possible or confirmed human interactions (including military activity),
 - 2). suspected UMEs,
 - 3). extralimital or out-of-habitat situations (see B.1.e. of this Article),
 - 4). mass stranding events and/or mass mortalities,
 - 5). large whale strandings, and
 - 6). any stranding involving endangered or threatened species or identified species of concern [*list* species]
- e. In certain circumstances (e.g., UME, possible human interaction case, extralimital or out-of-habitat situation), the NMFS Regional Stranding Coordinator may request additional and expedited reporting (verbal or written) of Level B and C data such as analytical results and necropsy reports if available. NMFS will not reproduce, modify, distribute, or publish the data without consent of the Participant unless required to release the data under Federal law or order (such as the Freedom of Information Act);
- f. Collect and make available any gear, debris, or other objects (e.g., bullets, arrows, net webbing, etc.) recovered from a stranded marine mammal that may be evidence of human interaction. The Participant must comply with chain of custody procedures or any other instructions as specified and supported by NMFS [insert Region] and/or NMFS Office of Law Enforcement personnel.

[Reserved for those without Article III authorization:

- **3. Parts Disposition.** Diagnostic parts, tissue samples, fluid specimens, parts or cells may be transferred to labs within the United States for diagnostic use without any additional authorizations. For non-diagnostic parts or samples:
 - a. Retention: Marine mammal parts may be retained by the Participant for education and/or research purposes, provided they are properly indicated in the "Specimen Disposition" field of NOAA Form 89-864, OMB #0648-0178 (the Marine Mammal Stranding Report "Level A" Form). Parts and/or containers must be marked with the field identification number assigned by the Participant or by NMFS (i.e., NMFS registration number). Authorization to take parts from ESA listed species in the [insert Region] is currently provided under MMPA/ESA Permit No. 932-1489-09, as amended, issued to the NMFS Marine Mammal Health and Stranding Response Program Coordinator, and requires authorization and direction from the NMFS Regional Stranding Coordinator in the event of a stranding involving a threatened or endangered marine mammal, prior to any action by the Participant.

- b. Transfer: Report to the NMFS Regional Administrator (See Attachment B) within 30 day of the stranding event, the transfer of any parts salvaged from the stranded marine mammal collected under this Agreement as required by 50 CFR 216.22 [or 50 CFR 216.37.] The Participant must provide the institution name where specimen materials have been deposited and ensure that the retained or transferred parts are marked with the field identification number or assigned NMFS Registration number in the "Specimen Disposition" field on the NOAA Form 89864, OMB #0648-0178 (the Marine Mammal Stranding Report Level "A" Form) and ensure that retained or transferred parts are marked with the field identification number or the NMFS Registration Number. If parts are being transferred, the Participant must ensure the receiving institution is authorized by the NMFS Regional Administrator to receive marine mammal parts.
- **4. Site Cleanup.** The Participant shall make every reasonable effort to assist in the clean up of beach areas where their activities (e.g., euthanasia, necropsy, or specimen collection) under this Agreement.

ARTICLE V

Live Animal Response: Rehabilitation and Final Disposition Reserved

OR

- A. The Participant may take live stranded marine mammals in a humane manner with the goal of rehabilitation and release. If the animal dies during the course of rehabilitation, then the terms and responsibilities contained in Article III of this Agreement become operative. In addition to the activities authorized in Articles I, II, (reserved III, IV) of this Agreement and subject to the conditions contained in this Agreement, the MMPA, and the implementing regulations, the Participant is authorized to implement the following activities under this article:
- 1. In accordance with applicable regulations and NMFS guidelines and best practices, transfer marine mammals to another NMFS approved rehabilitation facility within the [Region] for:
 - a. release back to the wild;
 - b. temporary placement in a scientific research facility holding a current NMFS scientific research permit and a United States Department of Agriculture Animal and Plant Health Inspection Service (APHIS) Research License; or
 - c. permanent disposition at an authorized facility (i.e. holds an APHIS exhibitors license {7 U.S.C. 2131 *et seq.*}) after consultation with, and authorization by, the NMFS Office of Protected Resources Permits, Conservation and Education Division.
- 2. Conduct scientific research on stranded animals in a rehabilitation facility, only if the responsible individual has a NMFS scientific research permit and the facility holds an APHIS research license in accordance with the Animal Welfare Act (see 50 CFR 216.27 (c)(6)).
- 3. Return rehabilitated stranded marine mammals to their natural habitat. A decision regarding whether or not a marine mammal has the potential to be released must be made as early as possible during the rehabilitation period. Any marine mammal eligible for release must be released as early as possible and no later than six months after being taken for rehabilitation unless the attending veterinarian determines that: the marine mammal might adversely affect marine mammals in the wild; release is unlikely to be successful due to the physical condition and behavior of the marine mammal; or more time is needed to make a determination. Release plans must be submitted to the NMFS Regional Administrator at least 15 days prior to the release, unless advanced notice is waived by the NMFS Regional Administrator. The NMFS Regional Administrator may require the participant to provide additional information, modify the release plan, or dispose of the marine mammal in another manner (see 50 CFR 216.27(a) and the

NMFS/FWS Best Practices for Marine Mammal Stranding Response, Rehabilitation, and Release – Standards for Release.)

- 4. Tag rehabilitated stranded marine mammals, strictly for purposes of monitoring success of release to the wild using a NMFS approved tag, such as one-bolt roto-tag, cattle ear tags, or freeze branding. Application of other tagging methods must first be approved by the NMFS Regional Stranding Coordinator. Tagging and post-tagging activities are restricted to monitoring the success of marine mammals released to the wild. Any projects outside the scope of monitoring the success of a release must be authorized under a NMFS MMPA/ESA scientific research permit.
- 5. Perform humane euthanasia. Euthanasia shall only be performed by the attending veterinarian or by a person acting under the direction of the attending veterinarian and following approved guidelines such as those referenced in Attachment C (2007 Report of the American Veterinary Medical Association Panel on Euthanasia, 2nd Edition of the CRC Handbook of Marine Mammal Medicine, 2006 Journal of the American Association for Zoo Veterinarians). When using controlled drugs, such person(s) shall comply with all applicable state and Federal laws and regulations (i.e., registered with the Drug Enforcement Administration). Authorization for the euthanasia of ESA-listed species provided under MMPA/ESA Permit No. 932-1489-09, as amended, and requires prior approval and direction from the NMFS Regional Stranding Coordinator.

B. Terms and Conditions for Live Animal Response: Rehabilitation, Release, or Final Disposition Determination

1. Rehabilitation

- a. The Participant shall comply with laws, regulations, policies, and/or guidelines applicable to or promulgated by NMFS that apply to activities under this Agreement. The Participant must also have all applicable Federal, state, and local permits for rehabilitation facilities, and must comply with all Federal, state, and municipal laws related to operations of the facility.
- b. The Participant shall be responsible for the custody of any living marine mammal taken pursuant to this Article using standards for humane care and for practicing accepted medical evaluation and treatment as described in the *NMFS Best Practices for Marine Mammal Stranding Response, Rehabilitation, and Release Standard for Rehabilitation Facilities* (Attachment D).
- c. The Participant shall not exceed their maximum holding capacity for cetaceans and pinnipeds based on the minimum standard space requirements, the number of animals housed in each holding area, and the availability of qualified personnel as described in the NMFS Best Practices for Marine Mammal Stranding Response, Rehabilitation, and Release Standard for Rehabilitation Facilities (Attachment D) unless a written waiver is first received from the NMFS Regional

Administrator. The NMFS Regional Stranding Coordinator may offer assistance for relocating animals to another rehabilitation facility and in supporting decisions to euthanize when necessary. Other considerations for determining maximum holding capacity include:

- (1) On-site veterinary care, volunteer support, and experienced staff;
- (2) Adequate food and medical supplies and medical test capabilities;
- (3) Isolation for marine mammals;
- (4) Adequate water quality;
- (5) Limited public access; and
- (6) Ability to maintain current, accurate and thorough records
- d. The Participant shall follow contingency plans approved by NMFS for the care of marine mammals in rehabilitation during planned events (e.g., construction) or unexpected events such as mass strandings, UMEs, natural disasters (e.g., hurricanes, harmful algal blooms, El Niño), and/or hazardous waste spills.
- e. The Participant shall isolate rehabilitating marine mammals from other wild or domestic animals and from any animal in permanent captivity.
- f. The Participant shall prohibit the public display and training for performance of stranded rehabilitating marine mammals as required by 50 CFR 216.27(c)(5). This includes any aspect of a program involving interaction with the public.
- g. The Participant shall follow any additional requirements for rehabilitation (e.g., isolation) and release prescribed by NMFS in consultation with the Working Group for Marine Mammal Unusual Mortality Events during a marine mammal UME, as recommended in the *National Contingency Plan for Response to Unusual Marine Mammal Mortality Events*; D.W. Wilkinson, NOAA Technical Memorandum NMFS-OPR-9, September 1996.
- h. The Participant must temporarily refuse admittance of new cases of stranded marine mammals due to the severity of a disease outbreak when instructed by the NMFS Regional Stranding Coordinator, in consultation with the UME Working Group or other experts, if diseases of concern have been reported (e.g. diseases associated with a UME, or any emerging or zoonotic diseases).
- i. The Participant shall not transfer a marine mammal being rehabilitated under this Agreement to another facility without prior approval form the NMFS Regional Stranding Coordinator.

[Reserve:

If a marine mammal dies while in rehabilitation, Article III applies.]

2. Release

- a. Release Recommendation. The Participant shall make a final written recommendation for each animal in rehabilitation as early as possible, and no more than six months after its date of rescue, for release or non-release determination to the NMFS Regional Administrator according to any applicable NMFS release guidelines and regulations including 50 CFR 216.27 (release, non-releasable, and disposition under special exception permits for rehabilitated marine mammals). This final recommendation shall include a release recommendation signed by the Participant's attending veterinarian, attesting that the marine mammal is medically and behaviorally suitable for release in accordance with the NMFS Standards for Release, and a concurrence signature from the Participant's Authorized Representative or Signatory of the Stranding Agreement (see Attachment D, NMFS/FWS Best Practices for Marine Mammal Stranding Response, Rehabilitation, and Release Standards for Release).
- b. <u>Release Plan.</u> If the Participant recommends release, a release plan must also be included with the final recommendation letter. This information must be submitted to and approved by the NMFS Regional Administrator at least 15 days prior to the release, unless advanced notice is waived by the NMFS Regional Administrator, as required by 50 CFR 216.27(a).

3. Data Collection and Reporting

- a. <u>Diseases of Concern Reporting</u>. The Participant shall notify, [immediately or] within 24 hours, the NMFS Regional Stranding Coordinator of learning of any diseases of concern (e.g., emerging, reportable, and/or zoonotic diseases) that are detected and/or confirmed that could be a potential hazard for public health or animal health (NMFS will provide guidance on Reportable Diseases);
- b. <u>Disposition Reports.</u> Upon release or other disposition of any marine mammal under this Article, the Participant shall complete the NOAA Form 89878, OMB # 0648-0178 (the Marine Mammal Rehabilitation Disposition Report Form). Completed forms shall be sent to the NMFS Regional Stranding Coordinator via the NMFS National Marine Mammal Stranding Database or in writing (see Attachment B), no later than 30 days after final disposition of the marine mammal. If requested by the NMFS Regional Stranding Coordinator and if feasible, the Participant shall provide preliminary data (verbal or written) from the Marine Mammal Rehabilitation Disposition Report within 24 hours.
- c. [Reserved {Annual Summary Reports. The Participant shall submit an annual report (due January 31 each year) summarizing the Participant's rehabilitation activities for the past calendar year. NMFS will not reproduce, modify, distribute, or publish the data without consent of the Participant unless required to release

the data under Federal law or order (such as the Freedom of Information Act).

The reports shall include the following for each animal in rehabilitation:

- i. Species and field number
- ii. If the animal was released:
 - (a) Date, location of release (latitude and longitude).
 - (b) Type and specifics of post-release monitoring (roto-tag, satellite, etc.) and any roto-tag or freeze brand numbers used.
 - (c) Photos if possible.
 - (d) Duration of post-release monitoring.
 - (e) Status of post-release monitoring.
 - (f) Indications from monitoring relative to success of the rehabilitation effort.
 - (g) Disposition of tracking data if applicable.
- iii. If the animal was transferred to permanent care:
 - (a) Date of physical transport (if applicable)
 - (b) Location of permanent care
- iv. If the animal was euthanized, provide the date of euthanasia.
- v. If the animal died, provide the date of death.

[Reserved for those without Article III authorization:]

- **4. Parts Disposition.** Diagnostic parts, tissue samples, fluid specimens, parts or cells may be transferred to labs within the United States for diagnostic use without any additional authorizations. For non diagnostic parts or samples:
 - a. Retention: Marine mammal parts may be retained by the Participant for education and/or research purposes, provided they are properly indicated in the "Specimen Disposition" field of NOAA Form 89-864, OMB #0648-0178 (the Marine Mammal Rehabilitation Disposition Report Form). Parts and/or containers must be marked with the field identification number assigned by the Participant or by NMFS (i.e., NMFS registration number). Authorization to take parts from ESA listed species in the [insert Region] is currently provided under MMPA/ESA Permit No. 932-1489-09, as amended, issued to the NMFS Marine Mammal Health and Stranding Response Program Coordinator, and requires authorization and direction from the NMFS Regional Stranding Coordinator in the event of a stranding involving a threatened or endangered marine mammal, prior to any action by the Participant.
 - b. <u>Transfer</u>: Report to the NMFS Regional Administrator (See Attachment B) within 30 days of the stranding event, the transfer of any parts salvaged from the stranded marine mammal collected under this Agreement as required by 50 CFR 216.22 [or 50 CFR 216.37.] The Participant must provide the institution name where specimen materials have been deposited and ensure that the retained or transferred parts are marked with the field identification number or assigned NMFS Registration number in the "Specimen Disposition" field on the NOAA

Form 89864, OMB #0648-0178 (the Marine Mammal Rehabilitation Disposition Report Form) and ensure that retained or transferred parts are marked with the field identification number or the NMFS Registration Number. If parts are being transferred, the Participant must ensure the receiving institution is authorized by the NMFS Regional Administrator to receive marine mammal parts.

ARTICLE VI Participant's Authorized Personnel [and Designees]

Reserved OR

A. Personnel and Volunteers

Takings of marine mammals authorized in this Agreement may only be directed by the Participant's personnel and trained volunteers identified by the Participant in writing to the NMFS Regional Administrator. The Participant may use other (i.e., not previously identified to NMFS) volunteers to carry out activities in this Agreement only if they are under the close direction of previously identified trained personnel or volunteers. The Participant may not delegate authority to take marine mammals to another person except as provided in this article.

In the event of changes in key personnel, the prospective Participant shall notify the NMFS Regional Administrator in writing (see Attachment B) [within 30 days] and provide a description of the experience of new key personnel for review and approval by NMFS. New key personnel must be meet the qualification terms identified in the NMFS Best Practices for Marine Mammal Stranding Response, Rehabilitation, and Release - Evaluation Criteria for a Marine Mammal Stranding Agreement (Attachment D).

B. Untrained Citizens

If the Participant requests the assistance of untrained citizens (e.g., during a mass stranding), the Participant is responsible for the actions of those citizens during the response; must take precautions against injury or disease to those volunteer citizens; and must ensure that the citizens' actions do not cause unnecessary harassment of marine mammals.

Reserve all or C.1. and C.2.:

C. Designee Organizations.

1. <u>Authorization for Designee Organization(s)</u>. The Participant may designate an organization, or institution, to act on behalf of the Participant as a designee in accordance with this Agreement. For the purposes of this Agreement, the term designee does not refer to individual personnel/volunteers of the Participant's organization, or to individual personnel/volunteers of the Designee organization or institution. Any designation requires prior written approval from the NMFS Regional Administrator (Appendix A). Any organization or institution so designated shall be deemed an agent of the Participant and NMFS, and is subject to ALL applicable provisions of this Agreement as well as applicable laws, regulations, and guidelines. The Participant must provide oversight of their designee organization(s). Any breach of the provisions of this Agreement by a designee of Participant shall be deemed a breach by the Participant.

- 2. <u>Purpose of Designee Organization(s)</u>. The purpose of a designee organization(s) is to assist the Participant with improved sub-region coordination, response, and/or rehabilitation capability within the Participant's geographic area of responsibility. The ability to train and oversee Designees helps create new organizations and build the Stranding Network capacity. NMFS will evaluate designee organizations based on the Participant's justification for geographic need, enhancement of response capabilities, and level of experience provided by the designee organization.
- Terms and Conditions for Adding Designee(s): To request the addition of a Designee Organization to the Participant's Stranding Agreement, the Participant must submit required written information (see below and Attachment D, NMFS Best Practices for Marine Mammal Stranding Response, Rehabilitation, and Release Evaluation Criteria for a Marine Mammal Stranding Agreement). This information must be received at least 30 days prior to any prospective designation, to the NMFS Regional Administrator (see Attachment B) for review and approval. NMFS will respond in writing to the Participant's request within 30 days of receipt of the request with an approval, rejection, or request for more information.
 - a. Complete name of the designee person, organization, or institution.
 - b. Resumes or CVs of all key personnel for Designees including evidence of relevant training;
 - c. Justification Statement for designation;
 - d. Geographic coverage area for response;
 - e. For rehabilitation facilities, a facility operation plan including personnel, veterinary care, equipment list, and other requirement stated under any applicable NMFS laws, regulations, policies, and guidelines. The Designee must also have all applicable Federal, state, and local permits for rehabilitation facilities;
 - f. Oversight plan including how Participant will monitor the activities of the designee under the Agreement; and
 - g. A copy of written Agreement between the Participant and the Designee that must state that the designee has agreed to abide by all the terms and conditions in the Participant's Stranding Agreement.
- 4. A Designee organization may not be authorized for activities different than or exceeding those contained in the Stranding Agreement of the Participant.

ARTICLE VII

Rights of States and Local Governments

Nothing in this Agreement shall be construed to affect the rights or responsibilities of other Federal, state, or local government officials or employees acting in the course of their official duties with respect to taking of marine mammals in a humane manner (including euthanasia) for protection or welfare of the marine mammal, protection of public health and welfare or non-lethal removal of nuisance animals (MMPA section 109(h)).

ARTICLE VIII

Effective Dates, Renewal and Application Procedures

A. Effective Date

The terms of this Agreement shall become effective upon the signature by both [Participant acronym] and the NMFS [insert Region] Regional Administrator.

B. Period of Agreement

- 1. **Duration:** Unless terminated as provided in this Agreement, this Agreement shall expire at the end of the following applicable period [insert expiration date]:
 - 1 year for new Stranding Network Participants
 - 1 year for a Stranding Network Participant on probation
 - 3 years for a live animal responder and rehabilitator (Articles IV and V)
 - 6 years for a dead animal only responder (Article III only)
- 2. **Stranding Agreement Renewals**: No later than 90 days prior to the expiration date of this Agreement, NMFS will provide the Participant with a written notice of expiration, and prescribe information needed from the Participant for renewal (see *NMFS Best Practices for Marine Mammal Stranding Response, Rehabilitation, and Release Evaluation Criteria for a Marine Mammal Stranding Agreement*, Attachment D). No later than 60 days prior to the expiration date, the Participant shall indicate in writing to NMFS (see Contacts, Attachment B.) that a renewal of this Agreement is requested and shall provide the prescribed information. Following NMFS review of the submitted information to determine if Participant meets applicable requirements, the Agreement may be renewed if agreed to in writing by both parties.

<u>If no written renewal request is received from the Participant, this Agreement</u> becomes null and void upon the above expiration date.

- 3. **Provisional Stranding Agreements Renewals**: For new participants, the NMFS Regional Administrator will enter into this Agreement for a provisional period of one year from the effective date. The performance of the Participant will be reviewed to determine if the services provided by the Participant under this agreement have been satisfactory to NMFS. If NMFS determines that the new Participant has satisfied the terms and conditions of this stranding agreement, this Agreement may be extended for a multi-year period. New participants operating without any deficiencies (see Article IX. D), are considered to be in "good standing" under this Agreement.
- 4. **Denial of Stranding Agreement Renewal**: The decision to renew or deny a Stranding Agreement is solely at the discretion of the NMFS Regional Administrator and is not compelled by the Participant's adherence to the Stranding Agreement criteria. If the

NMFS Regional Administrator denies a renewal request, the denial will be issued in writing by certified mail from the NMFS Regional Administrator to the Participant within 30 days of the Participant's submission of a completed application, and will be based upon the Regional Administrator's judgment of:

- a. Past performance of the Participant;
- b. Existing capabilities of the Participant; and
- c. Geographic and programmatic needs of NMFS' stranding program.

A Stranding Agreement for which renewal is denied by the NMFS Regional Administrator becomes null and void upon the expiration date listed above.

ARTICLE IX Review, Modification and Termination

A.. Review

The NMFS [insert Region] ARA for Protected Resources shall review this Agreement [reserve annually or from time to time] for performance adequacy and effectiveness.

B. Modification

The Participant or the [insert Region] Regional Administrator may request a modification to the Stranding Agreement, including, but not limited to, procedural or administrative changes, such as a change in contact information, and a request for expansion or reduction of activities authorized by this Agreement. A request for authority for additional activities may require submission of information identified in Attachment D, NMFS Best Practices for Marine Mammal Stranding Response, Rehabilitation, and Release - Evaluation Criteria for a Marine Mammal Stranding Agreement. Modifications and reductions in authority, as well as notice of issuance or denial of a request for increased authorizations, will be given in writing within 30 days of receipt of a completed request. The Participant and the NMFS Regional Administrator may determine that a new Stranding Agreement is warranted.

C. Suspension or Termination request by Participant

The Participant may request suspension of all or part of this Stranding Agreement for a stated period of time, or may terminate this Agreement, upon 30 days written notice to the NMFS Regional Administrator. Suspension of the authorization of activities at the request of the Participant may be given without prejudice to the reinstatement of authorization or renewal of a Stranding Agreement.

D. Non-Compliance with Stranding Agreement or Violations of Law by Participant

Except in cases of willfulness, or those in which public health, interest, or safety requires immediate suspension, or termination of this Agreement, NMFS shall provide the Participant with notice and an opportunity to correct any deficiencies within a time period specified by NMFS, in writing, if the Participant fails to satisfy the terms and condition of this Agreement or violates any laws, regulations, or guidelines applicable to this Agreement, or Federal, state or municipal laws related to stranding network operations. The NMFS Region may take the following actions based on the circumstances:

1. **Probation.** The Participant may be put on probation for up to three years if deficiencies are not corrected. The NMFS Regional Stranding Coordinator and the Participant will develop a timetable with reasonable and measurable milestones that must be achieved to correct deficiencies during the probation period. Probation requires annual reviews of the Participant's activities for up to three years.

A participant on probation may not be in "good standing" with the Stranding Network.

- 2. **Suspension.** The NMFS Regional Administrator may suspend the Participant's authority, or any portion of their authority, as appropriate (e.g., suspend rehabilitation authority, but not live or dead animal response), with 30 days written notice, for up to 1 year or until NMFS is satisfied that all deficiencies and violations have been adequately addressed. A notice of suspension listing deficiencies and a timetable with reasonable and measurable milestones required to correct those deficiencies will be issued in writing, delivered in person or by certified mail, from the NMFS Regional Administrator if, in the judgment of the Regional Administrator, the Participant has:
 - a. Submitted false information or statements in applications or reports;
 - b. Not satisfied the terms and conditions of the Stranding Agreement;
 - c. Failed to correct deficiencies in a timely manner; or
 - d. Violated applicable Federal, state, or municipal laws, regulations, guidelines, or other requirements.

A participant on suspension is not in "good standing" with the Stranding Network.

3. **Immediate suspension.** The NMFS Regional Administrator may require immediate suspension of authorization under a Stranding Agreement, or any part of the Agreement, without prior notice if, in the judgment of the Regional Administrator, suspension is needed to protect marine resources, in cases of willfulness, or as otherwise required to protect public health, welfare, interest, or safety, (which includes interest in the welfare of marine mammals). During the suspension period, the NMFS Regional Stranding Coordinator may ask other Stranding Network participants to respond in the Participant's area of geographic coverage. If the Participant's Stranding Agreement is suspended while animals are in rehabilitation, NMFS reserves the right to either confiscate the animals or to arrange for another participant to take over rehabilitation or take custody of the animals. A written notice of immediate suspension will be issued in person or by certified mail.

A participant on immediate suspension is <u>no</u>t in "good standing" with the Stranding Network.

- 4. **Termination**. The NMFS Regional Administrator may terminate this Agreement, or any part thereof, upon at least 30 days written notice to the Participant, delivered in person or by certified mail. The Agreement may be terminated for any reason, including the Participant's:
 - a. Submission of false information or statements in applications or reports;
 - b. Failure to satisfy the terms and conditions of the Stranding Agreement;
 - c. Failure to correct deficiencies in a timely manner; or

d. Violation of applicable Federal, state, or municipal laws, regulations, guidelines, or other requirements.

The NMFS Regional Stranding Coordinator may ask another Stranding Network participant to respond in the Participant's area of geographic coverage. If the Participant's Stranding Agreement is terminated while animals are in rehabilitation, NMFS reserves the right to either confiscate the animals or to arrange for another participant to take over rehabilitation of or to take custody of the animals.

Termination of the Agreement for any reason shall automatically terminate any designations by the Participant to any designee organizations under this Agreement.

[Reserve for SAs with Designees]:

5. **Violations by Designees.** Violations by the Participant's Designee organization are considered to be violations by the Participant. NMFS will address violations by Designees directly with the Participant according to this Article. In addition, NMFS may use the remedy of terminating the designation.

Pursuant to the terms and conditions described above in this Stranding Agreement between [Region] and [Participant], the Participant is authorized (insert applicable authorizations):

- Under Article III to response to strandings of dead marine mammals {reserve for taxa};
- Under Article IV to provide first response to live stranded marine mammals;
- Under Article V to rehabilitate and release live stranded marine mammals

THIS STRANDING AGREEMENT IS ENTERED INTO AND MADE EFFECTIVE THIS

Date	Date	
APPROVED:		
NMFS [Region] Region	[Stranding Network Organization]	
Signature of Regional Administrator	Signature of Authorized Representative	
Signature of Regional Auministrator	Signature of Authorized Representative	
THIS STRANDING AGREEMENT REMAIN	S IN EFFECT UNTIL:	
Expiration Date:		

Appendix A.

Designees:

Statement of Agreement for designation of authority and responsibilities to any organization or institution to act as agents under this Agreement.

	AGREEMENT				
I have read the conditions as stated above for participating in the Stranding Network as an agent of the (Stranding Network Organization) under its Agreement with the National Marine Fisheries Service Region and agree to abide by all applicable provisions of the Agreement between the National Marine Fisheries Service Region and (Stranding Network Organization).					
NMFS Region	Authorized Representative of Stranding Organization	Authorized Representative of Designee Organization			
Signatures					
Title					
Affiliation					
Date Expiration Date					

ATTACHMENT LIST

Attachment A. List of Terms and Definitions under 50 CFR 216.3, Glossary of Terms, etc.

Attachment B. Regional contact information, 24 hour numbers, etc.

Attachment C: Euthanasia guidance

<u>Attachment D:</u> NOAA National Marine Fisheries Service <u>Best Practices</u> for Marine Mammal Stranding Response, Rehabilitation, and Release Documents:

- Evaluation Criteria for a Marine Mammal Stranding Agreement (New Applicants and Renewals of Existing Participants)
- Standards for Release
- Standards for Rehabilitation Facilities
- Level A Forms (Marine Mammal Stranding Report and Marine Mammal Rehabilitation Disposition Report)

<u>Attachment E:</u> NMFS Southeast Region Disposition of Live Stranded Marine Mammal guidance.



POLICIES AND BEST PRACTICES

MARINE MAMMAL STRANDING RESPONSE, REHABILITATION, AND RELEASE

Evaluation Criteria for a Marine Mammal Stranding Agreements (New Applicants and Renewals)

Prepared by
Janet E. Whaley, D.V.M. and Laura Engleby
NOAA National Marine Fisheries Service
Marine Mammal Health and Stranding Response Program

February 2009

Evaluation Criteria for a Marine Mammal Stranding Agreement (New Applicants and Renewals)

Table of Contents

1.	PURPOSE AND APPLICATION	1-1			
2.	GENERAL EVALUATION CRITERIA FOR ARTICLES III, IV, AND V AUTHORIZATION 2-1				
	2.1 General Information2.2 General Qualifications for Articles III, IV, and V				
3.	EVALUATION CRITERIA FOR RESPONSE TO DEAD FIRST RESPONSE (ARTICLE III AUTHORIZATION)				
	3.1 Information for Article III Authorization3.2 Qualifications for Article III Authorization				
4.	EVALUATION CRITERIA FOR FIRST RESPONSE, TR STRANDED MARINE MAMMALS (ARTICLE IV AUT	,			
	4.1 Information for Article IV Authorization				
5.	EVALUATION CRITERIA FOR REHABILITATION AN MARINE MAMMALS (ARTICLE V AUTHORIZATION				
	5.1 Information for Article V Authorization5.2 Qualifications for Article V Authorization				
6.	EVALUATION CRITERIA FOR DESIGNEE ORGANIZA	ATIONS 6-1			
	6.1 Information for Designee Organizations for Artic6.2 Qualifications for Designee Organizations for Art				

Evaluation Criteria for a Marine Mammal Stranding Agreement (New Applicants and Renewals)

Shaded text denotes reserved text at the discretion of the NMFS Regional Administrator.

- ⁽¹⁾ To renew an existing Stranding Agreement, the applicant must demonstrate past compliance with the terms and responsibilities of their Stranding Agreement, including reporting requirements and deadlines.
- ⁽²⁾ For the purpose of network development and expansion of stranding response capabilities in geographically remote or low coverage areas [e.g., Alaska, Washington, Oregon, Hawaii, and American Territories (i.e., Puerto Rico, the U.S. Virgin Islands, Guam, American Samoa, and the Commonwealth of the Northern Marina Islands)], referenced evaluation criteria <u>may</u> be waived based on the discretion of the NMFS Regional Administrator.
- (3) If long-term care is not feasible, a plan for disposition of live marine mammals at alternate care facilities must be submitted.

1. Purpose and Application

These minimum evaluation criteria have been developed to assist the National Marine Fisheries Service [Region] Region (NMFS) in its evaluation of Stranding Agreement renewal requests and new Stranding Agreements proposals. Prior to issuing new Stranding Agreements, the NMFS [Region] Regional Administrator must determine there is a programmatic and/or geographic need for a Stranding Network Participant in the proposed area of response. Geographic or programmatic needs are based on, but not limited to, the following factors: the historic number of stranded marine mammals in an area, the amount of personnel and resources of stranding network participants with existing agreements in the proposed response area, the geographic extent of the proposed response area, and the proximity of the existing and prospective stranding network participants to the proposed response area.

The decision to enter into an Agreement under which an organization may take species under the Marine Mammal Protection Act for the purpose of stranding response is solely at the discretion of the NMFS [Region] Regional Administrator. NMFS [Region] Region is not compelled to enter into or to decline to enter into a Stranding Agreement based on an interested party's adherence with these criteria. NMFS weighs the geographical need, programmatic need, level of expertise, stranding related activities, cooperation, and criteria listed below when making its determination in determining whether to issue a new Stranding Agreement.

2. General Evaluation Criteria for Articles III, IV, and V Authorization (1)

2.1 General Information

The existing or prospective Participant should provide the following information to NMFS as part of their request to obtain or renew an existing Stranding Agreement with NMFS or upon any significant changes to the information:

- 1. Participant Contact Information. This should include:
 - a. Mailing address, phone number, e-mail, and facsimile for all official correspondence.
 - b. Physical address and location of the facility or facilities (if applicable).
 - c. Name, title, and contact information for an authorized representative with signatory authority for the organization Authorized Representative (e.g., Executive Director, Director, President, CEO, etc.).
 - d. [24-hour] contact numbers if applicable, including office, home, and/or cell phone numbers of primary responders, key personnel/volunteers, and veterinarians.
- 2. Description of Organizational Goals, Capability, and Experience. This should include:
 - a. Brief summary of the existing or proposed organization's mission, goals, and objectives and how these complement objectives for the [Region] Regional Stranding Network.
 - b. Brief summary on history and type of organization (e.g., university, governmental, non-profit, aquarium, etc.).
 - c. Description of any past or current collaboration with NMFS, other Stranding Network participants, researchers, or the public.
 - d. Summary of relevant organizational experience with response to live/dead stranding events and /or rehabilitating marine mammals within the past three years.
 - e. An overview of general capabilities to conduct stranding response.
- 3. Proposed Scope and Area of Geographic Response. This should include:
 - a. Brief summary of the existing or proposed scope of the stranding program (e.g., all species of cetaceans, pinnipeds), and whether the request is for response to dead animals only, live and dead animals, and/or rehabilitation.
 - b. Justification and description of the existing or proposed geographic area of coverage and why the area of response is appropriate for the organization (e.g., the amount of personnel/volunteers and resources available, relative to shoreline covered, historic

number of stranding events, etc.). Latitude and longitude of proposed geographic area and maps are especially helpful.

4. Description of Organizational Structure. This should include:

- a. An overview of staffing, personnel, volunteers, veterinarians, the primary representative, and primary responders, including organizational charts, titles, and position descriptions as appropriate.
- b. Brief summary of relevant training, experience, and qualifications for key stranding response personnel, including primary responders, veterinarians and volunteers as appropriate.
- c. Description of how personnel/volunteers will collect, report, and maintain Level A stranding data and conduct basic (Level B) tissue sample collection. This should also address requirements for accurate and timely reporting.
- d. Description of how volunteers are trained and monitored to ensure quality data collection.
- e. Description of how the organization will keep NMFS informed about any changes in key personnel, geographic area of coverage, or capabilities.

5. Equipment and Resources. This should include:

a. Description of resources, supplies and equipment currently available to conduct stranding response (live and/or dead). This could include, but may not be limited to, information on types and availability of necropsy equipment, freezers, trucks, tagging equipment (e.g., roto-tags), stretchers, vessels, triage equipment, and transport equipment, and temporary and/or permanent pools.

6. Rapid Response and Investigation Procedures. This should include:

- a. Procedures for stranding response for dead/live stranded marine mammals.
- b. Human health and safety precautions used.
- c. How calls are handled, availability (e.g., 24 hour pager), and which personnel will respond.
- d. How necropsies will be coordinated and conducted.
- e. Capabilities and general rescue plan, and plans for animal care (e.g., on-site veterinary care) for live animal response including triage, transport, and euthanasia.
- f. Protocols for decision-making when responding to a live animal.
- g. Description of how the organization will coordinate with other Stranding Network members and NMFS.

- 7. Any other relevant documentation (permits, authorizations, agreements, etc.) for review prior to entering into any Stranding Agreement and at any subsequent time as requested by the [Region] Regional Administrator, or when additional documentation is obtained that may become relevant to performance under the Agreement.
- 8. Documentation of experience, ability, and knowledge (e.g., CV, resume, certificates, letters of recommendation, etc.) of key personnel (e.g., primary representative, primary responder). Experience can be obtained through paid employment, internships, volunteering, course work, and/or NMFS approved training.
- 9. For prospective Participants, demonstrate experience working under the direct supervision of an existing Stranding Network Participant in good standing or NMFS for at least three years or equivalent case load. (2) The prospective Participant may apprentice as a "designee" organization under a Stranding Agreement holder to obtain this experience.
- 10. Letter(s) of support from peers such as other stranding network organizations (Stranding Agreement/Designee organizations), universities/researchers, government agencies, non-governmental organizations, professional organizations, etc. Such letters of support could also be provided from the current Stranding Agreement holder under which the Participant received experience and include assurances that the prospective Participant can support programmatic and geographic needs in the area (new Stranding Agreement proposals only).

2.2 General Qualifications for Articles III, IV, and V

NMFS will evaluate existing and prospective participants based on their demonstrated track record and their capabilities in the following areas as described in their request:

- 1. Ability to provide description of [24-hour] on-call coverage for the proposed geographic area of response (e.g., established "hot-line" number, message phone, staffed pager, etc.).
- 2. Demonstrated ability to comply with standard instructions and collect Level A data from stranded marine mammals according to established protocols.
- Ability to conduct full post-mortem exams, including obtaining histopathology samples and other biological samples (if feasible and requested by NMFS).
- 4. Willingness and ability to communicate in a professional manner, and demonstrated ongoing cooperation with NMFS, other network members, the general public, local and state agencies.
- 5. Willingness and ability to cooperate with authorized marine mammal researchers.
- 6. Ability to address health and safety when responding to dead or live stranded marine mammals, or marine mammals in rehabilitation (e.g., a description of the organization's

- operational safety plan or protocols).
- 7. Demonstrated experience specific to the marine mammal species that are most likely encountered in the proposed area of geographic response.

3. Evaluation Criteria for Response to Dead Stranded Marine Mammals - First Response (Article III Authorization) (1)

In addition to the general criteria, Participants proposing to respond to dead stranded marine mammals should provide information that shows the Participant's plan for implementing Article III of the Stranding Agreement, and present evidence that the Participant has the skills, resources, and organizational capabilities to be successful.

3.1 Information for Article III Authorization

Key Personnel. The prospective Participant should have and maintain one Authorized Representative and at least two **Primary Responders**, at least one of whom will be on-site or supervising when dead animals are being examined or handled and is responsible for the day to day operations (i.e., paid and unpaid staff).⁽²⁾ The **Authorized Representative** has signatory authority for the stranding organization and may be the signatory of the stranding agreement (e.g., Executive Director, President, CEO, etc.).

- 1. Additional personnel may be necessary, commensurate with the proposed geographic area of response and frequency of stranding events.
- 2. Equipment List. The prospective Participant should demonstrate they have and maintain equipment appropriate to dead animal stranding response i.e., for dead animal response the equipment list should at least include items necessary for Level A data collection.

3.2 Qualifications for Article III Authorization

- Key personnel should have experience or comparable training to collect Level A data and if
 possible to collect Level B data (i.e., complete necropsy). Requests should address key
 personnel qualifications as follows:
 - a. Experience conducting or observing complete necropsies [on a minimum of six marine mammals with at least three of those necropsies on Code 2 animals.]⁽²⁾
 - b. Ability to identify species of marine mammals in the field (Code 2).
 - c. Ability to accurately identify code condition of marine mammals in the field (Code 1-5).
 - d. Ability to obtain accurate Level A stranding data and if possible, to conduct basic tissue sample (Level B) collection.
 - e. Knowledge and experience complying with Level A data reporting requirements.

- f. Knowledge and experience complying with sampling protocols, sample processing, and shipping procedures.
- g. Knowledge of marine mammal anatomy and physiology.
- h. Knowledge of human health and safety precautions including potential zoonotic marine mammal disease.
- i. Knowledge of state and local disposal policies and rules.

4. Evaluation Criteria for First Response, Triage, and Transport of Live Stranded Marine Mammals (Article IV Authorization) (1)

In addition to criteria in sections I and II, prospective Participants proposing to conduct response to live stranded marine mammals should provide information that shows the Participant's plan for implementing Article IV of the Stranding Agreement, and present evidence that the Participant has the skills, resources, and organizational capabilities to be successful.

4.1 Information for Article IV Authorization

Key Personnel. The prospective Participant should have and maintain one Authorized Representative and at least two **Primary Responders** all with experience in marine mammal stranding response, triage, transport, and/or euthanasia, at least one of whom will be on-site or supervising when animals are being examined or handled and is responsible for the day to day operations (i.e., paid and unpaid staff). The **Authorized Representative** has signatory authority for the stranding organization and may be the signatory of the stranding agreement (e.g., Executive Director, President, CEO, etc.).

- 1. Additional personnel may be necessary, commensurate with the proposed geographic area of response.
- Veterinary Support. The prospective Participant should identify an attending veterinarian and identify at least one backup veterinarian or have a contingency plan for when the attending veterinarian is not available. Requests should provide documentation of the veterinarian's experience (e.g., CV, certificates, licenses, etc.).

4.2 Qualifications for Article IV Authorization

Requests should address key personnel and veterinarian qualifications as follows:

- 1. Key personnel should have experience or comparable training in all aspects of live animal response:
 - a. Experience responding to a minimum of [five] live marine mammal stranding events (note: a mass stranding is considered to be one event). (2)
 - b. Experience providing triage and/or transport for a minimum of [three] live stranded marine mammals during separate stranding events. (2)
 - c. Knowledge and experience monitoring marine mammal vital signs.

- d. Ability to assess the condition of stranded marine mammals and make recommendations concerning immediate release, rehabilitation, or euthanasia.
- e. Ability to accurately identify species of marine mammals in field conditions.
- f. Experience responding to at least one mass stranding event (preferred but not required). (2)
- g. Ability to [draw blood and] make basic measurements (e.g., length).
- h. Ability to tag a marine mammal (e.g., for situations that involve immediate release following assessment).
- i. Ability to communicate professionally with other members of the Stranding Network and take direction from NMFS and other on-site coordinators.
- 2. Attending veterinarians should meet the following criteria:
 - a. Be on-call 24-hours.
 - b. Knowledge and demonstrated experience in monitoring marine mammal vital signs.
 - c. Ability to assess the condition of stranded marine mammals and make recommendations concerning immediate release, rehabilitation, or euthanasia.
 - d. Ability to draw blood from a marine mammal.
 - e. Have the appropriate registrations and licenses (e.g., registered with the Drug Enforcement Administration for handling controlled substances) to obtain the necessary medications and euthanasia drugs.
 - f. Ability to perform humane euthanasia on marine mammals.
 - g. Demonstrated familiarity with marine mammal triage and transport.
 - h. Access to a list of veterinarians with marine mammal expertise to consult with if needed.
 - i. Compliance with any applicable state requirements for veterinary practice on stranded marine mammals.
- 3. The prospective Participant should demonstrate knowledge of national, state, and local/municipal laws relating to live animal response.
- 4. The prospective Participant should have provisions for, and willingness to conduct, humane euthanasia as necessary and appropriate.
- 5. Equipment List. The prospective Participant should have and maintain equipment appropriate to live stranding response, i.e., those items necessary for triage, transport, and/or euthanasia. A complete list of equipment available shall be provided by the prospective Participant.

5. Evaluation Criteria for Rehabilitation and Release of Live Stranded Marine Mammals (Article V Authorization)^(1,3)

In addition to the criteria in sections II, III, and IV (if applicable), Participants requesting authorization to conduct rehabilitation of marine mammals should provide information that shows the Participant's plan for implementing Article V of the Stranding Agreement, and present evidence that the Participant has the skills, resources, and organizational capabilities to be successful. The NMFS document, "Policies and Best Practices: Standards for Rehabilitation Facilities," provides additional detailed guidance for preparing Stranding Agreement requests. This document can be found at http://www.nmfs.noaa.gov/pr/health/eis.htm. Facility operations should be consistent with applicable NMFS policies, guidelines, directives, regulations, and other applicable State and Federal policies, guidelines, directives, regulations, and laws.

5.1 Information for Article V Authorization

The prospective Participant should provide information on the following:

- 1. Facility Capabilities and Procedures. This should include, but not be limited to:
 - a. Information on facilities.
 - i. Pool type (or housing/pool for pinnipeds) design, description, and dimensions.
 - ii. Type of available shelter and/or shading.
 - iii. Maximum holding capacity. Description of facility's maximum holding capacity based on minimum standard space requirements and number of animals housed in each holding area and the availability of qualified personnel as provided in the NMFS document, "Policies and Best Practices: Standards for Rehabilitation Facilities".
 - iv. Water Quality. Description of water, source, quality, and how it is maintained, including how water is tested and frequency of tests.
 - v. How the facility/rehabilitation area is secured from public access.
 - vi. Provisions for isolating marine mammals.
 - vii. How other wild and/or domestic animals will be kept isolated from marine mammals.
 - viii. How animals will be quarantined if necessary.

- b. Information on procedures for:
 - i. Food handling and sanitation.
 - ii. Human health and safety throughout the rehabilitation facility.
 - iii. How medical, husbandry, and other relevant records will be maintained for each animal. Samples of record forms are helpful.
 - iv. Efforts to reduce disease transmission.
 - v. Humane animal care, routine medical procedures, and euthanasia.
- c. Key Personnel. The prospective Participant should have and maintain one Authorized Representative and two primary animal care specialists, all with experience in marine mammal care and rehabilitation. One of these personnel should fulfill the role of the Animal Care Supervisor whom is responsible for overseeing prescribed treatments, maintaining hospital equipment, and controlling drug supplies. The person should be adequately trained to deal with emergencies until the veterinarian arrives, be able to direct the restraint of the animals, be responsible for administration of post-surgical care, and be skilled in maintaining appropriate medical records. It is important that the animal care supervisor should communicate frequently and directly with the attending veterinarian to ensure that there is a timely transfer of accurate information about medical issues. Ideally, this individual should be a licensed veterinary technician or an animal health technician who reports to, or is responsible to, the attending veterinarian. Additional personnel may be necessary, commensurate with the maximum holding capacity. Information regarding key personnel should also include:
 - i. Overview of staffing plan and capabilities for the rehabilitation facility (e.g., veterinarian technicians, food preparation, record keeping, volunteer/shift coordination, equipment, pool maintenance, etc.).
 - Description of on-site experienced personnel who are caring for the animals, including resumes or CVs of all key personnel and documentation of relevant training.
 - iii. Description of how new personnel and volunteers are trained and monitored.
 - iv. Veterinary Support. The prospective Participant should identify an attending veterinarian and identify at least one backup veterinarian for when the attending veterinarian is not available. Requests should provide documentation of the veterinarian's background, experience, and licensing.

- 2. Contingency Plans. A copy of contingency plans for protecting or relocating marine mammals in rehabilitation in case of events such as hurricanes or other natural disasters, unusual mortality events, hazardous waste spills, fire, or planned events such as construction.
- 3. Copies of all applicable Federal, state, and local permits for rehabilitation facilities.
- 4. General plans for release and post-release monitoring of marine mammals in rehabilitation, including:
 - How animals will be assessed for release determinations and who makes the assessment.
 - ii. How the prospective Participant will follow the NMFS Interim Standards for Release of Rehabilitated Marine Mammals (available on the following website: http://www.nmfs.noaa.gov/pr/health/eis.htm).
 - iii. How prospective Participant will conduct tagging, release, and post-release monitoring.
- 5. Resources. Sufficient physical and financial resources to maintain appropriate animal care for the duration of rehabilitation, including costs associated with release (e.g., long term rehabilitation, transport to release site, post release monitoring) or transport to another facility.

5.2 Qualifications for Article V Authorization

Requests should be evaluated based on the following:

- Key personnel should have experience or comparable training in all aspects of marine mammal rehabilitation. Requests should address key personnel qualifications for each evaluation criteria below:
 - a. Experience or education leading to an understanding of the life history, behavior, biology, physiology, and animal husbandry of applicable marine mammals.
 - b. Familiarity with NMFS Interim Rehabilitation Standards, NMFS Interim Standards for Release of Rehabilitated Marine Mammals, and applicable regulations.
 - c. Experience in a supervisory role rehabilitating a minimum of three separate rehabilitation cases (Note: Multiple animals in rehabilitation from a mass stranding are considered to be one case).
 - d. Ability to humanely restrain a marine mammal to conduct basic medical procedures such as: drawing blood from at least two sites, taking fecal, gastric, blowhole/nasal samples, morphometrics, weighing, injections, and tubing.

- e. Experience maintaining and operating a facility/pool for marine mammal care, including familiarity with maintaining proper water quality.
- f. Ability to supervise and coordinate on-site personnel and volunteers.
- g. Ability to conduct necropsies.
- h. Experience with record keeping, such as food intake records, daily behavioral records, medical records, and water quality records (e.g., water temperature, salinity, etc.).
- i. Knowledge of how to design and conduct a behavior ethogram (preferred but not required).
- 2. Attending veterinarians should meet the following criteria:
 - a. Have an active veterinary license in the United States (means a person who has graduated from a veterinary school accredited by the American Veterinary Medical Association Council on Education, or has a certificate issued by the American Veterinary Graduates Association's Education Commission for Foreign Veterinary Graduates), or has received equivalent formal education as determined by NMFS Administrator (adapted from the Animal Welfare Act Regulations 9 CFR Ch. 1).
 - b. Assume responsibility for diagnosis, treatment, and medical clearance for release or transport of marine mammals in rehabilitation (50 CFR 216.27).
 - c. Ability to provide a schedule of veterinary care that includes a review of husbandry records, visual and physical examinations of all the marine mammals in rehabilitation, and a periodic visual inspection of the facilities and records.
 - d. Be available on a 24-hour basis to answer veterinary-related questions, and be available in case of an emergency.
 - e. Ability to perform routine diagnostic and medical procedures on the type of marine mammal most often admitted to the rehabilitation facility (e.g., draw blood, give injections, etc).
 - f. Have marine mammal experience or be in regular consultation with a veterinarian who has marine mammal experience and have access to a list of expert veterinarians to contact for assistance.
 - g. [Reserved. {Have documented one-year clinical experience working with marine mammals, or have a written consulting agreement with an experienced marine mammal veterinarian, which assures availability of consultation when needed.}]
 - h. Ability to conduct full necropsy on marine mammals.
 - Have access to the most recent edition of the CRC "Handbook of Marine Mammal Medicine."

- j. Be familiar with and comply with the standards of veterinary care in the NMFS Best Practices for Marine Mammal Stranding Response, Rehabilitation, and Release -Standards for Rehabilitation Facilities.
- k. Have the appropriate registrations and licenses (e.g., registered with the Drug Enforcement Administration for handling controlled substances) to obtain the necessary medications for the animals housed at that rehabilitation facility.
- 1. Be knowledgeable of species-specific pharmacology.
- m. Have provisions for performance of humane euthanasia.
- n. Ability to write and submit timely disposition recommendations for marine mammals in rehabilitation.
- o. Be knowledgeable of marine mammal zoonotic diseases and appropriate safety precautions.
- 3. A trained volunteer base sufficient to initiate and maintain adequate and appropriate marine mammal care and husbandry and implementation of veterinary direction.
- 4. Knowledge of national, state, and local laws relating to live animal rehabilitation.
- 5. Familiarity with, and a copy of, the most current version of the NMFS Interim Rehabilitation Facility Standards and Interim Standards for Release of Marine Mammals.

6. Evaluation Criteria for Designee Organizations

The purpose of a Designee organization is to assist the Participant with sub-region coordination, response, and/or rehabilitation capability within the Participant's geographic area of responsibility and under the Participant's oversight. If a Participant is proposing oversight of a Designee organization(s), the Participant [must] should provide evidence that the Designee organization has the skills, resources, and organizational capability to respond to dead/live stranded marine mammals [or rehabilitate marine mammals]. In some cases, it may not be possible for each proposed Designee organization to meet all of the evaluation criteria listed below. If this is the case, NMFS needs written assurance and details specifying how the prospective Participant will take responsibility for fulfilling specific qualifications lacking for the Designee organization.

6.1 Information for Designee Organizations for Articles III, IV, and V

- 1. For each proposed Designee organization, the Participant should provide the same information required in sections II through V.
- Justification for Designee. The Participant should submit a justification for the geographic need, and enhancement of response capabilities provided by the Designee organization to the Participant.
- Copy of a written and signed Agreement between the Participant and the Designee that includes a statement that the Designee organization has read and agreed to the terms of the Participants current Stranding Agreement.

6.2 Qualifications for Designee Organizations for Articles III, IV, and V

1. Each proposed Designee organization will be evaluated according to the same required qualifications listed in sections II through V.



FINAL

POLICIES AND BEST PRACTICES

MARINE MAMMAL STRANDING RESPONSE, REHABILITATION, AND RELEASE

STANDARDS FOR REHABILITATION FACILITIES

Prepared by **Laurie Gage, D.V.M., Dipl. ACZM**USDA Animal and Plant Health Inspection Service

Animal Care

Edited by

Janet E. Whaley, D.V.M.

NOAA National Marine Fisheries Service

Marine Mammal Health and Stranding Response Program
1315 East-Highway
Silver Spring, Maryland 20910

February 2009

Standards for Rehabilitation Facilities

Table of Contents

1.	STA	NDARD	S FOR CETACEAN REHABILITATION FACILITIES	1-1
	1.1	Facilit	ties, Housing, and Space	1-1
		1.1.1	Space Requirements for Pool, Bay, or Ocean Pens	
		1.1.2	Pool or Pen Design	
		1.1.3	Shelter, Shading, and Lighting	
		1.1.4	Critical Care Animals and Calves	
		1.1.5	Number of Animals Housed in Each Pool/Pen	
		1.1.6	Housekeeping	
		1.1.7	Pest Control	
		1.1.8	Security for Facility	
	1.2		· Quality	
	1.2	1.2.1	Source and Disposal of Water	
	1.3		Quality Testing.	
	1.5	1.3.1	Water Quality Tests	
		1.3.2	Frequency of Testing in Closed, Semi-Open, or Open Systems	
		1.3.3	Chemical Additives	
		1.3.4	Water Circulation.	
		1.3.5	Salinity	
		1.3.6	pH	
		1.3.7	Water Temperature	
	1.4		ntine	
	1.7	1.4.1	Prevention of Animal to Animal Transmission of Diseases	
		1.4.2	Prevention of Domestic Animal to Marine Mammal Transmission of Discases	
		1.4.3	Prevention of Wild Animal to Marine Mammal Transmission of Diseas	
		1.4.4	Prevention of Marine Mammal to Domestic Animal Transmission of Discas	
		1.4.5	Prevention of Stranded Marine Mammal to Captive Marine Mammal	15Ca5C1-17
		1.4.5	Transmission of Disease	1 17
		1.4.6	Methods to Reduce Spread of Disease from Animals Housed in Open S	
		1.4.0	Pen Systems	
		1.4.7	Evaluation Requirements Before Placing Marine Mammals Together	
		1.4.7	Zoonotic Considerations	
		1.4.6	Pre-Release Guidelines	
	1 5			
	1.5		tionPrimary Enclosure Sanitation	
		1.5.1	•	
	1.0	1.5.2	Sanitation of Food Preparation Areas and Food Receptacles	
	1.6		Handling, and Preparation	
		1.6.1	Diets and Food Preparation	
		1.6.2	Food Storage and Thawing	
		1.6.3	Supplements	
		1.6.4	Feeding	
		1.6.5	Public Feeding	
		1.6.6	Feed Records	
	1.7		nary Medical Care	
		1.7.1	Veterinary Experience	
		1.7.2	Veterinary Program	1-25

	1.8	Labora	tory Tests and Frequency of Testing	1-26
		1.8.1	Laboratory Testing	
	1.9	Record	Keeping and Data Collection	1-28
		1.9.1	Record Keeping	
		1.9.2	Data Collection	1-30
	1.10	Euthan	asia Protocols	1-30
	1.11	Health	and Safety Plans for Personnel	1-31
	1.12	Contin	gency Plans	1-31
	1.13	Viewin	<u>19</u>	1-32
	1.14	Trainin	g and Deconditioning Behaviors	1-32
2.	STA	NDARDS	FOR PINNIPED REHABILITATION FACILITIES	2-1
	2.1	Faciliti	es, Housing, and Space	2-1
		2.1.1	Pool Requirements	2-2
		2.1.2	Dry Resting Area	2-3
		2.1.3	Pool or Pen Design	2-3
		2.1.4	Length of Stay and How it Affects Space	2-4
		2.1.5	Shelter, Shading, and Lighting	2-4
		2.1.6	Air Temperature	2-5
		2.1.7	Housing for Critical Care Animals	2-5
		2.1.8	Housing of Pups	2-6
		2.1.9	Housing of Older Pups	2-7
		2.1.10	Number of Animals Housed in Each Pen/Pool	2-7
		2.1.11	Housekeeping	2-8
		2.1.12	Pest Control	2-8
		2.1.13	Security for Facility	2-9
	2.2	Water	Quality	2-9
		2.2.1	Water Source and Disposal	2-11
	2.3	Water	Quality Testing	2-11
		2.3.1	Water Quality Tests	2-12
		2.3.2	Frequency of Testing in Closed, Semi-open, or Open Systems	2-13
		2.3.3	Chemical Additives	2-13
		2.3.4	Water Circulation	2-14
		2.3.5	Salinity	2-14
		2.3.6	pH	2-14
		2.3.7	Water Temperature	2-15
	2.4	Quaran	ıtine	2-15
		2.4.1	Prevention of Animal to Animal Transmission of Diseases	2-16
		2.4.2	Prevention of Domestic Animal to Marine Mammal Transmission of D	isease2-17
		2.4.3	Prevention of Wild Animal to Marine Mammal Transmission of Diseas	se2-17
		2.4.4	Prevention of Marine Mammal to Domestic Animal Transmission of D	isease2-17
		2.4.5	Prevention of Stranded Marine Mammal to Captive Marine Mammal	
			Transmission of Disease	2-17
		2.4.6	Methods to Reduce Spread of Disease from Animals Housed in Open S	•
			Pen Systems	
		2.4.7	Evaluation Requirements before Placing Marine Mammals Together	
		2.4.8	Zoonotic Considerations	
		2.4.9	Pre-Release Guidelines	
	2.5		ion	
		2.5.1	Primary Enclosure Sanitation	2-20

		2.5.2 Sanitation of Food Preparation Areas and Food Receptacles	2-20
	2.6	Food, Handling, and Preparation	
		2.6.1 Diets and Food Preparation	2-21
		2.6.2 Food Storage and Thawing	2-21
		2.6.3 Supplements	2-23
		2.6.4 Feeding	2-23
		2.6.5 Public Feeding	
		2.6.6 Feed Records	2-23
	2.7	Veterinary Medical Care	2-24
		2.7.1 Veterinary Experience	
		2.7.2 Veterinary Program	2-25
	2.8	Laboratory Tests and Frequency of Testing	2-26
	2.9	Record Keeping and Data Collection	
		2.9.1 Record Keeping	2-29
		2.9.2 Data Collection	
	2.10	Euthanasia	2-30
	2.11	Health and Safety for Personnel	2-31
		Contingency Plans	
	2.13	Viewing	2-31
	2.14	Training and Deconditioning Behaviors	2-32
		References	
3.	Fre	OHENTLY ASKED OHESTIONS	3-1

Introduction

As part of the National Marine Fisheries Service (NMFS) Stranding Agreements, the Agency will require that all rehabilitation facilities meet the Minimum Standards presented in this document. The goal of this document is to set MINIMUM facility, husbandry, and veterinary standards for rehabilitating marine mammals in order to meet the prescribed NMFS Best Practices Marine Mammal Stranding Response, Rehabilitation, and Release - Standards for Release. Likewise some of the standards put forth in this document are based on the U.S. Department of Agriculture (USDA), Animal and Plant Health Inspection Service (APHIS) Animal Welfare Act (AWA) regulations which define minimum standards for permanent captive marine mammals. However, there are some differences between the two documents in that these standards were developed for temporary care and all age groups. RECOMMENDED Standards are included in some sections, and consist of facility design and operational suggestions for optimizing the rehabilitation success rate. Meeting or exceeding the recommended standards may be considered a goal to strive towards when upgrading existing, or designing new facilities or protocols.

It is the intent of NMFS to provide a reasonable process for facilities to be upgraded to meet the minimum standards set forth in this document. Substandard facilities may be improved using funds that may be available through the John H. Prescott Rescue Assistance Grant Program (Prescott Grant). Likewise Prescott Grant funds may also be used to improve facilities that meet minimum standards with the goal to achieve or exceed the recommended standards.

Health and safety practices are highly stressed in this document. NMFS expects that all personnel and volunteers to be trained to the HIGHEST LEVEL of responsibility they are assigned. Rehabilitation facilities are encouraged to comply with Occupational Safety and Health Administration regulations.

Purpose

The purpose of rehabilitation is to provide humane care for stranded marine mammals and to optimize the success of releasing the animals back to the wild. Defining a successful release encompasses many factors. As mandated by Title IV Section 402 (a) of the Marine Mammal Protection Act, NMFS has developed guidance and criteria for release based on optimizing the chances for survival and minimizing the risk to wild populations (NMFS/FWS BEST PRACTICES for Marine Mammal Stranding Response, Rehabilitation, and Release – Standards for Release). These facility standards have been developed to achieve the goals set forth by the Standards for Release.

This document is organized by taxa similar to the Standards for Release. While many aspects of rehabilitating cetaceans and pinnipeds that are the same, there are likewise many significant differences. Water quality, pool space and design, and handling debilitated animals are examples of the bigger differences between facility design and equipment required for rehabilitation of these animals. Rehabilitation of cetaceans requires more expensive facilities, as there must be larger, deeper pools available, salt water systems, and more elaborate filtration in closed system situations. While some facilities have adequate equipment and personnel to rehabilitate pinnipeds, they may not meet the standards required for the rehabilitation of cetaceans. Having two sets of guidelines allows NMFS the flexibility of issuing agreements specific to the types of animals that may be rehabilitated at each facility.

1. Standards for Cetacean Rehabilitation Facilities

1.1 Facilities, Housing, and Space

Pools for stranded cetaceans must be appropriate for the basic needs of the animal including keeping the skin moist, to providing buoyancy, and aiding thermoregulation. Debilitated cetaceans often cannot swim and may require assistance when first introduced to a rehabilitation pool. Cetaceans arriving in a debilitated condition may have needs requiring smaller pools than those that are able to swim and dive upon arrival. Choice of pool size may be important and is case specific. Although chances of survival may be improved if animals capable of swimming are given larger space, deeper pools may make it more difficult and stressful to catch an animal for feeding, hydration, and treatment. Likewise with multiple strandings, grouping animals by size, ability to swim, species, and health status may improve overall survival rates. Placing the larger, more robust animals in separate pools or swimming areas away from the smaller, less dominant and/or more debilitated animals may enhance the success of the rehabilitation efforts for the weaker animals. Species of cetaceans known to be social in nature should be housed with other compatible species. Social compatibility should be considered an important part of appropriate housing. Animals should be closely monitored when introduced to a pool and carefully evaluated for social compatibility.

It is up to the attending veterinarian, as defined in Section 1.7, and experienced rehabilitation staff, to decide how to house the animal most appropriately based on their observations and physical examination.

Each animal admitted to a rehabilitation center should be placed in a quarantine holding area and have a full health evaluation performed by the attending veterinarian. Sufficient quarantine time should be allowed for results from tests and cultures to be evaluated before the animal is placed with animals that are apparently disease free. Cetaceans with evidence of infectious disease must be quarantined (See Section 1.4 Quarantine).

During multiple or unusual stranding situations such as hazardous waste spills, catastrophic weather events, toxic algal blooms, or other events leading to unusually high morbidity, rehabilitation center personnel may need to adjust the number of animals that would be normally housed in each pool, bay or ocean pen. The attending veterinarian is responsible for assuring that the number of animals housed in one pool or pen will be appropriate based on the situation. The number of animals housed should be determined not only by the amount of pool space and size of the animals, but also by the number of qualified personnel available on a per animal basis. The recommended number of

personnel to animals less than 250 kg is 3:1 for critical care cetaceans; 2: 1 - 4 once stabilized, and 1:4 when animals are eating regularly and no longer require regular handing. Larger critical care cetaceans will require more personnel per animal.

Unweaned neonate cetaceans shall not be admitted for rehabilitation without prior approval of NMFS. Unweaned cetaceans, once rehabilitated, are frequently not suitable for release or require stringent release criteria to ensure humane treatment and a successful outcome. A rehabilitation facility needs to thoughtfully consider these types of cases when developing overall facility goals and objectives. If the facility aims to rehabilitate neonatal and/or unweaned calves, then they need to discuss and seek concurrence with NMFS options for final disposition since most of these cases will be nonreleasable. These issues need to be researched, outlined and NMFS approved prior to admitting any cases. The plan should include options and criteria for release if appropriate (e.g., release with mother), considerations for permanent care, and euthanasia.

NMFS Regulation, U.S.C. 50 CFR 216.27(c)(5) states that marine mammals undergoing rehabilitation shall not be subject to public display. The definition of public display under U.S.C. 50 CFR "is an activity that provides opportunity for the public to view living marine mammals at a facility holding marine mammals captive." (See Section 1.13 Viewing).

1.1.1 Space Requirements for Pool, Bay, or Ocean Pens

- All pools or pens must be deep enough for animal(s) to float and submerge and shall be available for all rehabilitating cetaceans. The diameter and depth of the pool for critical care animals is at the discretion of the attending veterinarian.
- Pool depth for non-critical animals (animals able to swim unassisted) must equal one-half the body length or 0.9 meters (3 feet), whichever is greater.
- Pools shall have a minimum horizontal dimension (MHD) of 7.3 meters (24 feet) or two times the actual length of the largest species housed in the pool, whichever is greater.
- Animals housed longer than 6 months must be provided with pools at least 1.5 meters (5 feet)
 deep and must meet the USDA, APHIS AWA MHD standards unless otherwise directed by the
 attending veterinarian. This should be documented and justified with a signed veterinary
 statement in the medical records.

- Pools shall have a depth equal to the body length or 1.8 meters (6 feet), whichever is greater.
- Pools shall have a minimum horizontal dimension of 9.0 meters (30 feet) or two times the average adult length of the largest species in the pool, whichever is greater.

1.1.2 Pool or Pen Design

Pools or pens designed to maximize the ease of handling, and to limit the amount of time the cetacean spends out of water for husbandry or veterinary procedures may help to decrease the stress of handling. Pools designed with a deep and a shallow end work well because the cetaceans may stay in the deep end while the pool level is dropped. The animal requiring treatment may be moved to the shallow end and immediately placed back in the deep end when the treatment has been completed. Pools equipped with a false bottom that can be lifted are ideal because the animal can be caught quickly without dropping the level of the pool water and the animal may be immediately returned to the pool once treatments have been completed. False bottoms in bay or ocean pens will facilitate capture, since there is no convenient way to drop the water level in those situations. Pools equipped with lift-bottoms and/or multi-level pools are recommended, however lift bottoms must be carefully designed when being retrofitted to existing pools.

Scoop-net or trampoline methods may also be used for capture, where a net is placed on the pool or pen bottom under the swimming animal and it is lifted by multiple personnel using tag lines. While this method is an inexpensive alternative to a false floor it may not be suitable for multiple or large animals.

New rehabilitation pools should be designed and constructed to minimize introduction of anthropogenic noise from life-support equipment or other sources. This can be accomplished through sloping of walls, insulation with soil or other materials around the sides of the pool and/or through isolation of noise-generating equipment. Existing pools that do not meet these specifications may be allowed, or a retrofit may be requested if the pools are substandard to the point of becoming an animal welfare issue.

- Any shape pool that meets minimum space standard
- Construction materials
 - o Open water pens shall optimally be constructed of plastic or other rigid netting.

o If cotton or nylon netting material is used it must be small enough gage to prevent entanglement.

RECOMMENDED

- Pools with long axes that provide relief from constant turning while swimming
- Pools designed to promote good water circulation and to minimize anthropogenic noise.
- Single depth pool with false bottom that can be lifted

OR

 Pool with a sloping bottom where the water level may be dropped in the shallow end to facilitate treatment

OR

- Single or multi-depth pool with an adjoining "med pool" with a false bottom that can be lifted
 OR
- Ability to drop a pool in less than 2 hours and refill it to a "swimming level" in less than 30 minutes

1.1.3 Shelter, Shading, and Lighting

Rehabilitation facilities located where there is inclement weather need to provide shelter to rehabilitating animals that may be exposed to extreme heat or cold. Cetaceans held in rehabilitation facilities may not have normal activity levels and thin animals may be unable to thermoregulate properly. These animals may require shade structures to protect them from direct sunlight and extreme heat, or shelter to protect them from extreme cold.

Animals held in indoor facilities should be provided with appropriate light and dark photoperiods which mimic actual seasonal conditions. Light provided in indoor facilities shall be of sufficient intensity to clearly illuminate the pool.

- Shade structures or shelters must be provided to animals when local climatic conditions could compromise the health of the animal noting that some cetaceans undergoing rehabilitation may be unable to swim, dive, or thermoregulate, thus requiring either shelter from the elements or shade.
- Shade structures, where necessary, shall be large enough to provide shade to at least 50% of the MHD surface area determined for the species held in the pool. MHD is defined as 7.3 meters (24 feet) or two times the actual length of the largest species housed in the pool, whichever is greater.

• Lighting should be appropriate for the species.

RECOMMENDED

- Full spectrum lights or a natural source of lighting for animals housed indoors.
- Removable or adjustable shade structures in pens that are easily cleaned and that provide more natural sunlight to animals that are swimming and diving normally.

1.1.4 Critical Care Animals and Calves

Debilitated and ill cetaceans are often sedentary and tend to float at the surface for long periods of time. Some are unable to swim and dive. Some may require support in order to stay afloat enough to breathe regularly. Young calves may be weak and require assistance. Support may be provided by floatation devices attached to the animal or rehabilitation personnel supporting the animal utilizing a variety of methods. A shallow area that allows the animal to rest on the bottom while keeping its blowhole above the surface may also suffice. This shallow resting shelf must be of sufficient depth for larger animals (over 50 kg) to provide adequate buoyancy to prevent organ-crushing. Small cetaceans may also be supported in a stretcher that is hung within an open aluminum frame while maintaining the water depth at the midline of the animal. These animals must be protected from sunrelated skin damage by providing them with shade or covering their exposed skin with an appropriate, non-desiccating sun block that allows proper thermoregulation. Exposed skin may be protected from desiccation with the use of emollients applied to the skin or a water spray.

- Ensure support is available via floatation devices, a shallow resting shelf, sloping beach, suspended stretcher system, or other support for critically ill or neonatal cetaceans that are weak and/or cannot swim normally.
- Monitor animals requiring support.
- Provide sufficient shade.
- Provide a water spray or method for keeping skin moist for cetaceans that cannot swim or dive.
- Control air temperature above the pool to facilitate recovery, protect rehabilitating animals from
 heat or cold extremes, and prevent discomfort. This may be achieved by heating or cooling the
 water appropriately for the species and condition of the animal and/or providing shelter from the
 elements.

1.1.5 Number of Animals Housed in Each Pool/Pen

During multiple or unusual mortality event (UME) strandings the number of cetaceans received by the facility is limited not only by the number and size of the holding pools or pens, but the number of qualified trained rehabilitation staff members available to care for the animals. Due to the intensive 24 hour assistance required for critical care cetaceans, a minimum of two qualified trained staff members are necessary for each and every dependent cetacean on the premises. The maximum number of animals maintained in each pool and onsite at the facility shall be determined by the attending veterinarian and dictated by the number of qualified staff available to care for the animals.

MINIMUM STANDARD

- Provide enough pool space for each animal to swim, dive, and maintain an individual distance of
 one body length from other animals housed in the same pool.
- Provide 2 qualified trained rehabilitation staff members for every critical care or dependent cetacean weighing less than 250 kg. Larger critical care cetaceans will require more personnel to handle each animal.
- Staff must be available on a 24-hour basis for critical animal care.
- Provide one trained staff member for every 3-4 cetaceans undergoing less critical periods of rehabilitation; during reconditioning or during counter-conditioning if training or desensitization was used for feeding stations, medical procedure desensitization or transport approximations.
- Provide one trained staff member for every five cetaceans that are eating regularly and do not require handling.

RECOMMENDED

- Provide enough pools or pool space to house multiple animals in accordance with the calculated space outlined in the APHIS AWA standards for captive cetaceans.
- Provide three qualified trained rehabilitation staff members for every critical care or dependent cetacean.
- Provide two trained staff members for every 1-4 cetaceans undergoing less critical periods of rehabilitation; during reconditioning; or prior to reintroduction.

1.1.6 Housekeeping

MINIMUM STANDARD

- Keep support buildings and grounds as well as areas surrounding rehabilitation pools clean and in good repair.
- Maintain perimeter fences in good repair, and ensure they are an adequate height and construction to keep people, animals, and pests out.
- Ensure primary enclosures housing marine mammals do not have any loose objects, sharp projections, and/or edges which may cause injury or trauma to the marine mammals contained therein.
- Objects introduced as environmental enrichment must be too large to swallow and made of non
 porous cleanable material that is able to be disinfected. Likewise items such as rub ropes shall be
 secured to prevent entanglement.
- All drains and overflows must have screened covers.
- Ensure there are no holes or gaps larger than ½ the size of the head diameter of the calf of the smallest species to be housed.

RECOMMENDED

 Coat all pool and haul-out surfaces with a non-porous, non-toxic, non-degradable cleanable material that is able to be disinfected.

1.1.7 Pest Control

- Establish and maintain a safe and effective program for the control of insects, avian and mammalian pests. This should include physical barriers to prevent feral and/or wild animals from contact with the rehabilitating animals.
- Insecticides or other such chemical agents shall not be applied in a primary enclosure housing marine mammals or a food preparation area except as authorized in writing by the attending veterinarian.
- If applied, all appropriate measures must be taken to prevent direct contact with the insecticide/pesticide, whether airborne or waterborne, by the animal.

1.1.8 Security for Facility

Stranded marine mammals often attract public attention and must be protected from excessive commotion and public contact. Ensuring a quiet stress-free environment for rehabilitating animals may improve their chance to recover and survive. Public viewing of marine mammals is discussed in Section 1.13 of this document.

MINIMUM STANDARD

- Locate rehabilitation facilities at sites that have the ability to be secured from the public.
- Prevent direct public contact with the rehabilitating animals but utilizing appropriate fencing, staff and security personnel.

RECOMMENDED

• Maintain 24- hour monitoring when animals are present or maintain a secure perimeter fence with the ability to lock the area off to the public when staff is not present.

1.2 Water Quality

Water quality is an essential part of keeping cetaceans healthy. Sick or debilitated cetaceans should be housed in pools filled with clean, appropriately treated saltwater to facilitate their recovery.

There are four basic types of water systems:

- Pools with filtration systems (closed systems)
- Pools without filtration systems (dump and fill systems)
- Pools with periodic influx of natural seawater (semi-open systems)
- Open water systems (flow-through pools, bay or sea pens)

There are a number of variables which will affect water quality. The number and size of cetaceans utilizing each pool will vary throughout the year at most rehabilitation facilities. During unusual stranding events the number of cetaceans utilizing one pool may increase dramatically, creating a heavier load of waste which must be handled by the filtration system in closed systems and by the amount of water flow-through in semi-open and open systems.

Filtration or life support systems are essential to maintaining clean water for animals held in closed or semi-closed systems. Life support systems have three basic parts; mechanical filters that remove solids, biological filters or baffles to remove or detoxify chemicals in the water, and disinfecting methods to control or remove pathogens. In addition to maintaining clean water in the animal pools, these systems may be needed to treat waste water, depending on waste water disposal requirements. If a temporary increase in waste production overwhelms part or all of the life support system, a good water quality control program will require alternative options.

The source of water used in closed systems generally is fresh water obtained from municipal sources whereas water in open and semi-open systems comes from a bay or sea source. Municipal fresh water must have salt added to increase the salinity to appropriate levels to maintain cetaceans. Water in closed systems must be regularly filtered through sand and gravel filters to remove particulate matter, and disinfectants such as chlorine or bromine are added at appropriate levels to eliminate pathogens. More elaborate systems utilize ozone to oxidize pathogens in the water. The source should be independent of other rehabilitation and captive animal areas.

Factors that affect water quality are:

- Size of pool or pen
- Efficiency of filtration system or water flow-through rate (tides)
- Water turnover rate
- Number, size and species of animals housed in pool or pen
- Nature and amount of food consumed by animals in pool or pen
- Nature of bottom substrate
- Frequency of cleaning the pool
- Types, amounts, and the frequency with which chemicals are added to the system
- Temperature of the water
- Pathogens in the water
- Biotoxins in open water pens or in pools where the source water comes from the ocean or bay
- Contaminants (oil, pesticides, etc.) in open water pens
- Hazardous waste spills
- Inclement weather
- Sunlight contributing to algae production on pool surfaces, which in turn can support bacteria.

1.2.1 Source and Disposal of Water

The water source for cetaceans housed in closed or semi-closed systems may be municipal water, well water, or water brought into the facility from an adjacent body of water or estuary. The source should be independent of other rehabilitation and captive animal areas.

MINIMUM STANDARD

- Salt water must be readily available to fill pools housing rehabilitating cetaceans unless otherwise directed by the attending veterinarian.
- Fresh water must be available to clean and wash down surrounding areas.
- For pools without adequate filtration systems, drain water from pools daily or as often as necessary to keep the pool water quality within acceptable limits.
- Discharge wastewater in accordance with state or local regulations. Facility managers must seek
 appropriate authorization to dispose of waste water. Documents of authorization or necessary
 permits must be kept on site as part of the administrative record and may be requested by NMFS
 as part of the NMFS Stranding Agreement.
- Chemicals, when necessary, shall be added in appropriate amounts to disinfect the water or adjust the pH, but not added in a manner that could cause harm or discomfort to the animals.
- Have contingency protocols describing how water quality will be maintained during periods of peak animal use.

RECOMMENDED

- Enough salt water must be available to completely fill pools within two hours of draining.
- Maintain a filtration system designed to optimize water quality in each holding pool and decrease water waste.

1.3 Water Quality Testing

It is important to test the water in which the animals live on a regular basis. Coliform bacterial counts are used to monitor the efficiency of the filtration system to eliminate potentially harmful bacteria. Coliform counts should be done at least once per week and more frequently if there are very large or multiple animals utilizing the pool. While coliform numbers may be described as Most Probable Number (MPN) per 100 ml, a more accurate method of measuring coliforms is to determine the total coliform count, or the fecal coliform count.

Temperature of the water is especially important if the animal lacks the ability to thermoregulate. Water may require heating or chilling to aid debilitated animals in their ability to maintain optimal body temperature. Water temperature regulation is not feasible in open water pens, but keeping track of the water temperature in sea pens may aid the staff in making husbandry decisions.

If coliform counts or the water temperature become too high in any system, measures must be taken to correct the problem in a timely manner. A partial-to-total water change may be necessary to correct the problem in a closed or semi-closed system. If the coliform counts are considered too high in sea or bay pens, efforts should be made to circulate clean sea water through the pens using pumps, paddles or other methods of moving water.

Chemicals added to the water may damage eyes and skin, therefore levels must be monitored daily. Emergency chemicals should be on hand such as sodium thiosulfate in case of the accidental hyperchlorination of a system. Salinity may also have an impact on the health of the skin and eyes, as well as the comfort level of the animal, and should be monitored regularly.

1.3.1 Water Quality Tests

- Measure coliform growth weekly.
- Total coliform counts must not exceed 500 per 100 ml or a MPN of 1000 coliform bacteria per 100 ml water. Fecal coliform counts are not to exceed 400 per 100 ml.
- If the above tests yield results that exceed the allowable bacterial count, then two subsequent samples must be taken to repeat the test(s) where the level(s) is/are exceeded. The second sample is to be taken immediately after the initial test result, while the third sample would be taken within 48 hours of the initial test.
- If the averaged value of the three test results still exceeds the allowable bacterial counts, the condition must be corrected immediately or the animals must be moved to a contingency facility.
- Maintain pH between 6.5 and 8.5.
- Maintain salinity between 24 35 ppt.
- Maintain the temperature of the water so that it falls within parameters appropriate for the species.
- Measure oxidant levels in systems which require use of a chemical disinfectant and/or ozone in the system (for closed systems).

- Maintain pH between 7.2 and 8.2.
- Total Coliforms with blanks and controls, fecal Coliform, fecal Strep, and yeast count performed at least weekly.

1.3.2 Frequency of Testing in Closed, Semi-Open, or Open Systems

MINIMUM STANDARD

- Measure water temperature, pH, salinity, chemical additives (if applicable) daily in all pools.
- Measure coliform counts weekly; and more frequently at the discretion of the attending veterinarian.

RECOMMENDED

- If ozone systems are used, measure ozone levels regularly in the animal pools. Ozone levels shall not exceed 0.02 mg/liter.
- Test source and discharge water at least once per day or more frequently for "flow through" systems.
- Maintain records for tests with time, level and results reviewed and signed monthly by the attending veterinarian or the animal care supervisor.

1.3.3 Chemical Additives

Total chlorine = Free chlorine + Combined chlorine.

- Maintain total chlorine below 1.5 ppm, where the combined chlorine shall not exceed 50% of the total chlorine
- All additives must be recorded
- pH may be adjusted chemically for example pH may be raised with sodium carbonate, or soda ash; or lowered with HCl or CO2; but not added in a manner that could cause harm or discomfort to the animals.
- Maintain Material Safety Data Sheet (MSDS) information and signage as well as appropriate handling equipment for the addition of chemicals.

1.3.4 Water Circulation

The amount of water turnover through the filtration system in a closed or semi-open system is important to maintain water quality by removing organic waste and particulate matter. Likewise the amount of water movement through an open water pen is also important in the maintenance of water quality. Generally, adequate tidal action will result in the equivalent of two complete water changes per day.

MINIMUM STANDARD

- Maintain sufficient turnover of water through the filtration system in closed or semi-open systems
 to keep the water quality at or above acceptable limits, with a minimum of two complete water
 changes per day.
- Ensure methods for moving water (water paddles, pumps, spray devices) are available to aerate and move water in open water pens with insufficient flow of tides or water through the enclosures. These methods should be sufficient to provide the equivalent of two water changes per day.

RECOMMENDED

 A minimum full water turnover rate of every four hours for each pool in closed or semi-open systems.

1.3.5 Salinity

Acceptable salinity levels are dependant on the species and condition of the cetacean and the duration of the stay. Most species of cetaceans require a salinity level greater than 24 ppt in order to maintain healthy skin and eyes. Occasionally the attending veterinarian may chose to house the cetacean in fresh or nearly fresh water for a period not exceeding 3 days. Reasons for maintaining cetaceans in fresh or brackish water should be noted in the veterinary record and signed by the veterinarian. Some species of cetacean are better adapted to live in brackish water and may do well in lower salinity levels than other species.

MINIMUM STANDARD

• Maintain salinity levels over 24 ppt unless a written veterinary plan calls for lower salinity levels, or if the animals are housed in sea pens nearby their resident range.

• Ideal salinity levels should approach natural ocean salinity levels (30 – 33 ppt) but acceptable industry standards suggest maintaining cetaceans in water with salinity levels over 24 ppt.

1.3.6 pH

MINIMUM STANDARD

• Maintain pH in a range between 6.5 to 8.5.

RECOMMENDED

• Maintain pH between 7.2 –8.2.

1.3.7 Water Temperature

Many species of cetaceans are adapted to maintain normal body temperatures when living in a broad range of water temperatures. Healthy *Tursiops* have been housed successfully in water ranging from 50° to 80° F. Atlantic white-sided dolphins fail to thrive in water over 80° F and North Atlantic harbor porpoise do best in 45 to 65° F. Some warmer water species, such as a Vaquita, will require consistent warm water environments. It is therefore important to know if the species being rehabilitated comes from a polar, temperate or tropical climate. It is of equal importance to know the temperature range of water in their primary habitat. Young, underweight, and debilitated animals may also require warmer water than found in their primary habitat.

Cetaceans such as bottlenose dolphins adjust their blubber thickness seasonally in response to water temperature. This must be considered when readying rehabilitated animals for release. Therefore animals should be acclimated to an appropriate seasonal water temperature prior to release.

- Hold water temperatures within the normal seasonal habitat temperature range for the species under rehabilitation unless otherwise authorized by the attending veterinarian in writing.
- Provide methods to heat and maintain warm water environments for species that require it, or for debilitated individuals that are incapable of maintaining appropriate body temperature.
- Monitor the temperature of water being heated or cooled.
- Design water systems to minimize the chance of rehabilitating cetaceans from becoming hyperthermic or hypothermic.

Monitor blubber thickness ultrasonically.

1.4 Quarantine

Cetaceans brought to a rehabilitation facility have no medical history and may carry diseases communicable to other marine mammals, other animals, or humans. Likewise, these animals are often debilitated and may suffer from a variety of illnesses which may compromise their immune systems making them susceptible to diseases from other animals and/or the rehabilitation environment. Quarantine areas must be available and proper biosecurity protocols must be in place for all incoming animals at rehabilitation facilities.

Direct contact between the general public and cetaceans undergoing rehabilitation should be avoided because of the zoonotic risk from pathogens carried by marine mammals. There have been documented cases of Brucella, Erysipelothrix, and Blastomyces being passed from cetaceans to humans.

Listed on the following website are numerous other potentially zoonotic marine mammal pathogens (see http://www.vetmed.ucdavis.edu/whc/mmz/). See also: 2004 UC Davis Wildlife Health Center Report for the Marine Mammal Commission – Assessment of the Risk of Zoonotic Disease Transmission to Marine Mammal Workers and the Public: Survey of Occupational Risks.

MINIMUM STANDARD

Maintain sufficient quarantine facilities and space for appropriate quarantine of incoming animals or for holding animals with contagious diseases.

1.4.1 Prevention of Animal to Animal Transmission of Diseases

- Quarantine all new animals in a separate dedicated quarantine area and provide pools that can be
 isolated with the use of dividers, tarps, or physical space from the rest of the animal housing
 areas.
- Have separate filtration and water flow systems for pools in quarantine/isolation areas.
- Use dedicated protective clothing for personnel.
- Use foot baths, glove baths, and methods to disinfect clothing, wet suits, or exposure suits between handling animals within quarantine area and outside of quarantine area.
- Maintain equipment and tools strictly dedicated to the quarantine areas.

- Provide dividers between pens and pools that prevent washdown or splash from moving from one pool to another.
- Provide sufficient space; ideally greater than 20 feet or 6 meters; or solid barriers between animal
 enclosures to prevent direct contact including splashed pool water and airborne disease
 transmission.
- Ensure sufficient air turnover in indoor facilities to prevent transmission of disease. Air turnover should be enough to prevent build-up of heat or chemical fumes and provide a method of bringing fresh air into the facility. There should be sufficient venting or openings to allow movement of air throughout the facility.
- Implement specific quarantine and sanitation procedures to prevent transmission of disease through fomites (personnel, clothing, equipment).
- Thoroughly clean and disinfect buckets, hoses, scales, transport equipment, and cleaning equipment that is moved between animal areas to prevent transmission of pathogens via fomites.
- Place open water pens so effluent is not near water intake.
- Require evaluation and written veterinary approval before placing animals together after quarantine period has been met.

- Provide separate air handling system in indoor facilities.
- Clean and disinfect quarantine pools between uses.

1.4.2 Prevention of Domestic Animal to Marine Mammal Transmission of Disease

- Ensure appropriate fencing and placement of holding pens prevents direct contact between rehabilitating cetaceans and domestic animals.
- Prohibit personal pets from entering the facility and facility grounds. Pets must stay outside the perimeter fence at all times.
- Place foot baths at the entry and exit of animal areas.
- Require quarantine and sanitation protocols are followed to prevent transmission of disease through fomites such as wet suits and equipment.

1.4.3 Prevention of Wild Animal to Marine Mammal Transmission of Disease

- Ensure perimeter fencing will prevent wildlife from entering the rehabilitation premises.
- Provide appropriate rodent and bird control on the premises. Ensure net pens and lagoon areas
 have sufficient secondary fencing to keep wildlife from coming in direct contact with the animals
 housed in the net pens.

1.4.4 Prevention of Marine Mammal to Domestic Animal Transmission of Disease

- Provide appropriate perimeter fencing.
- Require animal personnel to change contaminated clothing and/or disinfect before leaving the rehabilitation premises.
- Require that specific quarantine and sanitation procedures are taken to prevent transmission of disease through fomites such as clothing and equipment.

1.4.5 Prevention of Stranded Marine Mammal to Captive Marine Mammal Transmission of Disease

- Train volunteers and staff to follow appropriate quarantine protocols.
- Establish quarantine protocols that take into consideration the changing status of the stranded animal.
- Establish traffic flow so that volunteers or staff working with stranded animals do not inadvertently travel into a collection animal area.
- Establish decontamination protocols before volunteers or staff members exposed to stranded animals may enter a collection animal area.
- Establish separate restrooms, showers, changing rooms, food preparation areas, etc. for staff and volunteers working with rehabilitating vs. collection animals. Food for rehabilitating animals may be prepared in the collection animal kitchen and taken to the rehabilitation animal area, however any bucket, feed implement or other item must be thoroughly disinfected before it may return to the collection animal area.

1.4.6 Methods to Reduce Spread of Disease from Animals Housed in Open Sea/Bay Pen Systems

- Consideration of substrate, water depth and public access when selecting a site for a sea or bay pen.
- Placement of pens in a secluded area where wild animals and marine mammals are unlikely to come into direct contact with the animals housed in the sea/bay pens; nets should be sufficiently rigid to prevent entanglement by mammals or fish.
- Placing a second set of perimeter nets 10 meters from the sea/bay pens to prevent direct contact with wild marine mammals.
- Do not place sea/bay pens within 1000 meters of any major outflow of storm drains or sewage treatment plants and consider the flow direction or current from these major outflows.
- Place the sea/bay pens over 500 meters and downstream from water intake pipes that bring water into facilities that house marine mammals.
- Place pens in an area where there is ample flow-through of tides/currents.
- Ensure the pens are of sufficient size to minimize biomatter build-up. Each cetacean should be housed in a pen that has a minimum depth of half of their body length, and a minimum horizontal dimension of 24 feet or two full body lengths, whichever is greater.
- Avoid overcrowded pens. Animals may fight with each other when housed too closely together.
 Likewise they must be able to swim and dive normally to maintain optimal muscle condition.
- Have equipment to pump or aerate the water in pens that do not have sufficient tidal action to
 ensure a minimum of two complete water changes per day.
- Place pens in areas where there is sufficient depth to enhance water circulation and reduce pathogen build-up. Daily coliform testing will determine if pathogen build-up exists.
- Place quarantine pens such that tidal action or underwater currents will not flow through sea pens housing healthy animals.

1.4.7 Evaluation Requirements Before Placing Marine Mammals Together

- Complete blood count (CBC)/Chemistries, appropriate cultures, physical examination before moving animals out of quarantine area.
- Review current NMFS recommendations on diseases of concern (i.e. Morbillivirus) and reportable disease (i.e. Brucella and West Nile virus).

- Consider screening for morbillivirus, herpes virus, Brucella, Leptospira, and Toxoplasma utilizing the most current diagnostic tests available.
- If animals are part of a UME, then screening for diseases must be more thorough and in direct coordination with NMFS and through UME coordinators.
- Have contingency plan for animals that are carriers of or actively infected with reportable disease such as brucellosis, herpes virus, leptospirosis, toxoplasmosis, and morbillivirus.

1.4.8 Zoonotic Considerations

- Restrict public access and direct contact with cetaceans due to zoonosis potential and public health hazard of non-trained individuals interacting with sick and injured marine mammals.
- Train staff and personnel about how to prevent contracting zoonotic diseases (*Occupational and Safety Information for Marine Mammal Workers* http://www.vetmed.ucdavis.edu/whc/mmz/).
- Train staff and personnel working directly with stranded cetaceans how to recognize symptoms of zoonotic disease.
- Provide safety equipment such as protective clothing, eye protection and face masks.
- Provide eye flushing stations as used with hazardous materials (HAZMAT) or normal saline bottles to irrigate the eyes.
- Staff with open wounds shall not enter the pool of animals carrying potentially infectious diseases.
- Persons with disabilities, respiratory conditions, infectious diseases or infectious skin conditions shall not enter pools with rehabilitating cetaceans.
- Train staff the basics of sanitation and properly handling contaminated equipment.

1.4.9 Pre-Release Guidelines

 Pre-release health screens and serologic requirements are directed by the NMFS Regional Stranding Coordinator, in coordination with Marine Mammal Health and Stranding Response Program.

1.5 Sanitation

MINIMUM STANDARD

1.5.1 Primary Enclosure Sanitation

- Remove animal and food waste in areas other than the rehabilitation pool from the rehabilitation
 enclosure at least daily, and more often when necessary to prevent contamination of the marine
 mammals contained therein and to minimize disease hazards.
- Remove particulate animal and food waste from rehabilitation/exercise pools at least once daily, but as often as necessary to maintain water quality and to prevent increased health hazards to the marine mammals that use the pools.
- Remove trash and debris from pools as soon as it is noticed, to preclude ingestion or other harm to the animals.
- Clean the walls and bottom surfaces of the rehabilitation/exercise pools as often as necessary to maintain proper water quality.
- Prevent animals from coming in direct contact with disinfectants or aerosolized disinfectants from spray or cleaning hoses.

RECOMMENDED

• Empty and allow pools to dry once each year but dry and hyperchlorine pool bottoms and walls after each use by sick cetaceans.

1.5.2 Sanitation of Food Preparation Areas and Food Receptacles

- Use separate food preparation areas and supplies for rehabilitation vs. collection animals.
- Clean food containers such as buckets, tubs, and tanks, as well as utensils, such as knives and
 cutting boards, or any other equipment which has been used for holding, thawing or preparing
 food for marine mammals after each feeding with detergent and hot water and sanitize with an
 appropriate disinfectant approved for use in food areas at least once a day.
- Clean kitchens and other food handling areas where animal food is prepared after every use, and sanitize at least once weekly using standard accepted sanitation practices.
- Store substances such as cleaning and sanitizing agents, pesticides and other potentially toxic agents in properly labeled containers away from food preparation areas.
- Post MSDS "right to know" documents for staff utilizing cleaning and animal treatment chemicals and drugs.

1.6 Food, Handling, and Preparation

During rehabilitation food for marine mammals shall be wholesome, palatable, free from contamination, and of sufficient quantity and nutritive value to allow the recovery of the animals to a state of good health. Live fish may be fed during rehabilitation but preferences should be given to native prey species. Live fish may contain parasites which could infect compromised animals. Feeding regimens should simulate natural patterns in terms of frequency and quantity to the extent possible while following a prescribed course of medical treatment. Most cetaceans feed repeatedly during a given day.

1.6.1 Diets and Food Preparation

MINIMUM STANDARD

- Prepare the diets with consideration for age, species, condition, and size of marine mammals being fed.
- Feed cetaceans a minimum of three times a day, except as directed by a qualified veterinarian or when following professionally accepted practices.
- Diets reviewed by a nutritionist, attending veterinarian, or the animal care supervisor.
- Train staff to recognize good and bad fish quality.
- Feeding live fish may be required for release determination. See NMFS /FWS Best Practices for Marine Mammal Stranding Response, Rehabilitation, and Release – Standards for Release for more information regarding feeding live fish.
- Food receptacles should be cleaned and sanitized after each use. Food preparation and handling should be conducted so as to minimize bacterial or chemical contamination and to ensure the wholesomeness and nutritive value of the food.

RECOMMENDED

• Feeding patterns should simulate natural patterns in terms of frequency and quantity which may require food to be offered 5 - 10 times daily.

1.6.2 Food Storage and Thawing

MINIMUM STANDARD

• Frozen fish or other frozen food shall be stored in freezers which are maintained at a maximum temperature of 0° F (-18°C).

- The length of time food is stored and the method of storage, as well as the thawing of frozen food should be conducted in a manner which will minimize contamination and which will assure that the food retains optimal nutritive value and wholesome quality until the time of feeding.
- Freezers should only contain fish for animal consumption. Human food or specimens should not be placed in the fish freezer.
- Experienced staff should inspect fish upon arrival to ensure there are no signs of previous thawing and re-freezing, and check temperature monitoring devices in the transport container.
 The fish shipment should be refused or the fish discarded if temperature fluctuations occurred during transport.
- Freezers shall be of sufficient size to allow for proper stock rotation.
- All foods shall be fed to the marine mammals within 24 hours following the removal of such foods from the freezers for thawing.
- If the food has been thawed under refrigeration it must be fed to marine mammals within 12 hours of complete thawing.
- When fish is thawed in standing or running water, the coldest available running water must be used to prevent excess bacterial growth.
- To ensure optimal quality of the fish, and to prevent bacterial overgrowth, do not allow fish to reach room temperature or sit in direct sunlight.
- The thawed fish shall be kept iced or refrigerated until a reasonable time before feeding. This time will vary with ambient temperature.
- Prepared formula should be fed immediately or refrigerated and fed to the marine mammals
 within 24 hours of preparation. Formula, once heated to an appropriate temperature for a feed,
 shall be discarded if it is not consumed within one hour.

RECOMMENDED

- Calculate kilocalories of each type of fish or food items fed to each animal daily.
- Conduct food analysis for protein, fat and water content of each lot of fish used.
- Culture the slime layer from the fish lot prior to thawing for *Erysipelothrix*.

1.6.3 Supplements

MINIMUM STANDARD

• Each animal shall receive appropriate vitamin supplementation which is sufficient and approved in writing by the attending veterinarian.

1.6.4 Feeding

MINIMUM STANDARD

• Food, when given to each marine mammal individually or in groups, must be given by personnel who have the necessary training and knowledge to assure that each marine mammal receives and eats an adequate quantity of food to maximize its recovery or maintain good health. Such personnel is required to recognize deviations in each animal being rehabilitated such that intake can be adjusted and/or supplemented accordingly.

1.6.5 Public Feeding

MINIMUM STANDARD

- Public feeding of animals that are being rehabilitated is **strictly** prohibited.
- Feeding must be conducted only by qualified, trained personnel.

1.6.6 Feed Records

MINIMUM STANDARD

- Maintain feed records on each individual animal noting the actual (not an estimate) individual daily consumption for each animal by specific food type.
- If non-critical animals are housed in groups and are broadcast-fed, then daily individual food consumption estimates are acceptable
- Weigh food before and after each feeding and the record the amount consumed.
- Obtain body weight or girth measurements at least weekly from debilitated easily-handled animals. Girth measurements are taken at the level of the axilla and the anterior insertion of the dorsal fin. Girth measurements are generally less stressful to obtain than weighing the animal.
- Girth measurements or body weight should be obtained as often as practical in the later stages of rehabilitation without causing undue stress to the animal.

1.7 Veterinary Medical Care

All rehabilitation facilities shall have an attending veterinarian. The attending veterinarian is critically involved in making decisions regarding medical care as well as housing and husbandry of resident and newly admitted patients.

1.7.1 Veterinary Experience

MINIMUM STANDARD

The attending veterinarian shall:

- Assume responsibility for diagnosis, treatment, and medical clearance for release or transport of marine mammals in rehabilitation (50 CFR 216.27).
- Ability to provide a schedule of veterinary care that includes a review of husbandry records, visual and physical examinations of all the marine mammals in rehabilitation, and a periodic visual inspection of the facilities and records.
- Be available to examine animals on a regular schedule and emergency basis; daily if necessary.
- Be available to answer veterinary questions on a 24 hour basis.
- Have marine mammal experience or be in regular consultation with a veterinarian who has
 marine mammal experience and have access to a list of expert veterinarians to contact for
 assistance.
- Have an active veterinary license in the United States (means a person who has graduated from a veterinary school accredited by the American Veterinary Medical Association Council on Education, or has a certificate issued by the American Veterinary Graduates Association's Education Commission for Foreign Veterinary Graduates), or has received equivalent formal education as determined by NMFS Administrator (adapted from the Animal Welfare Act Regulations 9 CFR Ch. 1).
- Have the skills to be able to draw blood from, and give injections to the species most commonly
 encountered at the rehabilitation center.
- Be available to examine animals immediately upon admittance to a facility.
- Be available to assess animals during a mass stranding directly or indirectly through trained and qualified primary responders.
- Have contingency plan for veterinary backup.
- Have the appropriate registrations and licenses (e.g., registered with the Drug Enforcement Administration for handling controlled substances) to obtain the necessary medications for the animals housed at that rehabilitation facility.
- Be able to conduct a full post-mortem examination on all species of cetaceans treated at the facility.
- Be knowledgeable and able to perform cetacean euthanasia.
- Be knowledgeable about species-specific pharmacology.

- Must certify in writing that animals are fit for transport.
- Ability to write and submit timely disposition recommendations for marine mammals in rehabilitation.
- Be knowledgeable of marine mammal zoonotic diseases.

RECOMMENDED

All of the above plus:

- Membership in the International Association for Aquatic Animal Medicine.
- Have access to a current version of the CRC "Handbook of Marine Mammal Medicine"
- Complete a course that offers basic medical training with marine mammals such as Seavet, Aquavet, or MARVET.
- Have a minimum of one year of clinical veterinary experience post graduation.
- Have at least one year clinical experience working with the marine mammal type(s) most frequently admitted to the rehabilitation facility
- Be full time employees or contracted veterinarian experienced in cetacean medicine at facilities managing an average of 5 live cetacean cases per year.

1.7.2 Veterinary Program

MINIMUM STANDARD

- Veterinary care for the animals must conform with any State Veterinary Practice Act or other laws governing veterinary medicine which applies to the state in which the facility is located.
- Standard operating procedures should be reviewed and initialed by the attending veterinarian or
 the animal care supervisor annually and/or whenever the document is changed or updated. This
 document may be reviewed by NMFS as part of the NMFS Stranding Agreement or as part of
 inspections.
- Staff caring for animals should be sufficiently trained to assist with veterinary procedures under the direction of the veterinarian and the rehabilitation facility should maintain at least one **Animal Care Supervisor** who is responsible for overseeing prescribed treatments, maintaining hospital equipment, and controlling drug supplies. The person should be adequately trained to deal with emergencies until the veterinarian arrives, be able to direct the restraint of the animals, be responsible for administration of post-surgical care, and be skilled in maintaining appropriate medical records. It is important that the animal care supervisor should communicate frequently

and directly with the attending veterinarian to ensure that there is a timely transfer of accurate information about medical issues.

- Veterinary decisions shall be based on "best practices" (i.e., based on informed opinions and expertise of veterinarians practicing marine mammal medicine).
- A schedule of veterinary care which includes a review of husbandry records, visual and physical
 examinations of the animals, and a visual inspection of the facilities should be implemented.
- A health and safety plan for the staff shall be written and accessible at all times. It shall be reviewed by the attending veterinarian or the animal care supervisor annually or as prescribed by the NMFS Stranding Agreement. Also, it may be beneficial to consult with an occupational health medical professional when developing these plans. All animal care staff will be familiar with the plan. The plan shall include protocols for managing bite wounds.

The following reports may be requested annually by NMFS as required under the NMFS Stranding Agreement or as a part of inspections:

- Standard Operating Procedure (SOP) reviews
- Health and Safety Plan reviews
- Animal acquisitions and dispositions
- National Oceanic and Atmospheric Administration (NOAA) Form 89864, Office of Management and Budget (OMB) #0648-0178 (Level A data)
- NOAA Form 89878, OMB#0648-0178 (Marine Mammal Rehabilitation Disposition Report)
- Case summaries for any rehabilitation performed at a facility, including narrative descriptions of the cases as well as spreadsheets of treatments, blood values, etc.

1.8 Laboratory Tests and Frequency of Testing

Specific requirements for tests will be issued by the NMFS stranding coordinator (or UME Onsite Coordinator) in each region as outlined in the Marine Mammal Health and Stranding Response Program for release determinations, surveillance programs and UME investigations. Routine diagnostic sampling and testing protocols will be determined by the attending veterinarian. NMFS must be provided adequate time and information including a veterinary certificate of health before an animal is released as directed in 50 CFR 216.27 (see NMFS/FWS Best Practices for Marine Mammal Stranding Response, Rehabilitation, and Release – Standards for Release).

1.8.1 Laboratory Testing

MINIMUM STANDARD

- CBC/Serum Chemistry- For most cases, all animals shall have a minimum of two blood samples drawn for CBC with differential and serum chemistry; upon admission and prior to release (see NMFS/FWS Best Practices for Marine Mammal Stranding Response, Rehabilitation, and Release Standards for Release). If duration of rehabilitation is shorter than a week, one blood workup may suffice and is at the attending veterinarian's discretion.
- Fecal analysis for parasites Fecal tests for parasites shall be run upon admission of each animal at the discretion of the attending veterinarian.
- Serology as necessary for release determination based on direction of the NMFS stranding coordinator and the Marine Mammal Health and Stranding Program and for additional clinical diagnosis as deemed appropriate by the attending veterinarian.
- The administration of drugs with potential adverse side-effects may require additional testing.
 For example, the use of ototoxic antibiotics may require subsequent testing of hearing abilities of the animal prior to consideration for release.
- The attending veterinarian or a trained staff member shall perform a necropsy on every animal that dies within 24 hours of death if feasible. If necropsy is to be performed at a later date (ideally no longer than 72 hours postmortem), the carcass should be stored appropriately to delay tissue decomposition.
- Carcass disposal shall be handled in a manner consistent with local and state regulations.
- Perform histopathology on select tissues from each animal that dies at the discretion of the
 attending veterinarian. A complete set of all major tissues should be evaluated if the animal dies
 of an apparent infectious disease process.
- Culture and other diagnostic sampling shall be conducted as directed by the attending veterinarian to determine the cause of stranding or death.
- Contact NMFS for additional laboratory test requirements in all cases of unusual mortality outbreaks or disease outbreaks. More complete testing may be required for diseases of concern.
- For cases involving release decisions, unusual mortality investigations, or surveillance programs, serologic assays may only go to labs that have validated tests approved by NMFS, especially for release decisions or determinations. Guidance will be provided by the NMFS Stranding Coordinators or UME Onsite Coordinator.

- Notify the NMFS Stranding Coordinator of learning of any diseases of concern (e.g., emerging, reportable, and/or zoonotic diseases) that are detected and/or confirmed that could be a potential hazard for public health or animal health (NMFS will provide guidance on reportable diseases as it becomes available).
- NMFS must be provided adequate time and information (including veterinary certificate of health) before the animal is released in all cases as directed in 50 CFR 216.27 (see NMFS Standards for Release). This information is required under 50 CFR 216.27(a) and must be submitted 15 days prior to release unless advanced notice is waived by the NMFS Regional Administrator. Guidance on the waivers is provided in the NMFS/FWS Best Practices for Marine Mammal Stranding Response, Rehabilitation, and Release Standards for Release.

RECOMMENDED

- Complete necropsy performed by the attending veterinarian or a pathologist within 24 hours of death.
- Full histopathology done on tissues from each animal that dies of apparent infectious disease.
- Bank 1cc of serum per blood draw in -80° F freezer.
- Bank heparinized plasma (green top) tube in -80° F one per animal.
- Reproductive status shall be evaluated upon admission and prior to release through analysis of serum progesterone and estrogen levels in females, and testosterone in males. Elevated hormone values in females upon admission will require re-sampling within the first two weeks to assess pregnancy. Monitoring by means of monthly blood sample collection and analysis through the course of rehabilitation is strongly advised. If possible, sampling will be done in conjunction with ultrasonic examination of reproductive tracts.

1.9 Record Keeping and Data Collection

Record keeping is an essential part of the rehabilitation process. Not only do accurate and complete medical records for each stranded cetacean allow the staff to provide consistent and optimal care for each animal, but retrospective records help scientists and veterinarians to make better evaluations on how to treat individuals.

1.9.1 Record Keeping

MINIMUM STANDARD

• Record and report the "Marine Mammal Stranding Report - Level "A".

- Complete the require NMFS Marine Mammal Rehabilitation Disposition Report NOAA 89-878,
 OMB #0648-0178.as in accordance with the NMFS Stranding Agreement
- Maintain and update individual medical records daily on each animal at the rehabilitation center.
- Individually identify each animal with unique field number.
- Keep an accurate description of the animal, including identification/tag number, date and location of stranding, sex, weight, and length at stranding.
- Subjective, objective, assessment and plan (SOAP) based records are preferred.
- Include food intake and medication administered to each animal in the daily records.
- Weight
 - a. Recorded weekly for underweight cetacean calves or as authorized in writing by the attending veterinarian.
 - b. Taken as often as possible for underweight animals without causing undue stress to the animal.
 - c. Recorded on admission and prior to release for larger cetaceans.
- Measure body weight, girths (axilla and anterior insertion of the dorsal fin) and standard straightline and length upon admission, and within one week of release/placement.
- Measure blubber thickness (ultrasonically) at standard sites upon admission, and monitor monthly
 throughout the course of rehabilitation, with a goal of matching blubber to seasonal water
 temperatures.
- Weigh the animal as practical, keeping in mind that obtaining the weight of the animal may be stressful.
- Record all treatments, blood work, test and results and daily observations in the medical records.
- Maintain individual medical records for each animal. Medical records remain on site where the animal is housed and are available for NMFS on site review upon request as stated in the NMFS Stranding Agreement.
- Maintain medical records in an accessible format on site for a minimum of 15 years.
- Maintain up to date water quality records for a minimum of two years.
- Maintain life support system maintenance records.
- Maintain records of water quality additives.

RECOMMENDED

- Full set of standard morphometrics prior to release.
- Photographic documentation, identifying marks, lesions.

- Caloric value of daily food intake calculated and recorded for each animal each day
- Daily weight of calves or emaciated animals at the discretion of the attending veterinarian.
- Maintain food acquisition and analysis records.
- Maintain "paper copy" archive of required NMFS records.

1.9.2 Data Collection

MINIMUM STANDARD

- Written documentation of the medical history, food and observation records must be kept.
- NMFS Required Forms to be completed in writing or submitted electronically in the NMFS
 National Marine Mammal Stranding Database as prescribed in the NMFS Stranding Agreement:
 - a. Marine Mammal Stranding Report Level A (NOAA 89-864, OMB #0648-0178)
 - b. Marine Mammal Rehabilitation Disposition Report (NOAA 89-878, OMB #0648-0178)

RECOMMENDED

- Computerized documentation with hard copies.
- Ability to network with other institutions.
- Maintain real-time accessible compiled comparative data.

1.10 Euthanasia Protocols

MINIMUM STANDARD

- Each institution must have a written euthanasia protocol signed by the attending veterinarian.
- Persons administering the euthanasia must be knowledgeable and trained to perform the procedure.
- Maintain a list of individuals authorized to perform euthanasia signed by the veterinarian.
- Euthanasia shall be performed in a way to minimize distress in the animal.
- Refer to resources such as the American Veterinary Medical Association Panel Report on Euthanasia, the CRC Press Handbook of Marine Mammal Medicine and American Association for Zoo Veterinarians Guidelines for Euthanasia of Nondomestic Animals.
- Appropriate drugs for euthanasia in appropriate amounts for the largest species admitted to the facility shall be maintained in stock on site in an appropriate lockbox or under the control of a licensed veterinarian with a current Drug Enforcement Administration (DEA) license.
- Drugs for euthanasia shall be kept with an accurate inventory system in place.

- DEA laws and regulations and any applicable State Veterinary Practice Acts must be followed when using controlled drugs.
- NMFS may request this information (protocols and DEA number) as part of the NMFS Stranding Agreement.

1.11 Health and Safety Plans for Personnel

There shall be a health and safety plan on site at each rehabilitation facility that identifies all health and safety issues that may be factors when working closely with wild marine mammals. The plan should identify all potential zoonotic diseases as well as including safety plans for the direct handling of all species and sizes of cetaceans seen at that facility. Rehabilitation facilities are encouraged to comply with Occupational Safety and Health Administration regulations.

MINIMUM STANDARD

- Identify all potential zoonotic diseases in a written document available to all personnel.
- Include safety plans for the direct handling of all species and sizes of cetaceans seen at that facility.
- Include safety plan for dealing with handling any untreated discharge water.

1.12 Contingency Plans

Contingency plans shall be in place at each facility and may be required by NMFS as part of the NMFS Stranding Agreement. NMFS may require approved variances or waivers prior to planned projects such as construction, and NMFS may not allow rehabilitation efforts to occur under some circumstances. These plans should addresses in detail the operation of the facility and care of the animals under the following conditions:

- Inclement weather plan, including a hurricane/big storm plans where appropriate.
- Construction in the vicinity of the animal rehabilitation pools recognizing the potential and documented adverse impacts of construction on cetaceans, and including specific reference to how noise, dust, debris, and construction worker access will be controlled, how and how frequently animal health will be monitored, and specific criteria for when construction shall be halted or the animals will be moved to another site out of the construction area if the animals appear to be adversely impacted.
- Power outages, including plans of how to maintain frozen fish stores and life support systems.

- Water shortages.
- "Acts of God" plan which may include floods, earthquakes, hurricanes or other unpredictable problems known to occur on occasion in the region where the facility is located.

1.13 Viewing

NMFS Regulation, U.S.C. 50 CFR 216.2(c)(5) states that marine mammals undergoing rehabilitation shall not be subject to public display. The definition of public display under U.S.C. 50 CFR is "an activity that provides opportunity for the public to view living marine mammals at a facility holding marine mammals captive". Only remote public viewing or distance viewing should be allowed and only when there is no possible impact of the public viewing on the animals being rehabilitated. There is a regulatory requirement for a variance or waiver by NMFS for facilities planning to offer public viewing of any marine mammal undergoing rehabilitation.

1.14 Training and Deconditioning Behaviors

Basic behavioral conditioning of wild cetaceans for husbandry and medical procedure may be warranted during rehabilitation as long as every effort is made to limit reinforced contact with humans. Such conditioning may reduce stress for the animal during exams and acquisition of biological samples. Conditioning may assist with appetite assessment and ensuring that each animal in a group receives the appropriate amount and type of diet and medications.

In some cases, extensive contact with humans, including training, may benefit resolution of the medical case by providing mental stimulation and behavioral enrichment, and may facilitate medical procedures. The relative costs and benefits of training should be evaluated by the attending veterinarian and animal care supervisor and the likelihood of contact with humans following release should be considered. Seeking advice from a qualified cetacean behaviorist (with at least 3 years of experience) may be beneficial.

Behavioral conditioning of cetaceans must be done for the shortest time necessary to achieve rehabilitation goals and is to be eliminated prior to release such that association of food rewards with humans is diminished. If an animal has become accustomed to hand-feeding or boat-following, the animal may approach humans after release. Therefore, these behaviors should be deconditioned or counter-conditioned before the animals can be considered for release. Most behaviors will extinguish through lack of reinforcement, but some may require more concentrated efforts.

Training for research that is above and beyond the scope of normal rehabilitation practices can be approved on a case-by case basis under a NMFS scientific research permit. An exception can be made if the attending veterinarian, facility, and NMFS officials all agree that the research will not be detrimental to the animals' health and welfare and will not impede their ability to be successfully released back to the wild.

2. Standards for Pinniped Rehabilitation Facilities

2.1 Facilities, Housing, and Space

Pools for stranded pinnipeds must be appropriate for the basic needs of the animal including buoyancy and thermoregulation. Debilitated pinnipeds often cannot swim and will avoid water if offered, preferring a haul-out space to a pool. Pinnipeds arriving in a debilitated condition have different needs and may not require pools initially. If no pool is provided to the animal, means of keeping it wet and protected from direct sunlight is essential. The upper critical temperature of California sea lions is lower than most land-dwelling mammals at 24°C (75°F) and with limited thermoregulatory ability, they have special habitat needs in captivity. While dry sea lion coats absorb about 74% and wet California sea lion coats absorb almost 92% of all types of shortwave radiation respectively, a California sea lion with a wet coat exposed to direct sunlight could easily overheat on a hot day if there were no other method to cool the animal. (Langman *et al.*, 1996).

Social compatibility should be considered as a part of appropriate housing. Pinnipeds known to be social should be housed with compatible species whenever possible. Placing larger, more robust animals in separate pens, away from the smaller, weaker, or less dominant animals may enhance the success of the rehabilitation efforts for the weaker animals.

It is up to the attending veterinarian and experienced rehabilitation staff, to decide how to house the animal most appropriately based on their experience, observations, and physical examination.

Each animal admitted to a rehabilitation center should be placed in a quarantine holding area and have a full health evaluation performed by the attending veterinarian, Sufficient quarantine time should be allowed for results from tests and cultures to be evaluated before the animal is placed with animals that are apparently disease free. Pinnipeds with evidence of infectious disease must be held in separate areas from other rehabilitating animals to prevent transmission of disease. There should be sufficient isolation areas to accommodate incoming animals with evidence of disease utilizing methods to control aerosol and water-borne exposure to other on-site animals. (See Section 2.4 Quarantine).

During multiple or unusual stranding situations such as hazardous waste spills, catastrophic weather events, toxic algal blooms, or other events leading to unusually high morbidity or mortality, rehabilitation centers may need to adjust the number of animals that would be normally housed in each pen, pool, or bay or ocean pen. The attending veterinarian will be responsible for assuring that

numbers of animals housed in one pool or pen will be appropriate based on the situation. The number of qualified animal care personnel available to care for the animals could be a limiting factor on how many animals may be housed at each facility.

Care should be taken when hand rearing neonatal otariids, as some species frequently imprint on their caregivers rendering them unsuitable for release. A plan for placing animals in a permanent captive environment should be in place in advance for pinniped pups that are ultimately deemed unreleasable.

NMFS Regulation, U.S.C. 50 CFR 216.2(c)(5) states that marine mammals undergoing rehabilitation shall not be subject to public display. The definition of public display under U.S.C. 50 CFR is "an activity that provides opportunity for the public to view living marine mammals at a facility holding marine mammals captive" (See Section 2.13 Viewing).

2.1.1 Pool Requirements

MINIMUM STANDARD

- Pools shall be available for all pinnipeds under rehabilitation. Critical care animals may be temporarily held without water access at the discretion of the attending veterinarian.
- Critically ill animals or young pups are to be housed appropriately, with the pool size and depth as well as the dry resting area determined by the discretion of the attending veterinarian.
- Pools shall be deep enough for each animal to completely submerge, and shall be at least 0.76 meters or 2.5 feet deep. An exception to this would be temporary pools for young pups or debilitated animals.
- Pools shall be large enough in diameter to allow each animal housed therein to swim.

RECOMMENDED

- Pools shall have a MHD of 1 meter or 1.5 x the length of the largest animal utilizing the pool, whichever is larger.
- The minimum surface area of the pool for non-critical animals shall be at least equal to the dry
 resting area required by USDA, APHIS AWA standards, but using the actual length of the largest
 animal in the enclosure instead of the average adult length.
- The pool shall be at least 0.91 meters deep or one-half the actual length of the longest species contained therein, whichever is greater.

• If adult pinnipeds are commonly rehabilitated, facilities should be designed to accommodate the average number of adult-sized animals that strand each year, and have at least one pool and haulout area that meet USDA APHIS AWA standards.

2.1.2 Dry Resting Area

MINIMUM STANDARD

- One non-critical animal; area of dry resting area = 1.2 x (length of the animal)².
- Two non-critical animals; area of dry resting area = 1.5 x (length of the longest animal)².
- Three or more animals in the same enclosure require the minimum space for two animals and, in addition, enough space for the animals to lay separately with at least one body length from one another, to turn around completely, and to move at least two body lengths in one direction.
- The facility must have a plan to manage adult males.
- Animals may be temporarily housed in smaller areas at the discretion of the veterinarian. The
 attending veterinarian should determine the minimum space which will be most appropriate for
 the age or medical condition of the animal.
- Critical care animals and young pups may be temporarily supplied smaller pools and less dry resting area.

RECOMMENDED

- One to two animals: 2 x (length of longest animal)²
- Three or more animals in the same enclosure: $(length of each animal)^2 \times number of animals in enclosure = number of square feet of required dry resting area (DRA).$

2.1.3 Pool or Pen Design

New rehabilitation pools should be designed and constructed to minimize introduction of anthropogenic noise from life-support equipment or other sources. This can be accomplished through sloping of walls, insulation with soil or other materials around the sides of the pool and/or through isolation of noise-generating equipment. A special exception may be granted by NMFS if existing pools do not meet these specifications and a retrofit is not feasible as long as animal welfare is maintained.

MINIMUM STANDARD

Pools or pens shall be designed for ease of cleaning and handling the animals.

- Open water pens shall optimally be constructed of plastic or other rigid netting.
- If cotton or nylon netting material is used it must be small enough gage to prevent entanglement.

RECOMMENDED

- Pools designed to promote good water circulation and to minimize anthropogenic noise.
- Ability to drop a pool in less than 2 hours and refill it to a "swimming level" in less than 30 minutes or a false bottom or other method utilized for ease of capturing and treating pinnipeds.

2.1.4 Length of Stay and How it Affects Space

Facilities which handle adult animals that are kept for periods longer than six months but less than one year should meet USDA APHIS AWA standards. However the <u>actual</u> length of each animal may be used for each DRA calculation rather than the adult length. After one year, holding space must meet APHIS standards.

2.1.5 Shelter, Shading, and Lighting

Animals housed at rehabilitation facilities must be provided with shelter to provide refuge from extreme heat or cold. Pinnipeds held in rehabilitation facilities may not have normal activity levels and thin animals may be unable to thermoregulate properly. These animals may require shade structures to protect them from direct sunlight and extreme heat, or shelter to protect them from cold temperatures or inclement weather. Animals held in indoor facilities should be provided with appropriate light and dark photoperiods which mimic actual seasonal conditions. At the discretion of the attending veterinarian an exception to refuge from extreme cold during the pre-release conditioning phase may be made. Pinnipeds should be protected at all times from extreme heat.

MINIMUM STANDARD

- Provide shade structures or shelters to animals to aid thermoregulation when local climatic conditions could compromise the health of the animal.
- Provide shade and/or water spray to all pinnipeds that cannot swim and are housed in areas where ambient air temperatures reach > 80° F (26.6° C).
- Lighting in indoor facilities shall be appropriate for the species and shall clearly illuminate the DRA and pool during daylight hours.

RECOMMENDED

- All of the above and a source of natural or full spectrum light for animals housed indoors.
- Removable or adjustable shade structures that may be sanitized regularly in pens to provide more natural sunlight to animals that are swimming and diving normally.

2.1.6 Air Temperature

MINIMUM STANDARD

- Attention to ambient air temperature and humidity should be considered to facilitate recovery,
 protect rehabilitating animals from extremes of heat or cold, and to prevent discomfort.
- Method to raise or lower air temperature, as appropriate to maintain proper body temperature should be available. Access to full shade, constant water sprays and fans may be used for animals that have no access to pools during times when the ambient temperature exceeds 85°F (29.4°C). Likewise radiant heating devices or waterproof heating pads may be utilized when ambient temperatures fall below the comfort level of the animal, which will be determined by the species, age, medical condition, and body condition of the animal.
- Animals should be able to move away from point source heaters. If animals are too debilitated to
 move, temperature of heaters can not exceed the safe range of 60-80°F at skin surface or animals
 must be monitored every 2 hours.
- Large fans or "swamp coolers" available to move air across animals with no access to pools when ambient temperatures reach over 85°F (29.4°C).

RECOMMENDED

- Provide temperature-controlled shelter or holding space for critical care animals or pups.
- Monitor temperature of additional heaters such as heating pads infrared heaters and heat lamps.

2.1.7 HOUSING FOR CRITICAL CARE ANIMALS

Debilitated and ill pinnipeds are often sedentary and haul out or float at the surface of a pool for long periods of time. Young pups may be weak and require assistance moving in and out of pools. A shallow area that allows the animal to rest on the bottom with gradually sloping sides or a ramp equipped with a gripping surface to allow ease in entering and exiting the pool are considered optimal.

MINIMUM STANDARD

- Individual dry haul out space or individual enclosures shall be large enough to accommodate the most common species of pinnipeds rehabilitated routinely at the facility.
- Housing for critically ill animals that will provide shelter from the extremes of heat or cold, and will provide heat as appropriate for animals held in cold climates.
- Access to shallow water and/or water spray for all pinnipeds as advised by the attending veterinarian.
- Barriers sufficient to isolate incoming animals until the attending veterinarian determines them to be free from contagious disease (See Section 2.4 Quarantine).

RECOMMENDED

All of the above minimum standards, plus:

- Individual enclosures for each critical care animal where the dry resting area = (length of the animal)².
- Housing which provides optimal temperature control for critically ill animals (heating and/or air conditioning).

2.1.7 Housing of Pups

Pups of all species have special housing and management needs and require careful monitoring when introducing them to pools. Premature pups may require more time than full-term pups before introducing them to water.

MINIMUM STANDARD

Phocids less than 1 week old:

• Individual housing with fully supervised access to shallow water (< 0.5 meters deep) pools. Full supervision may stop when animals demonstrate ability to swim and haul out.

Otariids less than 3 weeks old:

Individual housing or housing with similarly sized pups with fully supervised access to shallow
water pools (<0.5 meters deep) Full supervision may stop when animals demonstrate ability to
swim and haul out.

• Access to raised platforms in dry resting areas for pups of all ages at the discretion of the veterinarian. Critical or debilitated pups should not be required to lay on concrete or other hard/cold surfaces. Platforms must be low enough for easy access yet high enough to allow the floor to dry under platform. Platforms should be made of material with a sealed cleanable surface and designed to allow for waste to pass through.

RECOMMENDED

• All of the above and with pools designed with a gently sloping side/beach area with "gripping surface" to allow pups to easily haul out without assistance.

2.1.8 Housing of Older Pups

Full term phocids greater than 1 week old and otariids greater than three weeks old

MINIMUM STANDARD

- House pups with similar conspecific age group.
- House pups as individuals or groups with frequent or constant access to deeper water (> 0.5 meters deep).
- Provide a platform or shallow shelf in each pool that allows pups to easily haul out on their own.
- Provide platforms in dry resting areas allowing critical or debilitated pups an alternative to laying on concrete or other hard/cold surfaces (as above).

RECOMMENDED

 Provide a pool designed with a gently sloping side leading to a level beach area that allows pups to easily haul out.

2.1.9 Number of Animals Housed in Each Pen/Pool

During UME strandings, the number of pinnipeds received by the facility is limited not only by the number and size of the holding pools or pens, but the number of qualified trained rehabilitation staff members available to care for the animals. The maximum number of animals maintained in each pool and onsite at the facility shall be determined by the attending veterinarian and dictated by the number of qualified staff available to care for the animals.

MINIMUM STANDARD

• Provide a minimum of three qualified trained rehabilitation staff members on site for the first 25 pinnipeds housed at the facility, and two more trained rehabilitation staff members for every additional 25 pinnipeds. More staff will be required when animals are housed simultaneously in quarantine holding and recovering animal holding areas. Dependant pups are more labor intensive and require more staffing. Staff must be available on a 24-hour basis for critical animal care.

2.1.10 Housekeeping

MINIMUM STANDARD

- Keep support buildings and grounds as well as areas surrounding rehabilitation pools clean and in good repair.
- Maintain perimeter fences in good repair, and ensure they are an adequate height and construction to keep people and animals and pests out.
- Ensure primary enclosures housing marine mammals do not have any loose objects, sharp projections, and/or edges which may cause injury or trauma to the marine mammals contained therein.
- No holes or gaps larger than ½ the size of the head diameter of the pup of the smallest species to be housed.
- All drains and overflows must have screened covers.
- Objects introduced as environmental enrichment must be too large to swallow and made of non porous cleanable material.

RECOMMENDED

 Coat all pool and haul-out surfaces with a non-porous, non-toxic, non-degradable cleanable material that is able to be disinfected.

2.1.11 Pest Control

MINIMUM STANDARD

• Establish and maintain a safe and effective program for the control of insects, avian and mammalian pests. This should include physical barriers to help to prevent feral and/or wild animals from contact with the rehabilitating animals.

- Insecticides or other such chemical agents shall not be applied in a primary enclosure housing marine mammals or a food preparation area except as authorized in writing by the attending veterinarian.
- If applied, all appropriate measures must be taken to prevent direct contact with the insecticide/pesticide, whether airborne or waterborne, by the animal.

2.1.12 Security for Facility

Stranded marine mammals often attract public attention and must be protected from excessive commotion and public contact. Ensuring a quiet stress-free environment for rehabilitating animals may improve their chance to recover and survive. Public viewing of marine mammals is discussed in Section 2.13 of this document.

MINIMUM STANDARD

- Locate rehabilitation facilities at sites that are able to be secured from the public.
- Prevent direct public contact with the rehabilitating animals by utilizing appropriate fencing, staff and security personnel.

RECOMMENDED

 Maintain 24- hour monitoring when animals are present or maintain a secure perimeter fence with the ability to lock the area off to the public when staff is not present.

2.2 Water Quality

There are four basic types of water systems:

- Pools with filtration systems (closed systems)
- Pools without filtration systems (dump and fill systems)
- Pools with periodic influx of natural seawater (semi-open systems)
- Open water systems (Bay or sea pens).

There are a number of variables which will affect water quality. The number and size of pinnipeds utilizing each pool will vary throughout the year at most rehabilitation institutions. During the busy season or during unusual stranding events, the number of pinnipeds utilizing one pool may increase dramatically creating a heavier load of waste which must be handled by the filtration system in closed systems and by the amount of water flow-through in semi-open and open systems. A life support

system is used as one tool in a program of water quality maintenance to provide safe and clean water to the animals.

Filtration or life support systems are essential to maintaining clean water for animals held in closed or semi-closed systems. Life support systems have three basic parts; mechanical filters that remove solids, biological filters or baffles to remove or detoxify chemicals in the water, and disinfecting methods to control or remove pathogens. In addition to maintaining clean water in the animal pools, these systems may be needed to treat waste water, depending on waste water disposal requirements. If a temporary increase in waste production overwhelms part or all of the life support system, a good water quality control program will require alternative options.

Water used in closed systems generally is fresh water obtained from municipal sources, whereas water in open and semi-open systems comes from a bay or sea source. Water in closed systems must be regularly filtered through sand and gravel filters to remove particulate matter, and disinfectants such as chlorine or bromine may be added to eliminate pathogens. More elaborate systems utilize ozone to oxidize pathogens in the water. The source should be independent of other rehabilitation and captive animal areas.

Factors that affect water quality are:

- Size of pool or pen
- Efficiency of filtration system or water flow-through rate (tides)
- Water turnover rate
- Number, size and species of animals housed in pool or pen
- Type and amount of food consumed by animals in pool or pen
- Nature of bottom substrate
- Frequency of cleaning the pool
- Types, amounts, method and the frequency with which chemicals are added to the system
- Temperature of the water
- Pathogens in the water
- Biotoxins in open water pens or in pools where the source water comes from the ocean or bay
- Contaminants (oil, pesticides, etc.) in open water pens
- Hazardous waste spills
- Inclement weather
- Sunlight contributing to algae production on pool surfaces, which in turn can support bacteria.

2.2.1 Water Source and Disposal

The water source for pinnipeds housed in closed or semi-closed systems may be municipal water, well water, or water brought into the facility from an adjacent body of water or estuary. The source should be independent of other rehabilitation and captive animal areas.

MINIMUM STANDARD

- Fresh or salt water must be readily available to fill pools, and fresh water to clean and wash down holding pens daily.
- Drain water as often as necessary to keep the pool water quality within acceptable limits.
- Discharge waste water in accordance with state or local regulations. Facility managers must seek
 appropriate authorization to dispose of waste water. Documents of authorization or necessary
 permits must be kept on site as part of the administrative record and may be requested by NMFS
 as part of the NMFS Stranding Agreement.
- Chemicals, when necessary, shall be added in appropriate amounts to disinfect the water or adjust the pH, but not added in a manner that could cause harm or discomfort to the animals.
- Have contingency protocols describing how water quality will be maintained during periods of peak animal use.
- Water will be clear enough to see animals and bottom of pool and free from obvious solid waste and noxious odors.

RECOMMENDED

- Fresh or ideally salt water must be available to fill pools within two hours of draining.
- Maintain a filtration system designed to optimize water quality in each holding pool and decrease water waste.
- Ability to dechlorinate fresh water for species which require this (i.e., fur seals).
- Protocols in place for maintenance of water quality throughout the year.
- Testing of source and discharge water.

2.3 Water Quality Testing

It is important to test the water in which the animals live on a regular basis. Coliform bacterial counts are used to monitor the efficiency of the filtration system to eliminate potentially harmful bacteria. Coliform counts should be done at least once per week and more frequently if there are very large or multiple animals utilizing the pool. While coliform numbers may be described as Most Probable

Number (MPN) per 100 ml, a more accurate method of measuring coliforms is to determine the total coliform count, or the fecal coliform count.

Temperature of the water is especially important if the animal lacks the ability to thermoregulate. Water may require heating or chilling to aid debilitated animals in their ability to maintain optimal body temperature, although debilitated pinnipeds are likely to haul out, in such case the water temperature becomes less important. Water temperature regulation is not feasible in open water pens, but keeping track of the water temperature in sea pens may aid the staff in making husbandry decisions. If coliform numbers or the water temperature becomes too high in any system, measures must be taken to correct the problem in a timely manner. A partial-to-total water change may be necessary to correct the problem in a closed or semi-closed system. If the coliform counts are considered too high in sea or bay pens, efforts should be made to circulate clean sea water through the pens using pumps, paddles or other methods of moving water.

Chemicals added to the water may damage eyes and skin and must be monitored daily. Salinity, when utilized for rehabilitating pinnipeds, may also have an impact on the health of the skin and eyes, as well as the comfort level of the animal, and should be monitored regularly. Emergency chemicals should be on hand such as sodium thiosulfate in case of the accidental hyperchlorination of a system.

2.3.1 Water Quality Tests

MINIMUM STANDARD

- Measure coliform growth weekly, unless pools are dumped and filled daily.
- Total coliform counts must not exceed 500 per 100 ml or a MPN of 1000 coliform bacteria per 100 ml water. Fecal coliform counts are not to exceed 400 per 100 ml.
- If the above tests yield results that exceed the allowable bacterial count, then two subsequent samples must be taken to repeat the test(s) where the level(s) is/are exceeded. The second sample is to be taken immediately after the initial test result, while the third sample would be taken within 48 hours of the initial test.
- If the averaged value of the three test results still exceeds the allowable bacterial counts, the condition must be corrected immediately or the animals moved to a contingency facility.
- Maintain pH between 6.5 and 8.5.
- Maintain the temperature of the water so that it falls within parameters appropriate for the species, generally between 50-80°F.

• Measure oxidant levels in systems which require use of a chemical disinfectant and/or ozone in the system (for closed systems).

RECOMMENDED

- Maintain pH between 7.2 to 8.2.
- Total Coliforms with blanks and controls, fecal Coliform, fecal Strep, and yeast count performed weekly or as needed.

2.3.2 Frequency of Testing in Closed, Semi-open, or Open Systems

MINIMUM STANDARD

- Measure water temperature, pH, salinity (if applicable), chemical additives (if applicable) daily in all pools.
- Measure coliform counts weekly; and more frequently at the discretion of the attending veterinarian.

RECOMMENDED

- If ozone systems are used, measure ozone levels regularly in the animal pools. Ozone levels shall not exceed 0.02 mg/liter.
- Test source and discharge water at least once per day (more frequently for "flow through" systems).
- Maintain records for tests with time, level and results reviewed and signed monthly by the attending veterinarian or animal care supervisor.

2.3.3 Chemical Additives

Total chlorine = Free chlorine + combined chlorine.

MINIMUM STANDARD

- Maintain total chlorine below 1.5 ppm, where the combined chlorine shall not exceed 50% of the total chlorine.
- All additives must be recorded.
- pH may be adjusted chemically for example pH may be raised with sodium carbonate, or soda ash; or lowered with HCl or CO2; but not added in a manner that could cause harm or discomfort to the animals.

 Maintain MSDS information and signage as well as appropriate handling equipment for the addition of chemicals.

2.3.4 Water Circulation

The amount of water turnover through the filtration system in a closed or semi-open system is important to maintain water quality by removing organic waste and particulate matter. Likewise the amount of water movement through an open water pen is also important in the maintenance of water quality. Generally, adequate tidal action will result in the equivalent of two complete water changes per day.

MINIMUM STANDARD

- Maintain sufficient turnover of water through the filtration system in closed or semi-open systems
 to keep the water quality at or above acceptable limits, with a minimum of two complete water
 changes per day.
- Ensure methods for moving water (water paddles, pumps, spray devices) are available to aerate and move water in open water pens with insufficient flow of tides or water through the enclosures. These methods should be sufficient to provide the equivalent of two water changes per day.

RECOMMENDED

 A minimum full water turnover rate of every four hours for each pool in closed or semi-open systems.

2.3.5 Salinity

Pinnipeds under rehabilitation may be housed in fresh water. However salinity may play a part in eye health, may enhance wound healing, or may be desirable in some other instances. In some cases animals will drink fresh water which may aid in rehydration. Placing animals in water of appropriate salinity shall be left to the discretion of the animal care supervisor and staff in consultation with the attending veterinarian.

2.3.6 pH

MINIMUM STANDARD

• pH shall be held in a range between 6.5 to 8.5.

RECOMMENDED

• Maintain pH between 7.2 to 8.2.

2.3.7 Water Temperature

MINIMUM STANDARD

- Hold water temperatures within the normal habitat temperature range for the species under rehabilitation or as authorized in writing by the attending veterinarian.
- Provide methods to heat and maintain warm water environments for species that require it, or for debilitated or critically ill individuals that are incapable of maintaining appropriate body temperature.
- Monitor temperature of water being heated or cooled.

2.4 Quarantine

Pinnipeds brought to a rehabilitation facility have no medical history and may carry diseases communicable to other marine mammals, other animals, or humans. Likewise, these animals are often debilitated and may suffer from a variety of illnesses which may compromise their immune systems making them susceptible to diseases from other animals. Quarantine areas must be available and proper biosecurity protocols must be in place for all incoming animals at rehabilitation facilities.

Direct contact between the general public and pinnipeds undergoing rehabilitation should be avoided because of the zoonotic risk of some organisms carried by marine mammals. There have been documented cases of Brucella, Leptospira, Mycoplasma (Seal Finger), San Miguel Sea Lion Virus, Influenza A, and Sealpox, being passed from pinnipeds to humans.

Listed on the following website are numerous other potentially zoonotic marine mammal pathogens (see http://www.vetmed.ucdavis.edu/whc/mmz/). See also: 2004 UC Davis Wildlife Health Center Report for the Marine Mammal Commission – Assessment of the Risk of Zoonotic Disease Transmission to Marine Mammal Workers and the Public: Survey of Occupational Risks.

2.4.1 Prevention of Animal to Animal Transmission of Diseases

MINIMUM STANDARD

- Quarantine all new animals in a separate dedicated quarantine area and provide pens/pools that can be isolated with the use of dividers, tarps, or physical space from the rest of the animal housing areas. Animals that are admitted in groups may be quarantined together.
- Provide dividers between pens and pools that prevent washdown or splash from moving from one pool or pen to another.
- Use dedicated protective clothing for personnel- including gloves, eye shields, safety glasses, and/or eye wash stations.
- Use foot baths, glove baths, and methods to disinfect clothing between handling animals within quarantine area and outside of quarantine area.
- Maintain equipment and tools strictly dedicated to the quarantine area or thoroughly disinfect.
- Provide sufficient space or solid-surfaced barriers between animal enclosures to prevent direct contact between animals.
- Provide sufficient air turnover in indoor facilities to prevent transmission of disease. Air turnover should be enough to prevent build-up of heat and provide a method of bringing fresh air into the facility. There should be sufficient venting or openings to allow movement of air throughout the facility.
- Implement specific quarantine and sanitation procedures to prevent transmission of disease through fomites (e.g., clothing, equipment):
 - Thoroughly clean and disinfect buckets, hoses, scales, transport equipment, and cleaning equipment that is moved between animal areas to prevent transmission of pathogens via fomites.
- Place open water pens so effluent is not near water intake.
- Require evaluation and written veterinary approval before placing animals together after quarantine period has been met.

RECOMMENDED

- Provide separate air handling system in indoor facilities.
- Separate entries to quarantine areas with no crossover with the rest of the facility.
- Clean and disinfect quarantine areas between uses.

2.4.2 Prevention of Domestic Animal to Marine Mammal Transmission of Disease

- Ensure appropriate fencing and placement of holding pens to prevent direct contact between rehabilitating pinnipeds and domestic animals.
- Prohibit personal pets within outermost perimeter of facility.
- Require that specific quarantine and sanitation procedures are taken to prevent transmission of disease through fomites such as clothing and equipment.
- Use dedicated carriers for pinnipeds carriers should not be used for other mammals or birds unless they are thoroughly scrubbed and disinfected between uses.

2.4.3 Prevention of Wild Animal to Marine Mammal Transmission of Disease

- Ensure perimeter fencing will deter wildlife from entering the rehabilitation premises.
- Provide rodent control on the premises.
- Ensure net pens and lagoon areas have sufficient secondary fencing to keep wild mammals from coming in direct contact with the animals housed in the net pens.

2.4.4 Prevention of Marine Mammal to Domestic Animal Transmission of Disease

- Provide appropriate perimeter fencing.
- Require animal personnel to change contaminated clothing and/or disinfect before leaving the rehabilitation premises.
- Require that specific quarantine and sanitation procedures are taken to prevent transmission of disease through fomites such as clothing and equipment.
- Follow appropriate release guidelines.

2.4.5 Prevention of Stranded Marine Mammal to Captive Marine Mammal Transmission of Disease

- Train volunteers and staff to follow appropriate quarantine protocols.
- Establish quarantine protocols that take into consideration the changing status of the stranded animal.
- Establish traffic flow so that volunteers or staff working with stranded animals do not inadvertently travel into a collection animal area.

- Establish decontamination protocols before volunteers or staff members exposed to stranded animals may enter a collection animal area.
- Establish separate restrooms, showers, changing rooms, food preparation areas, etc. for staff and volunteers working with rehabilitating vs. collection animals. Food for rehabilitating animals may be prepared in the collection animal kitchen and taken to the rehabilitation animal area, however any bucket, feed implement or other item must be thoroughly disinfected before it may return to the collection animal area.

2.4.6 Methods to Reduce Spread of Disease from Animals Housed in Open Sea/Bay Pen Systems

- Place pens in a secluded area where wild animals and marine mammals are unlikely to come into direct contact with the animals housed in the sea/bay pens.
- Place a second set of perimeter nets 30 feet from the sea/bay pens to prevent direct contact with wild marine mammals. Nets should be sufficiently rigid to prevent entanglement by mammals or fish.
- Do not place sea/bay pens within 1000 meters any major outflow sewage treatment plants and consider the flow direction or current from these major outflows.
- Place the sea/bay pens 500 meters and downstream from water intake pipes that bring water into facilities that house marine mammals.
- Place pens in an area where there is ample flow-through of tides/currents.
- Ensure the pens are of sufficient size to minimize biomatter build-up. Each pinniped should be housed in a pen that has a minimum depth of half of their body length, and a minimum horizontal dimension of two full body lengths.
- Avoid overcrowded pens. Animals may fight with each other when housed too closely together.
- Have equipment to pump or aerate the water in pens that do not have sufficient tidal action to ensure a minimum of two complete water changes per day.
- Place pens in areas where there is sufficient depth to enhance water circulation and reduce pathogen build-up. Weekly coliform testing will determine if pathogen build-up exists. Water circulation may be enhanced using water paddles.
- Place quarantine pens such that tidal action or underwater currents will not flow from quarantine pens through sea pens housing healthy animals.

2.4.7 Evaluation Requirements before Placing Marine Mammals Together

- CBC/Chemistries, appropriate cultures, physical examination before moving animals out of quarantine area and at the discretion of the attending veterinarian.
- Review current NMFS recommendations on diseases of concern and reportable disease such as morbillivirus.
- Consider screening for morbillivirus, herpes virus, brucellosis, leptospirosis, and toxoplasmosis
 utilizing the most current diagnostic tests available and at the discretion of the attending
 veterinarian.
- If animals are part of a UME, then screening for diseases must be more thorough and in direct coordination with NMFS and the UME On-site Coordinators.
- Have contingency plan for animals that are actively infected with or carriers of a reportable disease such as brucellosis, leptospirosis, toxoplasmosis, herpes virus, and morbillivirus.

2.4.8 Zoonotic Considerations

- Restrict public access and direct contact with pinnipeds due to zoonosis potential and public health hazard of untrained individuals interacting with sick and injured marine mammals.
- Train staff and personnel about how to prevent contracting zoonotic diseases (*Occupational and Safety Information for Marine Mammal Workers* http://www.vetmed.ucdavis.edu/whc/mmz/).
- Train staff and personnel working directly with stranded pinnipeds how to recognize symptoms
 of zoonotic disease.
- Train staff the basics of sanitation and properly handling contaminated equipment.
- Provide appropriate safety equipment, as reasonable, such as protective clothing, eye protection and face masks to all staff who may be exposed to zoonotic diseases.
- Provide eye flushing stations as used with HAZMAT or normal saline bottles to irrigate the eyes.
- Staff with open wounds shall not handle animals carrying potentially infectious diseases without appropriate precautions to protect their wound(s).

2.4.9 Pre-Release Guidelines

 Pre-release health screens and serologic requirements are determined by the NMFS Regional Stranding Coordinator and the Marine Mammal Health and Stranding Response Program (see NMFS/FWS Best Practices for Marine Mammal Stranding Response, Rehabilitation, and Release

 Standards for Release).

2.5 Sanitation

2.5.1 Primary Enclosure Sanitation

MINIMUM STANDARD

- Remove animal and food waste in areas other than the rehabilitation pool from the rehabilitation enclosure at least daily, and more often when necessary to prevent contamination of the marine mammals contained therein and to minimize disease hazards.
- Remove particulate animal and food waste, trash, or debris that enter rehabilitation/exercise pens
 or pools at least once daily, but as often as necessary to maintain water quality and to prevent
 increased health hazards to the marine mammals that use the pools.
- Remove trash and debris from pools as soon as it is noticed, to preclude ingestion or other harm to the animals.
- Clean the walls and bottom surfaces of the rehabilitation/exercise pens and pools as often as necessary to maintain a clean environment and proper water quality.
- Ensure appropriate disinfectants mixed to recommended dilutions are utilized to clean pens, equipment, utensils, and feed receptacles and to place in foot baths. These disinfectants should have both bacteriocidal and virocidal qualities.
- Rotate disinfectants on a regular basis to prevent bacterial resistance.
- Prevent animals from coming in direct contact with disinfectants or aerosol from spray or cleaning hoses (i.e., water splashed from floor).

RECOMMENDED

• Empty and allow pools to dry once each year but dry and hyperchlorinate pool bottoms and walls and haul-out areas after each use by sick pinnipeds.

2.5.2 Sanitation of Food Preparation Areas and Food Receptacles

- Use separate food preparation areas and supplies for rehabilitation vs. collection animals.
- Clean food containers such as buckets, tubs, and tanks, as well as utensils, such as knives and
 cutting boards, or any other equipment which has been used for holding, thawing or preparing
 food for marine mammals after each feeding, and sanitize at least once a day. Equipment should
 be cleaned with detergent and hot water, sanitized and dried before reuse.
- Clean kitchens and other food handling areas where animal food is prepared after every use, and sanitize at least once weekly using standard accepted sanitation practices.

- Store substances such as cleaning and sanitizing agents, pesticides and other potentially toxic
 agents in properly labeled containers away from food preparation areas.
- Post MSDS "right to know" documents for staff utilizing cleaning and animal treatment chemicals and drugs.

2.6 Food, Handling, and Preparation

During rehabilitation food for marine mammals shall be wholesome, palatable, free from contamination, and of sufficient quantity and nutritive value to allow the recovery of the animals to a state of good health. Live fish may be fed during rehabilitation but preferences should be given to native prey species. Live fish may contain parasites which could infect compromised animals. Feeding regimens should be tailored to enhance weight gain for underweight animals or growing pups, and should simulate natural patterns in terms of frequency and quantity to the extent possible while following a prescribed course of medical treatment. Most pinnipeds feed several times during a given day

2.6.1 Diets and Food Preparation

MINIMUM STANDARD

- Prepare the diets with consideration for age, species, condition, and size of marine mammals being fed.
- Feed pinnipeds a minimum of twice a day, except as directed by a qualified veterinarian or when following professionally accepted practices.
- Diets reviewed by a nutritionist, attending veterinarian, or the animal care supervisor.
- Train staff to recognize good and bad fish quality.
- Feeding live fish may be required for release determination. See NMFS /FWS Best Practices for Marine Mammal Stranding Response, Rehabilitation, and Release – Standards for Release for more information regarding feeding live fish.
- Food receptacles should be cleaned and sanitized after each use. Food preparation and handling should be conducted so as to minimize bacterial or chemical contamination and to ensure the wholesomeness and nutritive value of the food.

2.6.2 Food Storage and Thawing

• Frozen fish or other frozen food shall be stored in freezers which are maintained at a maximum temperature of 0° F (-18 $^{\circ}$ C).

- The length of time food is stored and the method of storage, as well as the thawing of frozen food should be conducted in a manner which will minimize contamination and which will assure that the food retains optimal nutritive value and wholesome quality until the time of feeding.
- Freezers should only contain fish for animal consumption. Human food or specimens should not be placed in the fish freezer.
- Experienced staff should inspect fish upon arrival to ensure there are no signs of previous thawing and re-freezing, and check temperature monitoring devices in the transport container.
 The fish shipment should be refused, or fish should be discarded if temperature fluctuations occurred during transport.
- Freezers shall be of sufficient size to allow for proper stock rotation.
- All foods shall be fed to the marine mammals within 24 hours following the removal of such foods from the freezers for thawing.
- If the food has been thawed under refrigeration it must be fed to marine mammals within 12 hours of complete thawing.
- When fish is thawed in standing or running water, the coldest available running water must be used to prevent excess bacterial growth.
- To ensure optimal quality of the fish, and to prevent bacterial overgrowth, do not allow fish to reach room temperature or sit in direct sunlight.
- The thawed fish shall be kept iced or refrigerated until a reasonable time before feeding. This time will vary with ambient temperature.
- Prepared formula should be fed immediately or refrigerated and fed to the marine mammals within 24 hours of preparation. Formula, once heated to an appropriate temperature for a feed, shall be discarded if it is not consumed within one hour.

RECOMMENDED

- Calculate kilocalories of each type of fish or food items fed to each animal daily.
- Conduct food analysis for protein, fat and water content of each lot of fish used. Analysis from fish supplier may be used, and a copy should be maintained on site.
- Calculate composition of each diet routinely used.

2.6.3 Supplements

MINIMUM STANDARD

- Each animal shall receive appropriate vitamin supplementation which is sufficient and approved in writing by the attending veterinarian.
- Salt supplements shall be given to pinnipeds housed in fresh water as necessary and as approved by the attending veterinarian.

2.6.4 Feeding

Food, when given to each marine mammal individually or in groups, must be given by an employee or trained personnel who has the necessary training and knowledge to assure that each marine mammal receives an adequate quantity of food to maximize its recovery or maintain good health. Such personnel are required to recognize deviations in each animal being rehabilitated such that food intake can be adjusted accordingly.

2.6.5 Public Feeding

MINIMUM STANDARD

- Public feeding is not allowed for animals that are being rehabilitated.
- Feeding must be conducted only by qualified, trained rehabilitation staff members.

2.6.6 Feed Records

MINIMUM STANDARD

- Maintain feed records for each individual animal noting the individual (not an estimate) daily consumption by specific food type.
- If animals are fed in groups then group feed records shall be maintained and together with daily husbandry notes and weekly weight records ensure evidence of sufficient feed intake.
- Weigh food before and after each feeding individuals and groups and the record the amount consumed.
- Weigh the animal as practical, keeping in mind that obtaining the weight of the animal may stressful.
- If weighing the animal is not an option, obtain the girth measurement at the level of the axilla if possible.

2.7 Veterinary Medical Care

All rehabilitation facilities shall have an attending veterinarian. The attending veterinarian is critically involved in making decisions regarding medical care as well as housing and husbandry of resident and newly admitted patients.

2.7.1 Veterinary Experience

MINIMUM STANDARD

The attending veterinarian shall:

- Assume responsibility for diagnosis, treatment, and medical clearance for release or transport of marine mammals in rehabilitation (50 CFR 216.27).
- Ability to provide a schedule of veterinary care that includes a review of husbandry records, visual and physical examinations of all the marine mammals in rehabilitation, and a periodic visual inspection of the facilities and records.
- Be available to examine animals on a regular schedule and emergency basis.
- Be available to answer veterinary questions on a 24 hour basis.
- Have marine mammal experience or be in regular consultation with a veterinarian who has
 marine mammal experience and have access to a list of expert veterinarians to contact for
 assistance.
- Have an active veterinary license in the United States (means a person who has graduated from a veterinary school accredited by the American Veterinary Medical Association Council on Education, or has a certificate issued by the American Veterinary Graduates Association's Education Commission for Foreign Veterinary Graduates), or has received equivalent formal education as determined by NMFS Administrator (adapted from the Animal Welfare Act Regulations 9 CFR Ch. 1).
- Have the skills to be able to draw blood and give injections to the species most commonly
 encountered at the rehabilitation center.
- Facility management should have contingency plan for veterinary backup.
- Have the appropriate registrations and licenses (e.g., registered with the Drug Enforcement Administration for handling controlled substances) to obtain the necessary medications for the animals housed at that rehabilitation facility.
- Be able to conduct a full post-mortem exam on all species of pinnipeds treated at the facility.
- Be knowledgeable and able to perform pinniped euthanasia.

- Be knowledgeable about species-specific pharmacology.
- Must certify in writing that animals are fit for transport.
- Ability to write and submit timely disposition recommendations for marine mammals in rehabilitation.
- Be knowledgeable of marine mammal zoonotic diseases.

RECOMMENDED

All of the above plus:

- Membership in the International Association for Aquatic Animal Medicine.
- Complete a course which offers basic medical training with marine mammals such as Seavet, Aquavet, or MARVET.
- Have at least one year of clinical experience outside of veterinary school.
- Have access to a current version of the "Handbook of Marine Mammal Medicine" Have basic hands-on veterinary experience with the species most frequently rehabilitated at the facility.
- Be full time employee or the contract veterinarian of record at facilities managing over 50 pinniped cases per year (i.e., live and dead).

2.7.2 Veterinary Program

MINIMUM STANDARD

- Veterinary care for the animals must conform with any State Veterinary Practice Act or other laws governing veterinary medicine which applies to the state in which the facility is located.
- Standard operating procedures should be reviewed and initialed by the attending veterinarian or
 the animal care supervisor annually and/or whenever the document is changed or updated. This
 document may be reviewed by NMFS as part of the NMFS Stranding Agreement or as part of
 inspections.
- Staff caring for animals should be sufficiently trained to assist with veterinary procedures under the direction of the veterinarian and the rehabilitation facility should maintain at least one **Animal Care Supervisor** who is responsible for overseeing prescribed treatments, maintaining hospital equipment, and controlling drug supplies. The person should be adequately trained to deal with emergencies until the veterinarian arrives, be able to direct the restraint of the animals, be responsible for administration of post-surgical care, and be skilled in maintaining appropriate medical records. It is important that the animal care supervisor should communicate frequently

and directly with the attending veterinarian to ensure that there is a timely transfer of accurate information about medical issues.

- Veterinary decisions shall be based on "best practices" (i.e., based on informed opinions and expertise of veterinarians practicing marine mammal medicine).
- A schedule of veterinary care which includes a review of husbandry records, visual and physical examinations of the animals, and a visual inspection of the facilities should be implemented
- A health and safety plan for the staff shall be written and accessible at all times. It shall be reviewed by the attending veterinarian or the animal care supervisor annually or as prescribed by the NMFS Stranding Agreement. Also, it may be beneficial to consult with an occupational health medical professional when developing these plans. All animal care staff will be familiar with the plan. The plan shall include protocols for managing bite wounds.

The following reports may be requested annually by NMFS as required under the NMFS Stranding Agreement or as a part of inspections

- SOP reviews
- Health and Safety Plan reviews
- Animal acquisitions and dispositions
- NOAA Form 89864, OMB#0648-0178 (Level A data)
- NOAA Form 89878, OMB#0648-0178 (Marine Mammal Rehabilitation Disposition Report)
- Case summaries for any rehabilitation performed at a facility, including narrative descriptions of the cases as well as spreadsheets of treatments, blood values, etc.

2.8 Laboratory Tests and Frequency of Testing

Specific requirements for tests will be issued by the NMFS stranding coordinator (or UME Onsite Coordinator) in each region as outlined in the Marine Mammal Health and Stranding Response Program for release determinations, surveillance programs and UME investigations. Routine diagnostic sampling and testing protocols will be determined by the attending veterinarian. NMFS must be provided adequate time and information including a veterinary certificate of health before an animal is released as directed in 50 CFR 216.27 (see NMFS/FWS BEST PRACTICES for Marine Mammal Stranding Response, Rehabilitation, and Release – Standards for Release).

MINIMUM LABORATORY TESTING

- CBC/Serum Chemistry- For most cases, all animals shall have a minimum of two blood samples drawn for CBC with differential and serum chemistry; upon admission and prior to release (see NMFS/FWS Best Practices for Marine Mammal Stranding Response, Rehabilitation, and Release Standards for Release). If duration of rehabilitation is shorter than a week, one blood workup may suffice and is at the attending veterinarian's discretion.
- Fecal analysis for parasites- Fecal tests for parasites shall be run upon admission of each animal at the discretion of the attending veterinarian.
- Serology as necessary for release determination based on direction of the NMFS stranding coordinator and the Marine Mammal Health and Stranding Program each year and for additional clinical diagnosis as deemed appropriate by the attending veterinarian.
- If serology is positive for pathogens of concern NMFS must give final sign off before animal is released.
- Measure body weight, and length upon admission, and within one week of release/placement.
 Measure girth when possible, or whenever a scale is not available to measure weight.
- The attending veterinarian or a trained staff member shall perform a necropsy on every animal that dies within 24 hours of death if feasible. If necropsy is to be performed at a later date (ideally no longer than 72 hours postmortem), the carcass should be stored appropriately to delay tissue decomposition.
- Carcass disposal shall be handled in a manner consistent with local and state regulations.
- Perform histopathology on select tissues from each animal that dies at the discretion of the attending veterinarian. A complete set of all major tissues should be evaluated if the animal dies of an apparent infectious disease process.
- Culture and other diagnostic sampling shall be conducted as directed by the attending veterinarian to determine the cause of stranding or death.
- Contact NMFS for additional laboratory test requirements in all cases of unusual mortality outbreaks or disease outbreaks. More complete testing may be required for diseases of concern.
- For cases involving release decisions, unusual mortality investigations, or surveillance programs, serologic assays may only go to labs that have validated tests approved by NMFS, especially for release decisions or determinations. Guidance will be provided by the NMFS Stranding Coordinators or UME Onsite Coordinator.
- Notify the NMFS Stranding Coordinator of learning of any diseases of concern (e.g., emerging, reportable, and/or zoonotic diseases) that are detected and/or confirmed that could be a potential

- hazard for public health or animal health (NMFS will provide guidance on reportable diseases as it becomes available).
- NMFS must be provided adequate time and information (including veterinary certificate of health) before the animal is released in all cases as directed in 50 CFR 216.27 (see NMFS Standards for Release). This information is required under 50 CFR 216.27(a) and must be submitted 15 days prior to release unless advanced notice is waived by the NMFS Regional Administrator. Guidance on the waivers is provided in the NMFS/FWS Best Practices for Marine Mammal Stranding Response, Rehabilitation, and Release Standards for Release.

RECOMMENDED

- CBC/Serum Chemistry with electrolytes on admission, within the week prior to release, and
 every other week during rehabilitation if restraint for sampling is not detrimental to the health of
 the animal.
- More frequent blood sampling at the discretion of the veterinarian.
- Weight measured on admission, just before release, and weekly for growing pups and underweight animals.
- Weights should be measured monthly for all animals unless the stress of capturing the animal to weigh it outweighs the benefits of the data.
- Complete necropsy performed by a veterinarian or a pathologist within 24 hours of death.
- Full histopathology done on tissues from each animal that dies of apparent infectious disease.
- Bank 1cc of serum per blood draw in -80°F freezer.

2.9 Record Keeping and Data Collection

Record keeping is an essential part of the rehabilitation process. Not only do accurate and complete medical records for each stranded pinniped allow the staff to provide consistent and optimal care for each animal, but retrospective records help scientists and veterinarians make better evaluations on how to treat individuals.

Record Keeping

MINIMUM RECORDS

- Record and report "Level A", and disposition reports as advised by Regional Coordinator and Marine Mammal Rehabilitation Disposition Report (NOAA 89-878, OMB #0648-0178) as in accordance with the NMFS Stranding Agreement.
- Maintain and update individual medical records daily on each animal at the rehabilitation center.
- Individually identify each animal with unique identifier
- Keep an accurate description of the animal, including identification/tag number, date and location of stranding, sex, weight, and length at stranding.
- Subjective, objective, assessment and plan (SOAP) based records are preferred
- Include food intake and medication administered to each animal in the records each day.
- Weight
 - a. Recorded weekly for underweight pinnipeds or pups, and more often if the attending veterinarian feels it is necessary to properly care for the animal.
 - b. Recorded on admission and release for larger pinnipeds.
- Record all treatments, blood work, test and results and daily observations in the medical records.
- Maintain individual medical records for each animal. Medical records remain on site where the animal is housed and are available for NMFS review upon request as stated in the NMFS Stranding Agreement.
- Hold medical records for a minimum of 15 years on site.
- Maintain up to date water quality records.
- Maintain life support system maintenance records.
- Maintain records of water quality additives.

RECOMMENDED RECORD KEEPING

All of the above plus:

- Full set of standard morphometrics prior to release.
- Photographic documentation of animals with significant lesions, identifying marks.
- Caloric value of daily food intake calculated and recorded for each animal.
- Daily weight of underweight pups. Larger species, where pups exceed 50 kg, may require obtaining weights less frequently.

- Monthly weights of larger pinnipeds (where the stress of capture to weigh does not adversely
 affect the rehabilitation efforts).
- Maintain food acquisition and analysis records.
- Maintain "paper copy" archive of required NMFS records.

2.9.1 Data Collection

MINIMUM STANDARD

- Written documentation of the medical history, food and observation records must be kept.
- NMFS Required Forms to be completed in writing or submitted electronically in the NMFS
 National Marine Mammal Stranding Database as prescribed in the NMFS Stranding Agreement:
 - a. NOAA Form 89864, OMB#0648-0178 (Level A data)
 - b. NOAA Form 89878, OMB#0648-0178 (Marine Mammal Rehabilitation Disposition Report).

RECOMMENDED

- Computerized documentation with hard copies.
- Ability to network with other institutions.
- Maintain real-time accessible compiled comparative data.

2.10 Euthanasia

- Each institution must have a written euthanasia protocol signed by the attending veterinarian.
- Persons administering the euthanasia must be knowledgeable and trained to perform the procedure.
- Maintain a list of individuals authorized to perform euthanasia signed by the veterinarian.
- Euthanasia shall be performed in a way to minimize distress in the animal.
- Refer to resources such as the American Veterinary Medical Association Panel Report on Euthanasia, the CRC Press Handbook of Marine Mammal Medicine and American Association for Zoo Veterinarians Guidelines for Euthanasia of Nondomestic Animals.
- Appropriate drugs for euthanasia in appropriate amounts for the largest species admitted to the
 facility shall be maintained in stock on site in an appropriate lockbox or under the control of a
 licensed veterinarian with a current DEA license.
- Drugs for euthanasia shall be kept with an accurate inventory system in place.
- DEA laws and regulations and State Veterinary Practice Acts must be followed when using controlled drugs

 NMFS may request this information (protocols and DEA number) as part of the NMFS Stranding Agreement.

2.11 Health and Safety for Personnel

There shall be a health and safety plan on site at each rehabilitation facility that identifies all health and safety issues that may be factors when working closely with wild marine mammals. The plan should identify all potential zoonotic diseases as well as including safety plans for the direct handling of all species and sizes of pinnipeds seen at that facility. Rehabilitation facilities are encouraged to comply with Occupational Safety and Health Administration regulations.

MINIMUM STANDARD

- Identify all potential zoonotic diseases in a written document available to all personnel.
- Include safety plans for the direct handling of all species and sizes of pinnipeds seen at that facility.
- Include safety plan for dealing with handling any untreated discharge water.

2.12 Contingency Plans

Contingency plans shall be in place at each facility and may be required by NMFS as part of the NMFS Stranding Agreement. NMFS may require approved variances or waivers prior to planned projects such as construction. These plans should address in detail the operation of the facility and care of the animals under the following conditions:

- Inclement weather plan, including a hurricane/big storm plans where appropriate.
- Construction in the vicinity of the animal rehabilitation pens or pools.
- Power outages, including plans of how to maintain frozen fish stores and life support systems.
- Water shortages.
- "Acts of God" plan which may include floods, earthquakes or other unpredictable problems known to occur on occasion in the region where the facility is located.

2.13 Viewing

NMFS Regulation, U.S.C. 50 CFR 216.2(c)(5) states that marine mammals undergoing rehabilitation shall not be subject to public display. The definition of public display under U.S.C. 50 CFR is "an activity that provides opportunity for the public to view living marine mammals at a facility holding

marine mammals captive". Only remote public viewing or distance viewing should be allowed and only when there is no possible impact of the public viewing on the animals being rehabilitated. There is a regulatory requirement for a variance or waiver by NMFS for facilities planning to offer public viewing of any marine mammal undergoing rehabilitation.

2.14 Training and Deconditioning Behaviors

Basic behavioral conditioning of wild pinnipeds for husbandry and medical procedure may be warranted during rehabilitation as long as every effort is made to limit reinforced contact with humans. Such conditioning may reduce stress for the animal during exams and acquisition of biological samples. Conditioning may assist with appetite assessment and ensuring that e each animal in a group receives the appropriate amount and type of diet and medications. In some cases, extensive contact with humans, including training, may benefit resolution of the medical case by providing mental stimulation and behavioral enrichment, and may facilitate medical procedures. The relative costs and benefits of training should be evaluated by the staff veterinarian, and the likelihood of contact with humans following release should be considered.

Behavioral conditioning of pinnipeds must be done for the shortest time necessary to achieve rehabilitation goals and is to be eliminated prior to release such that association of food rewards with humans is diminished. If an animal has become accustomed to hand-feeding the animal may approach humans after release. Therefore, these behaviors should be deconditioned before the animals can be considered for release. Most behaviors will extinguish through lack of reinforcement, but some may require more concentrated efforts.

Training for research that is above and beyond the scope of normal rehabilitation practices can be approved on a case-by case basis under a NMFS scientific research permit. An exception can be made if the attending veterinarian, facility, and NMFS officials all agree that the research will not be detrimental to the animals' health and welfare and will not impede their ability to be successfully released back to the wild.

2.15 References

Langman VA, Rowe M, Forthman D, Whitton B, Langman N, Roberts T, Kuston K, Boling C, and Maloney D. 1996. Thermal Assessment of Zoological Exhibits I: Sea Lion Enclosure at the Audubon Zoo. Zoo Biology 15:403-411.

3. Frequently Asked Questions

Why are there two sets of standards, "minimum" and "recommended", in the facilities guidelines?

The thought behind the two sets of guidelines was to establish a bare minimum standard which every facility should have to meet in order to rehabilitate either pinnipeds or cetaceans. The "recommended" standards are standards considered more ideal to help maximize the success of the rehabilitation effort, and to minimize the potential spread of disease. Many facilities exceed the recommended standard.

Facilities that just meet the minimum standards may wish to improve their facility over time. The Facilities Guidelines could serve as a method of justifying and helping to secure Prescott Funds or other funding to make improvements to bring a facility up to the recommended standards.

Why are there separate standards for pinnipeds and cetaceans?

While many aspects of rehabilitating cetaceans and pinnipeds that are the same, there are likewise many significant differences. Water quality, pool space and design, and handling debilitated animals are examples of the bigger differences between facility design and equipment required for rehabilitation of these animals. Rehabilitation of cetaceans requires more expensive facilities, as there must be larger, deeper pools available, salt water systems, and more elaborate filtration in closed system situations. While some facilities have adequate equipment and personnel to rehabilitate pinnipeds, they may not meet the standards required for the rehabilitation of cetaceans. Having two sets of guidelines allows NMFS the flexibility of issuing agreements specific to the types of animals that may be rehabilitated at each facility.

Many of the standards listed appear to be directly from the AWA standards. Why don't you just state that the facilities will meet all of the AWA regulations? What if the AWA regulations change?

AWA regulations have specific engineering standards to cover captive marine mammals. These standards for pool size and depth are based on captive adult-sized animals. The majority of pinnipeds admitted to most rehabilitation facilities are pups, juveniles, and sub-adults, and because they are not going to be permanent members of a collection, pool size may be smaller than the minimum sizes

stated in the AWA regulations. Cetacean facility guidelines minimum pool sizes are closer to the AWA regulations in pool size, but not identical, as these animals are not considered to be permanent residents.

AWA regulations may change, however these Facilities Guidelines were created with the consideration that animals being rehabilitated are not permanent residents of the facility. Therefore even if AWA regulations change, it is likely, the Stranding Network Facilities Guidelines will remain the same. Facilities Guidelines apply to the wild animals held by participants of the stranding network, whereas the AWA regulations refer to captive animals owned by the licensees.

Under Water Quality, no mention is made regarding protecting staff and public from discharged water.

This is covered by the statement that "All water must be discharged according to State and Local Regulations". Since state and local regulations vary, it is up to each institution to ensure their discharge policy conforms to the regulations in their area. These regulations should take into consideration the public exposure to the discharged water from the rehabilitation facility. Likewise all rehabilitation facilities should have Standard Operating Procedures in place to protect their staff from hazards which may be posed by the rehabilitation of marine mammals.



NOAA National Marine Fisheries Service Office of Protected Resources



U.S. Fish and Wildlife Service Fisheries and Habitat Conservation Marine Mammal Program

FINAL

POLICIES AND BEST PRACTICES

MARINE MAMMAL STRANDING RESPONSE, REHABILITATION, AND RELEASE

STANDARDS FOR RELEASE

Prepared by

Janet E. Whaley, D.V.M.

NOAA National Marine Fisheries Service

Marine Mammal Health and Stranding Response Program
1315 East-Highway
Silver Spring, Maryland 20910

Rose Borkowski, D.V.M.

Edited by **Janet E. Whaley, D.V.M.**

February 2009

Standards for Release

Table of Contents

1.	INT	RODUCTION	1-1
	1.1	Background	1-1
	1.2	Review of Key Legislation Pertinent to Marine Mammal Rehabilitation and Release	
		the Wild	
	1.3	Structure of the Document	
	1.4	Funding	1-4
2.	GEN	FERAL PROCEDURES	2-1
	2.1	Stranding Agreements, MMPA 109(h) Authority, and Permits for Stranding Respon	
		for ESA species	
		2.1.1 NMFS Policies	
	2.2	2.1.2 FWS Policies	
	2.2	Parties Responsible for Release Determinations and Overview of Agency Approval.	
	2.3	Documentation for Rehabilitation and Release of Marine Mammals	
		2.3.1 NMFS	
	2.4	2.3.2 FWS	
	2.4 2.5	Emergency or Special Situations	
3.	Gui	DELINES FOR RELEASE OF REHABILITATED CETACEANS	3-1
	3.1	Introduction	
	3.2	Overview of "Release Categories" for Cetaceans	
	3.3	Historical Assessment of Cetaceans	
	3.4	Developmental Assessment of Cetaceans	
	3.5	Behavioral Assessment of Cetaceans	
		3.5.1 Breathing, Swimming and Diving	
		3.5.2 Aberrant Behavior	
		3.5.3 Auditory and Visual Acuity	
		3.5.4 Prey Capture	
		3.5.5 Predatory Avoidance	
	26	3.5.6 Social Factors Medical and Rehabilitation Assessment of Cetaceans	
	3.6 3.7	Release Site Selection for Cetaceans	
	3.8	Marking for Individual Identification of Cetaceans Prior to Release	
	3.9	Post-Release Monitoring of Cetaceans	
		Decision Tree – Cetacean Release Categories	
	3.10	3.10.1 Releasable	
		3.10.2 Conditionally Releasable	
		3.10.3 Non-Releasable	
4.	Gui	DELINES FOR RELEASE OF REHABILITATED PINNIPEDS	
	4.1	Introduction	
	4.2	Overview of Release Categories for Pinnipeds	
	4.3	Historical Assessment of Pinnipeds.	
	4.4	Developmental Assessment of Pinnipeds	
	4.5	Behavioral Assessment of Pinnipeds	
		1	

		4.5.1 Breathing, Swimming, Diving, Locomotion on Land	4-7
		4.5.2 Aberrant Behavior	4-7
		4.5.3 Auditory and Visual Function	
		4.5.4 Prey Capture	
	4.6	Medical Assessment of Pinnipeds	
	4.7	Release Site Selection for Pinnipeds	
	4.8	Identification of Rehabilitated Pinnipeds Prior to Release	
	4.9	Post-Release Monitoring of Pinnipeds	4-12
5.	Gui	DELINES FOR RELEASE OF REHABILITATED MANATEES	 5- 1
	5.1	Introduction	5-1
	5.2	Overview of Release Categories for Manatees	5-2
	5.3	Historical Assessment of Manatees	5-3
	5.4	Developmental Assessment of Manatees	5-4
	5.5	Behavioral Assessment of Manatees	5-4
	5.6	Medical Assessment of Manatees	5-5
	5.7	Decision Tree for Release Categories - Manatees	5-6
		5.7.1 RELEASABLE	
		5.7.2 CONDITIONALLY RELEASABLE	
		5.7.3 CONDITIONALLY NON-RELEASABLE	
		5.7.4 NON-RELEASEABLE	
	5.8	Pre-release Requirements for Manatees	
	5.9	Release and Post-release Logistics for Manatees	5-10
	5.10	Manatee Rescue, Rehabilitation, and Rescue Program Reporting/Requesting	~ 11
		Requirements	
6.	Gui	DELINES FOR RELEASE OF REHABILITATED SEA OTTERS	 6- 1
	6.1	Introduction	6-1
	6.2	Developmental Assessment of Sea Otter Pups	
	6.3	Behavioral Assessment of Sea Otters	6-2
	6.4	Medical Assessment of Sea Otters	
	6.5	Release Categories for Sea Otters	
	6.6	Identification of Sea Otters Prior to Release	6-3
	6.7	Release Site Selection for Sea Otters	
	6.8	Post-Release Monitoring of Sea Otters	6-4
7.	Pol	ICIES REGARDING RELEASE OF REHABILITATED POLAR BEARS	 7- 1
8.	REF	ERENCES	8- 1
		Figures	
Figu		Documentation and Procedures Following Submission of the Written "Release	2.5
Ei.~		termination Recommendation."Steps and General Parameters for Animal Release Assessment	
rugt	115 2.2	sieps and Ocheral Farameters for Ammal Refease Assessment	∠-10

Appendices

- **Appendix A-** Chronology of the Development of the Release Criteria
- Appendix B- Key Legislation: Marine Mammal Rescue, Rehabilitation, and Release to the Wild
- Appendix C- Required Reporting and Documentation
- **Appendix D-** Diseases of Current Concern for Cetaceans
- Appendix E- Diseases of Current Concern for Pinnipeds
- **Appendix F-** Diseases and Issues of Current Concern for Manatees
- Appendix G- Diseases of Current Concern for Sea Otters
- **Appendix H-** Contact Information for NMFS and FWS National and Regional Stranding Support Staff
- Appendix I- Cetacean and Pinniped-Species Specific Developmental Stages (Age-Length) and Social Dynamics
- **Appendix J-** "Recommended" Standard Checklists to Determine Release Category of All Rehabilitated Cetaceans and Pinnipeds (except walrus)

Executive Summary

Rescue, rehabilitation, and release of wild marine mammals is allowed for authorized individuals under listed conditions by the Marine Mammal Protection Act (MMPA) [16 U.S.C. 1379 § 109(h)]. Section 402(a) of Title IV of the MMPA specifically mandates that "The Secretary shall... provide guidance for determining at what point a rehabilitated marine mammal is releasable to the wild" [16 U.S.C. 1421 §402(a)]. This document fulfills the statutory mandate and is not intended to replace marine mammal laws or regulations.

In accordance with the MMPA, these guidelines were developed by the National Oceanic and Atmospheric Administration's (NOAA) National Marine Fisheries Service (NMFS) and the U.S. Fish and Wildlife Service (FWS) in consultation with marine mammal experts through review and public comment on the 1997 draft NOAA Technical Memorandum "Release of Stranded Marine Mammals to the Wild: Background, Preparation, and Release Criteria." Comments from the public review process and other outstanding issues were compiled by NMFS and FWS. The agencies consulted with experts in three areas: cetaceans, pinnipeds and sea otters, and manatees. The experts reviewed and discussed the public comments and provided individual recommendations. This current document encompasses revisions and updates to the 1997 draft and is titled differently.

These guidelines provide an evaluative process to help determine if a stranded wild marine mammal, following a course of treatment and rehabilitation, is suitable for release to the wild. These guidelines describe "Release Categories" for rehabilitated marine mammals of each taxonomic group (i.e., cetaceans, pinnipeds, manatees, sea otters and polar bears). After completing a thorough assessment as prescribed, the release candidates are to be assigned to a Release Category as follows: **Releasable**, **Conditionally Releasable**, **Conditionally Non-releasable** (**Manatees only**), and **Non-releasable**. This document establishes essential release criteria that trained experts should use to determine whether or not individual animals are healthy enough to release into the wild. The essential release criteria are assessed in the following categories:

- 1) Historical Assessment
- 2) Developmental and Life History Assessment
- 3) Behavior Assessment and Clearance
- 4) Medical Assessment and Clearance
- 5) Release Logistics
- 6) Post Release Monitoring

By using clearly defined Release Categories for rehabilitated marine mammals, NMFS and FWS can evaluate and support the professional discretion of the attending veterinarian and their assessment team (i.e., biologists, veterinarians, animal care supervisors, and other team members of the marine mammal stranding network). Based on these Release Categories, NMFS and FWS can consult experts on challenging cases in which the survival of the rehabilitated marine mammal or its potential to pose a health risk to wild marine mammals is in question.

Refinement of requirements and guidelines for release of rehabilitated marine mammals to the wild is a dynamic process. Use of these standardized guidelines will also aid in the evaluation of rehabilitation procedures, successes, and failures, and will allow for on-going improvement of such protocols. These guidelines are based on the best available science and thus will be revised periodically.

1. Introduction

1.1 Background

Prior to the early 1990s, release decisions for marine mammal species under the jurisdiction of the National Marine Fisheries Service (NMFS) were made by individual rehabilitation facilities without much direction or input from NMFS. Decisions were inconsistent and invoked controversy, especially for cetacean cases. The Marine Mammal Commission and NMFS sponsored several workshops focusing on procedures and needs regarding marine mammal strandings, rehabilitation, and release (see Appendix A). Discussions at these workshops provided starting points for establishing objective release criteria. A stronger impetus to formalize these release guidelines came in 1992 when, as part of the Marine Mammal Health and Stranding Response Act, Congress mandated establishing objective guidelines for determining releasability of rehabilitated marine mammals. The Marine Mammal Protection Act (MMPA) was amended to include Title IV, Section 402(a) which states that: "The Secretary [of Commerce] shall, in consultation with the Secretary of Interior, the Marine Mammal Commission, and individuals with knowledge and experience in marine science, marine mammal science, marine stranding network participants, develop objective criteria, after an opportunity for public review and comment, to provide guidance for determining at what point a rehabilitated marine mammal is releasable to the wild."

In accordance with the MMPA, these guidelines were developed by NMFS and the U.S. Fish and Wildlife Service (FWS) in consultation with marine mammal experts through review and public comment of the 1997 draft National Oceanic and Atmospheric Administration (NOAA) Technical Memorandum "Release of Stranded Marine Mammals to the Wild: Background, Preparation, and Release Criteria." Comments from the public review process and other outstanding issues were compiled by NMFS and FWS. The agencies consulted with experts in three areas: cetaceans, pinnipeds and sea otters (*Enhydra lutris*), and manatees (*Trichechus manatus*). The experts reviewed and discussed the public comments and provided individual recommendations. This current document encompasses revisions and updates to the 1997 draft and is titled differently.

The purposes of this document are as follows:

1. To provide guidance for determining release of rehabilitated marine mammals to the wild including marine mammal species under the jurisdiction of the NMFS (Department of Commerce) and those under the jurisdiction of the FWS (Department of the Interior);

- 2. To state the NMFS and FWS legal requirements and provide recommendations for medical, behavioral, and developmental assessment of rehabilitated marine mammals prior to release;
- 3. To identify the persons and agencies responsible for completing an assessment of a rehabilitated marine mammal for a release determination and to describe the communication requirements and process with NMFS or FWS;
- 4. To state the NMFS and FWS requirements and recommendations for identification of releasable rehabilitated marine mammal, selection of a release site, and post-release monitoring; and
- 5. This document does not include guidance for the following situations:
 - a. Immediate release following health assessment and/or emergency triage typically associated with mass stranding events, out of habitat rescues, and disentanglement efforts.
 - b. Release following relocation of healthy marine mammals.

1.2 Review of Key Legislation Pertinent to Marine Mammal Rehabilitation and Release to the Wild

Congress delegates the responsibility for implementing the MMPA to the Secretary of Commerce and the Secretary of the Interior. Cetaceans and pinnipeds, exclusive of walruses (*Odobenus rosmarus*), are the responsibility of NMFS (i.e., NMFS species). Walruses, polar bears (*Ursus maritimus*), manatees, and sea otters are the responsibility of FWS (i.e., FWS species). NMFS and FWS responsibilities for these species are regulated under 50 CFR (See Appendix B).

Rehabilitation and release of wild marine mammals is authorized by key statements within the MMPA (16 U.S.C. 1379 §109(h)) entitled "Taking of Marine Mammals as Part of Official Duties." This section allows for the humane taking of a marine mammal, by a Federal, State, or local government official or employee or a person designated under section 112(c) of the MMPA, for its protection or welfare and states that an animal so taken is to be returned to its natural habitat whenever feasible. Regulations that implement the MMPA for NMFS species (50 CFR 216.27(a)(1)) require that a marine mammal held for rehabilitation be released within six months unless "...the attending veterinarian determines that: (i) The marine mammal might adversely affect marine mammals in the wild; (ii) Release of the marine mammal to the wild will not likely be successful given the physical condition and behavior of the marine mammal; or (iii) More time is needed to determine whether the release of the marine mammal in the wild will likely be successful..." and (b)(1) "The attending veterinarian shall provide the Regional Director or Office Director with a

written report setting forth the basis of any determination." Also, (a)(iii) "releasability must be reevaluated at intervals of no less that six months until 24 months from capture or import, at which time there will be a rebuttable presumption that release into the wild is not feasible."

For NMFS species, the MMPA section 112 (c) Stranding Agreements (formerly Letters of Agreement or LOAs) are formally established between the *NMFS Regions* and *Stranding Network Participants*. Understanding and following the MMPA and implementing regulations, policies, and guidelines, **is the responsibility of all persons involved** in marine mammal rescue, rehabilitation, and release. These guidelines are founded on and support the MMPA and related regulations. The laws and regulations outlined below are therefore fundamental to proper enactment of marine mammal rehabilitation and release. Appendix B contains the full titles and citations of these laws and regulations.

1.3 Structure of the Document

This document is organized as follows: General Procedures (Section 2); Guidelines for Release of Rehabilitated Cetaceans (Section 3); Guidelines for Release of Rehabilitated Pinnipeds (Section 4); Guidelines for Release of Rehabilitated Manatees (Section 5); Guidelines for Release of Rehabilitated Sea Otter (Section 6); Policies Regarding Release of Rehabilitated Polar Bears (Section 7); References (Section 8); Glossary of Terms (Section 9); and Appendices (Section 10).

The approach developed in this document primarily involves a complete assessment of an animal's health and behavior and release logistics. The assessment is completed by the attending veterinarian and their Assessment Team following this standardized guidance for determining the disposition of a marine mammal after treatment and rehabilitation. Section 2, "General Procedures," summarizes the pertinent laws and regulations and outlines the release requirements and recommendations for all species of rehabilitated marine mammals. This section provides an overview of documentation required throughout rehabilitation and release. Parties responsible for release determinations are identified. General principles for developmental, behavioral, and medical assessments of rehabilitated marine mammals are described, as well as methods for post-release identification (i.e., marking and tagging), monitoring, and selection of appropriate release sites.

There are several critical variables among each taxonomic group, such as natural history, social organization, and species specific rehabilitation and release considerations. These variables are addressed in separate chapters (Sections 3-7) for cetaceans, pinnipeds, manatees, sea otters, and polar

bears. These chapters provide greater detail and rationale for the release guidelines for each marine mammal group.

The reference section lists current literature on marine mammal biology, medicine, rehabilitation, and release. A glossary of terms is provided to define key terms initially noted in the text with italics. The appendices provide ready access to marine mammal laws and regulations and examples of required documentation for rehabilitated marine mammals. Additional appendices include examples correspondence letters between the Stranding Participant and NMFS, lists of Diseases of Concern, and related references for cetaceans, pinnipeds, manatees, and sea otters.

1.4 Funding

Funding of marine mammal rehabilitation is the responsibility of the rehabilitation facility. Specific resources, such as freezers for serum banking, histopathology services, equipment, and personnel for post-release monitoring may be provided through NMFS and FWS to support the biomonitoring program. Some costs associated with response and rehabilitation during a Marine Mammal Unusual Mortality Event (UME) may be reimbursed through the UME National Contingency Fund (in accordance with section 405 of the MMPA). For additional information regarding expense reimbursement, contact the appropriate NMFS or FWS coordinator. For NMFS species, the John H. Prescott Marine Mammal Rescue Assistance Grant Program is also available as a funding source for marine mammal stranding response and rehabilitation. More information on this program can be found on the following website: http://www.nmfs.noaa.gov/pr/health/prescott/.

2. General Procedures

2.1 Stranding Agreements, MMPA 109(h) Authority, and Permits for Stranding Response for ESA species

2.1.1 NMFS Policies

NMFS may enter into a Stranding Agreement (formerly known as a Letter of Agreement or LOA) with a person or organization for stranding response and rehabilitation. The NMFS Stranding Agreement states that the Stranding Network Participant will obey laws, regulations, and guidelines governing marine mammal stranding response and rehabilitation. This includes requirements for communications with NMFS, humane care and husbandry and veterinary care of rehabilitated marine mammals, and documentation of each stranding response and rehabilitation activity. The Stranding Agreement does not authorize the taking of any marine mammal species listed as endangered or threatened under the Endangered Species Act of 1973 (ESA), as amended. However, authorization to take ESA-listed species by the Stranding Network is currently provided under MMPA/ESA Permit No. 932-1489-09, as amended, and requires authorization and direction from the NMFS Regional Stranding Coordinator in the event of a stranding involving a threatened or endangered marine mammal.

2.1.2 FWS Policies

Rescue, rehabilitation, and release of non ESA-listed marine mammal species under FWS responsibility is authorized with a *Letter of Authorization (LOA)* issued by the *Division of Management Authority (DMA)* in the FWS Headquarters Office in Arlington, VA. For ESA-listed species, an LOA holder is authorized under a permit issued by the DMA. The *FWS Field Offices* in the lower 48 states or the *Marine Mammals Management Office in Alaska* coordinate with LOA and permit holders for all rescue, rehabilitation, and release activities for species under their jurisdiction.

2.2 Parties Responsible for Release Determinations and Overview of Agency Approval

The attending veterinarian and their Assessment Team (i.e., veterinarians, lead animal care supervisor, and/or consulting biologist with knowledge of species behavior and life history) representing the Stranding Network Participant, Designee, or 109(h) Stranding Participant will assess the animal and make a written recommendation for release or non-release. For NMFS species, the recommendations are sent to the NMFS Regional Administrator. For FWS species, the

recommendations are sent to the FWS Field Office and any recommendations for non-release are coordinated with the FWS Division of Management Authority.

In general, for NMFS species that are deemed "Releasable," a 15-day advance written notification is necessary. However, 50 CFR 216.27 (a)(2)(i)(A) allows for waiving this advance notification in writing by the Regional Administrator. Generally, these cases are anticipated (e.g., the typical annual cluster of cases where the etiology is known and diagnosis and treatment is routine) and can be appropriately planned. For such waivers, the Stranding Network Participant should submit a protocol for such cases, including location of release. These waivers will require pre-approval by the NMFS Regional Administrator on a schedule as prescribed in the Stranding Agreement. The release determination recommendation includes a signed statement from the attending veterinarian, in consultation with their Assessment Team, stating that the marine mammal is medically and behaviorally suitable for release in accordance with the release criteria (i.e., similar to a health certificate) and include a written release plan and timeline. NMFS may also require a concurrence signature from the "Authorized Representative" or Signatory of the Stranding Agreement. The Regional Administrator (i.e., NMFS staff) will review the recommendation and release plan and provide a signed written notification to the Stranding Network Participant indicating concurrence and authorization to release or direct an alternate disposition (letter of concurrence from the Regional Administrator) (50 CFR 216.27). For more challenging cases and potential "Conditionally Releasable" cases, plans for release should be submitted well in advance of the 15-day period to provide adequate time for evaluation. Also, it is highly recommended that dissenting opinions among members of the Assessment Team regarding an animal's suitability for release and/or the release plan be communicated to NMFS well in advance of the required 15-day advance notice so that additional consultation can be arranged in adequate time for resolution and planning.

By regulation (50 CFR 216.27 (a)(3), Appendix B), the NMFS Regional Administrator (or Office Director of Protected Resources) has the authority to modify requests for release of rehabilitated marine mammals. In accordance with 50 CFR 216.27 (a)(1), any marine mammal held for rehabilitation must be evaluated for releasability within six months of collection unless the "attending veterinarian determines that the marine mammal might adversely affect other marine mammals in the wild, release of the marine mammal to the wild will not likely be successful given the physical condition and behavior of the marine mammal, or more time is needed to determine whether the release of the marine mammal will likely be successful." If more time is needed, then NMFS will require periodic reporting in writing from the attending veterinarian, including a description of the

condition(s) of the animal that precludes release and a prognosis of release. NMFS may require that the marine mammal remain at the original rehabilitation facility or be transferred to another rehabilitation facility for an additional period of time, be placed in permanent captivity, or be euthanized. NMFS may also require a change of conditions of the release plan including the release site and post-release monitoring. An expanded release plan may be required including a justification and detailed description of the logistics, tagging, location, timing, crowd control, media coordination (if applicable) and post release monitoring. NMFS may require contingency plans should the release be unsuccessful including recapture of the animal following a specified time after release.

Generally for animals deemed "Non-releasable" and with the concurrence from the NMFS Regional Administrator, the animal can be permanently placed in a public display or research facility or euthanized. If the animals is to be placed in permanent captivity, the receiving facility must be registered or hold a license from the U.S. Department of Agriculture's Animal and Plant Health Inspection Service (APHIS) [7 U.S.C. 2131 et seq.] and comply with MMPA (16 U.S.C. 1374 §104(c)(7)). These facilities (i.e., the rehabilitation facility or another authorized facility) are required to send a Letter of Intent to the Office of Protected Resources, Permits, Conservation and Education Division (NMFS PR1) to permanently retain or acquire the animal (information available at http://www.nmfs.noaa.gov/pr/permits/mmpa_permits.htm). This letter should include a signature of the "Responsible Party of Record". As part of the decision making process, NMFS will consult with APHIS and may review the qualifications and experience of staff, transport protocols, and placement plans (i.e., integration based on appropriate composition of species, sex, and age and the intended proposed plan for public display or scientific research). Once approved, NMFS PR1 will respond with a Transfer Authorization Letter and include Marine Mammal Datasheets (MMDS), OMB Form 0648-0084, to be returned to NMFS PR1 within 30 days of transfer. Upon receipt of the MMDS, NMFS PR1 will acknowledge the transfer in writing and return updated MMDS to the receiving facility.

For FWS species, LOA and permit holders provide recommendations to the FWS Field Offices for decisions regarding releasability of rehabilitated marine mammals (see Appendix H for contact information). The FWS retains the authority to make the final determination on the disposition of these animals. If FWS determines that a marine mammal is non-releasable, the holding facility may request a permit for permanent placement in captivity as prescribed in section 104(c)(7) of the MMPA for non-depleted species, or section 104(c)(3) or section 104(c)(4) and section 10(a)(1)(A) of the ESA for depleted species.

Manatee releases require a minimum 30-day advance notice (although exceptions may be made in the event of extenuating circumstances) and must also include a signed statement from the attending veterinarian that the **animal is medically and behaviorally suitable for release in accordance with the release criteria** (i.e., similar to a health certificate) and include a written release plan and timeline. Upon receipt, FWS will evaluate and determine the suitability of the release site and release conditions (see taxa specific sections for further guidance).

For cases involving declared *UMEs*, the *Working Group on Marine Mammal Unusual Mortality Events* will be consulted to determine if event specific release standards should be implemented as stated in the **1996 NOAA Technical Memorandum** – **National Contingency Plan for Response to Unusual Marine Mammal Mortality Events**. Priority will be given to protecting the health of wild populations over the disposition of an individual animal. Provisions may require monitoring a representative subset of released animals to determine survivability impact on the affected population or holding rehabilitated animals beyond the projected release time to determine long term health effects.

2.3 Documentation for Rehabilitation and Release of Marine Mammals

2.3.1 NMFS

Pursuant to the Stranding Agreement between the Stranding Network Participant and appropriate NMFS Regional Office that allows a stranding organization to respond to and/or rehabilitate marine mammals, the Stranding Network Participant must provide documentation to NMFS regarding their activities that involve the taking and disposition of marine mammals as described below. The same holds true for actions under MMPA section 109(h). Figure 2.1 presents the documentation and procedures following submission of the written "release determination recommendation."

 Marine Mammal Stranding Report Level A Data, NOAA Form 89-864, OMB No. 0648-0178 (Appendix C).

This report is mandatory for all stranding events and includes basic information regarding the site and nature of the stranding event, a statement that the animal was found alive or a description of the condition of its carcass, morphologic information, photo or video documentation, initial disposition of any live animal, tag data, and information on disposal, disposition, and necropsy of dead animals. This report must be sent to the appropriate NMFS Regional Office within the time stated in the Stranding Agreement.

• Marine Mammal Rehabilitation Disposition Report, NOAA Form 89-878, OMB No. 0648-0178 (Appendix C)

This report is mandatory for all rehabilitation cases (i.e., long-term and short-term temporary holding) and includes a brief history of the stranding and related findings of an individual marine mammal. It also includes the disposition of samples taken from the animal and disposition of the animal including release site and tagging information. This report includes verification and date that a pre-release health screen was done on the animal. This document must be sent to the appropriate NMFS Regional Office no later than 30 days following the final disposition (e.g. released or non-released) of the marine mammal or as prescribed in the Stranding Agreement. NMFS compiles these data annually to monitor success of rehabilitation and identify where changes and enhancements should be made.

• Release Determination Recommendation 50 CFR 216.27 (a)(2) (Appendix B)

This regulation states that the custodian of a rehabilitated marine mammal must provide the appropriate NMFS Regional Office with written notification at least 15 days prior to the release of any marine mammal to the wild, including a release plan. The pre-notification requirement may be waived in writing for certain circumstances (e.g., the typical annual cluster of cases where the etiology is known and diagnosis and treatment is routine) by the NMFS Regional Administrator in accordance with specific requirements as stated in the Stranding Agreement. The required notification (release determination recommendation) should provide information sufficient for determining the appropriateness of the release plan, including a description of the marine mammal (i.e., physical condition and estimated age), the date and location of release, and the method and duration of transport prior to release (50 CFR 216.27(a)(2)(ii)). The release recommendation should include a signed report or statement from the attending veterinarian that the marine mammal is medically and behaviorally suitable for release in accordance with NMFS release criteria (i.e., similar to a health certificate under the Animal Welfare Act). NMFS may also require a concurrence signature from the "Authorized Representative" or Signatory of the Stranding Agreement. In the case of more challenging releases such as animals considered Conditionally Releasable," requests for release should be submitted well in advance of the 15-day period to provide adequate time for review and planning. NMFS reserves the right to request additional information and impose additional requirements in any release plan to improve the likelihood of success or to protect wild populations (50 CFR 216.27 (a)(3)). NMFS also can order other disposition as authorized upon receipt of the report (release determination recommendation)

(50 CFR 216.27 (b)(2). For guidance, see Appendix J for a Recommended Standard Checklist for Release Determination.

• Notification of Nonrelease/Transfer of Custody

For animals deemed "Non-releasable," and with the concurrence from the NMFS Regional Administrator, the animal can be permanently placed in a public display or research facility or be euthanized. If the animal is to be placed in permanent captivity, the receiving facility must be registered or hold a license from APHIS [7 U.S.C. 2131 et seq.] and comply with MMPA (16 U.S.C. 1374 §104(c)(7)). Facilities wishing to obtain non-releasable animals should send a *Letter of Intent* to NMFS PR1 to permanently retain (i.e., if affiliated with the rehabilitation facility) or acquire the animal. This letter should include a signature of the "Responsible Party of Record". As part of the decision making process NMFS will consult with APHIS and may review the, qualifications and experience of staff, transport, and placement plans (i.e., integration based on appropriate composition of species, sex, and age and the intended proposed plan for public display or scientific research). Once approved, NMFS PR1 will respond with a *Transfer Authorization Letter* and include MMDS, OMB Form 0648-0084, to be returned to NMFS PR1 within 30 days of transfer. Upon receipt of the MMDS, NMFS PR1 will acknowledge the transfer in writing and return updated MMDS to the receiving facility.

2.3.2 FWS

Requirements for the rehabilitation and release of marine mammals under FWS jurisdiction are specified under individual permits or LOAs. These requirements are specific to the species, the organization, and the activity being conducted. The required documentation for manatee rescue, rehabilitation, and release activities is provided in Appendix C.

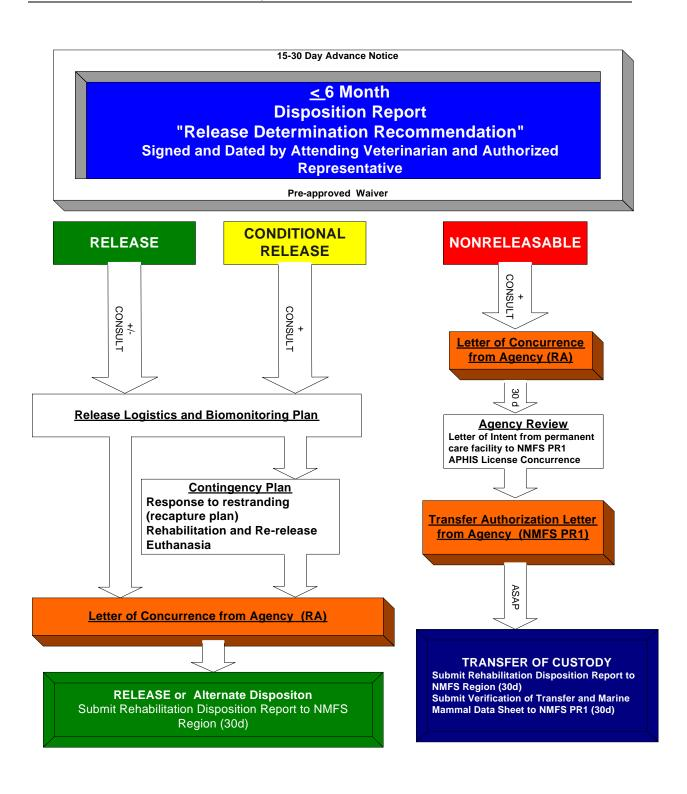


Figure 2.1 Documentation and Procedures Following Submission of the Written "Release Determination Recommendation."

2.4 Assessment Process for a Release Determination

These guidelines provide an evaluative process to determine if a stranded wild marine mammal, following a course of treatment and rehabilitation, is suitable for release to the wild. The basic format for these guidelines provides assignments for each taxonomic group (e.g., cetaceans, pinnipeds, manatees, sea otters, walrus, and polar bears) of rehabilitated marine mammals into "Release Categories." Release potential is characterized and categorized based on a thorough assessment of the health, behavior, and ecological status of the animal, as well as the release plan. It is critical that detailed historical, medical, and husbandry records are maintained and reviewed. Following a complete evaluation, the attending veterinarian and Assessment Team should categorize the animal into one of the following Release Categories: Releasable, Conditionally Releasable, Conditionally Non-releasable (for manatees only), and Non-releasable. "Conditionally Non-releasable" is only a category for manatees because the FWS has had success releasing manatees that have been in captivity in excess of 20 years. NMFS species are deemed "Non-releasable" if they have been in captivity for over two years (see 50 CFR 216.27(a)(1)(iii)) and therefore a "Conditionally Nonreleasable" category is not necessary. Based on the findings from the Assessment Team, the attending veterinarian provides a recommendation on releasability to NMFS or FWS. The Agencies will review and consider this information as a part of the release determination review process.

In most release cases, NMFS requires the release of marine mammals within six months of admission to rehabilitation (50 CFR 216.27(a)). This assessment can be done at more frequent intervals or earlier in the process of rehabilitation such as for obvious nonrelease cases (e.g., neonatal cetaceans, blind or deaf animals, etc). Rather than staying in a rehabilitation situation for up to six months, it may be in the best interest of the animal to immediately assess, determine releasability, and transfer to a more suitable permanent care facility. This is particularly important for all marine mammals that need socialization or expert care.

The Assessment should include the following steps and general parameters (see Figure 2.2 on page 2-16):

1. Historical Assessment. The Assessment Team should complete a historical evaluation that includes information gathered from the time of stranding through the duration of rehabilitation. Such information can impact the management of the case and determination of release. Circumstances such as an ongoing epidemic among other wild marine mammals, presence of environmental events such as a harmful algal bloom or hazardous waste spill,

acoustic insult; and special weather conditions (e.g., El Niño, hurricane, extreme cold, extreme heat, changes in oceanographic parameters, etc.) should be documented. It should be noted if the animal: had previously stranded and been released; was part of an official UME; had been exposed to other wild or domestic animals just prior to and/or during rehabilitation; or had attacked and/or bitten (including mouthing of unprotected skin) a human while being handled. This assessment should also include if the animal is evidence and part of a *human interaction* or criminal investigation. Such information can help guide the diagnostic and treatment strategy during rehabilitation and may impact the plan for post-release monitoring. It should be noted that strict measures are to be in place to prevent any disease transmission from other wild and domestic animals and humans during the rehabilitation process. Other considerations that should be taken into account include whether the animal was transferred from another facility (i.e., short-term triage/holding facility or rehabilitation facility) and the quality of care and treatment of each rehabilitation facility.

2. Developmental and Life History Assessment. In order to be deemed "Releasable," all rehabilitated marine mammals should have achieved a developmental stage wherein they are Nursing nutritionally dependent animals should not be nutritionally independent. **released in the absence of their mothers**. The ability of a young marine mammal to hunt and feed itself independently of its mother is critical to successful integration into the wild. Also of great importance is achievement of a robust body condition such that the animal has adequate reserves for survival. Other developmental issues, such as reproductive status and advanced age, seldom stand alone as determinants of release candidacy but are evaluated in conjunction with the overall health assessment. The Assessment Team should seriously consider information concerning the natural life history for the species. Therefore, it is important that the makeup of the team include someone with expertise or working understanding of the species behavior and life history. Important questions to be addressed include: 1.) does the species depend on a social unit for survival or does it exist solitarily in the wild?; 2.) has the animal developed the skills necessary to find and capture food in the wild?; 3.) has the animal developed the social skills required to successfully integrate into wild societies?; 4.) is there knowledge of their home range or migratory routes?; and 5.) does the animal have skills in predator recognition and avoidance? In other words, how important is it to the survival of the animal to be released with or near other cohorts? The Assessment Team can work with NMFS to consult with outside experts to evaluate the animal and

address these questions. Greater details regarding developmental assessment are included in the appropriate section for each taxonomic group.

3. Behavioral and Ecological Assessment and Clearance. In order to be deemed "Releasable," a marine mammal should meet basic behavioral criteria and some of which are specific for taxa. Across taxonomic groups, behavioral requirements for release include demonstration of normal breathing, swimming, and diving with absence of aberrant (i.e., abnormal) behavior, auditory, and/or visual dysfunction that may significantly compromise survival in the wild and/or suggest diseases of concern. The rehabilitated animal should also demonstrate the ability to recognize, capture, and consume live prey prior to its release when access to live natural prey is feasible, or, in the case of manatees, the ability to identify and feed on appropriate forage types. Because abnormal behavior may reflect illness or injury, this should be done in concert with the attending veterinarian and the medical assessment. The behavioral clearance should be part of the overall recommendation for release that is passed on to NMFS or FWS. Outstanding concerns regarding the behavioral suitability of the marine mammal for release are to be discussed with NMFS or FWS. Additional information is included in the behavioral assessment section for each taxonomic group.

Also included in this thought process, is the concept of **ecological status**. This concept attempts to integrate the medical and behavioral evaluations into an extrapolation of how the animal would likely do in the wild when exposed to typical ecological pressures (personal comm. Wells 2005). It goes beyond the assessment of the current condition of the animal in an artificial environment at the rehabilitation facility relative to a limited set of immediately observable or measurable parameters. It places the animal in its current rehabilitated condition in the context of life in the wild. This process recognizes the importance of a team approach, involving complementary expertise, to evaluate the probability that a rehabilitated animal will survive and thrive back in the wild. It would be useful to include in the deliberations a behavioral ecologist with knowledge of the species specific (or closely related species) solutions to ecological challenges in the wild. The behavioral ecologist would be familiar with the species habitat, including oceanographic parameters, ranging patterns, life history, feeding ecology, potential predators, social structure, and anthropogenic threats likely to be faced by the animal once it is released.

4. Medical Assessment and Clearance. Although this document focuses on the evaluation and preparation of rehabilitated marine mammals for release, the medical assessment spans the entire time the animal is in rehabilitation and is critical to understanding the animal's health prior to release. The medical assessment includes information related to any health trend and diagnostic testing, treatment, and response to treatment. The attending veterinarian should perform a hands-on physical examination upon admission and prior to the release determination. The attending veterinarian should review the animal's complete history including all stranding information, diagnostic test results (i.e., required by NMFS or FWS), and medical and husbandry records. The goal of required testing requested by NMFS or FWS is to safeguard the health of wild marine mammal populations and this is achieved by testing for diseases (reportable diseases) that pose a significant morbidity or mortality risk to wild populations.

Other reportable diseases include those that are of zoonotic or public health and safety concern and the agencies will require immediate notification to assure proper protocols are put into place. The agencies may request testing for other emerging diseases as part of a surveillance program to identify potential epidemics of concern or to determine health trends. Additional testing will be required if the animal was part of an official UME. Specific testing requirements (i.e., pre-release health screen) will come from the NMFS Marine Mammal Health and Stranding Response Program (MMHSRP) through the National Stranding Coordinator and follows the term and responsibilities stated in the NMFS Stranding Agreement. For FWS species, contact the appropriate Field Office for guidance (see Appendix H for contact information).

Throughout the rehabilitation period, the frequency of physical exams and decisions for performance of additional diagnostic testing are determined by the attending veterinarian. The animal should be closely monitored for disease throughout rehabilitation. Regardless of the precise cause of the animal's stranding, the stranding event itself and the animal's abrupt transition to a captive environment can cause significant stress, which may increase its susceptibility to disease (St. Aubin and Dierauf 2001). The rehabilitation facility may also harbor pathogens not encountered in the wild or new antibiotic resistant strains (Measures 2004, Moore *et al.* 2007, Stoddard *et al.* in press). Should the animal become infected with such a pathogen during rehabilitation, it could become ill or become a carrier of that pathogen and may pose a threat to a naïve wild population or even public health if it is released.

Introduction of pathogens from rehabilitated animals to free-ranging wild animals is a significant concern for diseases with serious *epizootic or zoonotic* potential (Gilmartin *et al.* 1993, Griffith *et al.* 1993, Spalding and Forrester 1993). Pathogens, particularly viruses, bacteria, and some protozoans, can quickly replicate in their hosts and are susceptible to selective forces that can drive microbial adaptation and evolution leading to changes in transmission rates, virulence, and pathogenicity via genetic modification (Ewald 1980, 1983, 1994; Su *et al.* 2003). Thus, infectious agents may become more pathogenic as they pass through new individuals and naïve species.

The attending veterinarian is urged to utilize the full spectrum of diagnostic modalities available for health assessment of the animal. In addition to basic blood work, serology, microbial culture, cytology, urinalysis, and fecal exam, advanced techniques for pathogen detection such as Polymerase Chain Reaction (PCR), microarrays, and toxicology assessments are also available. A number of imaging techniques including radiology, bronchoscopy, and laparoscopy may also be utilized. The marine mammal literature has expanded to include numerous references on the performance and interpretation of diagnostic tests (see references and Appendices D, E, F, and G for partial list).

Except as otherwise noted, acquisition of blood for a complete blood count (CBC) and chemistry profile plus serum banking may be required by NMFS and FWS upon admission of a marine mammal to a rehabilitation facility. Such blood work should to be repeated by the original laboratory, to avoid problems with inter-laboratory variability, prior to release of the marine mammal. Microbial culture and isolation (i.e., aerobic and anaerobic bacterial, viral, fungal) should be a part of the medical evaluation and done upon admission and before exit from rehabilitation centers. Such paired tests help determine the types of pathogens that a marine mammal may have acquired in the wild and those that may have been acquired during its rehabilitation. Because the number of pinnipeds entering a rehabilitation facility annually may be quite high and presenting with similar diagnosis, particularly in El Niño years, NMFS may waive additional clinical evaluation as mentioned above for each pinniped but instead require that a percentage of these animals entering a facility have a thorough clinical work-up. This will be dependent on several factors, such as the stranding location, time of year, the clinical diagnosis upon admission, and disease status of the wild population (e.g., ongoing outbreaks, UMEs, etc). For walrus and polar bears, testing requirements will be on a case-by-

case basis. The NMFS or FWS stranding coordinator can provide guidance on this and other recommendations mentioned above.

The attending veterinarian interprets the results of blood work and additional diagnostic tests in light of physical exam findings, the animal's age, reproductive status, molt status, behavior, and other relevant or historical factors. Circumstances surrounding the stranding, recent environmental events, known health issues of resident wild marine mammals, and exposure to other animals are examples of historical factors that may provide information regarding the health status of the stranded marine mammal. The attending veterinarian should also consider if the animal was held in close proximity to other animals (e.g., penmates) undergoing rehabilitation and the disease history of those animals (e.g., within facility transmission). A number of references provide data useful for the interpretation of marine mammal diagnostic tests. Appendices E, F, G and H provide information on diseases of concern for cetaceans, pinnipeds, manatees and sea otters.

5. Release Considerations.

a. Required Identification Prior to Release. Marine mammals must be marked prior to release for individual identification in the wild (see 50 CFR Sec. 216.27(a)(5) for species under NMFS jurisdiction). Examples of identification systems include flipper roto tags, flipper All-Flex tags, flipper Temple tags, passive integrated transponder tags (PIT tags), radio tags, satellite tags, and freeze branding (Geraci and Lounsbury 2005). Invasive tag application procedures should be done under the direct supervision of the attending veterinarian and will need prior approval from NMFS and FWS and may require a monitoring period following the procedure. Proper photo identification for some species should also be considered part of the protocol. Standard identification protocols exist for various groups of marine mammals that detail the methods and procedures for marking for future identification in the wild, and are included in the appropriate section for each taxonomic group. Contact the Agency stranding coordinator for additional information.

As described, roto tags or flipper tags (basic tags) for cetaceans and pinnipeds (except walrus) are to be obtained from or coordinated through the NMFS Regional Stranding Coordinator. For FWS species, tags for walrus are to be obtained from the *USGS* and tags for polar bears are obtained from FWS. Tags for manatees are to be

obtained from FWS or the appropriate State Agency. Tags for sea otters are obtained by each individual LOA or permit holder.

Depending on the species, if the animal restrands or the tag is found, this information should be reported to the appropriate NMFS or FWS and/or USGS Stranding Coordinator. The NMFS National Marine Mammal Stranding Database centrally archives tag data for NMFS species. The FWS and/or USGS track these data for walruses, sea otters, and polar bears. For manatees, the State agencies maintain the tag data.

b. Release Site Requirements and Recommendations. Rehabilitated marine

mammals are to be released to the wild under circumstances that reflect the natural history of their species and maximize the likelihood for their survival. This will vary with age and sex of the individual. Timing should be set to minimize additional energetic and social demands, and maximize foraging success and ease of social acceptance with conspecifics. For NMFS species, information regarding the date, location, and logistics of the release and any other information requested are included in the required 15-day advance notification of the Agency prior to release as cited in 50 CFR 216.27 (a)(2). Key factors in determining a release site include specific habitat, geographic and environmental factors such as weather and oceanographic states, past successful releases, public use, potential for predators, and availability of prey as well as transport time. Maintenance of stock fidelity, proximity of conspecifics, timing in relation to breeding seasons and migration activities are also crucial considerations. As the natural history of each species provides the framework for planning a release, greater details for each taxonomic group are provided in the appropriate section of this document.

6. Post-Release Monitoring. Post-release monitoring is a key method by which the efficacy of rehabilitation efforts can be assessed and revised. Such monitoring may also provide an opportunity to recover individuals that are unable to readjust to the wild. Simple post-release monitoring plans include such methods as visually tracking tagged or marked animals by land, air, or sea. More costly radio-telemetry and satellite tracking are highly desirable methods of post-release monitoring as they provide detailed information of the movement and behavior of released marine mammals. Post-release monitoring is recommended for all

rehabilitated marine mammals and is required for some taxonomic groups, such as cetaceans and manatees, depending on release category. The intensity of post-release monitoring efforts is determined by such factors as the age and species of the marine mammal, its status as threatened or endangered, and concerns regarding its health or developmental issues that may impact its ability to readjust to the wild. Advanced post-release monitoring techniques may be required for "Conditionally Releasable" animals when significant concerns regarding their chances of survival exist. All post-release monitoring plans for rehabilitated marine mammals are to be approved in writing by, and coordinated with, NMFS or FWS. NMFS may require the submission of follow-up monitoring summaries at specified intervals postrelease (e.g., 90 day intervals), until such time as contact with the animal has ended. The final update should include tracking data and an evaluation of the success of the rehabilitation and release along with recommendations for future cases. NMFS may use these data in order to make future revisions to marine mammal rehabilitation and release guidelines. In order to compare individual cases, standardization of data collection protocols for monitoring released animals is highly recommended and may be required by NMFS. Formal study of monitoring data and its dissemination to the stranding network will aid in the assessment of marine mammal rehabilitation and release programs.

2.5 Emergency or Special Situations

NMFS and FWS are responsible for monitoring and protecting the health of wild marine mammal populations. To fulfill this responsibility, and as stated in the NMFS Stranding Agreements, these agencies may require or recommend increased documentation, testing, and/or post-release monitoring of rehabilitated marine mammals when a stranding event appears to be related to wide spread environmental events such as algal blooms, hazardous waste spills, outbreaks of disease, UMEs, etc. An increased incidence of illness or injury to marine mammals may prompt NMFS or FWS to require specific diagnostic testing as part of a surveillance program and additional communication regarding case outcomes. NMFS and FWS personnel are to provide Stranding Network Participants and rehabilitation facilities with this information and may be able to provide additional funding and other support regarding such circumstances. For example, NMFS holds contracts with specific diagnostic labs that can provide services for rehabilitation facilities free of charge.




Figure 2.2 Steps and General Parameters for Animal Release Assessment

3. Guidelines for Release of Rehabilitated Cetaceans

3.1 Introduction

Few species of cetaceans (i.e., primarily bottlenose dolphins, rough-toothed dolphins, grampus dolphins, and harbor porpoise) are rehabilitated in the United States each year. Although the natural history of cetaceans differs among the various species, the general release criteria set forth in this document are applicable to all cetaceans in the United States. Prior to the release of any cetacean, NMFS requires that a thorough evaluation of the historical, developmental, behavioral, and medical records and status be completed by the Assessment Team (i.e., Stranding Network Participant, attending veterinarian, animal care supervisor, and biologist with knowledge of species behavior, ecology, and life history). For all cetacean cases, a release determination recommendation must be sent to the NMFS Regional Administrator at least 15 days (typically 30 days) in advance of a proposed release date. Waivers for advanced notice are not generally considered in cetacean cases. The release determination recommendation must include a signed statement from the attending veterinarian in consultation with their Assessment Team that the animal is medically and behaviorally suitable for release in accordance with the release criteria and include a written release plan and timeline. The request should also include a statement(s) from an expert biologist(s) with knowledge of the species or similar species that is being considered for release and should state that the animal meets behavior and ecological criteria for release in accordance with the release criteria. NMFS may recommend or require additional testing beyond these guidelines for reportable diseases in light of new findings regarding various disease and health issues. A release plan will require a justification statement and detailed description of the logistics for transporting, tagging, location, timing, crowd control, media coordination (if applicable), post-release monitoring, and recovery should the animal fail to thrive. NMFS may require a recapture contingency plan if the animal appears to be in distress or poses a risk following a specified time after release. NMFS may consult with individual experts for further guidance. NMFS reserves the right to impose additional requirements in the release plan as stated in 50 CFR 216.27 (a)(3).

3.2 Overview of "Release Categories" for Cetaceans

Cetaceans evaluated at rehabilitation facilities can be grouped into one of three "Release Categories" based on historical, developmental, behavioral, ecological, and medical criteria set forth in a **standardized checklist**. It is recommended that the standardized checklist (see Appendix J) be used to assess and document the release candidacy of rehabilitated cetaceans. The checklist includes a

health statement (i.e., health certificate) to be signed by the attending veterinarian and authorized representative, which verifies that a cetacean meets appropriate standards for release. This checklist could be used to determine and document releasability (i.e., as part of the required documentation sent to NMFS – refer to Figure 2.1) and as a final check just prior to release.

The case should fit into one of three "RELEASE CATEGORIES:"

- 1. "RELEASABLE": This category indicates that there are no significant concerns related to the likelihood of survival in the wild and/or risk of introducing disease into the wild population. Also, the animal meets basic historical, developmental, behavioral, ecological, and medical release criteria. The release plan has been approved in writing by NMFS Regional Administrator via a letter of concurrence to the applicant.
- 2. "CONDITIONALLY RELEASABLE": This category indicates that there are concerns about the historical, developmental, behavioral, ecological, and/or medical status of the animal, raising a question of survival or health risk to wild marine mammals. A cetacean may be deemed conditionally releasable if requirements for release cannot be currently met but may be met in the future without compromising the health and welfare of the individual animal. In such cases, more time may be needed to determine the feasibility of release (see 50 CFR 216.27(a)(1)(iii)).

All "Conditionally Releasable" cetaceans must be discussed with NMFS. For some cases, NMFS may consult with individual experts to seek additional advice. The experts may include scientists and veterinarians with expertise in cetacean biology and medicine (i.e., particularly experts with species-specific knowledge). These discussions may reveal that additional medical testing, rehabilitative therapy, and strategies for post-release monitoring may be required to release a "Conditionally Releasable" cetacean.

3. "NON-RELEASABLE": This category indicates that there are significant historical, developmental, behavioral, ecological, and/or medical concerns regarding its release to the wild. It has a documented condition demonstrating little chance for survival in the wild and/or a diagnosed health risk to wild marine mammals. This category also includes animals that have been in rehabilitation greater than two years (see 50 CFR 216.27(a)(1)(iii)). Additionally, a cetacean may be deemed "Non-Releasable" if an appropriate release site or post-release monitoring plan cannot be arranged.

For animals deemed "Non-releasable," and with the concurrence from the NMFS Regional Administrator, the animal can be permanently placed in a public display or research facility or

euthanized. If the animal is to be placed in permanent captivity, the receiving facility must be registered or hold a license from APHIS [7 U.S.C. 2131 et seq.] and comply with MMPA (16 U.S.C. 1374 §104(c)(7)). Facilities wishing to obtain non-releasable animals should send a *Letter of Intent* to NMFS PR1 to permanently retain (i.e., if affiliated with the rehabilitation facility) or acquire the animal. This letter should include a signature of the *Responsible Party of Record*. As part of the decision making process NMFS will consult with APHIS and may review the qualifications and experience of staff, transport, and placement plans (i.e., integration based on appropriate composition of species, sex, and age and the intended proposed plan for public display or scientific research). Once approved, NMFS PR1 will respond with a *Transfer Authorization Letter* and include MMDS and OMB Form 0648-0084, to be returned to NMFS PR1 within 30 days of transfer. Upon receipt of the MMDS, NMFS PR1 will acknowledge the transfer in writing and return updated MMDS to the receiving facility.

3.3 Historical Assessment of Cetaceans

Historical stranding information may guide the management of rehabilitation and the plan for postrelease monitoring. Important historical information should include:

- 1. A record of previous stranding Stranded cetaceans that have previously stranded and been released, and subsequently strand again, are deemed "Conditionally Releasable" for further release attempts pending consultation with NMFS. Such animals should be reassessed and as they may have underlying health issues requiring additional evaluation, diagnostic testing, and advanced post-release monitoring. Alternatively, such cetaceans may be assessed as "Non-Releasable" and be transferred to permanent captivity or euthanized.
- 2. A mother-calf pair A stranding of a mother/calf pair may be the result of illness or injury to either the mother, calf, or both. If the calf dies or is euthanized, the mother could be considered for release following a thorough and appropriate assessment. If the mother dies or is euthanized, a dependent calf is likely non-releasable because it cannot forage on its own and should be placed in permanent captivity or euthanized.
- 3. An association with an ongoing epidemic among other wild marine animals or a UME If the stranding of a cetacean occurs close to (i.e., temporally and geographically) an ongoing epidemic of wild marine animals or to a UME, fish kill, harmful algal bloom, hazardous waste spill, or other such environmental event, the cetacean is deemed "Conditionally Releasable" and consultation with NMFS is required. NMFS may request additional testing, documentation, and/or post-release monitoring of such cetaceans.

- 4. Stranding location and active/home range Stranded cetaceans may be deemed "Conditionally Releasable" if they stranded in areas where there is an increase in human activity (e.g., active fishery, increased recreational use, military activity, shipping activity, etc.) or hazardous environmental conditions (e.g., harmful algal bloom or hazardous waste spill, and/or special weather conditions like El Niño, hurricane, extreme cold, extreme heat, etc). The geographical distance between the stranding location and the rehabilitation facility is important to acknowledge, as there could be important differences in the microflora in the facility's water system. Information on areas of human activity and environmental hazards is also vital for determining an appropriate release site.
- 5. The animal has been exposed to (or injured by) other wild or domestic animals Stranded cetaceans with a history of exposure to terrestrial wild (e.g., raccoons, coyotes, etc.) or domestic animals (e.g., cats, dogs, etc.) are deemed "Conditionally Releasable" and must be discussed with NMFS. There is a potential for zoonotic pathogens to be transmitted between wild or domestic animals to marine mammals but signs of clinical disease are undetectable. Additional testing may be required to better assess the health status and decrease the potential for transmitting diseases of concern to wild marine mammal populations following release. Consultation with NMFS is required for cetaceans that have a history of exposure to terrestrial animals.
- **6.** The animal was transferred from another holding, triage or rehabilitation facility The opportunity for exposure to pathogens can occur at different stages of response and rehabilitation. Therefore, it is important to obtain medical records and document the quality of care and treatment at each stage of this process.
- 7. The animal was evidence or part of a human interaction or criminal investigation This includes an investigation by NOAA Office of Law Enforcement, the U.S. Department of Justice, or other Federal, state or local authorities.
- 8. The animal was part of a mass stranding (stranding involving more than one cetacean if not a cow-calf pair) Mass strandings are typically influenced by behavior, with the majority of stranded animals being healthy but in need of assistance to return to the ocean. If a stranding response can be mounted quickly and safely and the animals are assessed and deemed healthy, individuals of a mass stranding may be released or relocated for immediate release. However, some individuals may be admitted into rehabilitation and may be "Conditionally Releasable" based on the pathologic findings of the pod mates that perished during the event.

9. The animal was transferred from a research facility or undergoing permitted research during rehabilitation – Research activity may extend the frequency and intensity of handling time and could increase the risk of altering behavior or increasing the chance of exposure to facility pathogens or chemicals (e.g., anesthetic agents, metabolic agents, etc). These animals will be considered "Conditionally Releasable" or "Nonreleasable."

3.4 Developmental Assessment of Cetaceans

A fundamental criterion for developmental clearance of a rehabilitated cetacean is that it has attained a sufficient age to be nutritionally independent, including the ability to forage and hunt. The cetacean calf grows from a state of total nutritional dependence through nursing to partial maternal dependence as it learns to forage for fish and/or squid. Eventually the young cetacean achieves total nutritional independence and forages completely on its own. Factors including individual and species variations, rehabilitation practices, health status, plus environmental factors affect the rate at which such development occurs (see Appendix I for Developmental Stages by Cetacean Species). For bottlenose dolphins (Tursiops truncatus), the age at which a calf may be completely weaned is approximately 1-4 yrs. Calves that are nutritionally dependent at the time of admission to rehabilitation are automatically placed in the "Conditionally Releasable" category and must be discussed with NMFS. In situations where a nursing, dependent calf strands with its mother and both animals achieve medical, behavioral and ecological clearance, the calf must be released with its mother. Very young nursing calves that strand alone or whose mothers die may lack socialization and basic acquired survival skills as they grow older. Neonatal and very young nursing calves will be deemed "Non-Releasable." Cases involving older calves and juveniles having some foraging skills may be considered "Conditionally Releasable" but require a thorough assessment and optimum planning for release and subsequent monitoring.

Reproductive status in and of itself does not impact release candidacy unless a female strands with its calf or gives birth during rehabilitation. For instance, a single pregnant female should be returned to the wild as soon as both medical and behavioral clearance has been achieved and NMFS approves of the release plan. However, all mother-calf cetacean pairs are deemed "Conditionally Releasable" and must be fully discussed with NMFS and its advisors. The well-being of both the mother and the calf is to be carefully considered in such cases. Efforts should be made to reduce their time in captivity and to keep the mother-calf pair together, yet allow for continued treatment and rehabilitation of both individuals if warranted.

Cases involving cetaceans showing signs of advanced age are considered "Conditionally Releasable" and should also be thoroughly evaluated and discussed with NMFS. Although it is not always feasible to precisely determine the age of a living adult cetacean, the physical condition of the animal may suggest to the Assessment Team that it is geriatric. Geriatric animals may have underlying clinical conditions that contributed to their stranding or may be behaviorally or ecologically unsuited for continued life in the wild.

3.5 Behavioral Assessment of Cetaceans

Complete assessment of the behavior and ecological potential may be limited by the confines of a temporary captive environment and behavior of the animal will differ from that displayed in the wild. A full understanding of what constitutes "normal" for a given cetacean species also may be lacking. Behavioral and ecological clearance is thus founded on evaluation of basic criteria necessary for the survival of the animal in the wild. Behavioral evaluation often overlaps with medical evaluation as abnormal behavior may indicate an underlying disease process. Experts with species specific knowledge of cetacean behavior and ecology, in addition to the attending veterinarian, should assess the behavior of the rehabilitated cetacean. These assessments should involve closely evaluating and documenting behavior throughout rehabilitation (i.e., *ethogram*), relating the behavioral, sensory, and physical capabilities of the animal to its prospects of surviving and thriving in the wild.

To achieve basic behavioral clearance, a cetacean should breathe normally, including rate, pattern, quality, and absence of respiratory noise. A cetacean should swim and dive effectively without evidence of aberrant behavior or auditory or visual dysfunction that may compromise its survival in the wild or suggest underlying disease that may threaten wild marine mammals. Behavioral clearance also should include confirmation that the cetacean is able to recognize, capture, and consume live prey when such tests are practical (for example, it may not be possible to obtain live prey for offshore or deep water species). Documented dependency on or attraction to humans and human activities in the wild would warrant special consideration as a possible conditional release or non-release decision.

Basic behavioral conditioning of wild cetaceans for husbandry and medical procedures may be necessary during rehabilitation as long as every effort is made to limit reinforced contact with humans. Station training may be necessary to assure animals are appropriately fed and to control social dominance when multiple animals are being treated in the same pool or pen. Also, such conditioning may reduce stress for the animal during examinations and acquisition of biological samples. Behavioral conditioning of cetaceans is to be done for the shortest time necessary to achieve

rehabilitation goals and is to be eliminated prior to release such that association of food rewards with humans is diminished. Additional information on behavioral conditioning of marine mammals is provided in the references.

3.5.1 Breathing, Swimming, and Diving

The Assessment Team should evaluate respiration at the pre-release exam to determine that the animal does not exhibit abnormal breathing patterns or labored breathing. Respiratory measurements should be standardized to record the number of breaths per five-minute intervals. Evaluation of swimming and diving should confirm that the cetacean moves effectively and does not display abnormalities such as listing, difficulty submerging, asymmetrical motor patterns, or other potentially disabling conditions. In small pools (i.e., less that 50 ft diameter), cetaceans may not be able to demonstrate a full range of locomotor and maneuvering abilities; therefore, evaluation in larger pools is highly recommended. Cetaceans exhibiting persistent abnormalities of breathing, swimming, or diving, are to be considered "Conditionally Releasable" or "Non-releasable" and must be discussed with NMFS.

3.5.2 Aberrant Behavior

The behavioral clearance of the cetacean should include confirmation that the animal does not exhibit aberrant behavior. Examples of aberrant behavior include, but are not limited to, regurgitation, head pressing, postural abnormalities such as repetitive arching or tucking, decreased range of motion, abnormal swimming or breathing as described above or excessive interest in interaction with humans. Cetaceans displaying abnormal behavior may have an underlying disease process or may have permanent injury or tendencies that will decrease their chance of survival in the wild. Cetaceans displaying aberrant behavior are considered "Conditionally Releasable" or "Non-releasable" and thus are to be fully discussed with NMFS.

3.5.3 Auditory and Visual Acuity

The behavioral and ecological clearance of the cetacean should include evaluation of auditory and visual acuity. Auditory dysfunction, involving production or reception of typical sounds or signals occurring in the wild, may be a reflection of active disease, permanent injury, or degenerative changes associated with aging. Evaluators may suspect that a cetacean has compromised auditory function if it appears to have difficulty locating prey items or various objects via echolocation or if it minimally responds to novel noises. Reduced auditory abilities can compromise the ecological

functionality and social abilities of some species, thus reducing the probability of survival in the wild. In each case, it is highly recommended that hydrophone-recording systems with an appropriate frequency response be used to record sound production in the water to document production of normal classes and qualities of sounds made by the cetacean. It is important to evaluate hearing if there are signs of compromised auditory function and diagnostic testing such as auditory evoked potential (AEP) may be necessary to further evaluate the anima. Such testing requires approval and coordination with NMFS. Cetaceans having discoloration, swelling, abnormal shape, position or appearance of the eye or eyelids may have visual dysfunction and also require discussion with NMFS.

3.5.4 Prey Capture

The rehabilitated cetacean should demonstrate foraging behavior (i.e., the ability to hunt and capture live prey) prior to its release when practical. Normal consumption of solid food should also be part of the medical assessment. This demonstrates the ability to swallow and that there is no pharangeal and/or gastrointestinal abnormalities. This evaluation is especially important for young and geriatric animals. Prey items normally found in the animal's environment and of good quality should be used whenever possible. Natural prey items may not be available for rehabilitating pelagic cetacean species; evaluators may try to utilize other prey species. However, many cetaceans often will not consume non-prey species. For social species, it may be just as important to look for cooperative or coordinated feeding behavior. NMFS should be notified if a rehabilitated cetacean appears compromised in its ability to recognize and/or capture live prey or if logistical issues preclude assessment of this behavior.

Cetaceans that are believed to have had limited foraging experience prior to stranding (i.e., young juveniles) require particularly careful assessment of prey capture ability. This behavior is learned and cetaceans that strand at a young age may not have gained adequate foraging skills to sustain themselves in the wild. Also, knowledge of the natural history of the species may be useful. If the species forages and hunts as a social unit, this may affect its ability to survive in the wild if released as a solitary animal. Similarly, amputated appendages may preclude the use of some specialized feeding techniques or attainment of sufficient speed or maneuverability for prey capture, or diminished auditory function may prevent individuals that prey on soniferous (i.e., noise-producing) fishes from locating sufficient prey to survive (e.g., coastal bottlenose dolphins).

3.5.5 Predatory Avoidance

Testing a cetacean's ability to avoid predators is not practical in most cases, but indirect evidence of abilities can be evaluated. If the individual is determined to have stranded primarily as a direct result of a shark attack (as opposed to secondarily, as an attack on an otherwise compromised animal), then this suggests that the animal may lack the skills or physical abilities to continue to survive in the wild. This would be especially important in the case of young animals, recently separated from their mothers. For social species, observations of group behavior may indicate the cohesiveness of the group which is an important behavioral mechanism for predatory avoidance.

3.5.6 Social Factors

The survival of an individual cetacean may be critically dependent on social organization and conspecifics (see Appendix I for Cetacean Species Specific Group Occurrence). A tremendous range of variability of sociality exists across the cetaceans. Members of species involved in mass strandings (i.e., presumably a social species) should not be rehabilitated singly or in unnatural social groups. The composition of these groups should be carefully considered when animals are recovered from a stranding and considered for release. It would be naïve to assume that any two cetacean species can be put together to form a functional social unit or that even two unfamiliar members of the same species will bond into a functional social unit. Therefore, for social species it is important to assess the group dynamics and behavior (*reasonable social group*) in the same manner as for individuals. Cetaceans that do not live in social groups do not necessarily require conspecifics for release, as long as they are released into an appropriate habitat where conspecifics are likely to occur. Indications of social problems that may be a contributing factor of the stranding (e.g., evidence of extensive fresh tooth raking marks in the absence of other medical factors) and should be considered. Other factors that are important for proper socialization and should be evaluated include hearing, sound production, missing appendages, and missing teeth.

3.6 Medical and Rehabilitation Assessment of Cetaceans

The medical assessment includes information related to any diagnostic testing, treatment, and response to treatment. The attending veterinarian should perform a hands-on-physical examination upon admission and prior to the release determination. The attending veterinarian should review the animal's complete history including all stranding information and diagnostic testing, and medical and husbandry records. The primary goal of the testing required by NMFS is to determine the risk to the health of wild marine mammal populations. This is achieved by testing for diseases that pose a

significant morbidity or mortality risk to wild populations (i.e., reportable diseases). Those that are zoonotic or a public health and safety concern require immediate NMFS notification to assure proper protocols are put into place. Additional testing will be required if the animal was part of an official UME or suspected anthropogenic exposure (e.g., acoustic insult, hazardous waste spill, etc.). NMFS may request testing for other emerging diseases to support surveillance for potential epidemics of concern and to monitor changes in disease status due to rehabilitation practices. The directive for the pre-release health screen will come from the NMFS Regional Stranding Coordinator through the MMHSRP. Appendix D lists diseases of concern for cetaceans.

A complete health screen should be completed upon admission and just prior to release including basic blood collection for a CBC, chemistry profile (including BUN and creatinine, enzymes and electrolytes), serology, microbial and fungal culture (i.e., blow hole, rectal, ocular, and lesions), cytology, urinalysis, and fecal exam. If the animal is female and at reproductive age, it is advisable that pregnancy be determined as soon as possible to avoid potentially fetal toxic medication. Serum (3ml/each) should be banked at the time of admission and just prior to release for retrospective studies. Cessation of antibiotics should occur two weeks prior to release examination to assure that the animals is no longer dependant on the medication and that the drug has cleared based on the pharmacokinetics and requirements made by the veterinary community and the Food and Drug Administration. Some antibiotics clear the body quickly and require shorter withdrawal time. When this recommendation cannot be met, seek advice from NMFS. The attending veterinarian should provide written notification to the NMFS Regional Stranding Coordinator that a health screen and assessment of the cetacean has been performed. The notification must also include the final release plan and a plan for hands-on physical examination by the attending veterinarian (including last blood draw and evaluation) within 72 hours of its release. The required documentation and signed release determination will be part of the administrative record along with the signed (by the NMFS Regional Administrator) letter of concurrence approval for release.

It is of extreme importance that the cetacean be monitored closely for disease throughout its rehabilitation. Regardless of the stranding etiology, handling and care can stress the animal increasing its susceptibility to disease. If not properly managed, rehabilitation facilities provide an environment where mutated or novel pathogens not typically encountered in the wild can easily be transmitted from animal to animal. This scenario can become problematic if an animal is exposed during rehabilitation and may carry a pathogen to a naïve wild population upon release. Introduction

of pathogens from rehabilitation centers to the wild is a concern as diseases with serious epizootic potential have previously been detected (Measures 2004, Moore *et al.* 2007, and Stoddard *et al.* in press). During rehabilitation, infectious agents may become altered (i.e., change in virulence and infectivity) as they pass through new hosts or mix with other microbes and potentially result in a multi-antibiotic resistance strain.

The attending veterinarian is urged to utilize the full spectrum of diagnostic modalities available for health assessment of the cetacean. In addition to the complete health screen analyses, advanced techniques for pathogen detection such as PCR and toxicology analyses are available. A number of diagnostic imaging techniques including radiology, CAT scans, and MRI may be used as well as bronchoscopy and laparoscopy. The cetacean literature has expanded to include numerous references on the performance and interpretation of diagnostic tests.

3.7 Release Site Selection for Cetaceans

Ideally, the rehabilitated cetacean is released into its home range, genetic stock, and social unit. For species such as coastal resident bottlenose dolphins, returning the animal to its exact home range may be extremely important. For widely ranging species such as the pilot whale, specificity of the release site may be less critical as the genetics of these cetaceans may be more *panmictic*. Returning the animal to its home range or species range may increase the likelihood that the animal will have a knowledge of available resources, potential predators, environmental features, and social relationships that would support its successful return to the wild. Consideration should also be given to the time of year, since the range of the animal may change based on season and where conspecifics are along their migration route at a given point in time.

In many cases, the precise home range of the individual will not be known. There may not be any information regarding the animal's social unit or its individual ranging patterns prior to its stranding. In some cases, photographic identification records may help identify the home range or social group for some species. When the home range of the cetacean is unknown, the animal should be released at a location near to its stranding site that is occupied regularly by its conspecifics, ideally those of the same genetic stock. Genetic analyses of a tissue sample via a qualified laboratory and appropriate tissue archive may aid with determining the appropriate stock of origin. Pelagic cetaceans are to be released offshore into a habitat occupied by conspecifics at that time of year. For animals that mass strand, depending on the life history, social units should be maintained whenever possible thus cetaceans that stranded together should be released together as a group. Because much of cetacean

behavior is learned, juveniles should be released with adults or in the presence of conspecifics and mothers with their dependent young.

Other factors to be considered in release site selection are availability of resources and condition of the habitat. NMFS and the Stranding Network Participant are to ensure that severely depleted resources or degraded habitat at the release site do not pose an obvious threat to the released animal. Release plans should include alternative release sites or schedules if there is a substantial decline in resources or habitat quality such as massive fish kills, significant declines in commercial and/or recreational fish landings, harmful algal blooms, or high concentrations of environmental contaminants. Animals should not be released into areas of dense public use and/or high commercial and recreational fishing activity.

3.8 Marking for Individual Identification of Cetaceans Prior to Release

Three forms of identification have routinely been used for cetaceans including photo-identification (documenting individual identifying physical characteristics such as scars, color pattern, dorsal fin shape, etc.), freeze branding, and dorsal fin tags. NMFS recommends the use of all three forms of identification for all releases. For delphinids, photo-identification should include body, face, dorsal fin, flukes, and pectoral flippers. Numerical freeze brands should be at least 2" high and may be placed on both sides of the dorsal fin and/or on the animal's side just below the dorsal fin, except for species that lack a dorsal fin or have small dorsal fins such as the harbor porpoise. Roto-tags should be attached on the trailing edge of the dorsal fin. Tag application and freeze branding should only be done by experienced personnel as improper tagging may cause excessive tissue damage, infection, or premature loss of the tag or mark. Marking of non-delphinid cetaceans can be more challenging due to unique anatomical features and should be determined in consultation with NMFS. NMFS must receive advance notification of and approve any additional forms of identification that a rehabilitation facility voluntarily wants to place on a cetacean besides those mentioned above. NMFS authorization is required prior to placement of VHF radio or satellite-linked radio tag.

The identification system to be used on cetaceans deemed "Conditionally Releasable" must be approved by NMFS. As these animals are required to have an advanced post-release monitoring plan, conditionally releasable cetaceans will often require VHF or satellite tagging in addition to photo-identification, freeze-branding, and placement of a visual fin tag.

3.9 Post-Release Monitoring of Cetaceans

Few data is currently available regarding the long-term fates of released cetaceans. Post-release monitoring provides essential information to develop and refine marine mammal rehabilitation and release practices. "Conditionally Releasable" cetaceans should be monitored daily for at least two months after release. The specific post-release monitoring plan for each cetacean is to be coordinated through NMFS. Post-release monitoring methods may include visual observations from land, sea, or air, and/or radio or satellite-linked monitoring. It is understood that post-release monitoring of cetaceans, particularly pelagic species, is an extensive undertaking for which significant support is required, often from multiple sources. In a few instances, NMFS has provided resources such as financial support, personnel, and equipment for post-release monitoring but it is not standard practice. Therefore, the rehabilitation facility is encouraged to seek funding to enhance their post-release monitoring program.

The first month after release is a particularly critical period during which it will become evident whether the animal is thriving, including avoiding predators, capturing sufficient prey, and being accepted by conspecifics. For coastal species it is recommended that monitoring continue on a regular basis for at least one year. Funding resources, such as the Prescott Grant Program, can assist with the financial burden of such endeavors. NMFS requires periodic and final reports on released animals. These reports will facilitate future revisions to the marine mammal rehabilitation and release guidelines. In order to compare individual cases, standardization of data collection protocols for monitoring released cetaceans will be required. NMFS will provide the stranding network with the desired format for receipt of tracking data in reports. Presentation, discussion, and formal study of monitoring data and its dissemination to the stranding network will aid in the assessment of cetacean rehabilitation and release programs.

Release plans should include the contingency plans that are available for recovering the animal, should monitoring indicate its failure to thrive. The release plans should also address treatment and euthanasia if the animal is retrieved or restrands. In addition, NMFS may require such contingency plans for "Conditionally Releasable" cetaceans, depending on the circumstances.

3.10 Decision Tree – Cetacean Release Categories

3.10.1 Releasable

The cetacean is cleared for release by the attending veterinarian (including the Assessment Team) and the NMFS Regional Administrator concurs in writing. This means that the requirements for the health and behavior assessment, marking/tagging, and release plan have been met and both veterinary and biological opinions regarding release have been received (see text for details). For an animal to be considered "releasable" the response to all of the essential release criteria below should be met.

History

Cetacean has no historical information requiring consultation with NMFS such as stranding in close temporal or geographic relation to a UME, stranding associated with an environmental event of concern,, an acoustic insult, a human interaction or criminal investigation, or a mass stranding.

Developmental Stage/Life History

- a) Cetacean has attained sufficient size and age to be nutritionally independent.
- b) Cetacean is not a female with calf.
- c) Cetacean is not a geriatric animal and not compromised due to age related conditions.
- d) Cetacean was not exposed to captive or domestic animals during rehabilitation.

Behavioral Clearance

- a) Cetacean breathes normally, swims and dives effectively.
- b) Cetacean does not exhibit aberrant behavior, auditory, or visual deficits.
- c) Cetacean demonstrates appropriate foraging ability.
- d) Cetacean did not strand as direct result of a failure to avoid predators.
- e) Cetacean did not strand as a result of taking food from humans in the wild.
- f) Cetacean did not strand as a direct result of a demonstrated inability to obtain sufficient food in the wild.
- g) Cetacean did not strand as a direct result of conspecific injury.

Medical Clearance

- a) Health status of the cetacean is deemed appropriate for release by the attending veterinarian.
- b) Hands-on physical exam by the veterinarian at time of admission to rehabilitation and within 72 hours of release.
- c) Laboratory tests performed at time of admission and within seven days of release are complete and submitted for review:
 - CBC:
 - Chemistry Profile to include: Glucose, Sodium, Potassium, Chloride, Calcium, Phosphorus, Iron, Bicarbonate, Alkaline Phosphatase, ALT, AST, GGT, BUN, Creatinine, Uric Acid, CPK;
 - Serum Banking (3 ml upon admission and 3 ml at time of release, more if available;
 and
 - Aerobic Bacterial Cultures (Blowhole, Rectal, Lesions).
- d) Cetacean is free of drugs (excluding sedatives used for transport) a minimum of 2 weeks prior to release.

Release Logistics

- a) Tagging/Marking Delphinids: 3 forms of identification approved by NMFS (dorsal fin tag, freeze brand, photo, other).
- b) Release Site Return to appropriate stock and geographical site under favorable environmental conditions, and for social species, introduced in areas with conspecifics.
- Tracking minimum of 2 months post-release monitoring coordinated with NMFS (provide NMFS with regular tracking updates).
- d) Provide NMFS a report at the end of the tracking period.

3.10.2 Conditionally Releasable

The cetacean did not meet one or more of the essential release criteria but may be releasable in the future pending resolution of the problems identified by the attending veterinarian and Assessment Team.. This may involve discussion with outside experts in consultation with NMFS. Contingency plans for recapture, treatment, permanent care, and euthanasia should be required if release is unsuccessful and the animal restrands. The following may be true for one or more assessment points.

History

- a) Cetacean stranded in close temporal or geographic relation to a UME.
- b) Cetacean stranded in association with an environmental event of concern or an anthropogenic acoustic insult.
- c) Cetacean was involved in a mass stranding.
- d) Cetacean stranded previously on one or more occasions.
- e) Single stranding of a social species.
- f) Cetacean was part of a NMFS permitted research project, potentially being handled more frequently.

Developmental Stage/Life History

- a) Cetacean is nutritionally dependent, but older calf with some foraging skills.
- b) Cetacean is recently weaned.
- c) Cetacean is a female with calf.
- d) Cetacean is a geriatric animal and is compromised due to age related conditions.

Behavioral Assessment

- a) Cetacean exhibits aberrant behavior, which may include but is not limited to, abnormal breathing, swimming, and/or diving, auditory or visual dysfunction.
- b) Ability of the cetacean to forage for prey is questionable or logistical circumstances prevent testing of forage or prey capture ability.
- c) Cetacean requires significant conditioning due to developmental stage and/or medical condition.
- d) Predator wounds were likely secondary to another cause of the stranding.
- e) Attraction to humans in the wild has been extinguished.
- f) Cetacean is a social species and has stranded due to injury from conspecifics.

Medical Assessment - The attending veterinarian determines that the health status of the cetacean is uncertain regarding suitability for release. The veterinarian arrives at a determination of "Conditionally Releasable" through performance and interpretation of physical examinations and interpretations of tests such as CBC, chemistry profile, cultures, and other tests required by NMFS, plus any other diagnostic tests deemed necessary to fully evaluate the animal. Response of the cetacean to therapy and the clinical judgment of the veterinarian may also contribute to a

determination of "Conditionally Releasable." Further tests may be required including ultrasound or radiographs to clarify medical issues.

Cetaceans exhibiting any of the following medical or physical conditions are to be discussed with NMFS, with the expectation that without resolution, such conditions will make the animal an unsuitable candidate for release:

- a) Compromised function of sensory systems (auditory, visual).
- b) Decreased range of motion.
- c) Deformed or amputated appendage.
- d) Laboratory tests interpreted as abnormal or suspicious of disease (CBC, chemistry, cultures, or other tests).

Release Logistics

- a) Tagging, marking, post-release monitoring Extensive post-release monitoring of cetaceans deemed "Conditionally Releasable" is required and is to be approved and coordinated through NMFS. Post-release monitoring of such animals should be at least two months duration, likely longer. Monitoring is likely to include advanced tracking techniques, such as satellite tracking via radio-tracking or photographic identification searches if the animal is likely to move outside of the range of monitoring. The cetacean will continue to be deemed "Conditionally Releasable" until the post-release monitoring plan required by NMFS can be implemented.
- b) Stock of origin is unknown, uncertain, or temporarily unreachable due to environmental or natural history factors - When such circumstances exist, the case is to be discussed with NMFS. The cetacean will be deemed "Conditionally Releasable" until specifics of release are approved by NMFS.
- c) Plan for recapture NMFS may request a contingency plan if feasible for a "Conditionally Releasable" cetacean prior to its release should the animal appear to be unable to readjust to the wild. This should include plans for follow up treatment, permanent care and/or euthanasia. The cetacean will continue to be deemed "Conditionally Releasable" until NMFS approves a contingency plan.

3.10.3 Non-Releasable

The cetacean is determined to be unsuitable for release by the attending veterinarian and Assessment Team and the NMFS Regional Administrator concurs. The animal did not meet the essential release criteria, and thus does not have a reasonable chance of survival in the wild or poses health risks to wild marine mammals.

<u>History</u>

- a) Cetacean has been in captivity for more than two years or is otherwise too habituated and counter-conditioning techniques have been unsuccessful.
- b) Cetacean stranded previously on one or more occasions.
- c) Cetacean was part of a NMFS permitted research project, potentially being handled more frequently, and circumstances preclude its suitability for release.

Developmental Stage/Life History

- a) Cetacean is nutritionally and socially dependent (neonate and young nursing calf without foraging skills).
- b) Cetacean is geriatric and exhibiting other medical and/or behavioral abnormalities.

Behavioral Clearance

- a) Exhibits abnormal breathing, swimming, diving, or other aberrant behavior that may compromise survival in the wild or may be caused by a disease of concern to wild marine mammals.
- b) Exhibits auditory or visual dysfunction that would compromise survival in the wild or may be caused by an ongoing disease process of concern to wild marine mammals.
- c) Unable to capture and consume live prey.
- d) Demonstrated inability to avoid predators.

Medical Clearance - The attending veterinarian determines that the health of the cetacean precludes release. In such cases, the medical condition of the animal prevents normal function to a degree that would compromise its survival in the wild or pose a health risk to wild marine mammals. The veterinarian supports the determination of "Non-Releasable" status with required physical examinations and tests such as CBC, chemistry profile, cultures, and those required by NMFS plus any other tests deemed necessary to fully evaluate the animal. Further tests may be required,

including ultrasound or radiographs, to clarify medical issues. The veterinarian presents their findings to the NMFS Regional Stranding Coordinator and recommends that the cetacean be maintained in captivity or be euthanized.

Conditions that warrant consideration that a cetacean is deemed "Non-Releasable" include, and are not limited to, the following:

- a) Compromised function of sensory systems (auditory, visual).
- b) Decreased range of motion.
- c) Deformed or amputated appendage.
- d) Laboratory tests interpreted as abnormal or suspicious of disease of concern.
- e) Geriatric, or believed to have chronic disease, which may compromise survival in the wild.

Release Logistics

a) Tagging/Biomonitoring - The cetacean requires extensive post-release monitoring for which there are insufficient resources.

4. Guidelines for Release of Rehabilitated Pinnipeds

4.1 Introduction

Each year in the United States, several different species of pinnipeds from three taxonomic families, Phocidae (true seals), Otariidae (eared seals), and Odobenidae (walrus), are rescued and rehabilitated. As walrus are under the jurisdiction of FWS, these guidelines should be generally applied but there are a few exceptions. Close consultation with FWS is required with each walrus case.

Except as otherwise noted, each pinniped is required to have a complete historical, developmental, behavioral, and medical status assessment by the attending veterinarian and animal care supervisor and be properly marked for identification prior to release. The release determination recommendation must include a signed statement from the attending veterinarian in consultation with the Assessment Team that the animal is **medically and behaviorally suitable for release in accordance with the release criteria** and include a written release plan and timeline. NMFS or FWS may require additional testing for reportable diseases in light of new findings regarding various disease and health issues and this information should be included in the release request. A release plan will require a justification statement and detailed description of the logistics for transporting, tagging, location, timing, crowd control, media coordination (if applicable), post release monitoring, and recovery should the animal fail to thrive (e.g., restrands). NMFS or FWS may require recapture if the animal appears to be in distress following a specified time after release. Recapture will require special authorization from NMFS or FWS prior to this activity. NMFS or FWS may consult with individual experts for further guidance. NMFS reserves the right to impose additional requirements in the release plan as stated in 50 CFR 216.27 (a)(3).

The NMFS Regional Administrator may allow for pre-approved waivers for routine pinniped cases as stated in 50 CFR 216.27(a)(2)(i)(A). Typically these cases are anticipated (e.g., the typical annual cluster of cases where the etiology is known and diagnosis and treatment is routine) and can be appropriately planned. For such waivers, the Stranding Network Participant should submit a protocol for such cases including location of release. These waivers will require pre-approval by the NMFS Regional Administrator on a schedule as prescribed in the Stranding Agreement. NMFS may require that a certain percentage of these cases that present with similar clinical signs and diagnosis be thoroughly tested and assessed each year. Similarly, NMFS may give blanket authorization for pre-approved release sites and for post-release monitoring plans.

4.2 Overview of Release Categories for Pinnipeds

Pinnipeds evaluated at rehabilitation facilities can be grouped into one of three "Release Categories" based on historical, developmental, behavioral, ecological, and medical criteria set forth in a **standardized checklist**. It is recommended that the standardized checklist (see Appendix J) should be used to assess and document the release candidacy of rehabilitated pinnipeds. The checklist includes a health statement (i.e., health certificate) to be signed by the attending veterinarian and authorized representative, which verifies that a pinniped meets appropriate standards for release. This checklist could be used to determine and document releasability (i.e., as part of the required documentation sent to NMFS) and as a final check just prior to release.

The majority of walrus typically strand as calves and are not good release candidates due to the extended period of maternal dependency. FWS generally considers walrus calves to be "non-releasable" and considers all stranded walrus on a case-by-case basis for permanent placement. If the animal is placed in permanent captivity, the receiving facility must hold an Exhibitor's License from APHIS [7 U.S.C. 2131 *et seq.*] and comply with MMPA (16 U.S.C. 1374 §104(c)(7)). Questions regarding disposition of stranded walrus should be directed to the FWS contact as identified in Appendix H.

- 1. "RELEASABLE": There are no significant concerns and the animal meets basic historical, developmental, behavioral, ecological, and medical criteria, supporting the likelihood of survival and a lack of risk to the health of wild marine mammals. The release plan (post-release identification, release site, contingency plans, and post-release monitoring) has been approved in writing by NMFS via the letter of concurrence. For the pinniped to be deemed "Releasable," all items on the checklist should be answered as "Yes." The attending veterinarian signs the checklist confirming the information and the assessment.
- 2. "CONDITIONALLY RELEASABLE": One or more items on the standardized checklist have been marked "No" for pinnipeds in this category. This may pertain to historical, developmental, behavioral, ecological, and/or medical status concerns regarding the animal's potential to survive in the wild and/or its potential to pose a health risk to other marine mammals. A pinniped may also be deemed conditionally releasable if requirements for release cannot be met at present but may be met in the future and without compromising the health and welfare of the individual animal. In such cases, more time may be needed to

determine the feasibility of release (see 50 CFR 216.27(a)(1)(iii) for species under NMFS jurisdiction).

All "Conditionally Releasable" pinnipeds must be discussed with NMFS or FWS. NMFS or FWS may consult with individual experts to discuss specific cases. Experts include scientists and veterinarians with expertise in pinniped biology and medicine (particularly experts with species specific knowledge). Such discussions will clarify the most appropriate disposition. For example, additional medical testing, rehabilitative therapy, and additional strategies for post-release monitoring may be required to release a "Conditionally Releasable" pinniped.

3. "NON-RELEASABLE": One or more items on the standardized checklist have been marked "No" for pinnipeds in this category. This may pertain to historical, developmental, behavioral, ecological, and/or medical status concerns that preclude release to the wild. It has a documented condition demonstrating little chance for survival in the wild and/or a diagnosed health risk to wild marine mammals. For NMFS species, this category also includes animals that have been in rehabilitation greater than two years (see 50 CFR 216.27(a)(1)(iii)). Additionally, a pinniped may be deemed "Non-Releasable" if an appropriate release site or post-release monitoring plan cannot be arranged. Rehabilitation facilities that believe that they may have a walrus that is non-releasable must contact the FWS Marine Mammals Management Office (as identified in Appendix H) for concurrence on this finding and eventual disposition of the animal. If FWS determines that a walrus is non-releasable, the holding facility may request a permit for permanent placement of the animal as long as the facility meets the requirements under section 104(c)(7) of the MMPA.

For animals deemed "Non-releasable" and with the concurrence from the NMFS Regional Administrator, the animal can be permanently placed in a public display or research facility or euthanized. If the animal is to be placed in permanent captivity, the receiving facility must be registered or hold a license from APHIS [7 USC 2131 et seq.] and comply with MMPA (16 USC 1374 Section 104(c)(7)). Facilities wishing to obtain non-releasable animals should send a *Letter of Intent* to NMFS PR1 to permanently retain (i.e., if affiliated with the rehabilitation facility) or acquire the animal. This letter should include a signature of the "Responsible Party of Record". As part of the decision making process will consult with APHIS and may review the qualifications and experience of staff, transport, and placement plans (i.e., integration based on appropriate composition of species, sex, and age and the intended proposed plan for public display or scientific research). Once approved, NMFS PR1

will respond with a *Transfer Authorization Letter* and include MMDS, OMB Form 0648-0084, to be returned to NMFS PR1 within 30 days of transfer. Upon receipt of the MMDS, NMFS PR1 will acknowledge the transfer in writing and return updated MMDS to the receiving facility.

4.3 Historical Assessment of Pinnipeds

Historical stranding information may guide the management of rehabilitation and the plan for postrelease monitoring. Important historical information should include:

- 1. A record of previous stranding Pinnipeds that have previously stranded and been released, and subsequently strand again, are deemed "Conditionally Releasable" pending consultation with NMFS or FWS. Such animals should be reassessed as they may have underlying health issues requiring additional evaluation, diagnostic testing, and advanced post-release monitoring. Alternatively, such pinnipeds may be assessed as "Non-Releasable" and be transferred to permanent captivity or euthanized.
- 2. An association with an ongoing epidemic among other animals or with a UME If the stranding of a pinniped occurs in close temporal or geographic proximity to a UME, fish kill, harmful algal bloom, hazardous waste spill, or other such environmental event, the pinniped is deemed "Conditionally Releasable" and consultation with NMFS or FWS is required. The agencies may request additional testing, documentation, and/or post-release monitoring of such pinnipeds.
- 3. Stranding location and active or home range Areas that are worth assessing are increased human activity (e.g. active fishery, increased recreational use, military activity, shipping activity, etc.) or hazardous environmental conditions (e.g., harmful algal bloom or hazardous waste spill, and/or special weather conditions like El Niño, hurricane, extreme cold, extreme heat, etc). During an El Niño event, the rehabilitation center should consult with NMFS regarding management and release of the animal because unfavorable environmental conditions may persist once an animal is ready for release and thus the animal should be deemed "Conditionally Releasable." Also, the geographical distance between the stranding location and the rehabilitation facility is important to acknowledge as there could be important differences in the microflora at the facility. Information on areas of human activity and environmental hazards is also vital for determining an appropriate release site.

- 4. The animal was exposed to (or injured by) other wild or domestic animals Pinnipeds having a history of exposure (i.e., confirmed or suspected) to terrestrial wild or domestic animals are deemed "Conditionally Releasable" and must be discussed with NMFS or FWS. Pinnipeds may contract disease from terrestrial wild or domestic animals such as foxes or dogs. For instance, canine distemper represents a serious health threat to pinnipeds. Should a rehabilitating pinniped contract such an pathogen, it could transmit the illness to its wild cohorts. Such transmission of pathogens can occur even when a rehabilitated pinniped is not showing clinical signs of disease. Consultation with NMFS or FWS is thus required for pinnipeds that have a history of exposure (i.e., confirmed or suspected) to terrestrial animals.
- 5. The animal has a record of attacking or biting a human Pinnipeds that have inflicted a bite (including mouthing of unprotected skin) of a human are deemed "Conditionally Releasable" and must be discussed with NMFS or FWS. A variety of infectious diseases may be transmitted from animals to humans via bite wounds. Although documentation of rabies among pinnipeds is rare (there is one published case of rabies in a ringed seal from the Svalbard Islands, Norway [Odegaard and Krogsrud 1981]) the fatal outcome of this disease in humans warrants careful consideration of factors surrounding pinniped bites to people. NMFS or FWS may require consultation with state public health officials regarding pinnipeds that inflict bites on humans and may request that the facility follow state policies and guidelines for unvaccinated non- domestic animal bites. NMFS may also impose quarantine or additional diagnostic testing requirements prior to authorizing release.
- 6. The animal was evidence or part of a human interaction or criminal investigation This includes an investigation by NOAA Office of Law Enforcement, the U.S. Department of Justice, or other Federal, state or local authorities.
- 7. The animal was transferred from another holding, triage or rehabilitation facility The opportunity for exposure to pathogens can occur at different stages of response and rehabilitation. Therefore, it is important to obtain medical records and document the quality of care and treatment at each stage of this process.
- 8. The animal was transferred from research facility or undergoing permitted research during rehabilitation Research activity may extend the frequency and intensity of handling time and therefore could increase the risk of altering behavior or increasing the

chance of exposure to facility pathogens or chemicals (e.g., anesthetic agents, metabolic agents, etc). These animals will be considered "Conditionally Releasable" or "Non-releasable."

4.4 Developmental Assessment of Pinnipeds

In order to be deemed "Releasable," a young pinniped should be able to feed itself and have adequate body condition to survive readjustment to the wild. Generally, pups are to be held in rehabilitation centers for roughly the normal duration of lactation. Because maternal dependence may vary greatly in some species, it is recommended that the straight length and weight of each pinniped pup be taken at admission and again when evaluating the animal for release to aid in the assessment of the animal's body condition. Such measurements may be compared to known weaning lengths and weights of appropriate wild pinniped species or to data from successfully rehabilitated and released stranded pups (see Appendix I for species specific developmental stages and pupping information). The risk of altered behavior can be related to both the length of treatment and the age of the animal at the time of stranding. Pups stranded as maternally dependent neonates and animals spending an extended time in rehabilitation being at highest risk. Special care should be taken with these species especially if rehabilitating very young pups and should be considered "Conditionally Releasable".

Reproductive status in and of itself does not impact release candidacy of a pinniped unless a female strands with her pup or gives birth during rehabilitation. Such females and their offspring are "Conditionally Releasable" and are to be discussed with NMFS or FWS. The natural history of the pinniped species involved and factors related to maternal relationship may impact the timing and conditions of release for mother or pup. For instance, a pup that has not reached weaning weight may be releasable with its mother, but not alone. A healthy mother may be kept in rehabilitation to assist its sick or injured pup; however, this should be weighed against the risk of habituation that could minimize the chance of a successful release. Female pinnipeds in estrus or late pregnancy are releasable unless the attending veterinarian believes that the health history of the animal warrants extra precautions to minimize stress during its return to the wild. Such animals are "Conditionally Releasable" due to health concerns and are to be discussed with NMFS or FWS.

Pinnipeds that are in molt are "Conditionally Releasable" and these cases should be discussed with NMFS. Because behavior and physiology change during a molt, factors related to the pinnipeds health history, age, reproductive status, and other relevant parameters should be considered in order to determine if release is preferable to holding the animal until molting is completed.

4.5 Behavioral Assessment of Pinnipeds

The limitations imposed by the captive environment of rehabilitation may preclude a detailed behavioral assessment where behavior of the captive animal may differ from that displayed in the wild. Also, there lacks a set of behavioral and functional tests that relate to behavior in the wild and there are limitations on the complete knowledge of "normal" behavioral parameters of each species. Behavioral clearance is thus founded on basic criteria necessary for survival of the animal in the wild. The behavioral evaluation often overlaps with the medical evaluation as abnormal behavior may indicate an underlying illness. Biologists and animal care supervisors with expertise in pinniped behavior and the attending veterinarian should jointly assess the behavior of the animal.

To achieve behavioral clearance, a pinniped should breathe normally and demonstrate effective swimming, diving, and locomotion on land (if appropriate for its species). The animal should not display aberrant behavior or auditory or visual dysfunction that may compromise its survival in the wild or suggest an underlying disease of concern to wild marine mammals (i.e., reportable disease). Behavioral clearance also includes confirmation that the animal can respond to, and is able to capture and consume, live prey.

4.5.1 Breathing, Swimming, Diving, and Locomotion on Land

Evaluation of respiration is done to determine that the pinniped does not exhibit abnormal breathing patterns or labored breathing during exertion. Evaluation of swimming, diving, and locomotion on land is done to confirm that the pinniped moves effectively and does not exhibit abnormalities such as listing to one side, decreased capacity to submerge, asymmetrical motor patterns, etc. Pinnipeds that display abnormalities of breathing, swimming, diving, or locomotion on land are deemed "Conditionally Releasable" or "Non-Releasable," depending on the nature and degree of their dysfunction.

4.5.2 Aberrant Behavior

Behavioral clearance of the pinniped includes confirmation that the animal does not exhibit aberrant behavior that may compromise survival in the wild or suggest an underlying disease of concern to wild marine mammals. Examples of aberrant behavior include, but are not limited to, regurgitation, head pressing, postural abnormalities such as repetitive arching or tucking, head swaying, stereotypic or idiosyncratic pacing, decreased or unusual range of motion, and abnormalities of breathing, swimming, diving, and locomotion on land as previously discussed. Other examples include

attraction to or desensitization to the presence of humans such as in the case of pups imprinting on humans. Pinnipeds displaying aberrant behavior are deemed "Conditionally Releasable" or "Non-Releasable" depending on the nature and degree of the behavior.

4.5.3 Auditory and Visual Function

Behavioral clearance of the pinniped includes evaluation of auditory and visual function. Auditory dysfunction may be a reflection of active disease, permanent injury, or degenerative changes associated with aging. Evaluators may suspect that a pinniped has compromised auditory function if it responds minimally to loud noises created above or below water. Pinnipeds that have visual dysfunction may show difficulty locating prey items, tendency to collide with boundaries of their enclosure, or difficulty maneuvering about objects placed in their path. Discoloration, swelling, abnormal shape, position, or appearance of the eye or eyelids may suggest visual dysfunction. Pinnipeds with auditory or visual dysfunction should be deemed "Conditionally Releasable" or "Non-Releasable" depending on the degree and nature of their condition.

4.5.4 Prey Capture

Rehabilitated pinnipeds should demonstrate the ability to chase, capture, and consume live prey prior to their release. Prey items found in the animal's natural environment should be used whenever possible. If natural prey items are not available, evaluators may utilize other prey species. Evaluation of the pinniped includes assessment of each component of feeding behavior including the ability to chase prey, to actually capture prey, and to consume prey without assistance from humans. Pinnipeds that display ineffective prey capture and consumption are deemed "Conditionally Releasable" or "Non-releasable." If logistical issues preclude evaluation of prey capture and consumption or there is a question about the quality of live prey, NMFS or FWS should be consulted.

Rehabilitated pinnipeds that have been in captivity longer than one year and young pinnipeds having little or no previous foraging experience in the wild require particularly careful assessment of feeding behavior. Repeated feeding trials using live prey with concurrent assessment of the animal's ability to maintain good body condition are helpful in thoroughly evaluating such animals.

4.6 Medical Assessment of Pinnipeds

The medical assessment includes information related to any diagnostic testing, treatment, and response to treatment. The attending veterinarian should perform a hands-on-physical examination upon admission and prior to the release determination. The attending veterinarian should review the

animal's complete history including all stranding information and diagnostic testing (i.e., required by NMFS and any additional data), and medical and husbandry records (including food consumption and weight and length progression). The primary goal of testing required by NMFS or FWS is to safeguard the health of wild marine mammal populations. This is achieved by testing for diseases that pose a significant morbidity or mortality risk to wild populations (i.e., reportable diseases). Those that are zoonotic or public health and safety concern require immediate NMFS notification to assure proper protocols are put into place. Additional testing will be required if the animal was part of an official UME. NMFS may request testing for other emerging diseases as part of a surveillance program to identify potential epidemics of concern and to monitor changes in disease status that may have occurred due to rehabilitation practices. The directive for the pre-release health screen will come from the NMFS Regional Stranding Coordinator through the MMHSRP. Appendix E lists diseases of concern for pinnipeds.

A complete health screen should be completed upon admission and just prior to release including basic blood collection for a CBC, chemistry profile (including BUN and creatinine, enzymes and electrolytes), serology, microbial and fungal culture (i.e., nasal, rectal, ocular, and lesions), cytology, urinalysis, and fecal exam. If the animal is female and at reproductive age, it is advisable that pregnancy is ruled out prior to prescribing potentially fetal toxic medication. Serum (3ml/each) should be banked at the time of admission and just prior to release for retrospective studies. Cessation of antibiotics should occur two weeks prior to release examination to assure that the animals is no longer dependent on the medication and that the drug has cleared based on the pharmacokinetics and requirements made by the veterinary community and the Food and Drug Administration. Some antibiotics clear the body quickly and require shorter withdrawal time; therefore, when this recommendation cannot be met seek advice from NMFS. The attending veterinarian should provide written notification to the NMFS Regional Stranding Coordinator that a pre-release health screen of the pinniped has been performed two weeks prior to release and will be conducted within 72 hours of release as a final check. The two week notification must also include the final release plan. The final assessment at the 72 hour mark can be emailed just prior to the release or immediately following the release as prescribed by the NMFS Regional Stranding Coordinator. The required documentation and signed release determination recommendation will be part of the administrative record along with the signed (by the NMFS Regional Administrator) letter of concurrence approval for release.

It is of extreme importance that the pinniped be monitored closely for disease throughout its rehabilitation. Regardless of the stranding etiology, handling and care can cause significant stress increasing susceptibility to disease. If not properly managed, rehabilitation facilities provide an environment where genetically altered or novel pathogens not typically encountered in the wild can easily be transmitted from animal to animal. This scenario can be problematic when an animal is exposed and becomes a carrier of that pathogen to a naïve wild population if released. Introduction of pathogens from rehabilitation centers to the wild is a significant concern as diseases with serious epizootic potential have been detected (Measures 2004, Moore et. al., 2007). Infectious agents may become more pathogenic as they pass through new individuals and naïve species or genetically altered from indiscriminant use of antibiotics.

The attending veterinarian is urged to utilize the full spectrum of diagnostic modalities available for health assessment of the pinniped. In addition to basic blood work, serology, microbial culture, cytology, urinalysis, and fecal exam, advanced techniques for pathogen detection such as PCR and toxicology analyses are available. A number of diagnostic imaging techniques including radiology, CAT scans, and MRI may be used as well as bronchoscopy and laparoscopy. The pinniped literature has expanded to include numerous references on the performance and interpretation of diagnostic tests.

Both agencies may request testing for other emerging diseases as part of a surveillance program to identify potential epidemics of concern and identify health trends. Additional testing will be required if the animal was part of an official UME. Specific testing requirements (i.e., pre-release health screen) will come from the NMFS Regional Stranding Coordinator through the MMHSRP and follows the term and responsibilities stated in the NMFS Stranding Agreement.

4.7 Release Site Selection for Pinnipeds

The release of a rehabilitated pinniped should be planned to maximize its chances for survival. The release should be timed and staged to increase its likelihood of foraging success and acceptance by conspecifics. Factors including its species, age, reproductive status, previous home range, social unit, and migratory patterns should be considered. Weather conditions at the release site and other environmental factors impacting the habitat and food availability should also be evaluated.

The rehabilitated pinniped is to be released into its home range, genetic stock, and social unit whenever possible. Return of the animal to its home range is preferable as the reacclimating pinniped would presumably have familiarity with available resources, potential predators, environmental

features, and social relationships. In many cases, this can be accomplished by releasing the pinniped at its stranding site through a simple hard-release process (i.e., the animal is released directly after transport to the release site without acclimation through holding in a temporary enclosure at the site).

For wide ranging species, such as hooded and ringed seals, the release site selection is considered on a case-by-case basis. Consultation with NMFS is required for these cases. If the range of conspecifics is distant form the original stranding site, rehabilitators may consider various options depending on the natural history of the species and the temporal relationship of release to seasonal distribution. The pinniped may be released to migrate on its own or with conspecifics still in the vicinity. Alternatively, the pinniped may be held in captivity until conspecifics return or it may be transported to the location of its migrated cohorts. The risks of extended time for the pinniped in captivity, logistics of transport to a migration site, and costs associated with the extended stay are examples of factors to be considered. As explained later in this section, movement of pinnipeds recovering from infectious disease to other sites should be carefully considered regarding disease risk to wild pinnipeds.

When information on the animal's ranging patterns or social unit prior to stranding is not known, or when a pinniped strands outside of the previously known range of its species, NMFS is to be consulted regarding an appropriate release strategy. For pinniped species that have vast territorial ranges, such as those that naturally traverse the length of the North American continent, knowledge of the animal's specific ranging patterns previous to stranding may not be necessary. Such pinnipeds may be released in the general vicinity of their stranding site or anywhere within the vast range inhabited by that species with the following important exception (see below).

When a pinniped has recovered from an infectious disease, it may be preferable to release the animal near its original stranding site in order to minimize disease risks to wild pinnipeds. For example, even if the entire population of a far-ranging pinniped species has been exposed to a particular infectious agent, changes in the virulence of the pathogen may initially occur at distinct geographical sites. A seal exposed to a particularly virulent strain of pathogen in the far Northeast may pose a health risk to pinnipeds in the Mid-Atlantic that have not yet encountered that particular strain of virus. Additionally, the clinical signs of many infectious diseases mimic each other. As rehabilitation centers cannot always perform definitive diagnostic tests for all viral agents, moving rehabilitated pinnipeds from the general region of their stranding to distant locations for release may pose some risk to wild marine mammals. NMFS is to be consulted regarding the preferred release site when pinnipeds recovering from an infectious disease cannot be released near their original

stranding site. Another important consideration is the location of the rehabilitation facility to the normal habitat range for the species, e.g., the rehabilitation of an ice seal in the Caribbean. The decision to release in the normal habitat range would need to be thoroughly discussed with NMFS.

It is important to ensure that conditions at the release site do not pose any obvious immediate threat to the released animal, such as areas where resources and habitat is severely depleted or degraded. If evidence exists of a substantial decline in resources or habitat quality such as massive fish kills, significant declines in commercial and/or recreational fish landings, red tides, etc., it may not be appropriate to release the pinniped until conditions at the release site improve or a different release site is found. Also, release in areas of dense public use and/or high commercial and recreational fishing activity should be avoided.

4.8 Identification of Rehabilitated Pinnipeds Prior to Release

NMFS and FWS have determined that all pinnipeds must be flipper tagged for identification prior to release to the wild. Tags and placement instructions are to be obtained from NMFS or FWS and/or USGS (for walrus) as appropriate for the pinniped species (see Appendix H for contact information. Although resightings of flipper-tagged individuals may provide some information regarding the relative success of a rehabilitation effort, flipper tags are not reliable for long-term monitoring. They may be difficult to read from a distance and may become damaged or lost. Other methods for identification such as freeze-branding, glue tags, etc. may be used in addition to flipper tags (Geraci and Lounsbury 2005).

4.9 Post-Release Monitoring of Pinnipeds

Post-release monitoring of pinnipeds provides essential information for the development and refinement of marine mammal rehabilitation and release practices. Post-release monitoring methods may include visual observations of tagged or freeze-branded pinnipeds from land, sea, or air, as well as radio or satellite-linked monitoring. Radio and satellite-linked monitoring programs are highly desirable as they provide a wealth of information regarding the activities and fates of released animals. NMFS or FWS may require and coordinate post-release monitoring plans for "Conditionally Releasable" pinnipeds. Additionally, rehabilitation centers may voluntarily provide post-release monitoring plans for routinely released pinnipeds. When such monitoring will be performed voluntarily, the rehabilitation center is required to inform NMFS or FWS of the intent to implement post-release monitoring when seeking authorization for release of the pinniped.

The first month after release of the pinniped is a particularly critical period during which it will become evident whether the animal is thriving, including capturing sufficient prey and being accepted by conspecifics. It is recommended that monitoring continue on a regular basis via field observations, radio, or satellite-linked monitoring for up to one full year and such funding resources as the Prescott Grant Program can assist with the financial burden of such endeavors. NMFS may request these data in order to make future revisions to pinniped rehabilitation and release guidelines. In order to compare individual cases, standardization of data collection protocols for monitoring released pinnipeds may be helpful, and this should include the length of the tracking time, the type of tracking equipment, and assessment of outcome. Formal study of monitoring data and its dissemination to the stranding network can aid in the assessment of pinniped rehabilitation and release programs.

Release plans should include contingency plans for recovering the released pinniped, should monitoring indicate its failure to thrive, including options for treatment, permanent care, or euthanasia. In addition, NMFS will request such contingency plans for "Conditionally Releasable" pinnipeds, depending on the circumstances.

5. Guidelines for Release of Rehabilitated Manatees

5.1 Introduction

West Indian manatees (*Trichechus manatus*) are found throughout the Caribbean basin. In the United States, the Florida subspecies (*Trichechus manatus latirostris*) is commonly found in southeastern coastal waters, with Florida at the core of its range. The Antillean subspecies (*Trichechus manatus manatus*) is found outside of Florida throughout the Caribbean basin (including Puerto Rico and possibly Texas). While most reports of distressed manatees occur in Florida, manatees have been rescued throughout the region. The focus of manatee rescue and release activities is to promote the conservation of wild manatee populations.

Reports of distressed manatees include animals compromised by human activities and natural causes. Human causes of distress include collisions with watercraft, entrapment in structures, entanglement in and ingestion of fishing gear and debris, and other sources. Natural causes of distress include exposure to cold and brevetoxins, mother/calf separation, seasonal disorientation, etc. All rescuerelated communications and the day to day decision making process in the field are generally handled by the local field Stations of the Florida Fish and Wildlife Conservation Commission (FWC) in conjunction with report from the public utilizing the FWC hotline (1-888-404-FWCC). All activities related to the verification of a report of a manatee in trouble, subsequent rescue, and transport to rehabilitation facilities are communicated through the FWC Field Stations, according to established protocols. The FWS Jacksonville Field Office coordinates the manatee rescue, rehabilitation, and release program to assist these animals. The FWS Jacksonville Field Office conducts this program according to the provisions of an ESA/MMPA marine mammal enhancement permit issued by the FWS DMA. The permit authorizes "take" activities for an unspecified number of manatees for the purpose of enhancing its survival and recovery, consistent with the FWS manatee recovery plan developed pursuant to the ESA.

The FWS Jacksonville Field Office coordinates a network of individuals, facilities, and agencies authorized as subpermittees under their enhancement permit and through LOAs issued under section 109(h) and section 112(c) of the MMPA [16 U.S.C. 1379(h) and 16 U.S.C. 1382(c)] to authorize activities related to the rescue (including temporary capture, possession, transport, and transfer), rehabilitation, and post-release monitoring of manatees.

The following guidelines were first developed by program participants in 1991 and subsequently revised in 2001. They are based on more than twenty years of program history and include the experiences, advice, and expertise of resource managers, field biologists, veterinarians, behavioral experts, animal keepers, and other dedicated individuals. The guidelines are to be used by authorized participants to guide the return of rehabilitated manatees to the wild.

5.2 Overview of Release Categories for Manatees

Manatees undergoing rehabilitation are evaluated by program participants and placed into one of four Release Categories:

- 1. "RELEASABLE": Manatees that have been successfully treated, are of an appropriate size, demonstrate appropriate behaviors, have the skills necessary to thrive in the wild, and do not pose a threat to wild populations will be considered releasable. Additionally, distressed manatees that are assisted in the wild and then released on-site are characterized as "Releasable". These include fit (healthy, non-injured) manatees superficially entangled in fishing gear, animals isolated by high water or detained by structures (such as water control structures, sheet pile walls, booms, and other barriers), seasonally disoriented animals, and others. "Seasonally disoriented" manatees include otherwise fit animals that fail to migrate to appropriate winter habitats during the periods of cold weather. These animals are typically relocated to warm water sites within their region of origin.
- 2. "CONDITIONALLY RELEASABLE": Manatees with a condition and/or circumstances that present a question regarding the success of release or ability to thrive in the wild but likely not pose a threat to wild populations will be considered conditionally releasable. Animals described as "Conditionally Releasable" typically include medically-cleared, captive-reared animals and older, long term-captives. The status of animals considered to be "Conditionally Releasable" may change to "Releasable" if their condition or circumstances improve or to "Conditionally Non-releasable" if their condition or circumstances deteriorate.
- 3. "CONDITIONALLY NON-RELEASABLE": Manatees that cannot be released because their condition and/or circumstances threaten the well-being of the animal and/or may pose a threat to the wild population will be considered conditionally non-releasable. The status of animals considered to be "Conditionally Non-releasable" may change to "Releasable" or "Conditionally Releasable" if their condition or circumstances improve over time. This

category may include individuals with permanently debilitating medical conditions. Because manatees are closely monitored post release (i.e., their normal habitat range is coastal and thus easier to monitor post release) and data have shown that they can survive and thrive post release even after many years in captivity, this category has been added.

4. "NON-RELEASABLE": The FWS will review, on a case-by-case basis, requests to establish the non-releasability of certain captive-held manatees. Manatees deemed non-releasable will be medically characterized by a disease process that proves to be a significant risk to the wild population or by significant physical injuries (such as loss of paddle or significant spinal trauma) that would preclude the ability of an animal to thrive in the wild. Petitions to establish non-releasability of individual manatees will be reviewed by an independent panel which will make their recommendations to the FWS. The FWS will consider the request and recommendation and will then determine the status of the animal. Should an animal be deemed non-releasable by the FWS, the receiving facility will need to meet the requirements to receive an enhancement permit in accordance with section 104 (c)(4) of the MMPA (16 U.S.C. 1374(c)(4)), section 10(a) of the ESA (16 U.S.C. 153(a)) and the FWS issuance criteria at 50 CRF 17.22.

5.3 Historical Assessment of Manatees

Efforts are made to maintain complete, detailed records that document rescued manatees from the time of rescue to their eventual disposition. These records generally include information describing the rescue, circumstances surrounding the stranding (e.g., red tide, cold weather, etc.), treatment(s), captive care, and resolution of the case (i.e., death, euthanasia, or release). In the case of previously known wild individuals, these records can include documentation of behavioral and reproductive patterns, migratory habits, and site fidelity. For all released animals, these records should also include all post-release monitoring information.

These records guide the treatment of individual stranded manatees and provide an evaluative tool that allows program managers and participants to assess and improve methods and procedures to better ensure success. As an example, in the case of red tide-related strandings, records detail the rescue of a manatee(s), noting the stranding site in the context of a red tide event, the presentation of the animal (beached, convulsing, etc.), any behaviors noted during transport, appropriate neurologic treatment, post treatment observations, and eventual release. Release plans for the animal should require information characterizing the status of red tide within the planned release area. Such detailed

documentation has helped with efforts to develop effective rescue, rehabilitation, and release methods for red tide stranded animals.

5.4 Developmental Assessment of Manatees

"Releasable" animals must be nutritionally independent (weaned and off of supplemental nutritional support), greater than 200 cm in total length and more than 600 pounds in weight. There should be no concerns regarding the animal's length of time in captivity, relative to its age. On occasion, smaller suckling calves are released with their dam to ensure that the dam's wild experience is passed on to her calf. Based on observations of cow/calf bonding behavior, this will help to improve the calf's wild skills and ability to survive in the wild.

"Conditionally Releasable" manatees should demonstrate nutritional independence, especially in the case of older calves planned for release. Recently weaned juveniles are also considered as release candidates. In both instances, animals should meet "Releasable" criteria for length and weight. Manatees that have spent lengthy periods of time in captivity (relative to their age) also fall into this category. Concern has been expressed that older, long-term captives may have a diminished ability to thrive in the wild (at the extreme are animals that have been in captivity for more than 50 years). While concern for these older animals may be well-placed, it is difficult to know at what age (if any) these animals' condition and lack of wild skills will compromise the success of their release. As such, older animals are considered on a case-by-case basis for release. The release of older manatees is being conducted in the context of a research program that will yield data to help ensure success for subsequently released individuals meeting similar criteria.

"Conditionally Non-releasable" manatees include animals that are not nutritionally independent, do not meet the length and weight criteria for "Releasable" animals, and/or lack the wild skills that are essential for a successful release.

"Non-releasable" manatees will be reviewed by the FWS on a case-by-case basis.

5.5 Behavioral Assessment of Manatees

"Releasable" manatees must exhibit normal behaviors while in captivity and are, therefore, expected to be able to meet behavioral challenges when in the wild. Normal behaviors include typical breathing, swimming, diving, and foraging/drinking patterns. Foraging behaviors include the ability to feed in salt, brackish, and fresh water environments without becoming dehydrated. Manatees must

also demonstrate an ability to feed on natural vegetation located at various levels in the water column. Historically, captive manatees have been fed at the water surface. Naïve animals fed in this fashion have had difficulties finding food on the bottom after release. Current feeding practices include feeding at the bottom and top of the water column.

While abnormal behaviors in manatees have not been defined, animals that exhibit atypical behaviors (as determined by FWS and its advisors) while in captivity will be considered for release on a case-by-case basis. Behaviors that elicit concerns include stereotypic behavioral displays, adaptability or sensitivity to change (including going off feed, shutting down, etc.), and perceived affinities for humans and human activities while in captivity. These affinities should not be confused with the manatee's innate ability to explore their captive environment, including humans, especially in the absence of other engaging stimuli. Efforts should be made to de-condition or extinguish these behaviors before release.

5.6 Medical Assessment of Manatees

Prior to release, release candidates must be examined by a veterinarian experienced in manatee medicine. Examinations should include a review of the animal's complete history, a hands-on physical examination, and diagnostic testing. The exam should include blood work, including CBC and serum chemistries. Serological and bacteriological assessments should be conducted when deemed necessary by the attending veterinarian. Results of analyses should be consistent with known values for animals of similar age, size, and sex and consistent with historical values for that specific animal. A "medically cleared" manatee will be free of medical problems, not limited in its ability to thrive in the wild, and will not pose a threat to wild populations.

Manatees that have unresolved injuries, compromising physical conditions (malnutrition, dehydration, etc.), active/infectious disease processes, injuries that significantly affect mobility and range of motion (e.g., the loss of a paddle, failure to adapt appropriate buoyancy control, etc.) and other debilitating conditions are considered to be "Conditionally Non-releasable". In the event that these concerns are resolved, these animals may be categorized as "Releasable" or "Conditionally Releasable".

5.7 Decision Tree for Release Categories - Manatees

The following is a list of criteria used to help determine the release status of captive manatees. Please note that an animal's status may change as various criteria are met. (These criteria generally apply to all species/subspecies of manatees unless otherwise indicated.)

5.7.1 RELEASABLE

Developmental Stage/Life History

- a) Nutritionally independent.
- b) For Florida manatees, length must be >200 cm and weight >600 lbs (unless released with dam).
- c) No concerns about length of time in captivity relative to age.

Behavioral Assessment

- a) Must exhibit normal behaviors, including typical breathing, swimming, and diving patterns while in captivity.
- b) Must be able to eat natural vegetation and adapt to salt, brackish, and fresh water regimes.
- c) Must demonstrate ability to feed on natural vegetation at various levels in water column.

Medical Assessment

- a) No active, demonstrable medical problems.
- b) Medically cleared based on examination by a veterinarian experienced in manatee medicine.
- c) Poses no threat to wild populations.

Pre-release Requirements

- a) The animal must be individually recognizable.
 - i. All identifiable markings should be completely documented with sketches and photographs.
 - ii. In the absence of individually identifiable markings, the animal should be freeze branded. The brands should be sketched and photographed.
 - iii. All released manatees should be PIT-tagged and information recorded and logged.
- b) Blood and/or tissue samples must be taken for serum banking and genetics.

 Ultrasound measurements of blubber layers must be taken as an initial indicator of health status.

Release Logistics (a release plan should be prepared for each released animal)

- a) Telemetry should be considered when appropriate, subject to approval by FWS.
- b) Animals should be released in close proximity to their point of origin, when appropriate (in the case of previously known animals, suitable sites may be selected within the animal's home range).
- c) Release sites should be free of harmful algal blooms and other compromising factors.
- d) For captive-reared, naïve animals in Florida, release sites should include natural warm water sites within the animal's home range or that of the parent. Such releases should occur during the winter, thereby improving possibilities for bonding to the site and building associations with cohorts.

5.7.2 CONDITIONALLY RELEASABLE

<u>Developmental Stage/Life History</u> - Developmental considerations include animals that may be characterized by one or more of the following conditions:

- a) Partial nutritional independence.
- b) For Florida manatees, less than 200 cm in length and/or 600 lbs in weight.
- c) Social dependence.
- d) Recent weaning (stranded as a neonate, captive weaned, etc.).
- e) Extended period of time (relative to age) in captivity.

Behavioral Assessment

- a) Exhibits abnormal behavior(s) in captivity.
- b) Unable to eat natural vegetation and adapt to salt, brackish, and fresh water regimes.
- c) Unable to feed on natural vegetation at various levels in water column.

Medical Assessment: Animals with the following conditions may be considered for release:

- a) Physical impairment (may include animals with damage to or loss of appendages, animals with impaired range of motion, etc.)
- b) Reproductive condition (may include pregnant females, lactating females with calves, etc.)

Pre-release Requirements

- a) The animal must be individually recognizable.
 - i. All identifiable markings should be completely documented with sketches and photographs.
 - ii. In the absence of individually identifiable markings, the animal should be freeze branded. The brands should be sketched and photographed.
 - iii. All released manatees should be PIT-tagged and information recorded and logged.
- b) Blood and/or tissue samples must be taken for serum banking and genetics.
- c) Ultrasound measurements of blubber layers must be taken as an initial indicator of health status.

Release Logistics

a) Requires radio-tagging and intensive monitoring efforts following guidelines developed by FWS and its advisors (including veterinarians, animal behavior specialists, and researchers).

5.7.3 CONDITIONALLY NON-RELEASABLE

<u>Developmental Stage/Life History</u> - Developmental considerations include animals that may be characterized by one or more of the following conditions:

- a) Nutritionally dependent.
- b) For Florida manatees, less than 200 cm in length and/or 600 lbs in weight.
- c) Extreme concerns about length of time in captivity relative to age.

Behavioral Assessment

- a) Exhibits abnormal behavior(s).
- b) Unable to eat natural vegetation and adapt to salt, brackish, and fresh water regimes.
- c) Unable to feed on natural vegetation at various levels in water column.

Medical Assessment

- a) Not medically cleared (animals with active/infectious diseases, permanent, demonstrable physically debilitating injuries, and/or other concerns).
- b) Poses a threat to wild populations.

5.7.4 NON-RELEASEABLE

- a) Animals deemed permanently non-releasable will be:
 - i. Permanently captive
 - ii. Euthanized, as deemed necessary, to prevent pain and suffering or in cases with an inevitable outcome.

If FWS has determined that a manatee is permanently non-releasable, the holding facility may request a permit for permanent placement of the animal as long as the facility meets the requirements under section 104(c)(3) or (c)(4) of the MMPA and section 10 of the ESA.

- b) Inbred animals: There are currently two inbred manatees in the U.S. captive manatee population. At the present time, these animals are considered to be conditionally non-releasable due to concerns regarding immunological compromise. Other concerns include observed problems with inbreeding, as seen in the European captive manatee population, which includes high infant mortality and breeding suppression. Given these concerns and questions about the effects of the release of inbred animals into the wild population, these two animals can not be released at this time and are presently considered conditionally non-releasable.
- c) Pre-Act animals: The U.S. captive manatee population currently includes four Florida manatees brought into captivity prior to the adoption of Federal prohibitions preventing the display of endangered marine mammals. The care and disposition of these "Pre-Act" animals are the responsibility of their respective owners.

5.8 Pre-release Requirements for Manatees

Prior to release, all animals must be individually recognizable. While many animals are either naturally marked or have scars from encounters with boat propellers, other animals have no markings and should be freeze branded with a unique number/letter combination (the selection of the sequential number/letter combination must be made beforehand in consultation with FWS). All markings (including freeze brands) should be done well in advance of release, if possible, and all markings should be sketched and photographed. PIT tags (one on either side of the shoulders, cranial to each scapula) should also be implanted. Ultrasound measurements of blubber layers must be taken prior to release as a baseline indicator of the animal's body condition. Blood and/or tissue samples should also be taken prior to release for serum banking and genetics.

5.9 Release and Post-release Logistics for Manatees

If at all possible, animals should be released in close proximity to the site where originally rescued. For captive-reared, Florida manatees with no wild experience, these animals should generally be released within their region of genetic origin and into natural warm-water areas during the winter to encourage winter site fidelity and familiarity with local conditions and association with wild manatees. When appropriate, telemetry may occur, pursuant to approval from FWS. (Current tagging methodologies make it difficult to radio tag and belt manatees less than 220 cm in total length.) In the case of rehabilitated, wild born adults, many of these animals can be released back into areas where researchers actively track wild manatees and can be monitored as part of these projects.

Post-release monitoring is required for all conditionally releasable animals. Such monitoring includes equipping animals with transmitters (satellite, VHF, and/or sonic, as appropriate) for both remote and on-site monitoring, On-site monitoring should include visual observations of the animal once or twice a week; protocols vary between higher and lower risk candidates. At a minimum, biomedical assessments should be conducted within the first three months after release, six months after release, and twelve months after release. If there is any question about the animal's health based on field or remote observations, assessments should occur more frequently. If the animal's well-being has been compromised as determined by these assessments, the animal should be returned to captivity. Biomedical monitoring includes an examination of overall body condition, length and other morphometrics that include girths, weight, blubber thickness, collection of blood, fecal, urine, milk, semen, and tissues samples when possible. Results of analyses should be consistent with known values for animals of similar age, size, and sex and consistent with historical values for that specific animal. While there is no agreed upon definition of success, program participants generally agree that if an animal has thrived in the wild (and met foraging and fresh water needs) for at least a year, if it has demonstrated an ability to successfully winter at a warm water site (Florida manatees), and if it has contributed to the production of offspring, then it is considered a successful release.

Pre-release conditioning may be required for conditionally releasable animals. Such conditioning may include exposing manatees to natural forage positioned at the surface and on the bottom of their tank. Natural forage includes a variety of vegetative types found within the animal's range and may also include palatable exotics such as *Hydrilla*. If an animal is to be released into water that differs from the type of water in their tank of origin, the animal should be acclimated to the type of water best suited to the release environment to minimize post-release stress, especially in the case of naïve

animals. Conditioning may also include minimizing exposure to humans to reduce or eliminate any affinity the animal may have or may potentially develop toward humans and human activity. Trained/learned behaviors must be extinguished to the greatest extent possible prior to release.

In special cases, "soft release" methodologies should be considered as a means to enhance survivorship in the wild. "Soft releases" typically rely upon temporary holding facilities established within the release area. Manatee(s) are kept in these facilities where they are maintained and observed for a period of at least several weeks. This temporary adaptation period allows for acclimation to waters at the release site, introduction to in situ forage, close observation of behaviors, and ease in capture/handling for biomedical assessments prior to release. Supplemented forage can be reduced during the containment period. At release, the "soft release" concept initially encourages brief forays away from the enclosure and allows for the individual to return to the now familiar holding facility. Further reduction in supplemental feeding will promote greater use and exploration of surrounding habitats. Use of this methodology is to be considered where individual cases warrant additional release scrutiny and release locations allow for its implementation.

5.10 Manatee Rescue, Rehabilitation, and Rescue Program Reporting/Requesting Requirements

The FWS uses an electronic database that requires program participants to report events within 24 hours of occurrence. Release requests should be received and requested electronically 30 days prior to the release. The Reporting Requirements are listed in Appendix C.

6. Guidelines for Release of Rehabilitated Sea Otters

6.1 Introduction

Sea otters are found in near shore waters of the North Pacific. Several subspecies and stocks have been identified in California, Washington, Alaska, Canada, and Russia. Sea otters may strand for a variety of reasons including trauma, disease, and the inability to forage. Guidelines for the release of rehabilitated sea otters are intended to address the welfare of these animals and any impacts the rehabilitated animals may have on wild otter populations.

Like many other marine mammals, stranded sea otters are often reported on beaches frequented by humans. In some cases, humans intercede and otherwise healthy pups are removed from the wild. The sea otter's small size makes it relatively easy to transport. However, there are currently few facilities capable of meeting the requirements for successful rehabilitation. These guidelines are intended to be used by facilities authorized to rehabilitate marine mammals under the MMPA and ESA, if applicable, and that are actively involved in the rehabilitation of sea otters for subsequent return to the wild. Questions regarding disposition and release approval of stranded sea otters must be directed to the appropriate FWS specialist as identified in Appendix H.

6.2 Developmental Assessment of Sea Otter Pups

Sea otter pups are generally dependent on their mothers for the first 6 to 12 months of life. Newborn pups are readily distinguished by their natal pelage, small size (generally less than 6 lbs), and inability to care for themselves. Pups prematurely separated from their mothers or found stranded on a beach shortly after weaning are generally less than 20 lbs in weight and typically lack foraging skills necessary for survival.

Successful rehabilitation of stranded sea otter pups for release to the wild requires a significant commitment of time and resources. Facilities that receive a stranded pup and are unable to rear the pup for possible release to the wild must immediately contact the FWS (as identified in Appendix H) to determine the disposition of the animal.

Rehabilitated sea otter pups that are at least 6 months of age, weigh at least 20 lbs, demonstrate adequate foraging, grooming, and social skills may be released to the wild. Rehabilitated sea otter pups must be monitored closely post-release to determine if their transition to the wild is successful (see post-release monitoring below).

6.3 Behavioral Assessment of Sea Otters

Certain behaviors are necessary for survival of rehabilitated sea otters. In addition, aberrant behaviors may preclude release to the wild. Rehabilitated sea otters may be released to the wild if the following behavioral criteria are met in the opinion of rehabilitation personnel familiar with normal sea otter behavior:

- 1. The rehabilitated sea ofter must demonstrate the ability and willingness to forage and capture live prey. This includes the use of tools such as rocks used to pound shelled prey;
- 2. The rehabilitated sea otter must demonstrate basic survival skills and activities including active foraging, pelage management, diving, and resting;
- 3. The rehabilitated sea otter must demonstrate "normal" social skills including interest in other sea otters and should exhibit a wariness of humans and anthropogenic activities; and
- 4. The rehabilitated sea otter must not exhibit any aberrant behavior including behavior that may pose an unusual threat to human health and safety, wild sea otter populations, or other marine mammal populations.

6.4 Medical Assessment of Sea Otters

All rehabilitated sea otters must have a comprehensive, hands-on physical examination by a veterinarian experienced in sea otter medicine prior to release. The attending veterinarian must determine that the sea otter is likely to survive in the wild and must certify that:

- 1. Blood sampling performed within two weeks of the proposed release date, including a CBC and serum chemistry profile, falls within normal ranges for the species;
- Medical diagnostic tests performed within two weeks of the proposed release date (e.g., cultures, biopsies, urinalysis, serology, virology, parasitology, immunology, etc) fall within normal parameters for the species or indicate a satisfactory state of health (reference <u>CRC</u> <u>Handbook of Marine Mammal Medicine</u>, 2nd Edition, Dierauf and Gulland 2001);
- The rehabilitated sea otter should be free of drug residues (excluding sedatives used for transport or to facilitate physical examinations) and maintain good clinical health for two weeks prior to release or for a period that satisfies the attending veterinarian that the animal is healthy;

- 4. The rehabilitated sea otter must have functional vision and hearing, reasonable dental health, and good control and function of all appendages, at least to the degree that its survival in the wild is not compromised; and
- 5. The rehabilitated sea otter does not pose a known threat (e.g., transmission of pathogens, congenital defects) to the wild sea otter populations or human health and safety.

6.5 Release Categories for Sea Otters

Despite the best efforts to rehabilitate stranded sea otters, many animals die or can never be released to the wild. The following categories have been identified to help determine the status of sea otters being held for rehabilitation:

- 1. "**RELEASABLE":** All rehabilitated sea otters meeting the medical and behavioral criteria listed above shall be considered releasable. Every effort should be made to release these animals to the wild as soon as they are deemed fit for release.
- 2. "CONDITIONALLY RELEASABLE": All live-stranded sea otters admitted to a rehabilitation program shall be considered conditionally releasable pending the outcome of rehabilitative treatments and a full medical examination and behavioral evaluation.
- 3. "NON-RELEASABLE": Sea otters that fail to meet one or more of the required criteria for release may be considered non-releasable. Rehabilitation facilities that believe that they may have an animal that is non-releasable must contact FWS (as identified in Appendix H) for concurrence on this finding and eventual disposition of the animal. Once FWS has determined that a sea otter is non-releasable, the holding facility may request a permit for permanent placement of the animal as long as the facility meets the requirements under section 104(c)(7) of the MMPA for non-depleted species, or section 104(c)(3) or (c)(4) and section 10 of the ESA for depleted species.

6.6 Identification of Sea Otters Prior to Release

Rehabilitation facilities must affix colored and numbered "Temple" tags to the rear flippers of each sea otter prior to release. In addition, a PIT tag must be implanted in the right inguinal area of each otter. With an appropriate scientific research permit issued by FWS, the rehabilitation facility may implant an abdominal VHF transmitter to facilitate post-release tracking and monitoring of the animals. In all cases, the selection of identification numbers, tag colors/positions, and VHF

frequencies must be coordinated with other facilities and researchers in the area that sea otters are released.

6.7 Release Site Selection for Sea Otters

All rehabilitated sea otters should be released at or near the site where they originally stranded. In cases where this is not feasible, other release sites may be considered under existing Federal permits, letters of authorization, or through consultation with personnel from the FWS (as identified in Appendix H). In all cases, rehabilitated sea otters must be released into the same stock or population from which they originated.

6.8 Post-Release Monitoring of Sea Otters

All facilities releasing rehabilitated sea otters must establish a post-release monitoring program appropriate for each sea otter. The purpose of post-release monitoring is to determine the success of rehabilitation efforts and provide an opportunity for rescue of animals not able to make the transition back to the wild. Sea otters brought into rehabilitation as young pups must be tracked intensively immediately after release. Juveniles or sub-adults may require a focused effort while adult animals may be tracked opportunistically. Sea otters implanted with VHF transmitters should be tracked and monitored periodically for the duration of the battery life of the transmitters (i.e., 1-3 years).

7. Policies Regarding Release of Rehabilitated Polar Bears

Polar bears occur in most ice-covered seas of the Northern Hemisphere and are circumpolar in distribution, although not continuously. Off the Alaskan coast, they normally occur as far south as the Bering Strait. In the Beaufort and Chukchi seas, polar bears make extensive migrations between the United States and Canada or Russian territories, respectively. These movements are thought to be related to seasonal and annual changes in ice position and condition.

Polar bears normally found stranded in Alaska and subsequently recovered are generally orphaned cubs-of-the-year that are either incapable of fending for themselves or have not yet developed the skills to adequately survive in the wild. While these animals are temporarily placed in facilities for the purposes of rehabilitation and release, in the long term, it is highly unlikely that such cubs would be suitable for release back into the wild. Hunting and survival skills are learned during the 2 ½ year dependence on the mother, are not innate to polar bear cubs, and will not be developed in captivity.

For the reasons noted above, the FWS considers polar bear cubs to be poor candidates for release into the wild. If releases were to occur the predicted likely outcomes would be death by starvation or death caused by a predacious attack of another polar bear. Further, adoption by another family group is unlikely or impractical due to the low probability of encountering a receptive family group. Adoption of cubs into family groups has been attempted in Canada with very poor success and Canada is re-evaluating the feasibility of adoption as a management technique. The process of adoption requires substantial investment in searching out a family group in the wild, capture of the group (assisted by helicopter), and placement and follow-up on the fate of the adoptee. In Alaska, holding facilities co-located near release sites are not available. Therefore, FWS does not consider adoption to be a viable alternative and generally consider polar bear cubs to be non-releasable and more suitable for permanent placement in public display facilities. In these cases, the holding facility may request a permit for permanent placement of the animal as long as the facility meets the requirements under section 104(c)(7) of the MMPA. However, FWS will continue to evaluate potential release into the wild or permanent placement in public display facilities on a case-by-case basis. Questions regarding disposition of stranded polar bears must be directed to the FWS as identified in Appendix H.

8. References

Dierauf and Gulland 2001	Dierauf, L.A. and F.M.D. Gulland (eds.). 2001 CRC Handbook of Marine Mammal Medicine. CRC Press, Boca Raton, FL.			
Ewald 1993	Ewald, Paul. W. 1993. Host-parasite relations, vectors, and the evolution of disease severity. <i>Annual Review of Ecological Systems</i> 14: 465-485.			
Geraci and Lounsbury 2005	Geraci, J.R. and V.J. Lounsbury. 2005. Tagging and monitoring. Marine Mammals Ashore: A Field Guide for Strandings, Second Edition. National Aquarium in Baltimore, Baltimore, MD.			
Gilmartin <i>et al</i> . 1993	Gilmartin, W., E. Jacobson, W. Karesh, and M. Woodford. 1993. Working group report: Monitoring, investigation, and surveillance of disease in free-ranging wildlife. <i>Journal of Zoo and Wildlife Medicine</i> 23(3): 389-393.			
Griffith <i>et al</i> . 1993	Griffith, B., J.M. Scott, J.W. Carpenter, and C. Reed. 1993. Animal translocations and potential disease transmission. <i>Journal of Zoo and Wildlife Medicine</i> 24(3): 231-236			
Measures 2004	Measures, L.N., 2004. Marine mammals and "wildlife rehabilitation" programs. Canadian Science Advisory Secretariat Research Document 2004/122. 35 pp http://www.dfo-mpo.gc.ca/csas/.			
Moore <i>et al</i> . 2007	Moore, M., G. Early, K. Touhey, S. Barco, F. Gulland, and R. Wells. 2007. Rehabilitation and release of marine mammals in the united states: risks and benefits. <i>Marine Mammal Science</i> 23(4): 731-750			
Odegaard and Krogsrud 1981	Odegaard, O.A. and J.Krogsrud. 1981. Rabies in Svalbard: infection diagnosed in arctic fox, reindeer, and seal. <i>Veterinary Record</i> 109: 141-142.			
Spalding and Forrester 1993	Spalding, M.G. and D.J. Forrester. 1993. Disease monitoring of free-ranging and release wildlife. <i>Journal of Zoo and Wildlife Medicine</i> 24(3):271-280.			
St. Aubin and Dierauf 2001	St. Aubin, D.J. and, L.A. Dierauf. 2001. Stress and marine mammals. In CRC Handbook of Marine Mammal Medicine. Edited by L.A. Dierauf and F.M.D. Gulland, CRC Press, Boca Raton, FL.			
Stoddard <i>et al</i> . in press	Stoddard, R.A., E.R. Atwill, P.A. Conrad, B. Byrne, S. Jang, , J. Lawrence, B. McCowan and F.M.D. Gulland, In press. The effect of rehabilitation and use of antimicrobial drugs in northern elephant seals (<i>Mirounga angustirostris</i>) on antimicrobial resistance of commensal <i>Escherichia coli</i> . <i>Veterinary Microbiology</i> .			
Su et al. 2003	Su, C., D. Evans. R.H. Cole, J.C. Kissinger, J.W Ajioka, and L.D. Sibley. 2003. Recent expansion of <i>toxoplasma</i> through enhanced oral transmission. <i>Science</i> 229: 414-416.			



APPENDIX A

Chronology of Development of the Release Criteria

1977 1st Workshop on Marine Mammal Strandings; sponsored by the Marine Mammal Commission - Geraci, J.R. and D. J. St Aubin (eds.) 1979. Biology of marine mammals: Insights through strandings. Marine Mammal Commission. Report. No. MMC-77/13. U.S. Department of Commerce, NTIS Doc. PB 293 890, 343 p. (August 1977- Athens, GA).

One of the workshop objectives was to provide recommendations regarding the handling, care, and disposition of live-stranded animals. A relevant finding that came from this workshop and was published in the proceedings included that if live-stranded animals are rescued and rehabilitated, decisions whether these animals should be released or maintained in captivity must take into account the possibility that the animals may have lost their natural capacity to locate and capture appropriate prey species, avoid predators, and interact normally with other members of the species.

1987 2nd Workshop on Marine Mammal Strandings; sponsored by the Marine Mammal Commission and the National Marine Fisheries Service - Reynolds, J.E. and D.K. Odell (eds.) 1991. Marine mammal strandings in the United States: proceedings of the second marine mammal stranding workshop; 3-5 December 1987, Miami, FL. U.S. Department of Commerce., NOAA Technical Report. NMFS 1998.

A recommendation that came from this workshop and was published in the proceedings was a call to establish guidelines and procedures for determining whether and how live-stranded animals should be marked and returned to the sea, transported to a holding facility, rehabilitated, and subsequently released or maintained in captivity, or euthanized to avoid further pain and suffering.

<u>1991</u> Workshop on rescue, rehabilitation, and release of marine mammals; sponsored by the Marine Mammal Commission and the National Marine Fisheries Service - St. Aubin, D.J., J.R. Geraci, and V.J. Lounsbury (eds.) 1996. Rescue, rehabilitation, and release of marine mammals: an analysis of current views and practices. Proceedings of a workshop December 3-5, 1991, Des Plaines, IL. U.S. Department of Commerce, NOAA Technical Memorandum NMFS-OPR-8, 65 p.

The participants were charged to address five critical questions as well as discuss other outstanding and relative issues. They made several recommendations to include the assembly a panel of medical and behavioral specialists to recommend criteria for assuring that released animals will prosper humanely and pose no undesirable risk to the wild population. The guidelines should include a recommended set of medical determinations by species, with appropriate reference ranges for blood constituents and other clinical measures, morphometric limits (weight at length and age), a checklist for physical examination, and a means of scoring behavioral attributes that would influence survival in the wild. Minimum values should be set for each of these criteria, such that no animal failing any measure would be released. The panel

would incorporate the recommendations of the group considering the risks associated with specific pathogens, particularly for "carriers" that are otherwise normal and healthy. The participants also made recommendations on disease transmission and monitoring.

1992 Amendment of MMPA Title IV - 16 U.S.C. 1421a, Sec. 402. (a) DETERMINATION FOR RELEASE. The Secretary shall, in consultation with the Secretary of the Interior, the Marine Mammal Commission, and individuals with knowledge and experience in marine science, marine mammal science, marine mammal veterinary and husbandry practices, and marine conservation, including stranding network participants, develop objective criteria, after an opportunity for public review and comment, to provide guidance for determining at what point a rehabilitated marine mammal is releasable to the wild. Sec 402 (b) COLLECTION - The Secretary shall, in consultation with the Secretary of the Interior, collect and update, periodically, existing information on – (1) procedures and practices for – (A) rescuing and rehabilitating stranded marine mammals, including criteria used by stranding network participants, on a species-by-species basis, for determining at what point a marine mammal undergoing rescue and rehabilitation is returnable to the wild.

1994 Expert Panel on Behavior, Life History, and Natural History Criteria for Release of Rehabilitated Marine Mammals

Acting on the findings of the 1991 workshop entitled "Workshop on rescue, rehabilitation, and release of marine mammal," NMFS consulted with the Working Group on Unusual Marine Mammal Mortality Events to develop draft criteria. An expert panel of 12 biologists, veterinarians, and animal care professionals was queried by Dr. Randall Wells of the Chicago Zoological Society in August 1994 to address 12 specific questions on marine mammal behavior, life history, and natural history relative to release. Dr. Wells submitted a report summarizing the panel's responses to NMFS in November 1994, and reported the findings at the annual meeting of the Marine Mammal Commission in November 1994. This report included recommendations for release criteria, preparations for release, release, follow-up monitoring, and dissemination of findings. These recommendations were included in the draft document.

1994 Model for Marine Mammal Medical Criteria for Introduction to the Wild

In 1994, Dr. Gregory Bossart of the University of Miami, School of Medicine established a committee of seven nationally-recognized marine mammal veterinarians to formulate a draft of medical criteria that would act as guidelines for the re-introduction of wild marine mammal species. Marine mammal species included in this draft were cetaceans, pinnipeds, sea otters, and manatees. This draft was submitted to NMFS and became the working template for the present NMFS draft release medical guidelines.

1996 Final Rule NMFS 50 CFR Sec. 216.27(a) require release of a marine mammal held for rehabilitation within six months of capture unless "...the attending veterinarian determines that: (i) The marine mammal might adversely affect marine mammals in the wild (ii) Release of the marine mammal to the wild will not likely be successful given the physical condition and behavior of the marine mammal; or (iii) More time is needed to determine whether the release of the marine mammal in the wild will likely be successful..."

<u>1991-1997</u> Working Group of Marine Mammal Unusual Mortality Events – This group established under Title IV of the Marine Mammal Protection Act closely guided the development of the first draft that was published in 1998.

1998 FR Notice Draft NOAA Technical Memorandum - NMFS and FWS Release for Stranded Marine Mammals to the Wild: Background, Preparation, and Release Criteria Vol.63, No. 67/ Wed, April 8, 1998

A notice of availability and request for comments was published in the Federal Register.

<u>2001</u> April 24, 2001 Summary of Public Comments on Draft NOAA Technical Memorandum - NMFS and FWS Release for Stranded Marine Mammals to the Wild: Background, Preparation, and Release Criteria

NMFS received official responses from 20 individuals or organizations. There were several outstanding issues that required more development and clarification. NMFS decided to convene special working groups to address the comments.

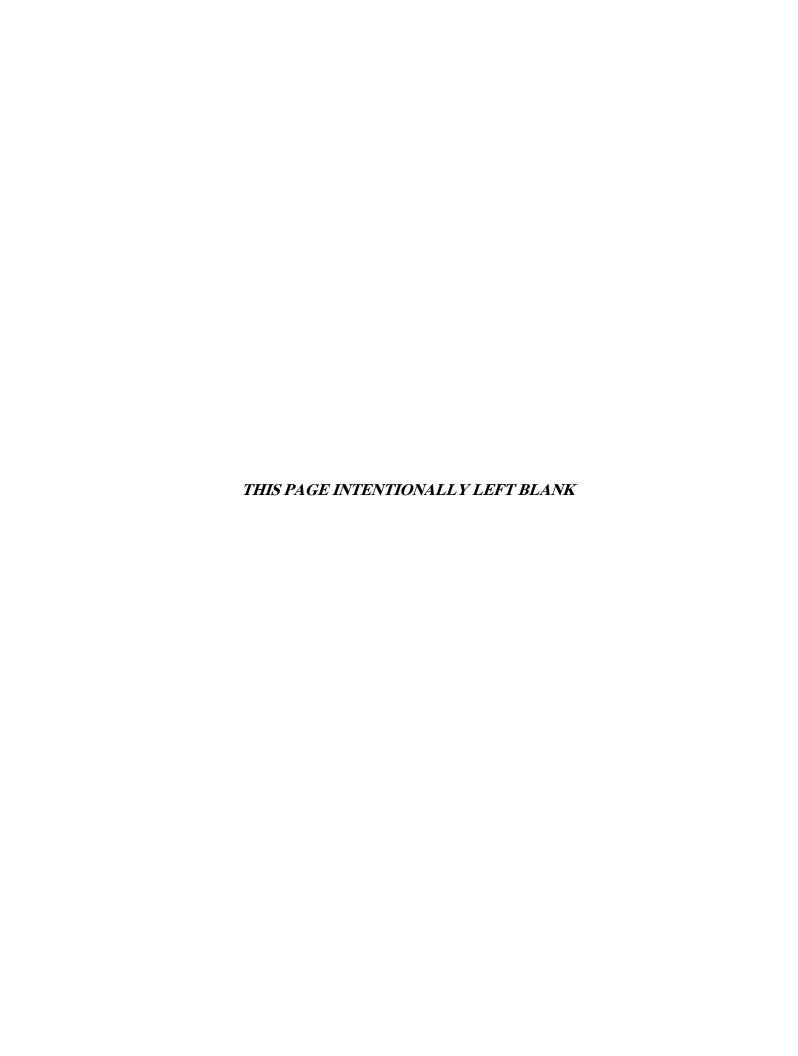
2001 Working groups on pinnipeds and cetaceans

Three working groups were assembled by NMFS and FWS to address outstanding issues noted during the public comment period. Their recommendations have been incorporated into the current document.

APPENDIX B

Key Legislation: Marine Mammal Rescue, Rehabilitation, and Release to the Wild

- Marine Mammal Protection Act (MMPA) of 1972
 - o Title I. Conservation and Protection of Marine Mammals
 - Section 109 (h) Taking of Marine Mammals as Part of Official Duties
 - Section 112 (c) Contracts, Leases, and Cooperative Agreements
 - o Title IV. Marine Mammal Health and Stranding Response
 - Sec. 402 (a) Determination for Release
 - (b) (1) Procedures and Practices
- Endangered Species Act of 1973, as amended
- Code of Federal Regulations, Title 50, part 216 Regulations governing the taking and importing of marine mammals
 - o Section 22 Taking by the State or Local Government Officials
 - Section 27 Release, Non- Releasability, and Disposition Under Special Exception Permits for Rehabilitated Marine Mammals
 - (a) Release Requirements, (b) Non-releasability and postponed determinations, (c) Disposition for special exceptions purposes, (d) Reporting
 - o Subpart D Special Exceptions for Threatened and Endangered Marine Mammals
 - Marine Mammal Health and Stranding Response Program Enhancement Permit
- Code of Federal Regulations, Title 50, part 18 Marine Mammals
 - o Section 22 Taking by Federal, State, and Local Government Officials
 - o Section 31 Scientific Research Permits and Public Display Permits
- Code of Federal Regulations, Title 50, part 17 Endangered and Threatened Wildlife and Plants
 - o Section 21 (c)(3) Endangered Wildlife Prohibitions Take
 - o Section 31 (b) Threatened Wildlife Prohibitions
 - Section 22 Endangered Wildlife Permits for Scientific Purposes, Enhancement of Propagation of Survival, or for Incidental Taking
 - o Section 32 Threatened Wildlife Permits General



APPENDIX C

REQUIRED REPORTING AND DOCUMENTATION

Marine Mammal Stranding Report - Level A Data (NOAA 89-864, OMB #0648-0178)

Marine Mammal Rehabilitation Disposition Report (NOAA 89-878, OMB #0648-0178)

Manatee Rescue, Rehabilitation and Release Report



Manatee Rescue, Rehabilitation, and Release Report Fields

Rescue: Reporting Requirements	Release: Request Information	Transfer: Request Information	Death: Reporting Requirements	Captive Birth: Reporting Requirements
Name of Reporting Organization Date Report Filed Date Event Occurred Type of Rescue Identification Name (if any) Studbook Number Identification Numbers (in the case of multiple numbers, all numbers should be entered) PIT Tag Right (identifying number) Left (identifying number) Freeze Brand (yes/no) Number Sex Weight (lbs/kg) Actual/estimated Length (cm/inches) Actual/estimated Ultrasound (yes/no) County Nearest Town/Community Waterbody Latitude/Longitude Probable Cause for Rescue (Drop down list includes various common causes; additional information is required for entangled animals) Health Status at Time of Report Rehabilitation Facility (if any) Veterinarian Facility Supervisor Rescue Participants Name of Reporter Telephone Number	Name of Requesting Organization Date Request Filed Date Event Proposed Identification Name (if any) Studbook Number Identification Numbers (in the case of multiple numbers, all numbers should be entered) PIT Tag Right (identifying number) Left (identifying number) Freeze Brand (yes/no) Number Other Tags Name of Tracker/Affiliation Tracker Telephone Number Sex Weight (lbs/kg) Actual Date Taken Length (cm/inches) Actual Date Taken Ultrasound (yes/no) County Where Rescued Nearest Town/Community Waterbody Latitude/Longitude Date of Rescue Weight at Time of Rescue Proposed Date of Release Actual Date of Release Actual Date of Release Actual Date of Release County Where Released Nearest Town/Community Waterbody Where Released Veterinarian Facility Supervisor Release Participants Name of Reporter Telephone Number	Name of Requesting Organization Date Request Filed Date Event Proposed Identification Name (if any) Studbook Number Identification Numbers (in the case of multiple numbers, all numbers should be entered) Sex Weight (lbs/kg) Actual Date Taken Length (cm/inches) Actual Date Brought Into Captivity Date of Proposed Transfer Actual Date of Transfer Veterinarian Facility Supervisor Release Participants Name of Reporter Telephone Number	Name of Reporting Organization Date Report Filed Date Died Identification Name (if any) Studbook Number Identificat ion Numbers (in the case of multiple numbers, all numbers should be entered) Sex Date Rescued Probable Cause of Death (or Euthanized) Disposition of Carcass Veterinarian Facility Supervisor Name of Reporter Telephone Number	Name of Reporting Organization Date Report Filed Date Born Identification Name (if any) Studbook Number Identification Numbers (in the case of multiple numbers, all numbers should be entered) Sex Weight (lbs/kg) Actual Date Taken Length (cm/inches) Actual Date Taken Length (cm/inches) Name (if any) Identification Number (if any) Identification Numbers (in the case of multiple numbers, all numbers should be entered) Sire Identification Number (if any) Identification Numbers (in the case of multiple numbers, all numbers should be entered) Sire Identification Number (if any) Identification Numbers, all numbers should be entered) Sire Identification Numbers, all numbers should be entered)

APPENDIX D

DISEASES OF CURRENT CONCERN FOR CETACEANS

The diseases listed below are of current concern for cetaceans. Numerous additional diseases exist among cetaceans and should also be considered during diagnostic work-ups. Testing for specific diseases of cetaceans is not required at this time. However, thorough diagnostic testing of rehabilitated cetaceans is strongly recommended as warranted by their history and clinical signs of illness. Clinicians are particularly encouraged to test cetaceans for brucellosis and morbillivirus. NMFS may require disease testing for specific individuals prior to release if concern for the health of wild marine mammals exists or concern exists regarding the animal's likelihood of survival in the wild. Contact the NMFS coordinator for information regarding the appropriate diagnostic laboratories.

A good resource to obtain updated literature on diseases of marine mammals is through the Animal Welfare Information Center (http://awic.nal.usda.gov), part of the United States Department of Agriculture National Agriculture Library.

BACTERIAL DISEASES COMMENTS

Brucellosis

Serologic evidence or isolation of this bacterium has been made several species of cetaceans as well as those in captivity. Different serovar than terrestrial species. Current limited understanding of pathophysiology and significance. May cause reproductive illness, isolated from an aborted captive bottlenose dolphin fetus. Zoonotic. Human case followed handling of marine mammal tissues. (Dunn et.al., 2001; Brew et al., 1999; Clavareau, 1998; Miller, et.al., 1999).

Erysipelothrix

Has caused acute septicemia or generalized dermatitis in several cetacean species including wild orca. Believed to be acquired from ingestion of fish contaminated with the organism. Zoonotic, causes dermatitis, arthritis, pneumonia, or septicemia in humans. (Dunn et.al., 2001; Young et.al., 1997; Cowan et.al., 2001.)

Respiratory Illness

Respiratory illness is common among both captive and wild cetaceans. Such disease often involves bacterial pathogens and is frequently fatal. *Staphylococcus areus* and *Pseudomonas aeruginosa* as well as Gram negative bacterial organisms are often involved. Pulmonary parasitism may contribute to development of bacterial respiratory disease. (Dunn et.al., 2001; Howard et.al.1983; Kinoshita et al. 1994).

VIRAL DISEASES

Morbillivirus Has caused major epizootics with high mortalities in bottlenose

> dolphins, common dolphins, and striped dolphins. Has also infected other cetacean species. Testing for cetacean morbillivirus

> is strongly recommended for all cetaceans in rehabilitation centers.

(Kennedy-Stoskopf, 2001; Kennedy, 1998; Duigan, 1999).

Poxvirus Common infection of captive and wild cetaceans characterized by

skin lesions. Not known to cause systemic infection. Appearance of lesions may correlate with weaning, poor general health, and/or compromised environmental conditions. (Kennedy-Stoskopf, 2001; Van Bressem and Van Waerebeek ,1996; Geraci et.al. 1979).

Papillomavirus Has caused lesions of the skin, genital area, stomach, and tongue of

> several cetacean species. Sometimes referred to as benign tumors. Genital lesions may be transmitted venereally and may interfere with copulation. (Kennedy-Stoskopf, 2001; Deguise et.al., 1994;

Van Bressem et al., 1996).

PARASITIC DISEASES

Toxoplasmosis gondii Protozoan parasite which has caused serious disease and death in

cetacean species. Source of infection not clearly defined. (Dailey,

2001; Migaki, 1990.)

Anasakid nematodes Family of nematodes which parasitize the cetacean gastrointestinal

tract. Infections may cause gastritis and ulceration. (Dailey, 2001;

Smith, 1989).

Hepatic trematodes Heavy infection may cause serious liver disease associated with

weight loss, increased susceptibility to bacterial infection. May

result in death.

(Dailey, 2001; Zam et.al, 1971.)

Nasitrema sp. Nematode parasite which infects nervous systems of cetaceans.

> May be a significant cause of stranding in odontocetes. Causes eighth cranial neuropathy, encephalitis, and cerebral necrosis.

(Dailey, 2001).

Lungworms Includes nematode genera such as *Halocercus* which may cause

> severe respiratory disease and may cause death, depending on severity of infection. (Dailey, 2001; Measures, 2001; Moser and

Rhinehart, 1993).

NONINFECTIOUS DISEASES

Anthropogenic trauma Entanglement in debris such as fishing nets and lines, collisions

with boats, and underwater detonation of explosives may injure or kill cetaceans. The number of animals affected relative to total population may cause particular concern for some species (i.e. right whales and boat collisions, small odontocetes and fisheries

by-catch). (Gulland et al. 2001, Kraus, 1990, Perrin et.al., 1994).

Biotoxins Toxins naturally produced from dinoflagellates and diatoms have

been associated with illness and death in cetaceans. Brevetoxin was a possible cause of bottlenose dolphin mortality in 1946-47 and 1987-1988. Humpback whale mortality was associated with consumption of mackerel containing saxitoxin. (Gunter et.al.,


1948; Geraci, et.al., 1989).

Neoplasia Belugas of the St. Lawrence River have had a concerning rate of

neoplasia. Other cases of neoplasia have been reported in several species. Etiology of cetacean tumors is not known. Interplay of physical, chemical, and/or infectious agents with host factors such

as age, sex, and genetic make-up likely involved with

tumorigenesis. (Gulland et.al., 2001; De Guise et.al., 1994).



APPENDIX E

DISEASES OF CURRENT CONCERN FOR PINNIPEDS

The diseases listed below are of current concern for pinnipeds. Numerous additional diseases exist among pinnipeds and should also be considered during diagnostic work-ups. Testing for specific diseases of pinnipeds is not required at this time. However, thorough diagnostic testing is strongly recommended for pinnipeds as warranted by their history and clinical signs of illness. NMFS, or in the case of walrus the FWS, may require disease testing for specific individuals prior to release if concern for the health of wild marine mammals exists or if there is significant concern regarding the animal's likelihood of survival in the wild. Contact the NMFS coordinator, or the FWS in the case of walrus, for information regarding appropriate diagnostic laboratories.

A good resource to obtain updated literature on marine mammal diseases is through the Animal Welfare Information Center (http://awic.nal.usda.gov), part of the United States Department of Agriculture, National Agriculture Library.

BACTERIAL DISEASES COMMENTS

Brucellosis Serologic evidence or isolation of this organism has been obtained

for phocids and walrus. Different serovar than terrestrial species.

Current limited understanding of pathophysiology and

significance. May cause reproductive illness. Zoonotic. Human case followed handling of marine mammal tissues. (Dunn et.al.,

2001; Garner et. al., 1997).

Leptospirosis Severe systemic illness that frequently affects California sea lions

and northern fur seals. Infection may be obtained at sea, in

rookeries, or via contact with fresh water sources contaminated by infected terrestrial mammals via contamination of water sources. May be treated with antibiotics. Zoonotic. (Dunn et.al., 2001; Schoenwald et. al., 1971; Gulland et.al., 1996, Stamper et al.,

1998).

Mycobacterial Disease Illness characterized primarily by skin or pulmonary lesions

diagnosed in several pinniped species. Caused by organisms which include those responsible for tuberculosis. Recently diagnosed in wild subantarctic fur seals. Zoonotic. (Dunn et. al., 2001, Cousins

et.al., 1993, Bastida et.al., 1999).

VIRAL DISEASES

Adenovirus Caused fatal hepatitis in California sea lions. Source of virus

unknown, but may be related to canine adenovirus. (Kennedy-

Stoskopf, 2001; Dierauf et.al., 1981).

Calicivirus Several pinniped species susceptible. Causes skin lesions

in California sea lions. Numerous animal species may be infected by calicivirus including fish, reptiles, mammals. Transmission from marine mammals to terrestrial animals and vice versa possible. Unconfirmed as zoonotic but possibility exists. (Kennedy-Stoskopf, 2001; Smith and Boyt, 1990; Gage, et.al.,

1990; Barlough et.al., 1998).

Herpes Virus May infect several pinniped species including walrus. Causes fatal

disease in neonatal Pacific harbor seals characterized by severe adrenal gland and liver pathology. (Kennedy-Stoskopf, 2001;

Gulland et.al., 1997).

Influenza Caused high mortality among Atlantic harbor seals. Endemic

among this population. Changes in virulence may cause disease outbreaks. Related to avian influenza. Zoonotic. Has caused severe conjunctivitis among humans. (Kennedy-Stoskopf, 2001; Webster

et.al., 1981).

Morbillivirus Endemic in several phocid species. May cause high morbidity and

mortality. Seals have been infected by the canine morbillivirus as well as a morbillivirus specific for phocids. (Kennedy-Stoskopf,

2001; Kennedy, 1998; Duignan, 1999).

Pox Causes skin lesions in several pinniped species. Outbreaks may be

associated with stress as with postweanling animals recently introduced to captivity. Zoonotic. May cause skin lesions on humans. (Kennedy-Stoskopf, 2001; Hicks and Worthy, 1987).

PARASITIC DISEASES

Helminths A variety of nematode, trematode, and cestode parasites infect

pinnipeds, causing varying degrees of clinical disease. For instance, the nematode *Contracaecum corderoi* has caused gastrointestinal perforations and fatal peritonitis in California sea

lions. (Dailey, 2001; Fletcher, 1998.)

Cryptosporidiosis Protozoan gastrointestinal parasite recently isolated from several

pinniped species. Limited current knowledge of pathophysiology in pinnipeds. Zoonotic. (Miller, et.al., 2001; Deng, et.al., 2000).

Giardia Protozoan gastrointestinal parasite identified in phocids and the

California sea lion. Incidence and severity of clinical illness not fully understood. Zoonotic. (Miller, et.al., 2001; Measures and

Olson, 1999.)

Sarcocystis Protozoan parasite that may cause severe neurologic disease and

death. Important cause of mortality among Pacific harbor seals. Organism may be found in waste from humans or their activities.

(Miller, et. al., 2001; LaPointe, et.al., 1998).

NONINFECTIOUS DISEASES

Anthropogenic trauma Gunshot, underwater detonation of explosives, and entanglement

in debris such as fishing nets and lines cause morbidity and

mortality among pinnipeds. (Gulland, et.al., 2001).

Biotoxins Harmful algal blooms producing domoic acid have caused


significant sea lion mortality. (Gulland, 2000; Schoelin, et.al.

2000).

Neoplasia Carcinoma, an aggressive tumor often associated with the

urogenital system is common in California sea lions. May be linked to viral infections and/or exposure to environmental contaminants. (Buckles, et.al., 1996, Gulland, et.al., 1996,

Lipscomb, et.al., 2000).



APPENDIX F

DISEASES AND ISSUES OF CURRENT CONCERN FOR MANATEES

The diseases and issues listed below are of current concern for manatees. Other diseases exist among manatees and should also be considered during diagnostic work-ups. Testing for specific diseases of manatees is not required at this time. However, thorough diagnostic testing of rehabilitated manatees is strongly recommended as warranted by their history and clinical signs of illness. FWS may require disease testing for specific individuals prior to release if concern for the health of wild marine mammals exists or concern exists regarding the animal's likelihood of survival in the wild. Contact the FWS stranding support staff for information regarding the appropriate diagnostic laboratories.

A good resource to obtain updated literature on marine mammal diseases is through the Animal Welfare Information Center (http://awic.nal.usda.gov), part of the United States Department of Agriculture National Agriculture Library.

BACTERIAL DISEASES COMMENTS

Brucellosis Antibodies to *Brucella* spp. have been reported in Florida

manatees, although lesions consistent with brucellosis have not

been observed (Geraci et al., 1999).

Other Systemic mycobacteriosis due to *Mycobacterium marinum* and *M*.

chelonei (Boever et al., 1976), and mycotic dermatitis (Dilbone, 1965; Tabuchi et al., 1974), have been reported in adult manatees.

VIRAL DISEASES

Cutaneous papillomatosis Recently described in a captive population of manatees. PCR

analyses has demonstrated a virus consistent with Type I bovine

papilloma virus. (Bossart et al., 1998a)

Morbillivirus Serologic evidence of morbillivirus has been demonstrated in

manatees, although signs of clinical disease or active infection has

not been observed (Duignan et al., 1995).

Other Pseudorabies, San Miguel sea lion virus Type I, and eastern,

western, and Venezuelan equine encephalitis have been reported in

Florida manatees (Geraci et al., 1999). While these are serologically evident, no signs of clinical disease or active

infection have been observed.

PARASITIC DISEASES

Meningoencephalitis Toxoplasma gondii has caused the death(s) of Florida manatees

(Buerguelt and Bonde, 1983).

Other Endoparasites are commonly found in manatees; however,

pathological signs or clinical disease are rare (Bossart 2001).

NONINFECTIOUS DISEASES

Anthropogenic trauma Collisions with boats, entanglement in fishing gear (monofilament

fishing line, crab float lines, etc.), crushing in water control

structures, etc., are sources of injury and mortality

Biotoxins Brevetoxins associated with *Kerenia brevi* and possibly other

dinoflagellates have killed dozens of Florida manatees. Suspected vectors include ingestion of toxin-containing ascidians and sea grasses and inhalation of aerosolized toxicants (Bossart 2001).

Cold stress syndrome Exposure to cold for extended periods of time initiates clinical

signs and disease processes that characterize manatee cold stress syndrome. Effects include lethargy, anorexia, and terminal hypothermia. Numerous significant cold fronts extending the length of the Florida peninsula have caused deaths and cold stress in dozens of manatees aver the past few decades (Bossart 2001).

APPENDIX G

DISEASES OF CURRENT CONCERN FOR SEA OTTERS

The diseases listed below are of current concern for sea otters. Numerous additional diseases exist among sea otters and should also be considered during diagnostic work-ups. Testing for specific diseases of sea otters is not required at this time. However, thorough diagnostic testing is strongly recommended for sea otters as warranted by their history and clinical signs of illness. FWS may require disease testing for specific individuals prior to release if concern for the health of wild marine mammals exists or if there is significant concern regarding the animal's likelihood of survival in the wild. Contact the FWS coordinator for information regarding appropriate diagnostic laboratories.

A good resource to obtain updated literature on marine mammal diseases is through the Animal Welfare Information Center (http://awic.nal.usda.gov), part of the United States Department of Agriculture, National Agriculture Library.

BACTERIAL DISEASES COMMENTS

Septicemias

Overwhelming bacterial infections, sometimes from infected wounds, dental problems, and intestinal infections, are a common cause of mortality in southern sea otters, often secondary to infectional perforation by acanthocephalans (California Department of Fish and Game (CDFG) unpublished data), and a significant cause of mortality in northern sea otters in Alaska (FWS unpublished data). Connections with sewage or animal wastes are suspected in some infections; however, for northern sea otters, the source of this infection is often unknown.

Valvular endocarditis

This a sporadic disease secondary to chronic bacterial seeding from a primary source of infection such as a bite wound or tooth abscess. However, northern sea otters in Alaska have been diagnosed with VE without a primary source (FWS unpublished data). These animals have tested positive for the *Streptococcus bovis/equinus* complex. In human cases, there is an association between *S.bovis* endocarditis cases and a malignancy of the GI tract.

Brucellosis

One culture and PCR-confirmed case in a California sea otter with a chronic toe joint infection and low-level systemic disease (CDFG unpublished data). Fastidious in culture and easily missed. Marine Brucellae have demonstrated zoonotic potential, so caution is advised when handling fetal tissues, or live or dead animals with infected joints and wounds.

Dental disease

Dental disease is common, particularly in older animals and can

lead to systemic bacterial infections.

Leptospirosis

Problem common in sea lions (see above pinniped section). Positive serologic titers in southern sea otters (Hanni *et al.* 2003). Cases reported in northern sea otters in Washington State. No clinical case identified in southern sea otters to date, although seropositive animals are observed. No cases reported for northern sea otters in Alaska.

FUNGAL DISEASES

Coccidiomycosis

Low levels of infections (less than 1 percent) in southern sea otters, mostly off the San Luis Obispo county coast around the mouth of the Santa Maria River. Cases always fatal. Not reported in northern sea otters. Biohazard for people handling dead sea otters.

VIRAL DISEASES

Morbillivirus

Conflicting evidence on whether exposure is relatively common or not in southern sea otters. Canine distemper has been diagnosed in a river otter in coastal British Columbia (Mos *et al.* 2003) and positive serologic titers have been noted in northern sea otters in Washington State. Care must be taken in moving otters if this virus is present in some populations and not others. Seropositivity to both canine and phocine distemper has been identified in northern sea otters in Washington and Alaska (FWS unpublished data).

Papillomavirus

Some evidence of this type of viral infection occurs, significance probably not great. Typically presents as small, raised variably pigmented plaques on the lips, tongue, or buccal mucosa. Occurrence often episodic and invariably incidental in southern sea otters (CDFG unpublished data).

Herpesvirus

Associated with corneal, oral, and esophageal ulcers, often in debilitated animals in California and Alaska.

PARASITIC DISEASES

Toxoplasma gondii

Protozoan parasite which can cause serious disease and death in southern sea otters (Miller et al. 2004) and northern sea otters in Washington State. High prevalence of exposure in California with moderate mortality rate. There is evidence of wide exposure in California and Washington State (Lindsay et al. 2001; Miller et al. 2002; Dubey et al. 2003; Conrad et al. 2005). Northern sea otters in Alaska rarely test positive (FWS unpublished data). Source of infection not clearly defined but hypothesized to be associated with freshwater inputs to the ocean in California (Miller et al. 2002;

Dailey 2001; Migaki 1990).

Sarcocystis neurona Protozoan parasite that may cause severe neurologic disease and

death. Important cause of mortality among southern sea otters and northern sea otters in Washington State. Infections appear to progress more quickly than T. gondii (Miller et al. 2001; Miller 2006). No evidence of this in northern sea otters in Alaska.

Helminths A variety of nematode, trematode, and cestode parasites infect sea

> otters, causing varying degrees of clinical disease. Acanthocephalan thorny headed worms, particularly the Profilicollis spp. may be pathogenic when overwhelming infestations occur, particularly in young animals (Mayer et al.

2003).

Mites Nasal mite infestations are uncommon in wild animals, but heavy

> infections may occur in captive and rehabilitated animals. Heavy infections can result in secondary bacterial nasopharyngitis and

pneumonia.

Giardia Some live, captive northern sea otters in Alaska have tested

positive (FWS unpublished data).

NONINFECTIOUS DISEASES

Gunshot, boatstrike, oil spills, and entanglement in debris such as **Anthropogenic trauma**

> fishing nets, fishing lines, and hooks cause morbidity and mortality among sea otters. Alaskan otters have died from impactions with fish bones when feeding at cannery outfalls (FWS unpublished

data).

Biotoxins Harmful algal blooms particularly those producing domoic acid

have caused some morbidity and mortality of sea otters in

California (Gulland 2000; Jessup et al. 2004).

Persistent Organic Pollutants

Levels in southern sea otters and northern sea otters in Alaska adjacent to known military dump sites are high (50-100 times control populations). Potential effects on endocrine and immune functions are a cause for concern, but evidence for this or for acute toxicity are lacking.

Predation

White shark predation on southern sea otters is well documented. Some cases may be secondary to brain infections or intoxications that render otters helpless. Killer whale predation is hypothesized to be very significant in the decline of certain northern sea otter populations in Alaska.

Neoplasia

A number of types of neoplasia have been documented in northern sea otters (FWS unpublished data).

Intestinal Disease

Sea otters have been known to suffer from intestinal intussusceptions, torsions, and impactions not caused by human related causes.


Conspecific Trauma

Territorial males will often attack other male or pups. Males may also injure females during mating.

References:

- Conrad, P.A., M.A. Miller, C. Kreuder, E.R. James, J. Mazet, H. Dabritz, D.A. Jessup, F. Gulland, and M.E. Grigg. 2005. Transmission of *Toxoplasma*: Clues from the study of sea otters as sentinels of *Toxoplasma gondii* flow into the marine environment. International Journal for Parasitology 35:1155-1168.
- Dailey, M. D. 2001. Parasitic Diseases. *In* CRC Handbook of Marine Mammal Medicine, 2nd Edition L. A. Dierauf and F. M. D. Gulland (eds.). CRC Press, Boca Raton, Florida. Pp. 309-335.
- Dubey, J.P., R. Zarnke, N.J. Thomas, S.K. Wong, W.Van Bonn, M. Briggs, J.W. Davis, R. Ewing, M. Mense, O.C.H. Kwok, S. Romand, and P. Thulliez. 2003. *Toxoplasma gondii, Neospora caninum, Sarcocystis neurona*, and *Sarcocystis canis*-like infections in marine mammals. Veterinary Parasitology 116:275-296.
- Gulland, F. 2000. Domoic acid toxicity in California sea lions (*Zalophus californianus*) stranded along the central California coast, May-October 1998. Report to the National Marine Fisheries Service Working Group on unusual Marine Mammal Mortality Events. US Dept. Commerce NOAA Technical Memorandum NMFS-OPR-17, December 2000.
- Hanni, K.D., J.A.K. Mazet, F.M.D. Gulland, J. Estes, M. Staedler, M.J. Muray, M. Miller, and D.A. Jessup. 2003. Clinical pathology and assessment of pathogen exposure in southern and Alaskan sea otters. Journal of Wildlife Diseases 39(4):837-850.
- Jessup D.A., M.A. Miller, M.Harris, B. Hatfield, J.A. Estes. 2004. The 2003 southern sea otter (*Enhydra lutris nereis*) unusual mortality event: A preliminary report to NOAA and USFWS.
- Lindsay, S.D., N.J. Thomas, A.C. Rosypal, and J.P. Dubey. 2001. Dual *Sarcocystis neurona* and *Toxoplasma gondii* infection in a Northern sea otter from Washington state, U.S.A. Veterinary Parasitology 97:319-327.
- Mayer, K., M. Dailey and M. Miller. 2003. Helminth parasites of the southern sea *otter (Enhydra lutris nereis)* from central California: abundance, distribution and pathology. Diseases of Aquatic Organisms. 53:77-82.
- Migaki, G., Sawa, T.R. and Dubey, J.P. 1990. Fatal disseminated toxoplasmosis in a spinner dolphin (*Stenella longirostris*). Vet. Pathol. 27:463-464.

- Miller, M.A., P. R. Crosbie, K. W. Sverlow, K. Hanni, B. C. Barr, N. Kock, M. J. Murray, L. J. Lowenstine, A. Packham and P. A. Conrad. 2001. Isolation and characterization of *Sarcocystis* from brain tissue of a free-living southern sea otter (*Enhydra lutris nereis*) with fatal meningoencephalitis. Parasitology Research. 87:252-257.
- Miller, M..A., I.A. Gardner, A. Packham, J.K. Mazet, K.D. Hanni, D.A. Jessup, J. Estes, R. Jameson, E. Dodd, B.C. Barr, L.J. Lowenstine, F.M. Gulland and P.A. Conrad. 2002. Evaluation of an indirect fluorescent antibody test (IFAT) for demonstration of antibodies to *Toxoplasma gondii* in the sea otter (*Enhydra lutris*). J. Parasitol. 88:594-599.
- Miller, M.A., M.E. Grigg, C. Kreuder, E.R. James, A.C. Melli, P.R. Crosbie, D.A. Jessup, J.C. Boothroyd, D. Brownstein, and P.A. Conrad. 2004. An unusual genotype of *Toxoplasma gondii* is common in California sea otters (*Enhydra lutris nereis*) and is a cause of mortality. International Journal for Parasitology 34:275-284.
- Miller, M. A. 2006. Tissue Cyst-Forming Coccidia of Marine Mammals. In: *Zoo and Wildlife Medicine*. M. Fowler and E. Miller, Eds: In press.
- Mos, L., P.S. Ross, D. McIntosh, and S. Raverty. 2003. Canine distemper virus in rivers otters in British Columbia as an emergent risk for coastal pinnipeds. Veterinary Record 152:237-239.



APPENDIX H


Contact Information for NMFS and FWS National and Regional Stranding Support Staff

National Marine Fisheries Service

OFFICE	ADDRESS	PHONE
Headquarters	Office of Protected Resources Marine Mammal Health and Stranding Response Program 1315 East-West Highway Silver Spring, MD 20910	Phone: (301) 713-2322 Fax: (301) 427-2522
Northeast Region	Administrator, Northeast Region One Blackburn Drive Gloucester, MA 01930-2298	Phone: (978) 281-9250 Fax: (978) 281-9207
Southeast Region	Administrator, Southeast Region 263 13 th Ave. South St. Petersburg, FL 33701	Phone: (727) 824-5301 Fax: (727) 824-5320
Northwest Region	Administrator, Northwest Region 7600 Sand Point Way, NE Bin C 15700, Bldg. 1 Seattle, WA 98115-0070	Phone: (206) 526-6150 Fax: (206) 526-6426
Southwest Region	Administrator, Southwest Region 501 West Ocean Blvd. Suite 4200 Long Beach, CA 90802-4213	Phone: (562) 980-4001 Fax: (562) 980-4018
Alaska Region	Administrator, Alaska Region P.O. Box 21668 Juneau, AK 99802-1668	Phone: (907) 586-7221 Fax: (907) 586-7249
Pacific Islands Region	Administrator, Pacific Islands Region 1601 Kapiolani Blvd., Suite 1110 Honolulu, HI 96814	Phone: (808) 944-2280 Fax: (808) 973-2941

U.S. Fish and Wildlife Service

OFFICE	ADDRESS	PHONE
Headquarters	Division of Habitat and Resource Conservation 4401 N. Fairfax Drive, Room 400 Arlington, VA 22203	Phone: (703) 358-2161 Fax: (703) 258-1869
LOAs and Permits	Division of Management Authority 4401 N. Fairfax Drive, Room 700 Arlington, VA 22203	Phone: (703) 358-2104 Fax: (703) 358-2281
Manatees	Jacksonville Field Office 6620 Southpoint Drive South, Suite 310 Jacksonville, FL 32216	Phone: (904) 232-2580 Fax: (904) 232-2404
Southern Sea Otters in California	Ventura Field Office 2493 Portola Road, Suite B Ventura, CA 93004	Phone: (805) 644-1766 Fax: (805) 644-3958
Northern Sea Otters in Washington	Washington Field Office 510 Desmond Drive SE, Suite 102 Lacey, WA	Phone: (360) 753-9440 Fax: (360) 753-9518
Polar Bears, Pacific Walrus, and Northern Sea Otters in Alaska	Marine Mammals Management Office 1011 E. Tudor Road Anchorage, AK 99503	Phone: (907) 786-3800 Fax: (907) 786-3816



APPENDIX I

<u>Cetacean – Species Specific Developmental Stages (Age-Length) and Social</u> <u>Dynamics</u>

Scientific Name	Common Name	Approx Length at Birth (cm)	Approx "NEONATE " length (cm)	Approx Length at 1 Year of Age (cm)	Approx Length at 2 Years of Age (cm)	Approx . Age at Weanin g (yrs)	Approx Length at Weaning (cm)	Approx. Adult Length (cm)	Typical Group Size	Freq. of Occur. Single Individuals
Delphinapterus leucas	Beluga Whale	160	130-160	216	250	2	250	300-400 F 400- 450 M	up to hundreds	uncommon
Delphinus capensis	Long-beaked Saddleback Dolphin	< 100							up to thousand s	uncommon
Delphinus delphis	Common Dolphin	80-90	80-100				110-120	230-250	up to thousand s	uncommon
Feresa attenuata	Pygmy Killer Whale	80						240-270	1-70	occasional
Globicephala macrorhynchus	Short-finned Pilot Whale	140-185	150			2-3		400-500 F 500- 600 M	up to several hundred	rare
Globicephala melas	Long-finned Pilot Whale	177	160-200			2-3	240	450-500 F 450- 600 M	up to several hundred	rare
Grampus griseus	Risso's Dolphin	110-150	120-160					300-400	single to several hundred	occasional
Kogia breviceps	Pygmy Sperm Whale	120	100-120			1		300 - 370	1-6	not uncommon
Kogia sima	Dwarf Sperm Whale	95	100			1		210-270	1-10	not uncommon
Lagenodelphis hosei	Fraser's Dolphins	100	100					240	100-1000	uncommon
Lagenorhynchus acutus	Atlantic White- sided Dolphin	108-122	100-130	142-156	176-190	1.5	180	240-270	2-500	uncommon
Lagenorhynchus albirostris	White Beaked Dolphin	110-120	110-130					300-320	1-100 (to 1500)	occasional
Lagenorhynhchu s obliquidens	Pacific White- sided Dolphin	92	80-100					220-230	tens to thousand s	uncommon
Lissodelphis borealis	Northern Right Whale Dolphin	80-100	80-100					220-230 F 260- 300 M	100-200	occasional
Mesoplodon densirostris	Blainville's Beaked Whale	200						450-470	1-7	occasional
Mesoplodon europaeus	Gervais' Beaked Whale	210	210					450-520	small groups	uncommon
Orcinus orca	Killer Whale	183-228	210-250			1.5-2.0	400	700-800 F 800- 950 M	2-100	infrequent - adult males
Peponocephala electra	Melon- Headed Whale	100						270	150-1500	uncommon
Phocoena phocoena	Harbor Porpoise	70	70-90	110-135	115-155	0.3 - 1.0	100 - 110	140-170	small groups	not uncommon

Scientific Name	Common Name	Approx Length at Birth (cm)	Approx "NEONATE " length (cm)	Approx Length at 1 Year of Age (cm)	Approx Length at 2 Years of Age (cm)	Approx . Age at Weanin g (yrs)	Approx Length at Weaning (cm)	Aprox. Adult Length (cm)	Typical Group Size	Freq. of Occur. Single Individuals
Phocoenoides dalli	Dall's Porpoise	100	100			0.3-2.0		180-220	2-12	uncommon
Physeter macrocephalus	Sperm Whale	400	350-500		670	2+	670	1100- 1300 F 1500- 1800 M	20-40 (50)	adult males
Pseudorca crassidens	False Killer Whale	160	170-200			1.5-2.0		500 F 550-600 M	10-20+	rare
Stenella attenuata	Pantropical Spotted Dolphin	85	80-100	129-142		1-2	140	120	<100 to thousand s	uncommon
Stenella clymene	Clymene Dolphin							180-200	1-50	occasional
Stenella coeruleoalba	Striped Dolphin	93-100	100	166	180		170	220-260	10-100s	uncommon
Stenella frontalis	Atlantic Spotted Dolphin	100	80-120				140	200-230	1-15	uncommon
Stenella longirostris	Spinner Dolphin	76-77	70-80	133-137		1-2		180-220	up to thousand s	uncommon
Steno bredanensis	Rough- toothed Dolphin	100						240-270	10-20	uncommon
Tursiops truncatus	Bottlenose Dolphin	117	100-130	170-200	170-225	1.5-2.0	225	220-300 (coastal) 250-650 (offshore	2-15	occasional
Ziphius cavirostris	Cuvier's Beaked Whale	270	200-300					670 - 700	1-7	not uncommon

<u>Pinniped – Species Specific Developmental Stages (Age-Length) and Pupping Information</u>

Scientific Name	Common Name	Approx Length at Birth (cm)	Approx "NEONATE" length (cm)	Approx. Age at Weaning	Approx Length at Weaning (cm)	Approx. Adult Length (cm)	Pups Born	Peak of Pupping
Arctocephalus townsendi	Guadalupe Fur Seal	60	60	9-11 months		140-170 F 180-240 M	June	June
Callorhinus ursinus	Northern Fur Seal	60-65	60	3-4 months		100-150 F 190-230 M	June-July	June-July
Cystophora cristata	Hooded Seal	90-100	90-110	4-12 days		200-230 F 230-290 M	Late March	Late March
Erignathus barbatus	Bearded Seal	130	130	12-18 days	150	210-250	Mid-October to Mid- November	End of October
Eumetopias jubatus	Steller Sea Lion	100	100	Within 1 yr	180	220-290 F 240-330 M	Mid-May to Mid-June	Mid-June
Halichoerus grypus	Gray Seal	90-110	80-110	16-21 days	110	180-210 F 220-250 M	January- February	January
Histriophoca fasciata	Ribbon Seal	80-90	80-90	3-4 weeks	90-110	150-180	April-May	Early April
Mirounga angustirostris	Northern Elephant Seal	125	120-140	28 days	150	200-320 F 380-410 M	January	End of January
Monachus schauinslandi	Hawaiian Monk Seal	100	100	3-7 weeks	100	230-240 F 210-220 M	December- August	March- May
Odobenus rosmarus	Walrus	100-120	100-140	2+ years	200	230-260 F 270-320 M	April-June	May
Pagophilus groenlandicus	Harp Seal	85	80-110	12 days	100	160-190	February- March	March
Phoca larga	Spotted Seal	77-92	80-90	4-6 weeks	110	160-170	Early April- Early May	Early April
Phoca vitulina	Harbor Seal	70-100	70-90	3-6 weeks	90	150-190	May-June	May
Pusa hispida	Ringed Seal	60-65	60-70	6-8 weeks	80	120-150	Mid-March to Mid-April	Early April
Zalophus californianus	California Sea Lion	75	70	10-12 months		150-200 F 200-240 M	June	June

References:

Marine Mammals Ashore: A Field Guide for Strandings second edition, J.R.Geraci and V.J.ounsbury, ©National Aquarium in Baltimore, 2005.

Marine Mammals Ashore : A field guide for strandings J.R. Geraci and V.J. Lounsbury ©SeaGrant College Program, Texas A&M University, 1993. ISBN: 1883550017

Guide to Marine Mammals of the World. R.R. Reeves, B.S. Stewart, P.J. Clapham, and J.A. Powell. Chanticleer Press, Inc., New York, 2002.

Seals of the World. Judith E. King Comstock Publishing Association, Cornell Press, Ithaca, New York, 1983

Handbook of Marine Mammals Volume 4 *River dolphins and the larger toothed whales.* Edited by Sam H. Ridgway and Richard Harrison. Academic Press, London, New York, 1989. ISBN: 0125885040

Handbook of Marine Mammals Volume 5 *The first book of dolphins*. Edited by Sam H. Ridgway and Richard Harrison. Academic Press, London, New York, 1994. ISBN: 0125885059

Handbook of Marine Mammals Volume 6 *The Second book of dolphins and the porpoises*. Edited by Sam H. Ridgway and Richard Harrison. Academic Press, San Diego, 1999. ISBN: 0125885067

APPENDIX J

"Recommended" Standard Checklist to Determine Release Category of all Rehabilitated Cetaceans

Yes = true statement, No= untrue statement (shaded areas may not be applicable)

Release

	Determination Assessment (within 2 weeks of release)		Assessme	telease nt (within of release)
History	Yes	No	Yes	No
1. The release candidate has NOT previously stranded				
2. Stranding was NOT associated with a Marine Mammal Unusual Mortality Event or ongoing epidemic				
3. Stranding was NOT associated with anthropogenic environmental accident (e.g., hazardous waste spill, acoustic insult)				
4. Stranding was NOT associated with an environmental event of NMFS concern (e.g., harmful algal bloom, fish kill, etc.)				
5. Stranding was NOT associated with an El Niño event				
6. The animal is NOT evidence or part of a human interaction or criminal case				
7. Stranding was NOT associated with a mass stranding				
8. The animal was NOT part of a "permitted" research project				
Developmental Stage				
9. The release candidate is of sufficient size and age to be nutritionally dependent				
10. The release candidate is NOT a female with calf				
11. The release candidate is NOT a geriatric animal and is NOT compromised due to age related conditions.				
12. There is NO evidence that the release candidate was exposed to terrestrial wild or domestic animals prior to and during rehabilitation				
Behavioral Clearance				
13. The release candidate demonstrates appropriate breathing, swimming, and diving				
14. The release candidate does NOT exhibit aberrant behavior including attraction to or desensitization to the presence of humans				
15. The release candidate does NOT exhibit auditory or visual dysfunction				
16. The release candidate demonstrates appropriate foraging ability				
17. The release candidate did NOT strand as a direct result of a failure to avoid predators				

Assessment (within Assessment (within 2 72 hours of release) weeks of release) **Behavioral Clearance (continued)** Yes Yes No 18. The release candidate did NOT strand as a result of taking food from humans in the wild 19. The release candidate did NOT strand as a direct result of a demonstrated inability to obtain sufficient food in the wild 20. The release candidate did NOT strand as a direct result of a conspecifics injury **Medical Clearance** 21. The attending veterinarian has reviewed the release candidate's history and medical records, including records from other facilities that have previously held the animal. 22. The attending veterinarian has examined the release candidate within two weeks of release 23. The required health screen and assessments were conducted with good results 24. Hands-on physical exam to be performed by attending veterinarian within 72 hours of release 25. NO congenital defects 26. CBC compatible with good health 27. Chemistry profile compatible with good health 28. Serum banked upon admission and prior to release (3 ml) 29. Additional testing requested and reviewed by NMFS and no apparent concerns 30. Free of drugs (exclusive of sedatives used for transport) minimum of 2 weeks prior to release 31. Veterinarian's signature on health statement **Health Statement** I have examined the cetacean (Species and ID#)______ on (Date) _____ and have determined that the animal is medically and behaviorally suitable for release in accordance with the release criteria in that the animal will not pose a risk to the wild population and is likely to survive upon reintroduction to the wild. Signature of the Attending Veterinarian Printed Name of the Attending Veterinarian Signature of the Authorized Representative Printed Name of the Authorized Representative

Release

Determination

Pre-Release

"Recommended" Standard Checklist to Determine Release Category of all Rehabilitated Pinnipeds (except walrus)

Yes = true statement, No= untrue statement (shaded areas may not be applicable)

			Assessmen	Pre-Release Assessment (within 72 hours of release)	
History	Yes	No	Yes	No	
1. The release candidate has NOT previously stranded					
2. Stranding was NOT associated with a Marine Mammal Unusual Mortality Event or ongoing epidemic					
3. Stranding was NOT associated with anthropogenic environmental accident (e.g., hazardous waste spill, acoustic insult)					
4. Stranding was NOT associated with an environmental event of NMFS concern (e.g., harmful algal bloom, fish kill, etc.)					
5. Stranding was NOT associated with an El Niño event					
6. There is NO evidence that the release candidate was exposed to terrestrial wild or domestic animals prior to and during rehabilitation					
7. The release candidate is NOT known to have inflicted a bite on human(s)					
8. The animal is NOT evidence or part of a human interaction or criminal case					
9. The animal was NOT part of a "permitted" research project					
Developmental Stage					
10. The release candidate is weaned, and has a proven ability to feed itself					
11. The release candidate is sufficiently robust, having adequate reserves to survive readjustment in the wild					
12. The release candidate shows no sign of molt					
Behavioral Clearance					
13. The release candidate demonstrates appropriate breathing, swimming, diving, and locomotion on land					
14. The release candidate demonstrates an absence of aberrant behavior including attraction to or desensitization to the presence of humans					
15. The release candidate does NOT exhibit auditory or visual dysfunction					

	Rele Determ Assessmen weeks of	ination t (within 2	Pre-Release Assessment (within 72 hours of release)		
Behavioral Clearance (continued)	Yes	No	Yes	No	
16. The release candidate demonstrates a capacity to chase and capture live prey					
Medical Clearance					
17. The attending veterinarian has reviewed the release candidate's history and medical records, including records from other facilities that have previously held the animal.					
18. The attending veterinarian has examined the release candidate within two weeks of release					
19. The required health screen and assessments were conducted with good results					
20. Hands-on physical exam to be performed by attending veterinarian within 72 hours of release					
21. NO congenital defects					
22. NO nonfunctional or damaged appendages					
23. NO defects in vision					
24. CBC compatible with good health					
25. Chemistry profile compatible with good health					
26. Serum banked upon admission and prior to release (3 ml)					
27. Additional testing requested and reviewed by NMFS and no apparent concerns					
28. Free of drugs (exclusive of sedatives used for transport) minimum of 2 weeks prior to release					
29. Veterinarian's signature on health statement					
Health Statement					
I have examined the pinniped (Species and ID#)					
determined that the animal is medically and behaviorally suitable for rel					
in that the animal will not pose a risk to the wild population and is likely	to survive u	pon reintro	oduction to	o the wild.	
Signature of the Attending Veterinarian Printed Na.	me of the At	ttending Ve	eterinaria	n	
Signature of the Authorized Representative Printed No.	ame of the A	uthorized	Represent	tative	

NATIONAL MARINE FISHERIES SERVICE (NMFS) CRITERIA FOR DISENTANGLEMENT ROLES AND TRAINING LEVELS

Levels of Participation in the Disentanglement Network – Definitions

Roles	Levels
First Responder	1-5
Primary First Responders	3-5
Primary Disentanglers	4-5

First Responder is a general term that is used to describe anyone in the Network with any level of training who may respond to an entanglement report under Network protocols and authorization. At a minimum they will voluntarily attempt to standby with an entangled whale and, depending on training, experience, authorization and equipment available, may also assess and perhaps tag the whale. Individuals with higher Network ratings (Levels 3-5) may act as **Primary First Responders** in local areas. Primary First Responders direct efforts locally and, under certain conditions and authorization, may attempt disentanglements during first response. These individuals have rapid access to vessels and specialized equipment. Additionally, Primary First Responders are on call full-time or at least during those times when there is a high likelihood of an entanglement report in their area of responsibility.

A First Responder's anticipated range of tasks is generally dependent on their classification in the Network. Classifications to various levels are determined on an individual basis and are based on a number of factors including, but not limited to the following:

- Preexisting experience and skills
- Willingness and commitment to build experience and improve skills
- Training
- Opportunity and available resources
- Location
- Commitment to being "on-call"
- Commitment to respond as needed

Primary Disentanglers are individuals who can perform all of the responsibilities of a first responder, but who also meet the criteria used by NMFS for selecting individuals who may undertake the very dangerous activity of disentangling (i.e. attaching to, stopping and cutting a whale free). Primary Disentanglers must have the experience, training, support and proper equipment at the time of the event to conduct a full disentanglement with a high likelihood of success. Primary Disentanglers are those rated at Level 4-5 in the Disentanglement Network. A summary of the various levels of certification follows.

DISENTANGLEMENT NETWORK CERTIFICATION

LEVEL 1

Targeted Individuals: Professional mariners (*i.e.* fishermen, naturalists, Marine Patrol Officers) Boating experience and/or experience around whales is highly suggested (*i.e.* professional fishing, field biology, marine law enforcement, whale watching, etc.)

Responsibilities

Level 1 activities: report, standby, and assess (within experience)

- Rapidly alert Disentanglement Network of first-hand and/or second-hand knowledge of local entanglements
- Depending on experience, stand by an entangled whale until backup arrives, and/or
- Communicate with crew on the vessel that is directly standing by the entangled whale and
 offer to replace the stand by vessel until additional backup or the response team arrives (if
 needed and within experience)

Criteria for certification

- Completed Level 1 classroom training, or
- Viewed Provincetown Center for Coastal Studies (PCCS) Training Video and demonstrated equivalent knowledge and experience (submit resume)

LEVEL 2

Targeted Individuals: Professional mariners (*i.e.* fishermen, naturalists, Marine Patrol Officers). There is a higher expectation of commitment and participation from Level 2 responders.

Responsibilities

<u>Level 2 activities</u>: report, stand by, and assess at a higher level (within experience)

- Provide a thorough assessment of the nature of the entanglement and the species, condition and behavior of the whale
- Provide local knowledge, transportation, and assistance to Primary First Responders, as needed, on a voluntary basis
- Be on call, as available, to assist in planned disentanglement operations on telemetry tagged whales

Criteria for certification

Level 1 certification in addition to the following:

- Completed Level 2 on-water training, or
- Viewed PCCS Training Video and demonstrated equivalent knowledge and experience (submit resume)

LEVEL 3

Targeted Individuals: Whale researchers and naturalists, fishermen, natural resource agency personnel, Marine Patrol Officers.

Responsibilities

<u>Level 3 activities</u>- report, stand by, assess, document and attach a telemetry buoy. Other activities may include:

- Be on call 24 hours and should respond if conditions allow
- Initiate and maintain preparedness with local fishing industry, Coast Guard, and other resources
- Prepare local disentanglement action plan
- Provide entanglement assessment, documentation and recommendations to Primary
- Disentanglers during events
- Attach telemetry equipment to entangling gear if needed and authorized
- May be asked (depending on experience) to disentangle a minor entanglement with potential to adversely affect any whale other than right whales under the supervision/authorization of

Level 4 or 5 network members. Authorization and supervision may be given over the phone or radio depending on the circumstances and level of experience.

Criteria for certification

Level 1 and 2 certification and experience in the following elements:

- Large whale species identification and behavior, and the ability to safely follow a free swimming, entangled whale
- Boat handling and safety including basic seamanship, driving, and close approaches to whales
- Line handling and safety including knowledge of knots, handling lines under pressure, and an understanding of how working lines behave
- Follows instructions and response plans

Note: Each candidate will be evaluated for each element and any deficiencies must be supplemented with adequate training and/or experience.

Additionally, all Level 3 responders must have:

- Basic Level 3 training, or
- Advanced Level 3 training an apprenticeship with PCCS

LEVEL 4

Targeted Individuals: Whale researchers and naturalists, fishermen, natural resource agency personnel, Marine Patrol Officers.

Responsibilities

Level 4 activities-

- Report, stand by, assess, document, attach a telemetry buoy, consult on an action plan and disentangle all large whales except right whales
- Report, stand by, assess, document and attach a telemetry buoy to right whales
- On a case by case basis and after consultation (see commitment to consult under Level 5 below), certain cuts on known entangled right whales may be permitted at level 4 if the proposed action is first approved by level 5 disentanglers and NMFS

Please Note: Entangled whale behavior varies considerably by species. However, Level 4

Disentanglers should routinely be able to attempt disentanglement of all large whales other than right

whales.

Criteria for certification

Basic or Advanced Level 3 Certification and:

Direct experience in a supervised (by PCCS/Network coordinators or NMFS) large whale

disentanglement, documentation of that experience, and a positive evaluation from NMFS

using information provided by PCCS/Network Coordinators and any hard documentation (i.e.

video)

When possible, commitment to consultation as detailed in Level 5 below

LEVEL 5

Targeted Individuals: Level 4 Responders

Responsibilities

Level 5 activities - report, stand by, assess, document, attach a telemetry buoy, consult on an action

plan and disentangle all large whales including right whales.

Please Note: Right whales are aggressive and therefore generally the most difficult whales to

disentangle. North Atlantic right whales are among the most critically endangered large whales in the

world. Certification at this level is highly selective and specialized.

Criteria for certification

Level 4 certification and:

Experience w/ right whale behavior and/or includes a person on the team directly involved in

the whale disentanglement (in the boat with the whale) that is experienced in right whale

behavior

Documented participation in a right whale disentanglement and/or NMFS/PCCS review of

video of participation in a right whale disentanglement that followed NMFS protocol

Commitment to Consultation to include:

- o Immediate Consultation: when possible, use satellite/cell phones to bring in additional ideas/experience from other level 5s and level 4s (and vets and behaviorists if appropriate) while on scene with an entangled right whale
- Action Plan Development: For a tagged right whale, consultation required with NMFS, level 5s and 4s, veterinarians, behaviorists, etc.

Rationale for consultation: First assessments and strategies almost invariably change with more discussion or information. Consultation will likely help to increase human safety and critical choices regarding risks to whale health must be made with the best available information.

Best Practices for Marine Mammal Response,

Rehabilitation, and Release

Glossary of Terms

Animal Care Supervisor– Responsible for overseeing prescribed treatments, maintaining hospital

equipment, and controlling drug supplies. The person should be adequately trained to deal with

emergencies until the veterinarian arrives, be able to direct the restraint of the animals, be responsible

for administration of post-surgical care, and be skilled in maintaining appropriate medical records. It

is important that the animal care supervisor should communicate frequently and directly with the

attending veterinarian to ensure that there is a timely transfer of accurate information about medical

issues.

Assessment Team – The team of individuals who collectively assess the rehabilitation case and make

a release determination recommendation. This team could include the attending veterinarian, lead

animal care supervisor, and/or consulting biologist with knowledge of species behavior and life

history).

Attending Veterinarian - U.S. licensed veterinarian [i.e., graduated from a veterinary school

accredited by the American Veterinary Medical Association Council on Education, or has a certificate

by the American Veterinary Graduates Association's Education Commission for Foreign Veterinary

Graduates or has received equivalent formal education as determined by NMFS Administrator

(adapted from the Animal Welfare Act Regulations 9 CFR Ch. 1)] who has the responsibility to

oversee veterinary medical aspects of live animal care and is also responsible for assuring the health

of marine mammals released back to the wild following rehabilitation.

Authorized Representative- Individual with signatory authority for the stranding organization. This

individual may be the signatory of the stranding agreement (e.g., Executive Director, President, CEO,

etc.).

Bite - An injury from an animal that results in a break in the skin (epidermis).

Cohorts- Belonging to same species.

Conspecifics- Belonging to same species.

1

Diseases of Public Health and Safety Concern- Diseases that have been identified by Federal and State agencies (e.g., Centers for Disease Control and Prevention and state public health agencies) that pose a significant risk to public health.

Diseases of Zoonotic Concern- Diseases that are transmitted from animals to humans.

Ecological Status- A concept to consider when making release determinations. This concept attempts to integrate the medical and behavioral evaluations into an extrapolation of how the animal would likely do in the wild when exposed to typical ecological pressures

Emerging Diseases- Newly recognized serious disease, the cause of which may or may not yet be established, that has the potential to spread within and between populations.

Epidemic (adjective)- Affecting or tending to affect an atypically large number of individuals within a population, community, or region at the same time.

Epizootic (noun)- An outbreak of disease affecting many animals of one kind at the same time (similar to epidemic and term typically used in for animals)

ESA- Endangered Species Act

Ethogram- A catalogue of the discrete behaviors typically employed by a species. These behaviors are sufficiently stereotyped that an observer may record the number of such acts, or the amount of time engaged in the behaviors in a period of time.

FWC - Florida Fish and Wildlife Conservation Commission

FWS (U.S. Fish and Wildlife Service) - The mission of the U.S. Fish and Wildlife Service is working with others to conserve, protect and enhance fish, wildlife, and plants and their habitats for the continuing benefit of the American people.

FWS Division of Management Authority (DMA)- The Division of Management Authority implements domestic laws and international treaties to promote long term conservation of global fish and wildlife resources. In response to ever-increasing global pressures of wildlife trade and habitat loss on species worldwide, the office dedicates its efforts to conserving species at risk through trade and implementing policies that have a broad impact on conservation overall.

FWS Field Offices- The program operations of the FWS are performed at various types of field installations within FWS Regional Offices. The FWS Field Offices that are involved with health and stranding of marine mammals under jurisdiction of the FWS are identified in Appendix H.

FWS Letter of Authorization (LOA) - LOAs are issued by the FWS Division of Management to authorize under a "permit" network individuals, facilities, and agencies to rescue, rehabilitate, and release species under their jurisdiction that are in need of assistance. Authorizations and requirements are specific to the species, the organization, and the activity being conducted.

Humane Care- Treatment of an animal in such a way to both minimize pain and suffering and (by providing for proper care and use of the animal) to maximize well being of the individual and the population into which it is to be released.

Human Interaction- Physical signs or evidence (e.g., wounds, marks, gear, etc.) of direct human associated interaction that may or may not be related to the stranding.

Key Personnel – Individuals who represent the stranding organization and serve in key positions such as the authorized representative, primary responder, animal care supervisor, and attending veterinarian.

Letter of Concurrence from the NMFS Regional Administrator (RA) - The official notification from the NMFS regional office that concurs with the release determination recommendation.

Letter of Intent- A letter from a prospective permanent care facility requesting custody of a non-releasable animal. This letter must be sent to the NMFS Office of Protected Resources, Permits, Conservation and Education Division (http://www.nmfs.noaa.gov/pr/permits/mmpa_permits.htm).

MMPA- Marine Mammal Protection Act

MMPA/ESA Permit No. 932-1489-09- A permit issued by the NMFS Office of Protected Resources, Permits, Conservation and Education Division to the Marine Mammal Health and Stranding Response Program (MMHSRP). The permit covers some of the MMHSRP's activities, including emergency response activities for threatened and endangered species, large whale disentanglement activities, health assessment studies, and other research projects.

Marine Mammal Unusual Mortality Event- A stranding that is unexpected, involves a significant die-off of any marine mammal population, and demands immediate response.

Necropsy Team Leader- A NMFS approved team leader, responsible for all aspects of the necropsy. The Necropsy Team Leader assigns task during the necropsy and is responsible for the gross report and final necropsy report.

NMFS- National Marine Fisheries Service

NMFS National Stranding Coordinator- Develops national policy and guidance and oversees the national marine mammal stranding program (part of the NMFS Marine Mammal Health and Stranding Response Program)

NMFS Office Director- Office Director for the National Marine Fisheries Service, Office of Protected Resources

NMFS PR1- NMFS Office of Protected Resources, Permits, Conservation and Education Division

NMFS Regional Director- Regional Administrator for the National Marine Fisheries Service Regional Office (regional specific)

NMFS Regional Stranding Coordinator- Coordinates administration of the stranding program within the region.

NMFS Stranding Agreement- The official written agreement between NMFS and Stranding Network Participant as allowed under section 112(c) of the Marine Mammal Protection Act.

Primary Responder – Oversees all aspects of each stranding response and be on-site or supervising when live or dead animals are being examined or handled (i.e., paid staff and unpaid staff). If working with live animals, be in direct contact with the attending veterinarian if necessary.

Panmictic- Referring to unstructured populations (random mating).

Pre-Release Health Screen- Required to be completed prior to release of animals following rehabilitation in accordance with these guidelines

Reasonable Social Group- Refers to in association with conspecifics of similar age, sex, and/or relatedness as would be found in social groups observed in the wild.

Release Determination Recommendation- The official written recommendation for release or non release signed by the attending veterinarian and signatory rehabilitation facility and sent to the NMFS Regional Director.

Release Plan- If release is recommended and NMFS concurs, the release plan will include a timeline, release site, method of transport and tagging/post release monitoring. Conditional releases will require an expanded release plan including a justification and detailed description of the logistics, tagging, location, timing, crowd control, media coordination (if applicable), and post release monitoring. NMFS may require contingency plans, should the release be unsuccessful, including recapture of the animal following a specified time after release.

Reportable Diseases- Diseases that pose a significant concern to public health, agriculture, and marine mammal populations and are required to be reported to NMFS and state agencies.

Responsible Party of Record- This is the official who has the legal authority to make acquisition and disposition decisions on behalf of an organization, institution, or agency that is holding marine mammals in captivity. This person's signature is required on the Letter of Intent to permanently retain or acquire a nonreleasable animal.

Signatory- The individual who signed the official stranding agreement between the stranding organization and NMFS (e.g., Executive Director, President, CEO).

Stranding Network Participant - A nongovernmental entity authorized by an agreement (Stranding Agreement) with NMFS to respond to stranded marine mammals under section 112(c) of the Marine Mammal Protection Act, which provides special exemption from the take prohibition.

Sub Designee- An entity acting under the authority and oversight of the Stranding Network Participant.

Surveillance Program- A method of surveillance that generates a source of information on the animal health status of populations.

Transfer Authorization Letter- The letter issued by NMFS PR1 to the receiving facility which authorizes retention or acquisition of a marine mammal that has been deemed nonreleasable.

USGS – United States Geological Survey

Working Group on Marine Mammal Unusual Mortality Events- An official panel of scientific experts established by the Marine Mammal Protection Act to who advise the NMFS and FWS regarding unusual mortality events.

109(h) Stranding Participant- State or local government official who can respond to a stranded marine mammal for the protection or welfare of the marine mammal and protection of public health and welfare during the course of their official duties. Section 109(h) of the Marine Mammal Protection Act provides special exemption from the take prohibition.

Zoonotic- Diseases caused by infectious agents that can be transmitted between (*or are shared by*) animals and humans.

APPENDIX D


SCOPING REPORT- MARCH 2006

Marine Mammal Health and Stranding Response Program Environmental Impact Statement

Scoping Report March 2006







ACRONYMS

CFR Code of Federal Regulations

EIS Environmental Impact Statement

ESA Endangered Species Act

MMHSRP Marine Mammal Health and Stranding Response Program

MMPA Marine Mammal Protection Act

NEPA National Environmental Policy Act

NMFS National Marine Fisheries Service

NOI Notice of Intent

NOAA National Oceanic and Atmospheric Administration

OSP Optimal Sustainable Population

SA Stranding Agreement

UME Unusual Mortality Event

SCOPING REPORT FOR THE MARINE MAMMAL HEALTH AND STRANDING RESPONSE PROGRAM ENVIRONMENTAL IMPACT STATEMENT

TABLE OF CONTENTS

<u>Par</u>	<u>GE</u>
1. Introduction 1.1 EIS Background Information 1.2 Purpose of Scoping 2. Scoping Meetings Summary 2.1 Public Notices 2.2 Newspaper Announcements of Public Notice 2.3 Information Repositories 2.4 Public Scoping Meetings 3. Scoping Comments 3.1 EIS Comments 3.2 Interim Policies and Best Practices Comments 4. Conclusion 1	.1 .2 .2 .2 .2 .2 .3 .3 .4
APPENDICES	
Federal Register Notice of Intent- December 28, 2005 Informational Fact Sheets from Public Scoping Meetings Public Scoping Meeting Transcripts, January 24- February 17, 2006 Comments Received During Scoping Process	
TABLES	
1. Public Scoping Meeting Information	4

1. Introduction

The National Marine Fisheries Service (NMFS) published a Notice of Intent (NOI) in the Federal Register on December 28, 2005 (Appendix A). The NOI announced NMFS' decision to prepare an Environmental Impact Statement (EIS) on the activities of the Marine Mammal Health and Stranding Response Program (MMHSRP) and conduct public scoping meetings. The EIS is being prepared in accordance with the National Environmental Policy Act (NEPA). The NOI began the official scoping process for the EIS. This document summarizes the scoping process and the comments received during the process.

1.1 EIS Background Information

NMFS coordinates and operates the MMHSRP for response to stranded marine mammals and research on marine mammal health, pursuant to Title IV of the Marine Mammal Protection Act (MMPA; 16 U.S.C. 1421). Marine mammal stranding response is primarily conducted by a network of volunteer organizations across the country that are government officials under the authority of \$109(h) or other groups that have entered into a Stranding Agreement or Letter of Agreement (SA or LOA) with NMFS pursuant to \$112(c) of the MMPA. The MMHSRP operates at the national and regional level to coordinate and facilitate these responses.

To provide further guidance to marine mammal stranding network members and to nationally standardize the guidelines and protocols of participants in the stranding network, NMFS has developed several policy documents that are collectively named the *Policies and Best Practices for Marine Mammal Stranding Response, Rehabilitation and Release*. These documents are currently issued on an interim basis, and the MMHSRP is proposing to issue them in final after the NEPA analysis is concluded.

Some activities of the MMHSRP are conducted under a permit issued under the MMPA and Section 10(a)(1)(A) of the Endangered Species Act (ESA) by the Permits, Conservation, and Education Division of the NMFS Office of Protected Resources. The permit covers stranding and emergency response activities (including disentanglement) for endangered marine mammal species, health assessment studies, and a variety of other research projects.

The current MMPA/ESA permit expires on June 30, 2007. A NEPA analysis of the activities covered under the permit must be completed prior to the issuance of a new permit. A NEPA analysis must

also be completed to issue the final version of the *Policies and Best Practices for Marine Mammal Stranding Response, Rehabilitation and Release* manual.

1.2 Purpose of Scoping

NEPA defines scoping as an "early and open process for determining the scope of issues to be addressed and for identifying the significant issues related to a proposed action" (40 CFR 1501.7). NMFS is required by NEPA to include scoping as part of the EIS process. The scoping meetings provided NMFS the opportunity to inform the public regarding the MMHSRP's EIS and to obtain public input on the range of issues to be covered in the EIS. Comments were also collected via e-mail, postal mail and fax during the scoping process.

2. Scoping Meetings Summary

2.1 Public Notices

Announcements for the dates and locations of scoping meetings were sent to 253 entities, including federal and state government agencies, Alaska natives, Native American tribes, and non-governmental organizations. In addition, a total of 160 packets with the scoping meeting information and additional background documentation were sent to marine mammal stranding network members, marine mammal disentanglement network members, and MMPA/ESA research permit co-investigators.

Meeting announcements were sent to the email list for the Northeast, Southeast, and Southwest Regional stranding networks. An announcement was also sent to the MARMAM list-serve, an edited e-mail discussion list focusing on marine mammal research and conservation. The scoping meeting schedule was also available on the MMHSRP website at http://www.nmfs.noaa.gov/pr/health/eis.htm.

2.2 Newspaper Announcements of Public Notice

Public notices announcing the scoping meetings were published in a newspaper in each of the meeting locations. The notices were published one week before the meeting date. Each notice included the date, time, and location of the meeting, and where additional information on the EIS could be obtained. The newspapers and dates the announcements were published are listed below:

• Santa Barbara News-Press: January 17, 2006

• The San Francisco Examiner: January 18, 2006

The Honolulu Advertiser: January 20, 2006

• The Seattle Times: January 23, 2006

Anchorage Daily News: January 25, 2006

• St. Petersburg Times: January 31, 2006

• The Boston Globe: February 6, 2006

The Washington Post: February 10, 2006

2.3 Information Repositories

Information on the MMHSRP and the EIS was available at a public library in each of the scoping meeting locations. Information was also available on the MMHSRP website. Information included the interim draft of the Best Practices and Policies Manual; the NOI; and handouts summarizing the MMHSRP, the EIS Process, and the Proposed Action and Alternatives.

2.4 Public Scoping Meetings

Eight public scoping meetings were held in January and February of 2006. Meeting locations were chosen in each of the six NMFS regions: Alaska, Northeast, Northwest, Southeast, Southwest (two meetings), and the Pacific Islands. A meeting was also held at the National Oceanic and Atmospheric Administration (NOAA) Headquarters in Silver Spring, Maryland. Table 1 lists the meeting locations, date, time, number of attendees, and the number of oral comments received. The number of attendees is an approximation, as not all attendees signed in at the meeting. The number of attendees also includes the NMFS regional stranding coordinators, when applicable.

At the entrance to each meeting, attendees were encouraged to sign the registration sheet. Attendees could sign up to present oral comments or to be placed on the EIS mailing list. Written comment forms, the NOI, and handouts with information on the EIS and MMHSRP were also available at the entrance (see Appendix B).

The meetings consisted of a poster session, a formal presentation by NMFS personnel, an oral comment period, and an informal question and answer session. The poster session allowed the public to ask NMFS personnel questions before the meeting. The formal presentation provided the audience with information on NEPA, the EIS process, the MMHSRP, and the alternatives under consideration. The oral comment period provided attendees the opportunity to make a formal statement. The informal question and answer period allowed attendees to ask questions about information provided

in the presentation. Each meeting was captured by a court reporter for an accurate public record (the informal question and answer session was not recorded). Official transcripts from each meeting are in Appendix C. Written comments were also accepted at the meeting. Attendees were informed that NMFS would accept written comments until February 28, 2006.

Table 1. Public Scoping Meeting Information

Location	Date/Time	Number of Attendees	Number of Oral Comments
Santa Barbara, CA Santa Barbara Natural History Museum	January 24, 2006 7:00-10:00 pm	6	1
San Francisco, CA Bay Conservation and Development Commission	January 25, 2006 2:00-5:00 pm	12	2
Honolulu, HI Hawaiian Islands Humpback Whale National Marine Sanctuary	January 27, 2006 3:00-6:00 pm	7	0
Seattle, WA NMFS Northwest Regional Office	January 30, 2006 2:00-5:00 pm	15	2
Anchorage, AK USFWS Building	February 1, 2006 2:00-5:00 pm	12	0
St. Petersburg, FL NMFS Southeast Regional Office	February 7, 2006 5:00-8:00 pm	20	1
Boston, MA New England Aquarium	February 13, 2006 5:00-8:00 pm	25	5
Silver Spring, MD Silver Spring Metro Center, Building 4, Science Center	February 17, 2006 2:00-5:00 pm	17	2

3. Scoping Comments

During the scoping period (December 28, 2005 to February 28, 2006) 35 comments were collected regarding the EIS during public meetings and through e-mail, fax, and mail (Appendix D). Comments addressed two specific areas: the EIS and the interim Policies and Best Practices documents.

3.1 EIS Comments

The following is a summary of the types of comments received on the EIS during the scoping process:

Alternatives

General

- Support for the MMHSRP's Proposed Actions.
- The No Action, Status Quo, and the activity curtailed immediately alternatives are not reasonable alternatives.
- All stranded marine mammals should be treated equally.
- Information gained from one species may be applied to another species.
- Some prioritizing process is needed, due to limited funding.
- Priority for response (in Alaska) should be based upon factors such as knowledge of the species and if the species is involved in a fishery interaction or human consumption.
- The mandate of the MMPA to protect and conserve marine mammals does not discriminate or distinguish among species.
- Support for the current level of effort under the MMHSRP activities.
- Status quo alternative does not give enough flexibility to conduct research on stranded animals.

Response Alternatives

- Support for the alternative to revise and implement stranding agreement (SA) criteria.
- There should not be different standards of stranding response for different species or regions, regardless of status.
- Standards and levels of responses should be the same regardless of species with the
 exception that endangered and threatened should receive priority in the face of conflicts
 of space or commitment.
- For initial animal response, the "Response to some animals required, others optional" alternative is preferred, but suggest re-wording the alternative and a different required/optional breakdown under the alternative.

Carcass Disposal/Euthanasia Alternatives

- Support for the alternative of transporting chemically euthanized animals off-site (other animals are left, buried, or transported as feasible).
- Need to be treated as two separate activities, as disposal of non-euthanized carcasses is also an issue.
- None of the proposed alternatives are optimal, but removal of chemically euthanized animals is the best.

- Unclear whether the "All animals buried on site" and "All animals transported off-site for disposal" alternatives refer to all carcasses or only those that have been chemically euthanized. Stranding members cannot be responsible for either burial or off-site transport of all marine mammal carcasses (without further funding).
- Euthanasia guidelines are needed for large animals and endangered animals.

Rehabilitation Alternatives

- We do not agree with any of the alternatives as written.
- Rehabilitation should be a part of any effective environmental program for the protection and conservation of marine mammals.
- Support for the alternative to modify and implement the rehabilitation facility guidelines.
- Rehabilitation efforts for different populations and/or species might be prioritized based
 on their status. Resources for rehabilitation should be weighted towards species that are
 known to be below the optimal sustainable population (OSP) or towards species for
 which there is insufficient data to accurately assess the population size. Species at or
 above the OSP should receive lower priority, allowing stranding network members to
 choose, based on availability, whether or not they rehabilitate these animals.
- Unwise to stop requiring rehabilitation of more common species as emerging diseases, harmful algal blooms, and other unusual events are more likely to be detected in these species.

Release of Rehabilitated Animals Alternatives

- Support for the alternative to modify and implement the release criteria.
- Agree with "All animals released" alternative if release criteria are adopted as is or with minimal changes. However, there may be exceptions when a rehabilitated animal is not authorized for release to ensure protection of the environment.

Disentanglement Alternatives

• Support for the alternative to implement the disentanglement guidelines and training requirements for network participants.

Biomonitoring and Research Activities Alternatives

• Support for the alternative to issue a new permit with current and new (foreseeable) projects.

MMHSRP Activities

- Support for the current activities under the MMHSRP.
- Support for the John H. Prescott Marine Mammal Rescue Assistance Grant Program.
- More collaboration is needed between researchers and those working with stranded animals.
- Database of stranding response personnel and their experience would be valuable.
- MMHSRP should focus on the protection of wild populations and not on the recovery of single live animals that strand.
- Suggest the establishment of a central MMHSRP diagnostic laboratory and sample bank to alleviate costs to individual centers and provide central data bank for research.
- Recommend establishing two disentanglement training facilities (one in Provincetown, Massachusetts and one on the West Coast) that are accredited to teach the protocols of the disentanglement network.
- Support for a National Disentanglement Coordinator.
- Need for more trained disentanglement responders with proper gear.
- Photo documentation of all strandings should be encouraged and guidelines should be established for photo and video documentation to facilitate future analysis.
- Responders collecting Level A stranding data should be properly trained in the collection of the data, the importance of the data, and how it will be used by investigators.
- Level A data forms should incorporate morphological data. May be appropriate to have different forms for cetaceans and pinnipeds.
- Training for response to unusual mortality events (UMEs) needs to be offered to all network participants. Network participants should be kept apprised of UMEs in their region and nationwide.

Biological Resources

- The potential for unintended effects from release of rehabilitated animals that can impact wild populations should be considered.
- Personnel should be trained in animal transport mechanisms to reduce possible animal injuries.
- Toxicity of chemically euthanized carcasses left on beaches may impact scavengers.

Coastal Zone Management

- Personnel need to know the rules/policies for responding on private land, Federal land, etc.
- A consistency determination must be made for federal activities affecting Virginia's coastal resources or uses.

Human Health and Safety

- Personnel should be trained in physical environment they will be working in and informed about the risk of injuries.
- Euthanasia solution can be dangerous to personnel. Need to find less toxic solution to use.
- Without the MMHSRP, the general public would likely take matters into their own hands in regards to stranded animals. Human health and safety would be at a grave risk without the MMHSRP.

Public Outreach and Education

- Public education about stranded animals is not well supported in present national priorities. This would help reduce the interaction between humans and stranded animals.
- Funding should be available to stranding network participants to have an educational program.

Treaty Rights

- The Makah Tribe has the right to stranded animals within their reservation boundaries and their Usual and Accustomed areas.
- Scientific practices and tribal cultural activities on stranded animals can occur at the same time.

3.2 Interim Policies and Best Practices Comments

The following is a summary of the types of comments received on the interim Policies and Best Practices documents during the scoping process:

General

- Support for national standards and guidelines for the MMHSRP.
- Support for issuance of policies and best practices if they are flexible to account for species differences and the pressures and conflicts unique to each region.

- Policies and practices only address release.
- Suggest establishing public viewing guidelines that protect animals and visitors.
- The premier criteria for standards should be the health and welfare of wild populations.
- Policies seem redundant to requirements instituted by the US Department of Agriculture for display of marine mammals and Institutional Animal Care and Use Committees requirements. These references could be directly cited to stress where NMFS policies may differ or compliment the requirements.
- It is unclear how the documents work together and the legal status of the documents is unclear.
- How will NMFS enforce these policies?
- Documents must available to stranding network participants prior to signing SAs.
- If stranding network participants will be held to strict reporting time frames, NMFS' should agree to do the same.
- Needs to be a balance so that participating in the stranding program is not overly burdensome to institutions. The guidelines being reviewed as part of the EIS process fail to achieve a good balance.

Interim SA Template

- Agree with conditions described in the template.
- Concern with Section C, Participant Responsibilities that states that the Participants shall bear any and all expenses they incur from activities under the SA. Alaska stranding network participants have been provided funding from the NMFS regional office. This practice should continue and Alaska should not be aligned with logistics available in other regions.
- If the SA is terminated, is there a length of time before the entity can reapply?

Interim Minimum Eligibility Criteria for an SA

- It is important to recognize the different roles required for response, rehabilitation, and release activities.
- Consideration of requiring letters of recommendation for new and renewing SA applicants.
- The proposed qualifications should be implemented as written.
- There should be an appeals procedure for those entities denied an SA.

Interim Rehabilitation Facility Standards

- Rehabilitation Facility Standards should be minimum standards.
- Providing a designated quarantine building is not feasible.
- Cost of administering bimonthly diagnostic tests on animals is financially prohibitive and staff is not available to administer tests.
- Standards are standards, the minimal should be removed.

Interim Standards for the Release of Rehabilitated Marine Mammals

- Standards do not address immediate release from the beach, or relocation and release without entering a rehabilitation facility.
- More emphasis should be placed on post-release monitoring.
- Standards are acceptable as written.

Interim Disentanglement Guidelines

- Support for national disentanglement protocols with respect to safety, documentation, reporting, and operations. Some protocols would need to be flexible to tailor them to specific circumstances and variable conditions.
- National standards for the disentanglement network should require that participation and advancement at all levels is founded on experience and training.
- Standards are acceptable as written.
- The Provincetown Center for Coastal Studies gear and techniques are not necessarily applicable in all regions.
- Clarify why NMFS is liable for injuries or fatalities during disentanglement.
- Needs to be a process in place for organizational growth and training opportunities need to be offered on a regular basis.
- Divers should be seriously considered in the official protocol for the disentanglement network. The protocol should limit diving to disentangle a whale only to those personnel who are trained and certified divers.

4. Conclusion

NMFS has completed the formal public scoping process for the MMHSRP EIS. The agency will consider the comments received, individually and cumulatively, and will address those comments in the EIS, to the extent required. Comments received on the interim Policies and Best Practices documents will be reviewed and considered during the revision process. Scoping is an iterative

process and NMFS will continue to consider all relevant input received throughout the development of the EIS.

APPENDIX A

FEDERAL REGISTER NOTICE OF INTENT
DECEMBER 28, 2005

scope of this order. These include stainless steel strip in coils used in the production of textile cutting tools (e.g., carpet knives).⁵ This steel is similar to American Iron and Steel Institute (AISI) grade 420 but containing, by weight, 0.5 to 0.7 percent of molybdenum. The steel also contains, by weight, carbon of between 1.0 and 1.1 percent, sulfur of 0.020 percent or less, and includes between 0.20 and 0.30 percent copper and between 0.20 and 0.50 percent cobalt. This steel is sold under proprietary names such as "GIN4 Mo."6 The second excluded stainless steel strip in coils is similar to AISI 420-J2 and contains, by weight, carbon of between 0.62 and 0.70 percent, silicon of between 0.20 and 0.50 percent, manganese of between 0.45 and 0.80 percent, phosphorus of no more than 0.025 percent and sulfur of no more than 0.020 percent. This steel has a carbide density on average of 100 carbide particles per 100 square microns. An example of this product is "GIN5" steel. The third specialty steel has a chemical composition similar to AISI 420 F, with carbon of between 0.37 and 0.43 percent, molybdenum of between 1.15 and 1.35 percent, but lower manganese of between 0.20 and 0.80 percent, phosphorus of no more than 0.025 percent, silicon of between 0.20 and 0.50 percent, and sulfur of no more than 0.020 percent. This product is supplied with a hardness of more than Hv 500 guaranteed after customer processing, and is supplied as, for example, "GIN6."8

Rescission of Review

The applicable regulation, 19 CFR 351.213(d)(1), states that if a party that requested an administrative review withdraws the request within 90 days of the publication of the notice of the initiation of the requested review, the Secretary will rescind the review. It further states that the Secretary may extend this time limit if the Secretary finds it reasonable to do so. As noted above, three of the five petitioners that requested this review timely withdrew their request for review. On December 1, 2005, the Department informed counsel to petitioners that the instant review cannot be rescinded unless all five petitioners withdraw their request. See Memorandum to the File from Richard O. Weible, Office Director, Regarding

"Phone Conversation with David Hartquist," dated December 6, 2005. By December 6, 2005, one week after the 90-day deadline, all five petitioners (Allegheny Ludlum Corporation, North American Stainless, United Auto Workers Local 3303, Zanesville Armco Independent Organization, Inc., and the United Steelworkers), withdrew their request for review.

The Department finds it reasonable to extend the time limit by which a party may withdraw its request for review in the instant proceeding. The Department has not yet devoted considerable time and resources to this review, all five petitioners have withdrawn their request, and no other party requested the review. Therefore, we are rescinding this review of the antidumping duty order on SSSS in coils from Italy covering the period July 1, 2004, through June 30, 2005. The Department will issue appropriate assessment instructions directly to U.S. Customs and Border Protection within 15 days of publication of this notice.

Notification to Importers

This notice serves as a final reminder to importers of their responsibility under 19 CFR 351.402(f) to file a certificate regarding the reimbursement of antidumping duties prior to liquidation of the relevant entries during this review period. Failure to comply with this requirement could result in the Secretary's assumption that reimbursement of antidumping duties occurred and subsequent assessment of double antidumping duties.

Notification of Administrative Protective Order

This notice also serves as a reminder to parties subject to administrative protective order (APO) of their responsibility concerning the return on destruction of proprietary information disclosed under APO in accordance with 19 CFR 351.305, which continues to govern business proprietary information in this segment of the proceeding. Timely written notification of the return/destruction of APO materials or conversation to judicial protective order is hereby requested. Failure to comply with the regulations and terms of an APO is a violation that is subject to sanction.

This notice is issued and published in accordance with sections 751 and 777(i) of the Act and 19 CFR 351.213(d)(4).

Dated: December 21, 2005.

Stephen J. Claeys,

Deputy Assistant Secretary for Import Administration.

[FR Doc. E5–7984 Filed 12–27–05; 8:45 am] BILLING CODE 3510–05–8

DEPARTMENT OF COMMERCE

National Oceanic and Atmospheric Administration

[I.D. 120805B]

Notice of Intent to Conduct Public Scoping Meetings and Prepare an Environmental Impact Statement on the Activities of the National Marine Mammal Health and Stranding Response Program

AGENCY: National Marine Fisheries Service (NMFS), National Oceanic and Atmospheric Administration (NOAA), Commerce.

ACTION: Notice of Intent to prepare environmental impact statement; request for comments.

SUMMARY: The National Marine Fisheries Service (NMFS) announces its intent to prepare an Environmental Impact Statement (EIS) to analyze the environmental impacts of the national administration of the Marine Mammal Health and Stranding Response Program (MMHSRP).

Publication of this notice begins the official scoping process that will help identify alternatives and determine the scope of environmental issues to be addressed in the EIS. This notice requests public participation in the scoping process, provides information on how to participate, and identifies a set of preliminary alternatives to serve as a starting point for discussions.

ADDRESSES: See SUPPLEMENTARY INFORMATION for specific dates, times, and locations of public scoping meetings for this issue.

FOR FURTHER INFORMATION CONTACT: All comments, written statements and questions regarding the scoping process, NEPA process, and preparation of the EIS must be postmarked by February 28, 2006, and should be mailed to: P. Michael Payne, Chief, Marine Mammal and Sea Turtle Division, Office of Protected Resources, National Marine Fisheries Service, 1315 East-West Highway, Room 13635, Silver Spring, MD 20910–3226, Fax: 301–427–2584 ATTN: MMHSRP EIS or e-mail at mmhsrpeis.comments@noaa.gov with the subject line MMHSRP EIS.

SUPPLEMENTARY INFORMATION:

⁵This list of uses is illustrative and provided for descriptive purposes only.

⁶ ''GÎN4 Mo'' is the proprietary grade of Hitachi Metals America, Ltd.

^{7&}quot;GIN5" is the proprietary grade of Hitachi Metals America, Ltd.

⁸ "GIN6" is the proprietary grade of Hitachi Metals America, Ltd.

Background

NMFS proposes to continue to coordinate and operate the National Marine Mammal Health and Stranding Response Program (MMHSRP) for response to stranded marine mammals and research into questions related to marine mammal health, including causes and trends in marine mammal health and the causes of strandings, pursuant to Title IV of the Marine Mammal Protection Act (MMPA; 16 U.S.C. 1421). Title IV of the MMPA established the MMHSRP under NMFS. The mandated goals and purposes for the program are to: (1) facilitate the collection and dissemination of reference data on the health of marine mammals and health trends of marine mammal populations in the wild; (2) correlate the health of marine mammals and marine mammal populations, in the wild, with available data on physical, chemical, and biological environmental parameters; and (3) coordinate effective responses to unusual mortality events by establishing a process in the Department of Commerce in accordance with section 404.

To meet the goals of the MMPA, the MMHSRP carries out several important activities, including the National Marine Mammal Stranding Network, the John H. Prescott Marine Mammal Rescue Assistance Grant Program, the Marine Mammal Disentanglement Program, the Marine Mammal Unusual Mortality **Event and Emergency Response** Program, the Marine Mammal Biomonitoring Program, the Marine Mammal Tissue and Serum Bank Program, the Marine Mammal Analytical Quality Assurance Program, the MMHSRP Information Management Program, and the facilitation of several regional health assessment programs on wild marine mammals.

A marine mammal is defined as "stranded" under the MMPA if it is dead and on the beach or shore or floating in waters under US jurisdiction, or alive and on the beach and unable to return to the water, in need of medical assistance, or out of its natural habitat and unable to return to its natural habitat without assistance. NMFS is currently developing and plans to issue national protocols that will help standardize the stranding network across the country while maintaining regional flexibility. These protocols are proposed to be issued in one consolidated manual, titled Policies and Best Practices for Marine Mammal Stranding Response, Rehabilitation and Release (Policies and Practices). This document is currently released on an interim basis, and will be available on

our website after January 9, 2006, at: http://www.nmfs.noaa.gov/pr/health/for reference and review. The future development of these policies may involve issuance of regulations, but none are currently proposed.

Individuals, groups and organizations throughout the country have been responding to stranded marine mammals for decades. After the passage of Title IV, NMFS codified the roles and responsibilities of participant organizations in the National Marine Mammal Stranding Network through a Letter of Agreement (LOA) or Stranding Agreement (SA), issued under MMPA section 112(c). By issuing SAs, NMFS allows stranding network response organizations, acting as 'agents' of the government, an exemption to the prohibition on "takes" of marine mammals established under the MMPA. Federal, state and local government officials already have an exemption to the take prohibition under section 109(h) of the MMPA, which allows the taking of marine mammals (not listed as threatened or endangered) during the course of official duties, provided such taking is for the protection or welfare of the mammal, for public health, or for the nonlethal removal of nuisance animals. SAs (as conceived) extend the same exemption to organizations and individuals that are outside of the government.

Stranding Agreements are issued by NMFS Regional Administrators, and in the past a high level of variability has occurred between regions. A standardized national template for the format of the SA has been developed, including sections that may be customized by each region in order to maintain flexibility. This SA template has been subject to public comment on several occasions after publication on NMFS' public website and distribution to interested parties (most recently on Nov. 8, 2004). NMFS has also developed a list of minimum criteria for organizations wishing to obtain a SA and participate in the stranding network, and these have also been distributed for public comment. These criteria differ based on the level of involvement of the participant (response only; response and transport; rehabilitation, etc.). Substantive comments received on these documents have been either incorporated or responded to, if the authors chose not to incorporate them. The LOA Template and Minimum Eligibility Criteria are the first two elements of the "Policies and Practices" manual.

While the MMPA provides an exception to the take prohibition for the health and welfare of stranded marine

mammals, no similar exemption is contained in the Endangered Species Act (ESA). Not all, but many, species of marine mammals are listed as threatened or endangered under the ESA, and are therefore protected by both laws. Therefore, the MMHSRP has obtained a permit from the Permits, Conservation and Education Division of the NMFS Office of Protected Resources, issued under the MMPA and section 10(a)(1)(A) of the ESA, to provide the necessary exemption to the take prohibition where the stranded animal in question is listed under the ESA, or when response to a stranded animal would or could incidentally harass a listed species. The permit covers stranding and emergency response activities, including for example, disentanglement, hazing, close approaches, and humane euthanasia. Captures of wild (presumably healthy) animals are also permitted to conduct health assessment studies, where such activities are part of an investigation into a morbidity or mortality issue in the wild population, but this is a rare occurrence (not routine procedure). Stranding network responders are listed as co-investigators under this permit. The permit also authorizes a variety of research projects utilizing stranded animals, tissue samples, and marine mammal parts for investigations into die-offs and other questions regarding marine mammal health and stranding. The current permit issued to the MMHSRP will expire on June 30, 2007, and a NEPA analysis of the activities covered under the permit must be completed prior to the issuance of a new permit. This EIS will serve as the NEPA analysis of these permitted activities.

Marine mammals that are undergoing rehabilitation, and the facilities that are conducting rehabilitation activities, are not subject to inspection or review by the Animal and Plant Health Inspection Service (APHIS) under the United States Department of Agriculture, provided that they are not also a public display facility (separate from their rehabilitation activities) or a research facility. These facilities are therefore not subject to APHIS minimum requirements for facilities, husbandry, or veterinary standards. NMFS has developed minimum standards for marine mammal rehabilitation facilities that will be required of all facilities operating under a SA with NMFS, and the interim rehabilitation facility standards document is the third element of the Policies and Practices manual.

Section 402 (a) of the MMPA charges NMFS with providing "guidance for determining at what point a rehabilitated marine mammal is releasable to the wild." Interim standards for release of rehabilitated marine mammals have been developed by NMFS and the US Fish and Wildlife Service in consultation with marine mammal experts through review and public comments, including publication in the **Federal Register** on April 8, 1998 (63 FR 17156). Three panels of experts were also assembled in 2001 to provide individual recommendations, which have been incorporated into the current interim document. These guidelines provide an evaluative process for the veterinarians and animal husbandry staff at rehabilitation facilities to use in determining if a stranded marine mammal is suitable for release to the wild, and under what conditions such a release should occur. The interim standards are provided in the Policies and Practices manual.

Purpose and Scope of the Action

NMFS will prepare an EIS to evaluate the cumulative impacts of the activities of the MMHSRP, including the issuance of a final Policies and Procedures manual and a new MMPA/ESA permit for the program. This EIS will assess the likely environmental effects of marine mammal health and stranding response under a range of alternatives characterized by different methods, mitigation measures, and level of response. In addition, the EIS will identify potentially significant direct, indirect, and cumulative impacts on geology and soils, air quality, water quality, other fish and wildlife species and their habitat, vegetation, socioeconomics and tourism, treaty rights and Federal trust responsibilities, environmental justice, cultural resources, noise, aesthetics, transportation, public services, and human health and safety, and other environmental issues that could occur with the implementation of the proposed action. For all potentially significant impacts, the EIS will identify avoidance, minimization and mitigation measures to reduce these impacts, where feasible, to a level below significance.

Major environmental concerns that will be addressed in the EIS include: NMFS' information needs for the conservation of marine mammals; the types and levels of stranding response and rehabilitation activities, including level of effort; and the cumulative impacts of MMHSRP activities on marine mammals and the environment. Comments and suggestions are invited from all interested parties to ensure that the full range of issues related to the MMHSRP and its activities are identified. NMFS is therefore seeking

public comments especially in the following areas:

(1) Types of activities. What sort of activities in response to stranded marine mammals or outbreaks of disease in marine mammals should be conducted on a national level? Are there critical research needs that may be met by stranding investigations, rehabilitation, biomonitoring, disentanglement, and other health-related research activities? If so, are these needs currently being met? If there are additional needs, what are they, how are they likely to benefit the marine mammal species, and how should they best be met?

(2) Level of response effort. For example, should there be different standards or levels of effort for different species or groups of species (i.e. pinnipeds vs. cetaceans; threatened or endangered species vs. increasing populations, etc.)? How should NMFS set these standards or limits?

(3) Organization and qualifications. How should the national stranding network be organized at the local, state, regional, eco-system, and national levels? How should health assessment research be coordinated or organized nationally? What should the minimum qualifications of an individual or organization be prior to becoming an SA holder or researcher (utilizing samples from stranded animals) to ensure that animals are treated successfully, humanely, and with the minimum of adverse impacts?

(4) Effects of activities. NMFS will be assessing possible effects of the activities conducted by, for, and under the authorization of the MMHSRP using all appropriate available information. Anyone having relevant information they believe NMFS should consider in its analysis should provide a complete citation or reference for retrieving the information. We seek public input on the scope of the required NEPA analysis, including th range of reasonable alternatives; associated impacts of any alternatives on the human environment, including geology and soils, air quality, water quality, other fish and wildlife species and their habitat, vegetation, socioeconomics and tourism, treaty rights and Federal trust responsibilities, environmental justice, cultural resources, noise, aesthetics, transportation, public services, and human health and safety, and suitable mitigation measures. We ask that comments be as specific as possible.

Alternatives

NMFS has identified several preliminary alternatives for public comment during the scoping period and encourage information on additional

alternatives to consider. Alternative 1, the Proposed Action Alternative, would result in the publication of the Practices and Protocols Handbook and the establishment of required minimum standards for the national marine mammal stranding and disentanglement networks. The MMHSRP permit would also be issued under this alternative to permit response activities for endangered species, disentanglement activities, biomonitoring projects, other research projects conducted by or in cooperation with the program, and import and export of tissue and other diagnostic or research samples.

Alternative 2, the No Action
Alternative, would continue the
activities of the national stranding and
disentanglement networks without
issuance of the Policies and Practices.
No new or renewal Stranding
Agreements would be issued or
extended, and the MMHSRP would not
apply for or receive a new permit. As
Stranding Agreements with
organizations expired, the network
would cease to function. The No Action
Alternative is required to be included
for consideration by CEQ regulations.

Alternative 3 is considered the Status Quo alternative and would allow for the continuation of the stranding and disentanglement networks currently in place in the country, and the Policies and Practices documents would not be issued. However, under the Status Quo alternative, Stranding Agreements could be renewed or extended (though not modified), such that the current level of response would continue. No new SAs would be issued to facilities that are not currently part of the national stranding network. This would preclude adaptive changes in the stranding network as organizations change priorities and wish to leave the network, or as new facilities are created and wish to become involved. The MMHSRP permit could be renewed or reissued as written, with no modifications. There could be no adaptive changes to the research protocols as new issues were raised or advances made in technology.

Other alternatives considered by NMFS may be eliminated from detailed study because they would limit or prohibit activities necessary for the conservation of the species by NMFS. The other alternatives that have been considered but may be eliminated from further study are: (1) An alternative that allows for biomonitoring activities only (tissue sampling and study of animals caught during targeted health assessment projects, subsistence hunts, and as incidental bycatch in fishery activities only); (2) an alternative that allows for a stranding response only (no

rehabilitation activities; response to live animals would be limited to euthanasia or release; no disentanglement or health assessment activities;); (3) an alternative that allows for response and rehabilitation for cetaceans only; and (4) an alternative that allows for response and rehabilitation for ESA-listed marine mammals only. The elimination of any of these activities would impede data collection regarding strandings and the health of marine mammals that is necessary for NMFS conservation and recovery efforts for many species.

In addition to the alternatives listed above, NMFS will also utilize the scoping process to identify other alternatives for consideration. It should be noted that although several of the listed alternatives would not allow for the mandated activities listed in the MMPA, under 40 CFR 1506.2(d), reasonable alternatives cannot be excluded strictly because they are inconsistent with Federal or state laws, but must still be evaluated in the EIS.

For additional information about the MMHSRP, the national stranding network, and related information, please visit our website at http://www.nmfs.noaa.gov/pr/health/.

Public Involvement and Scoping Meetings Agenda

Public scoping meetings will be held at the following dates, times, and locations:

- 1. Tuesday, January 24, 2006, 7 10 p.m., Santa Barbara Natural History Museum, 2559 Puesta del Sol, Santa Barbara, CA;
- 2. Wednesday, January 25, 2006, 2 5 p.m.; Bay Conservation and Development Commission, 50 California Street, Suite 2600, San Francisco, CA;
- 3. Friday, January 27, 2006, 3 6 p.m., Hawaiian Islands Humpback Whale National Marine Sanctuary O'ahu Office, 6600 Kalaniana'ole Highway, Honolulu, HI;
- 4. Monday, January 30, 2006, 2 5 p.m., NMFS Northwest Regional Office, Building 9, 7600 Sand Point Way NE, Seattle, WA;
- 5. Wednesday, February 1, 2006, 2 5 p.m., U.S. Fish and Wildlife Service, 1011 East Tudor Road, Anchorage, AK;
- 6. Tuesday, February 7, 2006, 5 8 p.m., NMFS Southeast Regional Office, 263 13th Avenue, South, St. Petersburg, FI
- 7. Monday, February 13, 2006, 5 8 p.m., New England Aquarium, Conference Center, Central Wharf, Boston, MA;
- 8. Friday, February 17, 2006, 2 5 p.m., Silver Spring Metro Center, Building 4, Science Center, 1301 East-West Highway, Silver Spring, MD.

Comments will be accepted at these meetings as well as during the scoping period, and can be mailed to NMFS by February 28, 2006 (see FOR FURTHER INFORMATION CONTACT).

We will consider all comments received during the comment period. All hardcopy submissions must be unbound, on paper no larger than 8 1/2 by 11 inches (216 by 279 mm), and suitable for copying and electronic scanning. We request that you include in your comments:

(1) Your name and address;

- (2) Whether or not you would like to receive a copy of the Draft EIS (please specify electronic or paper format of the Draft EIS); and
- (3) Any background documents to support your comments as you feel necessary.

All comments and material received, including names and addresses, will become part of the administrative record and may be released to the public.

Special Accommodations

These meetings are accessible to people with disabilities. Requests for sign language interpretation or other auxiliary aids should be directed to Sarah Howlett or Sarah Wilkin, 301–713–2322 (voice) or 301–427–2522 (fax), at least 5 days before the scheduled meeting date.

P. Michael Payne,

Chief, Marine Mammal and Sea Turtle Division, Office of Protected Resources, National Marine Fisheries Service.

[FR Doc. E5–7990 Filed 12–27–05; 8:45 am] **BILLING CODE 3510–22–S**

DEPARTMENT OF COMMERCE

National Oceanic and Atmospheric Administration

[I.D. 122005C]

Notice of Intent to Prepare an Environmental Impact Statement on Impacts of Research on Steller Sea Lions and Northern Fur Seals Throughout Their Range in the United States

AGENCY: National Marine Fisheries Service (NMFS), National Oceanic and Atmospheric Administration (NOAA), Commerce.

ACTION: Notice of Intent to prepare environmental impact statement.

SUMMARY: The National Marine Fisheries Service (NMFS) announces its intent to prepare an Environmental Impact Statement (EIS) to analyze the environmental impacts of administering grants and issuing permits associated

with research on endangered and threatened Steller sea lions (Eumetopias jubatus) and depleted northern fur seals (Callorhinus ursinus). Publication of this notice begins the official scoping process that will help identify alternatives and determine the scope of environmental issues to be addressed in the EIS. This notice requests public participation in the scoping process and provides information on how to participate.

The purpose of conducting research on threatened and endangered Steller sea lions is to promote the recovery of the species' populations such that the protections of the Endangered Species Act (ESA; 16 U.S.C. 1531 et seq.) are no longer needed. Consistent with the purpose of the Marine Mammal Protection Act (MMPA; 16 U.S.C. 1361 et seq.), the purpose of conducting research on northern fur seals is to contribute to the basic knowledge of marine mammal biology or ecology and to identify, evaluate, or resolve conservation problems for this depleted species.

Research on Steller sea lions and northern fur seals considered in this EIS is funded and permitted by NMFS, which are both federal actions requiring National Environmental Policy Act (NEPA; 42 U.S.C. 4321 et seq.) compliance. The need for these actions is to facilitate research to: (1) Prevent harm and avoid jeopardy or disadvantage to the species; (2) promote recovery; (3) identify factors limiting the population; (4) identify reasonable actions to minimize impacts of humaninduced activities; (5) implement conservation and management measures; and (6) make data and results available in a timely manner for management of the species. As part of this action, NMFS is developing measures that will improve efficiency and avoid unnecessary redundancy in Steller sea lion and northern fur seal research, utilize best management practices, facilitate adaptive management, and standardize research protocols.

ADDRESSES: See **SUPPLEMENTARY INFORMATION** for specific dates, times, and locations of public scoping meetings for this issue.

FOR FURTHER INFORMATION CONTACT:

Written statements and questions regarding the scoping process must be postmarked by February 13, 2006, and should be mailed to: Steve Leathery, Chief, Permits, Conservation and Education Division, Office of Protected Resources, National Marine Fisheries Service, 1315 East-West Highway, Room 13705, Silver Spring, MD 20910–3226,

APPENDIX B

INFORMATIONAL FACT SHEETS FROM PUBLIC SCOPING MEETINGS

• NEPA/EIS FACT SHEET •

The Env<mark>ironmental Impact Statem</mark>ent (EIS) will be prepared in accordance with the National Environmental Policy Act (NEPA) of 1969.

What is NEPA?

The purposes of NEPA are to:

- Encourage harmony between man and the environment;
- Promote efforts to prevent or eliminate environmental damage; and
- Enrich man's understanding of important ecological systems and natural resources.

NEPA requires that the National Marine Fisheries Service (NMFS):

- Consider the potential consequences of its decisions (major federal actions) on the human environment before deciding to proceed; and
- Provide opportunities for public involvement, which include: participating in scoping, reviewing the Draft and Final EIS, and attending public meetings.

NEPA does not dictate the decision to be made by NMFS, but informs the decision-making process.

What is an EIS?

An EIS evaluates the actions that a federal agency plans to undertake with respect to the potential impacts of these actions on the human environment. The purpose of this EIS is to objectively analyze and evaluate the potential impacts on environmental resources from activities conducted under the Marine Mammal Health and Stranding Response Program (MMHSRP).

The EIS will include descriptions of the:

- Proposed Action
- Purpose and need for the Proposed Action
- Alternatives to the Proposed Action
- Affected environment
- Environmental consequences of the Proposed Action and alternatives
- Required mitigation or recommended best management practices (BMPs)

What environmental resources are normally considered during an EIS?

- Fish and Wildlife
 - Protected Species
 - > Threatened and Endangered Species
 - > Marine Mammals
 - > Migratory Birds
 - Non-protected Species
- Protected and Sensitive Habitats
- National Marine Sanctuaries
- Essential Fish Habitat
- Designated Critical Habitat
- Vegetation
- Coastal Zone Management
- Geology and Soils

- Air Quality
- Water Quality
- Noise
- Aesthetics
- Human Health and Safety
- Socioeconomics and Tourism
- Public Services
- Cultural Resources
- Environmental Justice
- Treaty Rights
- Federal Trust Responsibilities
- Cumulative Impacts



The EIS Process

Opportunities for Public Involvement

Notice of Intent (NOI) to Prepare EIS **Published**

Public Outreach/Scoping

Refine Proposed Action Preparation of Draft EIS

Notice of Availability of Draft EIS Published in Federal Register

Public Information Meetings and Comment Period

Preparation of Final EIS

Notice of Availability of Final EIS Published in Federal Register

30-Day Waiting Period

Record of Decision



Photo by Provincetown Center for Coastal Studie.



PUBLIC INPUT

NMFS needs your participation in scoping for the EIS.

What is Scoping?

Scoping is defined as an "early and open process for determining the scope of issues to be addressed and for identifying the significant issues related to a proposed action." NEPA requires that NMFS include scoping as part of the EIS process. For our scoping, we have chosen a combination of public meetings around the country and repositories of the information both virtual (on our website) and real (in a library in each city where a scoping meeting is held),



Your involvement and input are essential to the EIS process. Many opportunities exist to be involved in the EIS on the activites of the National Marine Mammal Health and Stranding Response Program (MMHSRP):

- Participate in a scoping meeting
- Identify specific issues
- Submit comments
- Sign up for the mailing list
- Review and comment on the Draft EIS
- Participate in a public hearing
- Review the Final EIS

Photo by NMFS NWR

NMFS is seeking public comments on all issues relating to the MMHSRP, including the following specific questions:

- What sort of activities should be conducted on a local, regional and national level in response to stranded, entangled, sick, injured, and other marine mammals in distress?
- Are there critical research or management needs that may be met by stranding investigations, rehabilitation, disentanglement or health-related research and biomonitoring activities? Are these needs currently being met? If not, what are they, how are they likely to benefit the marine mammal species, and what should be done to meet them?
- Should there be different standards or levels of MMHSRP effort for different species or groups of species (i.e. pinnipeds vs. cetaceans; threatened or endangered species vs. increasing populations, etc.)? If so, how should NMFS set these standards or priorities?
- Is the current organization of the national stranding and health assessment networks at the local, state, regional, ecosystem, and national levels adequate to meet the necessary management and research needs for conservation? If not, what changes should be implemented to make the organization more effective?
- What should be the minimum qualifications of an individual or organization prior to becoming a Stranding Agreement holder to ensure that animals are treated appropriately, humanely, and with the minimum of adverse impacts?
- · Are public and animal health and safety needs adequately addressed in the current organization and operations of the MMHSRP?
- Are there any other relevant issues or data NMFS should consider in its analysis of activities conducted by, for, and under the authorization of the MMHSRP? If so, please provide if or a reference for it.





Information Repository Sites:

Santa Barbara Public Library	San Francisco Public Library
40 East Anapamu Street	100 Larkin Street
Santa Barbara, CA 93101	San Francisco, CA 94102
Hawaii State Library	Seattle Public Library
478 South King Street	1000 4th Avenue
Honolulu, HI 96813	Seattle, WA 98104
Z.J. Loussac Public Library	St. Petersburg Public Library
3600 Denali Street	3745 9th Avenue North
Anchorage, AK 99503	St. Petersburg, FL 33713
Boston Public Library 700 Boylston Street Boston, MA 02116	NOAA Central Library 1315 East-West Highway 2nd Floor, SSMC3 Silver Spring, MD 20910

Contacts:

Sarah Howlett or Sarah Wilkin Marine Mammal and Sea Turtle Division Office of Protected Resources NMFS 1315 East-West Highway Silver Spring, MD 20910-3226 Phone: 301-713-2322

Address your comments by February 28, 2006 to:

P. Michael Pavne, Chief Marine Mammal and Sea Turtle Division NMFS 1315 East-West Highway Silver Spring, MD 20910-3226 mmhsrpeis.comments@noaa.gov Fax: 301-427-2584

For More Information: http://www.nmfs.noaa.gov/pr/health/els.htm

Scoping Meeting Dates and Locations:			
PLACE	DATE		
Santa Barbara, CA Natural History Museum 2559 Puesta del Sol	Tuesday January 24, 2006 7:00 to 10:00 pm		
San Francisco, CA Bay Conservation and Development Commission 50 California Street, Suite 2600	Wednesday January 25, 2006 2:00 to 5:00 pm		
Honolulu, HI Hawaiian Islands Humpback Whale National Marine Sanctuary O`ahu Office 6600 Kalaniana`ole Highway	Friday January 27, 2006 3:00 to 6:00 pm		
Seattle, WA NMFS Northwest Regional Office Building 9 7600 Sand Point Way NE	Monday January 30, 2006 2:00 to 5:00 pm		
Anchorage, AK U.S. Fish and Wildlife Service 1011 East Tudor Road	Wednesday February 1, 2006 2:00 to 5:00 pm		
St. Petersburg, FL NMFS Southeast Regional Office 263 13th Avenue, South	Tuesday February 7, 2006 5:00 to 8:00 pm		
Boston, MA New England Aquarium Conference Center Central Wharf	Monday February 13, 2006 5:00 to 8:00 pm		
Silver Spring, MD Silver Spring Metro Center, Building 4, Science Center 1301 East-West Highway	Friday February 17, 2006 2:00 to 5:00 pm		

MARINE MAMMAL HEALTH AND STRANDING RESPONSE PROGRAM

National Marine Mammal Stranding Network

The National Marine Mammal Stranding Network consists of volunteer stranding networks in all coastal states. These networks are authorized through Stranding Agreements with the National Marine Fisheries Service (NMFS) regional offices. Network member organizations respond to live and dead stranded marine mammals on the beach, take biological samples, transport animals, rehabilitate sick or injured marine mammals and potentially release them back to the wild. NMFS oversees, coordinates, and authorizes stranding network activities through one national and six regional stranding coordinators. NMFS also provides training to network members.

Marine Mammal Disentanglement Network



The Disentanglement Network is a partnership between NMFS, the Provincetown Center for Coastal Studies, the U.S. Coast Guard, State agencies, National Marine Sanctuaries, and other entities. The Network is responsible for monitoring and documenting whales that have become entangled in gear as well as conducting rescue operations. The network established protocols for all aspects of response, including animal care and assessment, vessel and aircraft support, and media and public information. Multiple levels of training are required for animal welfare and human safety.

John H. Prescott Marine Mammal Rescue Assistance Grant Program

The Prescott Grant Program provides grants to eligible stranding network participants and researchers for:

- Recovery and treatment of stranded marine mammals;
- Data collection from living or dead stranded marine mammals; and
- Facility upgrades, operation costs, and staffing needs directly related to the recovery and treatment of stranded marine mammals and collection of data from living or dead stranded marine mammals.

Since the inception of the program in 2001, over \$16,000,000 has been disbursed in 187 grant awards. There is an annual competitive program as well as funding made available throughout the year for emergency response.

Marine Mammal Unusual Mortality Event and Emergency Response Program

The Working Group on Marine Mammal Unusual Mortality Events made up of federal and nonfederal experts from a variety of biological and biomedical disciplines, including federal agency representatives, and two international participants from Canada and Mexico. The Working Group advises NMFS with regards to marine mammal Unusual Mortality Events (UMEs). The Program coordinates emergency response, investigations into causes of mortality and morbidity, evaluates the environmental factors associated with UMEs, provides training and resources as possible, and oversees the Marine Mammal Unusual Mortality Event Fund.



MMHSRP Information Management Program

The MMHSRP Information Management Program is responsible for the development and maintenance of a variety of databases, websites and other tools for disseminating information within the program, Network, and to the public. A major recent accomplishment was the rollout of a web-accessible national Level A database for reporting and sharing near-real time stranding data to all regions. The Marine Mammal Tissue Bank inventory will become webaccessible to the public in 2006. Data access policies are being developed to codify protocols for data accuracy, quality assurance, and public access to stranding network data.

Marine Mammal Health Biomonitoring, Research, Development and Banking Programs



The MMHSRP coordinates national biomonitoring, research and banking efforts to analyze the health and contaminant trends of wild marine mammal populations. The program collects information to determine anthropogenic impa<mark>cts on marine mammals, marin</mark>e food chains, and mari<mark>ne ecosys-</mark> tems. In addition, the program uses information to analyze the contribution of environmental parameters to wild marine mammal health trends. Finally, the program operates the National Marine Mammal Tissue Bank, a joint effort with the National Institute of Standards and Technology, as a long-term repository of samples for future retrospective evaluations.

PROPOSED ACTION & ALTERNATIVES

Proposed Action

- Policies and Best Practices for Marine Mammal Stranding Response, Rehabilitation and Release (Policies and Practices) Manual would be issued, establishing required minimum standards for the national marine mammal stranding and disentanglement networks.
- MMHSRP permit would be issued to permit response activities for endangered species, entanglement activities, biomonitioring projects, and import and export of marine mammal tissue samples.
- Stranding Agreements (formerly LOAs) would continue to be issued or renewed on a case-by-case basis as necessary.



Photo courtesy Gulfworld Marine Park

Purpose and Need

Purpose: NMFS proposes to continue to coordinate and operate the National Marine Mammal Health and Stranding Response Program (MMHSRP) for response to stranded marine mammals and research into questions related to marine mammal health, including causes and trends in marine mammal health and the causes of strandings, pursuant to Title IV of the Marine Mammal Protection Act (MMPA; 16 U.S.C. 1421).

Need: To operate the MMHSRP effectively and efficiently, making the best use of available limited resources; to collect the necessary data on marine mammal health and health trends to meet information needs for appropriate conservation and management; and to ensure that human and animal health and safety is always a high priority.

Alternatives

No Action Alternative:

- Allow continuation of stranding and disentanglement networks currently in place.
- Stranding Agreements (SAs) would not be renewed and new SAs would not be issued.
- Policies and Practices Manual would not be issued.
- MMHSRP would not apply for or receive a new permit.
- As SAs with organizations expired, the national stranding network would cease to function.

Status Quo Alternative:

- Allow continuation of stranding and disentanglement networks currently in place.
- SAs could be renewed or extended, but not modified (current level of response would continue).
- Policies and Practices Manual would not be issued.
- No new Stranding Agreements would be issued to facilities not currently part of the national stranding network.
- MMHSRP permit could be renewed or reissued with no modifications.

Alternatives Considered That May Be Eliminated From Further Study




Photo courtesy The Marine Mammal Center

Biomonitoring Activities Only:

 Tissue sampling and the study of the health of animals caught during targeted health assessment projects, as incidental bycatch in fishery activities, and during subsistence hunting only

Stranding Response Only:

- No rehabilitation activities- response to live animals would be limited to euthanasia or release.
- No disentanglement or health assessment activities.

Response and Rehabilitation for Cetaceans Only

No stranding response, rehabilitation, disentanglement, or health assessment activities would

be conducted for pinnipeds (seals and sea lions).

Response and Rehabilitation for Threatened and Endangered Marine Mammals Only

 No stranding response, rehabilitation, disentanglement, or health assessment activities would be conducted for marine mammals not listed as threatened or endangered under the Endangered Species Act.



The Marine Mammal Health and Stranding Response Program Scoping Report (March 2006), Appendix C- Public Comments, has been removed to reduce the size of the appendices. A summary of the comments can be found in the Scoping Report. The entire Scoping Report can be found at the following website: http://www.nmfs.noaa.gov/pr/pdfs/health/eis_appendix_d.pdf



APPENDIX E

BIOLOGICAL RESOURCES TABLES

Table E-1. Protected and Sensitive Habitats on the U.S. Atlantic Coast

Protected and Sensitive Habitat	Type	State/ Territory
Acadia National Park	NP	ME
Alligator River National Wildlife Refuge	NWR	NC
Anagansett National Wildlife Refuge	NWR	NY
Archie Carr National Wildlife Refuge	NWR	FL
Ashepoo Combahee Edisto Basin National Estuarine Research Reserve	NERR	SC
Assateague Island National Seashore	NS	MD-VA
Back Bay National Wildlife Refuge	NWR	VA
Biscayne National Park	NP	FL
Blackbeard Island National Wildlife Refuge	NWR	GA
Blackbeard Island Wilderness	W	GA
Blackwater National Wildlife Refuge	NWR	MD
Block Island National Wildlife Refuge	NWR	RI
Bombay Hook National Wildlife Refuge	NWR	DE
Brigantine Wilderness	W	NJ
Buck Island Reef National Wildlife Refuge	NWR	VI
Cabo Rojo National Wildlife Refuge	NWR	PR
Canaveral National Seashore	NS	FL
Cape Cod Bay Northern Right Whale Critical Habitat	СН	MA
Cape Cod National Seashore	NS	MA
Cape Hatteras National Seashore	NS	NC
Cape Lookout National Seashore	NS	NC
Cape May National Wildlife Refuge	NWR	NJ
Cape Romain National Wildlife Refuge	NWR	SC
Cape Romain Wilderness	W	SC
Cedar Island National Wildlife Refuge	NWR	NC
Chesapeake Bay (MD) National Estuarine Research Reserve	NERR	MD
Chesapeake Bay (VA) National Estuarine Research Reserve	NERR	VA
Chincoteague National Wildlife Refuge	NWR	VA
Conscience Point National Wildlife Refuge	NWR	NY
Crocodile Lake National Wildlife Refuge	NWR	FL
Cross Island National Wildlife Refuge	NWR	ME
Culebra National Wildlife Refuge	NWR	PR
Cumberland Island National Seashore	NS	GA
Cumberland Island Wilderness	W	GA
Currituck National Wildlife Refuge	NWR	NC
Delaware National Estuarine Research Reserve	NERR	DE
Desecheo National Wildlife Refuge	NWR	PR
Dry Tortugas National Park	NP	FL

Table E-1. Protected and Sensitive Habitats on the U.S. Atlantic Coast (continued)

Protected and Sensitive Habitat	Type	State/ Territory
E.A. Morton National Wildlife Refuge	NWR	NY
E.B. Forsythe National Wildlife Refuge	NWR	NJ
Eastern Shore Virginia National Wildlife Refuge	NWR	VA
Everglades National Park	NP	FL
Fire Island National Seashore	NS	NY
Fisherman Island National Wildlife Refuge	NWR	VA
Florida Keys National Marine Sanctuary	NMS	FL
Florida Keys Wilderness	W	FL
Franklin Island National Wildlife Refuge	NWR	ME
Gray's Reef National Marine Sanctuary	NMS	GA
Great Bay National Estuarine Research Reserve	NERR	ME
Great Bay National Wildlife Refuge	NWR	NH
Great South Channel Northern Right Whale Critical Habitat	СН	MA
Great White Heron National Wildlife Refuge	NWR	FL
Green Cay National Wildlife Refuge	NWR	VI
Green Sea Turtle Critical Habitat	СН	PR
Guana Tolomato Matanzas National Estuarine Research Reserve	NERR	FL
Harris Neck National Wildlife Refuge	NWR	GA
Hawksbill Sea Turtle Critical Habitat	СН	PR
Hobe Sound National Wildlife Refuge	NWR	FL
Hudson River National Estuarine Research Reserve	NERR	NY
J. H. Chafee National Wildlife Refuge	NWR	RI
Jacques Cousteau National Estuarine Research Reserve	NERR	NJ
Johnson's Seagrass Critical Habitat	СН	FL
Key West National Wildlife Refuge	NWR	FL
Leatherback Sea Turtle Critical Habitat	СН	VI
Mackay Island National Wildlife Refuge	NWR	VA
Mackay Island National Wildlife Refuge	NWR	NC
Marjory Stoneman Douglas Wilderness	W	FL
Martin National Wildlife Refuge	NWR	MD
Mashpee National Wildlife Refuge	NWR	MA
Merritt Island National Wildlife Refuge	NWR	FL
Monitor National Marine Sanctuary	NMS	NC
Monomoy National Wildlife Refuge	NWR	MA
Monomoy Wilderness	W	MA
Moosehorn National Wildlife Refuge	NWR	ME
Nantucket National Wildlife Refuge	NWR	MA
Narragansett Bay National Estuarine Research Reserve	NERR	RI

Table E-1. Protected and Sensitive Habitats on the U.S. Atlantic Coast (continued)

Protected and Sensitive Habitat	Туре	State/ Territory
Navassa Island National Wildlife Refuge	NWR	PR
Ninigret National Wildlife Refuge	NWR	RI
Nomans Land Island National Wildlife Refuge	NWR	MA
North Carolina National Estuarine Research Reserve	NERR	NC
North Inlet-Winyah Bay National Estuarine Research Reserve	NERR	SC
Oyster Bay National Wildlife Refuge	NWR	NY
Parker River National Wildlife Refuge	NWR	MA
Pea Island National Wildlife Refuge	NWR	NC
Pelican Island National Wildlife Refuge	NWR	FL
Pelican Island Wilderness	W	FL
Petit Manan National Wildlife Refuge	NWR	ME
Pinckney Island National Wildlife Refuge	NWR	SC
Piping Plover Critical Habitat	СН	NC-FL
Plum Tree Island National Wildlife Refuge	NWR	VA
Pond Island National Wildlife Refuge	NWR	ME
Prime Hook National Wildlife Refuge	NWR	DE
Rachel Carson National Wildlife Refuge	NWR	ME
S.B. McKinney National Wildlife Refuge	NWR	СТ
Sachuest National Wildlife Refuge	NWR	RI
Salt River Bay National Historic Park and Ecological Preserve	Preserve	VI
Sandy Point National Wildlife Refuge	NWR	VI
Sapelo Island National Estuarine Research Reserve	NERR	GA
Savannah National Wildlife Refuge	NWR	SC
Seal Island National Wildlife Refuge	NWR	ME
Seatuck National Wildlife Refuge	NWR	NY
Southeastern Right Whale Critical Habitat	СН	GA-FL
Stellwagen Bank National Marine Sanctuary	NMS	MA
Swanquarter National Wildlife Refuge	NWR	NC
Swanquarter Wilderness	W	NC
Thatches National Wildlife Refuge	NWR	MA
Trustom Pond National Wildlife Refuge	NWR	RI
Tybee National Wildlife Refuge	NWR	SC
Vieques National Wildlife Refuge	NWR	PR
Virgin Islands National Park	NP	VI
Waccamaw National Wildlife Refuge	NWR	SC
Wallops Island National Wildlife Refuge	NWR	VA
Waquoit Bay National Estuarine Research Reserve	NERR	MA
Wassaw National Wildlife Refuge	NWR	GA

Table E-1. Protected and Sensitive Habitats on the U.S. Atlantic Coast (continued)

Protected and Sensitive Habitat	Туре	State/ Territory
Wells National Estuarine Research Reserve	NERR	ME
Wertheim National Wildlife Refuge	NWR	NY
West Indian Manatee Critical Habitat	СН	FL
Wolf Island National Wildlife Refuge	NWR	GA
Wolf Island Wilderness	W	GA
Yellow-shouldered Blackbird Critical Habitat	СН	PR

Source: DOC/NOAA and DOI 2006, Wilderness.net 2006

Notes: CH – Critical Habitat

NERR - National Estuarine Research Reserve

NP – National Park NS – National Seashore

NWR – National Wildlife Refuge

W-Wilderness

Table E-2. Protected and Sensitive Habitats in the Gulf of Mexico

Protected and Sensitive Habitat	Туре	State
Anahuac National Wildlife Refuge	NWR	TX
Apalachicola National Estuarine Research Reserve	NERR	FL
Aransas National Wildlife Refuge	NWR	TX
Bayou Sauvage National Wildlife Refuge	NWR	LA
Big Boggy National Wildlife Refuge	NWR	TX
Big Branch Marsh National Wildlife Refuge	NWR	LA
Bon Secour National Wildlife Refuge	NWR	AL
Brazoria National Wildlife Refuge	NWR	TX
Breton National Wildlife Refuge	NWR	LA
Cedar Keys National Wildlife Refuge	NWR	FL
Cedar Keys Wilderness	W	FL
Chassahowitzka National Wildlife Refuge	NWR	FL
Chassahowitzka Wilderness	W	FL
Crystal River National Wildlife Refuge	NWR	FL
Delta National Wildlife Refuge	NWR	LA
Egmont Key National Wildlife Refuge	NWR	FL
Everglades National Park	NP	FL
Flower Garden Banks National Marine Sanctuary	NMS	TX
Grand Bay National Estuarine Research Reserve	NERR	AL-MS
Grand Bay National Wildlife Refuge	NWR	AL-MS
Gulf Islands National Seashore	NS	FL-MS
Gulf Sturgeon Critical Habitat	СН	FL-LA
Island Bay National Wildlife Refuge	NWR	FL
Island Bay Wilderness	W	FL
J.N. "Ding" Darling National Wildlife Refuge	NWR	FL
J.N. "Ding" Darling Wilderness	W	FL
Laguna Atascosa National Wildlife Refuge	NWR	TX
Lower Suwanee National Wildlife Refuge	NWR	TX
Mandalay National Wildlife Refuge	NWR	LA
Marjory Stoneman Douglas Wilderness	W	FL
Matlacha Pass National Wildlife Refuge	NWR	FL
McFaddin National Wildlife Refuge	NWR	TX
Mission-Aransas National Estuarine Research Reserve	NERR	TX
Moody National Wildlife Refuge	NWR	TX
Padre Island National Seashore	NS	TX
Passage Key National Wildlife Refuge	NWR	FL
Passage Key Wilderness	W	FL
Pine Island National Wildlife Refuge	NWR	FL

Table E-2. Protected and Sensitive Habitats in the Gulf of Mexico (continued)

Protected and Sensitive Habitat	Type	State
Pinellas National Wildlife Refuge	NWR	FL
Piping Plover Critical Habitat	СН	FL-TX
Rookery Bay National Estuarine Research Reserve	NERR	FL
Sabine National Wildlife Refuge	NWR	LA
San Bernard National Wildlife Refuge	NWR	TX
Shell Keys National Wildlife Refuge	NWR	LA
St. Marks National Wildlife Refuge	NWR	FL
St. Marks Wilderness	W	FL
St. Vincent National Wildlife Refuge	NWR	FL
Ten Thousand Islands National Wildlife Refuge	NWR	FL
Texas Point National Wildlife Refuge	NWR	TX
Weeks Bay National Estuarine Research Reserve	NERR	AL
West Indian Manatee Critical Habitat	СН	FL
Whooping Crane Critical Habitat	СН	TX

Source: DOC/NOAA and DOI 2006, Wilderness.net 2006

Notes: CH – Critical Habitat

NERR - National Estuarine Research Reserve

NMS - National Marine Sanctuary

NP – National Park

NS - National Seashore

 $NWR-National\ Wildlife\ Refuge$

W-Wilderness

Table E-3. Protected and Sensitive Habitats on the U.S. Pacific Coast

Protected and Sensitive Habitat	Type	State
Admiralty Island National Monument	NM	AK
Alaska Maritime National Wildlife Refuge	NWR	AK
Alaska Peninsula National Wildlife Refuge	NWR	AK
Aleutian Islands Wilderness	W	AK
Aniakchak National Monument and Preserve	NM	AK
Bandon Marsh National Wildlife Refuge	NWR	OR
Becharof National Wildlife Refuge	NWR	AK
Becharof Wilderness	W	AK
Bogoslof Wilderness	W	AK
California Coastal Chinook Salmon ESU Critical Habitat	CH	CA
California Coastal National Monument	NM	CA
Cape Krusenstern National Monument	NM	AK
Cape Meares National Wildlife Refuge	NWR	OR
Castle Rock National Wildlife Refuge	NWR	CA
Central California Coast Coho Salmon ESU Critical Habitat	СН	CA
Central California Steelhead DPS Critical Habitat	СН	CA
Central Valley Spring-run Chinook Salmon ESU Critical Habitat	СН	CA
Channel Islands National Marine Sanctuary	NMS	CA
Chuck River Wilderness	W	AK
Chugach National Forest	NF	AK
Coastal California Gnatcatcher Critical Habitat	СН	CA
Columbia River Chum Salmon ESU Critical Habitat	СН	OR/WA
Copalis National Wildlife Refuge	NWR	WA
Cordell Bank National Marine Sanctuary	NMS	CA
Coronation Island Wilderness	W	AK
D.E. San Francisco Bay National Wildlife Refuge	NWR	CA
Dungeness National Wildlife Refuge	NWR	WA
Elkhorn Slough National Estuarine Research Reserve	NERR	CA
Ellicott Slough National Wildlife Refuge	NWR	CA
Farallon Wilderness	W	CA
Flattery Rocks National Wildlife Refuge	NWR	WA
Forrester Island Wilderness	W	AK
Glacier Bay National Park	NP	AK
Glacier Bay Wilderness	W	AK

Table E-3. Protected and Sensitive Habitats on the U.S. Pacific Coast (continued)

Protected and Sensitive Habitat	Type	State
Grays Harbor National Wildlife Refuge	NWR	WA
Guadalupe-Nipomo Dunes National Wildlife Refuge	NWR	CA
Gulf of the Farallones National Marine Sanctuary	NMS	CA
Hazy Island Wilderness	W	AK
Hood Canal Summer-run Chum Salmon ESU Critical Habitat	СН	WA
Humboldt Bay National Wildlife Refuge	NWR	CA
Izembeck National Wildlife Refuge	NWR	AK
Izembeck Wilderness	W	AK
Kachemak Bay National Estuarine Research Reserve	NERR	AK
Katmai National Park and Reserve	NP	AK
Katmai Wilderness	W	AK
Kenai Fjords National Park	NP	AK
Kenai National Wildlife Refuge	NWR	AK
Kenai Wilderness	W	AK
Kootzoonoo Wilderness	W	AK
Kuiu Wilderness	W	AK
Lewis and Clark National Wildlife Refuge	NWR	OR
Los Padres National Forest	NF	CA
Lower Columbia River Chinook Salmon ESU Critical Habitat	СН	OR/WA
Marbled Murrelet Critical Habitat	СН	AK
Marin Islands National Wildlife Refuge	NWR	CA
Maurille Island Wilderness	W	AK
Misty Fjords National Monument	NM	AK
Mollie Beattie Wilderness	W	AK
Monterey National Marine Sanctuary	NMS	CA
Nestucca Bay National Wildlife Refuge	NWR	OR
Nisqually National Wildlife Refuge	NWR	WA
Northern California Steelhead DPS Critical Habitat	СН	CA
North Pacific Right Whale Critical Habitat	СН	AK
Nunivak Wilderness	W	AK
Olympic Coast National Marine Sanctuary	NMS	WA
Olympic National Forest	NF	WA
Olympic Wilderness	W	WA
Oregon Coast Coho Salmon ESU	СН	OR

Table E-3. Protected and Sensitive Habitats on the U.S. Pacific Coast (continued)

Oregon Islands Wilderness W OR Padilla Bay National Estuarine Research Reserve NERR WA Petersburg Creek-Duncan Salt Chuck Wilderness W AK Point Reyes National Seashore NS CA Protection Island National Wildlife Refuge NWR WA Puget Sound Chinook Salmon ESU Critical Habitat CH WA Quillayute Needles National Wildlife Refuge NWR Russell Fjord Wilderness W AK Sacramento River Winter-run Chinook Salmon ESU Critical Habitat CH CA Salinas River National Wildlife Refuge NWR CA San Diego National Wildlife Refuge NWR CA San Diego National Wildlife Refuge NWR CA San Francisco Bay National Estuarine Research Reserve NERR CA San Pablo Bay National Wildlife Refuge NWR CA Seal Beach National Wildlife Refuge NWR CA Seal Beach National Wildlife Refuge NWR CA Seal Beach National Wildlife Refuge NWR CA Semidi Wilderness W AK Siletz Bay National Wildlife Refuge NWR OR Simeonof Islands Wilderness W AK Sinuslaw National Forest NF OR South Baranof Wilderness W AK South Branof Wilderness W AK South Branof Wilderness W AK South Branof Wilderness W AK South Prince of Wales Wilderness W AK South Prince of Wales Wilderness W AK South Prince of Wales Wilderness Couthern California Coast Steelhead ESU Critical Habitat CH CA Southern Resident Killer Whale DPS Critical Habitat CH CA Spectacled Eider Critical Habitat CH CA Spectacled Eider Critical Habitat CH CA Spectacled Eider Critical Habitat CH CA Conservation Area AK Steller Sea Lion Conservation Area AK	Protected and Sensitive Habitat	Туре	State
Padilla Bay National Estuarine Research Reserve Petersburg Creek-Duncan Salt Chuck Wilderness W AK Point Reyes National Seashore Protection Island National Wildlife Refuge NWR WA Puget Sound Chinook Salmon ESU Critical Habitat CH WA Quillayute Needles National Wildlife Refuge NWR WA Russell Fjord Wilderness W AK Sacramento River Winter-run Chinook Salmon ESU Critical Habitat CH CA Salinas River National Wildlife Refuge NWR CA San Diego National Wildlife Refuge NWR CA San Diego National Wildlife Refuge NWR CA San Juan Islands National Estuarine Research Reserve NERR CA San Pablo Bay National Wildlife Refuge NWR CA Seal Beach National Wildlife Refuge NWR CA Seal Beach National Wildlife Refuge NWR CA Semidi Wilderness W AK Siletz Bay National Wildler Refuge NWR CA Siletz Bay National Wilderness W AK South Baranof Wilderness W AK South Baranof Wilderness W AK South Bough National Estuarine Research Reserve NERR OR South Prince of Wales Wilderness W AK South South Prince of Wales Wilderness W AK South South Prince of Wales Wilderness Couth-Central California Coast Steelhead ESU Critical Habitat CH CA Southern Cregon/Northern California Coasts Coho Salmon ESU Critical Habitat CH CA Southern Resident Killer Whale DPS Critical Habitat CH CA Spectacled Eider Critical Habitat CH AK Spectacled Eider Critical Habitat CH AK Spectacled Eider Critical Habitat CH AK Steller Sea Lion Conservation Area AK Steller Sea Lion Conservation Area	Oregon Islands National Wildlife Refuge	NWR	OR
Petersburg Creek-Duncan Salt Chuck Wilderness Point Reyes National Seashore Protection Island National Wildlife Refuge NWR WA Puget Sound Chinook Salmon ESU Critical Habitat CH WA Quillayute Needles National Wildlife Refuge NWR WA Russell Fjord Wilderness W AK Sacramento River Winter-run Chinook Salmon ESU Critical Habitat CH CA Salinas River National Wildlife Refuge NWR CA San Diego National Wildlife Refuge NWR CA San Diego National Wildlife Refuge NWR CA San Juan Islands National Wildlife Refuge NWR CA San Juan Islands National Wildlife Refuge NWR CA Seal Beach National Wildlife Refuge NWR CA Seal Beach National Wildlife Refuge NWR CA Sesil Beach National Wildlife Refuge NWR CA South Bay National Wildlife Refuge NWR CA South Baranof Wilderness W AK South Branof Wilderness W AK South Branof Wilderness W AK South Prince of Wales Wilderness W AK South Prince of Wales Wilderness W AK South Prince of Wales Wilderness Couth-Central California Coast Steelhead ESU Critical Habitat CH CA Southern California Steelhead ESU Critical Habitat CH CA Southern Resident Killer Whale DPS Critical Habitat CH CA Southern Resident Killer Whale DPS Critical Habitat CH AK Spectacled Eider Critical Habitat CH AK Steller Sea Lion Conservation Area AK	Oregon Islands Wilderness	W	OR
Point Reyes National Seashore Protection Island National Wildlife Refuge NWR WA Puget Sound Chinook Salmon ESU Critical Habitat CH WA Quillayute Needles National Wildlife Refuge NWR WA Russell Fjord Wilderness W AK Sacramento River Winter-run Chinook Salmon ESU Critical Habitat CH CA Salinas River National Wildlife Refuge NWR CA San Diego National Wildlife Refuge NWR CA San Diego National Wildlife Refuge NWR CA San Juan Islands National Wildlife Refuge NWR CA San Pablo Bay National Wildlife Refuge NWR CA Seal Beach National Wildlife Refuge NWR CA Seal Beach National Wildlife Refuge NWR CA Semidi Wilderness W AK Siletz Bay National Wildlife Refuge NWR CA Simeonof Islands Wilderness W AK Sinuslaw National Forest NF OR South Baranof Wilderness W AK South Etolin Wilderness W AK South Prince of Wales Wilderness South Prince of Wales Wilderness South Central California Coast Steelhead ESU Critical Habitat CH CA Southern Oregon/Northern California Coasts Coho Salmon ESU Critical Habitat CH CA Spectacled Eider Critical Habitat CH AK Steller Sea Lion Conservation Area Conservation Area AK Steller Sea Lion Conservation Area	Padilla Bay National Estuarine Research Reserve	NERR	WA
Protection Island National Wildlife Refuge Puget Sound Chinook Salmon ESU Critical Habitat CH WA Quillayute Needles National Wildlife Refuge Russell Fjord Wilderness W AK Sacaramento River Winter-run Chinook Salmon ESU Critical Habitat CH CA Salinas River National Wildlife Refuge NWR CA San Diego National Wildlife Refuge San Francisco Bay National Estuarine Research Reserve NERR CA San Juan Islands National Wildlife Refuge NWR CA San Pablo Bay National Wildlife Refuge NWR CA Seal Beach National Wildlife Refuge NWR CA Semidi Wilderness W AK Siletz Bay National Wildlife Refuge NWR OR Simeonof Islands Wilderness W AK South Baranof Wilderness W AK South Baranof Wilderness W AK South Prince of Wales Wilderness W AK South Prince of Wales Wilderness South-Central California Coast Steelhead ESU Critical Habitat CH CA Southern Oregon/Northern California Coasts Coho Salmon ESU Critical Habitat CH CA Spectacled Eider Critical Habitat CH AK Steller Sea Lion Conservation Area Conservation Area AK Steller Sea Lion Conservation Area Conservation Area	Petersburg Creek-Duncan Salt Chuck Wilderness	W	AK
Puget Sound Chinook Salmon ESU Critical Habitat CH WA Quillayute Needles National Wildlife Refuge NWR WA Russell Fjord Wilderness W AK Sacramento River Winter-run Chinook Salmon ESU Critical Habitat CH CA Salinas River National Wildlife Refuge NWR CA San Diego National Wildlife Refuge NWR CA San Diego National Wildlife Refuge NWR CA San Juan Islands National Estuarine Research Reserve NERR CA San Pablo Bay National Wildlife Refuge NWR CA Seal Beach National Wildlife Refuge NWR CA Semidi Wilderness W AK Siletz Bay National Wildlife Refuge NWR OR Simeonof Islands Wilderness W AK South Baranof Wilderness W AK South Branof Wilderness W AK South Etolin Wilderness W AK South Prince of Wales Wilderness W South South National Estuarine Research Reserve NERR OR South-Central California Coast Steelhead ESU Critical Habitat CH CA Southern California Steelhead ESU Critical Habitat CH CA CA COnservation Area AK Steller Sea Lion Conservation Area Conservation Area	Point Reyes National Seashore	NS	CA
Quillayute Needles National Wildlife Refuge Russell Fjord Wilderness Sacramento River Winter-run Chinook Salmon ESU Critical Habitat CH CA Salinas River National Wildlife Refuge San Diego National Wildlife Refuge San Francisco Bay National Estuarine Research Reserve NERR CA San Juan Islands National Wildlife Refuge NWR San Pablo Bay National Wildlife Refuge NWR CA Seal Beach National Wildlife Refuge NWR CA Seal Beach National Wildlife Refuge NWR CA Semidi Wilderness W AK Siletz Bay National Wildlife Refuge NWR OR Simeonof Islands Wilderness W AK South Baranof Wilderness W AK South Etolin Wilderness W AK South Prince of Wales Wilderness W South Slough National Estuarine Research Reserve NERR OR South-Central California Coast Steelhead ESU Critical Habitat CH CA Southern Oregon/Northern California Coasts Coho Salmon ESU Critical Habitat CH CA/OR Steller Sea Lion Conservation Area Conservation Area AK Steller Sea Lion Conservation Area Conservation Area	Protection Island National Wildlife Refuge	NWR	WA
Russell Fjord Wilderness Russell Fjord Wilderness Sacramento River Winter-run Chinook Salmon ESU Critical Habitat CH CA Salinas River National Wildlife Refuge NWR CA San Diego National Wildlife Refuge NWR CA San Francisco Bay National Estuarine Research Reserve NERR CA San Juan Islands National Wildlife Refuge NWR WA San Pablo Bay National Wildlife Refuge NWR CA Seal Beach National Wildlife Refuge NWR CA Seal Beach National Wildlife Refuge NWR CA Semidi Wilderness W AK Siletz Bay National Wildlife Refuge NWR OR Simeonof Islands Wilderness W AK South Baranof Wilderness W AK South Baranof Wilderness W AK South Frince of Wales Wilderness W AK South Slough National Estuarine Research Reserve NERR OR South-Central California Coast Steelhead ESU Critical Habitat CH CA Southern California Steelhead ESU Critical Habitat CH CA Southern Oregon/Northern California Coasts Coho Salmon ESU Critical Habitat CH CA/OR Critical Habitat CH CA/OR Critical Habitat CH CA Spectacled Eider Critical Habitat CH AK Steller Sea Lion Conservation Area Conservation Area	Puget Sound Chinook Salmon ESU Critical Habitat	СН	WA
Sacramento River Winter-run Chinook Salmon ESU Critical Habitat Salinas River National Wildlife Refuge NWR CA San Diego National Wildlife Refuge NWR CA San Francisco Bay National Estuarine Research Reserve NERR CA San Juan Islands National Wildlife Refuge NWR San Pablo Bay National Wildlife Refuge NWR CA Seal Beach National Wildlife Refuge NWR CA Semidi Wilderness W AK Siletz Bay National Wildlife Refuge NWR OR Simeonof Islands Wilderness W AK Sinuslaw National Forest NF OR South Baranof Wilderness W AK South Etolin Wilderness W AK South Frince of Wales Wilderness W AK South-Central California Coast Steelhead ESU Critical Habitat CH CA Southern Oregon/Northern California Coasts Coho Salmon ESU Critical Habitat CH CA/OR Critical Habitat CH CA/OR Southern Resident Killer Whale DPS Critical Habitat CH AK Steller Sea Lion Conservation Area Conservation Area	Quillayute Needles National Wildlife Refuge	NWR	WA
Habitat Salinas River National Wildlife Refuge San Diego National Wildlife Refuge San Francisco Bay National Estuarine Research Reserve NERR CA San Juan Islands National Wildlife Refuge NWR San Pablo Bay National Wildlife Refuge NWR CA Seal Beach National Wildlife Refuge NWR CA Semidi Wilderness W AK Siletz Bay National Wildlife Refuge NWR OR Simeonof Islands Wilderness W AK South Baranof Wilderness W AK South Etolin Wilderness W AK South Prince of Wales Wilderness South Slough National Estuarine Research Reserve NERR OR Southern California Coast Steelhead ESU Critical Habitat CH CA Southern Oregon/Northern California Coasts Coho Salmon ESU Critical Habitat CH CA Steller Sea Lion Conservation Area Conservation Area AK	Russell Fjord Wilderness	W	AK
San Diego National Wildlife Refuge San Francisco Bay National Estuarine Research Reserve NERR CA San Juan Islands National Wildlife Refuge NWR San Pablo Bay National Wildlife Refuge NWR CA Seal Beach National Wildlife Refuge NWR CA Semidi Wilderness W AK Siletz Bay National Wildlife Refuge NWR OR Simeonof Islands Wilderness W AK Sinuslaw National Forest South Baranof Wilderness W AK South Bouth Etolin Wilderness W AK South Prince of Wales Wilderness W South Slough National Estuarine Research Reserve South-Central California Coast Steelhead ESU Critical Habitat CH CA Southern California Steelhead ESU Critical Habitat CH CA Southern Oregon/Northern California Coasts Coho Salmon ESU Critical Habitat CH CA/OR Southern Resident Killer Whale DPS Critical Habitat CH CA Steller Sea Lion Conservation Area Conservation Area AK	Sacramento River Winter-run Chinook Salmon ESU Critical Habitat	СН	CA
San Francisco Bay National Estuarine Research Reserve NERR CA San Juan Islands National Wildlife Refuge NWR San Pablo Bay National Wildlife Refuge NWR CA Seal Beach National Wildlife Refuge NWR CA Semidi Wilderness W AK Siletz Bay National Wildlife Refuge NWR OR Simeonof Islands Wilderness W AK Sinuslaw National Forest NF OR South Baranof Wilderness W AK South Etolin Wilderness W AK South Prince of Wales Wilderness W AK South Slough National Estuarine Research Reserve NERR OR Southern California Coast Steelhead ESU Critical Habitat CH CA Southern Oregon/Northern California Coasts Coho Salmon ESU Critical Habitat CH CA/OR Critical Habitat CH CA/OR Southern Resident Killer Whale DPS Critical Habitat CH AK Steller Sea Lion Conservation Area AK	Salinas River National Wildlife Refuge	NWR	CA
San Juan Islands National Wildlife Refuge San Pablo Bay National Wildlife Refuge NWR CA Seal Beach National Wildlife Refuge NWR CA Semidi Wilderness W AK Siletz Bay National Wildlife Refuge NWR OR Simeonof Islands Wilderness W AK Sinuslaw National Forest NF OR South Baranof Wilderness W AK South Etolin Wilderness W AK South Prince of Wales Wilderness W AK South Slough National Estuarine Research Reserve NERR OR South-Central California Coast Steelhead ESU Critical Habitat CH CA Southern Oregon/Northern California Coasts Coho Salmon ESU Critical Habitat CH CA Southern Resident Killer Whale DPS Critical Habitat CH CA Southern Resident Killer Whale DPS Critical Habitat CH AK Steller Sea Lion Conservation Area AK	San Diego National Wildlife Refuge	NWR	CA
San Pablo Bay National Wildlife Refuge NWR CA Seal Beach National Wildlife Refuge NWR CA Semidi Wilderness W AK Siletz Bay National Wildlife Refuge NWR OR Simeonof Islands Wilderness W AK Sinuslaw National Forest NF OR South Baranof Wilderness W AK South Etolin Wilderness W AK South Prince of Wales Wilderness W AK South Slough National Estuarine Research Reserve NERR OR South-Central California Coast Steelhead ESU Critical Habitat CH CA Southern Oregon/Northern California Coasts Coho Salmon ESU Critical Habitat CH CA Southern Resident Killer Whale DPS Critical Habitat CH CA Spectacled Eider Critical Habitat CH CA Conservation Area AK	San Francisco Bay National Estuarine Research Reserve	NERR	CA
Seal Beach National Wildlife Refuge Semidi Wilderness W AK Siletz Bay National Wildlife Refuge NWR OR Simeonof Islands Wilderness W AK Sinuslaw National Forest NF OR South Baranof Wilderness W AK South Etolin Wilderness W AK South Prince of Wales Wilderness W AK South Slough National Estuarine Research Reserve NERR OR South-Central California Coast Steelhead ESU Critical Habitat CH CA Southern Oregon/Northern California Coasts Coho Salmon ESU Critical Habitat Southern Resident Killer Whale DPS Critical Habitat CH CA Spectacled Eider Critical Habitat CH CA Seteller Sea Lion Conservation Area AK	San Juan Islands National Wildlife Refuge	NWR	WA
Semidi Wilderness Siletz Bay National Wildlife Refuge Simeonof Islands Wilderness W AK Sinuslaw National Forest South Baranof Wilderness W AK South Etolin Wilderness W AK South Prince of Wales Wilderness W AK South Slough National Estuarine Research Reserve NERR South-Central California Coast Steelhead ESU Critical Habitat CH CA Southern Oregon/Northern California Coasts Coho Salmon ESU Critical Habitat Southern Resident Killer Whale DPS Critical Habitat CH CA Spectacled Eider Critical Habitat CH CA Conservation Area AK	San Pablo Bay National Wildlife Refuge	NWR	CA
Siletz Bay National Wildlife Refuge Simeonof Islands Wilderness W AK Sinuslaw National Forest NF OR South Baranof Wilderness W AK South Etolin Wilderness W AK South Prince of Wales Wilderness W AK South Slough National Estuarine Research Reserve NERR OR South-Central California Coast Steelhead ESU Critical Habitat CH CA Southern California Steelhead ESU Critical Habitat CH CA Southern Oregon/Northern California Coasts Coho Salmon ESU Critical Habitat CH CA/OR Southern Resident Killer Whale DPS Critical Habitat CH CA Spectacled Eider Critical Habitat CH AK Steller Sea Lion Conservation Area AK	Seal Beach National Wildlife Refuge	NWR	CA
Simeonof Islands Wilderness Sinuslaw National Forest NF OR South Baranof Wilderness W AK South Etolin Wilderness W AK South Prince of Wales Wilderness South Slough National Estuarine Research Reserve NERR OR South-Central California Coast Steelhead ESU Critical Habitat CH CA Southern California Steelhead ESU Critical Habitat CH CA Southern Oregon/Northern California Coasts Coho Salmon ESU Critical Habitat CH CA/OR Critical Habitat CH WA Spectacled Eider Critical Habitat CH AK Steller Sea Lion Conservation Area Conservation Area AK	Semidi Wilderness	W	AK
Sinuslaw National Forest South Baranof Wilderness W AK South Etolin Wilderness W AK South Prince of Wales Wilderness W South Slough National Estuarine Research Reserve NERR OR South-Central California Coast Steelhead ESU Critical Habitat CH CA Southern California Steelhead ESU Critical Habitat CH CA Southern Oregon/Northern California Coasts Coho Salmon ESU Critical Habitat CH CA/OR CA/OR Southern Resident Killer Whale DPS Critical Habitat CH WA Spectacled Eider Critical Habitat CH AK Steller Sea Lion Conservation Area Conservation Area AK	Siletz Bay National Wildlife Refuge	NWR	OR
South Baranof Wilderness South Etolin Wilderness W AK South Prince of Wales Wilderness W AK South Prince of Wales Wilderness W AK South Slough National Estuarine Research Reserve NERR OR South-Central California Coast Steelhead ESU Critical Habitat CH CA Southern California Steelhead ESU Critical Habitat CH CA Southern Oregon/Northern California Coasts Coho Salmon ESU Critical Habitat CH CA/OR CA/OR Southern Resident Killer Whale DPS Critical Habitat CH WA Spectacled Eider Critical Habitat CH AK Steller Sea Lion Conservation Area Conservation Area	Simeonof Islands Wilderness	W	AK
South Etolin Wilderness South Prince of Wales Wilderness W AK South Prince of Wales Wilderness W AK South Slough National Estuarine Research Reserve NERR OR South-Central California Coast Steelhead ESU Critical Habitat CH CA Southern California Steelhead ESU Critical Habitat CH CA Southern Oregon/Northern California Coasts Coho Salmon ESU Critical Habitat CH CA/OR Southern Resident Killer Whale DPS Critical Habitat CH WA Spectacled Eider Critical Habitat CH AK Steller Sea Lion Conservation Area Conservation Area AK	Sinuslaw National Forest	NF	OR
South Prince of Wales Wilderness W AK South Slough National Estuarine Research Reserve NERR OR South-Central California Coast Steelhead ESU Critical Habitat CH CA Southern California Steelhead ESU Critical Habitat CH CA Southern Oregon/Northern California Coasts Coho Salmon ESU Critical Habitat CH CA/OR Calor Ch CA/OR Ch CA/	South Baranof Wilderness	W	AK
South Slough National Estuarine Research Reserve NERR OR South-Central California Coast Steelhead ESU Critical Habitat CH CA Southern California Steelhead ESU Critical Habitat CH CA Southern Oregon/Northern California Coasts Coho Salmon ESU Critical Habitat CH CA/OR CA/OR California Coasts Coho Salmon ESU CH CA/OR	South Etolin Wilderness	W	AK
South-Central California Coast Steelhead ESU Critical Habitat CH CA Southern California Steelhead ESU Critical Habitat CH CA Southern Oregon/Northern California Coasts Coho Salmon ESU Critical Habitat CH CA/OR CA/OR CH CA/OR CA/OR CH CA/OR CA/OR CA/OR CH CA/OR CA/OR CA/OR CH CA/OR	South Prince of Wales Wilderness	W	AK
Southern California Steelhead ESU Critical Habitat CH CA Southern Oregon/Northern California Coasts Coho Salmon ESU Critical Habitat CH CA/OR CA/OR CA/OR CH CA/OR	South Slough National Estuarine Research Reserve	NERR	OR
Southern Oregon/Northern California Coasts Coho Salmon ESU Critical Habitat Southern Resident Killer Whale DPS Critical Habitat CH WA Spectacled Eider Critical Habitat CH AK Steller Sea Lion Conservation Area Conservation Area AK	South-Central California Coast Steelhead ESU Critical Habitat	СН	CA
Critical Habitat Southern Resident Killer Whale DPS Critical Habitat CH WA Spectacled Eider Critical Habitat CH AK Steller Sea Lion Conservation Area CAOR CAOR CAOR CAOR CAOR CAOR AK	Southern California Steelhead ESU Critical Habitat	СН	CA
Spectacled Eider Critical Habitat CH AK Steller Sea Lion Conservation Area Conservation Area AK	Southern Oregon/Northern California Coasts Coho Salmon ESU Critical Habitat	СН	CA/OR
Steller Sea Lion Conservation Area Conservation Area AK	Southern Resident Killer Whale DPS Critical Habitat	СН	WA
Steller Sea Lion Conservation Area Area Area	Spectacled Eider Critical Habitat	СН	AK
Steller Sea Lion Critical Habitat CH CA/OR/AK	Steller Sea Lion Conservation Area		AK
	Steller Sea Lion Critical Habitat	СН	CA/OR/AK

Table E-3. Protected and Sensitive Habitats on the U.S. Pacific Coast (continued)

Protected and Sensitive Habitat	Туре	State
Steller's Eider Critical Habitat	СН	AK
Stikine-LeConte Wilderness	W	AK
Sweetwater Marsh National Wildlife Refuge	NWR	CA
Three Arch Rocks National Wildlife Refuge	NWR	OR
Tidewater Goby Critical Habitat	СН	CA
Tijuana River National Estuarine Research Reserve	NERR	CA
Tijuana Slough National Wildlife Refuge	NWR	CA
Tebenkof Bay Wilderness	W	AK
Togiak National Wildlife Refuge	NWR	AK
Tongass National Forest	NF	AK
Tracy Arm-Fords Terror Wilderness	W	AK
Unimak Wilderness	W	AK
Warren Island Wilderness	W	AK
Washington Islands Wilderness	W	WA
West Chichagof-Yakobi Wilderness	W	AK
Western Snowy Plover Critical Habitat	СН	CA-WA
Willapa National Wildlife Refuge	NWR	WA
Wrangell-St. Elias Wilderness	W	AK

Source: DOC/NOAA and DOI 2006, 50 CFR 226.204, 226.205, 226.210, and 226.212, Wilderness.net 2006

Notes: CH - Critical Habitat

DPS – Distinct Population Segment ESU – Evolutionary Significant Unit

NERR – National Estuarine Research Reserve

NF – National Forest

NM – National Monument

NMS - National Marine Sanctuary

NP - National Park

NS - National Seashore

W-Wilderness

Table E-4. Protected and Sensitive Habitats in the Pacific Islands

Protected and Sensitive Habitat	Туре	State/Territory
Bird Island Marine Sanctuary	Marine Sanctuary	CNMI
Hawaiian Monk Seal Critical Habitat	СН	HI
Fagatele Bay National Marine Sanctuary	NMS	AS
Guam National Wildlife Refuge	NWR	GU
Hawaiian Islands National Wildlife Refuge	NWR	HI
Forbidden Island Marine Sanctuary	Marine Sanctuary	CNMI
Kilauea Point National Wildlife Refuge	NWR	HI
Midway Atoll National Wildlife Refuge	NWR	HI
National Park of American Samoa	NP	AS
Northwestern Hawaiian Islands Marine National Monument	NM	HI
Hawaii Volcanoes Wilderness	W	HI
Hawaiian Islands Humpback Whale National Marine Sanctuary	NMS	НІ

Source: DOC/NOAA and DOI 2006, Wilderness.net 2006

Notes: AS- American Samoa CH - Critical Habitat

CNMI- Commonwealth of the Northern Mariana Islands

GU - Guam

NM – National Monument

NMS - National Marine Sanctuary

NP – National Park

NWR – National Wildlife Refuge

W-Wilderness

Table E-5. Protected Invertebrates and Plants Inhabiting the Action Area

Common Name	Scientific Name	Federal Status under ESA	Action Area Occurrence
Black abalone	Haliotis cracherodii	Е	CA
White abalone	Haliotis sorenseni	Е	CA
Elkhorn coral	Acropora palmate	Т	FL, PR, VI
Staghorn coral	Acropora cervicornis	Т	FL, PR, VI
Johnson's seagrass	Halophila johnsonii	T/CH	FL

Source: NMFS 2006, USFWS 2009, 74 FR 1937

Notes: CH – Critical Habitat

E – Federally listed as endangered

PR - Puerto Rico

T - Federally listed as threatened

VI – U.S. Virgin Islands

Table E-6. Sea Turtles Inhabiting the Action Area

Common Name	Scientific Name	Federal Status under ESA	Action Area Occurrence
Green	Chelonia mydas	T*/CH	Entire
Hawksbill	Eretmochelys imbricate	E/CH	South Atlantic Coast, Gulf of Mexico, Pacific Area Islands
Kemp's ridley	Lepidochelys kempii	Е	Atlantic Coast
Leatherback	Dermochelvs coriacea schlegelii	E/CH	Entire
Loggerhead	Caretta caretta gigas	T	Entire
Olive ridley	Lepidochelys olivacea	Т	South Atlantic Coast, Pacific Coast (rare in OR, WA, AK), Pacific Islands

Source: USFWS 2009

Notes: CH - Critical habitat in a ROI

 $E-Federally\ listed\ as\ endangered$

T - Federally listed as threatened

* - Florida nesting population listed as endangered

Table E-7. Protected Fisheries Resources on the U.S. Atlantic Coast

Common Name	Scientific Name	Federal Status under ESA	Occurrence
Atlantic salmon (Gulf of Maine DPS)	Salmo salar	E	ME
Smalltooth sawfish	Pristis pectinata	Е	NC-FL
Shortnose sturgeon	Acipenser brevirostrum	E	Entire Atlantic Coast

Notes: DPS – Distinct Population Segment E – Federally listed as endangered

Table E-8. Protected Fisheries Resources in the Gulf of Mexico

Common Name	Scientific Name	Federal Status under ESA	Occurrence
Gulf sturgeon	Acipenser oxyrinchus desotoi	T/CH	FL-LA
Smalltooth sawfish	Pristis pectinata	E	Entire Gulf of Mexico

Source: USFWS 2009 Notes: CH – Critical Habitat

E – Federally listed as endangered T – Federally listed as threatened

Table E-9. Protected Fisheries Resources on the U.S. Pacific Coast

Common Name	Scientific Name	Federal Status under ESA
Chinook salmon	Oncorhynchus tshawytscha	E/T/CH
	California Coastal ESU	T/CH
	Central Valley spring-run ESU	T/CH
Chinook salmon ESUs:	Lower Columbia River ESU	T/CH
	Puget Sound ESU	T/CH
	Sacramento River winter-run ESU	E/CH
Chum salmon	Oncorhynchus keta	E/T/CH
Chum salmon ESUs:	Hood Canal summer-run ESU	T/CH
Chum samion Esus.	Columbia River ESU	T/CH
Coho salmon	Oncorhynchus kisutch	E/T/CH
	Oregon Coast ESU	T/CH
Coho salmon ESUs:	Southern Oregon/Northern California Coasts ESU	T/CH
	Central California Coast ESU	E/CH
Green sturgeon (Southern DPS)	Acipenser medirostris	Т
Sockeye salmon	Oncorhynchus nerka	E/T
Steelhead	Oncorhynchus mykiss	E/T/CN/CH
	Puget Sound	Т
	Northern California ESU	T/CH
Steelhead ESUs:	Central California ESU	T/CH
	South-Central California Coast ESU	T/CH
	Southern California ESU	E/CH
Tidewater goby	Eucyclogobius newberryi	E/CH
Black abalone	Haliostis cracherodii	Е

Table E-9. Protected Fisheries Resources on the U.S. Pacific Coast (continued)

Common Name	Scientific Name	Federal Status under ESA
White abalone	Haliostis sorenseni	E

Source: 50 CFR 226.204, 226.205, 226.210, and 226.212, 72 FR 26722, 73 FR 7816

Notes: CH – Critical habitat
CN – Candidate specie

CN – Candidate species DPS – Distinct Population Segment E – Federally listed as endangered ESU – Evolutionary Significant Unit T – Federally listed as threatened

Table E-10. Protected Birds of the U.S. Atlantic Coast

Common Name	Scientific Name	Federal Status under ESA	Distribution	Migration Pattern
Bald eagle	Haliaeetus leucocephalus	T/AD	Locally throughout most of North America, including coasts	Occurs year-round in many coastal areas. Breeds in spring, and some individuals migrate south during winter, while many remain in the northeast year-round.
Piping plover	Charadrius melodus	T/CH	Atlantic coast, Great Lakes, Northern Great Plains, Gulf coast, and Caribbean. Critical habitat for wintering populations from North Carolina south to Florida.	Breeds on sandy beaches in isolated colonies on the northeast coast and Great Lakes region from March to September, where they spend the summer. Winters along southeastern coast.
Roseate tern	Sterna dougallii dougallii	Е	Atlantic coast and Caribbean	Breeds on islands and protected sand spits. Occurs on northeast coast during spring and summer and migrates south as far as the Caribbean during fall and winter.
Whooping crane	Grus Americana	NEP	Virginia to Florida	Winters in the Gulf coast of Texas October to April, when they migrate north to Canada.
Wood stork	Mycteria americana	Е	South Carolina to Florida	Breeds in Alabama, Florida, Georgia, and South Carolina.
Yellow- shouldered blackbird	Agelains xanthomus	E/CH	Critical habitat areas in southwest Puerto Rico and Isla Mona	Resident species in Puerto Rico and Isla Mona. Nesting season April to October.

Notes: AD – Proposed Delisting

 $CH-Critical\ Habitat\ in\ the\ ROI$ $E-Federally\ listed\ as\ endangered$ $NEP-Non-essential\ population$ $T-Federally\ listed\ as\ threatened$

Table E-11. Protected Birds of the Gulf of Mexico

Common Name	Scientific Name	Federal Status under ESA	Distribution	Migration Pattern
Bald eagle	Haliaeetus leucocephalus	T/AD	Locally throughout most of North America, including coasts	Winters along central and southeast coast and Texas coast with year- round populations in Florida and Gulf coasts east of Texas.
Brown pelican	Pelecanus occidentalis	Е	Texas to Mississippi	Year-round resident in the southeast.
Piping plover	Charadrius melodus	T/CH	Atlantic coast, Great Lakes, Northern Great Plains, Gulf of Mexico. Critical habitat for wintering populations entire Gulf Coast.	Winters on the southeast and Gulf coasts and the Caribbean October to March. Breeding: Atlantic coast, Great Lakes, and Northern Great Plains.
Whooping crane	Grus Americana	E/CH	Critical habitat is on Texas coast	Winters in the Gulf coast of Texas October to April, when they migrate north to Canada.
Wood stork	Mycteria americana	Е	Alabama (Mississippi Valley)	Breeds in Alabama, Florida, Georgia, and South Carolina.

Notes: AD – Proposed Delisting

 $CH-Critical\ Habitat\ in\ the\ ROI$ $E-Federally\ listed\ as\ endangered$ $T-Federally\ listed\ as\ threatened$

Table E-12. Protected Birds of the U.S. Pacific Coast

Common Name	Scientific Name	Federal Status under ESA	Distribution	Migration Pattern
Bald eagle	Haliaeetus leucocephalus	T/AD	Locally throughout most of North America, including coasts	Year-round resident and breeds in most Pacific continental coastal areas. Some migration occurs from northern California and Oregon to southern California coast, where small population spends the summer.
Brown pelican	Pelecanus occidentalis	Е	Pacific coast	Breeds in southern California March to April and is found from southern Mexico to central California and occasionally from northern California to Washington.
California Condor	Gymnogyps californianus	Е	Condors reintroduced into mountains of Los Angeles, vicinity of Big Sur, and Arizona	On coast of California.
California clapper rail	Rallus longirostris obsoletus	Е	San Francisco Bay area, California	Year-round resident on central and southern California coast.
California least tern	Sterna antillarum browni	Е	Central and southern coast of California	Breeds and spends spring and summer on southern and central California coasts. Migrates to Central America and south in fall for the winter.
Coastal California Gnatcatcher	Poliioptila californica californica	Т/СН	Southern California coast. Critical habitat in Southern California.	Non-migratory inhabiting coastal sage scrub from Los Angeles county south to Baja California, Mexico.
Light-footed clapper rail	Rallus longirostris levipes	Е	Southern California coast	Year-round resident on central and southern California coast.

Table E-12. Protected Birds of the U.S. Pacific Coast (continued)

Common Name	Scientific Name	Federal Status under ESA	Distribution	Migration Pattern
Marbled murrelet	Brachyrampus marmoratus marmoratus	T/CH	Alaska coast south to California coast. Critical habitat in Alaska.	Breeds from northern Washington to San Francisco coast. Winters along entire Pacific coast. Summers from Kenai Peninsula, Barren Islands, and Aleutian Islands south along the coast of North America.
San Clemente loggerhead shrike	Lanius ludovicianus mearnsi	Е	San Clemente Island, California	Year-round resident on San Clemente Island.
San Clemente sage sparrow	Amphispiza belli clementeae	T	San Clemente Island, California	Year-round resident on San Clemente Island.
Short-tailed albatross	Phoebastria albatrus	Е	Open Pacific Ocean from Alaska to California	Found most commonly in summer and fall. Breeds in Japan, Midway, and Hawaii and migrates north for summer and south for winter.
Spectacled eider	Somateria fisheri	T/CH	Coast of Alaska	Breeds on the coast of Alaska on the Bering Sea and the Arctic Ocean. Migrates south for the winter but winter range is unknown.
Steller's eider	Polysticta stelleri	T/CH	Alaska Coast, accidental south to California. Critical habitat in Alaska.	Accidental in summer in Pacific waters. Breeds on eastern Arctic coast and migrates to Aleutian Islands and western coast of Alaska.
Western snowy plover	Charadrius alexandrinus nivosus	Т/СН	Washington to California. Critical habitat in California, Oregon, and Washington.	Summers along Pacific coast and migrates south to Mexico and South America during winter.

Notes: AD – Proposed Delisting

CH – Critical Habitat in the ROI E – Federally listed as endangered T – Federally listed as threatened

Table E-13. Protected Birds of the Pacific Islands

Common Name	Scientific Name	Federal Status under ESA	Distribution	Migration Pattern
Guam bridled white-eye	Zosterops conspicillatus conspicillatus	Е	Guam	Year-round resident, habitat includes beach strand.
Hawaiian Coot	Fulica americana alai	Е	Hawaii coasts	Year-round resident Hawaiian Islands.
Hawaiian dark- rumped petrel	Pterodroma phaeopygia sandwichensis	Е	Pacific Ocean around Hawaii	Found on the Hawaiian Islands from May to mid- November during breeding; central Pacific from mid- November through April.
Hawaiian duck	Anas wyvilliana	Е	Pearl Harbor, Hawaii	Year-round resident on selected Hawaiian Islands.
Hawaiian stilt	Himantopus mexicanus knudseni	Е	Hawaii coasts	Year-round resident Hawaiian Islands.
Laysan duck	Anas laysanensis	Е	Laysan, Hawaii	Year-round resident Laysan Atoll, Hawaii.
Laysan finch	Telespyza cantans	E	Laysan, Pearl, and Hermes atolls, Hawaii	Year-round resident Laysan, Pearl, and Hermes atolls, Hawaii.
Mariana crow	Corvus kubaryii	Е	Guam	Year-round resident, habitat includes beach strand.
Newell's Townsend's shearwater	Puffinus auricularis newelli	Е	Pacific Ocean around Hawaii	Found on the island of Kauai April through September during breeding. On the open ocean from October to April.
Nihoa finch	Telespyza ultima	Е	Nihoa Island, Hawaii	Year-round resident Nihoa Island, Hawaii.
Short-tailed albatross	Phoebastria albatrus	E	Open Pacific Ocean from Alaska to California	Most common in summer and fall. Breeds in Midway and Hawaii.

Notes: E-Federally listed as endangered

Table E-14. Marine Mammals Common in the NMFS Northeast Region

Common Name	Scientific Name	Federal Status under ESA	Distribution
Phocids (true or ea	arless seals)	<u> </u>	
Bearded seal	Erignathus barbatus	*	Unusual
Gray seal	Halichoens griseus	*	Year-round resident
Harbor seal	Phoca vitulina	*	Year-round resident
Harp seal	Phoca groenlandica	*	More common in winter
Hooded seal	Cystophora cristata	*	More common in winter
Ringed seal	Phoca hispida	*	More common in winter
Mysticetes (baleen	whales)	•	
Blue whale	Balaenoptera musculus	Е	Population highest in spring/summer due to northward migration from subtropics
Bryde's whale	Balaenoptera edeni	*	Located in southern part of ROI
Fin whale	Balaenoptera physalus	Е	Year-round resident, peak from April to October, visits coastal waters in many areas
Minke whale	Balaenoptera. acutorostrata	*	Abundant from April to November; frequent coastal regions, bays, offshore banks
Humpback whale	Megaptera novaeangliae	E	Migratory population, with peak abundance mainly during summer but also in autumn; coastal distribution in the summer. Breeds in the Caribbean within 8–16 km of shore
North Atlantic right whale	Eubalaena glacialis	E/CH	Population highest in spring/summer
Sei whale	Balaenoptera borealis	Е	Range from ME to VA
Odontocetes (tooth	ned whales and dolphir	ns)	
Atlantic white- sided dolphin	Lagenorhynchus acutus	*	Common inshore spring through autumn, uncommon from DE to VA
Atlantic spotted dolphin	Stenella frontalis	*	Occur in southern part of ROI, generally pelagic
Blainville's beaked whale	Mesoplodon densirostris	*	Pelagic habitat
Clymene dolphin	Stenella clymene	*	Occur in southern ROI, pelagic
Cuvier's beaked whale	Ziphius cavirostris	*	Common in summer

Table E-14. Marine Mammals Common in the NMFS Northeast Region (continued)

Common Name	Scientific Name	Federal Status under ESA	Distribution
Dwarf sperm whale	Kogia sima	*	Occur from DE to VA
False killer whale	Pseudorca crassidens	*	Occur from DE to VA
Gervais' beaked whale	Mesoplodon europaeus	*	Oceanic habitat
Killer whale	Orcinus orca	*	Occasional visitor
Long-finned pilot whale	Globicephala melas	*	Pelagic, moves inshore late summer and fall
Northern bottlenose whale	Hyperoodon ampullatus	*	Occasional, seen in fall and winter
Pantropical spotted dolphin	Stenella attenuata	*	Uncommon
Pygmy sperm whale	Kogia breviceps	*	Rare north of Cape Cod, MA
Risso's dolphin	Grampus griseus	*	Uncommon north of Cape Cod, MA
Rough-toothed dolphin	Steno bredanensis	*	Pelagic habitat
Short-finned pilot whale	Globicephala macrorhynchus	*	Generally pelagic, occurs in southern ROI (DE to VA) in the summer
Sowerby's beaked whale	Mesoplodon bidens	*	Pelagic habitat
Sperm whale	Physeter macrocephalus	Е	Mainly in deep waters, migrates to shallower waters from ME to NC
Spinner dolphin	Stenella longirostris	*	Occurs in southern ROI (DE to VA)
Striped dolphin	Stenella coeruleoalba	*	Common, pelagic habitat
True's beaked whale	Mesoplodon mirus	*	Pelagic habitat
Beluga whale	Delphinapterus leucas	*	Occasional strays, seen in winter
Short-beaked common dolphin	Delphinus delphis	*	Generally pelagic, common
Bottlenose dolphin	Tursiops truncatus	*	Seen in summer offshore, uncommon
White-beaked dolphin	Lagenorhynchus albirostris	*	Occur from November to June

Table E-14. Marine Mammals Common in the NMFS Northeast Region (continued)

Common Name	Scientific Name	Federal Status under ESA	Distribution
Harbor porpoise	Phocoena phocoena	*	Common in inshore areas from April to October; strandings reported in Florida; sometimes enters bays and river mouths

Source: Geraci and Lounsbury 2005

Notes: CH - Critical Habitat in the ROI

 $E-Federally\ listed\ as\ endangered$

T -Federally listed as threatened

* – only protected under MMPA

Table E-15. Marine Mammals Common in the NMFS Southeast Region

Common Name	Scientific Name	Federal Status under ESA	Distribution
Phocids (true or ea	rless seals)		
Harbor seal	Phoca vitulina	*	Occasional
Mysticetes (baleen	whales)		
Blue whale	Balaenoptera musculus	Е	Population highest in spring/summer due to northward migration from subtropics
Bryde's whale	Balaenoptera edeni	*	Common
Fin whale	Balaenoptera physalus	Е	Year-round resident, visits coastal waters in many areas
Minke whale	Balaenoptera acutorostrata	*	Uncommon in Gulf of Mexico, occur in other waters of the ROI; frequent coastal regions, bays, offshore banks
Humpback whale	Megaptera novaeangliae	Е	Migratory population moves along the southeastern U.S. on the way to its wintering grounds, occur January through May
North Atlantic right whale	Eubalaena glacialis	E/CH	Wintering and calving grounds are along Georgia and Florida, occur December through March, nearshore
Sei whale	Balaenoptera borealis	Е	Southern portion of range during spring/summer
Odontocetes (tooth	ed whales and dolphii	ns)	
Atlantic spotted dolphin	Stenella frontalis	*	Generally pelagic
Blainville's beaked whale	Mesoplodon densirostris	*	Pelagic
Bottlenose dolphin	Tursiops truncatus	*	Both coastal and offshore variety are common in this ROI, frequents bays and estuaries
Clymene dolphin	Stenella clymene	*	Pelagic
Cuvier's beaked whale	Ziphius cavirostris	*	Pelagic
Dwarf sperm whale	Kogia sima	*	Pelagic
Gervais' beaked whale	Mesoplodon europaeus	*	Oceanic

Table E-15. Marine Mammals Common in the NMFS Southeast Region (continued)

Common Name	Scientific Name	Federal Status under ESA	Distribution
Harbor porpoise	Phocoena phocoena	*	Rare in southeast Atlantic, not in Gulf of Mexico/Caribbean
False killer whale	Pseudorca crassidens	*	Pelagic
Fraser's dolphin	Lagenodelphis hosei	*	Rare in southeast Atlantic and Gulf of Mexico, occurs in Caribbean, pelagic
Killer whale	Orcinus orca	*	Uncommon
Long-finned pilot whale	Glodicephala melas	*	Northern part of southeast Atlantic, rare, pelagic
Melon-headed whale	Peponocephala electra	*	Rare in southeast Atlantic, occur in Gulf of Mexico, pelagic
Pantropical spotted dolphin	Stenella attenuata	*	Offshore and coastal groups
Pygmy killer whale	Feresa attenuata	*	Pelagic
Pygmy sperm whale	Kogia breviceps	*	Pelagic
Risso's dolphin	Grampus griseus	*	Pelagic
Rough-toothed dolphin	Steno bredanensis	*	Pelagic
Short-finned pilot whale	Globicephala macrorhynchus	*	Pelagic
Sperm whale	Physeter macrocephalus	Е	Generally pelagic
Spinner dolphin	Stenella longirostris	*	Common, pelagic and coastal, daytime in shallow bays
Striped dolphin	Stenella coeruleoalba	*	Pelagic
True's beaked whale	Mesoplodon mirus	*	Pelagic
Short-beaked common dolphin	Delphinus delphis	*	Pelagic
Trichechids (manat	ees)		
West Indian manatee	Trichechus manatus	E/CH	Resident in rivers and coastal waters of peninsular Florida and southern Georgia; previous records in Carolinas and Texas

Source: Geraci and Lounsbury 2005 Notes: CH - Critical Habitat in the ROI E - Federally listed as endangered * – only protected under MMPA

Table E-16. Marine Mammals Common in the NMFS Southwest Region

Common Name	Scientific Name	Federal Status under ESA	Distribution			
Otarrids (eared se	als or sea lions)					
California sea lion	Zalophus californianus	*	Year-round resident			
Guadalupe fur seal	Arctocephalus townsendi	T	Breeds off Baja California			
Northern elephant seal	Mirounga angustirostris	*	Year-round resident			
Northern fur seal	Callorhinus ursinus	*	Year-round resident			
Steller sea lion	Eumetopias jubatas	T/CH	Visitor to area from southern breeding grounds, coastal to pelagic			
Phocids (true or ea	arless seals)					
Harbor seal	Phoca vitulina	*	Year-round resident			
Mysticetes						
Blue whale	Balaenoptera musculus	Е	Population highest in spring due to northward migration from subtropics			
Bryde's whale	Balaenoptera edeni	*	Rare in southern California			
Fin whale	Balaenoptera physalus	Е	Common in summer, visits coastal waters in many areas, migratory			
Gray whale	Eschrichtius robustus	*	Migration population, with peak abundance in winter and spring			
Humpback whale	Megaptera novaeangliae	E	Migratory population, with peak abundance mainly during summer but also in autumn			
Minke whale	Balaenoptera acutorostrata	*	Year-round resident, frequent coastal regions, bays, offshore banks			
North Pacific right whale	Eubalaena japonica	Е	Only two sightings in southern California			
Sei whale	Balaenoptera borealis	Е	Seen in summer/fall during migration, pelagic			
Odontocetes (tooth	Odontocetes (toothed whales and dolphins)					
Baird's beaked whale	Berardius bairdii	*	Peak June-October, pelagic			
Blainville's beaked whale	Mesoplodon densirostris	*	Pelagic			
Bottlenose dolphin	Tursiops truncatus	*	Year-round resident; frequents bays and estuaries in southern regions			

Table E-16. Marine Mammals Common in the NMFS Southwest Region (continued)

Common Name	Scientific Name	Federal Status under ESA	Distribution
Cuvier's beaked whale	Ziphius cavirostris	*	Pelagic
Dall's porpoise	Phocoenoides dalli	*	Year-round resident, nearshore in deep water, pelagic
Dwarf sperm whale	Kogia sima	*	Rare further north, pelagic
Ginkgo-toothed beaked whale	Mesoplodon ginkgodens	*	Rare, pelagic
False killer whale	Pseudorca crassidens	*	Occasional, pelagic
Harbor porpoise	Phocoena phocoena	*	Coastal in bays, estuaries, and rivers; frequent offshore banks
Hubb's beaked whale	Mesoplodon carlhubbsi	*	Pelagic
Killer whale	Orcinus orca	*	Incidental accounts of transients in area, most likely from northern latitudes; common inshore visitors
Long-beaked common dolphin	Delphinus capensis	*	Occur in southern California, prefer shallow, warm waters
Northern right whale dolphin	Lissodelphis borealis	*	Inshore winter through spring, pelagic
Pacific white-sided dolphin	Lagenorhynchus obliquidens	*	Year-round resident, peak winter through spring, pelagic
Perrin's beaked whale	Mesoplodon perrini	*	Pelagic
Pygmy sperm whale	Kogia breviceps	*	Pelagic
Risso's dolphin	Grampus griseus	*	Year-round resident, pelagic
Rough-toothed dolphin	Steno bredanensis	*	Uncommon, pelagic
Short-beaked common dolphin	Delphinus delphis	*	Year-round resident, pelagic
Short-finned pilot whale	Globicephala macrorhynchus	*	Small year-round population, peak late winter/early spring
Sperm whale	Physeter macrocephalus	Е	Peak from November-April, generally pelagic
Stejneger's beaked whale	Mesoplodon stejnegeri	*	Pelagic
Striped dolphin	Stenella coeruleoalba	*	Pelagic

Table E-16. Marine Mammals Common in the NMFS Southwest Region (continued)				
Common Name	Scientific Name	Federal Status under ESA	Distribution	
Southern sea otter	Enhydra lutris nereis	Т	Year-round resident	

Source: Geraci and Lounsbury 2005 Notes: CH-Critical Habitat in the ROI E-Federally listed as endangered T-Federally listed as threatened *- only protected under MMPA

Table E-17. Marine Mammals Common in the NMFS Northwest Region

Common Name	Scientific Name	Federal Status under ESA	Distribution
Otariids (eared se	als or sea lions)		
Northern elephant seal	Mirounga angustirostris	*	Year-round resident
California sea lion	Zalophus californianus	*	Year-round resident
Steller sea lion	Eumetopias jubatus	T/CH	Visitor to area from southern breeding grounds, coastal to pelagic
Northern fur seal	Callorhinus ursinus	*	Year-round resident
Phocids (true or ea	arless seals)		
Harbor seal	Phoca vitulina	*	Year-round resident
Mysticetes (baleen	whales)		
Blue whale	Balaenoptera musculus	Е	Occur spring-fall; pelagic but may frequent coastal waters and shallow banks
Gray whale	Eschrichtius robustus	*	Found March-May, October- December, few in summer
Fin whale	Balaenoptera physalus	Е	Occur in summer, generally pelagic, visits coastal waters in many areas, migratory
Humpback whale	Megaptera novaeangliae	Е	Migratory population, with peak abundance mainly during summer but also in autumn
Minke whale	Balaenoptera acutorostrata	*	Year-round resident; frequents coastal regions, bays, and offshore banks
North Pacific right whale	Eubalaena japonica	Е	Uncommon
Sei whale	Balaenoptera borealis	Е	Seen in summer and fall
Odontocetes (tootl	hed whales and dolpl	hins)	
Baird's beaked whale	Berardius bairdii	*	Occur April-October, pelagic
Cuvier's beaked whale	Ziphius cavirostris	*	Pelagic
False killer whale	Pseudorca crassidens	*	Occasional, pelagic
Hubb's beaked whale	Mesoplodon carlhubbsi	*	Pelagic

Table E-17. Marine Mammals Common in the NMFS Northwest Region (continued)

Common Name	Scientific Name	Federal Status under ESA	Distribution
Killer whale	Orcinus orca	*/E	Southern Resident population listed as endangered. Inshore year-round.
Stejneger's beaked whale	Mesoplodon stejnegeri	*	Pelagic
Sperm whale	Physeter macrocephalus	Е	Seen spring-fall, generally pelagic
Pacific white-sided dolphin	Lagenorhynchus obliquidens	*	Year-round resident, generally pelagic, nearshore in deep water
Pygmy sperm whale	Kogia breviceps	*	Pelagic
Northern right whale dolphin	Lissodelphis borealis	*	Uncommon
Risso's dolphin	Grampus griseus	*	Occur spring-fall, pelagic
Short-finned pilot whale	Globicephala macrorhynchus	*	Uncommon
Short-beaked common dolphin	Delphinus delphis	*	Rare, pelagic
Striped dolphin	Stenella coeruleoalba	*	Rare, pelagic
Dall's porpoise	Phocoenoides dalli	*	Year-round resident, pelagic; nearshore in deep water
Harbor porpoise	Phocoena phocoena	*	Coastal in bays, estuaries, and rivers; frequent offshore banks

Source: Geraci and Lounsbury 2005 Notes: CH-Critical Habitat in the ROI E-Federally listed as endangered T-Federally listed as threatened *- only protected under MMPA

Table E-18. Marine Mammals Common in the NMFS Alaska Region

Common Name	Scientific Name	Federal Status under ESA	Distribution
Otariids (eared se	als or sea lions)		
Bearded seal	Erignathus barbatus	*	Occur along continental shelf of Beaufort, Chukchi, and Bering Seas
Northern fur seal	Callorhinus ursinus	*	Found in Pribilof Islands and San Miguel Island, breeding areas, occur summer-fall
Steller sea lion	Eumetopias jubatus	T/E/CH	Distributed around North Pacific rim, northward to Bering Sea and along eastern shore of Kamchatka Peninsula, Gulf of Alaska, and Aleutian Islands
Phocids (true or ea	arless seals)		
Harbor seal	Phoca vitulina	*	Year-round resident, northern extent is Bristol Bay/Kuskokwim Bay area
Northern elephant seal	Mirounga angustirostris	*	Males feed near eastern Aleutian Islands, and in Gulf of Alaska
Ribbon seal	Histriophoca fasciata	*	Found in Bering and Chukchi seas; winter-spring, offshore along ice front; summer range unknown; breeds along ice front
Ringed seal	Phoca hispida	*	Found in southern Bering Sea
Spotted seal	Phoca largha	*	Occur along continental shelf of Beaufort, Chukchi, and Bering Seas
Odobenids (walru	\mathbf{s})		
Walrus	Odobenus rosmarus divergens	*	Found in shallow water areas, close to ice or land; geographic range mainly in Bering and Chukchi Seas ice pack.
Mysticetes (baleen	whales)		
Blue whale	Balaenoptera musculus	Е	Occur from the Gulf of Alaska to the Aleutian Islands, pelagic, may frequent coastal waters and shallow banks
Bowhead whale	Balaena mysticetus	Е	Occur in the coastal and offshore regions, mostly along ice fronts and leads, migratory
Fin whale	B. physalus	Е	Common in summer, generally pelagic, visits coastal waters in many areas, migratory
Gray whale	Eschrichtius robustus	*	Migrate along the Alaskan coast in winter and early spring; inhabit the eastern Alaskan waters during summer; occur in both the Bering and Chukchi seas

Table E-18. Marine Mammals Common in the NMFS Alaska Region (continued)

Common Name	Scientific Name	Federal Status under ESA	Distribution	
Humpback whale	Megaptera novaeangliae	Е	Common in summer, coastal in many areas, migratory	
Minke whale	B. acutorostrata	*	Common in summer, frequent coastal regions, bays, and offshore banks	
North Pacific right whale	Eubalaena japonica	Е	Occur in Gulf of Alaska and Bering Sea	
Sei whale	Balaenoptera borealis	Е	Occur in southern Alaska during summer and fall, pelagic	
Odontocetes (tootl	ned whales and dolpl	nins)		
Baird's beaked whale	Berardius bairdii	*	Occur in southern part of Alaska during winter, pelagic	
Beluga whale	Delphinapterus leucas	E (Cook Inlet Stock only)	Coastal in bays, estuaries, and rivers; migratory along leads; winter offshore in pack ice	
Cuvier's beaked whale	Ziphius cavirostris	*	Occur in the Aleutian islands, pelagic	
Killer whale	Orcinus orca	*	Common, inhabit coastal waters throughout SE Alaska, Gulf of Alaska, and Aleutian Islands	
Dall's porpoise	Phocoenoides dalii	*	Occur south of the Bering Strait, pelagic, nearshore in deep water, found frequently in inside waters of SE Alaska	
Harbor porpoise	Phocoena phocoena	*	Occur year-round in SE Alaska; coastal in bays, estuaries, and rivers; frequent offshore banks	
Narwhal	Monodon monoceros	*	Rare, usually associated with pack ice and deep water	
Pacific White- sided dolphin	Lagenorynchus obliquidens	*	Common in Aleutian Islands in summer, pelagic, nearshore in deep water	
Stejneger's beaked whale	Mesoplodon stejnegeri	*	Pelagic	
Sperm whale	Physeter macrocephalus	Е	Common in summer, mostly males, generally pelagic	
Mustelids (otters)	•	•	•	
Northern sea otter	Enhydra lutris keyoni	T (southwest DPS)	Lives in shallow water areas along the shores of the North Pacific	

Table E-18. Marine Mammals Common in the NMFS Alaska Region (continued)

Common Name	Scientific Name	Federal Status under ESA	Distribution
Polar bear	Ursus maritimus	Т	Rear round resident of the Arctic Circle

Source: Geraci and Lounsbury 2005, USFWS 2009

Notes: CH - Critical Habitat in the ROI

E – Federally listed as endangered

T – Federally listed as threatened

* – only protected under MMPA

Table E-19. Marine Mammals Common in the NMFS Pacific Islands Region

Common Name	Scientific Name	Federal Status under ESA	Distribution
Phocids (true or ea	rless seals)	1	
Hawaiian Monk seal	Monachus schauinslandi	E/CH	Most common northwest of the main seven-island chain
Mysticetes (baleen	whales)		
Blue whale	Balaenoptera musculus	Е	Population thought to occur in deeper offshore waters
Bryde's whale	Balaenoptera edensi	*	Occurs throughout the main seven island chain January through April
Fin whale	Balaenoptera physalus	Е	Occurs in winter
Humpback whale	Megaptera novaeangliae	Е	Occurs throughout the main seven island chain January through April
Minke whale	Balaenoptera acutorostrata	*	Occurs near Leeward Island
North Pacific right whale	Eubalaena japonica	*	Rare, most likely stray individuals from more northern populations
Sei whale	Balaenoptera borealis	Е	In eastern North Pacific, population is migratory transient from coast of Mexico to Gulf of Alaska
Odontocetes (tooth	ed whales and dolph	ins)	
Blainville's beaked whale	Mesoplodon densirostris	*	Pelagic
Bottlenose dolphin	Tursiops truncatus	*	Common along the coastlines
Cuvier's beaked whale	Ziphius cavirostris	*	Rare
Dwarf sperm whale	Kogia sima	*	Pelagic
False killer whale	Pseudorca crassidens	*	Occasionally seen between the main Hawaiian islands, pelagic
Fin whale	Balaenoptera physalus	Е	Common in winter, visits coastal waters in many areas, migratory
Fraser's dolphin	Lagenodelphis hosei	*	Pelagic
Killer whale	Orcinus orca	*	Rare
Melon-headed whale	Peponocephala electra	*	Occasionally seen between the main Hawaiian islands, pelagic
Pantropical spotted dolphin	Stenella attenuata	*	Common along the coastlines
Pygmy killer whale	Feresa attenuata	*	Occasionally seen between the main Hawaiian islands, pelagic

Table E-19. Marine Mammals Common in the NMFS Pacific Islands Region (continued)

Common Name	Scientific Name	Federal Status under ESA	Distribution
Pygmy sperm whale	Kogia breviceps	*	Pelagic
Rough-toothed dolphin	Steno bredanensis	*	Pelagic
Short-finned pilot whale	Globicephala macrorhynchus	*	Occasionally between the main Hawaiian islands, pelagic
Sperm whale	Physeter macrocephalus	Е	In deeper waters off Hawaii, year-round resident
Striped dolphin	Stenella coeruleoalba	*	Pelagic
Spinner dolphin	Stenella longirostris	*	Pelagic and coastal, daytime in shallow bays

Source: Geraci and Lounsbury 2005 Notes: CH – Critical Habitat in the ROI E – Federally listed as endangered * – only protected under MMPA

APPENDIX F

NATIONAL MARINE MAMMAL STRANDING NETWORK AND DISENTANGLEMENT NETWORK MEMBERS

Marine Mammal Stranding Network

Organization/Individual	Location	Authority	Rehabilitation (NMFS Species)
NMFS Northeast Region			
Allied Whale, College of the Atlantic	Bar Harbor, ME	SA	N/A
Maine Department of Marine Resources	Boothbay Harbor, ME	109(h)	N/A
University of New England	Biddeford, ME	SA	Pinnipeds, Small Cetaceans
The Whale Center of New England	Gloucester, MA	Designee of NEAQ	N/A
New England Aquarium (NEAQ)	Boston, MA	SA	Pinnipeds, Small Cetaceans
The National Marine Life Center, Inc.	Buzzards Bay, MA	Designee of NEAQ	Pinnipeds
International Fund for Animal Welfare (IFAW)- Cape Cod Stranding Network	Buzzards Bay, MA	SA	N/A
Cape Cod National Seashore	Wellfleet, MA	109(h)	N/A
Mystic Aquarium	Mystic, CT	SA	Pinnipeds, Small Cetaceans
Riverhead Foundation for Marine Research	Riverhead, NY	SA	Pinnipeds, Small Cetaceans
Marine Mammal Stranding Center	Brigantine, NJ	SA	Pinnipeds
MERR Institute, Inc.	Nassau, DE	Designee of Delaware DNREC	N/A
Maryland Department of Natural Resources, Cooperative Oxford Laboratory	Oxford, MD	109(h)	N/A
National Aquarium in Baltimore	Baltimore, MD	SA	Pinnipeds, Small Cetaceans
Smithsonian Institute, National Museum of Natural History	Washington, D.C.	SA	N/A
Virginia Aquarium and Marine Science Center	Virginia Beach, VA	SA	Pinnipeds
Virginia Institute of Marine Science, College of William and Mary	Gloucester Point, VA	SA	N/A
NMFS Southeast Region			
Duke University Marine Laboratory	Beaufort, NC	Designee of UNCW	N/A
NMFS, SEFSC Beaufort Laboratory	Beaufort, NC	109(h)	N/A
NC State College of Veterinary Medicine, Center for Marine Science and Technologies	Morehead City, NC	Designee of UNCW	N/A
University of North Carolina at Wilmington (UNCW), Biological Sciences	Wilmington, NC	SA	N/A

Organization/Individual	Location	Authority	Rehabilitation (NMFS Species)		
NMFS Southeast Region (continued)					
North Carolina Aquarium at Fort Fisher	Fort Fisher, NC	109(h)	N/A		
Coastal Carolina University	Conway, SC	SA	N/A		
National Ocean Service (NOS) Charleston Laboratory	Charleston, SC	109(h)	N/A		
South Carolina Wildlife and Marine Resources Division	Charleston, SC	109(h)	N/A		
Georgia Department of Natural Resources, Non-Game Endangered Wildlife Program	Brunswick, GA	109(h)and SA	N/A		
Clearwater Marine Aquarium	Clearwater, FL	SA	Small Cetaceans		
Dynamac Corporation	Kennedy Space Center, FL	SA	N/A		
FWC Apalachicola National Reserve	Eastpoint, FL	109(h)	N/A		
Gulf Islands National Seashore	Gulf Breeze, FL	109(h)	N/A		
Gulf World Marine Park	Panama City Beach, FL	SA	Small Cetaceans		
Harbor Branch Oceanographic Institute, Inc.	Fort Pierce, FL	SA	N/A		
Hubbs-SeaWorld Research Institute	Orlando, FL	SA	N/A		
Marine Animal Rescue Society	Miami, FL	SA	Small Cetaceans		
Marine Mammal Conservancy, Inc.	Key Largo, FL	SA	Small Cetaceans		
Marine Mammal Stranding Network-Southwest Region	Cape Coral, FL	SA	N/A		
Mote Marine Laboratory	Sarasota, FL	SA	Small Cetaceans		
NMFS, SEFSC Miami Laboratory	Miami, FL	109(h)	N/A		
NMFS, SEFSC Panama City Laboratory	Panama City, FL	109(h)	N/A		
SeaWorld Orlando	Orlando, FL	SA	Pinnipeds		
The Florida Aquarium	Tampa, FL	SA	N/A		
Emerald Coast Wildlife Refuge, Inc	Destin, FL	SA	N/A		
Northwest Florida Aquatic Preserves Office, FDEP	Milton, FL	109(h)	N/A		
Marterra Foundation, Inc.	Mobile, AL	SA	N/A		
Gulf Islands National Seashore	Ocean Springs, MS	109(h)	N/A		
Institute for Marine Mammal Studies	Gulfport, MS	SA	Small Cetaceans		
Mississippi Department of Marine Resources	Biloxi, MS	109(h)	N/A		
NMFS, SEFSC Pascagoula Laboratory	Pascagoula, MS	109(h)	N/A		
Louisiana Marine Mammal Stranding Network- Audubon Aquarium of the Americas	New Orleans, LA	SA	Small Cetaceans		
Louisiana Department of Wildlife and Fisheries	Lake Charles, LA	109(h)	N/A		
Aransas National Wildlife Refuge	Austwell, TX	109(h)	N/A		
NMFS, SEFSC Galveston Laboratory	Galveston, TX	109(h)	N/A		
Texas Marine Mammal Stranding Network (TMMSN)	Galveston, TX Corpus Christi, TX	SA	Small Cetaceans		

Organization/Individual	Location	Authority	Rehabilitation (NMFS Species)
NMFS Southeast Region (continued)		
Texas State Aquarium	Corpus Christi, TX	Designee of TMMSN	Small Cetaceans
Texas Parks and Wildlife	Austin, TX	109(h)	N/A
Virgin Islands Division of Fish and Wildlife	Frederiksted, VI	109(h)	N/A
Puerto Rico Department of Natural and Environmental Resources (PRDNER)	Santurce, PR	109(h)/SA	N/A
Mayaguez Zoo	Mayaguez, PR	Designee of PRDNER	Pinnipeds
NMFS Southwest Region			
Northcoast Marine Mammal Center	Crescent City, CA	SA	Pinnipeds, Small Cetaceans
The Marine Mammal Center	Sausalito, CA	SA	Pinnipeds, Small Cetaceans
Long Marine Laboratory, University of California at Santa Cruz	Santa Cruz, CA	SA	Small Cetaceans
Long Beach Animal Control	Long Beach, CA	109(h)	N/A
Santa Barbara Marine Mammal Center	Santa Barbara, CA	SA	Pinnipeds, Small Cetaceans
Santa Barbara Museum of Natural History	Santa Barbara, CA	SA	N/A
Fort MacArthur Marine Mammal Care Center	San Pedro, CA	SA	Pinnipeds, Small Cetaceans
Pacific Marine Mammal Center	Laguna Beach, CA	SA	Pinnipeds, Small Cetaceans
SeaWorld San Diego	San Diego, CA	SA	Pinnipeds, Small Cetaceans
Los Angeles County Museum of Natural History	Los Angeles, CA	SA	N/A
Moss Landing Marine Laboratories	Moss Landing, CA	SA	N/A
NMFS Southwest Fisheries Science Center	La Jolla, CA	109(h)	N/A
California Academy of Sciences, Department of Ornithology & Mammalogy	San Francisco, CA	SA	N/A
Humboldt State University, Vertebrate Museum	Arcata, CA	SA	N/A
California Wildlife Center	Malibu, CA	109(h)	N/A
Marine Animal Rescue	Topanga, CA	109(h)	N/A
Channel Islands Marine and Wildlife Institute	Goleta, CA	SA	Pinnipeds, Small Cetaceans
Los Angeles County Lifeguards	Los Angeles County, CA	109(h)	N/A
Wildrescue	Malibu, CA	109(h)	N/A
NMFS Northwest Region		1 - '	
Cascadia Research Collective	Olympia, WA	Contingency Plan	N/A
Central Puget Sound Marine Mammal Stranding Network	Whidbey Island, WA	SA	N/A
Dungeness National Wildlife Refuge	Port Angeles, WA	109(h)	N/A

Organization/Individual	Location	Authority	Rehabilitation (NMFS Species)
NMFS Northwest Region (continued)		<u> </u>	
Edmonds Animal Control	Edmonds, WA	109(h)	N/A
Makah Tribe	Neah Bay, WA	Contingency Plan/Designee (NMFS, NWR)	N/A
NMFS, Northwest Regional Office	Seattle, WA	109(h)	N/A
NMFS, Northwest Fisheries Science Center	Seattle, WA	109(h)	N/A
NMFS, National Marine Mammal Laboratory	Seattle, WA	109(h)	N/A
Olympic Coast National Marine Sanctuary	Port Angeles, WA	109(h)	N/A
Olympic Coast National Park	Port Angeles, WA	109(h)	N/A
Point Defiance Zoo and Aquarium	Tacoma, WA	Contingency Plan	Inactive
East Jefferson County Marine Mammal Stranding Network	Port Townsend, WA	SA	N/A
Progressive Animal Welfare Society	Lynwood, WA	Contingency Plan	Pinnipeds
Killer Whale Tales	Seattle, WA	Designee (NMFS, NWR)	N/A
Seattle Animal Control	Seattle, WA	109(h)	N/A
Seattle Parks and Recreation	Seattle, WA	109(h)	N/A
San Juan County Marine Mammal Stranding Network	Friday Harbor, WA	Contingency Plan	N/A
The Whale Museum	Friday Harbor, WA	SA	N/A
Washington Department of Fish and Wildlife	Olympia, WA	109(h)	N/A
Whatcom County Marine Mammal Stranding Network	Bellingham, WA	Designee (NMFS, NWR)	N/A
Wolf Hollow Wildlife Rehabilitation Center	Friday Harbor, WA	Contingency Plan	Pinnipeds
Wolftown Rehabilitation	Vashon Island, WA	Designee (NMFS, NWR)	N/A
Free Flight Wildlife Rehabilitation Center	Bandon, OR	Designee (NMFS, NWR)	Pinnipeds
Oregon State Police	Statewide	109(h)	N/A
Oregon Coast Aquarium	Newport, OR	Designee (NMFS, NWR)	Inactive
Oregon Department of Fish and Wildlife	Salem, OR	109(h)	N/A
Oregon Institute of Marine Biology	Charleston, OR	SA	N/A
Oregon State University	Newport, OR	SA	N/A
Portland State University	Portland, OR	SA	N/A

Organization/Individual	Location	Authority	Rehabilitation (NMFS Species)
NMFS Alaska Region		-	
Alaska SeaLife Center	Seward, AK	SA	Pinnipeds, Small Cetaceans
Aleut Community of St. Paul Island Tribal Government	St. Paul Island, AK	SA	N/A
Alaska Sea Otter and Stellar Sea Lion Commission	Anchorage, AK	SA	N/A
Alaska Whale Foundation	Petersburg, AK	SA	N/A
University of Alaska Fairbanks- Museum of the North	Fairbanks, AK	SA	N/A
Andy Aderman, Togiak National Wildlife Refuge	Dillingham, AK	109(h)	N/A
Kimberly Beckman, Alaska Department of Fish and Game	Fairbanks, AK	109(h)	N/A
Jamie King, Alaska Department of Fish and Game	Haines, AK	109(h)	N/A
Reid Brewer, University of Alaska, Fairbanks/Sea Grant	Dutch Harbor, AK	Affiliate with Kate Wynne's SA	N/A
Dr. Kathy Burek	Eagle River, AK	Affiliate w/ASLC's SA	N/A
Gary Frietag, Southern Southeast Regional Aquaculture Association	Ketchikan, AK	SA	N/A
Chris Gabriele, National Park Service, Glacier Bay National Park	Glacier Bay, AK	109(h)/SA	N/A
Eileen Henniger, Yakutat Tribe	Yakutat, AK	109(h)	N/A
Lauri Jemison, Alaska Department of Fish and Game	Juneau, AK	109(h)	N/A
North Gulf Oceanic Society	Homer, AK	SA	N/A
Lori Quakenbush, Alaska Department of Fish and Game	Fairbanks, AK	109(h)	N/A
Gay Sheffield, Alaska Department of Fish and Game	Nome, AK	109(h)	N/A
Jan Straley, University of Alaska Southeast, Sitka Campus	Sitka, AK	SA	N/A
Dr. Rachel Dziuba, Bridge Veterinary Services	Juneau, AK	SA	N/A
Jamie Womble, National Park Service, Glacier Bay National Park	Juneau, AK Glacier Bay, AK	109(h)	N/A
Kate Wynne, University of Alaska, Fairbanks/Sea Grant	Kodiak, AK	SA	N/A
NMFS Pacific Islands Region			
American Samoa Department of Marine and Wildlife Resources	Pago Pago, AS	SA/109(h)	N/A
Guam Department of Agriculture Hawaii Pacific University (HPU)	Hagatana, GU Honolulu, HI	SA/109(h) SA	N/A N/A

Organization/Individual	Location	Authority	Rehabilitation (NMFS Species)
NMFS Pacific Islands Region (conti	nued)	-	
Hawaiian Islands Humpback Whale National Marine Sanctuary	Kihei, HI	109(h)	N/A
Maui Marine Mammal Response Program	Kihei, HI	TBD	N/A
Hawaii State Division of Aquatic Resources	Honolulu, HI	109(h)	N/A
Northern Mariana College	Saipan, MP	SA/109(h)	N/A
University of Hawaii, Hilo	Hilo, HI	Designee of HPU	N/A
NMFS Pacific Islands Fisheries Science Center	Honolulu, HI	109(h)	Pinnipeds

Marine Mammal Disentanglement Network

Individual	Organization	Location	Responder Level
NMFS Northeast Region			
Charles Mayo	Provincetown Center for Coastal Studies (PCCS)	Provincetown, MA	5
Scott Landry	PCCS	Provincetown, MA	5
David Morin	NMFS, Northeast Regional Office, Protected Resources Division	Gloucester, MA	5
Chris Slay	New England Aquarium (NEAQ)	Boston, MA	5
Jamison Smith	NMFS, Northeast Regional Office, Protected Resources Division	Gloucester, MA	4
Mackie Greene	Campobello Whale Rescue Team	Campobello Island, New Brunswick, Canada	4
Brian Sharp	PCCS	Provincetown, MA	4
Sean Todd	Allied Whale, College of the Atlantic	Bar Harbor, ME	3
Michael Neelon	N/A	ME	3
Tom Fernald	N/A	ME	3
Jooke Robbins	PCCS	Provincetown, MA	3
Moira Brown	NEAQ	Boston, MA	3
Lisa Conger	NEAQ	Boston, MA	3
Amy Knowlton	NEAQ	Boston, MA	3
Monica Zani	NEAQ	Boston, MA	3
Scott Kraus	NEAQ	Boston, MA	3
Phil Hamilton	NEAQ	Boston, MA	3
Steve Brown	International Fund for Animal Welfare (IFAW)	Onboard IFAW's Song of the Whale	3
Timothy Cole	NMFS, Northeast Fisheries Science Center	Woods Hole, MA	3
Fred Wenzel	NMFS, Northeast Fisheries Science Center	Woods Hole, MA	3
Lisa Sette	PCCS	Provincetown, MA	3
Glenn Salvador	NMFS, Northeast Regional Office	Belle Haven, VA	3
Mark Swingle	Virginia Aquarium and Marine Science Center	Virginia Beach, VA	3
Susan Barco	Virginia Aquarium and Marine Science Center	Virginia Beach, VA	3
Jeff Thompson	Virginia Aquarium and Marine Science Center	Virginia Beach, VA	3
NMFS Southeast Region			
Clay George	Georgia Department of Natural Resources (GADNR)	Brunswick, GA	4
Mark Dodd	GADNR	Brunswick, GA	4
William McLellan	Biological Sciences and Center for Marine Science, University of North Carolina, Wilmington	Wilmington, NC	3
Andrew Read	Duke University Marine Laboratory	Beaufort, NC	3
Andrew Westgate	Duke University Marine Laboratory	Beaufort, NC	3

Individual Organization		Location	Responder Level
NMFS Southeast Region (c	ontinued)		
Keith Rittmaster	North Carolina Maritime Museum	Beaufort, NC	3
Adam MacKinnon	GADNR	Brunswick, GA	3
Brad Winn	GADNR	Brunswick, GA	3
Kate Sparks	GADNR	Brunswick, GA	3
Tom Pitchford	Florida Fish and Wildlife Conservation Commission (FWC)	Jacksonville, FL	3
Andy Garrett	FWC	Jacksonville, FL	3
Barb Zoodsma	NMFS, Southeast Regional Office, Protected Resources Division	Fernandina Beach, FL	3
Anthony Martinez	NMFS, Southeast Fisheries Science Center	Miami, FL	3
Alicia Windham-Reid	U.S. Geological Survey	Gainesville, FL	3
Bill Foster	N/A	NC	3
John Pieno	N/A	NC	3
Lou Browning	N/A	NC	3
NMFS Alaska Region			
Kate Wynne	University of Alaska Fairbanks /Sea Grant	Kodiak, AK	4
Chris Gabriele	Glacier Bay National Park Tenakee Springs, AK		4
Jan Straley	University of Alaska Southeast	Sitka, AK	4
Fred Sharpe	Alaska Whale Foundation	Petersburg, AK	4
Pieter Folkens	Alaska Whale Foundation	Petersburg, AK	3
Sean Hanser	Alaska Whale Foundation	Petersburg, AK	3
Sara Graef	Alaska Whale Foundation	Petersburg, AK	3
Bree Witteveen	University of Alaska Fairbanks /Sea Grant	Kodiak, AK	3
Steve Lewis	N/A	Tenakee Springs, AK	3
Dan Vos	N/A	Anchorage, AK	3
Bob Foy	University of Alaska Fairbanks	Kodiak, AK	3
Mark Witteveen	Alaska Department of Fish and Game	Kodiak, AK	3
Jim Wisher	NMFS Office of Law Enforcement	Homer, AK	3
Tim Lebling	Alaska Sea Life Center	Seward, AK	3
Janet Neilson	Glacier Bay National Park		3
Don Holmes	Petersburg Marine Mammal Center	Petersburg, AK	3
Barry Bracken	Petersburg Marine Mammal Center	Petersburg, AK	3
Dennis Thaute	NMFS Office of Law Enforcement	Homer, AK	3
Aleria Jensen	NMFS Alaska Regional Office, Protected Resources Division	NMFS Alaska Regional Office,	
Kaja Brix	NMFS Alaska Regional Office, Protected Resources Division	Juneau, AK	3
NMFS Pacific Islands Regi			
Edward Lyman	NOS, Hawaiian Islands Humpback Whale National Marine Sanctuary (HIHWNMS)	Kihei, Maui, HI	5
David Mattila	NOS, HIHWNMS	Kihei, Maui, HI	5
Joe Arcenaux	NOAA Pacific Islands Regional		3

Individual	Individual Organization		Responder Level
NMFS Pacific Islands Region	(continued)		
Bart Bottoms	Veterinarian	HI	3
Brent Carman	Hawaii Department of Land and Natural Resources (DLNR)	Hawaii, HI	3
Marie Chapla-Hill	NOAA, Pacific Islands Fisheries Science Center	Oahu, HI	3
Mark Deakos	Hawaii Marine Mammal Research	Maui, HI	3
Skippy Hau	Hawaii DLNR	Maui, HI	3
Alistair Hebard	NOS, HIHWNMS	Kihei, Maui, HI	3
Ben LaCour	NOS, HIHWNMS	Kihei, Maui, HI	3
Greg Levine	N/A	Oahu, HI	3
Allan Ligon	NOS, HIHWNMS	Maui, HI	3
Charles Littnan	NOAA, Pacific Islands Fisheries Science Center	Oahu, HI	3
John Mitchell	Hawaii DLNR	Oahu, HI	3
David Nichols	Hawaii DLNR	Oahu, HI	3
Adam Pack	University of Hawaii, Hilo	Hawaii, HI	3
Rod Quigley	MOC	HI	3
Susan Richards	Hawaiian Marine Mammal Consortium	Hawaii, HI	3
David Schofield	NMFS, Pacific Islands Regional Office	Oahu, HI	3
Russell Sparks	Hawaii DLNR	Maui, HI	3
Kosta Stamoulis	Hawaii DLNR	Maui, HI	3
Grant Thompson	KIRC	HI	3
Jason Turner	University of Hawaii, Hilo	Hawaii, HI	3
Vaughan Tyndzik	Hawaii DLNR	Kauai, HI	3
Justin Viezebicke	NOS, HIHWNMS	Hawaii, HI	3
Jeff Walters	Hawaii DLNR	Oahu, HI	3
Paul Wong	NOS, HIHWNMS	Oahu, HI	3
Suzanne Yin	Hawaiian Marine Mammal Consortium	Hawaii, HI	3
Chad Yoshinago	NOAA, Pacific Islands Fisheries Science Center	Oahu, HI	3
NMFS Southwest Region			
*The NMFS Southwest Region	Disentanglement Network is currently in are the current Disentanglement Team		sponder Levels
David Casper	Long Marine Laboratory, University of California, Santa Cruz	Santa Cruz, CA	N/A
Pieter Folkens	Alaska Whale Foundation	Benecia, CA	N/A
Dean Gomersall	Pacific Marine Mammal Center	Laguna Beach, CA	N/A
Jim Harvey	Moss Landing Marine Laboratories	Moss Landing, CA	N/A
Peter Howorth	SBMMC Santa Barbara Marine Mammal Center	Santa Barbara, CA	N/A
Peter Wallerstein	Marine Animal Rescue	Topanga, CA	N/A
Keith Yip	SeaWorld San Diego	San Diego, CA	N/A
NMFS Northwest Region			
	Disentanglement Network is currently i	n development, and Re	sponder Levels

F-9



APPENDIX G

NMFS PERMIT No. 932-1489-10



UNITED STATES DEPARTMENT OF COMMERCE National Oceanic and Atmospheric Administration

NATIONAL MARINE FISHERIES SERVICE Silver Spring, MD 20910

JUN 2 0 2008

Teri Rowles, D.V.M., Ph.D. National Coordinator, MMHSRP Office of Protected Resources National Marine Fisheries Service 1315 East-West Highway Silver Spring, Maryland 20910

Dear Dr. Rowles:

Enclosed is an amendment to Permit No. 932-1489-09, for enhancement and research activities on marine mammals. The amendment has been assigned Permit No. 932-1489-10 and the changes to specific Terms and Conditions are reflected in bold font in the attached permit. This permit amendment is effective upon your signature and valid through June 30, 2009 or until the new permit (application File No. 932-1905) is issued, whichever comes first. Please note that this permit amendment replaces all previous versions of the permit.

Both an original and a "file copy" of the signature page are enclosed with your amended permit. Please sign and date both signature pages where indicated, keeping the original with the permit for your records. You must return the "file copy" signature page, with your dated signature, to this office as proof of your acceptance of the permit. Please return the signature page marked "file copy" to the Chief, Permits Division (F/PR1), 1315 East-West Highway, Silver Spring, MD 20910. You may also submit the "file copy" of the signature page by facsimile to 301-427-2521 and confirm it by mail.

As the Responsible Party of this amended permit, you are ultimately responsible for all activities of any individual operating under its authority. Therefore, you should read all sections of the amended permit carefully before signing it and before conducting any activities pursuant to the amended permit. If you have any problems or questions, please contact Amy Sloan or Carrie Hubard at 301-713-2289 before signing the amended permit.

Sincerely,

P. Michael Payne
Chief, Permits, Conservation

and Education Division
Office of Protected Resources

Enclosure





UNITED STATES OEPARTMENT OF COMMERCE National Oceanic and Atmospheric Administration

NATIONAL MARINE FISHERIES SERVICE Silver Spring, MD 20910

NMFS Permit No. 932-1489-10 Expiration Date: June 30, 2009

SCIENTIFIC RESEARCH and ENHANCEMENT PERMIT TO TAKE MARINE MAMMALS

Authorization

The Marine Mammal Health and Stranding Response Program (MMHSRP), Office of Protected Resources, National Marine Fisheries Service (NMFS) [Responsible Party and Principal Investigator (PI): Dr. Teri Rowles], is hereby authorized to take marine mammals in the manner specified below for the purpose of scientific research and enhancement, subject to the provisions of the Marine Mammal Protection Act of 1972 (MMPA; 16 U.S.C. 1361 *et seq.*), the Regulations Governing the Taking and Importing of Marine Mammals (50 CFR part 216), the Endangered Species Act of 1973, as amended (ESA; 16 U.S.C. 1531 *et seq.*), the Regulations Governing the Taking, Importing, and Exporting of Endangered and Threatened Fish and Wildlife (50 CFR parts 222-226), the Fur Seal Act of 1966, as amended (FSA; 16 U.S.C. 1151 *et seq.*), and the Terms and Conditions hereinafter set out. **This permit, as amended, supersedes all previous versions.**

Abstract

The purposes of the authorized activities, as stated in the application, are to: (1) collect, receive, preserve, label, and transport marine mammal cadavers, hard parts, tissue, and fluid samples for physical, chemical, or biological analyses, import, and export; (2) take stranded or distressed marine mammals and endangered or threatened species; (3) salvage specimens from dead marine mammals and endangered or threatened species; (4) conduct aerial surveys to locate imperiled marine mammals or survey the extent of disease outbreaks or die-offs; (5) harass marine mammals on land incidental to other MMHSRP activities authorized by this permit; and (6) develop and maintain cell lines from species under NMFS jurisdiction.

- A. Number and Kind(s) of Marine Mammals and Location(s) [50 CFR 217.36(a)(i)]
 - 1. PROJECT I SPECIMEN COLLECTION: MARINE MAMMAL AND ENDANGERED OR THREATENED SPECIES
 - a. At any time of the year, the Permit Holder, PI, and Co-investigators (CIs) [hereinafter "Researchers"] may, subject to the conditions herein, collect, receive, analyze, archive, and import/export (worldwide), unlimited numbers and kinds of specimens, including cell lines, from the following marine mammal and endangered or threatened species:
 - 1) Order Cetacea; and
 - 2) Order Pinnipedia (except walrus).





- b. The specimens authorized in A.1.a. may be taken from any of the following sources:
 - 1) On-going live animal capture/release programs as authorized under Part A.2.
 - 2) Live animal capture/release as part of a disease, emergency response or die-off investigation;
 - 3) Live animals stranded or in rehabilitation (specimens may include biopsies);
 - 4) Captive animals when sampling is beyond the scope of normal husbandry;
 - 5) Directly taken in fisheries for such animals where such taking is legal and humane;
 - 6) Killed during subsistence harvests by native communities;
 - 7) Killed incidental to commercial fishing operations;
 - 8) Killed incidental to other human activities (e.g., ship strikes, blasting, etc.);
 - 9) Found dead on the beach or at sea;
 - 10) Found dead as part of NOAA investigations (e.g., hazmat spills, oil spills, harmful algal blooms, etc.);
 - 11) Found on the beach or on land within 1/4 mile of the ocean (bones, teeth or ivory of any dead animal);
 - 12) Soft parts sloughed, excreted, or discharged; or
 - 13) Specimens from other permitted research and authorized activities.
- c. Researchers may receive/possess samples taken from species of the Order Sirenia, polar bear (*Ursus maritimus*), sea otter (*Enhydra lutris*), and marine otter (*Lontra felina*).

2. PROJECT II - ENHANCEMENT ACTIVITIES: MARINE MAMMALS AND ENDANGERED OR THREATENED SPECIES

- a. Researchers may "take", as defined in the MMPA and ESA¹, live marine mammals that are stranded; entangled; disentangled; trapped out of habitat; in peril (e.g., in vicinity of an oil spill); injured; part of a population that is experiencing or has experienced a die-off, unusual mortality event, or repeat morbidity/mortality event; extra-limital; and nuisance marine mammals and endangered or threatened species by the following activities:
 - 1) Capture/release or if capture is not necessary, use means available (as approved by the Permit Holder/PI or a CI) to lure trapped or nuisance animals out to sea or deter them away from an area of imminent danger;
 - 2) Treat distressed conditions, including temporary captivity in an adequate treatment or rehabilitation facility;
 - 3) Disentangle from gear, ropes or other material which may be adversely affecting the animal;
 - 4) Transport for rehabilitation or return to wild;
 - 5) Attach tags to and/or biopsy; conduct auditory brainstem response and auditory evoked potential procedures; or
 - 6) Euthanize animals for humane or medical reasons (see B.2.b.).
- b. Researchers may harass marine mammals during aerial surveys to locate imperiled marine mammals or to survey the extent of a disease outbreak or dieoff.
- c. Researchers may harass marine mammals on land incidental to MMHSRP activities authorized by this permit.

NMFS Permit No. 932-1489-10 Expiration Date: June 30, 2009

¹As defined in the MMPA and promulgating regulations, "take" means to harass, hunt, collect, capture, or kill, or to attempt to harass, hunt, collect capture, or kill any marine mammal; as defined in the ESA, "take" means to harass, harm, pursue, hunt, shoot, wound, kill, trap, or collect, or attempt to engage in such conduct.

- 3. PROJECT III IMPORT/EXPORT OF LIVE MARINE MAMMALS [MMPA §109(h)]
 - a. At any time of the year, Researchers may import/export (worldwide), non-listed marine mammals, for medical treatment, from the following species:
 - 1) Order Cetacea (except endangered or threatened species); and
 - 2) Order Pinnipedia (except walrus and endangered species).
- B. Research/Enhancement Conditions [50 CFR 216.36(b)]
 - 1. PROJECT I SPECIMEN COLLECTION: MARINE MAMMALS AND ENDANGERED OR THREATENED SPECIES
 - a. The Working Group on Unusual Marine Mammal Mortality Events (WGUMMME) will provide advice on any live animal investigative activities.
 - b. Only experienced and trained personnel will perform any live animal investigative activities.
 - c. Samples in A.1.c. may be acquired and possessed only if the samples were taken under authority of a U.S. Fish and Wildlife Service permit or authorization and samples were taken in a humane manner.
 - 2. PROJECT II ENHANCEMENT ACTIVITIES: MARINE MAMMALS AND ENDANGERED OR THREATENED SPECIES
 - a. Tagging
 - 1) Prior to release, Researchers may tag marine mammals and threatened or endangered species undergoing rehabilitation;
 - 2) Animals entangled in rope or other debris may be tagged and monitored; and
 - 3) Only experienced personnel can apply and deploy tags by acceptable means.

4

b. <u>Euthanasia</u>

- 1) For ESA-listed species, the NMFS National Stranding Coordinator(s) must be consulted and provide approval (verbal or written), in advance, of euthanasia for humane or medical purposes; and
- 2) For both MMPA and ESA-listed species, euthanasia must only be performed by an attending, experienced, and licensed veterinarian or other qualified individual according to applicable laws governing state veterinary practices.
- 3. PROJECT III IMPORT/EXPORT OF LIVE MARINE MAMMALS (MMPA §109(h))
 - a. Researchers may only import or export non-listed marine mammals for medical treatment, rehabilitation or return to wild (including the return of extra-limital animals).
 - b. The Convention on International Trade in Endangered Species (CITES) shall apply to imports and exports authorized in this Project.

4. PROJECTS I, II and III

- a. The following individuals may participate in the conduct of the activities authorized herein: Teri Rowles, Ph.D., D.V.M. (Responsible Party/PI) and Janet Whaley, D.V.M. (CI). Dr. Rowles or Dr. Whaley may designate additional individuals to participate as CIs in the conduct of the research and enhancement activities authorized herein. Each additional CI must receive a letter from Dr. Rowles or Dr. Whaley confirming his/her status and detailing specific roles and responsibilities, attached to a copy of this permit. Designation of CIs is at the sole discretion of the Permit Holder/PI and may be rescinded at any time.
- b. The Permit Holder/PI, or an identified CI with approval of the Permit Holder/PI, may designate members of the National Stranding or Disentanglement Network that hold Stranding Agreements, other network participants, and/or other federal, state or local agencies or their employees, and other qualified individuals as agents of the Permit Holder/PI authorized under this permit to conduct activities authorized herein.
- c. Researchers may conduct activities by the means and for the purposes described in the application, as limited by the Terms and Conditions of this

permit, and as otherwise authorized by the Permit Holder/PI or identified CIs.

- d. For marine mammal and endangered species stranding response activities (including capture/release activities), the Permit Holder/PI and/or CIs must:
 - 1) Notify the Permits, Conservation and Education Division, Office of Protected Resources (hereinafter "Permits Division"), prior to any capture/release activities;
 - 2) Only perform capture/release activities as advised by the WGUMMME for any live animal investigative activities (B.1.a.);
 - 3) Only perform capture/release activities in conjunction with researchers and managers for that stock or species;
 - 4) Process animals in small groups;
 - 5) Minimize handling time;
 - 6) Exercise caution when approaching all animals, particularly female/pup or female/calf pairs;
 - 7) Monitor all biopsy or tagging sites for possible infection;
 - 8) Keep animals cool and wet during triage and/or transport (when appropriate);
 - 9) Use standardized, humane methods for sterilization and sample collection; and
 - 10) Use scientifically reviewed and acceptable tagging and biopsy sampling techniques that are not considered controversial. In no instance will Researchers attempt to biopsy a cetacean anywhere on the front half of the animal.
- e. For large whale disentanglements, Researchers must:
 - 1) Approach the whales gradually to minimize or avoid any sort of startle response;
 - 2) Use caution when approaching mothers and calves; and

- 3) For the safety of the Researchers and whales, only use individuals that have been sufficiently trained, to the satisfaction of the Permit Holder/PI, to disentangle animals.
- f. Researchers must perform all activities and collect all samples in a humane manner.
- g. Researchers must not kill any animal for the express purpose of providing specimens to be obtained and/or imported/exported under this permit.
- h. Researchers must assign a permanent catalogue number, including any prior identification numbers, to all individuals or samples.

5. IMPORT/EXPORT REQUIREMENTS

- a. Researchers must not import specimens into the United States from marine mammals:
 - 1) Taken illegally in the country of origin or taken in a directed fishery, unless such taking is legal and humane;
 - 2) Taken in any high seas driftnet fishery after December 31, 1992;
 - Taken during any commercial whaling operation or any scientific whaling operation which does not meet the criteria established by the International Whaling Commission at the time of taking; or
 - 4) Deliberately killed for the purposes of fulfilling this permit.
- b. Researchers must comply with the requirements of the CITES for import and export [50 CFR part 23].
- c. Marine mammals and marine mammal parts imported under the authority of this permit must be taken, imported or exported in a humane manner, and in compliance with the Acts and any applicable foreign law. Importation of marine mammals and marine mammal parts is subject to the provisions of 50 CFR parts 14 and 216.
- d. All specimens imported into the United States must be accompanied by documentation giving a description of each animal from which specimen materials were taken including, if possible:
 - 1) Identification, age, size, sex, reproductive condition;

- 2) Date and location of collection;
- 3) Circumstances causing the death; and
- 4) The date and port of entry of each location.
- e. Any marine mammal part imported under the authority of this scientific research permit must not have been obtained as the result of a lethal taking that would be inconsistent with the Acts, unless specifically authorized in writing by the Office Director.
- f. The Permit Holder/PI must maintain records of the types, species, and numbers of specimens imported or exported, the importing or exporting country for each shipment, and circumstances surrounding the specimen acquisition (i.e., stranding, subsistence harvest, etc.).
- g. All specimen materials obtained under this authority shall be maintained according to accepted curatorial standards.
- h. <u>Designated Ports of Entry</u>: The USFWS Customs ports of entry (see Attachment A) are designated for the importation or exportation of wildlife and are referred to hereafter as "designated ports" (50 CFR 14.12). Please notify the USFWS wildlife inspectors at these ports at least 48 hours prior to import or export.

To use a port of entry other than the designated ports listed in Attachment A, Researchers must obtain a Designated Port Exception Permit from the USFWS as required in 50 CFR 14.31 and 14.32. Additional information may be obtained from the USFWS website. http://permits.fws.gov/.

6. DISPOSITION OF PARTS

- a. After completion of initial research goals, Researchers must deposit any remaining samples or specimens into a *bona fide* scientific collection that meets the minimum standards of collection, curation, and data cataloging as established by the scientific community.
- b. Researchers may dispose of carcasses, skeletal material, and soft parts from marine mammals and endangered species, as deemed appropriate and as limited by the MMPA, ESA, and FSA.

- 7. <u>Transfer of Specimens (50 CFR 216.37)</u>: Marine mammal and endangered species parts taken or imported under authority of this permit may be transferred by the Permit Holder/PI or CI(s) provided:
 - a. Marine mammal parts, including cell lines, are not bought or sold.
 - b. Specimens are transferred for research [including analysis, diagnostics and archival in a laboratory], maintenance in a scientific collection, or for education² purposes.
 - c. Recipients of marine mammal parts adhere to the Terms and Conditions of this permit, regulations at 50 CFR 216.37, and any additional conditions required by the Permit Holder/PI.
 - d. Recipients of cell lines are designated as CIs under this permit or are holders of a special exception permit for scientific research and/or enhancement activities that includes development or research on cell lines, of the same species of marine mammal and/or endangered species.
- 8. The authority of this permit will extend from the date of issuance through **June 30**, **2009**. The Terms and Conditions of the permit will remain in effect as long as the Researchers maintain the authority and responsibility of the marine mammal specimens collected, received, or imported hereunder. Attached is section 216.37 of the Regulations Governing the Taking and Importing of Marine Mammals that contains additional conditions applicable to maintaining marine mammal parts. These regulations are made a part hereof.

C. Notifications/Coordination [50 CFR 216.36]

- 1. The Permit Holder/PI or CIs must notify the appropriate NMFS Assistant Regional Administrator for Protected Resources (see Attachment C) regarding events occurring in that Region. This notification must include (when possible) a description of the proposed activity, location, dates, and duration of activities.
- 2. If the events occur within the boundaries of a National Marine Sanctuary, the Permit Holder/PI or CIs must notify the Sanctuary Manager at the appropriate Sanctuary Office listed in Attachment C. When possible, this notification must include specific dates, locations, and participants involved in the activities.

²In the case of transfers for educational purposes the recipient must be a museum or educational institution or equivalent that will ensure that the part is available to the public as part of an educational program.

3. To the maximum extent practical, the Permit Holder must coordinate permitted activities with activities of other Permit Holders conducting the same or similar activities on the same species, in the same locations, or at the same times of year to avoid unnecessary disturbance of animals. The appropriate Regional Office may be contacted (see Attachment C) for information about coordinating with other Permit Holders.

D. Reporting Conditions [50 CFR 216.38]

ANNUAL REPORT

Each year the permit is valid, the Permit Holder/PI must submit an annual report of research by March 31 of each year. The report shall cover research conducted during the previous year ending December 31 and describe the specific activities that have been conducted. For each marine mammal part taken, imported, exported or otherwise affected pursuant to permitted activities, the annual report must include the following:

a. Carcasses/parts:

- 1) A description of the part and its assigned identification number;
- 2) Source, collector, country of origin, and authorizing government agency (for imported samples) for each sample reported;
- 3) A summary of the research analysis conducted on the samples; and
- 4) A description of the disposition of any marine mammal parts, including an identification of the part as required §216.37(a)(4) and the manner of disposition.

b. Live animal activities:

A description of the species, numbers of animals, locations of activities, and types of activities for:

- 1) Live captures;
- 2) Stranding response/disentanglement of marine mammals and endangered/threatened species;
- 3) Specimen collections;
- 4) Euthanasia (including reason for euthanasia, drugs used, etc.); and

5) Incidental harassment during aerial surveys and land activities.

Please also describe the animals' reactions to any of the above activities.

2. FINAL REPORT

Upon completion of the research, the Permit Holder/PI must submit a final report within 180 days of the last annual report. A final report should include information requested in 1 above, and:

- a. A summary of research objectives and results of research as it relates to the objectives; and
- b. An indication as to when and where the research results will be published
- 3. Researchers must submit all reports and any papers or manuscripts published as a result of the research authorized herein, to the Director, Office of Protected Resources, NMFS, 1315 East-West Hwy., Silver Spring, Maryland 20910.

E. Photography/Filming Restrictions [50 CFR 216.36]

- 1. Researchers working under this permit must obtain prior approval by the Permits Division for the following:
 - a. Non-research related (i.e., commercial) use of photographs, video and/or film that were taken to achieve the research objectives; and
 - b. All activities not essential to achieving the research objectives (e.g., still photography, videotaping, motion picture film making). Such activities must not influence the conduct of research in any way.
- 2. Researchers are hereby notified that failure to obtain NMFS approval prior to conducting or facilitating such activities will be considered a violation of the permit. The Permit Holder/PI and Researchers must agree, upon request by NMFS, to make space available on the vessel or aircraft for a NMFS observer during any trips where activities identified in E.1.b. may be conducted.
- 3. Any commercial/documentary film approved for use must include a credit, acknowledgment, or caption indicating that the research was conducted under a permit issued by NMFS under the authority of the MMPA and/or the ESA.

11

F. General Conditions [50 CFR 216.35 and 216.36]

- 1. The Permit Holder/PI is ultimately responsible for all activities of any individual who is operating under the authority of the permit.
 - <u>Co-investigators (CIs)</u>: The PI may designate additional CIs, provided that a copy of the letter designating the individual to conduct the activities authorized herein, and a copy of the individual's curriculum vitae is provided to the Permits Division by facsimile on the day of designation and confirmed by mail. The PI must ensure that the letter designating the individual(s) contains specific restrictions and a copy of the permit is attached to the designation letter.
- 2. Research Assistants are individuals who work under the direct supervision of the PI or CI(s) and who are authorized, for example, to record data, serve as safety observers and boat tenders, or handle and process samples.
 - a. <u>Restrictions</u>: Underwater observations and/or photography and operation of vessels may only be performed by personnel with documented experience (e.g., professional and/or experienced photographers/videographers or licensed and/or experienced boat operators).
 - b. <u>Photographer/videographer</u>: A professional and/or experienced videographer/photographer under the direct, on-site supervision of the Researchers may conduct activities requiring underwater observations and/or photography. The Permit Holder/PI or CI(s) must be present at all times when activities are being conducted.
- 3. Individuals conducting activities authorized under the permit must possess qualifications commensurate with his/her duties and responsibilities, or must work under the direct supervision of the PI or CI.
- 4. Persons who require state, Federal, or foreign licenses to conduct activities authorized under the permit must be duly licensed when undertaking such activities.
- 5. The Permit Holder cannot transfer or assign the permit to any other person. If the Permit Holder requests authorization to add a person to this permit, the Permit Holder cannot require compensation from the individual, in exchange for this request.
- 6. The Permit Holder and all other persons operating under the authority of this permit must possess a copy of the permit when engaged in a permitted activity, when a marine mammal is in transit incidental to such activity, and whenever marine mammals or marine mammal parts are in the possession of such persons. A duplicate copy of this permit must be attached to the container, package, enclosure,

or other means of containment, in which the marine mammals or marine mammal parts are placed for purposes of storage, transit, supervision, or care.

Activities conducted by the United States Coast Guard personnel authorized as Co-Investigators, LANTAREA will keep a copy of the permit on file for reference landside at each of the following in Districts 1, 5, 7, and 8: General Counsel offices, OPCON, each Station/Group/Activities office; and at the Offices of Law Enforcement. LANTAREA will also advise vessels 87' and greater to keep a copy of the permit on board.

- 7. <u>Inspection</u>: Upon request by NMFS personnel or agents designated by the Director, Office of Protected Resources, the Permit Holder must make available for inspection, any records collected under authority of this permit.
- 8. <u>Permit Amendments</u>: The Director, Office of Protected Resources, NMFS, may amend the provisions of this permit upon reasonable notice.
- 9. No remuneration, either financial or in-kind, may be offered for the taking of animals from the wild. This does not preclude the payment of legitimate collection and transportation expenses (e.g., hiring staff, freight costs). It does, however, apply to paying bounties or incentive pay for the removal of animals from the wild.
- 11. Any falsification of information pertaining to the permitted activities, including information provided to NOAA personnel, will be considered a violation of the permit.
- 12. The Permit Holder/PI, in signing this permit, has accepted and will comply with the provisions of this permit, applicable Regulations (50 CFR parts 216 and 222-226), and the MMPA, ESA, and FSA.

G. Penalties and Permit Sanctions (50 CFR 216.40)

- 1. Any person who violates any provision of this permit is subject to civil and criminal penalties, permit sanctions, and forfeiture as authorized under the MMPA, ESA and 15 CFR part 904 [Civil Procedures] and 50 CFR part 11.
- 2. All permits are subject to suspension, revocation, modification, and denial in accordance with the provisions of subpart D [Permit Sanctions and Denials] of 15 CFR part 904 and 50 CFR part 13.

JUN 2 0 2008

June 23, 2008

James H. Lecky

Director

Office of Protected Resources National Marine Fisheries Service ——— Date

Teri Rowles, Ph.D., D.V.M.

Responsible Party/Principal Investigator Marine Mammal Health and Stranding

Response Program

Office of Protected Resources

National Marine Fisheries Service

Attachment A: U.S. Fish and Wildlife Service Wildlife Inspectors, Division of Law Enforcement

<u>DESIGNATED PORTS</u>			
Anchorage P.O. Box 190045 Anchorage, Alaska, USA 99519 Phone: (907) 271-6198 Fax: (907) 271-6199	Los Angeles 370 Amapola Ave. #114 Torrance, California 90501 Phone: (310)328-6307 Fax: (310)328-6399		
Atlanta P.O. Box 45287 Atlanta, Georgia 30320 Phone: (404)763-7959 Fax: (404)763-7560	Miami 10426 N.W. 31 st Terrace Miami, Florida 33172 Phone: (305)526-2610 Fax: (305)526-2695		
Baltimore 40 S. Gay Street, #223 Baltimore, Maryland 21202 Phone: (410)865-2127 Fax: (410)865-2129	New Orleans 2424 Edenborn, Room 100 Metairie, Louisiana 70001 Phone: (504)219-8870 Fax: (504)219-8868		
Boston 70 Everett Avenue, Suite 315 Chelsea, Massachusetts 02150 Phone: (617)892-6616 Fax: (617)889-1980	New York 70 E. Sunrise Hwy. #419 Valley Stream, New York 11580 Phone: (516)825-3950 Fax: (516)825-1929 - Inspectors Fax: (516)825-3597 - Special Agents		
Chicago Wildlife Inspection Program P.O. Box 66726 Chicago, Illinois 60666-0726 Phone: (773)894-2910 Fax: (773)894-2916	Newark 1210 Corbin St. SeaLand Bldg., 2 nd Fl. Elizabeth, New Jersey 07201 Phone: (973)645-6171 Fax: (973)645-6533		
Dallas/Ft. Worth 1717 West 23 rd , Suite 104 DFW Airport, Texas 75261 Phone: (972)574-3254 Fax: (972)574-4669	Portland 7000 NE Airport Way, Rm. C2732 Portland, Oregon 97238 Phone: (503)231-6135 Fax: (503)231-6133		

	<u> </u>
Honolulu 3375 Koapaka St., #F275 Honolulu, Hawaii 96819 Phone: (808)861-8525 Fax: (808)861-8515	San Francisco 1633 Old Bayshore Hwy., Ste. 248 Burlingame, California 94010 Phone: (650)876-9078 Fax: (650)876-9701
	, Division of Law Enforcement
NON-DESIGN	ATED PORTS ³ .
Blaine 9925 Pacific Highway Blaine, Washington 98230 Phone: (360)332-5388 Fax: (360)332-3010	Great Falls 2800 Terminal Dr. Suite #105 Great Falls, Montana, USA 59404 Phone: (406) 453-5790 Fax: (406) 453-3657
Brownsville 1500 E. Elizabeth St. #239 Brownsville, Texas 78520 Phone: (956)504-2035 Fax: (956)504-2289	Nogales 9 N. Grand Avenue #2229 A Nogales, Arizona 85621 Phone: (520)287-4633 Fax: (520)287-3877
Buffalo 405 N. French Road #120 B Amherst, New York 14228 Phone: (716)691-3635 Fax: (716)691-3990	Laredo Convent & Zaragoza Bridge #1, 200.9 Laredo, Texas 78040 Phone: (956)726-2234 Fax: (956)726-3718
Detroit Bldg. 830 2599 World Gateway Place Detroit Metro Airport, Michigan, USA 48242 Phone: (734) 247-6800 Fax: (734) 247-6805	Puerto Rico 651 FED. Dr. Suite 372-12 Guaynabo, PR 00965 Phone: (787) 749-4338 Fax: (787) 749-4340

³The USFWS Law Enforcement Division MUST authorize ALL non-designated port usage. If you prefer to use a non-designated port, please contact the appropriate Law Enforcement Office.

Dunsieth RR1, Box 115 Dunseith, North Dakota, USA 58329 Phone: (701) 263-4462 Fax: (701) 263-4463	San Diego 185 West F Street, Room 440 San Diego, California 92101 Phone: (619)557-5794 Fax: (619)557-2997
El Paso Bota, 3600 E. Paisano, #142A El Paso, Texas 79905 Phone: (915) 872-4765 Fax: (915)532-4776	Tampa 9549 Koger Blvd. #111 St. Petersburg, Florida 33702 Phone: (727)570-5398 Fax: (727)570-5450
Guam 415 Chalan San Antonio Road Baltej Pavillion, Suite 209 Tamuning, Guam 96913-3620 Phone: (671) 647-6064 Fax: (671) 647-6068	St. Paul/Minneapolis HHH Terminal 7100 34 th Avenue S. Minneapolis, Minnesota 55450 Phone: (612)726-6302 Fax: (612)726-6303

Attachment B: 50 CFR §216.37 Marine mammal parts

With respect to marine mammal parts acquired by take or import authorized under a permit issued under this subpart:

- (a) Marine mammal parts are transferrable if:
 - (1) The person transferring the part receives no remuneration of any kind for the marine mammal part;
 - (2) The person receiving the marine mammal part is:
 - (i) An employee of NMFS, the U.S. Fish and Wildlife Service, or any other governmental agency with conservation and management responsibilities, who receives the part in the course of their official duties;
 - (ii) A holder of a special exception permit which authorizes the take, import, or other activity involving the possession of a marine mammal part of the same species as the subject part; or
 - (iii) In the case of marine mammal parts from a species that is not depleted, endangered or threatened, a person who is authorized under section 112(c) of the MMPA and subpart C of this part to take or import marine mammals or marine mammal parts;
 - (iv) Any other person specifically authorized by the Regional Director, consistent with the requirements of paragraphs (a)(1) and (a)(3) through (6) of this section.
 - (3) The marine mammal part is transferred for the purpose of scientific research, maintenance in a properly curated, professionally accredited scientific collection, or education, provided that, for transfers for educational purposes, the recipient is a museum, educational institution or equivalent that will ensure that the part is available to the public as part of an educational program;
 - (4) A unique number assigned by the permit holder is marked on or affixed to the marine mammal part or container;
 - (5) The person receiving the marine mammal part agrees that, as a condition of receipt, subsequent transfers may only occur subject to the provisions of paragraph (a) of this section; and
 - (6) Within 30 days after the transfer, the person transferring the marine mammal part notifies the Regional Director of the transfer, including a description of the part, the person to whom the part was transferred, the purpose of the transfer, certification that the recipient has agreed to comply with the requirements of paragraph (a) of this section for subsequent transfers, and, if applicable, the recipient's permit number.

- (b) Marine mammal parts may be loaned to another person for a purpose described in paragraph (a)(3) of this section and without the agreement and notification required under paragraphs (a)(5) and (6) of this section, if:
 - (1) A record of the loan is maintained; and
 - (2) The loan is for not more than one year. Loans for a period greater than 12 months, including loan extensions or renewals, require notification of the Regional Director under paragraph (a)(6).
- (c) Unless other disposition is specified in the permit, a holder of a special exception permit may retain marine mammal parts not destroyed or otherwise disposed of during or after a scientific research or enhancement activity, if such marine mammal parts are:
 - (1) Maintained as part of a properly curated, professionally accredited collection; or
 - (2) Made available for purposes of scientific research or enhancement at the request of the Office Director.
- (d) Marine mammal parts may be exported and subsequently reimported by a permit holder or subsequent authorized recipient, for the purpose of scientific research, maintenance in a properly curated, professionally accredited scientific collection, or education, provided that:
 - (1) The permit holder or other person receives no remuneration for the marine mammal part;
 - (2) A unique number assigned by the permit holder is marked on or affixed to the marine mammal specimen or container;
 - (3) The marine mammal part is exported or reimported in compliance with all applicable domestic and foreign laws;
 - (4) If exported or reimported for educational purposes, the recipient is a museum, educational institution, or equivalent that will ensure that the part is available to the public as part of an educational program; and
 - (5) Special reports are submitted within 30 days after both export and reimport as required by the Office Director under §216.38.

Attachment C: Relevant Addresses

NMFS Regional Offices

Assistant Regional Administrator for Protected Resources, Northwest Region, NMFS, 7600 Sand Point Way NE, BIN C15700, Bldg. 1, Seattle, WA 98115-0700; phone (206) 526-6150; fax (206) 526-6426.

Assistant Regional Administrator for Protected Resources, Alaska Region, NMFS, P.O. Box 21668, Juneau, AK 99802-1668; phone (907) 586-7235; fax (907) 586-7012.

Assistant Regional Administrator for Protected Resources, Southwest Region, NMFS, 501 West Ocean Blvd., Suite 4200, Long Beach, CA 90802-4213; phone (562) 980-4020; fax (562) 980-4027.

Assistant Regional Administrator for Protected Resources, Pacific Islands Regional Office, NMFS, 1601 Kapiolani Blvd., Suite 1110, Honolulu, HI 96814-4700; phone (808) 973-2935; fax (808) 973-2941.

Assistant Regional Administrator for Protected Resources, Northeast Region, NMFS, One Blackburn Drive, Gloucester, MA 01930-2298; phone (978) 281-9346; fax (978) 281-9371.

Assistant Regional Administrator for Protected Resources, Southeast Region, NMFS, 263 13th Avenue South, St. Petersburg, FL 33701; phone (727) 824-5312; fax (727) 824-5309.

NOS National Marine Sanctuaries

Channel Islands National Marine Sanctuary, 113 Harbor Way, Santa Barbara, CA 93109; phone (805) 966-7107.

Cordell Bank National Marine Sanctuary, Fort Mason, Building #201, San Francisco, CA 94123; phone (415) 561-6622.

Fagatele Bay National Marine Sanctuary, P.O. Box 4318, Pago Pago, AS 96799; phone (011-684) 633-7354.

Florida Keys National Marine Sanctuary, P.O. Box 500368, Marathon, FL 33050; phone (305) 743-2437.

Florida Keys National Marine Sanctuary (Lower Region), 216 Ann Street, Key West, FL 33040; phone (305) 292-0311.

Florida Keys National Marine Sanctuary (Upper Region), P.O. Box 1083, Key Largo, FL 33037; phone (305) 852-7717.

Flower Garden Banks National Marine Sanctuary, 216 W. 26th Street, Suite 104, Bryan, TX 77803; phone (409) 779-2705.

Gray's Reef National Marine Sanctuary, 10 Ocean Science Circle, Savannah, GA 31411; phone (912) 598-2345.

Gulf of the Farallones and Cordell Bank National Marine Sanctuaries, Fort Mason, Building 201, San Francisco, CA 94123; phone (415) 561-6622.

Hawaiian Islands Humpback Whale National Marine Sanctuary, 726 South Kihei Road, Kihei, HI 96753; phone (808) 879-2818.

Monitor National Marine Sanctuary, The Mariners' Museum, 100 Museum Drive, Newport News, VA 23606-3759; phone (757) 599-3122.

Monterey Bay National Marine Sanctuary, 299 Foam Street, Suite D, Monterey, CA 93940; phone (408) 647-4258.

Olympic Coast National Marine Sanctuary, 138 W. 1st Street, Port Angeles, WA 98362; phone (360) 457-6622.

Stellwagen Bank National Marine Sanctuary, 14 Union Street, Plymouth, MA 02360; phone (508) 747-1691.

US Fish and Wildlife Service

Sirenia (other than Florida manatee) - Office of Management Authority, 4401 N. Fairfax Drive, Arlington, VA 22203; phone (800) 358-2104.

Florida manatee - Field Supervisor, Jacksonville Field Office, 6620 South Point Drive South, Suite 310, Jacksonville, FL 32216-0312; phone (904) 232-2580; fax (904) 232-2404.

Southern sea otter - Field Supervisor, Ventura Field Office, 2493 Portola Road, Suite B, Ventura, CA 93003; phone (805) 644-1766; fax (805) 644-3958.

Northern sea otter, walrus, polar bear - Marine Mammals Management, 1101 E. Tudor Road, Anchorage, AK 99503-6199; phone (907) 786-3800; fax (907) 786-3816.

APPENDIX H

GENERAL DESCRIPTIONS OF RESEARCH METHODOLOGIES UNDER THE ESA/MMPA PERMIT

Many public comments on the draft PEIS were specific to the methodologies addressed in this Appendix. In several areas, revisions were included below. For more specifics on how public comments were addressed, please refer to Appendix N of this PEIS.

1. Current ESA/MMPA Permit Activities

The activities described in this Section are those that may be conducted under the current ESA/MMPA permit issued to the Marine Mammal Health and Stranding Response Program. Many of the activities are only applicable to the scientific research conducted by Co-Investigators under the permit. Some activities are also applicable to the emergency response of ESA-listed species, which is covered under the ESA/MMPA permit. This section does not include information on basic stranding response activities.

1.1.1 Close Approach

Animals may be taken through close approaches by aircraft for disentanglement, photo-identification, behavioral observation, hazing (during emergency response), and incidental harassment. Animals may be taken through close approaches by vessel for disentanglement, photo-identification, behavioral observation, capture, tagging, marking, biopsy sampling, skin scrapes, swabs, collection of sloughed skin and feces, breath sampling, blood sampling, administration of drugs, video recording, hazing (during emergency response), and incidental harassment. More than one vessel may be involved in close approaches and vessels may approach an animal more than once, in order to complete research tasks. Incidental harassment of non-target animals may occur during close approaches by aircraft or vessel. During emergency response and research activities, close approaches may occur for any age class, sex, and species (including ESA-listed species).

1.1.2 Aerial Surveys

Aerial surveys are used to: locate imperiled marine mammals (ESA-listed and non-listed species); monitor behavior or disease in a given population or individual; survey the extent of disease outbreaks or die-offs; and locate carcasses. During emergency response and research activities, aerial surveys may occur for any age class, sex, and species (including ESA-listed species).

The aircraft type used during emergency response activities depends upon the aircraft available at the time of the response and the logistics of the activity. Aircraft type includes helicopters and fixed-wing aircraft. The frequency of surveys is dependent on the circumstances of the involved stranded or entangled animals, the disease, or the occurrence of an Unusual Mortality Event (UME). Aerial

surveys are flown along predetermined transect lines at a set altitude and air speed while observers scan the water for signs of marine mammals.

The speed and altitude of the aircraft depends on the aircraft and the response or research situation. For large cetaceans, surveys would be flown at an altitude of 230-300 m (750-1,000 ft) at approximately 110 knots (203 km/hr). For right whales, surveys would be flown at 100 knots (185 km/hr). For smaller cetaceans, surveys would be flown at an altitude of approximately of 230 m (750 ft). Large survey aircraft would be flown at 110 knots (203 km/hr) and small aircraft would be flown at 97 knots (179 km/hr). When an animal or group of animals is sighted, the survey aircraft descends and circles over the animal or animals to obtain photographs and assess the animal, if necessary.

A minimum altitude of 153 m (500 ft) would be used for pinniped surveys. The typical altitude would be between 182-244 m (600-800 ft) at 80 to 100 knots (148-185 km/hr). For Steller sea lion surveys during the breeding season, an altitude of at least 214 m (700 ft) would be used to collect photographs. In the non-breading season, surveys would be flown between 150-200 m (492-655 ft) at a speed of 100-150 knots (185-278 km/hr). All aerial surveys will be flown according to the NOAA Aviation Safety Policy (NOAA Administrative Order 209-124), with trained observers and pilots.

1.1.3 Vessel Surveys

Vessel surveys of both ESA-listed and non-listed marine mammals may be conducted to: collect data on animal abundance; assess animals; locate animals for research activities; and collect research samples. The vessels themselves may be used as a platform for conducting animal sampling. Vessel surveys may be used to monitor animals subsequent to capture-release sampling for assessment, photo-identification, and tracking.

For small cetaceans, inshore monitoring surveys are conducted using small (5-7 m) outboard motor powered boats. Animals are located by having crew members visually search waters as the boat proceeds along a specified route at slow speeds (8-16 km/hr). Animals outfitted with Very High Frequency (VHF) radio tags are located by listening for the appropriate frequency and, after detecting a signal, maneuvering the boat towards the animal using a combination of signal strength and directional bearings. Frequencies and remote sensors may also be monitored. Once a group of animals is located, the boat approaches the group so that crew members can assess their physical and medical condition. Photographs of the dorsal fins of individual animals are taken for later identification and matching to existing dorsal fin catalogs. When an animal is located that has been recently caught for a health evaluation, an attempt is made to photograph the dorsal fin and body to

confirm identification, health, position, and behavior. A photograph of the dorsal fin would also be used to assess wound healing from tag attachment. The area behind and below the posterior aspect of the dorsal fin may also be photographed to assess biopsy wound healing. A telephoto lens would be used for photographs, so vessels would not need to be too close to animals.

Multiple approaches may be required to obtain appropriate quality photographs, particularly if there are multiple individuals within a group. Close approach is terminated and the boat moves away from the group if animals begin to display behavior that indicates undue stress (e.g., significant avoidance behavior such as chuffing [forced exhalation], tail slapping, or erratic surfacing).

1.1.4 Hazing

Hazing of ESA-listed marine mammals may occur if an animal is in the vicinity of an oil or hazardous material spill, harmful algal bloom, sonar, or other harmful situations. Animals may also be hazed to deter a potential mass stranding. For all marine mammals, including threatened and endangered species, hazing is authorized under the MMHSRP's MMPA/ESA permit. Hazing methods include, but are not limited to, the use of acoustic deterrent devices, acoustic harassment devices, visual deterrents, vessels, physical barriers, and capture and relocation. The correct use of deterrents incorporates the element of surprise, while minimizing the potential for habituation.

Acoustic deterrents that may be used to deter cetaceans include, but are not limited to: pingers, bubble curtains, Oikomi pipes, acoustic harassment devices (e.g., Airmar devices), seal bombs, airguns, mid-frequency sonar, low-frequency sonar, predator calls, and aircraft. Pingers, which are typically used in the commercial fishing industry, produce high-frequency pulses of sound to deter animals. The standard pinger emits a signal of 10 kHz (with harmonics to at least 60 kHz) with a source level of 132 dB re μPa at 1 m, which is within the hearing range of most cetaceans (Reeves *et al.* 1996). Bubble curtains may be used as a barrier from other acoustics. Oikomi pipes are banged together by personnel on boats. They have been effective in herding cetaceans, but may not be as effective in keeping animals out of a large area.

Airmar devices have a source level of 195 dB re µPa and their peak energy is at 10 kHz with higher harmonics. These devices may be moved at low speeds on small boats or may be hull mounted on boats to allow faster movement. They may be able deter animals 3 km away. A line of directional Airmar devices could be deployed at the sight of a spill of near cetaceans to move them away. The received levels needed to cause deterrence without acoustic trauma are unknown.

Seal bombs are explosive devices that are weighted with sand to sink and explode at 2-3 m underwater, producing a flash of light and an acoustic signal of less than 2 kHz and a source level of approximately 190 dB. The noise and light would potentially startle marine mammals, but not cause any injuries (Petras 2003). Airguns are generally a towed array that is deployed behind a ship. Their peak energy is dependent on size, and may range from 10 Hz to 1 kHz. Airguns produce broadband pulses with energy at frequencies ranging over 100 kHz. The higher frequencies are less intense and attenuate faster. Harbor porpoise have been seen moving away from airguns 70 km away.

Mid-frequency sonar may be used to deter cetaceans. It has caused deterrence in killer whales in Haro Strait during the 2003 USS Shoup transit episode. The sonar had a source level of approximately 235 dB (exact level is classified) and the frequency ranged from 2.6-3.3 kHz over 1-2 second signals emitted every 28 seconds (USN 2004). Mid-frequency sonar could be effective over 25 km, which would be important for deterring animals during a large oil spill. Low-frequency sonar may also be used, but may too low for some cetaceans to hear.

Predator calls (typically killer whale calls) may be played to deter potential prey. However, in most situations, predator calls have proven ineffective in changing prey behavior. Aircraft, such as helicopters, generate a fair amount of noise and wave movement at close range and could produce a startle or avoidance response. This may be effective initially, but animals would likely habituate quickly. Aircraft could also be used to deploy seal bombs, if necessary. Vessels may be used to herd animals back out to open water or away from a hazardous situation. Booms or line on the water may be used to displace small odontocetes from stranding. Fire hoses may be used at close range as a physical deterrent, although their effectiveness is not known.

Pinniped acoustic deterrents include seal bombs, Airmar devices, predator calls, bells, firecrackers, and starter pistols. Visual deterrents for pinnipeds include flags, streamers, and flashing lights. Exclusion devices for pinnipeds may include nets or fencing.

1.1.5 Capture and Restraint

Capture of marine mammals may be necessary during research and enhancement activities to collect specimens; perform an examination; evaluate wound, disease, entanglement, or injury; or attach tags and/or scientific instruments. Capture of non-ESA listed marine mammals would be necessary during research activities. During emergency response, these activities may occur for any age class, sex, and species (including ESA-listed species). For research activities, capture, restraint, and handling would occur on all animals except for young of the year.

Capture methods include, but are not limited to, nets, traps, behavioral conditioning, and anesthesia/chemical immobilization. These procedures would be performed or directly supervised by qualified personnel and, if possible, an experienced marine mammal veterinarian would be present to carry out or provide direct on-site supervision of all activities involving the use of anesthesia and sedatives. Capture and restraint methods for pinnipeds and cetaceans are discussed below.

1.1.5.1 Pinniped Capture and Restraint

Capture and restraint of pinnipeds occurs during health assessment studies, emergency response, and disentanglement activities. Pinnipeds may be captured on land or in water by various methods, depending on the targeted age classes. On land, pups (>5 days to 2 months old) and juveniles (>2 months to 3 years old) may be captured by hand. Juveniles and adults (>3 years old) may be captured using circle, hoop, dip, stretcher, and throw nets. Net guns and pole nooses may be used for capture of pinnipeds. An injectable immobilizing agent, administered remotely by a dart, may also be used to subdue older animals. Herding boards may be used to maneuver animals into cages. For water captures of pinnipeds, dip nets, large nets, modified gill nets, floating or water nets, and platform traps may be used. Purse seine nets may be used offshore of haul-out sites to capture animals when they stampede into the water (Jeffries et al. 1993). Animals become entangled by the net as it is pulled ashore. Once removed from the net, animals are placed head first into individual hoop nets. Pups may be restrained by hand, in a hoop net, or with the inhalation of a gas anesthesia (administered through a mask over their nose). Older animals may be restrained using gas anesthesia (administered through an endotracheal tube), a fabric restraining wrap, a restraining net, or through sedation (either intramuscular (IM) or intravenous (IV)).

An animal would not be manually restrained for more than 30 minutes. Procedures would be conducted as quickly as possible to reduce stress on the animal. Vital signs, including respiration, heart rate, and temperature, would be continuously monitored and recorded at the start of handling and every 5 minutes thereafter.

1.1.5.2 Cetacean Capture and Restraint

Capture and restraint of cetaceans occurs during health assessment studies, emergency response, and disentanglement activities. Typical methods currently used during health assessment studies and for emergency response are described below. However, these methods may vary depending on the species and location. All capture and restraint protocols would be approved by NMFS PR1 before their use. For health assessment studies of small cetaceans, small schools of animals are approached

for identification (see description under vessel surveys). If the school contains animals desired for capture, the school is followed until it is in waters that facilitate safe captures (waters outside of boating channels, equal to or less than 1.5 m deep, where currents are minimal). Typically no more than three animals are captured at one time. The animals are encircled with a 600 m long by 4 m deep seine net, deployed at high speed from an 8 m long commercial fishing motor boat. Small (5-7 m) outboard-powered vessels are used to help contain the animals until the net circle is complete. These boats make small, high-speed circles, creating acoustic barriers.

Once the net is completed, about 15-25 handlers are deployed around the outside of the corral to correct net overlays and aid any animals that may become entangled in the net. The remaining 10-20 or more team members prepare for sampling and data collection and begin the process of isolating the first individual. Isolation is accomplished by pinching the net corral into several smaller corrals. Handlers are usually able to put their arms around the selected animal as it bobs in place or swims slowly around the restricted enclosure. However, a few animals may strike the net and become entangled. After animals are restrained by handlers, an initial evaluation is performed by a trained veterinarian. Once cleared by the veterinarian, the animal is transported to the processing boat via a navy mat and/or a sling. A sling is also used to place an animal back in the water for release.

In some cases, cetaceans may need to be captured in deep waters. A break-away hoop-net is used to capture individuals as they ride at the bow of the boat. When they surface to breathe, the hoop is placed over their head and they move through the hoop, releasing the net. The additional drag of the net slows the animals substantially, but the design allows the animal to still use its flukes to reach the surface to breathe. The net is attached to a tether and large float, and the animal is retrieved, maneuvered into a sling and brought onboard the capture boat.

For emergency response, small cetaceans in shallow water may be caught using a net deployed from a boat with methods similar to those described above. In rivers and canals, responders may use their bodies to herd an animal and then hand catch it. In deep water, hoop net may be used to capture animals.

1.1.6 Transport

Vehicles, boats, or aircraft are used to transport marine mammals to rehabilitation facilities or release sites. Cetaceans may be transported on stretchers, foam pads, or air mattresses. For short-term transport, closed-cell foam pads are preferred because they are rigid and do not absorb water. Open cell foam is typically used for long-term transport of cetaceans because it can contour to the animal's

form. Boxes may be constructed to transport the animal upright in a stretcher. Cetaceans must be protected from exhaust fumes, sun, heat, cold, and wind, as transport often occurs on the flatbed of a truck. Animals are kept moist and cool, to avoid overheating (Geraci and Lounsbury 2005).

Small pinnipeds are typically transported in plastic kennel cages. Cages are large enough for animals to turn around, stretch out, and raise their heads. Cages should prevent animal contact with waste and allow proper air circulation. As with cetaceans, pinnipeds traveling by vehicle must be protected from the sun, heat, cold, wind, and exhaust fumes. Pinnipeds may overheat during transit and wetting the animal helps to prevent hyperthermia (Geraci and Lounsbury 2005). Large pinnipeds may need to be sedated during transport. Sedation of large pinnipeds would be performed or directly supervised by qualified personnel and, if possible, an experienced marine mammal veterinarian would be present to carry out or provide direct on-site supervision of all activities involving the use of sedatives.

Transport procedures for marine mammals under U.S. jurisdiction follow the Animal and Plant Health Inspection Service's "Specifications for the Humane Handling, Care, Treatment, and Transportation of Marine Mammals" (9 CFR Ch 1, Subpart E). The "Live Animal Regulations" published by the International Air Transport Association (IATA), and accepted by the Convention on International Trade in Endangered Species of Wild Fauna and Flora, are followed for the air transport of animals under foreign jurisdiction (IATA 2006). Both sets of standards have specifications for containers, food and water requirements, methods of handling, and care during transit.

1.1.7 Tagging/Attachment of Scientific Instruments

Tagging of ESA-listed marine mammals may be used to monitor an animal's movements after immediate release (from a stranding site), release after rehabilitation, or release after research activities. Tagging of non-listed marine mammals may occur as part of a research project or for monitoring rehabilitated animals post-release when such tag devices are considered intrusive or experimental. Other tags or scientific instruments may be used to obtain data on dive depth, dive time, water temperature, light levels, and animal and other underwater sounds. During emergency response activities, tags or scientific instruments may be attached to any age class, sex, and species (including ESA-listed species). During research activities tags will not be attached to large cetacean calves less than six months of age or females accompanying such calves. For small cetaceans, no tagging will occur on calves less than one year of age.

A variety tags (including scientific instruments) may be attached to or implanted in an animal. The type of tag and method of attachment depends on the species being tagged and the research or

question being addressed. Types of tags that are used include, but are not limited to: roto-tags (cattle tags), button tags, very high frequency (VHF) radio tags, satellite tags, Passive Integrated Transponder (PIT) tags, D-tags, code division multiple access (CDMA) tags, pill (e.g., stomach temperature telemeters), time-depth recorders (TDRs), life history transmitters (LHX tags), and crittercams (video cameras). Tag attachment methods vary with tag type, species, and circumstances. Attachment methods for cetaceans include, but are not limited to: bolt, buoy, punch, harness, suction cup, implant, or ingestion. Pinniped attachment methods include, but are not limited to: glue, bolt, punch, harness, suction cup, surgical implant, or ingestion. Specific tags and methods of attachment will be evaluated for each situation.

1.1.7.1 Tagging of Cetaceans

Tags are generally attached to free-swimming cetaceans by crossbow, compound bow, rifles, spear guns, slingshot (or throwing device), pole or jab spears. Tags will only be applied by experienced marine mammal biologists. Prior to deployment, tag type and attachment method will be approved by NMFS PR1. Attachments are temporary and occur via a suction cup device or implant. Scientific instruments attached to suction cups include, but are not limited to D-tags, TDRs, VHF tags, satellite tags, and crittercams. Large, slow moving whales may be tagged via suction cups using a pole delivery system, cantilevered on the bow of a boat. Bow-riding animals may be tagged using a hand held pole. Crossbows are the preferred method for tagging fast-moving toothed whales. Tags are attached on the dorsal surface of the animal behind the blowhole, closer to the dorsal fin. Tag placement ensures that the tag will not cover or obstruct the whale's blowhole, even if the cup migrates after placement (movement would be toward the tail).

Implantable tags may be attached in free-swimming cetaceans by mounting the instrument on an arrow tip or other device designed to penetrate the skin of the animal. Tags would typically be attached by crossbow and may include, but not limited to satellite tags, VHF tags, and TDRs. Buoys are used to attach VHF or satellite tags to gear on entangled whales. Buoys may also be attached to increase drag in an attempt to slow a whale for disentanglement.

For animals in hand, tags may be attached for longer deployments. Roto-tags may be attached to cetaceans with a plastic pin to the trailing edge of the dorsal fin. Button tags are plastic disks attached with a bolt through the dorsal fin. VHF tags (roto-radio tags) may also be bolted through the trailing edge of the dorsal fin. The bolts on each type of tag are held in place by magnesium nuts that will corrode in seawater and allow the tag to be released.

Satellite or VHF tags can be mounted on a molded plastic or fabric saddle that would be bolted through the dorsal fin (Geraci and Lounsbury 2005) or dorsal ridge. Plastic saddles would be padded with foam on the inside to reduce skin irritation. Saddles will be attached to the dorsal fin with two or three Delrin pins secured with magnesium nuts. The nuts would corrode in seawater, allowing the package to be released within a few days or weeks. The saddle will be raised off the surface of the dorsal fin by inserting foam washers on the pins between the skin and saddle. Two washers would be used to provided approximately 6 mm of separation

Dorsal ridge "spider tags" may be used on beluga whales (NMFS Permit No. 782-1719) (Litzky *et al.* 2001). Up to four holes are bored in the region of the anterior terminus of the dorsal ridge using a coring device (trochar) with a diameter of no more than 1 cm. Each insertion and exit point for the trochars would be prepared by cleaning with an antiseptic wipe, or equivalent. Rods of nylon or other non-reactive material, not greater than 1 cm in diameter and 50 cm in length, would then be pushed through the holes and attached to the wire cables or fabric flange or straps of the satellite tags or through bolt holes in the tag. The wire cables would be tightened to hold the tag against the back of the animal to minimize tag movement and drag, but would not be put under significant tension to avoid pressure necrosis around the pin insertion points. The other attachment systems would be manipulated to achieve the best possible fit depending on their design. Excess rod would then be cut off. All equipment would be sterilized in cold sterile solution, alcohol, or equivalent, and kept in air-and water-tight containers prior to use. Trochars and rods would be coated with antiseptic gel prior to insertion and each trochar would only be used for one hole before it is cleaned, sharpened, and resterilized. Where more than one instrument is to be attached, the number of pins would be limited to four.

1.1.7.2 Tagging of Pinnipeds

A fast drying epoxy adhesive is used to glue scientific instruments to pinnipeds. Instruments may be attached to the dorsal surface, head, or flippers and will release when the animal molts. Roto-tags can be attached to flippers using a single plastic pin. Tags can also be surgically implanted into the body cavity or muscle of pinnipeds. Implanted tags include PIT and LHX tags.

A PIT tag is a glass-encapsulated microchip, which is programmed with a unique identification code. When scanned with an appropriate device, the microchip transmits the code to the scanner, enabling the used to determine the exact identity of the tagged animal. PIT tags are biologically inert and are designed for SQ injection using a syringe or similar injecting device. The technology is well

established for use in fish and is being used successfully on sea otters (Thomas et al. 1987), manatees (Wright et al. 1998), and southern elephant seals (Galimberti et al. 2000). PIT tags are also commonly used to identify domestic animals. PIT tags may be injected just below the blubber in the lumbar area, approximately 5 inches lateral to the dorsal midline and approximately 5 inches anterior to the base of the tail. Tags may also be injected at alternative sites on a pinniped's posterior, but only after veterinary consultation. The injection area would be cleansed with Betadine (or equivalent) and alcohol prior to PIT tag injection. PIT tags are currently being used in Hawaiian monk seals (NMFS Permit No. 848-1695).

LHX tags are implantable, satellite-linked life history transmitters used to measure mortality events in pinnipeds. The tag allows continuous monitoring from up to five built-in sensors, including pressure, motion, light levels, temperature, and conductivity. The tag is surgically implanted into the abdominal cavity while the animal is anesthetized. An incision of 7-8 cm long through the abdominal wall, including abdominal muscles and peritoneal layers, is required to insert the tag. The incision is closed using absorbable sutures and may be further secured with surgical glue or dissolvable staples. When the animal dies, the tag is released from the body and floats to the surface or falls out onshore. Data from the tag is transmitted via the ARGOS system to a NOAA satellite. The battery life of an LHX tag is well over five years. LHX tags are being evaluated under current NMFS PR1 research permits (Permit No.1034-1685 [California sea lions] and No. 881-1890 [Steller sea lions]).

1.1.8 Marking

Marking methods for marine mammals during emergency response and research activities include, but are not limited to: bleach, crayon, zinc oxide, paint ball, notching, and freeze branding. Hot branding will not be used as a marking method. Crayons, zinc oxide, and paint balls can be used on cetaceans and pinnipeds for temporary, short-term marking. Bleach or dye (human hair dye) markings can be used on pinnipeds. The marks are temporary, with the length of time dependent on molting. Notching can be used to permanently mark cetaceans by cutting a piece from the trailing edge of the dorsal fin. Notching in pinnipeds removes a piece of skin from the hind flipper of phocids (true or earless seals) and the foreflipper of otariids (sea lions and fur seals).

Cetaceans can be marked using freeze branding, typically on both sides of the dorsal fin and/or just below the dorsal fin. Freeze branding is used during health assessment studies to mark all animals for post-release monitoring. Freeze branding uses liquid nitrogen to destroy the pigment producing cells in skin. Each brand (typically 2" numerals) is supercooled in liquid nitrogen and applied to the dorsal

fin for 15-20 seconds. After the brand is removed, the area is wetted to return the skin temperature to normal. During health assessments, each animal is photographed and videotaped to record the locations of freeze brands. Brands will eventually re-pigment, but may remain readable for five years or more. Freeze brands provide long-term markings that may be important during subsequent observations for distinguishing between two animals with similar fin shapes of natural markings.

Freeze branding may be used to produce two types of marks on pinnipeds. Short contact by the branding iron destroys pigment producing cells, leaving an unpigmented brand. Longer contact with the brand destroys these cells and the hair, leaving a bald brand (Merrick *et al.* 1996). Hot branding of pinnipeds will not be conducted during permit activities.

1.1.9 Disentanglement

Disentanglement efforts are conducted for many marine mammals. For large whales, disentanglement efforts may include vessel and aerial surveys for the affected animal and incidental harassment of non-entangled animals during these searches. Close approaches may occur to assess the extent of the entanglement and the health of the animal. The animal may be either physically or chemically restrained. Physical restraint of the animal may be used to slow down an animal, provide control, and maintain large whales at the surface. Physical restraint is accomplished by attaching control lines, floats, buoys, and/or sea anchors to the entangling gear with a grappling hook or by attaching new gear to the animal to hold it. The drag from small boats may also slow down an animal. Remote sedation may also be used to restrain the animal. Animals may be tagged with telemetry buoys to monitor their location. Responders use control lines to pull themselves up to the whale. Cutting of lines and possibly flesh (when the line is embedded) may occur during disentanglement. Biopsy sampling may occur, either through the use of a remote dart (described below under biopsy sampling) or the collection of tissues from the removed fishing gear. If the injuries from an entanglement appear to be life-threatening, the animal may be euthanized. NMFS and marine mammal experts would be consulted before deciding to euthanize a large whale. Euthanasia techniques are discussed later in this application. A necropsy would be performed and the carcass would be properly disposed.

Disentanglement efforts for small cetaceans may include capture with incidental disturbance of nonentangled animals, restraint, surgery, rehabilitation, administration of chemical agents (sedatives and/or antibiotics), and release. Response to entangled small cetaceans typically requires in-water capture of free-swimming animals. Some animals may have impaired locomotion if the gear is heavy or anchored. Capture methods for small cetaceans are described above. If the injuries from an entanglement appear to be life-threatening, the animal is not likely to make a recovery on its own, or if the animal is afflicted with a potentially treatable illness or infection, it may be placed in rehabilitation. If rehabilitation space is not available, the animal would be euthanized. A necropsy would be performed and the carcass would be properly disposed.

An entangled pinniped would be selected for capture if: 1) the entanglement or injury impedes feeding, swimming, or ambulation; 2) the gear is unlikely to fall off on its own; 3) the animal is likely to "grow" into the gear, causing constriction; 4) the gear is cutting into the flesh or likely to cut into the flesh into the future; 5) the injury appears life-threatening or infected, or likely to become infected; or 6) the benefits of capturing and disentangling or collecting the animal for rehabilitation outweigh the risks to the animal and the herd. Entangled pinnipeds are typically captured on land when they are hauled out. Capture methods for pinnipeds are described above.

Disentanglement of pinnipeds may be achieved by simply cutting off the gear. A variety of instruments, including shielded knives, bandage scissors, wire cutters, and dog nail clippers may be used to safely accomplish this task. For emergency situations (e.g., entangled animals anchored in the water) or if the situations allows, long-handled, shielded knives can be used to cut off netting from a distance. The attending veterinarian (or other qualified individual) will determine which instrument(s) is appropriate for the situation. Once the gear is removed, it is photographed, measured, and retained for submission to NMFS. The wound (if any) is cleaned thoroughly by flushing with copious amounts of an appropriate disinfectant and treated with a topical antiseptic cream. An animal may be freed of gear and immediately released, or brought into a rehabilitation facility for a period of time prior to release. Every disentangled animal (except those that are not restrained) are tagged with: a roto-tag on the rear flipper; a head tag glued to the fur or marked; and/or paint stick markings for post release monitoring. Satellite tags maybe considered for healthy animals, weighing 75 lbs or more, if supplies and experienced personnel are available. Methods for tagging are described above.

If the pinniped will be immediately released after disentanglement, the following data will be collected (as feasible): straight length; sex; weight estimate; photographs of the animal, wound (if any), and gear; general locations; and GPS coordinates. Alert animals would be released from the original capture site unless conditions dictate otherwise. Animals would not be released near high drop-offs, heavy boat traffic, heavily human populated beaches, or obvious hazards. The attending veterinarian (or qualified individual) will direct the removal of restraint devices and withdrawal of the animal for a safe release. Crowder boards would be placed between the animal and the water, to

prevent the animal from fleeing into the water before the capture net has been removed. Once the animal has completely freed itself from the capture net, the crowder boards would be opened to allow access to the water. The animal would retreat to the water at is own pace.

An animal may be placed into rehabilitation if the injuries appear to be life-threatening, it is not likely to make a recovery on its own, or if it is afflicted with a potentially treatable illness or infection. Transport methods are described above. If rehabilitation space is not available, the animal would be euthanized. A necropsy would be performed and the carcass would be properly disposed.

1.1.10 Sample Collection and Analysis

Specimen samples would be taken from ESA-listed species during both research and enhancement (i.e., stranding/entanglement response) and from non-listed species during intrusive research [the Order Cetacea and the Order Pinnipedia (except walrus)]. Specimen materials may include, but are not necessarily limited to: earplugs, teeth, bone, tympanic bullae, ear ossicles, baleen, eyes, muscle, skin, blubber, internal organs and tissues, reproductive organs, mammary glands, milk or colostrums, serum or plasma, urine, tears, blood or blood cells, cells for culture, bile, fetuses, internal and external parasites, stomach and/ or intestines and their contents, feces, air exhalate, flippers, fins, flukes, head and skull, and whole carcasses. Specimens may be acquired opportunistically with ongoing studies or prospective design plans; therefore specific numbers and kinds of specimens cannot be predetermined. Because all specimens will be acquired opportunistically, the MMHSRP will have minimal control over the age, size, sex, or reproductive condition of any animals that are sampled. During research activities, samples would not be collected from young of the year animals. Specific methods for biopsies, blood, breath, ultrasound, and other sampling are described below under the corresponding section.

Marine mammal specimens collected for analysis or archiving would be legally obtained from the following sources:

- 1. On-going live animal capture/release research programs authorized by this permit or under separate permit of other researchers;
- 2. Live animal capture/release as part of a stranding response, disease, emergency response, or die-off investigation of ESA-listed marine mammals in the U.S., and any marine mammal species abroad;
- 3. Live ESA-listed animals stranded or in rehabilitation in the U.S. [and from any marine mammal species abroad stranded or in rehabilitation];

- 4. Captive animals (public display, research, or rehabilitating), when sampling is beyond the scope of normal husbandry or normal rehabilitation practices (i.e., intrusive research on ESA-listed or non-listed species);
- 5. Captive public display or research animals during normal husbandry or other permitted research;
- 6. ESA-listed marine mammals found dead on the beach or at sea in the U.S.; and any marine mammal species found dead on the beach or at sea in a foreign country/waters.
- 7. Animals directly taken in fisheries in countries where taking of such animals is legal;
- 8. Animals killed during subsistence harvests by native communities;
- 9. Animals killed incidental to recreational and commercial fishing operations;
- 10. Animals killed incidental to other human activities;
- 11. ESA-listed marine mammals found dead as part of NOAA investigations in the U.S. (*e.g.* harmful algal blooms, oil spills, etc.);
- 12. Soft parts sloughed, excreted, or discharged by live animals (including blowhole exudate);
- 13. Live animals during disease surveillance;
- 14. Bones, teeth, or ivory of ESA-listed species found on the beach or on land within ½ mile of the ocean;
- 15. Confiscated animals (e.g., as part of enforcement action); or
- 16. Animals legally taken in other permitted research activities in the U.S. or abroad.

Specimen and data collection from marine mammal carcasses may follow the necropsy protocols for pinnipeds (Dierauf 1994), right whales (and other large cetaceans) (McLellan *et al.* 2004), killer whales (Raverty and Gaydos 2004), small cetaceans (HSWRI 2005) and all marine mammals (Pugliares *et al.* 2007). These include how samples would be stored, transported, and analyzed. During live animal response or research, specimen and data collection protocols would depend on the samples being collected and the intended analyses. All sample analyses occur at various diagnostic laboratories in the U.S. and abroad.

1.1.11 Biopsy Sampling

Biopsy sampling would be conducted to collect skin, blubber, muscle, or other tissue (see below for details) samples. Sampling may occur on free ranging animals and captured animals during research activities. Only skin and blubber biopsies would be collected remotely during research activities. Skin and blubber biopsy sampling from a vessel may be conducted using crossbows, compound crossbows, dart guns, or pole spears. The depth of the biopsy tip penetration would vary depending on the species being sampled, the need, and the depth of their blubber layer. For small cetaceans, such as bottlenose dolphins, the biopsy tip used to collect blubber for contaminant analysis penetrates to a depth of approximately 1.0-2.5 cm. Shorter tips may be used when only epidermal sampling is required. A crossbow would be used to collect a sample from animals within approximately 5 to 30 m of the bow of the vessel.

Remote biopsy darts may be used to collect skin and blubber biopsy samples from free-swimming cetaceans. This standard technique involves using a blank charge in a modified .22 caliber rifle to propel a dart with small cutting head 3-6 m into the side of a dolphin, below the dorsal fin. A stopper prevents the dart from penetrating to a depth greater than the thickness of the blubber and aids in the removal of the sample form the animal. The floating dart is retrieved, and the approximately 1 cm diameter by 1.5 - 2 cm long sample is processed for archiving and analysis. A video camera mounted on the sampling rifle allows evaluation of the response of the dolphin to the darting.

Pole spears would be used to collect skin and blubber biopsy samples from small, bow-riding cetaceans. The biopsy tip is attached to the pole spear (approximately 5.5 m in length), which is tethered to a vessel. The pole spear is lowered to within 0.5 m of the target, which allows a specific area of the animal to be targeted with a high degree of accuracy.

Blubber biopsies may be taken during health assessment studies. An elliptical wedge biopsy is obtained from each animal. For small cetaceans, the sampling site is located on the left side of the animal, just below the posterior insertion of the dorsal fin. Local anesthetic (typically Lidocaine) is injected in an L-block at the biopsy site. A veterinarian then uses a clean scalpel to obtain a sample that is approximately 5 cm long and 3 cm wide, through nearly the full depth of blubber (approximately 1.5-2.0 cm). A cotton plug soaked with ferric subsulfate is inserted into the site once the sample is removed in order to stop bleeding. The sample is then partitioned into separate containers for each project. Skin obtained with the blubber biopsy is used for genetic analyses. Skin scrapings, biopsy samples, or needle aspirates will be collected for clinical diagnoses from sites of

suspected lesion. These samples are processed by various diagnostic laboratories and a subsample is sent to the National Marine Mammal Tissue Bank.

Biopsy sampling may also occur on animals in rehabilitation for diagnostic purposes. Skin and blubber may be collected as described above for capture animals. Biopsy sampling for diagnostic purposes would also include surgical procedures. Samples may be taken from muscle, lymph nodes, masses, abscesses, liver, kidneys, and other organs. Surgical procedures would be performed by experienced marine mammal veterinarians.

Small muscle biopsies may be collected from pinnipeds. The procedure has been performed on a number of different pinniped species without adverse effects or complications (Kanatous *et al.* 1999; Ponganis et al. 1993). Prior to sampling, a local anesthetic will be injected subcutaneously and intramuscularly at the sampling site to minimize pain. The sampling site will be cleaned with a Betadine scrub and a small incision will be made with a scalpel blade. All biopsies will be taken using appropriately sized sterile biopsy punches at the incision. The punch will be pushed through the blubber and into the muscle layer and the biopsy (~50 mg) is then withdrawn and pressure is applied to the wound. The biopsy site will be irrigated with Betadine. Sutures are not needed for the wound.

1.1.12 Blood Sampling

Blood sampling in cetaceans may be collected from the dorsal fin, caudal peduncle, pectoral flipper, or flukes. Sampling at any of these sites would be done using an 18- gauge 4-cm needle, with a scaled down needle bore for calves, Dall's porpoise, and harbor porpoise. Blood sampling of small cetaceans during health assessments may occur in the water prior to coming aboard the vessel, or once aboard the vessel. Typically, the blood sample is drawn from a blood vessel on the ventral side of the fluke, using an 18-20 gauge ¾" catheter. Approximately 200-350 cubic centimeters (cc) of blood are removed from each individual. The samples are placed in a variety of Vacutainers and other containers specific to the analyses, and are stored in a cooler until they are transported to a laboratory. Some samples may be processed on deck with a portable centrifuge system. Samples are separated and prepared for: standard chemistry, hematology, and hormonal analysis; contaminant analyses; immune function studies; aliquots for culturing for assessment of pathogens; and other preparations as necessary.

Blood samples in both phocids and otariids may be collected through the bilaterally divided extradural vein, which overlies the spinal cord. Otariids may also be sampled using the caudal gluteal

vein. Sampling would be done with a 20-gauge, 4-cm needle for small animals and an 18-gauge, 4-cm needle for larger animals. Phocids may also be sampled by inserting a needle into the metatarsal region of the hind flipper (Geraci and Lounsbury 2005).

1.1.13 Breath Sampling

Breath sampling may be conducted on both ESA-listed and non-listed cetaceans to assess their nutritional status and health for research purposes only. Breath sampling will not be used as a diagnostic tool at this time. A specially designed vacuum cylinder would be used to collect breath samples. The system has previously been used on several cetacean species and elephants. Samples would be collected from free ranging cetaceans by positioning a funnel at the end of a pole (which is connected to the vacuum cylinder via plastic tubing) over the blowhole of the surfacing animal. The cylinder valve would be manually opened during exhalation. An algal culture plate inside the funnel would be used for bacterial cultures of the breath. The culture plate would be sealed and transported to a laboratory for analysis. The equipment typically would not touch the animal, although in some instances there may be brief (less than 10 seconds) contact. An individual animal may be approached up to three times to obtain a sample, if it is exhibiting avoidance behaviors. If an animal exhibits rapid evasion during approaches, the animal will not be pursued. Samples may also be collected during health assessments, emergency response activities, or on any live captured animal. Sampling is being conducted to determine if it may be an appropriate diagnostic tool. Samples will be taken from targeted populations at specific times to compare with visual assessments and/or biopsies. The samples will then be examined using gas chromatography-mass spectrometry for volatile compounds to evaluate respiratory disease, nutritional status, and physical condition.

1.1.14 Ultrasound Sampling

Ultrasound sampling may be conducted on all free ranging animals, animals captured during emergency response, or any species during research studies. Ultrasound may be used to evaluate blubber thickness, wounds, lesions, the presence of lesions, pregnancy, reproductive organs, and blood vessels. Ultrasound may also be used to evaluate cardiac function, other internal organs, and the presence of fat or gas emboli. B-mode, 2-D, and 3-D imaging may be used on marine mammals. Any standard diagnostic ultrasound unit with a "scroll" or "zoom" capability (to visualize deeper structures) would be used to examine marine mammals (Brook *et al.*2001). Transducer type will depend on the area of interest and the size of the patient. Chapter 26 of the *CRC Handbook of Marine Mammal Medicine* will be used as a reference for equipment and methods of ultrasonography for marine mammals (Brook *et al.* 2001). External and internal (transvaginal and transrectal) ultrasound

procedures may be conducted. During transvaginal and transrectal ultrasounds, a well lubricated transducer probe is inserted into the appropriate orifice to the minimum depth required to visualize the structures being observed. The length and diameter of the probe will be determined by the species and individual anatomy. Sedation may be necessary for the comfort of the animal. The level of sedation/restraint is at the discretion of the attending veterinarian. Cetacean ultrasounds will be conducted, as often as possible, while the animal is in water.

For example, during health assessment studies of bottlenose dolphins, a diagnostic ultrasound is used to examine the condition of the internal organ and to measure testis length and diameter to assess male maturity. Females are also examined by a veterinarian during the initial evaluation for pregnancy and the presence of developing follicles. The ultrasound operates at a frequency of about 2.5-5.0 MHz, well above the dolphin's hearing. The examinations are recorded on video and audio tape, and thermal prints are made of features of interest. In addition, digital video thermography is used to measure skin temperature.

1.1.15 Tooth Extraction

The age determination of animals is conducted using the deposition of growth layer groups in teeth. A tooth is extracted from the animal by a veterinarian trained in this procedure. Tooth extraction typically occurs during cetacean health assessment studies. The tissue surrounding the tooth (usually #15 in the lower left jaw of cetaceans) is infiltrated with Lidocaine without epinephrine (or equivalent local anesthetic), applied through a standard, high-pressure, 30 gauge needle dental injection system. Once the area is anesthetized, the tooth is elevated and extracted using dental extraction tools. A cotton plug soaked in Betadine, or equivalent, solution is inserted into the alveolus (pit where the tooth was) as a local antibiotic and to stop bleeding. This plug is removed prior to release. This procedure is modified from that described by Ridgway et al. (1975), wherein the entire mandible was anesthetized. The revised procedure has been used in captivity and in live capture and release sampling for many years. Extracted teeth are sent to a laboratory for age determination.

Tooth extraction in pinnipeds requires capture, restraint, and sedation. In pinnipeds, the post-canine or incisor teeth may be extracted. The tooth and gums are cleaned with an antiseptic solution before, during, and after the tooth is extracted. A scalpel is used to loosen attachments and the tooth is extracted with a dental elevator. Extraction methods would be similar to those described by Arnbom et al. (1992).

1.1.16 Urine Sampling

Urine analyses are diagnostically useful to evaluate the urinary system (kidneys, ureters, bladder, and urethra). Important diagnoses can be made by determining the color, pH, turbidity, chemical constituents, presence or absence of blood, and by identifying any bacteria or yeast present in the urine. These diagnoses would likely be missed without such an examination. Samples may be collected using urinary catheterization. A veterinarian experienced with cetaceans or pinnipeds and a qualified veterinary technician would perform the catheterization procedure. For small cetaceans, the animal would be lying on its side on the foam-covered deck of the boat serving as the veterinary laboratory during health assessment studies. Wearing sterile surgical gloves, the assistant gently retracts the folds of the genital slit to allow visualization of the urethral orifice. The veterinarian (wearing sterile gloves) carefully inserts a sterile urinary catheter, lubricated with sterile lubricating gel, into the bladder via the urethra. A 50 ml collection tube without additive is used to aseptically collect the urine as it flows from the catheter. The catheter is removed after the urine is collected. Pinnipeds would be restrained and sedated before the catheter is inserted. The respiration, heart rate, and temperature of the animal would be monitored during the procedure. The animal would be monitored after the procedure until it is released. Urine may also be collected opportunistically, by holding an open sterile container in the urine stream.

1.1.17 Blowhole Sampling

Microbiological samples may be collected from the blowhole of a cetacean. A sterile swab is inserted into the blowhole during a breath, gently swabbed along the wall of the blowhole, and removed during the next breath. Samples are sent to a laboratory for culturing and species identification.

1.1.18 Fecal Sampling

Fecal samples are obtained either from a small catheter inserted about 10 cm into the colon or from a sterile swab of the rectum. The samples are sent to a diagnostic laboratory for culturing and species identification. Cetacean feces may also be collected in the water column either from a vessel or a diver in the water. Pinniped feces may be collected directly from haul-out or rookery sites. Samples are sent to a laboratory for culturing and species identification.

1.1.19 Milk Sampling

Milk samples are collected to measure the levels of lipophilic organic contaminants and to determine composition. All adult females are checked for lactation and milk samples are collected from all

lactating females. A "breast-pump" apparatus is used to obtain the sample. Milk is expressed with gentle manual pressure exerted on the mammary gland while suction is provided by a 60 cc syringe attached by tubing to another 12 cc syringe placed over the nipple. Samples of up to 30-50 ml may be collected.

1.1.20 Sperm Sampling

A potential impact of environmental contaminants on animal health is the reduction of reproductive capabilities. This may be measured indirectly in males through ultrasonic examination, measurement of testes, and measurement of testosterone concentrations. Collection and examination of sperm samples would be a more direct measurement of male reproductive function. If possible, ejaculate samples would be collected through manual manipulation of the penis. Samples are examined for sperm count, motility, and condition.

1.1.21 Colonic Temperature

Colonic temperature is collected to understand vascular cooling and reproductive status (Rommel *et al.* 1992, 1994). Temperature measurements are obtained with a linear array of thermal probes interfaced to a laptop computer. The probes are typically housed in a 3 mm OD flexible plastic tube. The probe is sterilized, lubricated, and then inserted into the colon through the anus to a depth of 0.25-0.40 m, depending on the size of the animal. Temperature is continuously monitored.

1.1.22 Gastric Sampling

Gastric samples may be obtained using a standard stomach tube to evaluate health and evidence of toxin exposure.

1.1.23 Hair, Nails, and Vibrissae Sampling

A vibrissa may be pulled from anesthetized pinnipeds (age limit greater than 2 months). Vibrissae are pulled by gripping with forceps or fingers and pulling forcefully and rapidly in one smooth motion. Nails will be also be clipped close to the base of the nail bed without causing bleeding. Hair samples will be collected with scissors at the base of the hair without removing the follicle.

1.1.24 Administration of Drugs and Euthanasia

Drugs may be administered for sedation/chemical restraint during stranding response and disentanglement activities. These procedures would be performed or directly supervised by qualified

personnel and, if possible, an experienced marine mammal veterinarian would be present to carry out or provide direct on-site supervision of all activities involving the use of anesthesia and sedatives. Anesthetics and analgesics may be used during research before performing biopsies, tooth extractions, and other procedures. Antibiotics, antifungals, and other medicines may be administered during response and rehabilitation of ESA-listed species. Chapter 31 of the *CRC Handbook of Marine Mammal Medicine* will be used as a reference for potential drugs and doses for marine mammal species (Stoskopf *et al.* 2001). Drugs may be administered orally or through injection, intubation, or inhalation. Orally administered medications are typically hidden in fish but may also be given via stomach tube.

Subcutaneous (SQ), IV, IM, intraperitoneal (IP), and intranasal injections may be used to deliver drugs. All of these methods would require some level of animal restraint. SQ injections are made in the interface between the blubber layer and the skeletal muscle layer. Animals must be maintained in a certain position for prolonged periods of time. The most common site for SQ injections in pinnipeds is the craniodorsal thorax between the scapulae. SQ injections would not be used in cetaceans.

In general, IV injections are complicated and rarely used in marine mammals. In cetaceans, medications may be injected in the fluke vessel if the volume is low and the medicine is not harmful if delivered perivascularly. An indwelling catheter may be used if repeated administration or slow infusion occurs (McBain 2001).

IM drug injections require longer needles because of the thickness of skin and blubber. Caution is taken to avoid accidental injection into the blubber, which may cause sterile abscess formation or poor absorption (Gulland *et al.* 2001). Injection into the blubber also has different drug-partitioning properties than muscle. This may result in the failure to activate a systemic distribution of highly lipid soluble medications (Stoskopf *et al.* 2001). Injection sites for phocids are the muscles surrounding the pelvis, femur, and tibia. These sites, as well as the large muscles overlying the scapulae, are appropriate for otariids (Gulland *et al.* 2001). IM injections in cetaceans may be made off the midline, slightly anterior to, parallel to, or just posterior to the dorsal fin. Caution is taken to avoid the thoracic cavity if the injection is anterior to the dorsal fin (McBain 2001). Multiple injection sites may be used and the volume per site should be reasonable depending on the animal.

IP injections deliver medications into the abdominal cavity. Non-irritating drugs may be delivered by this method. During injection, caution must be taken to avoid damaging major organs. A

contaminated needle or puncturing the gastrointestinal tract could introduce bacteria into the abdominal cavity (Gulland *et al.* 2001). Intranasal methods may be used to deliver drugs to cetaceans, via the blowhole (Dunn 2006).

Euthanasia of an ESA-listed animal may be conducted if: an animal had an irreversibly poor condition and rehabilitation would not be possible; rescue would be impossible; or no rehabilitation facility is available. Euthanasia may occur at a rehabilitation facility when an animal is deemed unreleasable and cannot be placed in permanent captivity. Humane euthanasia procedures would only be carried out by an attending, experienced, and licensed veterinarian or other qualified individual. Sedation may precede the administration of euthanasia drugs. Pinnipeds are typically euthanized using a lethal injection of barbiturates or other agent normally used to euthanize domestic species. Smaller cetaceans can be euthanized by injecting barbiturates or other lethal agent into a vein of the flippers, dorsal fin, flukes, or caudal peduncle. It may also be injected directly into the heart of abdominal cavity using an in-dwelling catheter. A small cetacean may be sedated before injection occurred. For large cetaceans, a method is currently being developed to sedate the animal via IM injection and then deliver euthanasia agents via IV. Large cetaceans may be euthanized by lethal injection directly into the heart. Injection into a vein of the flippers or flukes would likely be unsuccessful. Large whales may also be euthanized via intranasal method (injection into the blowhole) (Dunn 2006). Large whales may be euthanized by using ballistics (shooting) or by exsanguination (Geraci and Lounsbury 2005)

1.1.25 Auditory Brainstem Response / Auditory Evoked Potential

Auditory Brainstem Response (ABR) and Auditory Evoked Potential (AEP) procedures may be conducted as a method to evaluate the hearing abilities of individual animals or species. Procedures may be conducted on stranded animals, animals in rehabilitation, or on animals captured during research studies. The ABR technique involves repeatedly playing a test sound stimulus while simultaneously recording the neural evoked potential from surface electrodes.

1.1.25.1 Pinniped Testing Procedures

Pinniped audiometric testing may be conducted while individuals undergo scheduled sedation and/or anesthesia for necessary medical procedures during rehabilitation. SQ electrodes are used for obtaining electrophysiological recordings from pinnipeds and are harmless to the animals. The SQ electrodes are sterile 27 gauge x 10 mm needles that are place subcutaneously beneath the skin on the animals' head. One or two electrodes record AEPs and the other is a reference or ground electrode,

which subtracts the biological noise produced by the animal to enhance the recorded evoked potential responses.

Testing would be conducted under the supervision of the rehabilitation facility's attending veterinarian. Individuals are not tested more than once and testing sessions do not last longer than 60 minutes, except in cases where the individual requires euthanasia upon completion of the anesthetic procedure. Testing time has no impact on animal health or recovery from anesthesia in these individuals. Therefore, in situations where animals require euthanasia upon completion of anesthesia, testing may be allowed to continue for longer intervals at the discretion of the attending veterinarian. This protocol maximizes the amount of information that can be obtained from each subject, improves the quality of the data, and precludes any potential residual impact on anesthetic recovery on the individuals tested. Cases in which animals require euthanasia following anesthesia will be given highest priority in screening for potential study candidates.

1.1.25.2 Odontocete Testing Procedures

Procedures on odontocetes are non-invasive and can be conducted in short time frames. An animal may be resting at the surface or may be physically restrained (held by researchers) during the procedure. ABR signals are collected through suction cup electrodes. Standard EEG gel is used on the electrodes to establish an electrical connection between the electrode and the skin. Sounds may be presented through a jawphone attached to the lower jaw via suction cup. Sounds may also be presented in the water and the animals hear naturally through their lower jaws and other sound paths to the ear. A reference electrode is attached near the dorsal fin and a recording electrode is attached about 5 cm behind the blowhole. The electrodes are on the surface of the skin and are connected to an amplifier via long wires that exceed the length of the tank. The suction cups can easily be removed if there is any difficulty with the procedure. Evoked potentials are recorded from the electrodes. Frequencies used for testing range from 1 to 160 kHz (the range of frequencies that many odontocetes hear) and the maximum sound pressure level is less than 160 decibels re μPa.

Procedures would only be conducted on odontocetes. AEP procedures would not be conducted on mysticetes as there is no documentation on methodology that is likely to be successful in applying audiometric procedures on mysticetes. AEP experiments with animals of this size are inherently difficult for a number of reasons and mysticete anatomy presents additional challenges. All AEP procedures performed on stranded and rehabilitating odontocetes and pinnipeds will follow NMFS PR1 policies and protocols. Testing would not delay treatment, movement, or release of a stranded

animal nor would it interfere with rehabilitation activities. Testing would be stopped if an animal exhibited any adverse reaction, including abnormal respiration and locomotion, vocalization, vomiting, or other signs of distress.

1.1.26 Import and Export of Marine Mammals or Marine Mammal Parts

Exportation privileges are necessary for the MMHSRP to provide specimens to the international scientific community for analyses or as control/standard reference materials and to export animals for release. Importation privileges are necessary for the MMHSRP to acquire legally obtained specimens from outside the U.S. for archival in the National Marine Mammal Tissue Bank or for real time analyses. Importation privileges are also necessary to import live animals for treatment. An unlimited number and kinds of marine mammal specimens, including cell lines, would be imported or exported (worldwide) at any time during the year. Imported and exported specimens would include those taken from the Order Cetacea, Order Pinnipedia (including walrus), Order Sirenia, polar bear, sea otter, and marine otter; this includes threatened and endangered species. Specimen materials may include, but are not necessarily limited to: earplugs, teeth, bone, tympanic bullae, ear ossicles, baleen, eyes, muscle, skin, blubber, internal organs and tissues, reproductive organs, mammary glands, milk or colostrums, serum or plasma, urine, tears, blood or blood cells, cells for culture, bile, fetuses, internal and external parasites, stomach/intestines and their contents, feces, flippers, fins, flukes, head and skull, and whole carcasses. Specimens would be acquired opportunistically; therefore specific numbers and kinds of specimens, the countries of exportation, and the countries of origin cannot be predetermined.

Most specimens would be acquired opportunistically, and the MMHSRP will have minimal control over the age, size, sex, or reproductive condition of any animals that are sampled. However, in cases of prospective or retrospective analyses for a given health related study, these conditions would be provided to NMFS PR1 before activities occur. Imported specimens would be legally obtained from:

- Animals directly taken in fisheries for such animals in countries and situations where such taking is legal and humane;
- Animals killed during subsistence harvest by native communities;
- Animals killed incidental to commercial fishing operations;
- Animals stranded live:
- Animals found dead on the beach or at sea;

- Captive animals, when sampling is beyond the scope of normal husbandry practices or when sampling is taken during normal husbandry practices; and
- Live animals in a permitted, live capture study.

An unlimited number and kinds of marine mammal specimens, including cell lines, would be imported and/or exported (worldwide) at any time during the year. Specimens would be taken from the Order Cetacea and the Order Pinnipedia (except walrus), including threatened and endangered species. Specimen materials may include, but are not limited to: earplugs; teeth; bone; tympanic bullae; ear ossicles; baleen; eyes; muscle; skin; blubber; internal organs and tissues; reproductive organs; mammary glands; milk or colostrums; serum or plasma; urine; tears; blood or blood cells; cells for culture; bile; fetuses; internal and external parasites; stomach and/or intestines and their contents; feces; flippers; fins; flukes; head and skull; and whole carcasses. Specimens are acquired opportunistically; therefore specific numbers and kinds of specimens, the countries of exportation, and the countries of origin cannot be predetermined.

All marine mammals under NMFS jurisdiction, including ESA-listed species, may be imported or exported for medical treatment. Transport methods would be the same as those described in Section 1.1.5.

2. New ESA/MMPA Permit Activities

This Section describes scientific research and enhancement activities that may potentially be conducted under the new ESA/MMPA permit.

2.1.1 Blood Sampling

Currently, no procedures exist to remotely collect blood from free-swimming animals. However, if blood sampling procedures are developed and approved within the timeframe of the permit (five years), the MMHSRP would use these to conduct research. All protocols (including species) would be provided to NMFS PR1 for approval prior to any research activity.

2.1.2 Health Assessment Studies

In addition to the current health assessment studies on bottlenose dolphins, future studies would be conducted on other cetacean species. New tagging, tracking, and telemetry packages would also be used. All species and methods would be provided to NMFS PR1 for approval before any activities occurred.

2.1.3 Acoustics

The use of AEP procedures on any mysticete would not occur under the current ESA/MMPA permit. However, if a successful methodology for applying audiometric procedures on mysticetes is developed within the timeframe of the permit (five years), the MMHSRP would likely use these to conduct research. All protocols (including species) would be provided to NMFS PR1 for approval prior to any research activity.

Passive acoustic recording would involve the used of a hydrophone (underwater microphone). A hydrophone would be placed in the water directly off of a vessel or in a pool, and sounds would be recorded and taped via an apparatus on the vessel or on the pool deck. The purpose of passive acoustic recording is to record the vocalizations of a group of animals and/or the background noise in an area around the group of animals. Passive acoustic recording also indirectly provides background information on noise and vocalizations.

Active acoustic playbacks would be used to expose cetaceans and pinnipeds to playbacks of prerecorded songs, social sounds, and feeding calls of that species. Playbacks may be used during capture and release activities and during rehabilitation. Sounds and songs would be projected from an underwater speaker hung over the side of a small vessel or in a pool. Sounds or songs would be projected from the speaker at a volume and quality as close to a real sound/song as possible. The playback system would be calibrated so precise levels of sound can be projected. The physiological and/or physical response of the animals to the sounds and songs would be measured, often through behavioral observation and photographs/video recording of the subject animal(s). Playbacks would be used to determine if an animal can hear and assess how they are responding to sounds. This information would be used to determine the releasability of a rehabilitated animal.

2.1.4 Cognitive Assessment of Sea Lions in Rehabilitation Suffering from Domoic Acid Intoxication.

This study is designed to increase the extent of clinical assessment of California sea lions exposed to domoic acid. Standard veterinary clinical procedures have been used to evaluate the health and prognosis for survival of these cases, including hematology, serum biochemistry, MRI, EEG, and satellite tagging to monitor released animals. Work to date on sea lions (Goldstein et al. 2008) and parallel studies in laboratory animals suggest that there may be additional impacts on sea lion health due to changes in behavior and cognitive function. In an effort to qualify and quantify the cognitive effects of domoic acid exposure on California sea lions, subjects will be assessed will in rehabilitation using behavioral methods. Performance will be evaluated on simple tasks designed to reveal aspects of cognitive function, including auditory habituation, behavioral flexibility, spatial memory, and object recognition. Both passive (observational) and active (food reward) approaches will be used. Direct human contact will be minimized and should not exceed that typically experienced in a rehabilitation setting.

The California sea lion subjects to be assessed will be selected by the veterinary staff at The Marine Mammal Center (TMMC) (Sausalito, CA) from the pool of animals undergoing rehabilitation. Subjects will include prescreened animals identified as domoic acid exposed (by fecal samples, EEG, MRI, and basic neurological assessment) and an equal number of prescreened controls with no apparent neurological deficits (e.g., trauma and malnutrition cases). A maximum of 50 exposed sea lions and 50 controls will be evaluated, but the actual number of subjects will depend on animal availability during the course of the study. Animals of all ages will be examined, based on the availability of stranded animals. Assays will be conducted at TMMC or at the Long Marine Laboratory's (Santa Cruz, CA) marine mammal holding facilities. Each subject will be evaluated during a period not to exceed 30 days. Medical care, feeding schedules, and activity levels for subjects will be similar to those provided for animals in standard rehabilitation settings. Upon completion of their participation, subjects will be assessed for release, continued care, or euthanasia

by the TMMC veterinary staff according to their standard operating procedures. Decisions on the disposition of each animal will be based on medical condition and the ability to survive in the wild, according to the NMFS release guidelines for marine mammals in rehabilitation.

3. References

Arnbom <i>et al</i> . 1992	Arnbom, T.A., N.J. Lunn, I.L. Boyd, and T. Barton. 1992. Aging Live Antarctic Fur Seals and Southern Elephant Seals. <i>Marine Mammal Science</i> 8(1): 37-43.
Dierauf 1994	Dierauf, L.A. 1994. Pinniped forensic, necropsy and tissue collection guide. NOAA Technical Memorandum NMFS-OPR-94-3. U.S. Department of Commerce, National Oceanic and Atmospheric Administration, National Marine Fisheries Service, Silver Spring, MD.
Dunn 2006	Dunn, J.L. 2006. Multiple-agent euthanasia of a juvenile fin whale, <i>Balaenoptera physalus</i> . <i>Marine Mammal Science</i> 22(4): 1004-1007.
Galimberti <i>et</i> al. 2000	Galimberti, F. and S. Sanvito. 2000. Marking of southern elephant seals with passive integrated transponders. <i>Marine Mammal Science</i> 16(2): 500-504.
Geraci and Lounsbury 2005	Geraci, J.R. and V.J. Lounsbury. 2005. Marine Mammals Ashore: A Field Guide for Strandings, Second Edition. National Aquarium in Baltimore, Baltimore, MD.
Gulland <i>et al.</i> 2001	Gulland, F.M.D., M. Haulena, and L.E. Dierauf. Seals and Sea Lions. In: <i>CRC Handbook of Marine Mammal Medicine</i> . Second Edition. L.A. Dierauf and F.M.D. Gulland, eds. CRC Press LLC, Boca Raton, FL.
HSWRI 2006	Hubbs-SeaWorld Research Institute (HSWRI). 2006. Workshop to Evaluate the Potential for Use of <i>Morbillivirus</i> Vaccination in Hawaiian Monk Seals. Final Report. San Diego, CA.
IATA 2006	International Air Transport Association (IATA). 2006. <i>Live Animal Regulations</i> . 33 rd Edition. International Air Transport Association, Montreal, Quebec, Canada.
Jeffries <i>et al</i> . 1993	Jeffries, S.J., R.F. Brown, and J.T. Harvey. 1993. Techniques for capturing, handling and marking harbour seals. <i>Aquatic Mammals</i> 19.1: 21-25.
Kanatous <i>et al.</i> 1999	Kanatous, S. B., L. V. DiMichele, D. F. Cowan, and R. W. Davis. 1999. High aerobic capacities in the skeletal muscles of pinnipeds: adaptations to diving hypoxia. <i>Journal of</i>
Litzky <i>et al</i> . 2001	Applied Physiology 86:1247-1256. Litzky, L.K., R.C. Hobbs, and B.A. Mahoney. 2001. Field report for tagging study of beluga whales in Cook Inlet, Alaska, September 2000. In: Marine Mammal Protection Act and Endangered Species Act Implementation Program 2000. Alaska Fisheries Science Center Processed Report 2001-06. A.L. Lopez and R.P. Angliss, eds. U.S. Department of Commerce, National Oceanic and Atmospheric Administration, National Marine Fisheries Service, Alaska Fisheries Science Center, Seattle, WA.
McBain 2001	McBain, J.F. 2001. Cetacean Medicine. In: <i>CRC Handbook of Marine Mammal Medicine</i> . Second Edition. L.A. Dierauf and F.M.D. Gulland, eds. CRC Press LLC, Boca Raton, FL.
McLellan <i>et</i> al. 2004	McLellan, W.A, S.A. Rommel, M. Moore, and D. A. Pabst. 2004. Right whale necropsy protocol. Final Report to NMFS for Contract No. 40AANF112525.

Merrick et al. Merrick, R.L., T.R. Loughlin, and D.G. Calkins. 1996. Hot-Branding: A Technique for 1996 Long-term Marking of Pinnipeds. NOAA Technical Memorandum NMFS-AFSC-68. U.S. Department of Commerce, National Oceanic and Atmospheric Administration, National Marine Fisheries Service, Alaska Fisheries Science Center, Seattle, WA. Petras 2003 Petras, E. 2003. A Review of Marine Mammal Deterrents and Their Possible Applications to Limit Killer Whale (Orcinus orca) Predation on Steller Sea Lions (Eumetopias jubatus). AFSC Processed Report 2003-02. National Ocean and Atmospheric Administration, National Marine Fisheries Service, Seattle, WA. Pugliares, K.R., A. Bogomolni, K.M. Touhey, S.M. Herzig, C.T. Harry, and M.J. Moore. Pugliares et al. 2007 2007. Marine Mammal Necropsy: An Introductory Guide for Stranding Responders and Field Biologists. Woods Hole Oceanographic Institution Technical Report WHOI-2007-06. Woods Hole, MA. Raverty and Rayerty, S.A. and J.K. Gaydos. 2004. Killer whale necropsy and disease testing protocol. Gaydos 2004 SeaDoc Society, Wildlife Health Center, University of California Davis, School of Veterinary Medicine. Reeves et al. Reeves, R.R., R.J. Hofman, G.K. Silber, and D. Wilkinson. 1996. Acoustic Deterrence of Harmful Marine Mammal-Fisheries Interactions: Proceedings of a Workshop Held in 1996 Seattle, Washington, 20-22 March 1996. NOAA Technical Memorandum NMFS-OPR-10. U.S. Department of Commerce, National Oceanic and Atmospheric Administration, National Marine Fisheries Service, Silver Spring, MD. Ridgway et al. Ridgway, S.H., R.F. Green, and J.C. Sweeney. 1975. Mandibular anesthesia and tooth 1975 extraction in the bottlenose dolphin. Journal of Wildlife Diseases 11:415-428. Rommel et al. Rommel, S.A., D.A. Pabst, W.A. McLellan, J.G. Mead, and C.W. Potter. 1992. 1992 Anatomical evidence for countercurrent heat exchanger associated with dolphin testes. *The Anatomical Record* 232 (1):150-156. Rommel et al. Rommel, S.A., D.A. Pabst, W.A. McLellan, T.M. Williams, and W.A. Friedl. 1994. 1994 Temperature regulation of the dolphin testes: evidence from colonic temperatures. Journal of Comparative Physiology B: Biochemical, Systemic, and Environmental Physiology 164: 130-134. Stoskopf, M.K., S. Willens, and J.F. McBain. 2001. Pharmaceutical and Formularies. In: Stoskopf *et al*. 2001 CRC Handbook of Marine Mammal Medicine. Second Edition. L.A. Dierauf and F.M.D. Gulland, eds. CRC Press LLC, Boca Raton, FL.

Thomas *et al.* Thomas, J.A., L.H. Cornell, B.E. Joseph, T.D. Williams, and S. Dreischman. 1987. An implanted transponder chip used as a tag for sea otters (*Enhydra lutris*). *Marine Mammal Science* 3(3): 271-274.

U.S. Navy (USN), Pacific Fleet. 2004. Report on the results of the inquiry into allegations of marine mammal impacts surrounding the use of active sonar by *USS Shoup* (DDG 86) in the Haro Strait on or about 5 May 2003.

Wright *et al.* Wright, I.E., S.D. Wright, and J.M. Sweat. 1997. Use of passive integrated transponder (PIT) tags to identify manatees (*Trichechus manatus latirostris*). *Marine Mammal Science*: 14(3): 641-645.

4. Acronyms

ponse
1
t
rch
ort
and gram
tion Act
es cted ation
al Tissue
ation
sponder
t



APPENDIX I

REQUIRED TAKE TABLES FOR THE ESA/MMPA PERMIT APPLICATION

Table 1. Activities representatives of the National Marine Fisheries Service's Marine Mammal Health and Stranding Response Program would be authorized to conduct under the proposed permit

Species	Life Stage	Gender	Expected Number of Individuals "Taken ¹ "	Number of Times an Individual Might be "Taken"	Proposed Action	Transport	Location	Dates/Time Period
Project 1: Emergency Re	sponse Activities							
All ESA-listed Cetacea, all ESA-listed Pinnipedia under NMFS jurisdiction	All (no restriction on age class)	M/F	As warranted to respond to emergencies*	As warranted to respond to emergencies ²	Close approach, aerial and vessel surveys, disentanglement, capture, restraint, handling, tagging, marking (excluding hot branding), sample collection (including biopsy), sample analysis, anesthesia, sedation, treatment, import/export of animals, transport, relocation, rehabilitation, release, hazing away from harmful situations; and acoustic sampling, recording, and playbacks	Live animals may be transported to rehabilitation facilities and release sites. Live animals may be relocated	Beaches, coastal waters of the US, waters within the US EEZ, and international waters (for export); import/export animals world-wide	All/continuous
All ESA-listed Cetacea, all ESA-listed Pinnipedia under NMFS jurisdiction	All	M/F	As warranted to respond to emergencies*	As warranted to respond to emergencies*	Euthanasia, necropsy, carcass disposal	Carcasses may be transported to disposal sites or laboratories	Beaches, coastal waters of the US, and waters within the US EEZ	All/continuous
All ESA-listed Cetacea, all ESA-listed Pinnipedia under NMFS jurisdiction	All	M/F	As warranted to respond to emergencies*	As warranted to respond to emergencies*	Accidental mortality, necropsy, carcass disposal	Carcasses may be transported to disposal sites or laboratories	Beaches, coastal waters of the US, and waters within the US EEZ	All/continuous
All Cetacea, all Pinnipedia (including walrus), sea otter, manatee, and polar bear ³	All	M/F	As warranted to respond to emergencies*	As warranted to respond to emergencies*	Incidental harassment	N/A	Beaches, coastal waters of the US, and waters within the US EEZ	All/continuous

Table 1. Activities representatives of the National Marine Fisheries Service's Marine Mammal Health and Stranding Response Program would be authorized to conduct under the proposed permit

Species	Life Stage	Gender	Expected Number of Individuals "Taken ¹ "	Number of Times an Individual Might be "Taken"	Proposed Action	Transport	Location	Dates/Time Period
All Cetacea, all Pinnipedia (including walrus), sea otter, manatee, dugong, and polar bear ³	All	M/F	As warranted to respond to emergencies*	As warranted to respond to emergencies*	Receipt, import/export of samples	Analytical and diagnostic samples may be transported, imported or exported as needed to laboratories	Beaches, coastal waters of the US, waters within the US EEZ, and international waters; worldwide import /export	All/continuous
Project 2: Prospective He	ealth Assessment	Research Ac	tivities					
Pinnipedia (except Guadalupe fur seal, Hawaiian monk seal, and Steller sea lion)	All	M/F	Unlimited	5	Close approach, aerial and vessel surveys	None	Coastal waters of the US, US EEZ, international waters	All
Pinnipedia (except Guadalupe fur seal, Hawaiian monk seal, and Steller sea lion)	All	M/F	Up to 300 annually (total)	5	Capture (net or hand), restraint, handling, tagging, marking (excluding hot branding), sample collection (including biopsy), release; and acoustic sampling, recording, and playbacks	None	Coastal waters of the US, US EEZ, international waters	All
Pinnipedia (except Guadalupe fur seal, Hawaiian monk seal, and Steller sea lion)	All	M/F	3 annually (total)	1	Accidental mortality during capture activities	None	Coastal waters of the US, US EEZ, international waters	All
Pinnipedia (except Guadalupe fur seal, Hawaiian monk, seal and Steller sea lion)	All	M/F	Up to 400 annually (total)	5	Collection of samples during other legal takes/permitted activities (subsistence harvest, by-catch, live capture/release)	None	Coastal waters of the US, US EEZ, international waters	All
ESA-listed Hawaiian monk seals and Guadalupe fur seals that are held in captivity and are not releasable back into the wild; and those undergoing rehabilitation	All	M//F	As warranted to satisfy the requirements of study design	As warranted to satisfy the requirements of study design	Capture (net or hand), restraint, handling, tagging, marking (excluding hot branding), sample collection (including biopsy), release; and acoustic sampling, recording, and playbacks	None	Captive holding facilities including rehabilitation centers	All

Table 1. Activities representatives of the National Marine Fisheries Service's Marine Mammal Health and Stranding Response Program would be authorized to conduct under the proposed permit

Species	Life Stage	Gender	Expected Number of Individuals "Taken ¹ "	Number of Times an Individual Might be "Taken"	Proposed Action	Transport	Location	Dates/Time Period
Small Cetacea (Tursiops, Stenella, Steno, Delphinus, Lagenorhynchus Lagenodelphis, Lissodelphis, Grampus, Peponocephala, Feresa, Pseudorca, Orcinus, Globicephala, Phocoena, Phocoenoides, Kogia, Delphinaterus, all beaked whales)	All	M/F	Unlimited	5	Close approach, aerial and vessel surveys	None	Coastal waters of the US, US EEZ, international waters	All
Small Cetacea (see above)	All except YOY	M/F	Up to 200 annually (total)	5	Capture (net or hand), restraint, handling, tagging, marking (including freeze branding), sample collection, release; and acoustic sampling, recording, and playbacks	None	Coastal waters of the US, US EEZ, international waters	All
Small Cetacea (see above)	All except YOY	M/F	3 annually (total)	1	Accidental mortality during capture activities	None	Coastal waters of the US, US EEZ, international waters	All
Small Cetacea (see above)	All except YOY	M/F	Up to 400 annually (total)	5	Collection of samples during other legal takes/permitted activities (subsistence harvest, by-catch, live capture/release)	None	Coastal waters of the US, US EEZ, international waters	All
Large Whales (gray, right, humpback, fin, blue, sei, Bryde's, minke, bowhead, and sperm whales)	All except calves ≤ 6 months in age and cows with calves	M/F	Up to 5,000 annually (total)	5	Close approach, aerial and vessel surveys	None	Coastal waters of the US, US EEZ, international waters	All
Large Whales (same species as the previous entry)	All except calves ≤ 6 months in age and cows with calves (for	M/F	Up to 100 annually (total)	5	Tagging and sample collection (including biopsy and respiratory gases), acoustic sampling (including recording and playback	None	Coastal waters of the US, US EEZ, international waters	All

Table 1. Activities representatives of the National Marine Fisheries Service's Marine Mammal Health and Stranding Response Program would be authorized to conduct under the proposed permit

Species	Life Stage	Gender	Expected Number of Individuals "Taken ¹ "	Number of Times an Individual Might be "Taken"	Proposed Action	Transport	Location	Dates/Time Period
	tagging and sampling)				experiments), collection of feces, photo-identification (for visual health assessment and ID)			
Large Whales (same species as the previous entry)	All	M/F	Up to 400 annually (total)	5	Collection of samples during other lawful "takes"/permitted activities (subsistence harvest, by-catch, live takes)	None	Coastal waters of the US, US EEZ, international waters	All
All Cetacea, all Pinnipedia (including walrus), marine and sea otter, manatee, dugong, and polar bear	All	M/F	As warranted to satisfy the requirements of study design	As warranted to satisfy the requirements of study design	Receipt, import/export of samples	Analytical and diagnostic samples may be transported, imported or exported as needed to laboratories	Beaches, coastal waters of the US, waters within the US EEZ, and international waters; worldwide import /export	All/continuous
Project 3: Cognitive Ass	essment of Sea Li	ons in Rehab	oilitation with Domo	ic Acid Intoxication	l			
Zalophus californianus	All	M/F	Up to 50 domoic acid exposed animals and up to 50 controls (total)	30 (up to 1/day)	Restraint, handling, and sample collection	Animals may be transported to Long Marine Laboratory.	Animals in rehabilitation at The Marine Mammal Center	Period for each animal- up to 30 days. Entire study-Over 5 years
Zalophus californianus	All	M/F	Up to 50 domoic acid exposed animals (total)	1	Accidental mortality during research activities	None	Animals in rehabilitation at The Marine Mammal Center	Entire study- Over 5 years

Mammal Center

¹ The ESA defines "take" as "harass, harm, pursue, hunt, shoot, would, kill, trap, capture, or collect, or attempt to engage in any such conduct" (16 U.S.C. 1532).

2. Due to the nature of stranding and entanglement events, the specific numbers of individuals that might be "taken" during responses to these events cannot be determined in advance 3. dugongs, manatees, polar bears, sea otters, and walruses are under the jurisdiction of the U.S. Fish and Wildlife Service and are not addressed in this biological opinion

Table 2. Activities representatives of the National Marine Fisheries Service's Marine Mammal Health and Stranding Response Program would be authorized to conduct on endangered or threatened species under the proposed permit

Species	Life Stage	Gender	Expected Number of Individuals "Taken ¹ "	Number of Times an Individual Might be "Taken"	Proposed Action	Transport	Location	Dates/Time Period			
Project 1: Emergency Re	roject 1: Emergency Response Activities										
All ESA-listed Cetacea, all ESA-listed Pinnipedia under NMFS jurisdiction	All (no restriction on age class)	M/F	As warranted to respond to emergencies ²	As warranted to respond to emergencies*	Close approach, aerial and vessel surveys, disentanglement, capture, restraint, handling, tagging, marking (excluding hot branding), sample collection (including biopsy), sample analysis, anesthesia, sedation, treatment, import/export of animals, transport, relocation, rehabilitation, release; hazing away from harmful situations; and acoustic sampling, recording, and playbacks	Live animals may be transported to rehabilitation facilities and release sites. Live animals may be relocated	Beaches, coastal waters and EEZ of the United States, its territories, and possessions, and adjacent marine waters; world-wide import/export of animals	All/continuous			
All ESA-listed Cetacea, all ESA-listed Pinnipedia under NMFS jurisdiction	All	M/F	As warranted to respond to emergencies*	As warranted to respond to emergencies*	Euthanasia, necropsy, carcass disposal	Carcasses may be transported to disposal sites or laboratories	Beaches, coastal waters and EEZ of the United States, its territories, and possessions, and adjacent marine waters	All/continuous			
All ESA-listed Cetacea, all ESA-listed Pinnipedia under NMFS jurisdiction	All	M/F	As warranted to respond to emergencies*	As warranted to respond to emergencies*	Accidental mortality, necropsy, carcass disposal	Carcasses may be transported to disposal sites or laboratories	Beaches, coastal waters and EEZ of the United States, its territories, and possessions, and adjacent marine waters	All/continuous			
All Cetacea, all Pinnipedia (including walrus), sea otter, manatee, and polar bear ³	All	M/F	As warranted to respond to emergencies*	As warranted to respond to emergencies*	Incidental harassment	N/A	Beaches, coastal waters and EEZ of the United States, its territories, and possessions, and adjacent marine waters	All/continuous			

Table 2. Activities representatives of the National Marine Fisheries Service's Marine Mammal Health and Stranding Response Program would be authorized to conduct on endangered or threatened species under the proposed permit

Species	Life Stage	Gender	Expected Number of Individuals "Taken ¹ "	Number of Times an Individual Might be "Taken"	Proposed Action	Transport	Location	Dates/Time Period
All Cetacea, all Pinnipedia (including walrus), sea otter, manatee, dugong, and polar bear ³	All	M/F	As warranted to respond to emergencies*	As warranted to respond to emergencies*	Receipt, import/export of samples	Analytical and diagnostic samples may be transported, imported or exported as needed to laboratories	Beaches, coastal waters and EEZ of the United States, its territories, and possessions, and adjacent marine waters; world-wide import/export	All/continuous
Project 2: Prospective H	ealth Assessi	ment Resea	arch Activities			-	-	•
ESA-listed Hawaiian monk seals, and Guadalupe fur seals that are held in captivity and are not releasable back into the wild; and those undergoing rehabilitation	All	M//F	As warranted to satisfy the requirements of study design	As warranted to satisfy the requirements of study design	Capture (net or hand), restraint, handling, tagging, marking (tagging and marking excludes hot branding and would only occur if an animal is not already marked or is not otherwise identifiable), sample collection (including biopsy), release; and acoustic sampling, recording, and playbacks	None	Captive holding facilities, including rehabilitation centers	All
Large Whales (gray, right, humpback, fin, blue, sei, Bryde's, minke, bowhead, and sperm whales)	All	M/F	Up to 4,900 annually (total)	5	Close approach, aerial and vessel surveys (collection of feces, photo-identification for visual health assessment and ID)	None	Coastal waters and EEZ of the United States, its territories, and possessions, and adjacent marine waters	All
Large Whales (see above)	All except calves ≤ 6 months in age and cows with calves (for tagging and sampling)	M/F	Up to 100 annually (total)	5	Close approach, aerial and vessel surveys; Tagging and sample collection (including biopsy and respiratory gases), acoustic sampling (including recording and playback experiments), collection of feces, photo-identification (for visual health assessment and ID)	None	Coastal waters and EEZ of the United States, its territories, and possessions, and adjacent marine waters	All
Large Whales (see above)	All except calves ≤ 6	M/F	Up to 400 annually (total)	5	Collection of samples from dead animals in conjunction with the	None	Coastal waters and EEZ of the United	All

Table 2. Activities representatives of the National Marine Fisheries Service's Marine Mammal Health and Stranding Response Program would be authorized to conduct on endangered or threatened species under the proposed permit

Species	Life Stage	Gender	Expected Number of Individuals "Taken ¹ "	Number of Times an Individual Might be "Taken"	Proposed Action	Transport	Location	Dates/Time Period
	months in age and cows with calves (for "takes" of live animals)				activities of other investigators who are operating under other permits or legal authority (subsistence harvest, by-catch); collection of respiratory gasses and blood samples from live animals in conjunction with the activities of other investigators who are operating under other permits or legal authority or during Emergency response activities under this permit		States, its territories, and possessions, and adjacent marine waters	
All Cetacea, all Pinnipedia (including walrus), sea otter, manatee, dugong, and polar bear ³	All	M/F	As warranted to satisfy the requirements of study design	As warranted to satisfy the requirements of study design	Receipt, import/export of samples	Analytical and diagnostic samples may be transported, imported or exported as needed to laboratories	Beaches, coastal waters of the US, waters within the US EEZ, and international waters; world-wide import /export	All/continuous

¹ The ESA defines "take" as "harass, harm, pursue, hunt, shoot, would, kill, trap, capture, or collect, or attempt to engage in any such conduct" (16 U.S.C. 1532)

^{2. &}quot;Emergencies" generally refers to health emergencies involving marine mammals and include, but are not limited to stranding events, entanglements, trauma-related incidents (for example, ship strikes and gun-shots), oil spills, disease outbreaks, and exposure to biotoxins. Due to their nature, the number of individuals that might be "taken" during responses to these health emergencies cannot be determined in advance

^{3.} dugongs, manatees, polar bears, sea otters, and walruses are under the jurisdiction of the U.S. Fish and Wildlife Service and are not addressed in this biological opinion

APPENDIX J

CARCASS DISPOSAL INFORMATION

PERSISTENT CONTAMINANTS IN SELECTED SPECIES OF MARINE MAMMALS IN US WATERS: A REVIEW OF THE LITERATURE FROM 1995 THROUGH 2005

A report prepared for the National Oceanic and Atmospheric Administration, National Marine Fisheries Service, Office of Protected Resources Marine Mammal Health and Stranding Response Program Purchase Order: DG133F03SE1139

> by Victoria M. Woshner, DVM, PhD

> > August 21, 2006

REPORT OUTLINE:

I. INTRODUCTION

II. ENVIRONMENTAL CONTAMINANTS IN SELECTED MARINE MAMMAL SPECIES IN US WATERS

- A. Contaminant classes—background information
 - 1. Persistent organic pollutants (POPs)
 - 1. Polychlorinated biphenyls (PCBs)
 - 2. Polychlorinated dibenzo-p-dioxins and furans (PCDD/Fs)
 - *3. DDT* (1,1,1-trichloro-2,2-bis(p-chlorophenyl)ethane)
 - 4. Chlordanes (including heptachlor and heptachlor epoxide)
 - 5. Hexachlorobenzene (HCB)
 - 6. Hexachlorocyclohexanes (HCHs)
 - 2. Toxic metals
 - 1. Cadmium
 - 2. Lead
 - 3. Mercury
 - 4. Organotins
 - 3. Miscellaneous contaminants
 - 1. Polybrominated diphenyl ethers (PBDEs)
 - 2. Polyfluoroalkyls (PFAs)
- B. Concentrations of environmental contaminants in selected species of marine mammals in US waters
 - 1. Species addressed
 - 2. Databases reviewed, including time period examined and search terms used.
 - 3. Overview of tissue contaminant concentrations: Literature review summary
 - 0. General comments upon format of tables and appendices
 - 1. Persistent organic pollutants (POPs)
 - 2. Toxic metals
 - 3. Miscellaneous contaminants
- C. Conclusions and comments regarding the nature and adequacy of the available literature database

III. LITERATURE CITED

IV. TABLES AND APPENDICES (ACCOMPANYING EXCEL FILE)

Table 1. Summary Data for Some Persistent Organic Pollutants, Including PCBs, DDTs, Chlordanes, Mirex, Dieldrin, HCHs and HCB in Blubber of Selected Marine Mammal Species from US Waters, Reported 1994 through 2005.

- Table 2. Metadata for Persistent Organic Pollutants, Including PCBs, DDTs, Chlordanes, HCHs and HDB in Selected Marine Mammal Species from US Waters, Reported 1994 through 2005.
- Table 3. Polychlorinated dibenzo-p-dioxins and -furans (PCDD/Fs) Contaminants in Tissues of Selected Marine Mammal Species from US Waters, Reported 1995 through 2005.
- Table 4. Metadata for Toxic Metal Pollutants, Including Mercury (Hg), Cadmium (Cd), Lead (Pb) and Tin (Sn) in Selected Marine Mammal Species from US Waters, Reported 1994 through 2005.
- Table 5. Polybrominated Diphenyl Ether (PBDE) Contaminants in Blubber of Selected Marine Mammal Species from US Waters, Reported 1995 through 2005.
- Table 6. Polyfluoroalkyl (PFA) Contaminants in Selected Marine Mammal Species in US waters, Reported 1995 through 2005.
- Appendix I. Persistent Organic Pollutants, Including Polycholrinated Biphenyls (PCB) and Organochlorine Pesticide Contaminants in Selected Cetacean Species in US Waters, Reported from 1994 through 2005.
- Appendix II. Persistent Organic Pollutants, Including Polycholrinated Biphenyls (PCB) and Organochlorine Pesticide Contaminants in Selected Pinniped Species in US Waters, Reported from 1995 through 2005.
- Appendix III. Mercury, Cadmium, Lead and Tin in Tissues of Selected Marine Mammal Species from US Waters, Reported 1994 through 2005.

I. INTRODUCTION

As charismatic megafauna, marine mammals are beloved and revered by people around the world. Consequently, mortality events and scientific research involving marine mammals are often of a high public profile. Widely publicized reports of high levels of anthropogenic contaminants in some whale species have incited concern that the carcasses of the whales themselves may constitute a toxicological hazard. This literature review was initiated with a view to gathering the collective data pertaining to levels of persistent contaminants in that subset of marine mammal species in US waters that tends to strand most frequently, so that the potential toxicological hazard generated by carcasses of these animals might be assessed.

II. ENVIRONMENTAL CONTAMINANTS IN SELECTED MARINE MAMMAL SPECIES IN US WATERS

A. Contaminant classes—background information

II.A.1. Persistent organic pollutants (POPs)

II.A.1.1. Polychlorinated biphenyls (PCBs) are complex mixtures of synthetic chlorinated compounds produced in the US until 1977 for use as insulators, coolants and lubricants, particularly in transformers and other electrical equipment (ATSDR, 2000). The basic structure of PCBs consists of a biphenyl backbone with 1 to 10 chlorine atoms, yielding 209 possible PCB congeners. Position and degree of chlorination are important determinants of congener toxicity, with more highly chlorinated and coplanar (dioxinlike) PCBs exhibiting greater toxicity than less chlorinated and non-planar congeners. A greater degree of chlorination also confers longer environmental persistence, which can range from months to years (ATSDR, 2000). The highly lipophilic nature of PCBs allows them to accumulate in fatty tissues of organisms or to associate with organic components of sediments in environmental samples. In animals and humans, PCBs are toxic to integumentary, immune, endocrine, reproductive, and nervous systems. At high doses, PCBs have been associated with liver and kidney damage in laboratory animals. PCBs are a known animal carcinogen and considered a probable human carcinogen by the US Environmental Protection Agency (USEPA) and other agencies (ATSDR, 2000), although no increased risk of cancer has been detected in studies of individuals occupationally exposed to PCBs (Ross, 2004). PCBs also have been implicated as environmental endocrine disruptors in wildlife species (Chiu et al., 2000), although this link is controversial (Ross, 2004). While PCBs can persist in the environment for many years, they are susceptible to both anaerobic and aerobic microbial degradation via metabolism of congeners with higher or lower degrees of chlorination, respectively (Abraham et al., 2002).

II.A.1.2. Polychlorinated dibenzo-p-dioxins (PCDDs) and polychlorinated dibenzo-p-furans (PCDFs) are chlorinated hydrocarbon compounds produced by combustion of waste and organic materials, or as contaminants in chemical manufacturing processes. Both compound classes consist of two benzene rings joined by either one (PCDFs) or two

(PCDDs) oxygen atoms. Like PCBs, PCDDs/PCDFs are environmentally persistent compounds that associate with particulate matter and that are highly lipophilic and prone to biomagnify in the food chain. The most toxic PCDD, 2,3,7,8 tetrachlorodibenzo-*p*-dioxin (TCDD) serves as a standard for comparison of other dioxins and dioxin-like PCBs, the toxicity of which is sometimes expressed in "toxic equivalency factors" (TEQs) of TCDD (ATSDR, 1998). TCDD can cause dermal and hepatic toxicity, and is classified as a human carcinogen. Other PCDDs/PCDFs may cause similar effects, depending upon their structure (ATSDR, 1998).

II.A.1.3. DDT (1,1,1-trichloro-2,2-bis(p-chlorophenyl)ethane) is an organochlorine pesticide banned in the US in 1972, but still used in many parts of the world for control of malaria-transmitting mosquitoes. Technical grade DDT is a mixture of p,p'-, o,p'-D, and o,o'-DDT isomers and may also contain DDE (1,1-dichloro-2,2-bis(p-chlorophenyl)ethylene) and DDD (1,1-dichloro-2,2-bis(p-chlorophenyl)ethane) as contaminants. The latter two compounds may also be produced via metabolism by some organisms, including microbes in the environment. In temperate regions, soil half-life of DDT is approximately 5 years, but may be up to 4 to 6 times as long, depending on the environmental conditions (ATSDR, 2002a). Like other organochlorines, DDT, DDE and DDD are extremely lipid soluble, tending to biomagnify and to associate with organic matter (soils and sediments) in the environment. At extremely high doses, DDT may be neurotoxic (ATSDR, 2002a). DDT and its metabolites are carcinogens and may also act as endocrine disruptors, although studies on estrogenic effects of DDT have been equivocal (Turusov et al., 2002).

II.A.1.4. Chlordane is an organochlorine pesticide used in the US until 1988 (ATSDR, 1994). It is a complex mixture of various chlordane isomers and other compounds, the fractions of which vary depending upon the purity of the preparation. The predominant components identified in technical chlordane were cis-chlordane, trans-chlordane, transnonachlor, octachlordane, heptachlor, and cis-nonachlor (Dearth and Hites, 1991). Chlordane may persist for decades in the environment and is highly lipid soluble, with oxychlordane comprising the major metabolite that bioaccumulates in fatty tissues (USEPA, 1997). A component of chlordane, heptachlor was also produced and used as a pesticide in its own right. Heptachlor epoxide may be produced by degradation or metabolism of heptachlor (ATSDR, 1993). Chlordane and the related compounds heptachlor and heptachlor epoxide are lipophilic and environmentally persistent (ATSDR, 1994 and 1993). At high doses, chlordane may cause toxic effects in the liver, digestive tract and nervous system (ATSDR, 1994). While data are limited, heptachlor and heptachlor epoxide also have been associated with toxic effects to the nervous and reproductive systems, as well as to liver and kidney in humans or animals, with the epoxide metabolite being more toxic than its parent compound (ATSDR, 1993). Evidence as to carcinogenicity of chlordane is inconclusive (ATSDR, 1994; USEPA, 1997). Heptachlor and heptachlor epoxide are considered possible human carcinogens by the USEPA, while the International Agency for Research on Cancer (IARC) determined that the two compounds are not classifiable with respect to human carcinogenicity (ATSDR, 1993).

II.A.1.5. Hexachlorobenzene (HCB) was produced in the US until 1970s, although it continued to be used as a fungicide until 1984. Also, some HCB is formed as a byproduct in the manufacture of other chlorinated compounds as well as during incineration of garbage (McGovern, 2004). HCB is ubiquitous and persistent in the environment, with a half-life of up to approximately 6 years in soil, air and surface water, while in groundwater the half-life may be almost twice as long. Like other organochlorines, HCB is insoluble in water, but highly soluble in organic solvents and lipid allowing it to bioaccumulate readily in fatty tissues. HCB is toxic to virtually all organ systems, with the central nervous system, ovary and liver comprising the most vulnerable target organs. The USEPA classifies HCB as a probable human carcinogen based on data from animal studies (ATSDR, 2002b).

II.A.1.6. Technical grade hexachlorocyclohexane (HCH), which contains α , β , γ , δ , and ϵ isomers, was produced in the US until 1983 for use as an insecticide. While other forms of HCH are now banned, γ -HCH (also known as lindane) is still imported for use as an insecticide and topical treatment for lice (Research Triangle Institute, 1999). At high doses, HCHs can result in neural, musculoskeletal and reproductive toxicity. Abnormalities in developmental, endocrine, hepatic, renal, immunologic and hematopoieitic indices associated with HCH exposure also have been documented in humans or animals. Some animal studies have found increased incidence of liver cancer in rodents following chronic oral exposure to HCHs, leading the Department of Health and Human Services to extrapolate that HCHs may be a possible human carcinogen (Research Triangle Institute, 1999).

II.A.2. Toxic metals

- 1. Cadmium
- 2. Lead
- 3. Mercury
- 4. Organotins

Toxic metals are a unique class of environmental contaminants in that they occur naturally, although human activities have allowed them to become more pervasive and accessible to biotic cycles. However, because they are innate to the environment, it is difficult to distinguish "pollutant" from "natural" sources. Moreover, metals are not degraded via microbial or physical action, but may merely metamorphose by alterations in oxidation state and/or in the other elements to which they are bound in compounds.

II.A.2.1. Cadmium is a heavy metal often released as a by-product during refining of zinc, copper and lead, and has some industrial uses, such as in batteries and electrical components. There also are natural releases of cadmium to the environment through events such as volcanic eruptions and forest fires. Compared to other metals, cadmium is somewhat unique in that it is taken up and may accumulate to appreciable levels in some plants. In animals, cadmium is sequestered in the kidney and liver. The target organ of cadmium is the kidney; in addition, it is toxic to a number of other organs, including liver, bone and blood vessels. While data are scant, cadmium may be carcinogenic as well (ATSDR, 1999a). Various marine mammals are exposed to or bioaccumulate high levels of cadmium compared to terrestrial species (Woshner et al., 2001a; 2001b).

Although no physiologic requirement can be demonstrated for cadmium in the majority of organisms, some researchers recently have characterized a cadmium-containing enzyme in a marine diatom, refuting the long-held belief that cadmium was not only universally toxic but also functionless in living creatures (Lane et al., 2005).

II.A.2.2. Lead is ubiquitous in the environment, both as a result of natural geologic distribution and because of wide industrial applications, including former usage as a gasoline and paint additive. It is also released by combustion of fossil fuels and waste incineration. Lead is believed to be universally toxic, even at very low levels, with no organisms known to date demonstrating a physiologic requirement for lead. Generally, ingested lead is not well absorbed; however, because it is chemically similar to calcium, it may be assimilated and accumulated in tissues in lieu of calcium, particularly in growing organisms that are calcium limited. Although the nervous system (particularly the developing brain) is considered the "target organ" of lead, this metal is toxic to virtually all body systems, including the hematopoietic, cardiovascular, reproductive, immune, gastrointestinal, and musculoskeletal systems. Lead is carcinogenic in laboratory species, but has not been established as a human carcinogen (ATSDR, 1999b).

II.A.2.3. Mercury (Hg) is another metal that is apparently toxic to all organisms, even at low levels. Relative toxicity of mercury depends largely on the form of the metal (organic versus inorganic), and as is the case for all toxicants, the route by which exposure occurs. Ingested elemental mercury is not well-absorbed and hence of low toxicity, while exposure to methylmercury by this route is highly toxic, as it is almost completely absorbed. Like other toxic metals, mercury enters the environment from natural sources, such as volcanoes and degassing of the earth's crust. However, anthropogenic activity has dramatically increased mercury emissions, primarily through burning of fossil fuels, as well as through mining and other industrial applications. While mercury is toxic to virtually all body systems, the nervous system and kidney are the primary target organs for organic and inorganic mercury, respectively (ATSDR, 1999c).

II.A.2.4. In its inorganic form, tin (Sn) is non-toxic. However, organic forms of tin may be highly toxic. Organotins have a variety of industrial applications, including use of mono- and di-substituted organotins as catalysts and stabilizers in PVC plastics (Appel, 2004). Tributyl tin (TBT) compounds have been widely used as pesticides, particularly in antifouling paints on ships. As such, TBTs are ubiquitous in the aquatic environment, even as their use is being phased out due to concerns with respect to their ecotoxicity (Rüdel, 2003). As with many other toxicants, organotins adsorb onto organic particulates, such that an increase in dissolved organic matter decreases bioavailability of organotins. Also, speciation of organotins is pH-dependent; hence, increasing pH is associated with formation of organotin hydroxides, which are lipophilic and therefore predisposed to bioaccumulate (Fent, 2003). Organotins, especially TBT and triphenyltin (TPT) have been associated with tumorigenicity of the adenohypophysis, developmental toxicity, reproductive toxicity, neurotoxicity and most especially immunotoxicity, with thyrotoxicity apparently consitituting the most sensitive toxic endpoint in mammals (Rüdel, 2003). Gastropods are exceptionally vulnerable to toxic effects of TBT, which disrupts steroid metabolism leading to development of imposex at even minute

concentrations. In the environment, organotins undergo aerobic degradation, but can persist for years in anoxic sediments (Fent, 2004).

II.A.3. Miscellaneous contaminants

- 1. Polybrominated diphenyl ethers (PBDEs)
- 2. Polyfluoroalkyls (PFAs)

II.A.3.1. Polybrominated diphenyl ethers (PBDEs) are one group of brominated flame retardants that are currently in wide usage. These compounds are added to plastics, particularly those comprising plastic components of computers and televisions as well as to plastic foams and textiles (ATSDR, 2002c; Darnerud et al., 2001). While over 200 PBDE congeners are possible, forms with fewer than four bromine atoms generally are not employed in commercial applications. Release of PBDEs into the environment is believed to occur primarily through incineration and volatilization; leaching from landfills may also serve as a source of PBDE contamination, although studies are lacking to verify this (Darnerud et al., 2001). Like other persistent organic pollutants, PBDEs are resistant to environmental and biotic degradation. Although research is limited, uptake from the environment appears to occur mainly through oral exposure, with absorption efficiency inversely related to degree of bromination (ATSDR, 2002c). PBDEs are lipophilic, and appear to have potential for both bioaccumulation and biomagnification (ATSDR, 2002c). The extent to which PBDEs are metabolized and excreted appears to vary with species and degree of congener bromination (Darnerud et al., 2001). In laboratory studies, effects of PBDEs range from immunotoxicity and thyrotoxicity, to hormone disruption, neurobehavioral abnormalities and developmental toxicity. The limited evidence available to date suggests that PBDEs do not have teratogenic or genotoxic potential. (ATSDR, 2002c).

II.A.3.2. Polyfluoroalkyls (PFAs) are a group of compounds comprised chiefly by fluorotelomer alcohols and perfluoroalkyl sulfonamide alcohols (as well as their breakdown products), that were used in a variety of commodities, including surface protectants, paper, insecticides, surfactants, and fire-retardants (Olsen et al., 2003; Seacat et al., 2002). Because of their toxicity and environmental persistence, some PFAs have been banned (Olsen e al., 2003; Seacat et al., 2002). Through metabolism or environmental degradation, fluorotelomer alcohols appear to form carboxylic acids, fluorotelomer carboxylic acids (FTCA), and fluorotelomer unsaturated carboxylic acids (FTUCA) (Houde et al., 2005). Degradation of perfluoroalkyl sulfonamide alcohols yields sulfonic acids (PFSAs) such as perfluorooctane sulfonate (PFOS)—a stable, bioaccumulative, toxic end product that has been found among diverse species from widely different environments (Giesy and Kannan, 2001). Toxicity of PFOS is related primarily to effects on the liver, including hepatocellular hypertrophy and altered lipid metabolism, including decreased cholesterol (Olsen et al., 2003). Some PFAs have been found to act as hepatic peroxisome proliferators or to provoke developmental and neuroendocrine toxicity (Houde et al., 2005).

II.B. Concentrations of environmental contaminants in selected species of marine mammals in US waters

II.B.1. Species addressed

Twelve species of marine mammals are included in this review, based upon the frequency and patterns with which they strand (T. Rowles and J. Whaley, pers. comm.). Species that tend to strand as individuals include: pygmy and dwarf sperm whales (*Kogia breviceps* and *K. simus*, respectively); common bottlenose dolphin (*Tursiops truncatus*); California sea lion (*Zalophus californianus*); harbor seal (*Phoca vitulina*); and elephant seal (*Mirounga angustirostris*). Species that tend to strand *en masse* are represented by: long and short-finned pilot whales (*Globicephala melas and G. macrorhynchus*, respectively); rough-toothed dolphin (*Steno bredanensis*); and white-sided dolphin (*Lagenorhynchus acutus*). Large whale species considered are the gray and humpback whales (*Eschrichtius robustus* and *Megaptera novaeangliae*, respectively).

II.B.2. Databases reviewed, including time period examined and search terms used

The online databases Biological Abstracts, PubMed, and Toxline were searched, using an exhaustive list of key words, including (but not limited to): Kogia, Tursiops, Zalophus, Phoca, Mirounga, Globicephala, Steno, Lagenorhynchus, Eschrichtius robustus, Megaptera, elephant seal, dolphin, marine mammal, pinniped, whale, cetacean, polychlorinated biphenyls, PCB, DDT, persistent organic pollutants, pollutant, contaminant, heavy metal, mercury, hexachlorocyclohexane, HCB, chlordane, heptachlor, dieldrin, aldrin, and organochlorine(s). Reports on marine mammals considered for inclusion in this review were confined to those published in peer-reviewed journals from 1995 through 2005 that addressed any of the twelve species designated above in US waters. A few ancillary studies that were either published prior to 1995, or that dealt with marine mammals in non-US waters, were included when those waters were contiguous with US waters, and when other US-based studies for those particular species were lacking. For example, Varanasi et al., 1994, was published outside of the timeframe used as a criterion for inclusion in this review. Nevertheless, I incorporated this study, as well as a few other studies (Tilbury et al., 2002; De Luna and Rosales-Hoz, 2004; Ruelas-Inzunza et al., 2002; Mendez et al., 2002) that addressed contaminants in E. robustus from Russian (Bering Sea) and Mexican waters, because contaminant studies for gray whales were limited. Also, because gray whales migrate long distances, whales studied in Mexican or Russian waters likely navigate US waters as well, where they may strand or die and present a carcass disposal problem.

II.B.3. Overview of tissue contaminant concentrations: Literature review summary

II.B.3.0. General comments upon format of tables and appendices

This review covers studies done by multiple scientists who were in various geographic locations, attempting to answer different research questions, and using diverse techniques and laboratories. Consequently the data are quite disparate and difficult to harmonize. For

this reason, and to make this report as pertinent as possible for future applications, I have compiled as much data as feasible directly from the source papers. However, whenever possible, I attempted to give contaminant concentrations on a wet weight basis (since that is the state of the carcass presented for disposal) and to standardize the units in which data were given, presenting the persistent organic pollutants, PCDD/Fs, PBDEs, and PFAs in ng/g and metals in ug/g. I converted values from ng/g lipid weight to ng/g wet weight for Shaw et al, 2005, Struntz et al., 2004, She et al., 2002 and Gautier et al., 1997. All tables and appendices (in the accompanying Excel file) contain extensive footnotes to accurately characterize the data. In addition, species designations are color-coded in a consistent manner throughout the tables and appendices, to allow for easy location and comparison of text with respect to a given species.

II.B.3.1. Persistent organic pollutants (POPs), including PCBs, PCDD/Fs, DDTs, Chlordanes, HCB, and HCHs

Because organochlorines, as a class, are lipophilic compounds that might be expected to reach highest concentrations in fat (Norstrom, 2002), blubber represents the tissue where maximum organochlorine concentrations are likely. Blubber is also the tissue for which the most data have been generated pertaining to organochlorine contaminants in marine mammals. Reported levels of major persistent organic pollutants (i.e., PCBs, DDTs, chlordanes, mirex, dieldrin, aldrin, endrin, HCHs, HCB, and endosulfans) in the selected cetacean and pinniped species from US waters are provided in Appendices I and II, respectively, and summarized in Table 1, while metadata for studies addressing major persistent organic contaminants in the chosen marine mammals is presented in Table 2. Twenty-one papers focused on organochlorine contaminants in the cetacean species under consideration, while 16 studies examined organochlorines in pinniped species. For all contaminant classes combined, the number of studies and the collective number of individuals sampled for each cetacean species were as follows: T. truncatus, 9 studies (two of which, by Reddy et al. dealt with the same animals), 218 sampled; K. breviceps, 1 study, 2 sampled; L. acutus, 3 studies (two of which, by Tuerk et al., dealt with the same animals), 53 sampled; G. melas, 4 studies, 60 sampled (with some overlap between studies and animals, so this number is likely somewhat inflated); S. bredanensis, 2 studies (both of which dealt with the same animals), 15 sampled; E. robustus, 3 studies, 101 sampled (again, there appears to be some overlap between studies and animals, so this number likely overstates the true number of animals represented); M. novaeangliae, 2 studies, 32 sampled. For pinniped species, the number of studies and maximum total number of animals sampled were: Z. californianus, 6 studies (Le Boeuf et al., 2002 and Kannan et al., 2004 consider the same animals), 148 sampled; P. vitulina, 10 studies, 201 sampled; M. angustirostris, 4 studies, 13 sampled (Table 2). I found no studies addressing organochlorine contaminants in K. simus or G. macrorhynchus in my review of the literature.

Among the species addressed, mean total PCB levels were highest in blubber of *T. truncatus* (240,000 ng/g lipid weight; n=6), which also had the highest single observed concentration of total PCBs, at 1,120,000 ng/g lipid weight. *P. vitulina* had the lowest mean concentration of total PCBs (1.7 ng/g wet weight, n=10). Compared to other

species targeted in this review, California seal lions had by far the highest mean blubber concentrations of sum DDTs (143,000 ng/g lipid wgt.; n=36) and sum HCHs (780 ng/g lipid wgt.; n=36), as well as the highest single observed concentration of these contaminants in blubber (1,400,000 and 2,240 ng/g lipid wgt. for sum DDTs and sum HCHs, respectively, with the latter value obtained by adding the standard deviation to the corresponding mean). Compared to other species, E. robustus (n=38) and K. breviceps (n=2) had low blubber concentrations of sum DDTs (means of 130 and 540 ng/g wet weight, respectively). K. breviceps also had the lowest documented levels of HCHs (1.1 ng/g wet weight), although little significance can be imparted to a sample consisting of two individuals. L. acutus displayed both highest mean and overall blubber concentrations of sum chlordanes (8,800 ng/g wet weight; n=23, and 23,900 ng/g wet weight, respectively) and dieldrin (1,810 ng/g wet weight; n=23, and 3,940 ng/g wet weight, respectively). Tursiops had the lowest mean and overall blubber concentration of dieldrin (non-detectable) observed, while the lowest mean blubber concentration of sum chlordanes occurred in K. breviceps, followed by E. robustus (50 and 140 ng/g wet weight, respectively). The highest mean blubber concentrations of mirex (32,000 ng/g wet weight; n=8) and HCB (4,700 ng/g wet weight; n=8) were found in P. vitulina, which also had the highest overall blubber concentrations of these two contaminants (60,000 ng/g wet weight and 8,500 ng/g wet weight for mirex and HCB, respectively). Overall, among the species and data represented in this review of the literature, the bottlenose dolphin appears to be the cetacean species most contaminated by persistent organic pollutants, followed by L. acutus, while among pinnipeds the California sea lion represents the most contaminated species, followed by harbor seals. A cursory examination of Table 1 reveals that, among the selected cetacean species, E. robustus, K. breviceps (represented by only two individuals) and M. novaeangliae appear the least contaminated with persistent organic pollutants. Such a perfunctorily apparent inference cannot be made with respect to the three pinniped species, however; while blubber concentrations of none of the persistent organic pollutants in M. angustirostris exceeds the levels in the other two species, neither are they consistently lower than concentrations observed in P. vitulina or Z. californianus.

Collectively, four studies have measured PCDD/Fs in blubber from three of the species included in this review (Table 3). For all studies combined, the total number of individuals for each species is: *E. robustus* (n=2), *M. angustirostris* (n=6), and *P. vitulina* (n=75). Two studies, Jarman et al., 1996 and Lake et al., 1995, found no detectable levels of PCDD/Fs in blubber of *E. robustus* (n=2) or *P. vitulina* (n=15), respectively. The highest reported mean concentrations of sum PCDDs and sum PCDFs were 0.279 ng/g lipid weight (n=38) and 0.026 ng/g lipid weight=5), respectively, both of which were in seals from British Columbia, Canada.

II.B.3.2. Toxic metals, including Hg, Cd, Pb, and Sn

Twelve studies examined one or more of the toxic metals, Hg, Cd, Pb and Sn, in the cetacean species addressed in this review, while only three studies evaluated one or more of the metals in question in the selected pinniped species. For all metal contaminants combined, the number of studies and the maximum collective number of individuals

sampled for each cetacean species were as follows: *T. truncatus*, 5 studies, 148 sampled; *K. breviceps*, 1 study, 3 sampled; *L. acutus*, 1 study, 4 sampled; *G. melas*, 1 study, 9 sampled; *S. bredanensis*, 1 study, 15 sampled; and *E. robustus*, 5 studies, 35 sampled. Similarly for pinniped species, the number of studies and total number of animals sampled were: *Z. californianus*, 1 study, 10 sampled; *P. vitulina*, 2 studies, 13 sampled; *M. angustirostris*, 2 studies, 6 sampled. No studies were found that addressed levels of the specified metal contaminants in *G. macrorhynchus*, *M. novaeangliae*, or *K. sima* between 1995 and 2006 in US waters. Metadata describing studies pertaining to the potentially toxic metals Hg, Cd, Pb and Sn are summarized in Table 4, while reported levels of these metals in the given species over the publication timeframe under consideration are given in Appendix III.

It is difficult to make any generalizations or to draw any meaningful comparisons about the four potentially toxic metals covered by this literature review, because reported data is quite limited and methodologies between studies vary. Overall, ten studies report values on a wet weight basis, while the remaining five present metal concentrations on a dry weight basis, and since raw data generally are not provided, the reader cannot convert data from one form to the other.

II.B.3.3. Miscellaneous contaminants: PBDEs and PFAs

Within the geographic and temporal confines of this review, 6 studies have evaluated concentrations of PBDEs in the selected species of marine mammals (Table 5). Four studies examined PBDEs in blubber of *Tursiops*, *L. acutus*, *S. bredanensis* and *P. vitulina*, while the remaining two studies addressed PBDE levels in *P. vitulina* blood. Among the species in these studies, adult male *Tursiops* demonstrated the highest PBDE contamination, with a mean concentration of 3,110 ng/g wet weight in blubber (range: 126–16300, n=9).

As for PBDEs, PFAs have been assessed in a limited number of individuals and species (Table 6). Kannan et al., 2001 analyzed hepatic concentrations of PFOS in the following species: *K. breviceps* (n=2), *S. bredananensis* (n=2), *T. truncatus* (n=20), *Z. califonianus* (n=6), *M. angustirostris* (n=5), *P. vitulina* (n=3). Houde et al. (2005) conducted a more extensive study of various PFA compounds in *Tursiops* blubber and found concentrations of mean sum PFAs ranging from 778 (n=42) to 1738 (n=47) ng/g wet weight between geographic locations on the eastern US coast.

II.C. Conclusions and comments regarding the nature and adequacy of the available literature database

The studies encompassed by this literature review were conducted to determine concentrations of specific environmental contaminants in various given marine mammal species. Such monitoring investigations generally are undertaken to learn how environmental contaminants may be impacting individual or population health, as well as to indicate whether environmental contaminants might be implicated as a causative factor in stranding events. Tursiops is, by far, the species for which the most comprehensive

data exist pertaining to contaminants, and among those contaminants, PCBs have been the most widely analyzed in this species. Of nine studies that sampled a combined total of 218 bottlenose dolphins for PCBs, seven studies evaluated PCBs in blubber, with a combined total sample size of 210 animals. Of these 210 dolphin blubber samples, 129 appear to have been obtained via biopsy, while 81 were apparently from stranded animals. Eighty-one of the 210 blubber samples were taken from dolphins in the Gulf of Mexico, off the FL (including Sarasota Bay), TX, or AL coasts. Sixty-two blubber samples were from Atlantic dolphins, generally from three sites: Beaufort, NC, (n=40) Charleston Bay, SC, (n=11) and Indian River Lagoon, FL (n=17). The remaining 14 blubber samples were from dolphins in San Diego Bay, CA. The blubber PCB data reported among the seven studies is in a variety of formats. Hansen et al., (2004) reported the geometric means of their data, while Wells et al., (2005) did not report means at all. Other studies reported arithmetic means. The number of PCB congeners which comprise "sum PCBs" among these seven studies also vary widely, from ten to eighty-seven congeners, while three studies did not report the identity or number of congeners analyzed. All seven studies report PCB concentrations on a lipid weight basis. However, if the concern is not the consequences of PCB contamination on the dolphin itself, but rather the dispersion of the PCBs contained within the blubber throughout the environment during carcass decomposition or scavenging, the entity of interest is the level of contamination expressed on a wet weight basis. Because individual animal data including blubber percent lipid are not specified in any of these seven studies, conversion of concentration data to a wet weight basis is not possible.

Sampling techniques also influence the levels of organochlorines measured in blubber. Of the seven studies that quantified blubber PCBs, only two (Salata et al., 1995 and Finklea et al., 2000) stipulated that full-thickness blubber samples were obtained. Kuehl and Haebler (1995) and Johnson-Restrepo (2005) did not specify how blubber samples were taken. The remaining three research teams employed biopsy methods, including remote dart (Hansen et al., 2004), punch (Reddy et al., 2001) and wedge (Wells et al., 2005) biopsy. All of these biopsy techniques are inherently biased towards collection of the outermost portion of the blubber. However, Aguilar and Borrell (1991) and Severinsen et al., (2000) documented that organochlorines are not homogenously distributed throughout this tissue in species of two baleen whales and a phocid seal, respectively, but rather stratified such that contaminant levels in the outermost blubber are significantly greater than that of the innermost blubber layer. Moreover, this difference was not attributable merely to variation in lipid content (Severinsen et al., 2000). Struntz et al., 2004 noted the heterogeneous morphological and histological structure of *Tursiops* blubber. Consequently, it would be imprudent to assume that PCBs or other organochlorine contaminants are homogenously dispersed throughout blubber of bottlenose dolphins. Rather, contaminants concentrations obtained from blubber biopsy specimens likely overestimate blubber contaminant burdens, and should be interpreted with caution.

The above summary briefly illustrates the extremely limited nature of the database for the most thoroughly studied species and contaminant combination (*Tursiops* and PCBs) among those considered by this review. For other contaminants and species, the data are

even scantier. Certain generalizations might be made about the distribution of particular contaminants within tissues, and among individuals in a given population. For example, it is generally understood that species higher trophic species such as dolphins are more prone to bioaccumulating higher levels of some contaminants than species that feed at lower trophic levels, such as baleen whales. Also, lipophilic contaminants such as PCBs tend to be at highest levels in blubber of adult males, because contaminant levels increase with age, and because females can depurate some of their acquired contaminant load through transfer to offspring (Wells et al., 2005). This latter phenomenon accounts for the observation that immature animals may have higher blubber PCB concentrations than adults, when levels are evaluated on a lipid weight basis. Despite such documented patterns of PCB accumulation within *Tursiops*, overall the data are quite limited with respect to samples sizes, tissues analyzed and geographic locations represented.

Contaminant monitoring studies tend to focus on tissues that represent target organs of a given toxicant or are sites of bioaccumulation. Because few tissues are assayed, there is generally insufficient information to infer the total body burden of a given contaminant for an individual in a given population. Moreover, patterns of contaminant accumulation will vary based upon exposures. Individuals from highly contaminated areas will not serve to represent animals from less contaminated regions, and vice versa. The heterogeneous nature of contaminants data published for the selected marine mammals in US waters encompassed by this review make it difficult to compare between studies, much less to unify this disparate research into an assemblage with utility for other applications such as the evaluation of the potential toxicological environmental hazards posed by decomposing carcass. At current, the database for the contaminants in the species encompassed by this review is inadequate to support such an assessment.

- III. LITERATURE CITED (for literature review text, tables 1-6, and appendices I-III)
- Abraham, WR, Nogales, B, Golyshin, PN, Pieper, D, & Timmis, KN. (2002) Polychlorinated biphenyl-degrading microbial communities in soils and sediments. *Current Opinion in Microbiology* **5**, 246-253.
- Aguilar, A & Borrell, A. (1991) Heterogeneous distribution of organochlorine contaminants in the blubber of baleen whales: Implications for sampling procedures. *Marine Environmental Research* **31**, 275-286.
- Appel, KE. (2004) Organotin compounds: Toxicokinetic aspects. *Drug Metabolism Reviews* **36**, 763-786.
- ATSDR, 2002a. *Toxicological profile for DDT, DDE, and DDD*. Agency for Toxic Substances and Disease Registry, Public Health Service, US Department of Health and Human Services, Atlanta, Georgia. 497 pp.

- , 2002c. Draft toxicological profile for polybrominated biphenyls and polybrominated diphenyl ethers. Agency for Toxic Substances and Disease Registry, Public Health Service, US Department of Health and Human Services, Atlanta, Georgia. 497pp. 2000. Toxicological profile for polychlorinated biphenyls (PCBs). Agency for Toxic Substances and Disease Registry, Public Health Service, US Department of Health and Human Services, Atlanta, Georgia. 948 pp. , 1999a. Toxicological profile for cadmium. Agency for Toxic Substances and Disease Registry, Public Health Service, US Department of Health and Human Services, Atlanta, Georgia. 439 pp. , 1999b. Toxicological profile for lead. Agency for Toxic Substances and Disease Registry, Public Health Service, US Department of Health and Human Services, Atlanta, Georgia. 640 pp. _____, 1999c. Toxicological profile for mercury. Agency for Toxic Substances and Disease Registry, Public Health Service, US Department of Health and Human Services, Atlanta, Georgia. 676 pp. , 1998. Toxicological profile for chlorinated dibenzo-p-dioxins. Agency for Toxic Substances and Disease Registry, Public Health Service, US Department of Health and Human Services, Atlanta, Georgia. 723 pp. , 1994. Toxicological profile for chlordane. Agency for Toxic Substances and Disease Registry, Public Health Service, US Department of Health and Human Services, Atlanta, Georgia. 262 pp. , 1993. Toxicological profile for heptachlor/heptachlor epoxide. Agency for Toxic Substances and Disease Registry, Public Health Service, US Department of Health and Human Services, Atlanta, Georgia. 162 pp.
- Beck, KM, Fair, P, McFee, W, & Wolf, D. (1997) Heavy metals in livers of bottlenose dolphins stranded along the South Carolina coast. *Marine Pollution Bulletin* **34**(9), 734-739.
- Becker, P, Mackey, E, Demiralp, R, Schantz, M, Koster, B, & Wise, S. (1997) Concentrations of chlorinated hydrocarbons and trace elements in marine mammal tissues archived in the U.S. National Biomonitoring Specimen Bank. *Chemosphere* **34**, 2067-2098.
- Chiu, A, Chiu, N, Beaubier, N, Beaubier, J, Nalesnik, R, Sing, D, Hill, W, Lau, C, & Riebow, J. (2000) Effects and mechanisms of PCB ecotoxicity in food chains: Algae → fish → seal → polar bear. *Environmental Science & Health* 18, 127-152.

- Darnerud, PO, Eriksen, GS, Jóhannesson, T, Larsen, PB, & Viluksela, M. (2001) Polybrominated diphenyl ethers: Occurrence, dietary exposure, and toxicology. *Environmental Health Perspectives* **109**(Suppl. 1), 49-68.
- De Luna, CJ & Rosales-Hoz, L. (2004) Heavy metals in tissues of gray whales Eschrichtius robustus, and in sediments of Ojo de Liebre Lagoon in Mexico. Bulletin of Environmental Contamination & Toxicology 72, 460-466.
- Dearth, M & Hites, R. (1991) Complete analysis of technical chlordane using negative ionization mass spectrometry. *Environmental Science & Technology* **25**, 245-254.
- Debier, C, LeBoeuf, B, Ikonomou, M, De Tillesse, T, Larondelle, Y, & Ross, P. (2005) Polychlorinated biphenyls, dioxins, and furans in weaned, free-ranging northern elephant seal pups from central California, USA. *Environmental Toxicology & Chemistry* **24**, 629-633.
- Debier, C, Ylitalo, G, Weise, M, Gulland, F, Costa, D, Le Boeuf, J, de Tillesse, T, & Larondelle, Y. (2005) PCBs and DDT in the serum of juvenile California sea lions: Associations with vitamins A and E and thyroid hormones. *Environmental Pollution* **134**, 323-332.
- Fent, K. (2003) Ecotoxicological problems associated with contaminated sites. *Toxicology Letters* **140-141**, 353-365.
- Finklea, B, Miller, G, & Busbee, D. (2000) Polychlorinated biphenyl residues in blubber of male Atlantic bottlenose dolphins (*Tursiops truncatus*) that stranded and died at Matagorda Bay. *Bulletin of Environmental Contamination & Toxicology* 64, 323-332.
- Gauthier, JM, Metcalfe, CD, & Sears, R. (1997) Chlorinated organic contaminants in blubber biopsies Northwestern Atlantic balaenopterid whales summering in the Gulf of St. Lawrence. *Marine Environmental Research* **44**(2), 201-223.
- Giesy, J & Kannan, K. (2001) Global distribution of perfluorooctane sulfonate in wildlife. *Environmental Science & Technology* **35**, 1339-1342.
- Hansen, LJ, Schwacke, LH, Mitchum, GB, Hohn, AA, Wells, RS, Zolman, ES, & Fair, PA. (2004) Geographic variation in polychorinated biphenyl and organochlorine pesticide concentrations in the blubber of bottlenose dolphins from the US Atlantic coast. *Science of the Total Environment* **319**, 147-172.
- Hayteas, DL & Duffield, DA. The determination by HPLC of PCB and *p,p'*-DDE residues in marine mammals stranded on the Oregon coast, 1991-1995. (1997) *Marine Pollution Bulletin* **34**(10), 844-848.
- Hong, CS, Calambokidis, J, Bush, B, Steiger, GH, & Shaw, S. (1996) Polychlorinated biphenyls and organochlorine pesticides in harbor seal pups from the inland waters of Washington State. *Environmental Science & Technology* **30**, 837-844.

- Houde, M, Wells, R, Fair, P, Bossart, G, Hohn, A, Rowles, T, Sweeney, J, Solomon, K, & Muir, D. (2005) Polyfluoroalkyl compounds in free-ranging bottlenose dolphins (*Tursiops truncatus*) from the Gulf of Mexico and the Atlantic Ocean. *Environmental Science & Technology* 35, 6591-6598.
- Jarman, WM, Norstrom, RJ, Muir, DCG, Rosenberg, B, Simon, M, & Baird, RW. (1996) Levels of organochlorine compounds, including PCDDs and PCDFs, in the blubber of cetaceans from the west coast of North America. *Marine Pollution Bulletin* **32**(5), 426-436. 96.
- Johnson-Restrepo, B, Kannan, K, Addink, R, & Adams, D. (2005) Polybrominated diphenyl ethers and polychlorinated biphenyls in a marine foodweb of coastal Florida. *Environmental Science & Technology* **39**, 8243-8250.
- Kajiwara, N, Kannan, K, Muraoka, M, Watanabe, M, Takahashi, S, Gulland, F, Olsen, H, Blankenship, AL, Jones, PD, Tanabe, S, & Giesy, JP. (2001) Organochlorine pesticides, polychlorinated biphenyls, and butytin compounds in blubber and livers of stranded California sea lions, elephant seals, and harbor seals from coastal California, USA. *Archives of Environmental Contamination & Toxicology* **41**, 90-99.
- Kannan, K, Kajiwara, N, Le Boeuf, BJ, & Tanabe, S. (2004) Organochlorine pesticides and polychlorinated biphenyls in California sea lions. *Environmental Pollution* **131**, 425-434. 2004.
- Kannan, K, Koistinen, J, Beckmen, K, Evans, T, Gorzelany, JF, Hansen, KJ, Jones, PD, Helle, E, Nyman, M, & Giesy, JP. (2001) Accumulation of perfluorooctane sulfonate in marine mammals. *Environmental Science & Technology* 35, 1593-1598.
- Kannan, K, Senthilkumar, K, Loganathan, BG, Takahashi, S, Odell, DK, & Tanabe, S. (1997) Elevated accumulation of tributyltin and its breakdown products in bottlenose dolphins (*Tursiops truncatus*) found stranded along the U.S. Atlantic and Gulf Coasts. *Environmental Science & Technology* **31**, 296-301.
- Krahn, MM, Becker, PR, Tilbury, KL, & Stein, JE. (1997) Organochlorine contaminants in blubber of four seal species: Integrating biomonitoring and specimen banking. *Chemosphere* **34**(9-10), 2109-2121.
- Krahn, M, Ylitalo, G, Burrows, D, Calambokidis, J, Moore, S, Gosho, M, Gearin, P, Plesha, P, Brownell, R, Blokhin, S, Tilbury, K, Rowles, T, & Stein, J. (2001) Organochlorine contaminant concentrations and lipid profiles in eastern North Pacific gray whales (*Eschrichtius robustus*). *Journal of Cetacean Research & Management* 3, 19-29.

- Kuehl, DW & Haebler, R. Organochlorine, organobromine, metal, and selenium residues in bottlenose dolphins (*Tursiops truncatus*) collected during an unusual mortality event in the Gulf of Mexico, 1990. (1995) *Archives of Environmental Contamination & Toxicology* **28**, 494-499.
- Lake, CA, Lake, JL, Haebler, R, McKinney, R, Boothman, WS, & Sadove, SS. (1995) Contaminant levels in harbor seals from the northeastern United States. *Archives of Environmental Contamination & Toxicology* **29**, 128-134.
- Lane, T. & Morel, F. (2000) A biological function for cadmium in marine diatoms. *Proceedings of the National Academy of Sciences* **97**, 4627-4631.
- Le Boeuf, B., Giesy, J., Kannan, K., Kajiwara, N., Tanabe, S., & Debier, C. (2002) Organochloride pesticides in California sea lions revisited. *BMC Ecology* **2**, http://www.biomedcentral.com/1472-6785/2/11.
- Lieberg-Clark, P, Bacon, CE, Burns, SA, Jarman, WM, & Le Boeuf, BJ. DDT in California sea lions: A follow-up study after 20 years. (1995) *Marine Pollution Bulletin* **30**(11), 744-745.
- Mackey, EA, Demiralp, R, Becker, PR, Greenberg, RR, Koster, BJ, & Wise, SA. (1995)
 Trace element concentrations in cetacean liver tissues archived in the National
 Marine Mammal Tissue Bank. *Science of the Total Environment* **175**, 25-41.
- Mackey, EA, Oflaz, RD, Epstein, MS, Buehler, B, Porter, BJ, Rowles, T, Wise, SA, & Becker, PR. Elemental composition of liver and kidney tissues of rough-toothed dolphins (*Steno bredanensis*). (2003) *Archives of Environmental Contamination & Toxicology* **44**, 523-532.
- McGovern, V. (2004) Hexachlorobenzene exposure: Widespread toxicant produces pervasive effects. *Environmental Health Perspectives* **112**, A416.
- Meador, JP, Ernest, D, Hohn, AA, Tilbury, K, Gorzelany, J, Worthy, G, & Stein, JE. (1999) Comparison of elements in bottlenose dolphins stranded on the beaches of Texas and Florida in the Gulf of Mexico over a one-year period. *Archives of Environmental Contamination & Toxicology* **36**, 87-98.
- Mendez, L, Alvarez-Castańeda, ST, Acosta, B, & Sierra-Beltran, AP. Trace metals in tissues of gray whale (*Eschrichtius robustus*) carcasses from the Northern Pacific Mexican Coast. (2002) *Marine Pollution Bulletin* **44**, 217-221.
- Metcalfe, C, Koenig, B, Metcalfe, T, Paterson, G, & Sears, R. Intra- and inter-species di.erences in persistent organic contaminants in the blubber of blue whales and humpback whales from the Gulf of St. Lawrence, Canada. *Marine Environmental Research* **57**, 245-260. 2004.

- Neale, J., Gulland, F., Schmeltzer, K., Harvey, J., Berg, E., Allen, S., Greig, D., Grig, E, & Tjeerdema, R. (2005) Contaminant loads and hematological correlates in the harbor seal (*Phoca vitulina*) of San Francisco Bay, California. *Journal of Toxicology & Environmental Health, Part A* **68**, 617-633.
- Neale, J, Schmeltzer, K, Gulland, F, Berg, E, & Tjeerdema, R. (2005) Organohalogen levels in harbor seal (*Phoca vitulina*) pups increase with duration of nursing. *Journal of Toxicology & Environmental Health, Part A* **68**, 687-691.
- Norstrom, R.J. (2002) Understanding bioaccumulation of POPs in food webs: Chemical, biological, ecological and environmental considerations. *ESPR Environmental Science & Pollution Research* **9**, 300-303.
- Olsen, GW, Church, TR, Miller, JP, Burris, JM, Hansen, KJ, Lundberg, JK, Armitage, JB, Herron, RM, Medhdizadehkashi, Z, Nobiletti, JB, O'Neill, EM, Mandel, JH, Zobel, LR.. (2003) Perfluorooctanesulfonate and other fluorochemicals in the serum of American Red Cross adult blood donors. *Environmental Health Perspectives* **111**, 1892-1901.
- Owen, BD & Flegal, AR. (1998) Blood lead concentrations in marine mammals validate estimates of 10²- to 10³-fold Increase in human blood lead concentrations. *Environmental Research* **78**(2), 134-139.
- Reddy, M, Echols, S, Finklea, B, Busbee, D, Reif, J, & Ridgway, S. (1998) PCBs and chlorinated pesticides in clinically normal *Tursiops truncatus*: Relationship between levels in blubber and blood. *Marine Pollution Bulletin* **36**(11), 892-903.
- Reddy, ML, Reif, JS, Bachand, A, & Ridgway, SH. (2001) Opportunities for using Navy marine mammals to explore associations between organochlorine contaminants and unfavorable effects on reproduction. *Science of the Total Environment* **274**, 171-182.
- Research Triangle Institute, 1999. *Toxicological profile for alpha-, beta-, gamma-, and delta-hexachlorocyclohexane*. Agency for Toxic Substances and Disease Registry, Public Health Service, US Department of Health and Human Services, Atlanta, Georgia. 316 pp.
- Ross, G. (2004) The public health implications of polychlorinated biphenyls (PCBs) in the environment. *Ecotoxicology & Environmental Safety* **59**, 274-291.
- Ross, P., Jeffries, S., Yunker, M., Addison, R., Ikonomou, M., & Calambokidis, J. (2004) Harbor seals (*Phoca vitulina*) in British Columbia, Canada, and Washington State, USA, reveal a combination of local and global polychlorinated biphenyl, dioxin, and furan signals. *Environmental Toxicology & Chemistry* **23**, 157-165.
- Rüdel, H. (2003) Case study: Bioavailability of tin and tin compounds. *Ecotoxicology & Environmental Safety* **56**, 180-189.

- Ruelas-Inzunza, J & Páez-Osuna, F. (2002) Distribution of Cd, Cu, Fe, Mn, Pb and Zn in selected tissues of juvenile whales stranded in the SE Gulf of California (Mexico). *Environment International* **28**, 325-329.
- Ruelas-Inzunza, JR, Horvat, M, Pérez-Cortés, H, & Páez-Osuna, F. (2003) Methylmercury and total mercury distribution in tissues of gray whales (*Eschrichtius robustus*) and spinner dolphins (*Stenella longirostris*) stranded along the lower Gulf of California, Mexico. *Ciencias Marinas* **29**(1), 1-8.
- Salata, GG, Wade, TL, Sericano, JL, Davis, JW, & Brooks, JM. (1995) Analysis of Gulf of Mexico bottlenose dolphins for organochlorine pesticides and PCBs. *Environmental Pollution* **88**, 167-175.
- Seacat, A, Thomford, P, Hansen, K, Clemen, L, Eldridge, S, Elcombe, C, & Butenhoff, J (2003) Sub-chronic dietary toxicity of potassium perfluorooctanesulfonate in rats. *Toxicology* **183**, 117-131.
- Severinsen, T, Skaare, JU, & Lydersen, C. (2000) Spatial distribution of persistent organochlorines in ringed seal (*Phoca hispida*) blubber. *Marine Environmental Research* **49**(3), 291-302.
- Shaw, S, Brenner, D, Bourakovsky, A, Mahaffey, C, & Perkins, C. (2005)
 Polychlorinated biphenyls and chlorinated pesticides in harbor seals (*Phoca vitulina concolor*) from the northwestern Atlantic coast. *Marine Pollution Bulletin* **50**, 1069-1084.
- She, J, Petreas, M, Winkler, J, Visita, P, McKinney, M, & Kopec, D. (2002) PBDEs in the San Francisco Bay area: Measurements in harbor seal blubber and human breast adipose tissue. *Chemosphere* **46**, 697-707.
- Struntz, D, McLellan, W, Dillaman, R, Blum, J, Kucklick, J, & Pabst, D. (2004) Blubber development in bottlenose dolphins (*Tursiops truncatus*). *Journal of Morphology* **259**, 7-20.
- Struntz, WDJ, Kucklick, JR, Schantz, MM, Becker, PR, McFee, WE, & Stolen, MK. (2004) Persistent organic pollutants in rough-toothed dolphins (*Steno bredanensis*) sampled during an unusual mass stranding event. *Marine Pollution Bulletin* **48**, 164-173.
- Tilbury, KL, Adams, NG, Krone, CA, Meador, JP, Early, G, & Varanasi, U. (1999) Organochlorines in stranded pilot whales (*Globicephala melaena*) from the coast of Massachusetts. *Archives of Environmental Contamination & Toxicology* **37**, 125-134.
- Tilbury, KL, Stein, JE, Krone, CA, Brownell, RL, Blokhin, SA, Bolton, JL, & Ernest, DW. (2002) Chemical contaminants in juvenile gray whales (*Eschrichtius robustus*) from a subsistence harvest in Arctic feeding grounds. *Chemosphere* 47, 555-564.

- Tuerk, K, Kucklick, J., Becker, P., Stapleton, H., & Baker, J. (2005) Persistent organic pollutants in two dolphin species with focus on toxaphene and polybrominated diphenyl ethers. *Environmental Science & Technology* **39**, 692-698.
- Tuerk, K, Kucklick J, Mcfee, W, Pugh, R, & Becker, P. (2005) Factors influencing persistent organic pollutant concentrations in the Atlantic white-sided dolphin (*Lagenorhynchus acutus*). *Environmental Toxicology & Chemistry* **24**, 1079-1087.
- Turusov, V, Rakitsky, V, & Tomatis, L. (2002) Dichlorodiphenyltrichloroethane (DDT): Ubiquity, persistence, and risks. *Environmental Health Perspectives* **110**, 125-128.
- USEPA, 1997. *Toxicological review of chlordane (technical)*. US Environmental Protection Agency, Washington, DC. 73 pp.
- Varanasi, U, Stein, JE, Tilbury, KL, Meador, JP, Sloan, CA, Clark, RC, & Chan, S-L. (1994) Chemical contaminants in gray whales (*Eschrichtius robustus*) stranded along the west coast of North America. *Science of the Total Environment* **145**, 29-53.
- Watanabe, M, Kannan, K, Takahashi, A, Loganathan, BG, Odell, DK, Tanabe, S, & Giesy, JP. (2000) Polychlorinated biphenyls, organochlorine pesticides, tris(4-chlorophenyl)methane, and tris(4-chlorophenyl)methanol in livers of small cetaceans stranded along Florida coastal waters, USA. *Environmental Toxicology & Chemistry* **19**(6), 1566-1574.
- Weisbrod, AV, Shea, D, Moore, MJ, & Stegeman, JJ. (2000) Bioaccumulation patterns of polychlorinated biphenyls and chlorinated pesticides in northwest Atlantic pilot whales. *Environmental Toxicology & Chemistry* **19**(3), 667-677.
- Weisbrod, AV, Shea, D, Moore, MJ, & Stegeman, JJ. (2001) Species, tissue and gender-related organochlorine bioaccumulation in white-sided dolphins, pilot whales and their common prey in the Northwest Atlantic. *Marine Environmental Research* **51**, 29-50.
- Wells, R, Tornero, V, Borrell, A, Aguilar, A, Rowles, T, Rhinehart, H, Hofmann, S, Jarman, W, Hohn, A, & Sweeney, J. (2005) Integrating life-history and reproductive success data to examine potential relationships with organochlorine compounds for bottlenose dolphins (*Tursiops truncatus*) in Sarasota Bay, Florida. *Science of the Total Environment* **349**, 106-119.
- Wood, CM & Van Vleet, ES. (1996) Copper, cadmium and zinc in liver, kidney and muscle tissues of bottlenose dolphins (*Tursiops truncatus*) stranded in Florida. *Marine Pollution Bulletin* **32**(12), 886-889.

- Woshner, V, O'Hara, T, Bratton, G, & Beasley, V. (2001) Concentrations and interactions of selected essential and non-essential elements in ringed seals and polar bears of arctic Alaska. *Journal of Wildlife Diseases* 37, 711-721.
- Woshner, V, O'Hara, T, Bratton, G, Suydam, R, & Beasley, V. (2001) Concentrations and interactions of selected essential and non-essential elements in bowhead and beluga whales of arctic Alaska. *Journal of Wildlife Diseases* 37, 693-710.
- Ylitalo, G, Stein, J, Hom, T, Johnson, L, Tilbury, K, Hall, A, Rowles, T, Greig, D, Lowenstine, L, & Gulland, F. (2005) The role of organochlorines in cancerassociated mortality in California sea lions (*Zalophus californianus*). *Marine Pollution Bulletin* **50**, 30-39.
- Young, D, Becerra, M, Kopec, D, & Echols, S. (1998) GC/MS analysis of PCB congeners in blood of the harbor seal *Phoca vitulina* from San Francisco Bay. *Chemosphere* **37**(4), 711-733.

Table 1. Summary Data for Some Persistent Organic Pollutants, Including PCBs, DDTs, Chlordanes, Mirex, Dieldrin, HCHs and HCB in Blubber of Selected Marine Mammal Species from US Waters, Reported 1994 through 2005.

For each species, the lowest and highest overall means among reported studies are given, followed by the corresponding sample size, as well as overall

ranges for animals in all studies combined.

	s in all studies combine	<u>u</u>							
CETACEANS	Analyte (ng/g)	Lipid (%)	∑ PCBs	∑ DDTs	∑ chlordanes	mirex	dieldrin	∑ HCHs	HCB
T. truncatus ^a	Lowest mean (n)	19.9 (4)	5644 (6)	3988 (6)	548 (6)	20.3 (2)	ND (2)	109 (33)	ND (9 ^b)
	Highest mean (n)	39.4 (9)	240000 (6)	51906 (5)	7022 (5)	663 (4)	1550 (5)	234 (14)	3360 (5)
	Overall range	1.2 - 82.8	420 - 1120000	428 - 87281	195 - 10553	ND - 6540	ND - 3120	9 - 354	ND - 5730
K. breviceps ^c	Mean (n)	3.4 (2)	560 (2)	540 (2)	50 (2)	NA	NA	1.1 (2)	5.5 (2)
	Overall range	2.6 - 4.1	290 - 830	400 - 680	27 - 73	NA	NA	1.1 - 1.1	1.4 - 9.7
L. acutus ^c	Lowest mean (n)	43.8 (6)	9410 (9)	4090 (9)	2200 (9)	40.4 (9)	293 (9)	91 (9)	50.6 (9)
	Highest mean (n)	43.8 (6)	29400 (23)	15900 (23)	8800 (23)	73.7 (15)	1810 (23)	301 (23)	237 (23)
	Overall range	17.2 [†]	490 - 62700	498 - 43300	285 - 23900	18.4 - 112	62.6 - 3940	50.4 - 821	11 ^d - 606
G. melas ^c	Lowest mean (n)	39 (16)	4172 (11)	6000 (16)	1221 (11)	27 (11)	262 (7)	57.5 (11)	200 (16)
	Highest mean (n)	75 (16)	12000 (6)	18336 ^a (16)	3000 (6)	56 ^a (16)	441 (11)	104 ^a (16)	370 (6)
	Overall range	17.7 ^d - 88	1087 ^d - 25000	ND ^{a,d-} 42046 ^{a,e}	55 ^{a,d} - 5800	ND ^{c,d} - 90 ^{a,e}	56.8 - 674 ^e	ND ^{c,d} - 157 ^{a,e}	ND ^{a,d} - 620
S. bredanensis ^c	Mean (n)	53 (15)	18392 (15)	9285.5 (15)	3825 (15)	269.3 (15)	233.8 (15)	26.0 (15)	28.8 (15)
	Overall range	38 - 73.3	643 - 43301	146 - 23139	74.1 - 2093	16.4 - 664	9.03 - 1220	2.6 - 177	0.4 - 67.4
E. robustus ^c	Lowest mean (n)	8.5 (22)	220 (38)	130 (38)	140 (17)	NA	NA	NA	100 (38)
	Highest mean (n)	48 (17)	1600 (22)	444 (22)	340 (22)	NA	160 (22)	NA	510 (24)
	Overall range	0.6 - 73	120 - 10000	11 - 2940	13 - 2200	ND - 100	4 - 1600	NA	17 - 2900
M. novaeangliae ^c	Lowest mean (n)	NA	897 ^a (12)	NA	NA	1.8 (6)	308 (6)	104 (6)	73.4 (6)
	Highest mean (n)	44.9 (7)	1153 (7)	NA	385.6 (6)	7.2 ^a (12)	363.4 ^a (13)	108.1 ^a (12)	172.2 ^a (13)
	Overall range	27 - 63	301 ^{a,d} - 2958	NA	125.6 - 728.3	ND - 11.1 ^{a,e}	52.7 - 777	33.8 - 242	15.8 - 293.1 ^{a,e}
PINNIPEDS									
Z. californianus ^c	Lowest mean (n)	4.2 (9)	1300 (5)	13947 (9)	457 (9)	NA	NA	57 (9)	ND ^g
	Highest mean (n)	50 (36)	48158 (12)	143000 ^{a,h} (36)	3420 ^a (36)	NA	190 ^a (36)	780 ^a (36)	ND ^g
	Overall range	1 - 88	ND - 410000 ^a	456 - 1400000°	17 - 9450	NA	220 ^f	6.5 - 2240 ^{a,e}	ND ^g
M. angustirostris ^c	Lowest mean (n)	74 (4)	550 (6)	11000 ^a (2)	1095 ^a (2)	NA	NA	122 ^a (2)	30 (4)
3	Highest mean (n)	85 (2)	6979 (4)	12418 (4)	1118 (4)	NA	28 ^a (2)	184 (4)	32.5° (2)
	Overall range	18 - 93	460 ^d - 10440	3000 ^a - 19800	290 ^a - 1900 ^a	NA	19 ^a - 37 ^a	44 ^a - 279	14.8 - 43 ^a
P. vitulina ^c	Lowest mean (n)	40 (3)	1.7 (10)	314 (5)	205 (5)	4.9 (3)	5 (5)	33 ^a (2)	5.3 (9)
	Highest mean (n)	89 (2)	40376 (3)	8790 (3)	4015 (3)	32000 (8)	364 ^a (4)	220 ^a (4)	4700 (8)
	Overall range	16 - 95	ND - 78474	130 - 13612	80 - 8938	1.2 - 60000	3 - 1060 ^a	22.4 ^a - 425 ^a	2.79 ^d - 8500

Abbreviations: ND, the analyte was not detected above the limit of detection; NA, not available

ang/g lipid weight

^bLargest sample with this mean

cng/g wet weight

^dValue obtained by subtracting the SD from the corresponding mean

^eValue obtained by adding the SD to the corresponding mean

^fStandard deviation of mean above

^gND in either of two studies that address this analyte

^h∑DDTs refers to p,p' forms of DDE, DDD and DDT only

Table 2. Metadata for Persistent Organic Pollutants, Including PCBs, DDTs, Chlordanes, HCHs and HDB in Selected Marine Mammal Species from US Waters, Reported 1994 through 2005.

An "X" in a given contaminant column denotes that contaminant was analyzed.

Source	Species	Contam		-				5.4.6	_		0 1.4.
		PCBs (# of congeners)	DDTs	Chlordanes*	HCHs	нсв	Tissue (n)	Date Sampled	Event	Location	Source data characterization Arith.(A) or Geo. (G) Mean; Iw or ww; % lipid given?; individual anima data provided?
CETACEANS			L	_		_					
Hansen et al., 2004	T. truncatus		Х			X	blubber (62)	1995-2000	В	NC, SC, FL	G; lw; yes; no
Reddy et al., 2001; 1998	T. truncatus	X (10)	Х	Х	Х	Х	blubber (14) blood (16)	1994	В	CA	NR; lw; no; yes
Salata et al., 1995	T. truncatus	X (NR)	Y	Y	Х	Х	blubber (33)	NR	S	TX, FL	A; lw; no; no
Kuehl & Haebler, 1995	T. truncatus	X (NR)	χa		^	X	blubber (24)	1990	S	TX, FL	A; lw; no; no
Finklea et al., 2000	T. truncatus	X (87)	^				blubber (10)	1990	S	TX	A; lw; no; yes
Johnson-Restrepo et al., 2005		X (NR)	T				blubber (20)	1991-2004	S & B ^d	FL	A; lw; yes; no
Wells et al., 2005	T. truncatus	X (22)					blubber (47) blood (NR) milk (NR)	2000-2001	В	FL	NR ^f ; lw; no; no
Watanabe et al., 2000	T. truncatus	X (35)	va	Х	Х	Х	liver (6)	1989-94	S	FL	A; ww; yes; yes
	K. breviceps	X (35)	Xa	_	Х	Х	liver (2)	1991-92	S	FL	A; ww; yes; yes
Tuerk et al., 2005a,b	L. acutus	X(55)	_	Х	X	Х	blubber (47)	1993-2000	S	MA	A;ww; no; no
Weisbrod et al., 2001	L. acutus	X (27)	Х	х	х	х	blubber (6) skin (6) liver (6) lung (2) kidney (2)	1994-96	S	MA, NY	A; ww; yes; no
	G. melas	X (27)	Х	Х	Х	х	blubber (11) skin (3) liver (8) heart (4) muscle (6) kidney (3) testis (1)	1990-96	Ø	MA, NY	A; ww; yes; no
Weisbrod et al., 2000	G. melas	X (27)	Х	Х	Х	Х	blubber (16) liver (17)	1990-96	S	MA	A; lw; yes; no
Becker et al., 1997	G. melas	X (33)	Х	Х		Х	blubber (7)	NR⁵	NRb	MA	A; ww; no; no
Tilbury et al., 1999	G. melas ^b	X (17)	Х	Х		Х	blubber (22) liver (25) kidney (9) brain (8) ovary (2)	1986-90	S	MA	A; ww; yes; no
Struntz et al., 2004; Tuerk et al., 2005a	S. bredanensis	X (33)	Х	Х	Х	Х	blubber (15)	1997	S	FL	A; lw; yes; yes
Varanasi et al., 1994	E. robustus	X (NR)	Х	Х		Х	blubber (22) liver (10) brain (1)	1988-91	S	CA, WA & AK	A ^c ; ww; yes; no
Tilbury et al., 2002	E. robustus	X (17)	Х	х		Х	blubber (17) liver (14) kidney (6) brain (6) muscle (3)	1994	Н	Russia (Western Bering Sea)	A; ww; yes; no
Krahn et al., 2001	E. robustus ^b	X (17)	Х	Х		Х	blubber (62)	1996 & '99	B&S	WA	A; ww; yes; no
Metcalfe et al., 2004	M. novaeangliae	X (25)	Xa	Х	Х	Χ	blubber (25)	1993-99	В	Canada	A; lw; no; no
Gauthier et al., 1997	M. novaeangliae	X (19)	Xa	Х	Х	Χ	blubber (7)	1991	В	Canada	A; lw; yes; yes
PINNIPEDS											
Lieberg-Clark et al., 1995 Hayteas & Duffield, 1997	Z. californianus Z. californianus	 X (NR)	X ^a				blubber (7) blubber (5)	1988-92 1991-95	s	OR OR	G; ww; no; no G; ww; no; yes
			^								
	P. vitulina M. angustirostris	X (NR) X (NR)	H				blubber (10) blubber (1)	1991-95 1991-95	S	OR OR	G; ww; no; yes G; ww; no; yes
Kajiwara et al., 2001	Z. californianus	X (NR)	Xª	Х	Х	Х	blubber (12) liver (9)	1991-97	S	CA	A; ww; yes; yes
	P. vitulina	X (NR)	Xª	Х	Х	Х	liver (10)	1991-97	S	CA	A; ww; yes; yes
	M. angustirostris	X (NR)	Xª	Х	Х	Х	blubber (4)	1991-94	S	CA	A; ww; yes; yes
Kannan et al., 2004; Le Boeuf et al., 2002	Z. californianus M. angustirostris	X (NR)	X ^a	X	X	Х	blubber (36) blubber (2)	2000	S	CA	A; lw; yes; no A; lw; yes; no
Lake et al., 1995	P. vitulina		Xª	Х	_	X	blubber (9) liver (9)	1990-92	S	NY, MA	A; ww; no; no
Young et al., 1998	P. vitulina	X (20)	T	<u> </u>		<u> </u>	blood (16)	1990	S	CA	A; ww; no; no
Hong et al., 1996	P. vitulina	X (73) X (54)	Xª			Х	blubber (8) liver (8)	1990	S	WA	A; ww; no; no
Krahn et al., 1997	P. vitulina	X (17)	Х	Х		Х	blubber (15)	1992-93		WA, OR, AK	A ^f ; ww; yes; no ^f
Ross et al., 2004	P. vitulina	X (109)	L			_	blubber (60)	1996-97	В	Canada; WA	A; lw; no; no
Neale et al., 2005a	P. vitulina	X (10)	Xe	_		_	blood (17)	2001-02	В	CA	A; ww & lw, no, no
Neale et al., 2005b	P. vitulina	X (11)	Xe	L.		L.	blood (35)	2001-02	В	CA	NR; ww & lw; no; no
Shaw et al., 2005 Debier et al., 2005a	P. vitulina		Х	Х	Х	Х	blubber (30)	2001-02	S B	MA, ME, NH, NY	
	M. angustirostris	X (141)	1	1			blubber (6)	2002	ם	CA	A; lw & ww; yes; no
Debier et al., 2005b	Z. californianus	X (NR)	Х				serum (12)	2002	В	CA	A; ww & lw; yes; no

Abbreviations: NR, not reported; S, stranded; B, biopsied; H, subsistence harvest; A, arithmetic mean; G, geometric mean; lw, reported on a lipid weight basis; ww, reported on a wet weight basis

^{*}Number of chlordane isomers analyzed varied between studies

 $^{^{}a}$ Only p'p' isomers of DDT, DDE and DDD were analyzed; in some studies, not all three p',p' isomers were analyzed.

bin Appendix I, see footnotes "g," "h" and "j" for Becker et al.(1997), Tilbury et al.(1999) and Krahn et al. (2001), respectively, regarding study overlap "Means exclude values below limit of detection

^dFrom archived samples; from source text it appears that 14 are from stranded dolphins and the remaining 6 were biopsies

e4,4' DDE only

Ranges only were given for data (except for some data subsets in Wells); data provided in graphic format only

		urce: Jarman e ent: Stranding			urce: Ross ent: Biopsy)4							ce: Lake et al., 1995 t: Stranding		urce: Debier et al. ent: Biopsy	., 2005a
	Loc Car	cation: British (nada (Vancou nman Is.)	Columbia,	Location: BC, Canada (Queen Charlotte Strait)				ition BC, C iit of Georg		Loc	ation: WA und)	(Puget		ion: NY & MA	Location: CA (Ano Nuevo Is.)		
	Spe	e Sampled: 19 ecies: <i>Eschrici</i> sue: Blubber		Sp		ca vitulina	Spec		a vitulina	Spe		ca vitulina	Speci	Sampled: 1990-92 ies: <i>Phoca vitulina</i> e: Blubber	Spe	e Sampled: 2002 ecies: <i>Mirounga a</i> sue: Blubber	
Analyte (ng/g wet weight)	n	Mean	LOD⁵	n	Mean ^{a,c}	SE	n	Mean ^c	SE	n	Mean ^c	SE	n		n	Mean ^c	SD
2,3,7,8-TCDD	2	ND	<2										15 ^d				
1,2,3,7,8-PnCDD	2	ND	<5										15 ^d				i
1,2,3,4,7,8-HxCDD													15 ^d				·
1,2,3,6,7,8-HxCDD	2		<8										15 ^d		6	0.007	NR
1,2,3,7,8,9-HxCDD	2	ND	<8										15 ^d				
1,2,3,4,6,7,9-HpCDD	2	ND	<10	Ħ													
1,2,3,4,6,7,8-HpCDD	2	ND	<10										15 ^d		6	0.008	NR
OCDD	2	ND	<20										15 ^d		6	0.017	NR
∑ 2,3,7,8-PCDDs				5	0.072	0.006	38	0.256	0.031	17	0.119	0.011					
∑ PCDDs	П			5	0.096	0.01	38	0.279	0.032	17	0.119	0.016			6	0.032 ^e	0.023
2,3,7,8-TCDF	2	ND	3										15 ^d				
1,2,4,7,8-PnCDF	2	ND	<5														
1,2,3,7,8-PnCDF													15 ^d				1
2,3,4,7,8-PnCDF	2	ND	<5										15 ^d		6	0.007	NR
1,2,4,8,9-PnCDF	2	ND	<5														
1,2,4,6,8,9-HxCDF	2	ND	<8														
1,2,3,4,7,8-HxCDF													15 ^d				
1,2,3,6,7,8-HxCDF													15 ^d				
1,2,3,7,8,9-HxCDF													15 ^d				
2,3,4,6,7,8-HxCDF													15 ^d				
1,2,3,4,6,9-/1,2,3,6,8,9-HxC	2	ND	<8														
1,2,3,4,6,8,9-HpCDF	2	ND	<10	Ш													
1,2,3,4,6,7,8-HpCDF													15 ^d				
1,2,3,4,7,8,9-HpCDF													15 ^d				
OCDF													15 ^d		6	0.01	NR
∑ 2,3,7,8-PCDFs				5	0.022	0.002	38		0.002	17	0.01	0.001					
∑ PCDFs				5	0.026	0.004	38	0.025	0.013	17	0.01	0.001			6	0.017 ^e	0.005

Abbreviations: ND, the analyte was not detected above the limit of detection; SE, standard error of the mean; SD, standard deviation; NR, not reported

^dAll samples were near or below limits of detection (3-5 pg/g).

eOn a wet weight basis means (SD) were: 0.025(0.017) and 0.014(0.004) for ∑ PCDDs and ∑ PCDFs, respectively.

^aArithmetic

^bLOD-limits of detection for individual PCDD/F congeners

^cng/g lipid weight

Table 4. Metadata for Toxic Metal Pollutants, Including Mercury (Hg), Cadmium (Cd), Lead (Pb) and Tin (Sn) in Selected Marine Mammal Species from US Waters, Reported 1994 through 2005.

An "X" in a given metal contaminant column denotes that metal was analyzed.

Metal Contaminant Analyzed												
Source	Species	Mercury	Cadmium	Lead	Tin	Tissue (n)	Date Sampled	Event	Location	Comments		
CETACEANS												
Ruelas-Inzunza et al., 2002	E. robustus	X (THg & MeHg)	Х	Х		Kidney (4) Liver (4) Muscle (4)	1999	S	Mexico (Gulf of California)	DW		
Tilbury et al., 2002	E. robustus	X (THg)	Х	Х		Brain (6) Kidney (6) Liver (5)	1994	Н	Russia (NW Bering Sea)	WW		
Varanasi et al., 1994	E. robustus	X (THg)	Х	Х	X ^a	Brain (1) Kidney (10) Liver (10)	1988-1991	S	CA, WA & AK	ww		
De Luna & Rosales-Hoz, 2004	E. robustus			Х		Bone (8) Epidermis (8) Kidney (2) Muscle (8)	1999	S	Mexico (Ojo de Liebre Lagoon)	DW		
Mendez et al., 2002	E. robustus		Х	Х		Blubber (5) Heart (7) Kidney (5) Liver (5) Lung (7) Muscle (5)	1999	S	Mexico (Sinaloa & Baja California Sur)	DW		
Mackey et al., 1995	G. melas	X (THg)	Χ			Liver (9)	1990-1990	S	MA	WW		
	L. acutus	X (THg)	Χ			Liver (4)	1993	S	MA	WW		
Beck et al., 1997	T. truncatus	X (THg)	Χ	Х		Liver (34)	NR	S	SC	WW		
Kuehl & Haebler, 1995	T. truncatus	X (THg)	Х	Х		Liver (24)	1990	S	TX & AL (Gulf of Mexico)	ww		
Meador et al., 1999	T. truncatus	X (THg & MeHg)	X ^c	Xc		Blubber (4) Kidney (30 ^b) Liver (30 ^b)	1990-1991	S	TX	DW ^f		
	T. truncatus	X (THg & MeHg)	Xc	Xc		Kidney (13 ^b)	1990-1991	S	FL	DW		
Wood & Van Vleet, 1996	T. truncatus		Х			Kidney (21) Liver (29) Muscle (21)	1990-1994	S	FL	DW		
Kannan et al., 1997	T. truncatus				X _q	Blubber (1) Brain (1) Heart (1) Liver (16) Kidney (17) Melon (1) Muscle (11)	1989-1994	S	FL	ww		
	K. breviceps				X ^d	Kidney (2) Liver (3) Muscle (2)	1989-1994	S	FL	WW		
Mackey et al., 2003	S. bredanensis	X (THg)	Х		Xe	Kidney (15) Liver (15)	1997	S	FL (Gulf of Mexico)	WW		
PINNIPEDS												
Lake et al., 1995	P. vitulina	X (THg)				Liver (7)	1990-1992	S	NY & MA	WW		
Owen & Flegal, 1998	M. angustirostris			X		Blood (4)	1994-1995	В	CA	WW		
Kajiwara et al., 2001	M. angustirostris				X ^d	Liver (2)	1991-1994	S	CA	WW		
	P. vitulina				X ^d	Liver (6)	1991-1997	S	CA	WW		
	Z. californianus				X ^d	Liver (10)	1991-1997	S	CA	WW		

Abbreviations: THg, Total mercury; MeHg, organic (methyl) mercury; NR, not reported; S, stranded; B, biopsied; H, subsistence harvest; WW, reported on a wet weight basis; DW, reported on a dry weight basis

^aTotal tin was analyzed in kidney and liver of seven animals

^bMaximum analyzed for this tissue at this location

^cAnalyzed in kidney and liver only

^dSum of butyltins, including mono-, di- and tri-butyltir

eTotal tin

^fExcept for blubber, which was reported as WW

Appendix III. Mercury, Cadmium, Lead and Tin in Tissues of Selected Marine Mammal Species from US Waters, Reported 1994 through 2005. All concentrations are reported on a wet weight basis, except where noted otherwise by an asterisk*.

Mercury (Hg)	Mean Date													
Species	Tissue	Mean ug/g	Min.	Max.	n	Location	Date Sampled	Event	Reference					
E. robustus	kidney ^a	277*	140 ^j	NR	4	Mexico (Gulf of California)	1999	Stranding	Ruelas-Inzunza et al., 2002					
E. robustus	kidney ^b	51*	22 ^j	NR	4	Mexico (Gulf of California)	1999	Stranding	Ruelas-Inzunza et al., 2002					
E. robustus	liver ^a	185*	82 ^j	NR	4	Mexico (Gulf of California)	1999	Stranding	Ruelas-Inzunza et al., 2002					
E. robustus	liver ^b	42*	34 ^j	NR	4	Mexico (Gulf of California) Mexico (Gulf of	1999	Stranding	Ruelas-Inzunza et al., 2002 Ruelas-Inzunza et al.,					
E. robustus	muscle ^a	145*	82 ^j	NR	4	California) Mexico (Gulf of	1999	Stranding	2002 Ruelas-Inzunza et al.,					
E. robustus	muscle ^b	109*	40 ^j	NR	4	California)	1999	Stranding	2002					
E. robustus	brain ^a	0.022	0.002 ^h	NR	6 ⁹	Russia (NW Bering Sea)	1994	Subsistence harvest	Tilbury et al., 2002 ⁱ					
E. robustus	kidney ^a	0.034	0.001 ^h	NR	6 ^g	Russia (NW Bering Sea)	1994	Subsistence harvest	Tilbury et al., 2002 ⁱ					
E. robustus	liver ^a	0.16	0.061 ^h	NR	5 ⁹	Russia (NW Bering Sea)	1994	Subsistence harvest	Tilbury et al., 2002 ⁱ					
E. robustus	brain ^a	ND	ND	ND	1	CA, WA & AK	1988-91	Stranding	Varanasi et al., 1994					
E. robustus	kidney ^a	0.034	ND	0.06	10	CA, WA & AK	1988-91	Stranding	Varanasi et al., 1994					
E. robustus	liver ^a	0.056	0.009	0.12	10	CA, WA & AK	1988-91	Stranding	Varanasi et al., 1994					
G. melas	liver ^a	40.3	1.00	112.0	9	MA	1990-91	Stranding	Mackey et al., 1995					
L. acutus	liver ^a	10.36	1.00	22.70	4	MA	1993	Stranding	Mackey et al., 1995					
S. bredanensis	kidney ^a	5.8	0.9	15	15	FL (Gulf of Mexico)	1997	Stranding	Mackey et al., 2003					
S. bredanensis	liver ^a	70	3.4	235	15	FL (Gulf of Mexico)	1997	Stranding	Mackey et al., 2003					
T. truncatus	liver ^a	17.8	<0.5	146.5	34	SC	NR	Stranding	Beck et al., 1997					
T. truncatus	liver ^a	0.96	0.15	2.23	5°	TX & AL (Gulf of Mexico)	1990	Stranding	Kuehl & Haebler, 1995					
T. truncatus	liver ^a	4.39	1.72	8.36	5 ⁹	TX & AL (Gulf of Mexico)	1990	Stranding	Kuehl & Haebler, 1995					
T. truncatus	liver ^a	45.5	5.1	87.8	9 ^p	TX & AL (Gulf of Mexico)	1990	Stranding	Kuehl & Haebler, 1995					
T. truncatus	liver ^a	25.9	6.1	48.7	5 ^q	TX & AL (Gulf of Mexico)	1990	Stranding	Kuehl & Haebler, 1995					
T. truncatus	blubber ^b	0.6	0.4	0.7	4	FL	1991-92	Stranding	Meador et al., 1999 ^{c,d}					
T. truncatus	kidney ^a	33*	1.0	89	29	TX	1991-92	Stranding	Meador et al., 1999 ^{c,d}					
T. truncatus	kidney ^a	68*	11.2	110	12	FL	1991-92	Stranding	Meador et al., 1999 ^{c,d}					

Mercury (Hg) (Mercury (Hg) (continued)													
Species	Tissue	Mean ug/g	Min.	Max.	n	Location	Date Sampled	Event	Reference					
T. truncatus	kidney ^b	4.5*	1.3	10.4	23	TX	1991-92	Stranding	Meador et al., 1999 ^{c,d}					
T. truncatus	kidney ^b	9.9*	1.4	19	13	FL	1991-92	Stranding	Meador et al., 1999 ^{c,d}					
T. truncatus	liver ^a	212*	8.3	1404	30	TX	1991-92	Stranding	Meador et al., 1999 ^{c,d}					
T. truncatus	liver ^a	304*	18	1312	13	FL	1991-92	Stranding	Meador et al., 1999 ^{c,d}					
T. truncatus	liver ^b	6*	0.9	23	24	TX	1991-92	Stranding	Meador et al., 1999 ^{c,d}					
T. truncatus	liver ^b	11*	2.5	24	14	FL	1991-92	Stranding	Meador et al., 1999 ^{c,d}					
P. vitulina	liver ^a	38.5	31.6	49.3	4	NY & MA	1990-92	Stranding	Lake et al., 1995					
P. vitulina	liver ^a	69.9	16.0	138	3	NY & MA	1990-92	Stranding	Lake et al., 1995					

Cadmium (Cd)	•	ī	ī		•		i		
Species	Tissue	Mean ug/g	Min.	Max.	n	Location	Date Sampled	Event	Reference
E. robustus	blubber	0.16*	ND	0.16	5 ⁹	Mexico (Sinaloa & Baja California Sur)	1999	Stranding	Mendez et al., 2002
E. robustus	heart	0.68*	0.16	1.81	7 ⁹	Mexico (Sinaloa & Baja California Sur)	1999	Stranding	Mendez et al., 2002
E. robustus	kidney	15.4*	1.93	35.1	5 ⁹	Mexico (Sinaloa & Baja California Sur)	1999	Stranding	Mendez et al., 2002
E. robustus	liver	1.77*	0.81	3.62	5 ⁹	Mexico (Sinaloa & Baja California Sur)	1999	Stranding	Mendez et al., 2002
E. robustus	lung	1.16*	0.1	5.26	7 ⁹	Mexico (Sinaloa & Baja California Sur)	1999	Stranding	Mendez et al., 2002
E. robustus	muscle	0.86*	0.05	2.34	5 ⁹	Mexico (Sinaloa & Baja California Sur)	1999	Stranding	Mendez et al., 2002
E. robustus	kidney	5.7*	1.4 ^j	8.0	4	Mexico (Gulf of California)	1999	Stranding	Ruelas-Inzunza & Paez- Osuna, 2002
E. robustus	liver	1.1*	1.0 ^j	NR	4	Mexico (Gulf of California)	1999	Stranding	Ruelas-Inzunza & Paez- Osuna, 2002
E. robustus	muscle	0.4*	0.2 ^j	NR	4	Mexico (Gulf of California)	1999	Stranding	Ruelas-Inzunza & Paez- Osuna, 2002
E. robustus	brain	0.1	0.01 ^h	NR	6 ^g	Russia (NW Bering Sea)	1994	Subsistence harvest	Tilbury et al., 2002 ⁱ

Cadmium (Cd)	admium (Cd) (continued)												
Species	Tissue	Mean ug/g	Min.	Max.	n	Location	Date Sampled	Event	Reference				
E. robustus	kidney	0.59	0.11 ^h	NR	6 ^g	Russia (NW Bering Sea)	1994	Subsistence harvest	Tilbury et al., 2002 ⁱ				
E. robustus	liver	0.21	0.04 ^h	NR	5 ^g	Russia (NW Bering Sea)	1994	Subsistence harvest	Tilbury et al., 2002 ⁱ				
E. robustus	brain	0.02	0.02	0.02	1	CA, WA & AK	1988-91	Stranding	Varanasi et al., 1994				
E. robustus	kidney	4.1	0.14	6.1	10	CA, WA & AK	1988-91	Stranding	Varanasi et al., 1994				
E. robustus	liver	4.3	0.06	6.2	10	CA, WA & AK	1988-91	Stranding	Varanasi et al., 1994				
G. melas	liver	7.88	2.8	14.3	9	MA	1990-91	Stranding	Mackey et al., 1995				
L. acutus	liver	0.42	0.24	0.86	4	MA	1993	Stranding	Mackey et al., 1995				
S. bredanensis S.	kidney	1.73	0.05	3.94	15	FL (Gulf of Mexico)	1997	Stranding	Mackey et al., 2003				
bredanensis	liver	0.54	0.01	1.02	15	FL (Gulf of Mexico)	1997	Stranding	Mackey et al., 2003				
T. truncatus	liver	0.051	0.009	0.27	34	sc	NR	Stranding	Beck et al., 1997				
T. truncatus	liver	0.06	0.01	0.08	5°	TX & AL (Gulf of Mexico)	1990	Stranding	Kuehl & Haebler, 1995				
T. truncatus	liver	0.11	0.08	0.16	5 ^g	TX & AL (Gulf of Mexico)	1990	Stranding	Kuehl & Haebler, 1995				
T. truncatus	liver	0.43	0.10	1.34	9 ^p	TX & AL (Gulf of Mexico)	1990	Stranding	Kuehl & Haebler, 1995				
T. truncatus	liver	0.31	0.11	0.64	5 ^q	TX & AL (Gulf of Mexico)	1990	Stranding	Kuehl & Haebler, 1995				
T. truncatus	kidney	1.9*	ND	4.2	30 (11 ND)	тх	1991-92	Stranding	Meador et al., 1999 ^{c,d}				
T. truncatus	kidney	4.4*	ND	5.2	13 (5 ND)	FL	1991-92	Stranding	Meador et al., 1999 ^{c,d}				
T. truncatus	liver	0.32*	ND	0.7	14 (8 ND) 11 (10	TX	1991-92	Stranding	Meador et al., 1999 ^{c,d}				
T. truncatus	liver	1.6*	ND	1.6	NĎ)	FL	1991-92	Stranding	Meador et al., 1999 ^{c,d}				
T. truncatus	kidney	1.3*	ND	6.4	21	FL	1990-94	Stranding	Wood & Van Vleet, 1996				
T. truncatus	liver	0.2*	ND	1.7	29	FL	1990-94	Stranding	Wood & Van Vleet, 1996				
T. truncatus	muscle	ND	ND	ND	21	FL	1990-94	Stranding	Wood & Van Vleet, 1996				

Lead (Pb)	ead (Pb)													
Species	Tissue	Mean ug/g	Min.	Max.	n	Location	Date Sampled	Event	Reference					
E. robustus	bone	50* ^k	NR	NR	2 ¹	Mexico (Ojo de Liebre Lagoon)	1999	Stranding	De Luna & Rosales- Hoz, 2004					
E. robustus	bone	20* ^k	NR	NR	3 ^g	Mexico (Ojo de Liebre Lagoon)	1999	Stranding	De Luna & Rosales- Hoz, 2004					
E. robustus	bone	30* ^k	NR	NR	3 ^m	Mexico (Ojo de Liebre Lagoon)	1999	Stranding	De Luna & Rosales- Hoz, 2004					
E. robustus	epidermis	15* ^k	NR	NR	8	Mexico (Ojo de Liebre Lagoon)	1999	Stranding	De Luna & Rosales- Hoz, 2004					
E. robustus	kidney	30* ^k	NR	NR	2 ^l	Mexico (Ojo de Liebre Lagoon)	1999	Stranding	De Luna & Rosales- Hoz, 2004					
E. robustus	muscle	15* ^k	NR	NR	2 ^l	Mexico (Ojo de Liebre Lagoon)	1999	Stranding	De Luna & Rosales- Hoz, 2004					
E. robustus	muscle	22* ^k	NR	NR	3 ^g	Mexico (Ojo de Liebre Lagoon)	1999	Stranding	De Luna & Rosales- Hoz, 2004					
E. robustus	muscle	18* ^k	NR	NR	3 ^m	Mexico (Ojo de Liebre Lagoon)	1999	Stranding	De Luna & Rosales- Hoz, 2004					
E. robustus	blubber	1.06*	0.33	1.78	5 ⁹	Mexico (Sinaloa & Baja California Sur)	1999	Stranding	Mendez et al., 2002					
E. robustus	heart	2.31*	1.28	3.4	7 ^g	Mexico (Sinaloa & Baja California Sur)	1999	Stranding	Mendez et al., 2002					
E. robustus	kidney	2.09*	0.34	6.12	5 ⁹	Mexico (Sinaloa & Baja California Sur)	1999	Stranding	Mendez et al., 2002					
E. robustus	liver	2.06*	0.78	3.62	5 ⁹	Mexico (Sinaloa & Baja California Sur)	1999	Stranding	Mendez et al., 2002					
E. robustus	lung	1.21*	0.36	4.40	7 ⁹	Mexico (Sinaloa & Baja California Sur)	1999	Stranding	Mendez et al., 2002					
E. robustus	muscle	1.11*	0.42	1.8	5 ⁹	Mexico (Sinaloa & Baja California Sur)	1999	Stranding	Mendez et al., 2002					
E. robustus	kidney	0.6*	0.3 ^j	NR	4	Mexico (Gulf of California)	1999	Stranding	Ruelas-Inzunza & Paez-Osuna, 2002					
E. robustus	liver	0.9*	0.8 ^j	0.9	4	Mexico (Gulf of California)	1999	Stranding	Ruelas-Inzunza & Paez-Osuna, 2002					
E. robustus	muscle	0.6*	0.4 ^j	NR	4	Mexico (Gulf of California)	1999	Stranding	Ruelas-Inzunza & Paez-Osuna, 2002					

Lead (Pb) (contin	ued)	•	1	•	-		ī		
Species	Tissue	Mean ug/g	Min.	Max.	n	Location	Date Sampled	Event	Reference
E. robustus	brain	0.014	0.003 ^h	NR	6 ^g	Russia (NW Bering Sea)	1994	Subsistence harvest	Tilbury et al., 2002
E. robustus	kidney	0.028	0.005 ^h	NR	6 ^g	Russia (NW Bering Sea)	1994	Subsistence harvest	Tilbury et al., 2002
E. robustus	liver	0.06	0.013 ^h	NR	5 ⁹	Russia (NW Bering Sea)	1994	Subsistence harvest	Tilbury et al., 2002
E. robustus	brain	0.06	0.06	0.06	1	CA, WA & AK	1988-91	Stranding	Varanasi et al., 1994
E. robustus	kidney	0.053	ND	0.10	10	CA, WA & AK	1988-91	Stranding	Varanasi et al., 1994
E. robustus	liver	0.12	0.02	0.27	10	CA, WA & AK	1988-91	Stranding	Varanasi et al., 1994
T. truncatus	liver	<0.10	NR	NR	34	sc	NR	Stranding	Beck et al., 1997 Kuehl & Haebler,
T. truncatus	liver	0.45	0.08	1.47	5°	TX & AL (Gulf of Mexico)	1990	Stranding	1995 Kuehl & Haebler,
T. truncatus	liver	0.26	0.04	0.88	5 ⁹	TX & AL (Gulf of Mexico)	1990	Stranding	1995
T. truncatus	liver	0.68	0.2	2.12	9 ^p	TX & AL (Gulf of Mexico)	1990	Stranding	Kuehl & Haebler, 1995 Kuehl & Haebler,
T. truncatus	liver	0.48	0.09	1.20	5 ^q 30 (11	TX & AL (Gulf of Mexico)	1990	Stranding	1995
T. truncatus	kidney	0.17*	ND	1.6	ND) 13 (11	TX	1991-92	Stranding	Meador et al., 1999 ^{c,d}
T. truncatus	kidney	0.08*	ND	0.14	ND) 30 (11	FL	1991-92	Stranding	Meador et al., 1999 ^{c,d}
T. truncatus	liver	0.3*	ND	2.6	ND) 13 (10	TX	1991-92	Stranding	Meador et al., 1999 ^{c,d}
T. truncatus	liver	0.09*	ND	0.2	ND)	FL	1991-92	Stranding	Meador et al., 1999 ^{c,d}
M. angustirostris	blood	0.13 ⁿ	0.071 ⁿ	0.21 ⁿ	4°	CA	1994-95	live animal collection	Owen & Flegal, 1998

Tin (Sn)							Data		
Species	Tissue	Mean ug/g	Min.	Max.	n	Location	Date Sampled	Event	Reference
E. robustus	kidney	0.04 ^r	ND	0.05	7	CA, WA & AK	1988-91	Stranding	Varanasi et al., 1994 Varanasi et al.,
E. robustus	liver	0.04 ^r	ND	0.04	7	CA, WA & AK	1988-91	Stranding	1994
K. breviceps	kidney	0.062 ^e	0.059	0.065	2	FL	1989-94	Stranding	Kannan et al., 1997
K. breviceps	liver	0.39 ^e	0.35	0.41	3	FL	1989-94	Stranding	Kannan et al., 1997
K. breviceps	muscle	0.021 ^e	0.016	0.026	2	FL	1989-94	Stranding	Kannan et al., 1997
S. bredanensis	kidney	0.053 ^r	0.01	0.14	15	FL (Gulf of Mexico) FL (Gulf of	1997	Stranding	Mackey et al., 2003
S. bredanensis	liver	5.4 ^r	3.8	7.3	15	Mexico)	1997	Stranding	Mackey et al., 2003
T. truncatus	blubber	0.63 ^e	0.63	0.63	1	FL	1989-94	Stranding	Kannan et al., 1997
T. truncatus	brain	0.11 ^e	0.11	0.11	1	FL	1989-94	Stranding	Kannan et al., 1997
T. truncatus	heart	0.05 ^e	0.05	0.05	1	FL	1989-94	Stranding	Kannan et al., 1997
T. truncatus	kidney	0.20 ^e	0.025	0.67	16	FL	1989-94	Stranding	Kannan et al., 1997
T. truncatus	liver	1.4 ^e	0.11	11.34	17	FL	1989-94	Stranding	Kannan et al., 1997
T. truncatus	melon	0.19 ^e	0.19	0.19	1	FL	1989-94	Stranding	Kannan et al., 1997
T. truncatus	muscle	0.041 ^e	0.013	0.11	11	FL	1989-94	Stranding	Kannan et al., 1997
M. augustirostris	liver	0.08 ^e	0.06	0.099	2 ^f	CA	1991-94	Stranding	Kajiwara et al., 2001
P. vitulina	liver	0.034 ^e	0.002	0.091	6 ^f	CA	1991-97	Stranding	Kajiwara et al., 2001
Z. californianus	liver	0.045 ^e	0.024	0.087	10 ^f	CA	1991-97	Stranding	Kajiwara et al., 2001

Abbreviations: ND, the analyte was not detected above the limit of detection; NR, not reported

^{*}dry weight

^aTotal Hg

^bOrganic (i.e., methyl) Hg

^cMean ratios of dry to wet weight were 0.26 and 0.22 for TX liver and kidney, respectively (n=31), and 0.29 (n=14) and 0.23 (n=13) for FL liver and kidney, respectively.

^dMeans for analytes with data below detection limits (ND) were determined with maximum likelihood method for censored data. Means with no ND values were estimated following the procedure of Gilbert (1987) for lognormally-distributed data.

[°]Sum of butyltins, including mono-, di- and tri-butyltin ¹Data for individual animals and organotins given in cited source.

^gJuveniles

^hStandard error of the mean ⁱFor values below the limit of detection (LOD), one-half the LOD was used to calculate the mean

^jStandard deviation

^kValue extrapolated from graph

Calves

^mAdults (both sexes)

ⁿug/dl ^osucklings (live, for Owen & Flegal, 1998; stranded, for Kuehl & Haebler, 1995)

PAdult males

^qAdult females

Total Sn

Euthanasia Questionnaire Response Summary

Responder	Species	Stranding Type*	Frequency (or #) of Euthanasia in past year	Euthanasia Agent & Route	Induction Agent & Route	Adverse Reactions?	Disposal Methods	Comments
MarMamCenter, CA	Zalophus californianus Mirounga angustirostrus Phoca vitulina	I	96/796	pentobarb IV, IC	tiletamine/zolaz epam IM	No	Renderer	no disposal problems
HBOI, FL	Tursiops truncatus Kogia breviceps Kogia simus	I	4	pentobarb +- phenytoin IC, IP		No	Beach burial Landfill	no disposal problems
Nat'l Aquarium, MD	Phoca vitulina Pagophilus groenlandicus Tursiops truncatus Phocoena phocoena	I	1 in 2003 avg. 1.9/yr (11 yrs)	pentobarb.+ phenytoin	tiletamine/zolaz epam diazepam	Yes - lack of sedation	not indicated	generally not problematic
C. Harms, NCSU	Tursiops truncatus Kogia breviceps Kogia simus Grampus griseus	I	done 3-4	pentobarb +- phenytoin IV, IC	xylazine, acepromazine	Yes - hyperexcitability in G. gri. with xylazine or metomidate	Beach burial (if drugs admin.) disposal at sea (no drugs)	no disposal problems
W. McFee, NOS, SC	Kogia breviceps Kogia simus Ziphius cavirostris	I, P	~60% 1 in past yr.	pentobarb IV, IC		Yes - excitability in K. bre.	Burial	no disposal problems
Mote Mar Lab, FL	Tursiops truncatus Kogia breviceps Kogia simus Globicephala macrorhynchus Lagenodelphis hosei	I, M (Kogia & Glob.)	1-3/yr.	pentobarb. IV	xylazine	No	not indicated	Disposal problematic, did not elaborate
Cape Cod SN, MA	Lagenorhynchus acutus Phocoena phocoena Delphinus delphis Globicephala melas	I, M	179/403 over 5 yr period	pentobarb.+- phenytoin		Yes - hyperexcitability in cetaceans (T. tru., L. acu., D. del., G. mel.)	truck off Cape to landfill tow to sea & sink	Disposal very problematic, no rendering service avail., landfill won't accept, perception that whale remains contain contaminants, high cost
VA Marine Sc. Museum, VA	Phoca vitulina Delphinus delphis Kogia breviceps	I	7 in 2003	pentob. +- phenytoin	xylazine diazepam	Yes, Observed violent death throes in D. delphis w/ or w/o induction agent, and appeared to have violent rx to acepromazine also, slight excitability in Grampus w/ xylazine		Difficulty procuring heavy eqp't.

Euthanasia Questionnaire Response Summary

Responder	Species		Frequency (or #) of Euthanasia		Induction Agent & Route		Disposal Methods	Comments
		71.	in past year	Agent a Noute	Agent & Noute	reactions:	memous	
Litz, NOAA Fisheries SER, Southeast US, PR & Virgin Is	Tursiops truncatus Kogia spp. Steno bredanensis Globicephala spp.	, ,	68/474 from 1995- 2000 (may be more- do not keep these stats.)	pentobarb. IV, IC				Disposal very problematic in mass strandings or with large cetaceans
George, GA DNR	Feresa attenuata Kogia breviceps		5 Kogia breviceps (3 adults/2 calves) 1 Feresa attenuata in 2004	(390mg/mL)	(100mg/mL)	Yes- "Convulsions" prior to death seen with xylazine alone	buried on site landfill	Disposal in remote areas where removal of the carcass isn't possible precluding use of barbituates for euthanasia due to relay toxicosis concerns.

^{*}I = individuals

P = pairs M = mass

APPENDIX K

PRESCOTT GRANT PROGRAM

Prescott Overview FY01-09

				Running Totals:	
Year	Applications	Awards	Amount	Awards	Amount
2001-2002	84	68	\$5,781,494	68	\$5,781,494
2003	53	48	\$4,465,343	116	\$10,246,837
2004	35	31	\$2,663,983	147	\$12,910,820
2005	97	40	\$3,620,154	187	\$16,530,974
2006	74	42	\$3,654,271	229	\$20,185,245
2007	80	41	\$3,689,886.30	270	\$23,875,131
2008	75	39	\$3,504,647.00	309	\$27,379,778
2009	84	2009 fu	nding has not be	en award	ed (to date).

YEAR	STATE	APPLICANT	TITLE	FEDERAL AMOUNT
2002	AK	Alaska Sealife Center	Alaska Sealife Center Rescue and Rehabilitation Program	\$99,993
2002	AK	Aleut Community of St Paul Island	Assessment of northern fur seal entanglement in marine debris on the Pribilof Islands	\$95,945
2002	AK	Seward Association for the Advancement of Marine Science	Improved rehabilitation techniques through monitoring of nutrition and growth rates in free-ranging and rehabilitated harbor seal pups	\$100,000
2002	AK	University of Alaska Anchorage	Cellular and subcellular structure of the adrenal medulla of the Atlantic bottlenose dolphin (Tursiops Ttruncatus) in relation to physiological stress.	\$33,591
2002	AK	University of Alaska Fairbanks	Marine mammal tissue and specimen archives - University of Alaska Museum	\$100,000
2002	AL	Spring Hill College	Enhancement of Data Collection	\$45,785
2002	CA	California Department of Fish and Game	Marine mammal pathology service for the central California coast	\$99,935
2002	CA	Marine Animal Rescue Rehabilitation and Release	Diagnostic and Surgery Center (at the Marine Mammal Care Center at Fort MacArthur)	\$70,000
2002	CA	Marine Mammal Center	Advancement of clinical care of stranded marine mammals at the Marine Mammal Center	\$100,000
2002	CA	Marine Mammal Center	Development of a biomonitoring program to detect novel diseases and changes in prevalence of known diseases in pinnipeds stranded along the central California coast	\$100,000
2002	CA	Northcoast Marine Mammal Center	Obtain operating funds to improve rehabilitation facility and provide more advanced and comprehensive diagnostic abilities.	\$100,000
2002	CA	Regents of the University of California/UCSC Stranding Network	UCSC Long Marine Lab Stranding Network upgrade of Information Management Systems and capabilities to improve or allow access to the National Database.	\$2,500
2002	CA	San Jose State Univ. Foundation	Movements, Dive Behavior and Survival of Post Release CA Sea Lions after Rehabilitation for Domoic Acid Toxicity	\$95,019
2002	CA	San Jose State Univ. Foundation	Gray whale and other large whale stranding investigations: A collaboration of marine mammal stranding participants in central California	\$95,680
2002	CA	Sea World, San Diego	Improved care and monitoring of beached marine mammals in Southern California	\$100,000
2002	СТ	Mystic Aquarium	Marine mammal stranding program support for Mystic Aquarium	\$100,000

YEAR	STATE	APPLICANT	TITLE	FEDERAL AMOUNT
	СТ	Mystic Aquarium/Sea Research	Prognostic indicators for rehabilitation and survival of	\$99,924
2002		Foundation	stranded harp and hooded seals	
	DE	DE Dep't. of Natural Resources and		\$27,000
2002		Environmental Conservation	Renovation of a Seal Holding Facility	<u> </u>
2002	FL	Clearwater Marine Aquarium	Transportation, rehabilitation facilities, and technology for marine mammal stranding events	\$94,175
2002	FL	Dynamac Corporation	Marine mammal rescue and stranding program on Florida's space coast	\$16,732
2002	FL	Florida Fish and Wildlife Conservation Commission	Development of standardized protocols for stranding networks in Florida	\$96,498
2002	FL	Florida Keys Marine Mammal Rescue Team	South Florida cetacean rescue triage and necropsy facility and response enhancement project	\$57,430
2002	FL	Gulf World Inc	To upgrade the quality of Gulf World Marine Park's existing stranding facility, improve response time and capabilities.	\$100,000
2002	FL	Harbor Branch Oceanographic Institution	Marine Mammal Necropsy Facility Ehancement	\$69,811
2002	FL	Hubbs-SeaWorld Research Institute	Life history and stranding patterns of pygmy and dwarf sperm whales (genus Kogia) as critical tools in interpreting health assessment trends in wild populations	\$98,240
2002	FL	Hubbs-SeaWorld Research Institute	Comprehensive stranding enhancement along the central east coast of Florida	\$76,339
2002	FL	Marine Animal Rescue Society	Upgrade MARS from a Short-Term Critical Care Facility to a Long-Term Rehabilitation Center	\$99,579
2002	FL	Mote Marine Laboratory	Mortality Patterns of Cetaceans Stranded on the Central West Coast of Florida	\$100,000
2002	FL	Mote Marine Laboratory	Facility, staff and equipment upgrades for the dolphin and whale hospital	\$100,000
2002	FL	SeaWorld (Orlando)	Enhancement of live stranding response capabilities and necropsy of code 2 animals in Northeast and east-central Florida: SeaWorld Florida equipment upgrades	\$98,946
2002	FL	University of Florida, College of Veterinary Medicine	Marine Mammal Microbiology Diagnostic and Support Laboratory	\$100,000
2002	GA	Georgia Depart. Natural Resources	Implement Marine Mammal Stranding Network in Georgia	\$43,000
2002	HI	Hawaiian Islands Stranding Response Group	Cooperative partnerships in Hawaii which upgrade the capacity of the region's stranding ntework, detect, and dtermine the cause of marine mammal morbidity/mortalities	\$99,830

				FEDERAL
YEAR	STATE	APPLICANT	TITLE	AMOUNT
	HI	Robert C. Braun	Incidence of disease and health evaluation of Hawaiian	\$99,650
2002			Monk Seals (Monachus schauinslandi)in the Main Hawaiian Islands	
2002	MA	Cape Cod Stranding Network	Enhanced mass stranding response on Cape Cod:	\$100,000
	IVIA	Cape God Stranding Network	Success through preparation, protocols and cooperation	φ100,000
2002			proparation, protocolo and cooperation	
	MA	Cape Cod Stranding Network	Health assessment of stranded marine mammals:	\$100,000
			Interpretation and field applications of blood and tissue	
2002			analyses	
	MA	New England Aquarium Corporation	Marine Mammal Stranding Response, Rescue and	\$98,671
			Rehabilitation at the New England Aquarium in Support	
2002			of the National Marine Fisheries Service under the	
2002	MA	New England Aquarium Corporation	Marine Protection Act An Analysis of the Spacial Patterns and Genetic	\$99,996
	IVIA	Thew England Aquantum Corporation	Characteristics of the Harp and Hooded Seals Along the	ψ99,990
2002			United States Eastern Coast	
	MA	Whale Center of New England	A Program to Respond to Stranded Marine Mammals in	\$90,262
		_	Northeastern Massachusetts-Evaluation, Rescue, Data	
2002			Collection, and Public Education	
	MA	Woods Hole Oceanographic Institution	Necropsy enhancement for stranded marine mammals	\$93,897
2002			on Cape Cod	* 1 = 222
2002	MD	Maryland Depart Natural Resources	Marine Mammal Stranding Response in Maryland	\$47,002
	MD	National Aquarium in Baltimore	Enhanced Operations: Hospital pool restoration and satellite tags. Marine animal rescue program of the	\$99,850
2002			National Aquarium in Baltimore	
2002	MD	National Aquarium in Baltimore	Stranded Marine Animal Education and Outreach for	\$98,425
		1,100.000.000.000.000.000.000.000.000.00	professionals and the Public Marine Animal Rescue	¥ = = , = = =
2002			Program of the National Aquarium in Baltimore	
	ME	College of the Atlantic	Enhancement of the marine mammal stranding	\$72,750
			response and rescue program for the Maine coastal	
			region, Rockland (ME) east, by creation of a new	
2002			personnel position, network expansion, equipment	
2002	N/I	College of the Atlantic	upgrades, and acquisitions, and facility improvements	\$62.0E0
	ME	College of the Atlantic	Use of stable isotope analysis to determine individual population and ecosystem health of Gulf of Maine	\$63,850
2002			Balaenopterids	
	ME	Marine Animal Lifeline	Enhancing seal rehabilitation care through improved	\$87,015
			isolation and the implementation of dedicated areas for	. ,
2002			veterinary treatments and necropsy	

YEAR	STATE	APPLICANT	TITLE	FEDERAL AMOUNT
2002	ME	Marine Animal Lifeline	Development and use of a Geographic Information System for analysis of harp, hooded and harbor seal sightings/stranding locations: Adding a spatial dimension to strandings	\$30,400
2002	MS	Institute for Marine Mammal Studies/Marine Life Oceanarium	Enhancement and Refurbishment of a Pre-Existing Stranding Facility and Development of First Response Capability Including Equipment and Training for Marine Mammal Live Response	\$100,000
2002	NC	University of North Carolina, Wilmington	Enhanced evaluation of human interaction with bottlenose dolphins (<i>Tursiops truncatus</i>) in North Carolina and Virginia	\$74,240
2002	NC	University of North Carolina, Wilmington	Enhance tissue collection and health monitoring of stranded of marine mammals in NC	\$100,000
2002	NJ	Marine Mammal Stranding Center	To provide safe water and land transport of marine mammals	\$71,250
2002	NJ	Marine Mammal Stranding Center	Operational expenses to support and enhance marine mammal and sea turtle rehabilitation	\$100,000
2002	NY	Riverhead Foundation for Marine Research and Preservation	Request for operational support to upgrade facilities for the New York State Marine Mammal and Sea Turtle Stranding Program	\$81,190
2002	NY	Riverhead Foundation for Marine Research and Preservation	Characterization of ice seal movements and evaluation of existing treatment protocols employed in the rehabilitation and field assessment through the uses of satellite telemetry and video documentation of stranded pinnipeds	\$59,181
2002	OK	Oklahoma State University	A comprehensive two-year study of the viral, bacterial, mycologic and toxicologic conditions associated with marine mammal strandings in the Gulf coast of the US	\$100,000
2002	OR	Oregon State University	Enhancing the capabilities of the Oregon Marine Mammal Stranding Network	\$100,000
2002	PA	Trustees of the University of Pennsylvania	Toxicological and Pathoanatomic Stranding response and post-mortem evaluation of stranded marine mammals in San Juan Couny Washington	\$75,206
2002	TX	Texas Marine Mammal Stranding Network	Improved recovery and rehabilitation of stranded marine mammals	\$99,936
2002	TX	Texas Marine Mammal Stranding Network	Improved data collection from living and dead marine mammal strandings	\$99,904
2002	VA	Virginia Marine Science Museum	Improving Triage and Treatment of Live Stranded Marine Mammals in Virginia	\$82,850

YEAR	STATE	APPLICANT	TITLE	FEDERAL AMOUNT
2002	VA	Virginia Marine Science Museum	Improving response to and assessments of dead marine mammal stranding in Virginia	\$99,000
2002	WA	Cascadia Research Collective	Trends, spatial distribution, health effects of contaminants in Washington harbor seals from stranded animals	\$98,968
2002	WA	Cascadia Research Collective	Strandings of large whales in Washington state and examination of contaminant accumulation	\$99,461
2002	WA	WA Depart. Fish and Wildlife	Investigation of health parameters and causes of mortality in marine mammals from Washington waters	\$100,000
2002	WA	Whale Museum	Stranding response and post-mortem evaluation of stranded marine mammals in San Juan Couny Washington	\$89,123
2002	WA	Wolf Hollow Wildlife Rehabilitation Center	Enhancement and Support of Marine Mammal Treatment Facility	\$75,053
2002	WA	Wolf Hollow Wildlife Rehabilitation Center	Upgrade of Life Support System for Marine Mammal Holding Pools	\$99,400
2003	AK	University of AK Anchorage	The effects of acute and chronic stress on the Atlantic bottlenose dolphin (Tursiops Truncatus) Adrenal gland.	\$74,619
2003	CA	City of Malibu	Consistency and improvement in marine mammal stranding response for the City of Malibu coastline	\$100,000
2003	CA	Friends of the Seal Lion Marine Mammal Center	Pathology enhancement and database development	\$97,975
2003	CA	Marine Mammal Care Center	Veterinary Fellowship Program at the Marine Mammal Care Center at Fort MacArthur	\$100,000
2003	CA	Marine Mammal Center	Continuation of a biomonitoring program to detect novel diseases and changes in prevalence of know diseases in pinnipeds stranded along the central California coast	\$100,000
2003	CA	Marine Mammal Center	Advancement of clinical care of stranded marine mammals, especially those intoxicated with the algal toxin domoic acid	\$100,000
2003	CA	Natural History Museum of Los Angeles County		\$95,000
2003	CA	Regents of the University of CA	Cancer in stranded CA sea lions: answering questions about the role of contaminants, genetics, and diagnostic of herpes virus infection and early cancers	\$100,000

YEAR	STATE	APPLICANT	TITLE	FEDERAL AMOUNT
2003	CA	Regents of the University of CA	Enhancement of Stranding Response at the University of CA Santa Cruz Long Marine Lab	\$49,703
2003	CA	San Jose State University Foundation	Improving the Response to Marine Mammal Strandings by Moss Landing Marine Laboratories in Central CA	\$99,716
2003	CA	Santa Barbara Museum of Natural History	Enhancement of Facility, Equipment and Supplies to Recover and Archive Dead, Stranded Cetaceans	\$99,989
2003	CA	Sea World, San Diego	Improving response, care and diagnostic for stranded marine mammal in Southern CA	\$100,000
2003	CA	Sea World, San Diego	Enhancement and integration of southern CA stranded marine mammal post-mortem evaluations and materials archives	\$100,000
2003	СТ	Mystic Aquarium	Support for the Marine Mammal Stranding Program at Mystic Aquarium	\$100,000
2003	СТ	Mystic Aquarium	Application and refinement of a prognostic index to evaluate the health, nutritional status, and cause of stranding of stranded harp seals and hooded seals in the Northeastern U.S., with particular emphasis on a disease with epizootic potential	\$99,997
2003	СТ	University of Connecticut	Evaluation of immune functions are potential diagnostic and prognostic tools in stranded marine mammals	\$95,744
2003	DC	Smithsonian Institution	Enhancement and Maintenance of the Smithsonian Institution's Cetacean Distributional Database and Research Collection's (1 Year)	\$97,580
2003	DE	Delaware DNR	Outfitting a necropsy lab to improve acquisition, analysis and storage of levels A, B and C data from stranded marine mammals in coastal Delaware and it's inland waterways	\$100,000
2003	FL	FL Fish & Wildlife Conservation Commission	Facilities of Southwest Florida Cetaceans Rescue and Recovery	\$90,800
2003	FL	Gulf World, Inc.	Request for equipment to help facilities large animals and to make moving of all animals easier, safer and faster and for financial assistance with stranding facility operations	\$45,675
2003	FL	Hubbs-Sea World Research Institute	Enhancing live animal stranding response, necropsy procedures and tissue archiving capabilities along the central and northeast coast of FL	\$96,826

YEAR	STATE	APPLICANT	TITLE	FEDERAL AMOUNT
2003	FL	Marine Animal Rescue Society (MARS)	Improve MARS' impact on live stranding events in South FL, while nurturing existing outreach channels with a better presence	\$99,952
2003	FL	Mote Marine Lab	Facility expansion for the Dolphin and Whale Hospital	\$100,000
2003	FL	University of Florida	Poxvirus Infections in North American Pinnipeds	\$38,181
2003	LA	Audubon Nature Institute, Inc.	Enhancement of data collection from stranded marine mammals by the Louisiana Marine Mammal Rescue Program	\$74,940
2003	MA	Cape Cod Stranding Network, Inc.	Enhanced stranding response and investigation on Cape Cod: assessment, data, collection, sampling, and disposal	\$100,000
2003	MA	New England Aquarium Corporation	Improved field diagnostic and post release monitoring of mass stranded cetaceans	\$99,958
2003	MA	New England Aquarium Corporation	Improving marine mammal stranding response and rehabilitation in Massachusetts, New Hampshire, and Southern Maine	\$100,000
2003	MA	Woods Hole Oceanographic Institution	2003 Necropsy Enhancement for Stranded Marine Mammals	\$99,267
2003	MD	Maryland DNR	Improving Response to and Assessment of Dead Stranded Marine Mammals in Maryland	\$99,997
2003	MD	National Aquarium in Baltimore	Enhanced operations of Marine Animal Stranding Rescue and Rehabilitation through the procurement of medical/rescue equipment and a centralized storage facility.	\$99,030
2003	ME	College of the Atlantic	A medium-range response vessel to enhance the Marine Mammal Stranding Response Program (MMSRP) for Mid-coast/Downeast Maine	\$80,000
2003	ME	Marine Animal Lifeline	Improved veterinary care and marine mammal rehabilitation program support	\$98,401
2003	ME	Marine Animal Lifeline	Enhancing and supporting marine mammal rescue response and stabilization procedures	\$99,734
2003	ME	University of Southern Maine	Establishing a national resource of marine mammal cell lines for toxicological, infectious disease, and other biomedical research	\$100,000
2003	MS	Institute for Marine Mammal Studies, Inc.	Evaluation of trends and possible causes of marine mammal strandings in the Mississippi sound and adjacent waters	\$100,000
2003	NC	University of North Carolina, Wilmington	Enhancing response to and necropsy of stranded large whales in North Carolina and Virginia	\$93,262

YEAR	STATE	APPLICANT	TITLE	FEDERAL AMOUNT
	NC	University of North Carolina, Wilmington	Enhanced tissue collection and health monitoring of	\$94,046
2003			stranded marine mammal's in North Carolina and Virginia	
2003	NJ	Marine Mammal Stranding Center (MMSC)	To ensure and support MMSC staffing requirements	\$100,000
2003	NY	Mount Sinai School of Medicine	Atlas of mysticete anatomy	\$92,181
0000	NY	Riverhead Foundation for Marine Research and Preservation	Facility upgrade to enhance access to veterinary care for marine mammals while collecting valuable	\$99,711
2003	OR	Oregon State University	supplemental data Enhancing the capabilities of the Oregon marine mammal stranding network	\$99,967
2003	SC	South Carolina DNR	Continuation of South Carolina's Marine Mammal Strandings Network	\$86,690
2003	TX	Texas Marine Mammal Stranding Network (TMMSN)	Improved Recovery and Treatment of Live Stranded AnimalsRescue, Rehabilitation and Release	\$99,649
2003	TX	Texas Marine Mammal Stranding Network (TMMSN)	Improved data collection from living and dead marine mammal strandings	\$99,319
2003	VA	Virginia Marine Science Museum	Supporting response to dead marine mammal strandings in Virginia	\$100,000
2003	WA	Washington Department of Fish & Wildlife	Investigations of marine mammals health parameters and causes of mortality in marine mammals from Washington waters	\$72,256
2003	WA	Whale Museum	Stranding response and post-mortem evaluation of stranded marine mammals in San Juan County, Washington	\$95,178
2004	AK	Aleut Community of St Paul Island	Assessment of northern fur seal entanglement in marine debris on the Pribilof Islands.	\$100,000
2004	AK	Seward Association for the Advancement of Marine Science	Rescue and Rehabilitation of Pinnipeds and Cetaceans in AK	\$99,815
2004	AK	University of AK Fairbanks	Morbidity and mortality of marine mammals on the north coast of Alaska Peninsula	\$99,908
2004	AL	Marterra Foundation, Inc.	Enhancement of data collection Phase 2	\$99,924
2004	CA	Marine Mammal Care Center	Enhanced Veterinary Medical Program at the Marine Mammal Care Center at Fort MacArthur	\$100,000
	CA	Northcoast Marine Mammal Center	Enhance diagnostic and treatment abilities, improve facilities for stranded marine mammals; continue employment of facility manager and primary investigating veterinarian to accomplish goals and	\$100,000
2004			objectives	
2004	CA	Regents of the University of CA	Marine Mammal Pathology for the Central CA	\$99,980

YEAR	STATE	APPLICANT	TITLE	FEDERAL AMOUNT
2004	CA	San Jose State University Foundation	Movements, Dive Behavior and Survival of Post Release CA Sea Lions after Rehabilitation for Domoic Acid Toxicity	\$97,322
2004	CA	Santa Barbara Marine Mammal Center	Pinniped Rescue Capture Techniques Training Program	\$32,000
2004	DC	Smithsonian Institution	Enhancement and Maintenance of the Smithsonian Institution's Cetacean Distributional Database and Research Collection's (Year 2)	\$97,467
2004	FL	Dynamac Corporation	Marine Mammal Stranding Program on Florida's Space Coast: Upgrade Rescue and Data Collection	\$43,198
2004	FL	Harbor Branch Oceanographic Institution	Diagnostic Equipment Purchase	\$54,964
2004	FL	Harbor Branch Oceanographic Institution	Stranding Center Pool Enhancement	\$97,763
2004	FL	Hubbs-Sea World Research Institute	Cetacean stranding response and the development of a photographic stranding atlas for network education and training	\$94,720
2004	FL	Marine Animal Rescue Society (MARS)	Improve MARS' impact on live stranding events in South FL, while nurturing existing outreach channels with a better presence (2nd Year Funding)	\$32,602
2004	FL	Mote Marine Laboratory	Enhancement of marine mammal rescue and stranding program for central west FL	\$100,000
2004	HI	Hawaiian Islands Stranding Response Group	Collect consistent level A data throughout the jurisdiction, including remote areas, and collect level B and C data from stranding of dead marine mammals	\$100,000
2004	HI	Hawaiian Islands Stranding Response Group	Collect consistent level A data throughout the jurisdiction, including remote areas, and collect level B and C data from stranding of dead marine mammals (2nd Year Funding)	\$100,000
2004	LA	Audubon Nature Institute, Inc.	Enhancement of data collection from stranded marine mammals by the Louisiana Marine Mammal Rescue Program	\$32,740
2004	MA	Cape Cod Stranding Network, Inc.	The science of stranding response: supporting data collection from live and dead stranded marine mammals on Cape Cod	\$100,000
2004	MA	Whale Center of New England	A project to increase the breadth and efficiency of marine mammal stranding response on Massachusetts' North Shore	\$86,658

YEAR	STATE	APPLICANT	TITLE	FEDERAL AMOUNT
	MD	National Aquarium in Baltimore	Enhanced operations of Marine Animal Stranding	\$71,344
			Rescue and Rehabilitation through the procurement of	
2004			medical/rescue equipment (2nd Year Funding)	
	ME	College of the Atlantic	Enhancement of the Marine Mammal Stranding	\$66,058
			Response Program (MMSRP) for the Mid-	
2004			coast/Downeast Maine	
	NC	North Carolina State University	Improving live marine mammal stranding response in	\$83,195
			North Carolina through rapid diagnostic capability and	
2004			short-term holding capacity	
	NJ	Marine Mammal Stranding Center	To ensure and support MMSC staffing requirements	\$100,000
2004		(MMSC)	(2nd Year Funding)	
	NY	Riverhead Foundation for Marine	Evaluation of current rescue response protocols and	\$100,000
		Research and Preservation	post-rehabilitation monitoring of marine mammals	
			through the enhancement of data collection, satellite	
			and radio tracking, and data on the prevalence of	
2004			morbilli and herpes in pinnipeds in the northwest	
	VA	Virginia Marine Science Museum	Recovery and treatment of Live Stranded Marine	\$100,000
2004			Mammals in Virginia	
	WA		Cetacean stranding response in Washington with	
2004		Cascadia Research Collective	special attention to gray whales and harbor porpoise	\$83,595
	WA	Cascadia Research Collective	Trends, spatial distribution, health effects of	\$96,372
2004			contaminants in Washington pinnipeds	
	WA	Whale Museum	Stranding response and post-mortem evaluation of	\$94,378
			stranded marine mammals in San Juan County,	
2004			Washington (2nd Year Funding)	
	WA	Wolf Hollow Wildlife Rehabilitation	Advancement of Marine Mammal Rehabilitation	\$99,980
		Center	Program, Facilities, Techniques, Training and Research	
2004				
		Seward Association for the	Alaska Region Stranding Network coordination and	
2005	AK	Advancement of Marine Science	development project	\$97,837
			Salvaging beach-dead marine mammals - collaborative	
			effort between UAM, volunteer salvage crews and	
2005	AK	University of Alaska - Fairbanks	NOAA	\$89,718
			Post-release monitoring of rehabilitated marine	
		Hubbs-SeaWorld Research Institution	mammals in southern California through the use of VHF	
2005	CA	(CA)	and UHF (satellite-linked) radio telemetry	\$96,093
	_	Marine Mammal Care Center at Fort	Support and upgrade of the Veterinary Medical Program	
2005	CA	MacArthur	at the Marine Mammal Care Center at Fort MacArthur	\$100,000

VEAD	CTATE	APPLICANT	TITLE	FEDERAL AMOUNT
YEAR	STATE	APPLICANT	Enhancing diagnostic applications for stranded marine	AMOUNT
2005	CA	Pacific Marine Mammal Center	mammals and improving operational capabilities	¢60 566
2005	CA	Facilic Marine Marinial Center	Body burden assessments of total mercury in stranded	\$69,566
			Pacific harbor seals, <i>Phoca vitulina richardii</i> , in central	
2005	CA	San Jose State University Foundation	California	\$98,814
2003	<u> </u>	San Jose State Oniversity i odridation	Equipment and personnel for improving response and	ψ90,014
			care for live stranded marine mammals in southern	
2005	CA	Sea World San Diego	California	\$76,108
2000	<u> </u>	Coa World Carl Blogs	Development of a biomonitoring program to detect novel	Ψ70,100
			diseases and changes in prevalence of known diseases	
			in pinnipeds stranded along the central California coast -	
2005	CA	The Marine Mammal Center	year 3	\$100,000
		The Regents of the University of	Enhancement of stranding response at University of	
2005	CA	California	California Santa Cruz Long Marine Lab	\$37,581
		The Regents of the University of	Marine Mammal Pathology Service for the central	. ,
2005	CA	California	California coast, Part 3	\$99,980
			Support and enhancement for the Marine Mammal	
2005	CT	Mystic Aquarium	Stranding Program at Mystic Aquarium	\$100,000
			Enhancement of Level A, B and C Cetacean Data:	
			Improving data quality and access to the Smithsonian	
2005	DC	Smithsonian Institution	Institution's Cetacean Distributional Database	\$88,685
			Support staffing and operational needs to facilitate	
		Delaware Department of Natural	improved stranding response for marine mammals	
2005	DE	Resources	occurring along the Delaware coast and its waterways	\$100,000
			Marine Mammal Stranding Program on Florida's space	
2005	FL	Dynamac Corporation	coast	\$36,961
		Florida Fish and Wildlife Conservation	Equipping the Northeast Florida Stranding Network for	
2005	FL	Commission - Jacksonville	response to cetacean strandings	\$65,116
		Harbor Branch Oceanographic	Research project on cardiomyopathy of dwarf and	000
2005	FL	Institution	pygmy sperm whales	\$99,706
			An evaluation of demographic and health related factors	
0005	- '	High a Con Montal Decree of Lord's 4	of the Indian River Lagoon dolphin population following	#70 540
2005	FL	Hubbs-Sea World Research Institute	an Unusual Mortality Event	\$76,540
			Improve MARS' impact on live stranding events in South	
2005	Г	Marine Animal Rescue Society	Florida, while nurturing existing outreach channels with	\$00.006
2005	FL	Ivianne Animai Rescue Society	a better presence Support for operation with the increased capacity of the	\$99,996
2005	FL	Mote Marine Laboratory	Dolphin and Whale Hospital	\$ 8/1 160
2005	ΓL	INIOLE MATTHE LADUTATORY	Doiphin and whale nospital	\$84,169

YEAR	STATE	APPLICANT	TITLE	FEDERAL AMOUNT
ILAN	OIAIL	7tt i Lio/titi	Enhancement of the marine mammal stranding program	7111100111
			and post-release monitoring of rehabilitated cetaceans	
2005	FL	Mote Marine Laboratory	for central west Florida	\$100,000
1	· -		Hawaiian monk seal health trend surveillance and	ψ.σο,σοσ
2005	HI	Robert C. Braun, D.V.M.	captive care response	\$100,000
		· ·	Enhancement and maintenance of data collection from	
			stranded marine mammals by the Louisiana Marine	
2005	LA	Audubon Nature Institute, Inc.	Mammal Rescue Program: Phase 2	\$99,900
			Pursuing excellence in marine mammal stranding	· ,
			response: support for basic operational needs and	
2005	MA	Cape Cod Stranding Network	innovative solutions to stranding challenges	\$100,000
			Strengthening marine mammal stranding response and	,
2005	MA	New England Aquarium	rehabilitation at the New England Aquarium	\$88,246
2005	MA	The Whale Center of New England	Marine mammal stranding response on Massachusetts' north shore: Continuation and expansion of data collection and assistance to stranded animals	\$73,377
			Development of necropsy, anatomy, and pathology	+ -,-
2005	MA	Woods Hole Oceanographic Institution	training materials from stranded marine mammals	\$99,969
		Maryland Department of Natural	Enhancing the quality and quantity of data collection	· ,
2005	MD	Resources	from dead stranded marine mammals in Maryland	\$88,387
			Maintenance and enhancement of the Marine Mammal	
			Stranding Response Program (MMSRP) for the	
2005	ME	College of the Atlantic	midcoast/downeast region of Maine, 2005-2006	\$77,388
			The enhancement of pinniped rehabilitation at Marine	
2005	ME	University of New England	Animal Rehabilitation Center	\$85,615
			Establishing a national resource of marine mammal cell	
			lines for toxicological, infectious disease, and other	
2005	ME	University of Southern Maine	biomedical research	\$100,000
			Evaluation of trends and possible causes of Atlantic	
			bottlenose dolphin (<i>Tursiops truncatus</i>) strandings in	
			the Mississippi Sound and adjacent waters (continuation	
2005	MS	Institute for Marine Mammal Studies	study)	\$100,000
			Enhanced tissue collection and health monitoring of	
		University of North Carolina -	stranded marine mammals in North Carolina and	
2005	NC	Wilmington	Virginia	\$98,587
2005	NJ	Marine Mammal Stranding Center	To enhance and support basic needs for volunteer training and response, treatment and data collection of live and dead stranded marine mammals in New Jersey	\$100,000

YEAR	STATE	APPLICANT	TITLE	FEDERAL AMOUNT
			Facility upgrade to enhance operational support and	
		The Riverhead Foundation for Marine	response to live marine mammal strandings while	
2005	NY	Research	collecting valuable supplemental data	\$100,000
			Enhancing the capabilities of the Oregon Marine	\$99,201
2005	OR	Oregon State University	Sity Mammal Stranding Network Implementation of an archival system for cetacean	
			· ·	
			tissue and anatomical specimens collected during 10	
2005	OR Portland State University years of stranding network activity Texas Marine Mammal Stranding Response, treatment and data collection from living		\$76,462	
		Texas Marine Mammal Stranding Response, treatment and data collection from living and		
2005	TX	Network dead stranded marine mammals		\$99,905
			Enhancing response to live marine mammal strandings	
2005	VA	Virginia Aquarium Foundation	in Virginia	\$100,000
		Washington Department of Fish and	Investigations of marine mammal health parameters	
2005	WA	Wildlife and causes of mortality in Washington state		\$94,655
		Wolf Hollow Wildlife Rehabilitation	Advancement of marine mammal rehabilitation	
2005	WA	Center	program, operations, facilities, training and research	\$88,068
			Assessment of northern fur seal (Callorhinus ursinus)	· ,
2006	AK	Aleut Community of St. Paul Island	entanglement in marine debris on the Pribilof Islands	99,083
2000	7111	7 trout Community of Ct. 1 dai lolaria	Improvements to marine mammal data and specimen	55,000
2006	AK	University of Alaska Fairbanks	_ ·	
2000	AIX	Onversity of Alaska Fairbanks	Morbidity and mortality of marine mammals on the north	100,000
2006	AK	University of Alaska Fairbanks	coast of the Alaska Peninsula	100,000
2000	AIN	Offiversity of Alaska Failbaliks	Advancement of marine mammal stranding response	100,000
2006	CA	City of Malibu	for the city of Malibu coastline	87,698
2000	UA .	Marine Mammal Care Center at Fort	Staffing resources upgrade at the Marine Mammal Care	07,090
2006	CA	MacArthur	Center at Fort MacArthur	92 200
2006	CA	MacArthur		83,200
2000	C A	North coast Marina Maronal Cantar	Enhance response, rescue and rehabilitation on	400 000
2006	CA	Northcoast Marine Mammal Center	Northern California's remote coastline	100,000
2006	CA	Pacific Marine Mammal Center	Enclosure renovation and pool construction project	58,539
0000	0.4	Decrete of the Helicanity of Oelifereite	Marine Mammmal Pathology Service for the Central	00.040
2006	CA	Regents of the University of California	California Coast, Part 4	99,946
			Enhancement of Stranding Response at University of	40.000
2006	CA	Regents of the University of California	California Santa Cruz Long Marine Lab	48,389
	. .	Santa Barbara Museum of Natural	Support for and enhancement of data collection from	
2006	CA	History	Dead-Stranded cetaceans	63,756
	_		Personnel for improving stranded animal response in	
2006	CA	Sea World San Diego	Southern California	100,000
			Development of diagnostic assays to detect lungworm	
			(Otostrongylus circumlitus) infection in stranded	
2006	CA	The Marine Mammal Center	northern elephant and Pacific harbor seals	99,550

YEAR	STATE	APPLICANT	TITLE	FEDERAL AMOUNT
		Sea Research Foundation, Inc. (Mystic	Support and Enhancement for the Marine Mammal	
2006	СТ	Aquarium)	Stranding Program at Mystic Aquarium	99,310
			Evaluation of immune functions as potential diagnostic	
			and prognostic tools in stranded marine mammal, a	
2006	СТ	University of Connecticut	regional approach.	100,000
			Stranding and Necropsy Training For Increasing Quality	
		Florida Fish and Wildlife Conservation	Cetacean Stranding Network	
2006	FL	Commission		
			Enhancing live animal stranding response, assessing	
			cetacean health trends, and evaluating neonatal	
			mortality trends of the bottlenose dolphin (Tursiops	
2006	FL	Hubbs-SeaWorld Research Institute	truncatus) along the east coast of Florida	99,479
			Validation of historic marine mammal stranding data	
2006	FL	Hubbs-SeaWorld Research Institute	from the southeastern United States	64,474
			Improve MARS' mass stranding response capability	
			(immediate triage and necropsy support) and post-	
			rehabilitation monitoring preparedness for the SEUS	
2006	FL	Marine Animal Rescue Society (MARS)	stranding region	64,296
			Investigating brevetoxin-induced mortality in bottlenose	
2006	FL	Mote Marine Laboratory	dolphins stranded in central west Florida	100,000
			An Analysis of Kogia Stranding Data Collected by the	
2006	FL	Nova Southeastern University	Southeast Region Marine Mammal Stranding Network	29,177
2006	FL	University of Florida	Clinical Pathology and Histopathologic Processing and Analysis of Cetaceans in Northern and Central Florida	99,955
2006	GA	GA Dept. of Natural Resources	Enhance Georgia Marine Mammal Stranding Network	55,848
			The Next Step: Operational Support to Enhance	
			Stranding Response Capabilities and Promote Data	
2006	MA	Cape Cod Stranding Network	Analysis and Publication	100,000
			Advancement of Clinical Care, Data Collection, and	
			Pathology Training for Marine Mammal Stranding	
2006	MA	New England Aquarium Corporation	Response	99,954
			Marine mammal stranding response on Massachusetts' North Shore: Timely assistance for living animals and	
2006	MA	The Whale Center of New England	comprehensive regional data collection	85,062
			2006 Necropsy of Fresh and Human-Impacted Marine	
		l	Mammal Strandings in SE Massachusetts and Cape	
2006	MA	Woods Hole Oceanographic Institution	Cod	98,714

YEAR	STATE	APPLICANT	TITLE	FEDERAL AMOUNT
	145	Netherland Assert on the Bultimore	2006 National Aquarium in Baltimore, Marine Animal	40.000
2006	MD	National Aquarium in Baltimore	Rescue Program Operations	46,800
			Maintenance and Enhancement of the Marine Mammal	
		O II AII II	Stranding Response Program (MMSRP) for the Mid-	00.000
2006	ME	Veterinary care staffing and rehabilitation supply		82,890
			Veterinary care staffing and rehabilitation supply expense support for the marine mammal rehabilitation	
2000	NAC	Marina Animal Lifelina	1	100.000
2006	ME Marine Animal Lifeline program The Enhancement of Cetacean Response, Treatment		100,000	
0000	N 4 🗁	University of New England		00.500
2006	ME	University of New England	and Data Collection in Southern Maine	93,596
2006	ME	University of New England	Composting as a Disposal Option	60,025
			Improving live marine mammal stranding response in	
0000	NO	North Compline Otata Hairmaite	North Carolina through a rapid diagnostic capability and	50.000
2006	NC	North Carolina State University	short-term holding capacity	56,930
	NO	Had a self or (New Mr. O a self or a William or a self	Enhancing response to and necropsy of large whales in	
2006	NC	University of North Carolina Wilmington	North Carolina, Virginia and South Carolina	92,830
			Enhanced tissue collection and health monitoring of	
			stranded marine mammals in North Carolina and	
2006	NC	University of North Carolina Wilmington		99,986
			To enhance and support Marine Mammal Stranding	
2006	NJ	Marine Mammal Stranding Center	Center staffing requirements	100,000
		Riverhead Foundation for Marine	Facility Upgrade to Enhance Operational Support and	
2006	NY	Research and Preservation	Response to Marine Mammal Strandings	100,000
			Enhancing the capabilities of the Oregon Marine	
2006	OR	Oregon State University	Mammal Stranding Network	99,931
		Texas Marine Mammal Stranding	Response, treatment and data collection from living and	
2006	TX	Network	dead stranded marine mammals	99,998
		Virginia Aquarium and Marine Science	Continuing Investigation of Dead Marine Mammal	
2006	VA	Center Foundation	Strandings in Virginia	100,000
			Stranding response and post-mortem examination of	
			stranded marine mammals in Central Puget Sound,	
2006	WA	Orca Network	Washington	99,772
		Washington Department of Fish and	Response to stranded marine mammals and	
2006	WA	Wildlife	investigating causes of mortality in Washington waters	99,532
			Care of Live Stranded Harbor Seals in the Northwest	
		Wolf Hollow Wildlife Rehabilitation	Region: Treatment, Data Management, Research, and	
2006	WA	Center	Training	85,638

YEAR	STATE	APPLICANT	TITLE	FEDERAL AMOUNT
2007	AK	Alaska Department of Fish and Game	Reduce Entanglements of Live Stranded Steller Sea Lions in Alaska	54,000
2007	AK	Seward Association for the Advancement of Marine Science	he Advancement of Marine Basic operations and medical care of rehabilitation patients	
2007	AK	Seward Association for the Advancement of Marine Alaska Region Stranding Network Development and Training Science		40,000
2007	AK	University of Alaska Fairbanks	Improvements to marine mammal data and specimen archives at UAM.	100,000
2007	AK	Alaska Whale Foundation	Improving Alaska Whale Foundation's disentanglement preparedness in Southeast Alaska	39,540
2007	CA	Northcoast Marine Mammal Center	Enhance response, rehabilitation and data collection of stranded marine mammals on Northern California's remote coastline	94,780
2007	CA	The Marine Mammal Center	Stranded harbor seals as indicators of pathogen prevelance in harbor seals of San Francisco, a heavily urbanized environment	
2007	CA	The Marine Mammal Center	Understanding the cyclic dynamics of leptospirosis in California sea lions (Zalophus californianus)	99,428
2007	CA	The Regents of the University of California	Continued Prescott Program Enhancement of Stranding Response at University of California Santa Cruz Long Marine Lab	90,906
2007	CA	The Regents of the University of California	Marine Mammal Pathology Service for the Central California Coast, Part 5	97,883
2007	CA	San Jose State University Foundation	Enhancing the Response to Marine Mammal Strandings by Moss Landing Marine Laboratories in Central California	99,838
2007	CA	Santa Barbara Museum of Natural History	Enhancement of Cetacean Bio-Monitoring in Central and Southern California	75,984.90
2007	CA	Marine Mammal Care Center at Fort MacArthur	Improving operational capabilities at the Marine Mammal Care Center at Fort MacArthur	96,100
2007	CA	Friends of the Sea Lion, Inc. dba Pacific Marine Mammal Center	Diagnostic and Treatment Enhancements for Stranded Marine Mammals	99,644
2007	CA	Biomimetica	Establishing Auditory Evoked Potential Measurement Capabilities for Stranding Response Teams	51,978.90

YEAR	STATE	APPLICANT	TITLE	FEDERAL AMOUNT
2007	СТ	Mystic Aquarium	Support and Enhancement for the Marine Mammal Stranding Program at Mystic Aquarium	100,000
2007	DE	DNREC - Delaware Division of Fish and Wildlife	Support staffing and operational needs for comprehensive stranding response and health assessments for marine mammals stranding in Delaware	99,680
2007			99,581	
2007	FL	Hubbs-SeaWorld Research Institute	Age, growth, reproduction and feeding ecology of roughtoothed dolphins from single and mass strandings in Florida, with a compilation of voucher materials deposited in various institutions	91,421
2007	FL	Florida Fish and Wildlife Conservation Commission	Cetacean Stranding Response and Training in Lee and Collier Counties, Florida	40,086
2007	FL	Mote Marine Laboratory, Inc.	Support for Operation of the Dolphin and Whale Hospital	100,000
2007	HI	Attractions Hawaii , dba Sea Life Park by Dolphin Discovery	Development of live cetacean stranding response teams on the main Hawaiian Islands and a long-term cetacean rehabilitation facility on Oahu, Hawaii	100,000
2007	HI	Hawaii Pacific University	Continuing To Enhance Cetacean Necropsy Capabilities in the Main Hawaiian Islands	100,000
2007	MA	Cape Cod Stranding Network, Inc.	Maintaining Readiness: Operational Support for Single and Mass Stranding Response and Training on Cape Cod and Southeastern Massachusetts	100,000
2007	MA	New England Aquarium Corporation	Enhancement of Marine Mammal Response, Rehabilitation and Data Collection with a Focus on Mass Stranding Events	99,906
2007	MD	Maryland Department of Natural Resources	Continuation of Enhanced Level B and C Data Collection from Dead Stranded Marine Mammals in Maryland	65,435
2007	ME	College of the Atlantic	Maintenance and enhancement of the Marine Mammal Stranding Response Program (MMSRP) for the Mid-coast/ Downeast region of Maine, 2007-2008	97,800
2007	ME	Maine Department of Marine Resources	Support basic needs of organizations for response, treatment, and data collection from living and dead stranded marine mammals.	100,000

YEAR	STATE	APPLICANT	TITLE	FEDERAL AMOUNT
2007	ME	University of New England	Marine Animal Rehabilitation Center Diagnostic Enhancement, Disease Surveillance, and Operational Support	99,559
2007	MP	Northern Marianas College	Building the capacity of US Insular areas for Marine Mammal Stranding Response	80,000
2007	NC	University of North Carolina Wilmington	Enhanced tissue collection and health monitoring of stranded marine mammals in North Caorlina and Virginia	98,240
2007	NJ	Marine Mammal Stranding Center	To enhance and support Marine Mammal Stranding Center staffing and veterinary requirements	100,000
2007	NY	Riverhead Foundation for Marine Research and Preservation	Program Support to Enhance Operations for Response, Treatment and Data Collection from Living and Dead Stranded Marine Mammals	100,000
2007	OR	Oregon State University	Enhancing the Capabilities of the Oregon Marine Mammal Stranding Network	98,502
2007	OR	Portland State University	Diagnostic Assessment of Health and Investigation of Potential Relationship of Diet and Exposure to Biotoxins in Stranded Marine Mammals in Oregon	98,393
2007	PR	Puerto Rico Department of Natural and Environmental Resources	Puerto Rico Marine Mammal Rescue Network	100,000
2007	TX	Texas Marine Mammal Stranding Network	Response, treatment and data collection from living and dead marine mammals stranded along the Texas coast	100,000
2007	VA	Virginia Aquarium & Marine Science Center Foundation, Inc.	Response, rehabilitation & examination of stranded marine mammals in Virginia	99,990
2007	WA	Cascadia Research Collective	Stranding response in southern Puget Sound and central outer coast Washington 2007-2009 including large whale stranding response for all Washington	99,832.50
2007	WA	Washington Department of Fish and Wildlife	Enhanced response to stranded marine mammals and investigating causes of mortality in Washington waters.	100,000
2007	WA	Wolf Hollow Wildlife Rehabilitation Center	Care of Live Stranded Harbor Seals in the Northwest Region: Treatment, Data Collection and Compilation, and Training	85,783
2008	AK	Seward Association for the Advancement of Marine Science	Basic Operations and Medical Care of Rehabilitation Patients	\$99,994
2008	AK	Seward Association for the Advancement of Marine Science	Alaska Region Stranding Network Annual Meetings and Training	\$99,997

YEAR	STATE	APPLICANT	TITLE	FEDERAL AMOUNT
2008	CA	Northcoast Marine Mammal Center	Enhanced Stranding Response and Rehabilitation on the Lost Coast: Support for Basic Operational Needs and Development of Written Protocols and Manuals	\$94,136
2008	CA	California Academy of Sciences	Improving marine mammal data collection facilities and specimen archives at the California Academy of Sciences	\$100,000
2008	CA Regents of the University of California, Davis Monitoring post-release movement and survival of rehabilitated harbor seal pups		\$97,398	
2008			\$99,106	
2008	CA	San Jose State University Foundation	A vessel for whale disentanglement in central california	\$20,000
2008	CA	Santa Barbara Museum of Natural History	Enhancement of Cetacean Bio-Monitoring in Central and Southern California	\$77,297
2008	CA	City of Malibu	Marine Mammal Stranding Response and Data Collection for the City of Malibu	\$74,740
2008	CA	Marine Mammal Care Center at Fort MacArthur	Facility expansion and Upgrade at the Marine Mammal Care Center at Fort MacArthur	\$93,155
2008	СТ	Sea Research Foundation, Inc.	Support and Enhancement for the Marine Mammal Stranding Program at Mystic Aquarium	
2008	FL	Florida Atlantic University Foundation (Harbor Branch Oceanographic Institution)	Furthern Investigations of the Etiopahogenesis of Kogia spp. Cardiomyopathy	\$99,997
2008	FL	Hubbs-SeaWorld Research Institute	Enhancing public and network outreach and education in the SEUS stranding network and support for marine mammal stranding response along the east coast of Florida	\$99,966
2008	FL	Marine Animal Rescue Society	Enhance MARS' stranding support, facility capacity and outreach within the network through continual improvements of proven methods	\$100,000
2008	FL	Mote Marine Laboratory	Monitoring natural and human-related mortality of cetaceans along the central West coast of Florida and post-release tracking of rehabilitated animals	\$100,000
2008	FL	Mote Marine Laboratory	Facility and Equipment Enhancement at the Dolphin and Whale Hospital	\$100,000
2008	GA	GA Department of Natural Resources	Enhancing the Georgia Marine Mammal Stranding Network Through Improved Academic Collaboration	\$34,877

YEAR	STATE	APPLICANT	TITLE	FEDERAL AMOUNT
2008	HI	Hawaii Pacific University	Continuing to Build Capacity for Cetacean Necropsies in the Main Hawaiian Islands and the Greater Pacific	\$100,000
2008	LA	Audubon Nature Institute, Inc.	Louisania Marine Mammal Rescue Program: continued program operations and response for live and dead strandings while increasing Level A, B, and C data collection and samples for analysis	\$95,400
2008	MA	New England Aquarium	Expanding Our Understanding of Marine Mammal Strandings through Enhanced Proficiency of Staff and Volunteers, Increased Sample Collection and Analysis, and More Efficient Manipulation of Data	\$99,676
2008	MA	Woods Hole Oceanographic Institution	2008- Examination of Offshore Large Whale Mortalities	\$99,918
2008	MD	National Aquarium in Baltimore	2008 Support and Enhancement of the National Aquarium in Baltimore's Marine Animal Rescue Program	\$76,813
2008	MD	Maryland Department of Natural Resources	Enhanced Tissue and Data Collection from Dead Stranded Marine Mammals in Maryland	\$57,390
2008	ME	College of the Atlantic	Maintenance and Enhancement of the Marine Mammal Stranding Program (MMSRP) for the Mid-Coast/Downeast Region of Maine, 2008-2009	\$92,308
2008	ME	University of New England	Broadening Observations Through Technology, Continuation of Infectious Disease Monitoring, and Operational Support for the Marine Animal Rehabilitation Center at the University of New England	\$99,225
2008	ME	Maine Department of Marine Resources	Prescott Funds for the Maine Department of Marine Resources Marine Mammal Response	\$100,000
2008	MS	Institute for Marine Mammal Studies, Inc	Enhancement of marine mammal stranding response, data collection, and tissue analysis in the Mississippi Sound and the adjacent waters of the North-Central Gulf of Mexico	\$100,000
2008	NC	University of North Carolina, Wilmington	Enhanced tissue collection and health monitoring of stranded marine mammals in North Carolina and Virginia	\$99,974
2008	NJ	Marine Mammal Stranding Center	Support and Enhancement for the Marine Mammal Stranding Program at MMSC	\$100,000
2008	NY	Riverhead Foundation for Marine Research and Preservation	Operational Support to Enhance Resources for Response, Treatment, and Date Collection from Living and Dead Stranded Marine Mammals Recovered in New York State	\$100,000

YEAR	STATE	APPLICANT	TITLE	FEDERAL AMOUNT
2008	OR	Portland State University	Enhancement of Diagnostic Capabilities and Extension of Geographic Coverage for the Northern Oregon/Southern Washington Marine Mammal Stranding Program (NOSWSP)	\$100,000
2008	OR	Oregon State University	Enhancing the Capabilities of the Oregon Marine Mammal Stranding Network	\$99,627
2008	TX	Texas State Marine Mammal Stranding Network	Response, Treatment, and Data Collection from Living and Dead Marine Mammals Stranded Along the Texas Coast	\$100,000
2008	VA	Virginia Aquarium	Processing archived samples from stranded Tursiops in VA	\$99,865
2008	VA	Virginia Aquarium	Supporting Expert Response to Stranded Marine Mammals in Virginia	\$100,000
2008	WA	Makah Tribe	Investigations of Marine Mammal Strandings on the Makah Indian Reservation	\$29,288
2008	WA	The Whale Museum	Response and postmortem evaluation of marine mammals stranded in San Juan County, Washington	\$94,881
2008	WA	Orca Network	Enhanced stranding response, post-mortem examination, and diagnostics of stranded marine mammals in Central Puget Sound, Washington.	\$94,750
2008	WA	Cascadia Research Collective	Enhanced Reponse to Stranded Marine Mammals in Washington Including Searches of Outer Coast Beaches and Smith Island to Examine Underreporting of Stranding Rates and Follow Up of Unusual Mortalities	\$99,903

APPENDIX L

MARINE MAMMAL OIL SPILL RESPONSE GUIDELINES

Marine Mammal Oil Spill Response Guidelines



U.S. Department of Commerce National Oceanic and Atmospheric Administration National Marine Fisheries Service Office of Protected Resources Marine Mammal Health and Stranding Response Program



MARINE MAMMAL HEALTH AND STRANDING RESPONSE PROGRAM

Marine Mammal Oil Spill Response Guidelines

Shawn Johnson, Michael Ziccardi

Wildlife Health Center, School of Veterinary Medicine, University of California, One Shields Ave., Davis, CA 95616

U.S. DEPARTMENT OF COMMERCE
Carlos M. Gutierrez, Secretary
NATIONAL OCEANIC AND ATMOSPHERIC ADMINISTRATION
Conrad C. Lautenbacher, Jr., Administrator
NATIONAL MARINE FISHERIES SERVICE
William T. Hogarth, Assistant Administrator for Fisheries

NOTICE

The National Marine Fisheries Service (NMFS) does not approve, recommend or endorse any proprietary product or material mentioned in this publication. No reference shall be made to NMFS, or to this publication furnished by NMFS, in any advertising or sales promotion which would indicate or imply that NMFS approves, recommends or endorses any proprietary product or proprietary material herein or which has as its purpose any intent to cause directly or indirectly the advertised product to be used or purchased because of NMFS publication.

Correct citation of this report is:

Johnson, S., and M. Ziccardi. 2006. Marine Mammal Oil Spill Response Guidelines. NOAA Technical Memorandum..

Acknowledgements

Development and publication of the *Marine Mammal Oil Spill Guidelines* was made possible with the financial support from NOAA Fisheries, National Marine Mammal Health and Stranding Response Program and the combined effort of many different interested and willing parties and organizations. The bulk of these procedures are based on protocols developed by participant organizations within California's Oiled Wildlife Care Network (OWCN) from years of marine mammal rehabilitation and oil spill response experience. These guidelines could not have been written without the previous contribution to the field of marine mammal oil spill response by Pamela Yochem (Hubbs-SeaWorld Research Institute, San Diego, CA) and Marty Haulena (The Marine Mammal Center, Sausalito, CA). Additions and modifications to this document should be made regularly as advances in oil spill response techniques are made. Any suggestions for additional material or comments on methods included in this document are welcome.

Many individuals and organizations helped make this publication possible through the generous contributions of their time and effort and we offer our sincere thanks to everyone involved.

Table of Contents

Introduc	tion	1
Organizational Structure Stranding Network and Facility Requirements Data Collection Safety and Human Health Wildlife Recovery and Transportation Intake Procedures Animal Washing and Continued Care Disposition		4
		8
		11
		13
		16
		20
		24
		28
Records		32
Reference	res	33
Appendi		37
Appendi	CES	31
1.	Search Effort Log	
2.	LIVE Marine Mammal Data Log Form	
2b.	LIVE Marine Mammal Data Log Form, page 2	
3.	DEAD Marine Mammal Data Log Form	
3b.	DEAD Marine Mammal Data Log Form, page	2
4.	Oiled Marine Mammal Intake Form	
5.	Oiled Marine Mammal Daily Progress Form	
6.	Oiled Marine Mammal Evidence Collection Pro	tocol
7.	Petroleum Hydrocarbon Tissue Sampling Proto	col
8.	Oil Spill Response Laboratories and Supplies	
9.	Oiled Marine Mammal Necropsy Form	
10.	Chain of Custody Form	
10b	·	

Internet Resources

NOAA Fisheries, Marine Mammal Health and Stranding Response Program http://www.nmfs.noaa.gov/pr/health/

NOAA, Damage Assessment and Restoration Program (DARP): http://www.darp.noaa.gov/

U.S. Coast Guard Oil Spill Response: http://www.uscg.mil/hq/g-m/nmc/response/index.htm

U.S. Coast Guard Area Contingency Plans: http://www.uscg.mil/vrp/acp/acp.shtml

U.S. National Response Team: http://www.nrt.org/

Wildlife Health Center, UC Davis: http://www.vetmed.ucdavis.edu/whc/

Oiled Wildlife Care Network: http://www.vetmed.ucdavis.edu/owcn/

Introduction

Marine Mammals and Oil: A Brief Overview

In comparison to marine birds, marine mammals are infrequently affected by oil spill incidents. The number of individuals and species affected, as well as the degree of pathological impact of such exposure, will depend on many variables, such as the location and size of the spill, the characteristics of the oil, weather and water conditions, types of habitats affected, the time of year the spill occurs, as well as the behavior and physiology of the marine mammal. Information on the effects of oil on marine mammals is sparse, and is mostly a result of the *Exon Valdez* oil spill in Alaska in 1989 and a limited number of exposure experiments on a narrow range of species exposed to relatively low doses of oil (Geraci and St. Aubin, 1990).

The sensitivity of marine mammals to spilled oil is highly variable and appears to be most directly related to the relative importance of fur and blubber to thermoregulation. In those species with relatively sparse fat stores, direct contact with oil impairs the thermal insulative value of fur thus resulting in hypothermia. External exposure can also result in dermal injury and conjunctivitis. Internal exposure of oil by ingestion (either by direct ingestion or indirect through food and water sources) can result in gastrointestinal ulcers and liver and kidney damage. Inhalation of volatile hydrocarbons can result in central nervous system and pulmonary damage and behavioral abnormalities. Depending upon the extent of external exposure, the toxicity of the petroleum product, the volume ingested or inhaled, the presenting clinical signs, and the species affected, some marine mammals exposed to oil may not need rehabilitation. Oil spill responders must consider that such procedures involving capturing, holding, treating, and releasing the wild animals places stress on the animal, and the consequences of capture and captivity may be a greater risk to its well being than contacting oil. Exceptions may include abandoned or moribund young pups of any species and species that rely on fur for thermal insulation. These animals will most likely require rehabilitation when oiled due to the physical and toxicological effects of petroleum exposure.

Pathological Effects of Petroleum Exposure

Documented clinical and histopathological effects of oil in pinnipeds and sea otters include ambulatory restrictions, thermoregulatory imbalance, central nervous system depression, interstitial pulmonary emphysema, aspiration pneumonia, anemia, conjunctivitis and corneal edema, gastrointestinal irritation, and hepatic and renal tubular necrosis/lipiosis, and adrenal gland dysfunction (Davis and Anderson, 1976; Geraci and Smith, 1976; Engelhardt et al., 1977; Engelhardt, 1985; Geraci and St. Aubin, 1988; Geraci and Williams, 1990; St. Aubin, 1990; Lipscomb et al., 1993). Small laboratory studies on the effects of oil have been conducted on ringed and harp seals (Smith and Geraci, 1975; Geraci and Smith, 1976); however most studies have been unable to correlate the degree of oiling with the type of effect and many of these lesions may be related to captivity stress or other underlying factors. Changes in acute phase proteins and cytokines (e.g. elevated IL-6, haptoglobin and creatine kinase) have been correlated with probable petroleum exposure in river otters (Duffy et al., 1993; Duffy et al., 1994). Oiled sea otters displayed evidence of hepatic and renal dysfunction as well as anemia in their blood parameters (Williams et al., 1995).

Heavy oiling did not appear to interfere with seal locomotion during the Exxon Valdez oil spill (Lowry et al., 1994), but in previous spills seal pups encased in oil have drowned due to their inability to swim (Davis and Anderson, 1976). During Exxon Valdez, harbor seals were observed exhibiting abnormally tame or lethargic behavior. These observations are most likely explained by midbrain nerve damage found in oiled harbor seals and Steller sea lions (Spraker et al., 1994). In addition to the acute mortalities associated with the loss of thermoregulation and buoyancy, many physiological and behavioral problems have been attributed to internal exposure to petroleum and polycyclic aromatic hydrocarbon (PAH) compounds in sea otters. However, many of these conditions have been difficult to differentiate from lesions attributed to, or compounded by, shock and chronic stress associated with capture and the rehabilitation process (Williams and Davis, 1995). It has become clear that animals captured during oil spill responses undergo additional stressors that may or may not be offset by the medical care they receive.

Background

The purpose of the Marine Mammal Oil Spill Response Guidelines (Guidelines) is to provide a foundation for coordination and communication between the National Marine Mammal Health and Stranding Response Program participants and other state and federal governmental agencies involved in oil spill response and marine mammal conservation and protection. The National Oceanic and Atmospheric Administration (NOAA) Fisheries, Office of Protected Resources, Marine Mammal Health and Stranding Response Program (MMHSRP) enlisted the University of California (UC) Davis, Wildlife Health Center to assist in the development of these Guidelines with input and assistance from NOAA's National Ocean Service, Office of Protected Resources, Damage Assessment and Restoration Program (DARP) and NOAA Fisheries, Office of Law Enforcement (OLE). The UC Davis, Wildlife Health Center, through its Oiled Wildlife Care Network (OWCN) program is among the world's leading experts on oiled wildlife response methods and standards. The primary purpose of the document is to: outline appropriate standardized data collection techniques for response activities and damage assessment; define chain-of-custody protocols for animal collection, necropsy and sampling; provide recommendations for protection of human health and oil spill safety training for responders; and present guidelines for best achievable care of oiled marine mammals. Standardization of this information between and among oiled marine mammal responders should allow for more accurate collection of data for analysis, which then may yield better information on the effects of oil on marine mammals and further improvements in oil spill response involving marine mammals. These Guidelines by their design do not address overall marine mammal husbandry methods in detail, but are intended to provide basic information on oil spill specific issues (such as search and collection, transport, emergency care and stabilization), and procedures specific to oil spill response. For more information on general marine mammal rescue and rehabilitation, the reader should consult references such as Marine Mammals Ashore (Geraci and Lounsbury, 1993) and the CRC Handbook of Marine Mammal Medicine (Dierauf and Gulland, 2001).

Intended Uses

These Guidelines are intended for use by the NOAA Fisheries MMHSRP, other natural resource management agencies, marine mammal stranding networks and rehabilitators, On-Site Coordinators, and Potentially Responsible Parties (PRPs) as a guide in:

- Developing appropriate sections of Area Contingency Plans (ACPs)
- Stimulating communication and documentation coordination between interested parties
- Caring for oiled marine mammals
- Evaluating marine mammal rehabilitation center capabilities for oil spill response
- Collecting evidence for assessment of impacts on marine mammals
- Making informed choices during spill responses

Responses to spills impacting marine mammal will depend upon factors including the size of the spill, species involved, type of product spilled, time of year, and location. It is important that spill responders and pre-spill planners recognize that the variability in degree of effort and complexity in marine mammal response can be significant when comparing small and large events.

This document is not intended for use as a training manual. Nor is this document an exhaustive list of techniques in this field, in which practical knowledge is being continuously refined and developed. It is to serve as guidance for acquiring the best achievable care and data collection during an oil spill response and should be periodically reviewed and updated.

Organizational Structure

Organizational Structure of Wildlife Response

Actions taken to protect wildlife resources follow an organized and agreed-upon cascade of agency notifications and activities. All activities of the oil spill response are coordinated through the Unified Command (UC) and follow an Incident Command System (ICS) structure as standardized by the National Interagency Incident Management System (NIIMS) and modified for oil and hazardous substance spill response by the National Response Team (Figure 1., NRT 2004). The UC is the governing body ultimately responsible for all decision making processes during the spill response, and is made up of a Federal On-Scene Coordinator (FOSC) (usually a Coast Guard Captain of the Port for the affected area), a State Incident Commander (IC) or On-Scene Coordinator (SOSC), and a qualified individual from the Responsible Party (RP), if known. When appropriate, local government representatives can be included in the UC. The FOSC has the ultimate responsibility for directing the oil spill response if a consensus cannot be reached among the members of the UC. Wildlife response activities usually exist within the Operations Section of the ICS, though some wildlife actions (primarily baseline assessment and planning) also occur with the Environmental Unit of the Planning Section. The Wildlife Branch within the Operations Section coordinates and initiates wildlife response activities. Guidance for dealing with oiled wildlife is not specifically provided in the National Contingency Plan, therefore the Wildlife Branch operational plan is developed uniquely within each Regional and Area Contingency Plan based on the specific resources and agency involvement.

Early but prudent initiation of a wildlife response plan and the previous development of the Wildlife Branch ensure timely mobilization of dedicated staff, equipment, and volunteers. This structure allows for effective lines of communication, making the response effort much more efficient. The degree of the wildlife response effort is designed to be flexible and scalable to the size of the oil spill - only those positions necessary and appropriate for a specific spill incident are filled.

Trustee Organizations

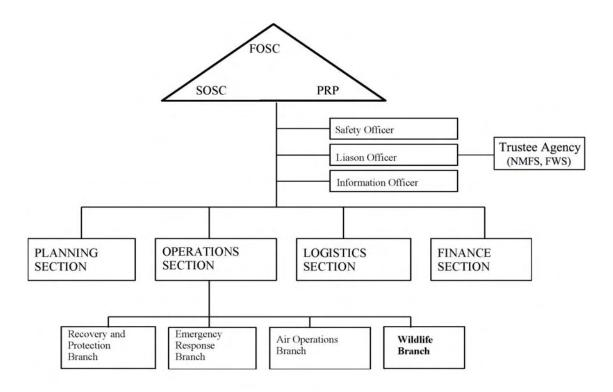
Under federal statutes, NOAA Fisheries, National Marine Fisheries Service (NMFS) has responsibility for managing and protecting all cetaceans and pinnipeds in U.S. waters, except walruses; U.S. Fish and Wildlife Service (FWS) has responsibility for managing and protecting manatees, walruses, sea otters, and polar bears. NOAA Fisheries is responsible for the administration of the Endangered Species Act (ESA) as it applies to certain cetaceans and pinnipeds and the FWS is responsible for the administration of the ESA as it applies to remaining marine mammals and terrestrial mammal and bird species. Following an oil spill, specific information on wildlife resources at risk and appropriate wildlife response actions are made available to the Federal On-Site Coordinator (FOSC) and other members of the Unified Command (UC) through representatives of appropriate wildlife resource managers. Therefore, the UC must immediately consult with FWS or NMFS whenever a response may affect these resources. The Marine Mammal Protection Act (MMPA) prohibits the "take" of sea otters, seals, sea lions, walruses, whales, dolphins, and porpoises, which includes harassing or disturbing these animals as well as actual harming or killing; however, Section 109(h) of the MMPA allows take by

Federal, State, or local governmental officials, during their official duties, provided the take is for the welfare and protection of the animal or public health. Accordingly, the FOSC/UC is authorized to take marine mammals during an oil-spill response if to protect the welfare of the animal. Section 12(c) of the MMPA allows NMFS to enter into cooperative agreements (e.g. Stranding Agreements) that allow stranding network participants marine mammal take in order to carry out the purposes of the MMPA. The ESA and its implementing regulations provide special provisions for consultations during emergencies (such as oil spills) with FWS and/or NMFS for making recommendations to the FOSC to avoid the taking of listed species or to otherwise reduce response-related impacts. In some State statutes, management and protection of wildlife resources are joint responsibilities between NMFS, FWS and the State. Because of these shared trust responsibilities, both federal and state agencies are required to respond to spills, or potential spills, that may impact marine mammals. To facilitate efficient and effective coordination during an oil spill response, federal and state agencies may consider developing Memorandums of Agreement (MOA's) or Memorandums of Understanding (MOU's) that pre-designate regional primary points of contact, establish lead representatives, and define roles for natural resource emergency situations.

In the wake of the Exxon Valdez spill, Congress passed the Oil Pollution Act of 1990 (OPA 90). OPA 90 sets forth an extensive liability scheme that is designed to ensure that, in the event of a spill or release of oil or other hazardous substance, the responsible parties are liable for the removal costs and damages that result from the incident. A responsible party may be liable for removal costs and damages to natural resources, real or personal property, subsistence use, revenues, profits and earning capacity, and public services. OPA 90 also set aside a significant trust fund that can be utilized quickly to implement a spill response prior to establishment of liability.

OPA 90 directs the appointed trustees to conduct natural resource damage assessments (NRDAs) and develop and implement plans to restore, rehabilitate, or replace damaged natural resources. Authority to claim damages to natural resources also stems from Clean Water Act (CWA) and Comprehensive Environmental Response, Compensation, and Liability Act (CERCLA). Under the CWA, federal and state agencies with diverse jurisdictions and missions are directed to combine their response and planning efforts in the event of an oil spill or release of another hazardous substance under the aegis of a National Contingency Plan (NPC) or an Area Contingency Plan (ACP). An Area Contingency Plan must provide for efficient, coordinated, and effective action to minimize damage from oil and hazardous substance discharges. In so doing, an ACP assigns duties and responsibilities to various federal and state agencies, provides for maintenance of necessary equipment and supplies, and establishes Coast Guard strike teams with specialized training in oil and hazardous substance control. In addition, an ACP is designed to provide for surveillance and notification systems to detect oil spills as early as possible. Further, an Area Contingency Plan is to provide for a specific fish and wildlife response plan, developed with the advice of expert agencies, to minimize disruptions to fish and wildlife and their habitat. Regional and Area Contingency Plans can be located at the U.S. National Response Team website (www.nrt.org) and the USCG website: (http://www.uscg.mil/vrp/acp/acp.shtml).

Figure 1: Incident Command Structure for Oil Spill Response (NRT 2004)



Once the FOSC activates the Wildlife Branch, several components of oiled wildlife response can be initiated, including reconnaissance to determine species and areas to focus operations, hazing of animals to prevent oiling, search and collection for live and dead animals in the spill area, treatment and rehabilitation of oiled animals, and release and monitoring of recovered animals. The agencies, organizations, and individuals responsible for these functions should be outlined in the Area Contingency Plan. An example of Wildlife Branch organization is shown in Figure 2.

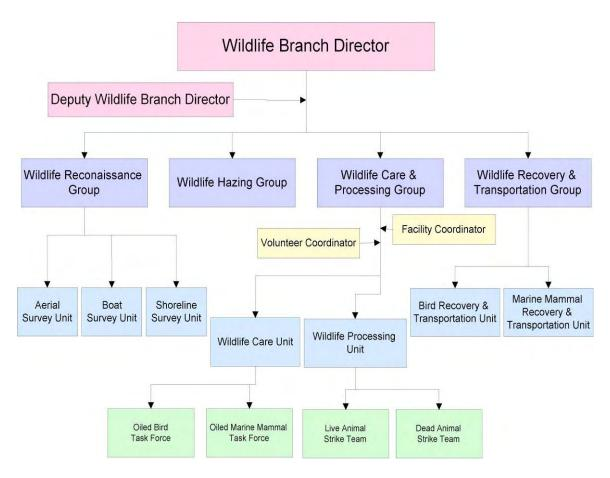


Figure 2: Wildlife Branch Organization (State of California, Wildlife Response Plan, 2004)

Under the direction of the Wildlife Branch Director (WBD), the principal objectives of Wildlife Operations during spill response and cleanup are to:

- Provide the best achievable care to impacted and/or threatened wildlife
- Document for the Unified Command the immediate impacts of the oil spill to wildlife
- Minimize injuries to wildlife
- Protect wildlife and habitats from adverse effects of wildlife recovery

To ensure these objectives are achieved with maximum efficiency, the WBD (in coordination with the Environmental Unit) manages the activities of the federal, state, and local agencies along with commercial and non-profit organizations responsible for wildlife protection and management who fall under the authority of the Unified Command during spill response

Stranding Network and Facility Requirements

Wildlife Operation plans should include (where available and appropriate) properly trained regional Stranding Network Participants because of their experience with live animal stranding response and rehabilitation for the local area. In order for Stranding Network Participants to contribute during wildlife response, they must hold a Stranding Agreement or Letter of Authorization (MMPA, Section 112(c)) with NMFS/FWS and have received specific oil spill training and meet facility requirements for oiled marine mammal rehabilitation. NOAA Fisheries, Office of Protected Resources, may include oil spill response authorization in the Stranding Agreement with the Participant when it is determined that the Stranding Network Participant meets these criteria. Authorized marine mammal rehabilitation organizations should make efforts to become engaged in the development of their Area Contingency Plans to ensure their involvement during oil spill response.

Criteria for Evaluating Marine Mammal Rehabilitation Groups

The following criteria can be used when considering and evaluating marine mammal rehabilitators for conducting oil spill response.

- Holds all necessary permits, Stranding Agreements (NMFS) and Letter of Authorizations (FWS) for marine mammal stranding and response activities.
- Experience in the capture, treatment, and care of oiled marine mammals
- Knowledge of conducting marine mammal response activities within an Incident Command System structure including appropriate communication and notification procedures
- Sufficiently trained (health/safety and animal care), equipped, and experienced supervisory staff
- Ability to train and equip personnel and volunteers for marine mammal response during an emergency oil spill response
- Ability to quickly mobilize to perform marine mammal capture, field evaluation, stabilization and transport (including to remote locations if necessary)
- Access to appropriate facilities for treating and housing oiled marine mammals (including adequate animal care, hazardous waste, and personnel infrastructure)
 - o Ability to establish and operate marine mammal intake, holding, and isolation areas within 12-24 hours of wildlife response activation.

- O Ability to establish and operate marine mammal cleaning and pre-release areas within 72 hours of wildlife response activation.
- Agreement with a licensed veterinarian experienced in the treatment of oiled marine mammals to provide necessary medical care
- Use of best practices as outlined in the remainder of this document

Facility Requirements for Marine Mammal Oil Spill Rehabilitation

General Considerations

The size of the spill, its location, and the number and species of animals oiled will help determine the type and location of a facility that can meet the required need. Not all spill responses will be in the vicinity of a permanent rehabilitation facility. Temporary facilities that can care for oiled marine mammals in the short or long-term can be established in local, fixed structures, or mobile units can be brought to a spill location to set up as a temporary facility. However, it is critical that spill responders and pre-spill planners recognize the degree of effort, the unique requirements of oiled wildlife care and the complexity required to implement and establish an adequate facility. Pre-spill planning is strongly encouraged to achieve wildlife response systems that will adequately address the needs of small as well as large rescue efforts as rapidly as possible during a spill.

There are published standards for the design of facilities housing marine mammals in captivity. In the United States, these standards are published by the Department of Agriculture, Animal and Plant Health Inspection Service (APHIS, www.aphis.usda.gov/ac/cfr/9cfr3.html) and are a requirement for facilities that wish to display animals to the public. They include such items as haul-out requirements, pool size and depth, water quality, number of animals to be kept in a particular environment, and strict standards for food preparation areas and medications. The USDA standards are useful guidelines but may not be appropriate for animals that require constant medical attention and handling, or for facilities that only keep animals for a short period of time. NMFS is in the process of developing specific marine mammal rehabilitation facility guidelines (NMFS/FWS Best Practices for Marine Mammal Stranding Response, Rehabilitation, and Release: Pinniped and Cetacean Rehabilitation Facility Guidelines).

Facility design for rehabilitation centers is an ongoing area of study and no perfect facilities exist to suit all needs for each species and age class of marine mammal. Notwithstanding, certain principles should be kept in mind when designing an oil spill response facility or when attempting to house oiled marine mammals in an existing facility (Davis and Davis, 1995). An ideal facility should include: intake/physical exam/evidence processing area; a veterinary hospital with isolation capabilities; indoor wildlife housing/caging areas; food storage and preparation facilities; animal washing and rinsing areas; drying areas; outdoor pool and pen areas; pathology facilities; volunteer training and eating areas (with restrooms); administrative offices with multiple phone/fax lines and conference space; storage; and access to a large parking area.

Minimizing stressors is an important aspect of creating a good rehabilitation environment. Specific animal needs must be taken into account when trying to provide adequate housing for animals during an oil spill. These needs may be affected by such factors as the animal's species, age, physical condition, degree of oiling, and nature of the product with which it was oiled.

Housing Requirements and Considerations

Indoor and outdoor housing should maximize safety to humans and the animals, provide an escape-proof enclosure, and minimize visual stress and human traffic. Within an oil spill response facility, housing should be set up so that there are appropriate areas for holding animals prior to intake, pre-wash assessment and stabilization, post-wash, quarantine, and longer term housing. These areas will differ in the amount of access to the animals that is required, the space that each animal requires, the degree to which the environmental temperature can be controlled, and type (if any) of water requirements (fresh versus salt). Ideally, all of these areas should have separate filtration systems. Separate systems are required for pre- and post-wash animals to prevent oil contamination of animals that have already been washed.

Environmental Control: A finer degree of environmental temperature control is required for newly admitted animals, neonates, and animals that are more compromised due to poor nutritional state, greater extent of secondary effects, or underlying disease. Animals that are compromised require easy or limited access to water, haul-out areas, and heat sources such as heating pads and lamps, but may need frequent observation to ensure that severely debilitated animals are able to move away from heat sources to prevent hyperthermia and burns. Some animals may require more frequent handling for monitoring, sample collection, feeding or medicating. Housing should minimize stress but maximize accessibility and ease of monitoring (Tuomi et al., 1995)

Ventilation: Adequate ventilation is an extremely important factor for maintaining marine mammals in captivity and is more important in oil spill situations to protect against the toxic effects of volatile agents and prevent the spread of infectious agents between animals. Ten to fifteen air changes per hour has been recommended as adequate for inside animal holding (NIH, 1985) and these standards should be adhered to if at all possible. Outdoor housing is ideal for maintaining ventilation but drawbacks include lack of environmental control, discomfort for personnel working with the animals, and more challenging access control by staff.

Quarantine: The potential for the spread of disease is an important issue to consider for marine mammals in captivity. Captured animals, staff and volunteers may carry infectious agents without showing signs of disease and could pose a threat to oiled animals. Staff should use effective quarantine protocols including foot baths containing appropriate antimicrobial solutions between housing areas, cleaning/disinfecting or changing protective clothing between animals, designating separate feeding and cleaning equipment for different areas, and minimizing movement of animals and personnel between areas. Extra care must be taken in areas where animals with infectious diseases are kept and when handling immunocompromised animals.

Water Supply: Oiled wildlife care facilities require large quantities of water to provide all areas simultaneously (e.g., wash/rinse area, pool area, laundry). The quantity should be sufficient to provide at a minimum a continuous flow of 4 gallons/minute to all indoor valves and additional supply to fill, operate filtration and ozonation equipment, and provide overflows for pools. Washing and rinsing areas require temperature-controlled hot water (98-108°F) with water hardness of 2-5 grains per gallon at pressure of 40-60 psi.

Waste Water: Facilities must dispose of all oil and animal wastewater in accordance with appropriate Federal, State, and municipal regulations. Oil contaminated water often must be contained in separate holding tanks and not released in normal sewer system.

Data Collection

Data Collection and Chain-of-Custody Procedures

Systematic search and recovery, transportation, processing, and treatment of all oil-affected wildlife are critical for guiding response actions and gaining an understanding of the short-term and long-term consequences of oil spills to wildlife populations. In addition, these data can be used after the emergency response for natural resource damage assessment activities. In order to track the samples and collect data during oiled wildlife response, the trustee agencies and response organizations must adhere to pre-established chain-of-custody and animal identification procedures. For tracking purposes, data on oiled animals are compiled on standard data log forms (Appendix 2-3). During large-scale responses, pre-identified wildlife agency personnel or their agents will complete log forms; however, field and rehabilitation responders should be familiar with the forms and their completion for smaller-scale responses and for individual oiled animals that present to participating facilities independent of a spill response. In addition to the tracking of live animal data, all samples (carcasses, samples, photos, records) that may be used in legal cases must be tracked and secured at all times.

Quality assurance (QA) procedures are necessary to ensure that data are collected in a scientifically valid manner. It is important throughout any sampling and analysis program to maintain integrity of the sample from the time of collection, through the point of data reporting, to the final sample disposition. Proper chain-of-custody procedures allow the possession and handling of samples traced from collection to final disposition. Documents needed to maintain proper chain-of-custody include:

Field Logbook: All pertinent information on field activities and sampling efforts should be recorded in a field logbook. The logbook should enable someone else to completely reconstruct the field activity without relying on the memory of the field crew. All entries should be made in indelible ink (preferably ballpoint), with each page signed and dated by the author, and a line drawn through the remainder of any page. All corrections should consist of permanent line-out deletions that are initialed. An example of a Search Effort Log is presented in Appendix 1. For tracking and chain-of-custody purposes, all live and dead animals recovered should be identified (tagged/marked) in the field and the identification noted on the Search Effort Log. Permanent tags will then be applied and logged at the processing facility.

Animal Logs: At admittance to a wildlife care and processing facility, the animal must be logged into the Live Marine Mammal Data Log or Dead Marine Mammal Data Log (Appendix 2-3) and all of the boxes on these forms must be completed. All animals collected dead or alive should be given a unique log number and identifier (e.g. tag), as well as a Level A data field number, in order to track the individual animals through the capture/collection, processing, and for live animals the rehabilitation and release process.

Sample Collection and Label: It is necessary to collect an oil sample from each individual animal. A detailed protocol for the collection of evidence is provided in Appendix 6. Each sample must be identified with a waterproof label that is securely attached to the outside of each sample container. Labels must contain the oil spill name, date, species, intake log number and Level A data field number of that animal, animal capture location, and flipper tag color and number and then sealed with evidence tape or custody seals. Custody seals are used to detect unauthorized tampering with the samples. Samples and photo must be properly stored in a secure location that has limited and controlled access.

Intake Form: For live animals, the Oiled Marine Mammal Intake Form (Appendix 4) must be completed for each animal. This form contains important questions about the extent of oiling, location and depth of oiling, as well as a place for documenting physical examination findings. For evidence documentation, a photo of the animal and oil sample must be taken during intake and admission into the wildlife care and processing centers (see Intake and Admission Procedures). During rehabilitation, each animal must have individual records documenting the treatment and care of that animal. Authorization for cleaning and later release must be documented on the Oiled Marine Mammal Intake Form and signed by the authorizing authority (i.e. attending veterinarian). For resource damage assessment purposes, a photo of the animal with identification (i.e. card with animal log number and date) must be taken prior to release.

Chain-of-Custody Forms: A chain-of-custody record must accompany every sample that is removed from the secured location in the wildlife processing and care facilities. The chain-of-custody form should be supplied by the managing agency (NMFS, USFWS) representative that is acquiring the sample. Both the person relinquishing custody of the sample(s) and the person receiving the sample(s) must sign the form and ensure that the samples and records are not left unattended unless secured properly. An example chain of custody form can be found in Appendix 10.

Tissue Sampling: Tissue samples are collected for either chemical or histological analysis. Only after authority is given by the appropriate trustee agency and the Unified Command can necropsies be performed by qualified veterinarians and pathologists to collect tissue samples and determine cause of death on collected carcasses and mortalities that occurred during rehabilitation. Each animal should be photographed prior to sampling and samples collected following the sample collection protocols described in Appendix 6.

Safety and Human Health

Worker health and safety are of primary importance in any oiled marine mammal rescue and rehabilitation effort. The earliest phases of an oil spill are generally the most hazardous to human health and safety. Thus, safe practices during field collection of marine mammals must be a priority. Rescue programs should not be initiated unless personnel can conduct activities safely.

As with all spill response activities, the marine mammal rescue and rehabilitation effort needs to be coordinated and monitored by the spill response command center operations, safety, and medical staffs. A written Site Safety Plan (SSP) must be developed and approved by the spill's Safety Officer for the rehabilitation facility. If field activities are on-going for marine mammal response, the site safety plan needs to be expanded to include these activities including any specialized equipment that will be used. All staff and volunteers working on the spill must be familiar with and sign the SSP prior to work.

Training for Marine Mammal Rescue/Rehabilitation Personnel

In addition to mastering specific marine mammal rescue and rehabilitation tasks, personnel must be trained to recognize and minimize risk of injuries from oil-related and physical hazards associated with oil spill response operations prior to being allowed to participate in on-site activities. Elements of required and recommended training will vary depending on the tasks of the individuals involved in the response. Training-hour requirements and specific courses vary with level of involvement, agency policy, and OSHA and state regulations.

Required Training

Personnel involved in oil spill response activities must comply with all applicable worker health and safety laws and regulations. The primary Federal regulations are the Occupational Safety and Health Administration (OSHA) standards for Hazardous Waste Operations and Emergency Response (HAZWOPER) published by the U.S. Department of Labor in Title 29 of the Code of Federal Regulations (CFR), section 1910.120 (<u>www.osha.gov</u>). Oiled marine mammal responders and rehabilitation centers are not specifically addressed by HAZWOPER and training to address risks associated with marine mammal stranding and oil spill response personnel may fall within the scope and application of the Hazard Communication Standard ("HAZCOM", 29 CFR 1910.1200(h)). The OSHA field compliance or Safety Officer should be contacted to ascertain the worker training requirements and develop an implementation plan to minimize the hazards of exposure to workers involved in cleanup operations. For maximum protection of the environment, OSHA has recognized the need to quickly clean-up spilled oil and has empowered the OSHA Regional Response Team representative to reduce the training requirements for responders engaged in post-emergency response operations as directed by OSHA Instructions CPL 2-2.51 (www.osha.gov). State requirements which are more restrictive will preempt Federal requirements. Marine mammal stranding network participants are responsible for training and certifying their employees and volunteers.

Recommended Training

In addition to the training required by Federal regulations, further training is highly recommended for safe and efficient operations during a spill response. This guidance is considered a minimum

essential training for marine mammal rehabilitators in accordance with the goal of establishing best practices.

Search and collection and transport personnel

- General oil spill response training
- HAZWOPER 24hr training
- Aircraft/boating/ all-terrain vehicle safety
- First aid/CPR
- Local geographical knowledge
- Marine mammal identification and capture techniques

Rehabilitation Facility Management

- Marine mammal oil spill response training
- Incident Command System
- HAZWOPER 24hr training
- Crisis management
- First aid / CPR
- Media relations

Rehabilitation/Stranding Network Facility Workers and Volunteers (Live and Dead Animal Handling)

- General oiled marine mammal training
- HAZCOM Hazardous Communication training
- First aid / CPR

Personal Protective Equipment

Personal protective equipment (PPE) must be used to protect wildlife response personnel from exposure to hazardous substances and dangers associated with animal care activities. To guard against injury from marine mammals, all workers should wear approved personal protective equipment appropriate to their task.

Recommended PPE

Full eye protection, i.e., goggles, safety glasses, or face shield

Oil resistant rain gear or oil protective clothing (coated Tyvek, Saranex, etc.)

Gloves (neoprene or nitrile) that are oil resistant and waterproof

Non-skid shoes/boots that are oil resistant and waterproof

Ear protection (muff or ear plug type) when using pyrotechnic devices or operating machinery

Personal flotation device when working on or near water

Respiratory protection from organic vapor hazards may also be required for some operations. If respirators are used, training and fit testing are required. All workers must be trained on the proper use and limitations of all personal protective equipment prior to using the equipment.

Hazardous Substances

Rescue and rehabilitation workers may be exposed to spilled oil, and must be so informed. Prior to handling a contaminated marine mammal, the Material Safety Data Sheet (MSDS) for the

MARINE MAMMAL OIL SPILL RESPONSE GUIDELINES

spilled material should be reviewed and all recommended precautions followed. Workers and the rehabilitation facility shall be periodically monitored, using calibrated instruments and devices to determine exposure. Ventilation in all work areas should prevent the buildup of airborne contaminants.

A portion of the rehabilitation facility should be designated for the storage of contaminated clothing, equipment, and medical waste until the items can be decontaminated or disposed of properly in accordance with the site safety plan.

Volunteers

Wildlife response programs regularly use volunteers, particularly at the rehabilitation facility. Wildlife response managers need to ensure that volunteers are appropriately trained, supervised, and informed of all hazards. A comprehensive volunteer management program is an essential component of an efficient wildlife response. This management program needs to address, at a minimum, volunteer safety, training, supervision, scheduling, and liability.

Wildlife Recovery and Transportation

Agency Oversight

Wildlife Recovery and Transportation involves the collection/capture of dead and live oiled wildlife and their transport to processing centers. Under the proposed ICS Wildlife Operation structure presented in Figure 2, these activities are performed by the Wildlife Recovery and Transportation Group, in close coordination with the UC and the state and federal trustee agencies. Marine mammal collection by any agency or organization must be done under the direction of the UC and under the agreements/permits from the appropriate management agencies (i.e., NMFS, FWS). Recovery and Transportation usually include personnel from state and federal trustee agencies, approved contractors, and marine mammal stranding network and rehabilitation organizations. Trained, qualified volunteers can be used utilized as long as OSHA and other training requirements are met and adhered to.

Search and Collection Guidelines

Rescue Team: Teamwork is essential to safe, efficient collection of oiled marine mammals. Each team should consist of at least two people, and should be outfitted with the resources and equipment necessary to complete its assignment. A plan of action should be developed and discussed among all search and collection personnel and approved by the Wildlife Branch Director prior to entering the search area. Each capture site should be evaluated and strategies developed to suit the terrain and species involved. Capture of affected animals should not be attempted if adverse weather, sea conditions, cliffs, or other physical and chemical hazards in the "hot zone" are present. Communication between the Rescue and Transportation Group and the reconnaissance personnel (within the Operation Section or the Environmental Unit) is important to maximize the success of search effort.

Equipment: Prior to a response, ensure that all equipment is ready and in working condition. Capture materials should include communication equipment (portable phone or radio), specialized vehicles (4-wheel drive with lifting tailgate or crane, adequate floor space, easily cleaned, and good ventilation), boats (capture vessel and support vessel), aircraft (fixed wing or helicopter), SCUBA gear, nets (type varies by species and location of capture), cages and transport boxes (type varies by species), herding boards, personal protection equipment (PPE) and a first aid kit for humans. Any injuries to staff or volunteers should be treated immediately and reported to the site safety officer. In addition to PPE required by the Safety Officer to protect personnel from oil exposure, appropriate attire for capture teams includes closed-toed shoes or boots, long-sleeve shirts, long pants, rain gear, coveralls, and organizational identification (e.g., clothing labeled with insignia or logo).

Procedures: Record the details of the beach search effort on the appropriate Form (Search Effort Log, Appendix 1) and include data on the start and end of a search segment, observations of oiled animals, and detailed info on the stranding and/or collection (location of capture, GPS decimal degree coordinates, reason for capture). If oil or medical samples are collected from the animal prior to reaching the intake facility, make sure they are labeled properly with a unique field

MARINE MAMMAL OIL SPILL RESPONSE GUIDELINES

identification number for each animal. For further details on oil sample collection consult Appendix 6, Evidence Collection Protocol.

Domestic animals should not be permitted near the capture location nor should they come into contact with marine mammals. Domestic animals should not be allowed in the transport vehicle, and if the vehicle has previously been used to transport domestic animals, it should be disinfected and cleaned prior to transporting marine mammals.

Capture: The potential benefits of capture must outweigh potential negative consequences. In general, no rescue should be initiated on free-swimming or beached pinnipeds in the vicinity of an oil spill unless the animal in question is in obvious distress. Also, no rescue should ever be initiated on free-swimming cetaceans in the vicinity of an oil spill, but a rescue should be attempted on a beached cetacean. A decision to capture should consider such factors as sex, age, reproductive state, and size of individual animal, and their location with respect to other marine mammals. Additionally, all captures must be approved by the appropriate trustee agency (NMFS, FWS) prior to initiation.

Capture and transportation of oiled mammals should be performed only by qualified personnel who have received the appropriate safety training as well as marine mammal handling and restraint training. Because recovery and transportation duties vary with each response and may involve more risk than other duties, the Safety Officer will communicate to the Wildlife Branch Director what level of training is appropriate for field response personnel; this training may include a 24-hour HAZWOPER training (Hazardous Waste Operations and Emergency Response), first aid/CPR, water safety, or boat safety courses (see Safety and Human Health).

The method of capture may vary according to species and situation. Captures should generally be considered for isolated individuals on beaches, spits, tide flats or other relatively flat surfaces, using herding boards and nets (brail, breakaway or steel frame pole). Less often, captures may be attempted from rock jetties, piers, docks or even in the water for severely debilitated animals. Long-handled dip nets, floating bag nets, and a net gun have all been used with some success. Depending on the species involved, aquatic captures may use tangle nets, float nets, or Wilson traps.

Unless specifically authorized by appropriate trustee agencies, no non-oiled animals will be collected during spill incidents. Preemptive captures to prevent the oiling of sensitive species may be considered only under dire circumstances at the direction of the UC and trustee agencies and when adequate transport and holding facilities exist. Beached cetaceans should not be pushed back out to sea without first being examined by a NMFS-approved marine mammal veterinarian and the action approved by the NMFS. Prior to being returned to the open ocean, cetaceans should be affixed with a NMFS approved tag or brand.

All wildlife captured during spill responses should if at all possible be retrieved and transported to the wildlife processing and care center(s), regardless of the status and condition (i.e. degree of decomposition, degree of oiling). In addition, all capture-related information (i.e. location, name of captor, GPS decimal degree coordinates, date, and time) must accompany the animal to the facility. The presence of such documentation must be verified when processing centers receive wildlife from the Wildlife Recovery and Transportation Group. All information necessary to

complete either the live or dead mammal log should be collected prior to the animal entering the rehabilitation process or storage respectively.

Transport Procedures

Prior to transport, field stabilization techniques may be used if it will be more than one or two hours until the animal reaches the rehabilitation facility. These techniques may involve assessing the animal for hypo- or hyperthermia and treating accordingly; administering oral electrolyte solution and subcutaneous fluids; removing large amounts of oil from the eyes and nares; and administering emergency medications (under the guidance of a veterinarian).

After capture and field stabilization, the oiled animal should be placed in a well-ventilated area on a stretcher or foam (for small cetaceans) or in a transport box, airline kennel, or cage (depending on pinniped species) for transport. Animals should be staged in a quiet, sheltered area or moved directly into the transport vehicle. The cage should be large enough to allow the animal to lie down in a comfortable position. Only one animal per transport cage is recommended for the safety of the animals and to prevent cross-contamination of oil. Females and their pups are most safely transported in separate cages, although they should be positioned so that they can hear, see, and smell each other. Pinnipeds less than 70 kg (145 lbs) can be transported in large airline sky kennels. Aluminum or other lightweight material is recommended to minimize weight of cages designed for larger animals. Each cage must be firmly tied or otherwise secured in the vehicle.

Sea otter transport kennels should be fitted with a raised bottom grate to avoid additional fur fouling. Shaved ice or any other form of fresh water ice (to combat dehydration) and chew toys (to combat tooth damage, e.g. plastic/rubber dental chews manufactured for large breed dogs) are usually provided for sea otters in transport kennels, but food should be offered if transport time is greater than four or five hours.

Animals must be monitored periodically on transports greater than one hour, as directed by a response veterinarian. In most cases, sedation during transport is not recommended. Critical cases (e.g., unstable, hypo- or hyperthermic animals) may require more frequent monitoring. Personnel transporting animals between the field and the rehabilitation center must maintain contact with their supervisor at all times so that departure and arrival times may be anticipated.

Hyperthermic animals may be sprayed gently with water, or ice cubes may be added to the top of the cage and allowed to drip onto the animal as it melts. In order to prevent inhalation and subsequent drowning by unconscious animals, do not allow water to accumulate in the bottom of transport cages. Hypothermic animals should be placed in a sheltered location out of the wind, although good ventilation must be maintained to prevent animals and humans from inhaling petroleum fumes. Keep in mind that oiled, stressed, or injured seals are not able to regulate their body temperature effectively, and their conditions can change within minutes. Animals are generally transported in either a pick-up truck or an enclosed van-type vehicle. Adequate ventilation must be maintained to protect both humans and animals from inhaling fumes emitted by freshly oiled animals. Unless hypothermia is observed or suspected, keep animals damp and cool. The preferred air temperature for pinniped transport is 50-68°F (10-20°C) but should not exceed 59°F (15°C) for sea otters (Geraci and Lounsbury, 1993; Benz and Britton, 1995). Fur seals or sea otters whose coats are oiled or saturated, neonates of all species, and animals with extensive wounds or severe emaciation may require higher temperatures compared to minimally oiled animals or non-oiled, stranded animals. Keep in mind that human comfort during transport

may not be synonymous with or sufficient for the temperature and ventilation needs of the transported marine mammals.

Beached Carcass Removal

Measures must be taken to ensure that dead animals are appropriately collected, identified, documented, and not disposed of until approved by the trustees. In addition, the prompt removal of disabled and dead oiled and unoiled animals from the environment can be critical to minimize the occurrence of secondary oiling, poisoning of predators and scavengers, and decreasing reidentification of carcasses on subsequent days. Since it is not feasible, reliable, or practical to attempt to discriminate between spill-related and non-spill-related casualties while conducting beach surveys, all carcasses must be collected. For example, scavenged carcasses, animals with dark plumage, wet carcasses, or carcasses with oil sheen or small amounts of oil that may be spill related are not always identifiable in the field as such. Because all carcasses found within a spill area are evidence, they must be handled according to established chain of custody protocols in accordance with spill incident-specific instructions (refer to the Data Collection section of this document). Each carcass must be labeled with the date, time, location, species (if known), and collector's name; taken to a designated morgue location; logged into the Dead Marine Mammal Log form and placed in a refrigerated unit until further processing can be accomplished. If a necropsy cannot be performed within 24hrs the carcass should be frozen (see Disposition Section for necropsy details).

Carcass removal, storage, and disposal expenses are considered a response activity cost that should be reimbursed to the Stranding Network Participant. It is the responsibility of the Participant to notify the Unified Command of current and future carcass storage and disposal expenses during the initial cost assessment of the response activity.

Intake Procedures

Initial Intake Procedures

While completing intake procedures, it is important to perform a thorough evaluation, collect all samples and data, be safe, and minimize the animal handling time. All personnel performing intake procedures should wear appropriate PPE including safety goggles, protective clothing, and nitrile gloves (or nitrile gloves inside leather gloves). It is best to work in teams of at least two (handler, examiner) or three (handler, examiner, recorder) in order to perform the intake in an efficient manner. For larger animals, more than one handler may be required. Physical restraint devices such as squeeze cages, otter restraint boxes, and stuff bags may be needed for larger pinnipeds and sea otters (Geraci and Lounsbury, 1993; Williams and Sawyer, 1995). Some animals (e.g., sea otters, adult sea lions) may require chemical restraint for safe handling and examination (Williams and Sawyer, 1995; Haulena and Heath, 2001).

Several different forms must be completed for every animal captured for rehabilitation during an oil spill. The animal must first be logged into a **Live Marine Mammal Data Log** (example in Appendix 2) and all of the boxes on that form must be completed. In addition, an **Oiled Marine Mammal Intake Form** (example in Appendix 4) must be completed for each animal. This form contains important questions about the extent of oiling, location and depth of oiling, as well as a place for documenting physical examination findings. In addition to the intake form, the rehabilitation facility's standard forms for stranded marine mammals can be used to record physical exam findings, laboratory values, treatments, and feedings, provided that all information is clearly documented and assigned to the specific animal.

A brief physical examination is performed upon admission of each individual oiled animal (see below). A veterinarian or animal care specialist should conduct the examination and treat any conditions that are considered to be life threatening. The capture, transport, and intake process is extremely stressful and an oiled animal's condition may be very unstable. The intake area should be as dark and quiet as is practical and animals must be monitored closely during the examination and intake process. If an animal's condition deteriorates and a veterinarian is not participating in the examination, seek veterinary advice immediately.

General Intake Procedure for Oiled Marine Mammals

- 1. Obtain and Complete Intake Forms
 - Live Mammal Data Log
 - Oiled Marine Mammal Intake Form
- 2. Physical Examination
- 3. Flipper tag application
- 4. Oil sample collection
- 5. Photograph

Animals need to be identified to species and, when possible, age class (pup, yearling, subadult, adult) and sex should be determined. Consult charts on age estimation for pinnipeds and sea

otters from marine mammal guides such as Geraci and Lounsbury (1993), Reeves et al., (1992) and Ainley et al., (1980) for species and sex identification. All animals should be tagged or marked for individual identification. This can be done with plastic livestock ear tags (e.g., Rototag, Temptag), by applying hair dye, colored livestock markers, and bleach marks to the pelage, or by clipping a small patch of pelage on the flank in a recognizable pattern (phocids and sea lions only). Dye marking and clipping is not advisable for fur seals or sea otters and may be difficult in other species depending on the location and extent of oiling. Sea otters and possibly other species may be identified using a commercially available pet microchip inserted subcutaneously at the inguinal region.

For legal purposes, it is necessary to collect an oil sample from each individual animal. A detailed protocol for the collection of evidence is provided in Appendix 6. Briefly, visible oil should be scraped from the fur with a clean wooden spatula and placed into a chemically cleaned glass jar. For animals with no visible gross oiling, an affected area is rubbed with a 4x4 piece of fiberglass cloth or cotton gauze with forceps or hemostats that have been cleaned with isopropyl alcohol. Precautions must be taken to collect the sample without allowing nitrile gloves to touch the oil sample or the cloth it is collected on. The oil sample should be placed in a glass container and labeled appropriately with the following information: the oil spill name, date, species, intake log number of that animal, animal capture location, and flipper tag color and number and then sealed with evidence tape and placed in secure freezer. Sampling supplies (glass jars and cloth) can be obtained through the trustee agencies.

It is also necessary to take a Polaroid photograph of the oiled animal. The photograph should include the entire animal, the oiled region, and if possible, show the flipper tag numbers. After the photograph develops, it should be labeled with the same information as the oil sample; the oil spill name, date, species, intake log number of that animal, animal capture location, and flipper tag color and number. The photograph and oil sample are both pieces of evidence and should be securely stored. If samples are to be sent for analysis, a completed Chain of Custody form is required and will be provided by the lead trustee agency.

Physical Examination

Animals are to be weighed and measured (standard length and axillary girth, xiphoid girth in sea otters) and their temperature measured with an electronic thermometer with a flexible thermister probe (e.g., Physitemp Model BAT-12 Digital Laboratory Thermometer) inserted 15 cm into the rectum. Standard thermometers can be used in sea otters, but do not accurately measure core temperatures in pinnipeds. Normal core temperature for sea otters is 99.5-100.6 °F (37.5-38.1 °C) and most pinnipeds range from 98-102 °F (Dierauf and Gulland, 2001). If the use of a thermometer is not possible, feel the flippers (e.g., icy cold or dry and hot) and observe the animal's behavior (e.g., shivering, agitation) in order to evaluate abnormally high or low body temperature. If an animal is dry and alert/active prior to the exam, assume it will overheat with handling.

A complete whole body examination should be conducted, making note of the degree and nature of oil contamination. Assess behavior, activity level and alertness; if possible, observe the animal in the transport cage prior to handling to evaluate locomotion and central nervous system status. Evaluate overall body condition and estimate the percent dehydration. Most stranded animals are at least slightly dehydrated (<5%, demonstrated by decreased tear production and subdued behavior). More severely dehydrated animals (5-10%, demonstrated by lack of tear production,

thick ocular mucus, "sunken" or crusty eyes, dry mucous membranes, skin tenting in otariids, curling of the vibrissae in harbor seals, and lethargic or depressed behavior) may need to be treated with fluids prior to continuing the examination and intake procedures; however, it is preferable to obtain blood samples prior to hydration treatments.

Due to the risk of being bitten, a thorough oral exam is possible only in anesthetized, dead, comatose, and young animals, but a visual inspection of the oral cavity is often possible during vocalization in alert animals. Palpate the neck and thorax for evidence of subcutaneous emphysema and the musculoskeletal system for fractures, wounds, or swellings. Subcutaneous emphysema is often found in the neck and axillary area in oiled sea otters and is an indicator of severe pulmonary damage. Palpate the abdomen gently to detect masses, pregnancy, or fluid accumulation and observe the urogenital area for urine, feces, or abnormal discharges.

Routine Blood Sampling

Following the general examination, blood samples should be drawn for hematology (collected in an EDTA anticoagulant, lavender-top tube, LTT) and chemistry panels (collected in a serum separator tube, SST, or red-top tube, RTT) and serum banking. In phocids, blood is generally drawn from the epidural sinus or ventral (plantar) interdigital veins (at the apex of the web between the inner digits) of the hind flippers (e.g., harbor seals, elephant seals). In otariids, the caudal gluteal vein and plantar network (dorsal or ventral surface of the hind flipper just medial to the lateral digit or just lateral to the medial digit) are used for blood collection (sea lions and fur seals). In sea otters, blood may be drawn from the popliteal (saphenous) or femoral vein on a non-anesthetized animal using a restraint box and/or stuff bag. Alternatively, the jugular vein can be used on an anesthetized otariid or sea otter.

Blood samples should be collected at least three times during the rehabilitation process: on admission/intake, immediately prior to washing, and prior to release. Repeat sampling may not be necessary for wash or release procedures, if preformed within 48hrs of previous blood sampling or at the discretion of the response veterinarian. At these times, baseline blood work should include a complete blood count and standard serum chemistry tests. Normal blood values for marine mammal species can be found in Bossart et al. (2001).

Standard Blood Tests

Complete Blood Cell counts (CBC): White cell blood count, red cell blood count, hemoglobin, hematocrit, mean corpuscular volume (MCV), mean corpuscular hemoglobin concentration (MCHC), mean corpuscular hemoglobin (MCH), a differential cell count, platelet and reticulocyte counts. One full lavender-top tube (EDTA) (1 or 3 ml) should be taken and refrigerated until analysis.

Chemistry Profile: Albumin, alkaline phosphatase, bicarbonate, bilirubin (total and direct), BUN, calcium, chloride, cholesterol, CK, creatinine, globulin, glucose, phosphorus, potassium, total protein, sodium, AST (SGOT), ALT (SGPT), GGT, and ratios of albumin:globulin, BUN:creatinine, and sodium:potassium. Blood should be placed in a serum separator tube or red top tube, allowed to clot, centrifuged, and refrigerated prior to analysis. Excess serum should be saved and banked (frozen) at the rehabilitation facility.

Special Biomedical Sampling Protocols

At times, additional protocols may be used that require additional blood samples for other tests (e.g., PAH estimation, immune function assays, serum protein electrophoresis, plasma chemistries, serological tests for infectious diseases). Other biomedical samples (e.g., urine sample, fecal sample, microbiological swab, blubber biopsy) may also be collected at the discretion of the response veterinarian.

Post-examination Intake Procedures

Initial Treatment

- Fluid therapy: oral, subcutaneous, intravenous
- Activated charcoal (ToxiBan) tubing if oil ingestion suspected

All animals are assumed to be at least 5% dehydrated. Administer isotonic fluids to animals that appear to have not ingested oil orally at a rate of 10-20 ml/kg once either orally (e.g., Pedialyte) or subcutaneously (lactated Ringer's solution, LRS). If the animal is alert and is likely to have ingested oil (e.g., fur seals during grooming, neonates during nursing), administer activated charcoal slurry (ToxiBan, 6 ml/kg) orally.

Animals that are chemically immobilized for intake procedures or are weak and obtunded should not be given oral fluids. Subcutaneous fluids (e.g., lactated Ringer's solution), may be administered instead at 20-40 ml/kg. If ingestion of oil is suspected, ToxiBan slurry (6ml/kg) can be administered via a stomach tube just prior to anesthetic reversal (Williams and Sawyer, 1995). Extreme care must be taken to prevent gastric reflux and aspiration during this procedure. The risks associated with passing a stomach tube must be weighed against the risks associated with continued exposure to ingested petroleum.

Severely depressed animals may require intravenous fluid administration and other medication in addition to isotonic fluids. Additional fluid therapy (maintenance fluids plus correction of fluid deficits) should be determined by the attending veterinarian, based on an evaluation of blood work, concurrent fluid losses, and continuing assessment of the animal's condition. The fluid deficit is calculated by multiplying an animal's mass in kg x 1000 ml fluid/kg x the percent dehydration (e.g., 5% = .05). This should be added to the animal's daily maintenance fluid requirement (at least 40 ml/kg/day) and administered within the first 24 hr if possible.

Monitoring

Animals should be regularly monitored during the rehabilitation process. Clinical observations, feeding observations (food consumption and/or preferences), and behavior should be written on the medical records. Body weight should also be monitored repeatedly during rehabilitation and recorded, at a minimum, upon admission, pre-washing, and prior to release. More extensive body weight monitoring may be required in critical cases. Physical examinations should be performed upon admission, prior to washing, and prior to release with all information recorded on individual medical records. Whenever medications are administered, the name of the drug, dose and route (oral, SQ, IM, IV) should be recorded as well as the initials of the person who administered the medication. Medical records are viewed as potential evidence by the law and should be carefully and completely filled out by animal caretakers.

Animal Washing and Continued Care

General Topics Associated With Cleaning

The facility where oiled animals will be cleaned should be designed to accommodate the variety of species that might be cared for at that facility. Each wash station must have adequate space for the animals, animal handlers, and restraint equipment that might be necessary. Water hardness should be tested before washing animals and adjusted to 3-5 grains of hardness (Clumpner, 1991). Dawn dishwashing liquid is the preferred washing product and has been shown to be safe and effective for removing oil from the coats of sea otters and harbor seals (Rash et al., 1990). Wastewater storage, containment, and removal must meet the requirements of the municipality, city, and county. A minimum team of two or three persons usually wash animals. Fur seals and sea otters may require teams of four or five persons because the density of their fur requires much greater effort. Large animals such as elephant seals may require a washing team with three or four persons to properly restrain the animal. Large animals, aggressive animals, fur seals and sea otters may require sedation and veterinary assistance for washing and cleaning.

General Washing Needs

- Softened water (3-5 gr)
- Temperature controlled warm water (80-98°F, 27-37°C)
- Pressured spray nozzles (30-40 psi)
- Dawn detergent
- Wastewater storage and removal

Pre-Wash Evaluation

Oiled marine mammals will require at least 24 hours of supportive care prior to being washed. Initial care is focused on addressing thermoregulatory problems, rehydration, and providing nutritional sustenance so animals are no longer in a negative metabolic balance. The washing procedure is very stressful; therefore, prior to the procedure, the animal needs to have regained strength. In the case of sea otters, they also need to be able to tolerate anesthesia and start to groom once recovered. A veterinarian should conduct a pre-wash evaluation that includes a physical examination, evaluation of alertness, strength and body condition, and blood parameters. If the animal passes the pre-wash evaluation, it is referred to the washing team.

Removing Tar Patches from Animals

If the oil present on an animal is a tar patch or very weathered, pretreatment may be necessary. This is accomplished by applying warmed (95-98°F or 35°C) olive oil, canola oil, or methyl oleate to the affected region. The pretreatment solution should be manually worked into the tarred areas for up to 30 minutes or until the tar loosens and can be wiped off using an absorptive pad or towel. While pretreating the animal, it is important to monitor the animal's body temperature and be prepared to treat the animal for hyperthermia or hypothermia. Tar removal is necessary for furred marine mammals and non-furred marine mammals if the patch(es) are large, potentially interfering with thermoregulation, or contribute to toxicity and result in clinical symptoms. Clipping away tar patches (with accompanying fur) is recommended unless molt is imminent

because the animal will have a bald patch that could cause reduction of heat retention. This procedure could have serious or life-threatening implications for fur seals, sea otters, or debilitated animals.

Washing Harbor Seals, Elephant Seals, Sea Lions

Sea lions, harbor seals and elephant seals rely on their thick blubber layer for insulation, making them less susceptible to hypothermia when they become externally oiled. These species are washed with Dawn detergent in thermal-neutral (~ 98°F or 37°C) water. Soap is applied and rubbed on the fur until the oil is visibly removed. The detergent can be made into a uniform solution by mixing it with water at a 1:1 ratio prior to applying thus making it easier to work into the hair and oil. Washing pinnipeds takes between 10-30 minutes depending on the extent and type of oil, species and health of the animal, and the proficiency of the staff. An initial quick rinse can be done at the wash station and then completed with the animal unrestrained in its pen using a pressure nozzle. This modified rinse procedure decreases the duration of manual restraint. In general, rinsing should be continued until there is no evidence of oil or detergent in the rinse water. Most pinnipeds are placed directly into their outdoor pens to dry.

General Guidelines for Washing Pinnipeds

- 1. Thermal neutral water (~ 98°F or 37°C)
- 2. Dawn detergent rubbed onto fur until oil is removed
- 3. Pressurized rinse in pen until oil and detergent removed
- 4. Air dry in pen

Washing Fur Seals

In contrast, fur seals possess a thin subcutaneous fat layer and a thick pelage that thermally insulates these animals (Reidman, 1990). Since they rely more heavily on their fur, fur seals are washed in a similar fashion to otters. Oiling 30% of a fur seal's coat will result in a 50% increase in heat loss (Geraci and St. Aubin, 1990), emphasizing the need for these animals to be closely monitored during the washing procedure. Fur seals are washed using a thermal-neutral (~98°F or 37°C), 5% diluted Dawn dish washing detergent solution. The diluted detergent solution is gently massaged into the fur and, as with other species, the washing duration depends on the extent and type of oil, the strength of the animal, and the proficiency of the staff. Fur seals are rinsed with fresh, soft (3-5 gr) water under moderate pressure (30-40 psi) with a spray nozzle. This process can require up to 40-60 minutes and animals are rinsed until no oil is visible in the rinse water and no petroleum odor is detectable on the fur (Davis and Hunter, 1995). For all pinnipeds, animals may become hyperthermic during washing in which case they may need to be washed and rinsed in cold water.

Fur seals, which depend on their coat for thermoregulation, may need to be placed in a drying enclosure that is warmed with an industrial pet dryer that blows room temperature air (68°F or 20°C). Animals in drying pens must be monitored for dehydration, hyperthermia, hypothermia, and alertness. Once dry and alert, fur seals can be returned to their outdoor pens.

Washing Sea Otters

Sea otters have the densest fur of any mammal, and, unlike most other marine mammals, replace their fur throughout the year instead of undergoing a seasonal molt (Tarasoff, 1974; Williams et al., 1992). Otters have guard hairs and many fine under-hairs that are microscopically interlocked to trap air, thus providing waterproofing, thermal insulation, and buoyancy. Oil contamination

causes fur clumping which leads to a loss of insulation and predisposes otters to hypothermia from the cold ocean water.

General Guidelines for Washing Sea Otters

- Anesthesia/sedation
- 2. Diluted Dawn solution
- 3. Temperature controlled warm water
- 4. Pressurized rinse (40-60 minutes)
- 5. Dry with towels and blow dryers
- 6. Anesthesia reversal

Anesthesia

Due to their aggressive temperament, sea otters generally require sedation or anesthesia to be washed. A variety of anesthetics have been used, however, the current preferred drug combination in adult sea otters for nonsurgical procedures is fentanyl (0.22 mg/kg) and diazepam (0.07 mg/kg) used together intramuscularly. The opioid antagonist naltrexone at 0.44 mg/kg is recommended for reversal, but often 3 - 4 times the total dose of fentanyl administered is needed for complete reversal (Monson et al., 2001). While sedated, supplemental oxygen is routinely provided either via facemask, or, if the sea otter is immobilized enough to tolerate it, via endotracheal tube. During sedation and cleaning, the core temperature of the sea otter must be monitored continuously because otters can become hypothermic or hyperthermic very quickly. Whenever a sea otter is sedated, bags of crushed ice should be readily available and placed under the animal's neck and flippers if hyperthermia occurs.

Washing and Rinsing

Sea otters are washed with multiple applications of diluted (5%) Dawn dishwashing detergent. Ideally, washing tables are equipped with three or four well aerated nozzles dispensing temperature controlled (28-37 °C, 80-98 °F), softened (3-5 gr.) fresh water. The water temperature affects the body temperature and needs to be adjusted according to the otter's body temperature to prevent hyper or hypothermia (Davis and Hunter, 1995; Stoskopf et al., 1997). Four to six people are required per washing table, one (with heavy gloves) specifically to hold the head and forearms. The detergent is gently massaged into the oiled fur and then rinsed off under moderate pressure (30-40 psi) with a spray nozzle. Washing should consist of a wash, rinse, wash, rinse cycle until there is no indication of oil in the rinse water and no petroleum odor on the fur. Depending on the degree of oiling, washing will usually take from 40-60 minutes. A final rinse with a spray nozzle lasting an additional 40 minutes to one hour is essential to thoroughly remove the detergent and restore the furs' water repellency. Otters are initially hand dried with dry, clean, cotton terry cloth towels. Once the bulk of the water has been absorbed, the fur is dried with commercial pet dryers that deliver a high volume of temperature controlled air (Davis and Hunter, 1995). Sea otters become increasingly prone to hyperthermia as their hair is drying and cool (room temperature) air may be necessary for drying as the sea otter's body temperature increases.

Drying

Following drying, each animal is reversed from the anesthetic and placed in a large, slat-floor kennel with a sliding top or other easily accessible dry pen for intensive care monitoring. Animals in dry holding should be closely monitored for hyperthermia and fecal, urine, or food debris must be rinsed away immediately. When fully recovered from anesthesia, otters should be offered small blocks of ice to chew on and food (Davis and Hunter, 1995). Once the animal is stable and medical conditions allow, each otter should be moved to a pool with haulout(s) serviced by

abundant, clean, chlorine-free salt water (if available). Pools must have high seawater flow rates (e.g. 5 gallons per minute for 150 gallon pool) and drain skimmers at water level to collect debris from the pool. Fecal and food contamination of the pool water can cause fur fouling and prevent restoration of water repellency. Sea otters are not waterproof after washing and drying and must reintroduce trapped air into their fur by grooming.

Post-wash monitoring and care

During rehabilitation, sea otters need to be monitored around-the-clock by qualified personnel familiar with normal sea otter behavior and who are able to recognize clinical signs of distress. Sea otters often develop hypothermia post-wash due to lack of air insulation in washed fur and inadequate grooming. Otters that appear hypothermic, having difficulty hauling out, or experiencing seizures should be immediately removed from the water and evaluated by a veterinarian. As health and fur condition improve, otters may be moved to larger pools and/or floating holding pens. All pools should have abundant haul-out space. It will generally take a minimum of seven to ten days for the fur to recover its water repellency (Tuomi et al., 1995).

Common Problems Encountered While Washing Animals

1. Oil is not coming off with Dawn

Pretreatment with canola oil, olive oil, or methyl oleate is required.

2. The animal's coat is not clean

- The animal may not have been washed or rinsed adequately. In either case, the animal may need to be re-washed or re-rinsed.
- The wash or rinse water is too hard and mineral deposits are forming on the fur. Water hardness should be rechecked to make sure it is 3-5 grains.
- The holding pool is not clean. Check whether the water is turbid or if there is fish oil
 or debris floating on the pool surface. Water flow may need to be increased or pool
 cleaned.

Nutritional Guidelines

The dietary requirements of stranded marine mammals are generally grouped into two categories according to age and nutritional needs: unweaned pups and weaned animals. Pups need special dietary formulas and feeding regimes based on species and age while free-feeding animals are generally fed a diet of good quality fish such as herring. Adult sea otters are usually fed a variety of fish and shellfish depending on their preference. Marine mammals also usually need to receive a supplemental multivitamin, vitamin E, and salt tablets (if housed in fresh water) with amounts based on species and weight. Monitoring fecal production and hydration status is especially important when beginning any formula, switching diets, or weaning animals. Recommended diets change with continued research and experience and stranding network participants should play an important role in the development of dietary protocols for each species and facility. More information can be obtained on marine mammal nutrition and energetics from Worthy (2001), and hand-rearing and artificial milk formulas from Williams and Davis (1995) for sea otters, and Townsend and Gage (2001) and Gage (2002) for pinnipeds.

Disposition

Release

The goal in rehabilitating oiled marine mammals is to release healthy animals back into their natural environment. Rehabilitators, in consultation with designated trustee representatives (NMFS/FWS) must prepare a release plan that is communicated to and authorized by the Unified Command through the Liaison Officer. Certain criteria must be met prior to releasing marine mammals back into wild populations. For those animals that do not meet release criteria, several options are available including additional rehabilitation, euthanasia, or placement in a long-term holding facility.

While little is known about optimal oiled marine mammal release criteria, current recommendations are based on information derived from the Exxon Valdez spill and husbandry practices at aquaria and rehabilitation centers in the United States. NMFS and FWS have developed guidance and criteria for release based on optimizing the chances for survival and minimizing the risk to wild populations (Best Practices for Marine Mammal Stranding Response, Rehabilitation, and Release – Standards for Release, http://www.nmfs.noaa.gov/pr/health). The Standards for Release document describes how to characterize and assess animals using several parameters.

Standards for Release

- 1. Historical Assessment
- 2. Developmental and Life History Assessment
- 3. Behavior Assessment and Clearance
- 4. Medical Assessment and Clearance
- 5. Release Logistics
- 6. Post Release Monitoring

Current criteria require that animals show normal species-specific behavior (feeding, swimming, and diving), adequate body weight for age class and species, pelage proven to be in good condition, hematological and serum chemistry values within the normal range, no evidence of infectious diseases, and physical exam findings should be unremarkable. Other ancillary tests (e.g. *Leptospira* titer, morbillivirus titer, microbiological cultures, urinalysis, fecal examinations, etc.) may also be performed on a case-by-case basis depending on individual animal and population level concerns. The Unified Command will decide upon the location of the release with guidance from the trustee agencies

Upon approval for release by UC, an exit photo of each marine mammal must be taken and specifics of the release (location, time, personnel) recorded for Natural Resource Damage Assessment purposes.

Post-release monitoring, if at all possible, should be undertaken during marine mammal releases following oil exposure using radio or satellite telemetry. This effort should focus on survival rates, behavior, and reproductive success following oil contamination and rehabilitation, thus enabling

oiled marine mammal responders to evaluate the efficacy of oiled marine mammal care. Post-release monitoring is not usually considered a response activity expense and must be funded by the stranding network participate, trustee agency or NRDA.

Mortalities

All oiled dead marine mammals should be collected from beaches and taken to a designated morgue. Dead animals should be logged in at the morgue using a Dead Marine Mammal Data Log (example in Appendix 3). Under certain circumstances, an oiled animal may need to be humanely euthanized in order to alleviate suffering. Animals that die during an oil spill response must have this disposition information recorded on their individual animal record as well as on the Live Marine Mammal Data Log (Appendix 2). The carcass should be identified with a written tag including the species name, date of stranding and/or admission, date of death, and the flipper tag (if a tag was affixed prior to death). If a flipper tag is present, it should remain with the carcass until final disposition of the carcass. The carcass should be refrigerated or kept on ice until a necropsy is performed. If a necropsy cannot be performed within 24 hours of death, the carcass needs to be frozen.

Euthanasia

During an oil spill response, there are circumstances under which it may be necessary to humanely euthanize animals. For each spill where marine mammal rehabilitation is undertaken, the rehabilitator must prepare a written euthanasia plan in consultation with the trustee representative. Euthanasia is appropriate for oiled animals with injuries that will render it unable to survive in the wild or unsuitable for use in captivity. If animals are euthanized in the field, they are collected following the procedures outlined in the Recovery and Transportation section of this document. To prevent secondary contamination or poisoning, euthanized carcasses are never left in the field.

Necropsy

Necropsies may be performed concurrent with response activities to identify cause of death in order to differentiate between a natural versus pollution related mortality. Fatalities to apparently un-oiled wildlife may necessitate necropsies to determine if death was caused by human interactions or if sub-apparent oil exposure or ingested petroleum contributed to the mortality. Additionally, captivity-related diseases may necessitate necropsies be performed on animals that die during rehabilitation to identify potential pathogens or husbandry techniques that are detrimental to recovery.

Prior to performing a necropsy on an oiled marine mammal, specific permission must be obtained from Unified Command and the appropriate NMFS/FWS enforcement officer. The spill response veterinarian-of-record should conduct or supervise all necropsies, in consultation with the designated representative FWS or NMFS enforcement officer. In most cases, a veterinary pathologist with specialized training on marine mammals will be asked to perform the necropsy. Necropsy methods and techniques are diverse, but general procedures for marine mammal necropsies can be found in Rowles et al. (2001), Galloway and Ahlquist (1997), and Geraci and Loundsbury (1993). Specific protocols have also been developed for some marine mammals including phocids (Winchell, 1990), Killer whales (Raverty and Gaydos, 2004), Right whales (McLellan et al., 2004), and Hawaiian Monk seals (Yochem et al., 2004). These species specific procedures should be followed whenever possible in order to maintain consistency with previous data. Prior to conducting a necropsy, the trustee agency and veterinarian should agree on which forms to use; which samples to collect; how those samples will be prepared (e.g., formalin or

frozen), stored, and shipped; and where samples will be analyzed. Specific oil spill necropsy information and forms are detailed in Appendix 7-9. Tissue samples for standard histopathology, disease profiling, and petroleum hydrocarbon analysis should be collected. Sampling for oil exposure, must be performed under specific conditions detailed in Appendix 7, in order to prevent contamination of the sample. Necropsy reports are filed and all samples handled and stored using appropriate chain-of-custody protocols, as discussed previously (Data Collection) and provided by the trustee representative.

Laboratories performing the petroleum analysis must be contacted as soon as possible in order to verify that sampling protocols and sample sizes are consistent with that specific laboratory requirement. Considerations in choosing the lab should include details of forensic capabilities (ability to produce legally defensible results), quality assurance and quality control (QA/QC), and consistency with the analysis of other materials from the spill. Results can vary between labs and data should be comparable between the environmental and tissues of the different species sampled. Appendix 8 lists laboratories (not an exhaustive list), with expertise in petroleum hydrocarbon chemistry that can be contacted for oil spill sample collection and analysis information. Petroleum hydrocarbon analysis is a reimbursable response expenses if pre-approved by the UC. However, often the RP (responsible party) assumes ownership of the oil and analysis may not be preformed.

Petroleum and Polycyclic Aromatic Hydrocarbons (PAH) Analysis

In general, all crude oils are mixtures of the same hydrocarbon and non-hydrocarbon compounds, but vary in the percent composition of these compounds. Natural weathering of oil in the environment also results in highly variable compositions. Because of the continual dynamic changes in spilled oil, it can be difficult to identify and quantify all PAHs potentially present in or on an animal in the aftermath of an oil spill. Oil and tissue samples collected from marine mammals can be analyzed to determine the total amount of PAHs in tissues and identify and quantify dangerous PAHs that may have caused clinical and pathological effects. Samples can also be tested to characterize and fingerprint petroleum hydrocarbons to determine their source.

Determining source-dependent petroleum exposure during an oil spill using GC/MS or HPLC techniques on marine mammal tissues requires baseline knowledge of petroleum hydrocarbon levels and composition in the spill area and of the spilled oil. At present there are few data available on PAH levels in marine mammals inhabiting North American coastal waters. Studies have only measured PAH levels in seals and whales from the Eastern Canada (Hellou et al., 1990, Zitko et al., 1998) and Northeastern United States (Lake et al., 1995). Overall, the low concentrations of bioaccumulated PAHs in tissues from these marine mammals are fairly similar to those reported in atmospheric fallout PAHs from combustion sources (Zitko et al., 1998). Alkylated and heterocyclic PAHs are the predominant forms of PAHs in oil and coal products, and can be missed if tissues are tested only for the 16 traditionally-studied, parent PAHs listed as priority pollutants by the Environmental Protection Agency (EPA) and World Health Organization (WHO) (Means 1998). Different members of the isomeric alkylated PAHs exhibit differential toxicity, diffusion, and degradation rates, further emphasizing the importance of compound-specific analysis. With the lack of baseline PAH levels from marine mammals, control samples for comparisons were harvested at the time of Exxon Valdez oil spill from animals inhabiting nearby non-oiled areas (Mulcahy and Ballachey, 1994; Frost et al., 1994).

MARINE MAMMAL OIL SPILL RESPONSE GUIDELINES

In experimental exposure studies (both immersion and ingestion) involving ringed seals (*Phoca hispida*), differences in detectability of PAHs in various tissues were noted (Engelhardt et al., 1977). In the immersion experiment, PAHs were highest in urine and bile, less elevated in blood and plasma, and lower in tissues (lowest in lung) at 2 days post-immersion. Tissue sampling in the ingestion study was limited with PAHs highest in blood, and higher in liver and blubber compared to muscle. These studies illuminate the importance of selecting appropriate tissues for PAH analysis. Specific tissue collection techniques are provided in Appendix 7.

Records

The importance of recording information cannot be over-emphasized. Record collection enhances individual animal care, response evaluations, and the ability to accurately characterize the best practices for appropriate care. In-house records are maintained at the rehabilitation facility and copies provided to the trustee agency. Final reports, including chain-of-custody and sample collection records, must be delivered to the trustee agency within 30 days of the date the Federal OSC declares the response closed.

Scientific Records

The following types of records are necessary to preserve vital information for scientific study, natural resource damage assessment, and improved rehabilitation practices and techniques:

- Oiled mammal sighting: records and maps for all reports of oiled mammals
- Search Effort Log
- Live Mammal Log
- Dead Mammal Log
- Marine Mammal Intake Form
- Rehabilitation Records: documents care for each animal, including feedings, treatments, medications, normal/abnormal activities.
- Lab Analyses Report: identifies all samples sent to labs, requested analyses, lab results.
- Marine Mammal Stranding Report Level A Data (NOAA 89-864, OMB #0648-0178)
- Marine Mammal Rehabilitation Disposition Report (NOAA 89-878, OMB #0648-0178)
- Human Interactions Form
- Necropsy Report

References

- Ainley, D.G., G.W. Page, L.T. Jones, L.E. Stenzel, and R.L. LeValley. 1980. Beached marine birds and mammals of the North American West Coast: a manual for their census and identification. U.S. Department of the Interior, U.S. Fish and Wildlife Service, Biological Services Program, FWS/OBS-80/03. 207p.
- Benz, C.T. and R.L. Britton. 1995. Sea otter capture. In *Emergency Care and Rehabilitation of Oiled Sea Otters: A Guide for Oil Spills Involving Fur-bearing Marine Mammals*, T.M. Williams and R.W. Davis, eds., Fairbanks, AK: University of Alaska Press. pp. 23-37.
- Bossart, B.D., T.H. Reidarson, L.A. Dierauf, B.A. Duffield. 2001. Clinical Pathology. In *CRC Handbook of Marine Mammal Medicine*. L.A. Dierauf and F.M.D Gulland, eds., Boca Raton, FL: CRC Press, Inc. pp. 383-436.
- Clumpner, C. 1991. Water hardness and waterproofing of oiled birds: lessons from the Nestucca, Exxon Valdez, and the American Trader spills. In *The Effects of Oil on Wildlife: Research, Rehabilitation & General Concerns*, J. White, ed., Hanover, PA: The Sheridon Press. pp. 101-102.
- Davis, J.E., and S.S. Anderson. 1976. Effects of oil pollution on breeding grey seals. *Marine Pollution Bulletin* 7, 2761-2767.
- Davis R.W. and C.W. Davis. 1995. Facilities for Oiled Sea Otters. In Emergency Care and Rehabilitation of Oiled Sea Otters: A Guide for Oil Spills Involving Fur-bearing Marine Mammals, T.M. Williams and R.W. Davis, eds. Fairbanks, AK: University of Alaska Press. pp. 159-175.
- Davis, R.W. and L. Hunter. 1995. Cleaning and Restoring the Fur. In *Emergency Care and Rehabilitation of Oiled Sea Otters: A Guide for Oil Spills Involving Fur-bearing Marine Mammals*, T.M. Williams and R.W. Davis, eds. Fairbanks, AK: University of Alaska Press. pp. 95-102.
- Dierauf, L.A. and F.M.D. Gulland, eds. 2001. CRC Handbook of Marine Mammal Medicine. Boca Raton, FL: CRC Press, Inc. 1063p.
- Duffy, L.K., R.T. Bowyer, J.W. Testa, and J.B. Faro. 1993. Differences in blood haptoglobin and length-mass relationships in river otters (*Lutra canadensis*) from oiled and nonoiled areas of Prince William Sound, Alaska. *Journal of Wildlife Diseases* 29, 353-359.
- Duffy, L.K., R.T. Bowyer, J.W. Testa, and J.B. Faro 1994. Chronic effects of the *Exxon Valdez* oil spill on blood and enzyme chemistry of river otters. *Environmental Toxicology and Chemistry* 13, 643-6470.
- Engelhardt, F.R. 1982. Hydrocarbon metabolism and cortisol balance in oil-exposed ringed seals, *Phoca hispida. Comparative Biochemistry and Physiology. C: Comparative Pharmacology* 72 (1), 133-136.

- Engelhardt, F.R., J.R. Geraci, and T.G. Smith. 1977. Uptake and clearance of petroleum hydrocarbons in the ringed seal, *Phoca hispida. Journal of the Fisheries Research Board of Canada* 34, 1143-1147.
- Frost, K.J., C.A. Manen, and T.L. Wade. 1995. Petroleum hydrocarbons in tissues of harbor seals from Prince William Sound and the Gulf of Alaska. In *Marine Mammals and the Exxon Valdez*, T. R. Loughlin, ed., San Diego: Academic Press. pp. 331-358.
- Gage, L.J., ed. 2002. Hand-Rearing Wild and Domestic Mammals. Ames, IA: Iowa State Press. 279p.
- Galloway, S.B., and J.E. Ahlquist, eds. 1997. *Marine Forensics Manual, Part 1 Marine Mammals*. National Marine Fisheries Service, Southeast Fisheries Science Center, Charleston laboratory, Charleston, SC, 90p.
- Geraci, J. R., and T. G. Smith. 1976. Direct and indirect effects of oil on ringed seals (*Phoca hispida*) of the Beaufort Sea. *Journal of the Fisheries Research Board of Canada* 33, 1976-1984.
- Geraci, J.R., and D.J. St. Aubin. 1988. *Synthesis of effects of oil on marine mammals*. Ventura, CA: Battelle Memorial Institute. Final report. MMS 88-0049
- Geraci, J.R., and D.J. St. Aubin. 1990. Sea Mammals and Oil: Confronting the Risks. San Diego: Academic Press. 221p.
- Geraci, J. R., and T. D. Williams. 1990. Physiologic and toxic effects on sea otters. In *Sea mammals and Oil: Confronting the Risks*. D.J. St. Aubin and J.R. Geraci, eds., San Diego: Academic Press. pp. 211-221.
- Geraci, J.R. and V.J. Lounsbury. 1993. *Marine Mammals Ashore: A Field Guide for Strandings*. Galveston, TX: Texas A&M Sea University Sea Grant Publication. 305p.
- Haulena, M. and R.B. Heath. 2001. Anesthesia. In *CRC Handbook of Marine Mammal Medicine*. L.A. Dierauf and F.M.D Gulland, eds., Boca Raton, FL: CRC Press, Inc. pp. 655-684.
- Hellou, J., G. Stenson, I. H. Ni, and J.F. Payne. 1990. Polycyclic aromatic hydrocarbons in muscle tissue of marine mammals from the Northwest Atlantic. *Marine Pollution Bulletin* 21 (10), 469-473.
- Lake, C.A., J.L. Lake, R. Haebler, R. McKinney, W.S. Boothman, and S.S. Sadove. 1995. Contaminant levels in harbor seals from the northeastern United States. Archives of Environmental Contamination and Toxicology 29, 128-134.
- Lipscomb, T.P., R.K. Harris, R.B. Moeller, J.M. Pletcher, R.J. Haebler, and B.E. Ballachey. 1993. Histopathologic lesions in sea otters exposed to crude oil. *Veterinary Pathology* 30 (1), 1-11.
- Loughlin, T. R., ed. 1994. *Marine mammals and the Exxon Valdez*. Orlando, Florida: Academic Press, Inc. 395p.
- Lowry, L.F., K.J. Frost, and K.W. Pitcher. 1994. Observations of oiling of harbor seals in Prince William Sound. In *Marine mammals and the Exxon Valdez*. T. R. Loughlin, ed., San Diego, New York: Academic Press. pp. 209-225.

- NRT, National Response Team. 2004. ICS/UC Technical Assistance Document. website: http://www.nrt.org/
- Means, J.C. 1998. Compound-specific gas chromatographic-mass spectrometric analysis of alkylated and parent polycyclic aromatic hydrocarbons in waters, sediments, and aquatic organisms. *Journal of AoAC International* 81, 657-672.
- McLellan, W.A., Rommel, S.A., Moore, M., Pabst, D.A. 2004. Right Whale Necropsy Protocol. Final report to NOAA Fisheries for contract #40AANF112525. 51p.
- Monson D.H., C. McCormick, and B.E. Ballachey. 2001. Chemical anesthesia of northern sea otters (Enhydra lutris): results of past field studies. *Journal of Zoo and Wildlife Medicine* 32(2),181-189.
- Mulcahy, D.M., and B.E. Ballachey. 1995. Hydrocarbon residues in sea otter tissues. In *Marine Mammals and the Exxon Valdez*. T. R. Loughlin, ed., San Diego: Academic Press. pp. 313-330.
- Raverty, S.A., and J.K. Gaydos. 2005. Killer Whale Necropsy and Disease Testing Protocol. UC Davis Wildlife Health Center, Sea Doc Society. 61p. http://mehp.vetmed.ucdavis.edu/pdfs/orcanecropsyprotocol.pdf.
- Rash, J.A., C.R. McCormick, R. Alexander, S.J. Nichol, and D.C. Perrollaz. 1990. Coat Gradation and Conditioning of Sea Otters at the Seward Rehabilitation Center. In Sea Otter Symposium: Proceedings of a Symposium to Evaluate the Response Effort on Behalf of Sea Otters after the T/V Exxon Valdez Oil Spill into Prince William Sound. Anchorage, AK: US Fish and Wildlife Service. Biological Report 90 (12).
- Rowles, T.K., R.M. Van Dolah, and A.A. Hohn. 2001. Gross Necropsy and Specimen Collection Protocols. In *CRC Handbook of Marine Mammal Medicine*. L.A. Dierauf and F.M.D Gulland, eds., Boca Raton, FL: CRC Press, Inc. pp. 449-470.
- Reeves, R.R., B.S. Stewart, and S. Leatherwood. 1992. *The Sierra Club Handbook of Seals and Sirenians*. Sierra Club Books, San Francisco. 359p.
- Reidman, M. 1990. *The Pinnipeds: Seals, Sea Lions and Walruses*. Berkeley, CA: University of California Press, pp. 16-17.
- Ridgeway, S.H. 1972. Homeostatis in the aquatic environment. In *Mammals at Sea: Biology and Medicine*. S.H. Ridgeway, ed., Springfield, II: Charles C. Thomas
- Smith, T.G., and J. R. Geraci. 1975. The effect of contact and ingestion of crude oil on ringed seals of the Bearfort Sea. *Bearfort Sea Project*, Tech. Rep. No. 5. Inst. Ocean Sci., Sidney, British Columbia.
- Sparker, T.R., L.F. Lowry, and K.J. Frost. 1994. Gross and histopathological lesions found in harbor seals. In *Marine mammals and the Exxon Valdez*. T. R. Loughlin, ed., San Diego: Academic Press. pp. 281-312.

- St. Aubin, D.J. 1990. Physiologic and Toxic Effects on Pinnipeds. In *Sea Mammals and Oil: Confronting the Risks*. J.R. Geraci and D.J. St. Aubin, eds., San Diego: Academic Press. pp. 103-125.
- Stoskopf M.K., L.H. Spelman, P.W. Sumner, D.P. Redmond, W.J. Jochem, and J.F. Levine. 1997. The impact of water temperature on core body temperature of North American river otters (Lutra canadensis) during simulated oil spill recovery washing protocols. *Journal of Zoo and Wildlife Medicine* 28(4), 407-12.
- Tarasoff, F.J. 1974. Anatomical adaptions in the river otter, sea otter, and harp seal with reference to thermal regulation. In *Functional Anatomy of Marine Mammals*. R.J. Harrison, ed., London: Academic Press, pp. 111-142.
- Townsend, F.I. and L. J. Gage. 2001. Hand-rearing and artificial milk formulas. In *CRC Handbook of Marine Mammal Medicine*. L.A. Dierauf and F.M.D Gulland, eds., Boca Raton, FL: CRC Press, Inc. pp. 829-849.
- Tuomi, P.A., S. Donoghue, and J.M. Otten-Stanger. 1995. Husbandry and Nutrition. In *Emergency Care and Rehabilitation of Oiled Sea Otters: A Guide for Oil Spills Involving Fur-bearing Marine Mammals*. T.M. Williams and R.W. Davis, eds., Fairbanks, AK: University of Alaska Press. pp. 103-119.
- Williams, T.D., D.D. Allen, J.M. Groff, and R.L. Glass. 1992. An analysis of California sea otter (*Enhydra lutris*) pelage and integument. *Marine Mammal Science* 8(1), 1-18.
- Williams, T.M. and R.W. Davis, eds. 1995. *Emergency Care and Rehabilitation of Oiled Sea Otters: A Guide for Oil Spills Involving Fur-bearing Marine Mammals*. Fairbanks, AK: University of Alaska Press Fairbanks. 279p.
- Williams, T.D. and D.C. Sawyer. 1995. Physical and chemical restraint. In *Emergency Care and Rehabilitation of Oiled Sea Otters: A Guide for Oil Spills Involving Fur-bearing Marine Mammals*, T.M. Williams and R.W. Davis, eds., Fairbanks, AK: University of Alaska Press. pp. 39-43
- Williams, T.D., J.F. McBain, P.A. Tuomi, and R.K. Wilson. 1995. Initial clinical evaluation, emergency treatments, and assessment of oil exposure. In *Emergency Care and Rehabilitation of Oiled Sea Otters: A Guide for Oil Spills Involving Fur-bearing Marine Mammals.* T.M. Williams and R.W. Davis, eds., Fairbanks, AK: University of Alaska Press. pp. 45-57.
- Winchell, J.M. 1990. Field Manual for Phocid Mecropsies (specifically *Monachus schauinslandi*). U.S. Dep. Commer., NOAA Tech. Memo., NOAA-TM-NMFS-SWFSC-146, 55p.
- Worthy, G.A. 2001. Nutrition and energetics. In *CRC Handbook of Marine Mammal Medicine*. L.A. Dierauf and F.M.D Gulland, eds., Boca Raton, FL: CRC Press, Inc. pp. 791-798
- Yochem, P.K., R.C. Braun, B. Ryon, J.D. Baker, and G.A. Antonelis. 2004. Contingency Plan for Hawaiian Monk Seal Unusual Mortality Events. U.S. Dep. Commer., NOAA Tech. Memo., NOAA-TMNMFS-PIFSC-2, 297p.
- Zitko, V., G. Stenson, and J. Hellou. 1998. Levels of organochlorine and polycyclic aromatic compounds in harp seal beaters (Phoca groenlandica). *Science of the Total Environment* 221, 11-29.

Appendices

- 1. Search Effort Log
- 2. LIVE Marine Mammal Data Log Form
- 2b. LIVE Marine Mammal Data Log Form, page 2
- 3. DEAD Marine Mammal Data Log Form
- 3b. DEAD Marine Mammal Data Log Form, page 2
- 4. Oiled Marine Mammal Intake Form
- 5. Oiled Marine Mammal Daily Progress Form
- 6. Oiled Marine Mammal Evidence Collection Protocol
- 7. Petroleum Hydrocarbon Tissue Sampling Protocol
- 8. Oil Spill Response Laboratories and Supplies
- 9. Oiled Marine Mammal Necropsy Form
- 10. Chain of Custody Form
- 10b. Chain of Custody Form, page 2

Appendix 1. Search Effort Log

Search Effort Log

Please record all beaches searched even if no animals are found.

Spill	Name:	Date:	
Search	ners:		

Note: Time should include all time spent on the beach, even when backtracking. North and south endpoints should be GPS pts. If not, please provide a good description of the area covered. For collected animals, put GPS location here.

	Beach Name	Start Time	End Time	North/West Extreme (Lat/Long)	South/East Extreme (Lat/Long)	Total Distance Searched	Method (foot, ATV, scan)	Mammals Collected Note: (live/ dead, GPS, ID #)
A								
В								
C								
D								
E								
F								
G								
Н								
Ι								
J								
K								

Appendix 2. Live Marine Mammal Data Log

Oiled Marine Mammal Data Log: LIVE Animals

Oil Spill Name:	ne:			Facility:					
Intake Log Number (L-xxxx)	Date Collected (m/d/y)	Time Coll'ted (24 hr)	First Initial & Last Name of Collector	Beach Search Number	Collection Location (Beach Name)	GPS Coordinates (N) GPS Coordinates (W)	Field Tag #	Date Arrived (m/d/y)	Time Arrived (24 hr)
γ·									;==
		1							

Front Side of Page of

Oiled Marine Mammal Data Log: LIVE Animals (continued from front side)

	ase Morgue 3# ID						
	Disposition Release Status Tag #						
	Disposition Date (m/d/y)						
	Sample/ Photo Taken? (Y/N)						
	% Oiled						
	Tag Color/#					, =,	
	Level A Field #					-	-
Facility:	Species						
	First Initial & Last Name of Examiner						
	Time Processed (24 hr)						
	Date Processed (m/d/y)						
Oil Spill Name:	Intake Log Number						

Appendix 3. Dead Marine Mammal Data Log

Oiled Marine Mammal Data Log: DEAD Animals

Oil Spill Name:				Facility:								
Date Toollected Co(m/d/y) (2	Time Coll'ted (24 hr)	First Initial & Last Name of Collector	Beach Search #	Collection Location (Beach Name)	GPS Coordinates (N) / (W)	Tag # (Field or Temp w/	Date Arrived (m/d/y)	Time Arrived (24 hr)	Date Proc'ed (m/d/y)	Time Proc'ed (24 hr)	Name of Processor	Species
ı				(Pi) + 4021 L	30 000							

Oiled Marine Mammal Data Log: DEAD Animals (continued from front side)

Oil Spill Name:	Щe:						Facility:								
Intake Log Number (D-xxxx)	Condition	Scavenging	engið gniliO	bəliO %	Depth Oiled	Sample/ Photo Taken? (Y/N)	Level A Field #	Tag #	Age	Sex	SL (cm)	AG (cm)	Morgue ID	Necropsy (Y/N)	Notes (any other observations, contamination by petroleum products such as plastic or another specimen)
						a a	Back Side of Page	of Page		of					

		Oiled Marine Ma	mmal Inta	ake Form
Spill N	lame:		Level A Field #:	Log Number:
URE	Capture Date/Time:		Capture Location	n:
CAPTURE	Field Band:		Collector:	
SSING	Intake Date/Time:		Species:	
PROCESSING	Tag Color/#:		Examiner's Signo	ature:
D	Signs of Oiling	Oil Visible Skin Burns Smell	Area Oiled	Head Body Multiple Entire
EXT. OIL ID	Oil Color	Black Brown Clear Other	Depth of Oiling	Deep Moderate Surface
(i)	% Oiled	<2% 2-25% 26-50% 51-75% 76-100%	Samples	Hair Swab Photo
	Weight/Temp.	grams °F	Age	Pup Sub-adult Adult Unknown
	Std Length/Girth	cm cm	Sex	Male Female
	Heart Rate	WNL beats/min.	Body Condition	Normal Thin Emaciated
	Resp. Rate	WNL breaths/min.	Attitude	BAR QAR Nonresponsive Seizing
	Dehydration	None Mild Moderate Severe	CRT/mm color	Sec. / Pink Pale White Purple
W	Human Interaction	☐ Yes ☐ No Type: Boat Collision, Shot, Fisl	neries, Other:	
PHYSICAL EXAM	Neurologic	NSF Other:		
HYSIC	Head/Mouth	NSF Other:		
_	Eyes/Ears	NSF Other:		
	Heart/Lungs	NSF Other:		
	Gastrointestinal	NSF Other:		
	Musculo-skeletal	NSF Other:		
	Integument	NSF Other:		
	Comments			
TX-DX	Blood taken? HCT	LTT RTT GTT Toxiban: yes	no time:	
<u>~</u>	Pre-wash Exam:	Veterinarian Signature	e Washed :	Weight: Bloodwork Attached □
Z		Veterinarian Signature	n Date:	Weight: Bloodwork Attached □
DISPOSITION	Disposition Date:	Disposition Location:		
DISP	Disposition Status: R			AINED Necropsied by:
	Flipper Tag No.:	Location: RF	LF	RH LH

Appendix 5. Oiled Marine Mammal Daily Progress Form

		Daily Progress Form Log#	Species.
Date	Treatment and Progres	ss Notes	In
			- 11

Appendix 6. Oiled Marine Mammal Evidence Collection Protocol

The photograph and oil sample are both considered to be legal evidence therefore it is important that the following procedures are followed closely.

Photograph Evidence

- 1. Use a Polaroid camera (if possible).
- 2. Photograph should include the entire animal, highlighting the oiled region, and if possible, the tag number.
- 3. Label the photograph with Spill Name, Date, Species, Log #, Capture Location, and Tag # and Color.

Sample Collection Techniques for Visible Oiling

- 1. Scrape visible oil from fur/skin with wooden spatula (tongue depressor).
- 2. Place oil covered spatula in solvent-rinsed glass jar with a Teflon-lined lid (e.g. I-Chem) and break off the remaining un-oiled portion, allowing the lid to close. If jar is not available, wrap sample in aluminum foil (dull side to sample).

Note: Avoid touching /contaminating oil sample with your nitrile gloves.

- 3. Label the glass jar (use waterproof labels).
 - Label must include: Spill Name, Log #, Species, Tag #, Arrival Date, Sampling Date, and Capture Location.
- 4. Fill out Custody Seal and apply it across the lid of the jar and onto the sides of the glass.
- 5. Keep sample refrigerated or on ice until it can be stored.
- 6. Lock sample in a -20°C (or colder) freezer.

Sample Collection Techniques for No Visible Oiling

- 1. Rub an affected area with a 4x4 fiberglass or cotton cloth (or gauze) with sterile forceps or hemostats that have been cleaned with isopropyl alcohol.
 - **Note:** Do not allow the nitrile gloves to touch the oiled area or the cloth.
- 2. Place the oiled covered cloth into a solvent-rinsed glass jar with a Teflon-lined lid.
- 3. Seal and fill out the information on the waterproof label (as above).
- 4. Fill out the Custody Seal and apply it across the lid of the jar and onto the sides of the glass.
- 5. Keep sample refrigerated or on ice until it can be stored
- 6. Lock sample in a -20°C (or colder) freezer.

All evidence should be securely stored and refrigerated/frozen until the Wildlife Branch Director provides further instructions. If samples are to be sent for analysis, a Chain of Custody Form is required.

Appendix 7. Petroleum Hydrocarbon Tissue Sampling Protocol

Supplies for sampling

All instruments used in handling (e.g. scalpels and forceps, cutting boards) or storing (e.g. jars, foil, sheets) samples must be made of a non-contaminating material consisting of stainless steel, glass, Teflon, or aluminum.

- Solvent-rinsed glass containers with Teflon-lined lids for tissues
- Solvent-rinsed Teflon sheets for tissues
- Aluminum foil (if Teflon sheets are not available) sample to the dull side
- Sterile syringes and needles
- Amber glass vials or glass vials covered with foil with Teflon lids (for bile, urine)
- Teflon screw top vials (for blood storage and urine)
- Stainless steel scalpels, knifes, forceps
- Isopropyl alcohol (99.9% pesticide free IPA) to rinse instrument
- Wooden tongue depressors (can be used to handle tissues if necessary)
- Whirl-pak bags or Zip-lock freezer bags
- 10% buffered formalin and appropriate containers for histopathology samples
- Permanent marker or pen
- Evidence/Custody tape and labels
- Sample Log/Chain of Custody forms

Sampling Protocol

Tissues to collect for petroleum hydrocarbon analysis in order of preference:

- a. bile
- b. urine
- c. whole blood
- d. stomach and intestinal contents
- e. blubber/fat
- f. liver
- g. kidney
- h. lung
- i. intestine
- j. brain
- k. muscle
- i. Samples taken for analysis should only be collected from **alive** or **freshly dead animals**. If a necropsy cannot be performed within 24 hrs after death, the carcass should be frozen for later examination.
- ii. Recommended minimum sample size is 10-20 g of tissues (approx. 1-2 tablespoons) and 5 ml for fluids (blood, urine, bile, feces, stomach contents). However, analysis can be performed on as little as 100 μL of bile; therefore collect whatever amount is present.

Appendix 7. Petroleum Hydrocarbon Tissue Sampling Protocol, page 2

- Fluids such as blood, urine, and bile should be collected using sterile syringes or pipettes and transferred to Teflon vials (blood) or amber glass vials (bile, urine).
- iv. Use powder-free nitrile gloves. Vinyl gloves are an acceptable alternative. Avoid contact of gloves with samples.
- v. Scalpels, knifes, and cutting tools used for tissue collection should be cleaned and rinsed with isopropyl alcohol between tissues. If heavily contaminated with oil, instruments can be cleaned with detergent (e.g. Dawn), rinsed with water, and then rinsed with alcohol.
- vi. Samples are stored preferably in solvent-rinsed Teflon-lined glass jars, labeled, and secured with evidence tape/custody seal. If glass jars are not available, samples can be placed in Teflon sheets or aluminum foil (dull side to sample) and stored in whirl-paks/freezer bags.
- vii. If samples/tissues have come in contact with a contaminating material (e.g. plastic bag), collect and store a representative example of that material (e.g. plastic bag) using the same method as for collecting tissues.
- viii. Collect a representative sample of each tissue (< 1 cm thick) preserved in 10% buffered formalin for histopathology. Duplicate hydrocarbon and histology samples whenever possible.
- ix. Each sample must be labeled with **Spill Name**, **Log #**, **Level A Field #**, **Species**, **Tag#**, **Arrival Date**, **Sampling Date**, and **Capture Location** and securely stored.
- x. Samples for PAH analysis should be chilled immediately on ice/refrigeration and then frozen as soon as possible to -20°C or colder in a locked freezer. Histopathology samples are stored at room temperature.

All evidence should be securely stored and refrigerated/frozen until the Wildlife Branch Director provides further instructions. If samples are transferred to a different location or sent for analysis, a Chain of Custody form is required. A Chain of Custody form can be found in this document, but are often provided by the laboratory.

Shipping:

Ship samples frozen on blue ice or with ~5 lbs dry ice according to laboratory specification using Federal Express (FedEx). FedEx follows IATA regulations for shipping hazardous materials and maintains chain of custody record by tracking packages.

Sampling supplies such as jars, label, and custody seals are often supplied by the analytical laboratory and are produced by:

I-Chem[™] Brand, Certified 300 Series jars Order: 1-800-451-4351, www.ichembrand.com

Appendix 8. Oil Spill Response Laboratories

Laboratories with tissue petroleum hydrocarbon analysis expertise

Northwest Fisheries Science Center	Alaska Fisheries Science Center
2725 Montlake Boulevard East	Auke Bay Laboratory
Seattle, WA 98112-2097	11305 Glacier Highway
Jon Buzitis, (206) 860-3309	Juneau, Alaska 99801-8626
Gina Ylitalo, (206) 860-3325	Jeep Rice, (907) 789-6020
Petroleum Chemistry Laboratory	TDI-Brooks International
Office of Spill Prevention and Response	1902 Pinon
California Department of Fish and Game	College Station, TX 77845
1995 Nimbus Rd	(979) 693-3446
Rancho Cordova, CA 95670	Thomas McDonald, (979) 220-3821
(916) 358-2803	
Alpha Woods Hole Laboratories	Zymax Forensics
375 Paramount Drive	71 Zaca Lane
Raynham, MA 02767	San Luis Obispo, CA 93401
Peter Kane, (508) 822-9300	(805) 544-4696
	Alan Jeffrey, (805) 546-4693
Mote Marine Laboratory	Geochemical & Environmental Research
1600 Ken Thompson Parkway	Group (GERG)
Sarasota, Florida 34236	Texas A&M University
(941) 388-4312	833 Graham Road
Dana Wetzel, (941) 388-4441	College Station, Texas 77845
	(979) 862-2323

The laboratory should be able to perform analysis of the 16 traditionally-studied, parent PAHs listed as priority pollutants by the Environmental Protection Agency (EPA) in addition to the 44 alkylated and heterocyclic PAHs.

Unified Command and Trustee Agencies will make final decision on laboratory use.

Appendix 9. Oiled Marine Mammal Necropsy Form

Oi	led Marii	ne Mamn	nal	Form completed	by:	Da	ite:
	Gross Neci	ropsy Report		Enforcemnent O	fficer:	-	
Spill Name:				Strand/Capture I	ocation:		
Animal Log#	3			Collecters Name	.		
Level A Field	#	Tag #		Intake date:			Euthanasia
Species:		72		Death date:		Time:	□yes
Sex:		Age:		Post mortem dat	e:	Time:	□no
Weight:	ko		ctual)	Carcass Classi		Frozen:	ves □no
SON: emac						intact), 4-poor, 5	
Measurement		Blubber der		Photographs:		miaci), 4-pooi, 3	- mummmed
	- 18		the second second	Radiographs:			
SL cm		UG cm	XG cm	Radiographs.			
Clinical signs/c							
Antibiotics give							
Pertinent lab re	esults						
GROSS NECF	ROPSY ABNO	RMALITIES:					
£							
-							
HYDROCARB	ON ANALYSIS	SAMPLES		MICROBIOLOG	Y	SWABS: otl	her
bile	kidney	blubber/fat		Lung 🗆			
blood	muscle	other:		Liver 🗆		194	
urine	lung			other □			
liver	intestine			10!			
HISTOLOGY S	e e e e e e e e e e e e e e e e e e e	w.run	A 400 00	With the Mile California	0.15.00	Laine market	
lung	thyroid	ileum	kidney	mammary gland	muscle	LYMPH NODE:	
trachea	tonsil	colon	ureter	adrenal	gonad	colonic	gastric
heart	tongue	pancreas	urinary bladder	skin	prostate	sublumbar	hepatic
aorta	esophagus stomach	spleen liver	urethra blubber	eye (L/R) fatsite:	uterus	inguinal axillary	mediastinal submandibular
pulmonary artery thymus	duodenum	gall bladder	bone marrow	ial-site.	∨agina cervix	mesenteric	tracheobronchial
salivary gland	jejunum	brain	spinal cord	whole repro	penis	mesentene	nas reconcilial
other:	3.43.55.420.00	20.00	altin can part at	3.000 20 S.M. 20	Fame		
Cause of deat	th (preliminar	y diagnosis):					
Examiner:			Examiner's	signature:		Date:	

Appendix 10. Chain of Custody Form

DATE AND OF SEIZUR		DUTY STATIC	DN:	EVIDENCE/PRO	OPERTY SEIZED BY:
or location) TA RE			(person and/ DEFENI	DANT/COMPANY NAM	Æ AND REMARKS:
ITEM NO:	DESCRIPT	TON OF EVIDI	ENCE/PROPERTY (incl	ude Seizure Tag numbers a	nd any serial numbers):
ITEM NO:	FROM (PRIN)	' NAME, AGENCY)	RELEASE SIGNATURE	RELEASE DATE:	DELIVERED VIA:
ITEM NO:		'NAME, AGENCY)	RELEASE SIGNATURE RECEIPT SIGNATURE	RELEASE DATE: RECEIPT DATE:	DELIVERED VIA: FEDEX U.S. MAIL IN PERSON OTHER:
ITEM NO:	TO (PRINT NA				FEDEX U.S. MAIL IN PERSON

Appendix 10b. Chain of Custody Form, page 2

ITEM NO: FROM: (PRINT NAME, AGENCY) RELEASE SIGNATURE: RECEIPT DATE: DELIVERED FEDEX U.S. MAI IN PERSO OTHER: TO: (PRINT NAME, AGENCY) RECEIPT SIGNATURE: RELEASE DATE: DELIVERED FEDEX U.S. MAI IN PERSO OTHER: TO: (PRINT NAME, AGENCY) RECEIPT SIGNATURE: RECEIPT DATE: DELIVERED FEDEX U.S. MAI IN PERSO OTHER: TO: (PRINT NAME, AGENCY) RECEIPT SIGNATURE: RECEIPT DATE: DELIVERED FEDEX U.S. MAI IN PERSO OTHER: TO: (PRINT NAME, AGENCY) RECEIPT SIGNATURE: RECEIPT DATE: DELIVERED FEDEX U.S. MAI IN PERSO OTHER TO: (PRINT NAME, AGENCY) RECEIPT SIGNATURE: RECEIPT DATE: DELIVERED FEDEX U.S. MAI IN PERSO OTHER TO: (PRINT NAME, AGENCY) RECEIPT SIGNATURE: RECEIPT DATE: DELIVERED FEDEX U.S. MAI IN PERSO OTHER	L DN D VIA: L
TO: (PRINT NAME, AGENCY) RECEIPT SIGNATURE RECEIPT DATE: IN PERSO OTHER: IN PERSO OTHER: DELIVERE FEDEX U.S. MAI IN PERSO OTHER: ITEM NO: FROM: (PRINT NAME, AGENCY) RECEIPT SIGNATURE: RECEIPT DATE: DELIVERE FEDEX U.S. MAI IN PERSO OTHER: TO: (PRINT NAME, AGENCY) RECEIPT SIGNATURE: RELEASE DATE: DELIVERE FEDEX U.S. MAI IN PERSO OTHER: DELIVERE FEDEX U.S. MAI IN PERSO OTHER TO: (PRINT NAME, AGENCY) RECEIPT SIGNATURE: RECEIPT DATE: DELIVERE FEDEX U.S. MAI IN PERSO OTHER TO: (PRINT NAME, AGENCY) RELEASE SIGNATURE: RELEASE DATE: DELIVERE FEDEX U.S. MAI IN PERSO OTHER TO: (PRINT NAME, AGENCY) RELEASE SIGNATURE: RELEASE DATE: DELIVERE FEDEX U.S. MAI IN PERSO OTHER	O VIA:
TO: (PRINT NAME, AGENCY) RECEIPT SIGNATURE: RECEIPT DATE: TO: (PRINT NAME, AGENCY) RELEASE SIGNATURE: RELEASE DATE: DELIVERE FEDEX U.S. MAI IN PERSO OTHER: DELIVEREI FEDEX U.S. MAI IN PERSO OTHER: TO: (PRINT NAME, AGENCY) RECEIPT SIGNATURE RECEIPT DATE: DELIVEREI FEDEX U.S. MAI IN PERSO OTHER TO: (PRINT NAME, AGENCY) RELEASE SIGNATURE: RELEASE DATE: DELIVEREI FEDEX U.S. MAI IN PERSO OTHER TO: (PRINT NAME, AGENCY) RELEASE SIGNATURE: RELEASE DATE: DELIVEREI FEDEX U.S. MAI IN PERSO OTHER	L
TO: (PRINT NAME, AGENCY) RECEIPT SIGNATURE: RECEIPT DATE: IN PERSO OTHER: IN PERSO OTHER: RELEASE DATE: DELIVEREI FEDEX U.S. MAIN PERSO OTHER TO: (PRINT NAME, AGENCY) RECEIPT SIGNATURE RECEIPT DATE: DELIVEREI FEDEX U.S. MAIN PERSO OTHER TO: (PRINT NAME, AGENCY) RELEASE SIGNATURE: RELEASE DATE: DELIVEREI FEDEX U.S. MAIN PERSO OTHER TO: (PRINT NAME, AGENCY) RELEASE SIGNATURE: RELEASE DATE: DELIVEREI FEDEX U.S. MAIN PERSO U.S. MAIN PERSON U.S. MA	
TO: (PRINT NAME, AGENCY) RECEIPT SIGNATURE RECEIPT DATE: DELIVEREI FEDEX U.S. MAI IN PERSO OTHER TO: (PRINT NAME, AGENCY) RELEASE SIGNATURE: RELEASE DATE: DELIVEREI FEDEX U.S. MAI IN PERSO U.S. MAI IN PE	
TO: (PRINT NAME, AGENCY) RECEIPT SIGNATURE RECEIPT DATE: IN PERSONTHER TO: (PRINT NAME, AGENCY) RECEIPT SIGNATURE: RECEIPT DATE: IN PERSONTHER DELIVERED FEDEX U.S. MAI IN PERSONTHER	
TO: (PRINT NAME, AGENCY) RECEIPT SIGNATURE: RECEIPT DATE: DELIVEREI FEDEX U.S. MAI IN PERSO	
TO: (PRINT NAME, AGENCY) RECEIPT SIGNATURE: RECEIPT DATE: IN PERSO	
OTHER:	
ITEM NO: FROM: (PRINT NAME, AGENCY) RELEASE SIGNATURE: RELEASE DATE: DELIVEREI FEDEX U.S. MAI	
TO: (PRINT NAME, AGENCY) RECEIPT SIGNATURE RECEIPT DATE: IN PERSO OTHER:	
ITEM NO: FROM: (PRINT NAME, AGENCY) RELEASE SIGNATURE: RELEASE DATE: DELIVEREI FEDEX	
TO: (PRINT NAME, AGENCY) RECEIPT SIGNATURE: RECEIPT DATE: U.S. MAI IN PERSO OTHER:	

Intentional Blank Page

APPENDIX M

SOCIOECONOMIC INFORMATION SUMMARY TABLES

Table 1: Summary of overall statewide information on veterinary services

State	Number of	Revenues and Receipts	Annual Payroll	Number of Paid
	Establishments	(\$000's)	(\$000's)	Employees
Atlantic/Gulf of				
Mexico Region				
Alabama	470	215,658	66,007	3,647
Connecticut	308	278,984	101,581	3,555
Delaware	57	54,598	19,773	760
Florida	1,665	1,027,526	337,264	14,363
Georgia	721	456,376	157,582	7,242
Louisiana	393	191,983	58,361	3,231
Maine	149	96,997	34,837	1,298
Maryland	466	350,277	129,439	5,218
Massachusetts	448	374,325	145,196	5,371
Mississippi	238	104,586	31,209	1,642
New Hampshire	155	109,833	36,762	1,467
New Jersey	548	487,464	185,615	6,126
New York	1,130	934,481	321,104	12,124
North Carolina	720	510,742	180,959	8,000
Pennsylvania	940	618,142	205,655	8,884
Rhode Island	75	56,751	20,800	766
South Carolina	326	189,719	61,557	3,060
Texas	2,010	1,224,701	389,384	17,405
Virginia	684	503,041	191,682	8,221
Puerto Rico	85	23,846	4,257	302
Virgin Islands ¹	9	3,330	845	35
Pacific Region				
Alaska	60	40,411	15,051	621
California	2,445	1,948,390	660,464	24,733
Oregon	464	306,031	105,358	4,624
Washington	685	439,702	139,487	6,041
Pacific Islands				
Region				
Hawaii	77	51,308	16,447	656
Guam	4	2,078	595	37
American Samoa ¹	4	59	1	2
Commonwealth of				
the Northern				
Mariana Islands ¹	8	1,780	450	34
2002 Economic Consus		·		

2002 Economic Census

North American Industry Classification System (NAICS) code 541940

1 NAICS code 5419 which includes veterinary services as well as other sub-industries

Table 2: Summary of overall statewide information for all zoos, aquariums, and botanical gardens

State	Number of Establishments	Revenues and Receipts (\$000's)	Annual Payroll (\$000's)	Number of Paid Employees
Atlantic/Gulf of				
Mexico Region				
Alabama	6	9,815	4,884	257
Connecticut	7	28,102	9,156	346
Delaware	1	D	Ď	а
Florida	56	123,503	43,203	2,448
Georgia	16	45,331	16,489	692
Louisiana	13	D	D	f
Maine	8	3,965	1,548	44
Maryland	8	D	D	f
Massachusetts	17	55,603	18,742	776
Mississippi	2	D	D	b
New Hampshire	1	D	D	а
New Jersey	10	12,567	5,587	276
New York	48	266,257	83,410	2,457
North Carolina	13	7,992	2,409	95
Pennsylvania	26	98,672	32,665	1,365
Rhode Island	1	D	D	b
South Carolina	11	34,679	8,493	419
Texas	37	140,819	44,071	2,232
Virginia	11	8,584	4,438	247
Puerto Rico ²	18	13,690	3,714	218
Virgin Islands ²	5	3,583	973	48
Pacific Region				
Alaska	3	D	D	b
California	46	272,488	105,438	3,687
Oregon	11	15,067	6,075	255
Washington	16	29,801	5,670	204
Pacific Islands				
Region				
Hawaii	20	27,701	7,994	390
Guam	N/A	N/A	N/A	N/A
American Samoa	N/A	N/A	N/A	N/A
Commonwealth of the	1 4// 1	14//1	14//1	1 4// 1
Northern Mariana				
Islands ²	1	D	D	а

2002 Economic Census NAICS code: 712130

D = Information withheld by Census to avoid disclosing data for individual companies

a = 0-19 employees

b = 20-99 employees

f = 500-999 employees

² NAICS code 712 which designates museums, historical sites, and similar institutions. This category includes zoos and aquariums.

Table 3: Summary of statewide information on zoos, aquariums, and botanical gardens with federal tax-exempt status

State	Number of Establishments	Revenues and Receipts (\$000's)	Annual Payroll (\$000's)	Number of Paid Employees
Atlantic/Gulf of		· · · · · · · · · · · · · · · · · · ·	· · · · · ·	
Mexico Region				
Alabama	6	9,815	4,884	257
Connecticut	6	Ď	Ď	е
Delaware	1	D	D	а
Florida	22	60,756	22,323	979
Georgia	11	D	D	f
Louisiana	6	D	D	f
Maine	6	D	D	b
Maryland	6	D	D	f
Massachusetts	13	50,387	17,125	676
Mississippi	2	D	D	b
New Jersey	7	D	D	е
New York	34	237,360	75,523	2,219
North Carolina	6	D	D	b
Pennsylvania	18	95,617	31,483	1,314
Rhode Island	1	D	D	b
South Carolina	5	10,703	3,793	165
Texas	22	131,268	41,775	2,102
Virginia	5	6,737	3,807	185
Puerto Rico	N/A	N/A	N/A	N/A
Virgin Islands	N/A	N/A	N/A	N/A
Pacific Region				
Alaska	2	D	D	b
California	32	268,086	104,104	3,622
Oregon	7	12,822	5,289	210
Washington	12	D	D	С
Pacific Islands				
Region				
Hawaii	12	D	D	С
Guam	N/A	N/A	N/A	N/A
American Samoa	N/A	N/A	N/A	N/A
Commonwealth of the				
Northern Mariana				
Islands	N/A	N/A	N/A	N/A

2002 Economic Census NAICS code: 712130

D=Information withheld by Census to avoid disclosing data for individual companies

a= 0-19 employees

b= 20-99 employees c=100-249 employees

e=250-499 employees

f=500-999 employees

Table 4: Summary of overall information on coastal food and lodging services

State	Number of	Revenues and	Annual Payroll	Number of Paid
	Establishments	Receipts (\$000's) ¹	(\$000's) ¹	Employees ¹
Atlantic/Gulf of				
Mexico Region				
Alabama	956	713,581	202,919	18,299
Connecticut	4,502	4,979,638	1,454,704	80,017
Delaware	1,576	1,231,595	355,458	26,972
Florida	23,742	20,991,636	5,847,116	460,330
Georgia	1,113	1,040,073	300,917	24,583
Louisiana	3,384	3,408,930	972,762	76,709
Maine	2,446	1,346,224	393,600	25,814
Maryland	5,139	4,322,393	1,189,482	95,547
Massachusetts	8,572	7,172,834	2,103,016	139,707
Mississippi	723	1,701,789	472,684	27,523
North Carolina	1,626	997,181	277,497	26,059
New Hampshire	751	498,076	152,805	10,857
New Jersey	9,923	10,596,279	2,933,489	165,618
New York	22,802	19,302,622	5,535,678	309,156
Pennsylvania	4,045	2,742,606	734,949	54,681
Rhode Island	2,701	1,731,799	502,394	38,573
South Carolina	2,608	2,741,304	771,157	55,853
Texas	9,002	7,626,398	2,100,395	178,631
Virginia	2,695	2,125,937	556,374	52,167
Puerto Rico	4,133	3,360,226	732,147	63,810
Virgin Islands	313	331008	92,357	5,639
Region Total	112,752	98,962,129	27,681,900	1,936,545
Pacific Region				
Alaska	1,598	1,178,807	354,615	20,379
California	45,609	40,169,743	11,522,595	800,742
Oregon	1,909	1,058,286	305,453	25,221
Washington	9,212	6,275,983	1,874,094	139,301
Region Total	58,328	48,682,819	14,056,757	985,643
Pacific Islands				
Region				
Hawaii	3,138	5,551,380	1,604,706	85,641
Guam	392	629,672	168,623	11,199
American Samoa	99	21,335	3,598	536
Commonwealth of the		,	,	
Northern Mariana	151	197,187	47,275	4,304
Islands	-	, -	, -	7
Region Total	3,780	6,399,574	1,824,202	101,680

2002 Economic Census

NAICS code: 72 (combined food and lodging industry category)

¹The following coastal counties were excluded since information for these counties were withheld by the Census to avoid disclosing data for individual companies: Camden County, NC; Perquimans County, NC; Kenedy County, TX; Kleberg County, TX; Mathews County, VA; Surry County, VA; Aleutians East Borough, AK; Lake and Peninsula Borough, AK; Northwest Arctic Borough, AK; Wade Hampton Census Area, AK; and Kalawao County, HI.

APPENDIX N

DRAFT PEIS PUBLIC COMMENTS AND NMFS RESPONSES

UNIVERSITY OF HAWAI'I AT MĀNOA

Hawai'i Institute of Marine Biology

David Cottingham, Chief Marine Mammal and Sea Turtle Conservation Division Office of Protected Resources National Marine Fisheries Service NOAA 1315 East-West Highway Silver Spring, Maryland 20910

Dear Dr. Cottingham,

I am responding to the Draft Programmatic Environmental Impact Statement that I received for review on 19 March 2007 on the issuance of the "Policies and Best Practices for Marine Mammal Stranding Response, Rehabilitation and Release, and future biomonitoring and research activities". I think that the permit is a fine idea and I also believe that the research under that permit should be done correctly. I believe that the section under APPENDIX H – General Descriptions of Research Methodologies Under the ESA/MMPA Permit requires modification in its section 1.1.15 Auditory Brainstem Response/Auditory Evoked Potential.

First of all, I believe that it is an error to not include the mysticete cetaceans in the research measuring hearing that can be measured using evoked potential procedures. There has been a previous Marine Mammal Permit issued to Dr. Sam Ridgway allowing Auditory Evoked Potentials to be measured on mysticete whales, and to exclude this sort of research now cuts off a very important and necessary source of information on this group of animals. There is no apparent justification for excluding this group of animals and they should be included in future efforts to measure the hearing of whales using auditory evoked potentials.

- 2. The first paragraph of 1.1.15 indicates that "sounds are presented through a jawphone attached to the lower jaw". That method of sound presentation is not the best method. While we are assured that bottlenosed dolphins hear well through their lower jaw, (Mohl et al 1999), many other species of odontocetes may not use this same pathway. One can be assured that sound is traveling through the best natural path, and that sound can be best measured in the free field, if it is presented in the water around the animal rather than through a jawphone. Sound presentation to all odontocetes in all Auditory Evoked Potential experiments for stranded animals should certainly not be limited to a "jawphone attached to the lower jaw". The lower jaw would also certainly not be the best place to present sounds to a mysticete.
- 3. The next sentence indicates that..."Recording, ground and reference suction cup electrodes are attached along the dorsal midline". That is also not necessary or required. Most animals held in water do not require a ground electrode. Only two electrodes are necessary. A suction cup electrode attached to the dorsal fin is certainly an excellent place to secure it with a suction cup. There is little myogenic electrical noise within the dorsal fin.
- Many odontocetes that have been examined hear frequencies from 1 to 160 kHz.
 Some, like the harbour porpoise and the white beaked dolphin, hear as high as 180

kHz (Nachtigall et al, 2000). Some mysticetes, because of the frequency of their emitted signals, are thought to hear as low as 20 Hz. The written range of "Frequencies used for testing range from 5 to 120 kHz" written in section 1.1.15 severely, and unnecessarily, limits the hearing range tests of cetaceans.

I believe that the Stranding Response Program should be permitting the testing of hearing of stranded cetaceans and other marine mammals by qualified and trained professionals. These tests both allow the measurement of new species and the diagnostic evaluation of the hearing of beached and stranded animals. This knowledge serves to benefit both the individual animals and their species. I do not believe that qualified scientists should be limited by the Auditory Evoked Potential guidelines currently presented in Section 1.1.15.

Sincerely,

Paul E. Nachtigall

References

Møhl, B., Au, W.W.L., Pawloski, J.L. and Nachtigall, P.E. (1999) Dolphin hearing: Relative sensitivity as a function of point of application of a contact sound source in the jaw and head region. *Journal of the Acoustical Society of America*. 105, 3421-3424

Nachtigall, P.E., Lemonds, D.W., and Roitblat, H. L. (2000) Psychoacoustic Studies of Whale and Dolphin Hearing. In: Au, W.W.L, Popper, A.N. and Fay R.J. (eds) Hearing By Whales, Springer-Verlag, New York pp. 330-364.

April 25, 2007

David Cottingham, Chief, Marine Mammal and Sea Turtle Conservation Division, Office of Protected Resources, National Marine Fisheries Service 1315 East-West Highway, Room 13635 Silver Spring, MD 20910

RE: Environmental Impact Statement (EIS) on the Marine Mammal Health and Stranding Response Program (MMHSRP)

Dear Chief Cottingham,

I am strongly against the release of rehabilitated seals to the wild! I believe that the risks from virus' or diseases that released seals may have, and that may be transferred to the wild stocks, greatly outweighs the potential benefit, if any, of releasing a few individual animals.

Sincerely,

John Goodwin

Ice Seal Committee Member

Subsistence Hunter

THIS PAGE INTENTIONALLY LEFT BLANK

Native Village of Kotzebue Kotzebue IRA

April 25, 2007

David Cottingham, Chief, Marine Mammal and Sea Turtle Conservation Division Office of Protected Resources, National Marine Fisheries Service 1315 East-West Highway, Room 13635 Silver Spring, MD 20910

Knowledge of Language

Respect for Others

Love for Children

Cooperation Hard Work

Respect for Elders

Respect for Nature

Avoid Conflict

Family Roles

Domestic Skills

Hunter Success

Responsibility to Tribe

RE: Environmental Impact Statement (EIS) on the Marine Mammal Health and Stranding Response Program (MMHSRP)

Dear Chief Cottingham,

The Native Village of Kotzebue, a federally-recognized Tribe representing 3,000 persons living in northwest Alaska, would like to express serious concern on the specific issue of rehabilitation and release of pinnipeds into Alaska waters. The Inupiaq people continue to have strong cultural and utilitarian attachments to pinniped stocks in Alaska waters. The health of these stocks is of utmost importance and of late an increasing number of threats have come to the fore; climate change, persistent organic pollutants, large scale trawling operations, increased shipping, oil and gas exploration and development. In light of these, and other activities that currently pose risks to healthy populations of marine mammals, it would seem irresponsible to allow for the continuation of release of individual animals at the risk of entire populations. For coastal areas outside of Alaska, where the cultural context and the roles that marine mammals play in societal priorities and values may be able to accommodate the risks involved, such a policy may be tenable. However, even in those places, unless you are dealing with populations that are at low enough levels where the importance of each individual is magnified, the policy of release should also be called into question.

Specifically, for Alaska, we suggest that an alternative policy should be in place to recognize the different societal values at play and also the federal responsibility to Tribal peoples and their cultural prerogatives which are necessary to sustain their livelihoods. If the Office of Protected Resources wishes to continue the policy of releasing rehabilitated pinnipeds into Alaska waters we believe that they should have to justify their position in relation to the benefits accrued outweighing the risk potential. Considerations in such a cost benefit analysis should give significant weight to the trust responsibility the federal government has to indigenous peoples and their cultural economies and any policies the federal government may implement that endangers those economies.

We suggest creating a new alternative under the Release of Rehabilitated Animals section that would prohibit release of rehabilitated pinnipeds into Alaska waters.

Thank you for your consideration and we look forward to your response in the Final

Sincerely,

Executive Director 333 Shore Avenue • P.O. Box 296 • Kotzebue, Alaska 99752

Phone: (907) 442-3467 • Fax: (907) 442-2162

THIS PAGE INTENTIONALLY LEFT BLANK

A NATIONAL AQUARIUM IN BALTIMORE

Pier 3 / 501 East Pratt Street Baltimore, Maryland 21202-3194 410 576-3800 410 576-8238 FAX: Aquarium 410 576-8641 FAX: Candler Offices

April 26, 2007

David Cottingham Chief, Marine Mammal and Sea Turtle Conservation Division Office of Protected Resources NMFS 1315 East-West Highway, Room 13635 Silver Spring, MD 20910-3226

Dear Mr. Cottingham,

This letter, submitted on behalf of the National Aquarium in Baltimore (NAIB), addresses proposed alternatives as outlined in the Programmatic Environmental Impact Statement (PEIS) on the Marine Mammal Health and Stranding Response Program (MMHSRP). The NAIB supports the decision of the National Marine Fisheries Service (NMFS) to standardize the MMHSRP through the issuance and implementation of the Policies and Best Practices for Marine Mammal Stranding Response, Rehabilitation, and Release guidelines. We believe that NMFS has not only a need, but also an obligation to develop and implement national standards for marine mammal stranding response, rehabilitation, release, and disentanglement activities. The MMHSRP provides a vital service by facilitating the response to stranded marine mammals, as well as the collection of samples and data essential for effective management and conservation of these species and their

Staff from the Marine Animal Rescue Program (MARP) of the National Aquarium in Baltimore had the privilege of attending the PEIS public hearing in Silver Spring, MD, on April 6, 2007, where the preferred alternatives were presented. Following are specific comments relating to each preferred alternative.

1. Stranding Agreements and Response Preferred Alternative (A4): Under this alternative, NMFS would implement the final Stranding Agreement evaluation criteria. Stranding Agreements would be issued on a case-by-case basis to those entities meeting the criteria (including renewals and new applicants), utilizing the new template. New Stranding Agreements would include current and future stranding response activities.

The NAIB supports the alternative for implementing a National Template for Marine Mammal Stranding Agreements. Our Marine Animal Rescue Program has always strived to maintain high standards and excellent written protocols, and we fully support measures that will further advance our own operations and Stranding Network goals. However, providing the scope and volume of information required in the General Evaluation Criteria for Stranding Agreement renewal will take many weeks of dedicated effort - a task that many organizations that rely on volunteer services, including ours, may

www.aqua.org An Equal Opportunity Employe





be unable to achieve in the foreseeable future. We lurge NMFS to develop a simpler process, particularly for Stranding Agreement renewals. One possibility would be to reduce the written component and rely more on NMFS inspection teams to conduct onsite evaluations. It would be highly regrettable to implement a process so burdensome that it would impede the ability of network members in good standing to continue to participate in this important program.

2. Carcass Disposal Preferred Alternative (B3); Under this alternative, NMFS would advocate the removal of chemically euthanized animal carcasses off-site for disposal by incineration, landfill, or other methods, such as composting. Animals that die naturally or are euthanized by other means may be disposed of by whatever means feasible and allowed.

The NAIB understands the potential negative impacts that chemically-euthanized carcasses may have on the natural environment and other animals, and supports the alternative to transport these carcasses off-site for disposal when possible. The NAIB also understands that every situation involving chemically-euthanized carcasses is unique (site location, size of animal, proximity to other federally protected lands/species, etc.), and that relocation of these carcasses is not always feasible. Incidents involving large whales and mass strandings are particularly problematic: the volume of euthanized animals can be great and the costs of removal even greater. The costs related to carcass removal in such events should be shared by local landowners or local/state agencies. This would require advanced development of cost-sharing agreements with these parties, particularly in areas where strandings are common.

"Other methods" of disposal, as listed above, should be further defined and a list of specific, approved disposal methods should be listed in detail. There is the potential for individuals or facilities to loosely interpret "other methods" as a means of disposal; for example, "composting" could be interpreted as burial at the stranding site, which contradicts the intent of the recommendation. The NAIB also recognizes the need to identify alternative disposal methods for non-euthanized carcasses.

Guidelines are also needed for euthanasia, particularly of large whales. Research should be funded to identify or develop methods of euthanasia that are humane, efficient, and pose minimum risks to human safety and environmental health.

3. Rehabilitation Activities Preferred Alternative (C3): Under this alternative, NMFS would continue the current rehabilitation activities of the stranding network, with the ability to designate new rehabilitation facilities and modify rehabilitation activities, if necessary. The final Rehabilitation Facility Standards would be implemented.

The NAIB supports the Rehabilitation Facility Standards and agrees that guidelines for live animal response, rehabilitation, and release should be directed by NMFS with input from regional stranding coordinators and local Stranding Agreement holders.

Public display of animals in rehabilitation should be investigated and defined. The Marine Animal Rescue Program recognizes the value of public outreach on marine mammal health and stranding response. Our outreach efforts are more effective when the public can make a personal connection to an animal, especially one that strands due to a human-related injury (marine debris ingestion, boat strike injury, gunshot, etc.). We believe a middle ground can



be achieved, through technology and facility design, that will allow public viewing with no adverse effects on the animals. These opportunities increase public awareness and support for the stranding network and the MMHSRP.

Finally, financial assistance must be made available for rehabilitation facilities, and we strongly support the continuation of the John H. Prescott Marine Mammal Rescue Assistance Program. Priority funding should be awarded to organizations that seek to achieve or exceed minimum standards.

4. Release of Rehabilitated Animals Preferred Alternative (D3): Under this alternative, NMFS would continue the current release activities of the stranding network, with the ability to modify release activities, when necessary. The final release criteria would be implemented.

The NAIB supports the implementation of the Release Criteria. However, there are several topics that are not addressed in the current release guidelines. The criteria for immediate release, relocation and release, and post-rehabilitation release should be clarified, as each scenario requires a different type of health assessment. Also, post-release monitoring of animals should be encouraged or strongly recommended when appropriate, and funds to support these activities should be made available.

5. Disentanglement Activities Preferred Alternative (E3): Under this alternative, NMFS would continue the current activities of the disentanglement network, with the ability to add new participants and modify disentanglement activities and technologies, when necessary. Current and future Stranding Agreements would continue to allow disentanglement of pinnipeds and small cetaceans. The new ESA/MMPA permit would be issued and would authorize the current and future disentanglement activities of ESA-listed species. The East Coast network would continue their current activities. Modifications would be made to the West Coast network to coordinate the structure and training with the East Coast network. The Disentanglement Guidelines and training prerequisites for network participants would be implemented nationwide,

The NAIB supports the implementation of an effective and coordinated national disentanglement network. Good training is essential to improve human and animal safety. Stranding network participants should receive basic disentanglement training for response to local pinniped and small cetacean entanglements.

6. Biomonitoring and Research Activities Preferred Alternative (F3): Under this alternative, NMFS Office of Protected Resources, Permits, Conservation and Education Division would issue the MMHSRP a new ESA/MMPA permit that would include the current and future biomonitoring and research activities.

The NAIB supports the issuance of a new permit for current and new research projects. Stranded marine animals provide an excellent opportunity to monitor not only individual and species health, but ocean health in general.

In closing, we would like to thank the National Marine Fisheries Service for giving members of the stranding network and the public the opportunity to respond and comment on the preferred alternatives. We commend and applaud the efforts put forth by MMHSRP staff to draft the Programmatic Environmental Impact Statement and would like to thank you for the opportunity to participate in the EIS process. We have enjoyed being a member of the



Northeast Region Stranding Network for nearly 16 years, and look forward to continuing our cooperative relationship with the network and NMFS.

Sincerely,

Deputy Executive Director for Biological Programs

National Aquarium in Baltimore

Jennifer Dittmar

Stranding Coordinator

Marine Animal Rescue Program

National Aquarium in Baltimore

0t/30/2007 12:59PM


North Slope Borough

OFFICE OF THE MAYOR

P.O. Box 69 Barrow, Alaska 99723 Phone: 907 852-2611 or 0200 Fax: 907 852-0337 or 2595 email: edward.itta@north-slope.org

Edward S. Itta, Mayor

April 26, 2007



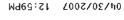
RE: Draft Programmatic Environmental Impact Statement for the Marine Mammal and Stranding Response Program

Dear Mr. Cottingham:

The North Slope Borough appreciates this opportunity to comment on the Draft Programmatic Environmental Impact Statement for the Marine Mammal and Stranding Response Program, specifically with respect to the sections pertaining to the release of rehabilitated animals. The borough's Department of Wildlife Management more detailed comments are provided in an attachment to this letter.

The North Slope Borough is in agreement with the Ice Seal Committee, the Alaska Nanuuq Commission and the Eskimo Walrus Commission in their opposition to activities that may be harmful to our residents or the subsistence wildlife on which we depend. The reintroduction of rehabilitated marine mammals into the waters surrounding the borough conveys risks to our subsistence species through the possible introduction of transmissible wildlife diseases. Additionally, our residents could potentially be at risk if these diseases were zoonotic.

We are highly dependent on our wildlife, both nutritionally and culturally. The positive effects of reintroducing one animal into our surrounding marine mammal populations are small to non-existent, while the risks are potentially very large.



It is our desire that NOAA will address our concerns in its revised MMHSRP SEIS document. We would like NOAA to recognize these risks and make an exception to its reintroduction rule by prohibiting the reintroduction of rehabilitated marine mammals into subsistence populations of marine mammals.

Again, thank you for the opportunity to comment and we appreciate your consideration of our request. For further information, please feel free to contact our Department of Wildlife Department.

Edward S. Itta Mayor

Elward S. Itto

Taqulik Hepa, Director NSB Department of Wildlife Management Johnny Aiken, Director NSB Planning Department Ice Seal Commission Alaska Namung Commission Eskimo Walrus Commission

04/30/2007 08:10 FAX

€00 🗷

0#\20\500\ 15:59PM

NORTH SLOPE BOROUGH

Department of Wildlife Management

P.O. Box 69 Barrow, Alaska 99723

Phone: Central Office: (907) 852-2611 ext, 350

r: (907) 852-0350

FAX: (907) 852 0351 or 8948

Arctic Research Facility: (907) 852-0352



Taqulik R. Hepa, Director

April 27, 2007

David Cottingham Chief Marine Mammal & Sea Turtle Conservation Division Office of Protected Resources National Marine Fisheries Service, NOAA 1315 East-West Highway Silver Spring, MD 20910

RE: Draft Programmatic Environmental Impact Statement for the Marine Mammal and Stranding Response Program

Dear Mr. Cottingham:

The North Slope Borough Department of Wildlife Management (NSB-DWM) wishes to comment on NOAA's Draft Programmatic Environmental Impact Statement for the Marine Mammal Health and Stranding Response Program, specifically with respect to the sections pertaining to the release of rehabilitated animals.

The North Slope Borough Department of Wildlife Management facilitates sustainable harvests and monitors populations of fish and wildlife species through research, leadership, and advocacy from local to international levels. We specifically focus on subsistence species, including marine and terrestrial mammals, birds and fish.

Subsistence species are critical to the residents of the NSB, both culturally and nutritionally. We do not feel that the full range of potential adverse effects related to release of rehabilitated animals into subsistence species populations has been adequately addressed in the EIS.

As noted in the EIS, there are potential adverse effects associated with the release of rehabilitated animals back into the wild. The specific danger noted is:

04/30/2007 12:59PM

"Released animal could carry a zoonotic disease and infect wild population" (ES-10).

This point needs to address subsistence concerns (as does the EIS in general). It also should be expanded to include both zoonotic and non-zoonotic diseases, as both could affect population status and the subsistence users that consume reintroduced subsistence species or animals that come in contact with them. This concern is specific to Alaska.

With respect to population effects: there are no known endangered pinniped populations along the coasts of the North Slope Borough. The situation is similar for small cetaceans. It is reasonable to say that the reintroduction of one or even several rehabilitated animals into this region is unlikely to have a positive effect on the population status of a given species. The point that we would like clarified in this document is that there are several potential negative effects that may occur.

Animals under rehabilitation are potentially exposed to pathogens (both common and novel) introduced into the facility by other sick animals from different geographic areas/species groups. Regardless of the amount of care taken to avoid this by the rehabilitation facility, the possibility exists. In addition, animals admitted to these facilities are generally ill and are subsequently subjected to the additional stress of capture, transport and captivity. These additional stressors are likely to be immunosuppressive and therefore make the animal more susceptible to pathogens that it has previously been exposed to or carries, as well as pathogens it is "naïve" to. Stressinduced, sub-clinical activation of pathogens may also occur. Latent pathogens may pose an important infectious disease risk to marine mammals involved in rehabilitation. The risk likely increases as the rehabilitation duration increases. Risks associated with most bacterial, fungal, viral, and parasitic pathogens can potentially be reduced by a suitable quarantine period before release and by appropriate medical care. However, latent viruses are unaffected by such actions. Immune stress resulting from captivity/transport/handling may allow increased reactivation of viruses and may increase the incidence and duration of viral shedding. Such a result may increase the concentration of viruses in the rehabilitation facility environment, increasing the odds of transmission.

Increased susceptibility to disease may have several consequences for the residents of the NSB. The subsistence culture is dependent upon these species for survival. Any pathogen that directly threatens or affects the population health of a given subsistence species, in turn, affects the subsistence user. Population decline leading to decreased hunting success may be the most direct effect. Diseased or undesirable subsistence hunted animals unfit for consumption are other potential outcomes. Additionally, the species affected may not be the one reintroduced into the environment. A rehabilitated animal exposed to a pathogen (i.e., a viral disease), latent or non-latent, may function normally or adequately enough to allow for release. This pathogen may not affect this species directly, but may be transmitted to and have devastating effects on other species that share habitat with this animal.

Of utmost concern are the potential effects of the introduction of a zoonotic disease into populations of any subsistence species, directly or indirectly. The real or perceived infection of subsistence species with a disease transmissible to humans would be disastrous to the communities of the NSB. We have already dealt with this on a smaller scale with respect to avian influenza (AI): after the large amount of media attention given to AI last spring, many residents of the NSB were reluctant to hunt waterfowl, even though the highly pathogenic strain of the disease had not been found in Alaska. The consequences of a confirmed zoonotic disease in a marine mammal population are likely to be much more serious, from economic, cultural and nutritional perspectives.

The average income of NSB residents is \$20,540 and 12 % of NSB residents live at a living standard below poverty level. The vast majority of residents depend upon subsistence resources for a large proportion of their food. This is of economic significance, as store-bought food alternatives are very expensive in the NSB. It is also important nutritionally, as the Imupiat diet has been subsistence-based for thousands of years and this is what this culture is adapted to consuming. It has been shown in several different studies that store-bought, Western foods are detrimental to the health of the Imupiat, therefore, any threat that renders subsistence foods undesirable to eat or less/unavailable is a direct threat to this culture.

Thus, in keeping with resolutions passed by the Ice Seal Committee, Alaska Namuuq Commission and the Eskimo Walrus Commission, we oppose the reintroduction of rehabilitated animals into waters that are habitat for subsistence species. We urge NOAA to add these subsistence concerns into this EIS and to recognize these risks by prohibiting the reintroduction of rehabilitated marine mammals into subsistence populations of marine mammals.

We thank you for this opportunity to comment on these issues that are so important to the residents of the North Slope Borough. We are happy to provide any additional clarification that may be needed.

Sincerely,

Taqulik Hepa

Taguer Hg

04/30/2007 08:11 FAX

THIS PAGE INTENTIONALLY LEFT BLANK





Provincetown Center for Coastal Studies

30 years of discovery and cammitment

David Cottingham, Chief, Marine Mammal and Sea Turtle Conservation Division Office of Protected Resources National Marine Fisheries Service 1315 East-West Highway, Room 13635 Silver Spring, MD 20910

April 30, 2007

Dear Mr. Cottingham:

Re: Draft Programmatic Environmental Impact Statement on the Marine Mammal Health and Stranding Program

The Provincetown Center for Coastal Studies (PCCS) supports all the preferred alternatives proposed for Marine Mammal Health and Stranding Response Program (MMHSRP) in the Draft Programmatic Environmental Impact Statement (DPEIS). The MMHSRP is a vital program that enhances conservation of marine mammals. We are encouraged by the steps taken toward consolidating and strengthening national standards and guidelines in these fields. PCCS would particularly like to express strong support of alternative E3 relating to disentanglement activities conducted under the MMHSRP and also offer comments specifically addressing aspects of the DPEIS related to disentanglement of large cetaceans which PCCS has considerable experience with over the past 23 years.

Evaluation of the need for disentanglement response alternative E3

In the 1994 reauthorization of the Marine Mammal Protection Act (MMPA) of 1972, Congress and the President charged the National Marine Fisheries Service with the task of reducing the serious injury and mortality of all marine mammals to "insignificant numbers approaching zero" by April 30, 2001. We are now almost six years beyond the Zero Mortality Rate Goal deadline of the MMPA and the large whale entanglement rate has shown no signs of abatement. Endangered whales continue to die in unsustainable numbers from entanglement in commercial fishing gear regulated by U.S. and Canadian

Most large whale entanglements are an unintended consequence of commercial fishing operations that are regulated by state and federal governments. Whales become entangled in every part of fixed fishing gear systems, such as is found in trap/pot fisheries and gillnets fisheries. Entanglements in both derelict and mobile gear are also reported. So while it is correct to call entanglements "incidental" it is incorrect to refer to them as

"accidental." Entanglements will kill and injure large whales as long as we continue to fish with current techniques – it is no accident.

Entangled whales, even when they survive the initial risk of drowning, often succumb to complications from their injuries or to starvation over time. These whales may travel thousands of miles dragging gear with them and death can occur months or even years after becoming entangled. Emaciated whales sink quickly upon death. As a result, most large whale entanglement deaths go unreported and no reliable mortality statistics exist. The most credible estimates of large whale entanglement rates come from photographic analysis of the scars on whales that survive. Approximately 3 out of every 4 North Atlantic right whales and at least 1 out of every 2 humpback whales in the Gulf of Maine population bear scars from becoming entangled in fishing gear. At least 10% of both these populations will acquire new entanglement scars each year. Although the entanglement problem may be best documented along the Atlantic coast of North America, it is a world wide problem with numerous documented cases in U. S. Pacific waters of Hawaii, Alaska, and the continental states.

Under the auspices of the MMHSRP, the Provincetown Center for Coastal Studies coordinates the emergency responses conducted by the Atlantic Large Whale Disentanglement Network (Network) that benefit the welfare of individual whales in distress from entanglement and collects scientific information about the causes and effects of entanglement. For populations or species with extremely low numbers of individuals, such as the North Atlantic right whale, saving any females may help tip the balance toward survival rather than extinction. The Network disentangles ~72% of the entangled whales that well-trained and equipped disentanglement teams can actually get to on the water, giving those whales a better chance to heal, recover, and hopefully reproduce. Disentanglement activities conducted under the MMHSRP improve the scientific understanding of entanglement by providing opportunities to collect critical data from affected animals.

Despite any benefits for individuals, disentanglement efforts should not be regarded as a long term conservation strategy to save endangered whale populations. It is important to understand that disentanglement cannot reverse injuries whales sustain during entanglement. These injuries are "takes" under the MMPA and may have health and reproductive consequences for the whales. Furthermore, more than two decades of experience suggests that only a small fraction of whales that become entangled will be reported. This is because reports of entangled whales depend largely on seasonal research survey efforts and opportunistic sightings. Even when an entangled whale is seen and reported, it is sometimes impossible for disentanglement teams to respond because of the distance, weather, time of day, or other factors. The greatest benefits for whale populations will ultimately rely on applying information gathered during disentanglement activities to designing and implementing effective regulations that prevent entanglements.

Until adequate take reduction measures are in place to achieve the Zero Mortality Rate Goal of the MMPA, disentanglement activities will remain an essential

method to respond to animals in distress and to collect detailed documentation of all aspects of whale entanglements and the health of animals involved. Disentanglement activities will continue to be needed to document that any take reduction measures enacted are actually having the desired effect. Setting national standards and guidelines for disentangling large whales and for collecting quality data is a critical step in ensuring that disentanglements are carried out as safely as possible and the necessary data are consistently gathered.

In that regard alternative E3 is a step in the right direction. This alternative allows for adding new disentanglement responders, and could benefit human safety by setting national standards for training in proven techniques and encouraging development of new disentanglement techniques as needed. Better and more uniform training across the nation will help all responders understand the need and reasons for documenting entanglements. Furthermore, implementing a network structure for disentanglement activities in all U. S. waters similar to that now utilized in Atlantic waters off the East coast will help ensure operational efficiency, maximizing the benefits of these opportunistic events and making the best use of limited resources for response.

Specific Comments

We cannot emphasize enough that disentangling large whales is very dangerous. The fact that PCCS has not had an injury during 23 years of disentanglement activity is testimony to the development of safety protocols and extensive training of Network members. The definitions, responsibilities, and training criteria used by PCCS have been the foundation on which the Network protocols and safety record have been built. A copy of current definitions of key disentanglement roles and training levels used by PCCS is attached for consideration.

PCCS has some concerns about the "Draft NMFS criteria for disentanglement roles and training levels" contained in the Interim Policies and Best Practices for Marine Mammal Response, Rehabilitation and Release section at the end of Appendix C. We realize that setting and implementing national standards takes time and this draft is to be used as a set of "Interim Disentanglement Guidelines". We believe there is room for improvement in the criteria and training levels set forth in this document.

The definitions, responsibilities, and criteria should be realistic if they are to be realized. The definition of Primary Disentanglers states that they "must have the experience, training, support and proper equipment at the time of the event to conduct a full disentanglement with a high likelihood of success." The "likelihood of success" for any given disentanglement event depends on a combination of many variables, such as the nature of the entanglement, whale behavior, and weather conditions, that are beyond the control of a Primary Disentangler. The fact that "Primary Disentanglers must have the experience, training, support and proper equipment at the time of the event to conduct a full disentanglement" is sufficient. We recommend that the words "with a high likelihood of success." be deleted

There is no substitute for the give and take interactions that live training opportunities provide. PCCS encourages that two certified national training centers, one on the Atlantic coast and one on the Pacific coast, be established to accomplish the goal of implementing the national standards and guidelines. Having clearly designated certified training centers will greatly facilitate implementation of standardized training so that the full benefits to human safety of Alternative E3 can be realized. Training would not occur exclusively at these training centers; rather those conducting disentanglement training would come from the certified training centers. This model has proven to be very effective on the Atlantic coast where PCCS has hosted trainees in an apprenticeship program and also sent staff to train Network members at various locations.

The training video referred to in Level 1 and 2 criteria was created by PCCS specifically for distribution to U. S. Coast Guard stations to present Level 1 information to Coast Guard personnel. While much of the information is still relevant and accurate, the video is somewhat dated. Viewing this video is not a substitute for on-water experience or training and should be deleted as an "or" criteria listed for Level 2 certification.

Definition of criteria for certification should be improved. Requiring completion of Level 1, Level 2, and Level 3 classroom or on-water training without some indication of the objectives of the training is vague. It should also be recognized that some people have extensive skills and experience that is applicable. We suggest the following objectives be incorporated to help clarify the criteria:

Level 1

- Level 1 classroom training covers definition of entanglement with examples, information on species usually involved, need for standby, documentation, overview of basic assessment and disentanglement objectives and techniques.
 Level 2
- Documented whale experience or at-sea training, including species and individual ID, visual tracking (standing-by), disentanglement operation protocols, basic understanding of equipment (including telemetry), and disentanglement strategy.

• Demonstrated understanding of Network protocols and authorizations.

- Demonstrated understanding of, and ability to use specialized tools including telemetry equipment.
- Demonstrated understanding of disentanglement strategies, planning, and techniques.

There are inconsistencies between the responsibilities and certification criteria for some of the Levels. For example, Level 2 personnel are tasked to "provide a thorough assessment of the nature of the entanglement and the species, condition and behavior of the whale", but specific knowledge of species ID and behavior is not required until Level 3 certification. The Level 2 criteria suggested above should help rectify this discrepancy. Level 3 personnel are critical to the success of Network response. In some areas they are the only Primary First Responders available. The stated objectives of training above will

help ensure that Level 3 personnel will be able to safely fulfill the responsibilities listed, especially disentanglement operations.

Level 3 responders may be authorized to disentangle whales under supervision. We suggest striking the words "a minor entanglement with potential to adversely affect" in the last bullet point under responsibilities for Level 3 responders. The bullet point would then read:

May be asked (depending on experience) to disentangle any whale other than
right whales under the supervision/authorization of Level 4 or 5 network
members. Authorization and supervision may be given over the phone or radio
depending on the circumstances and level of experience.

In our experience the severity and complexity of the entanglement does not correlate with the difficulty and dangers involved in disentanglement. A "minor entanglement with potential to adversely affect" a whale may be far more difficult and dangerous to disentangle, from a human safety aspect, than a severe entanglement deemed to be life-threatening to the whale. The suggested change will allow greater flexibility to take into account the specifics of the situation and personnel involved. PCCS has used the criteria "to prevent the imminent death of the whale or when it is determined that waiting for a Primary Disentanglement Team is unnecessary and/or tagging is a poor option" with Level 3 responders. We rely heavily on the assessment of the specific situation by the team on scene, take their experience into consideration and define the "circumstances" as being "relatively low risk to personnel with a high likelihood of success".

Finally, while listing the Primary First Responders (Level 3-5) in Appendix F is useful, listing Level 2 Network members may not be necessary. Level 2 is a large category and the associated responsibilities under the permit are far more limited. The list of active Level 2 Network members changes continually as new people are trained and trained people move, change jobs or move on to other endeavors. It also appears that the list of Level 2 personnel in Appendix F may be more complete for some regions than for others. Less than 5% of the Level 2 personnel in the NMFS Northeast and Southeast regions are listed. We can provide a more complete list if needed.

Thank you for the opportunity to comment on the DPEIS for the MMHSP. We believe that incorporating the recommendations made here will benefit operational efficiency, data quality, and human safety.

Sincerely

Gregory Krutzikowsky

Director, Large Whale Disentanglement Program

Provincetown Center for Coastal Studies

5 Holway Ave.

Provincetown, MA 02657

DEFINITIONS OF KEY DISENTANGLEMENT ROLES AND TRAINING LEVELS

Provincetown Center for Coastal Studies

What follows is a set of definitions and guidelines for Network members that are applicable to the entire U.S. Atlantic Large Whale Disentanglement Network. Specific training curricula are not presented here.

Levels of Participation in the Disentanglement Network - Definitions

First Responder is a general term that is used to describe anyone in the Network with any level of training who may respond to an entanglement report under Network protocols and authorization. At a minimum a First Responder will voluntarily attempt to **standby** with an entangled whale and, depending on training, experience, authorization, and equipment available, may also **assess** and perhaps **tag** the whale. In certain cases individuals with higher Network responsibilities (Levels Three, Four, and Five) will serve as **Primary First Responders** in local areas. Primary First Responders are the principal local contacts for the Network. They typically organize efforts locally, have access to vessels and specialized equipment, and are on call full-time (may be seasonal). Primary First Responders may attempt disentanglements during first response only under certain conditions and authorization (described below).

Any **First Responder's** anticipated range of tasks is generally dependent upon Network classification. Member classifications are determined on an individual basis using a variety and combination of factors including, but not limited to:

- · Preexisting experience and skills
- Training
- · Opportunity and available resources
- Location
- Commitment and ability to respond as appropriate.

Primary Disentanglers are individuals who can perform all of the responsibilities of a first responder, but who also meet the criteria used by NMFS for selecting individuals who may undertake the very dangerous activity of disentangling (i.e. attaching to an entanglement, stopping, and cutting a whale free). Primary Disentanglers must have the experience, training, support and proper equipment to conduct a full disentanglement with a high likelihood of success. **Primary Disentanglers are those rated at Level Four and Five in the network.**

Authorization note

Only PCCS holds blanket standing authority to conduct disentanglement activities along the U.S. Atlantic coastline under federal authorization; no blanket authority is granted to individual Network members. Therefore all activities that may require federal authorization must be done under the supervision and permission of the Provincetown Center for Coastal Studies.

Personal risk

All responders are responsible for making their own judgment in regard to personal risk and must always work within their level of confidence regardless of its bearing on a mission's outcome.

Network Training and Response Levels

All training and authorization is limited to those with prerequisite professional marine experience - (i.e. fishermen, whale watchers, Marine Patrol Officers, marine scientists)

LEVEL 1

Responsibilities

Report, standby, assess (within experience)

- Rapidly alert Network with first-hand and/or second-hand knowledge of local entanglements
- If possible, initiate contact with vessel reporting an entanglement and the Coast Guard with offer to stand by entangled whale, as needed

Level 1 training criteria

- Preexisting skills and experience (this could come from professional fishing, field biology, marine law enforcement, whale watching, etc.)
- Completed Level 1 classroom training and provided contact information

LEVEL 2

Level 2 responsibilities

- All Level 1 responsibilities
- A higher expectation of commitment and participation
- · Dedicated response for confirmation and stand-by, if requested
- Coordinate or assist the local management of first response (crowd control, contact info, etc.)
- Provide local knowledge, transportation, and assistance to Primary First Responders, as needed, on a voluntary basis
- · On call, as available, to assist in planned disentanglement operations on telemetry tagged whales

Level 2 training requirements

- Level 1 qualification
- Documented whale experience or at-sea training, including species and individual ID, visual tracking (standing by), disentanglement operation protocols, basic understanding of equipment (including telemetry), and disentanglement strategy.

LEVEL 3

Level 3 responsibilities

- All Level 1 and Level 2 responsibilities
- Responsible for local readiness
- On call must be reachable and prepared to respond if conditions allow
- Initiate and maintain preparedness with local fishing industry, Coast Guard, and other resources.
- Prepare local disentanglement preparedness plan (first response).
- Provide entanglement assessment, documentation, recommendations during first response
- Attach telemetry equipment to whale if needed and authorized
- Disentangle any whale, except right whales, under supervision (phone or radio) of PCCS and only
 to prevent the imminent death of the whale or when it is determined that waiting for a Primary
 Disentanglement Team is unnecessary and tagging is a poor option (low risk, high likelihood of
 success)

 Directly assist primary disentanglers aboard inflatable during disentanglement operations if requested

Level 3 requirements

- Level 2 qualification
- Demonstrated understanding of Network protocols and authorizations
- Demonstrated understanding of, and ability to use, specialized tools, including telemetry
 equipment
- Demonstrated understanding of disentanglement strategy, planning, and technique
- Direct experience in disentanglement under Network protocols (assisting, documenting, etc.)
- Rapid access to tools and vessels, as available
- Strategic location
- Willing and committed to providing full-time on-call service (coverage may be shared among other local Level 3 members)
- Determination of qualification by PCCS and NMFS based on, but not limited to, assessment of all
 of the above criteria
- Insurance required, preferably through member's organization

LEVEL 4

Level 4 responsibilities

- Report, stand by, assess, document, attach a telemetry buoy, consult on an action plan
- Direct on-site disentanglement operations of any whale, except right whales.
- Commitment to Consultation to include:
 - Immediate Consultation: when possible, use satellite/cell phones to bring in additional expert ideas/experience while on scene with an entangled whale
- On a case by case basis after consultation certain cuts on entangled right whales may be permitted
 at level 4 if the proposed action is first approved by a Level 5 member and NMFS authority
 (Rowles).

Level 4 requirements

All Level 3 qualifications plus advanced experience and proven competence

- Determination of qualification by PCCS and NMFS based on assessment of, but not limited to, all
 of the above criteria
- Positive evaluation from NMFS using information provided by PCCS/Network Coordinators and documentation (e.g. video)

LEVEL 5

Targeted Individuals: Level 4 Responders

Level 5 responsibilities

- All Level 4 responsibilities in response to all species including North Atlantic right whales
- Commitment to Consultation to include:
 - Immediate Consultation: when possible, use satellite/cell phones to bring in additional expert ideas/experience while on scene with an entangled right whale
- Action Plan consultation participant for active entangled whale cases along with NMFS managers and other disentanglement, and whale experts.

THIS PAGE INTENTIONALLY LEFT BLANK

David Cottingham, Chief, Marine Mammal and Sea Turtle Conservation Division Office of Protected Resources National Marine Fisheries Service 1315 East-West Highway, Room 13635 Silver Spring, MD 20910

May 9, 2007

Re: Draft Programmatic Environmental Impact Statement on the Marine MammalHealth and Stranding Program

Dear Mr. Cottingham:

Many of our comments have come up in the process; however, we have several additional minor comments/ recommendations to submit.

First, under Appendix F, we see no need to list level 2 or lower level responders under the Marine Mammal Disentanglement Network table. While it is important to have a list of the different responders and their levels, for the sake of standardization (mirror the listing for the Northeast Region), only level 3 and higher should be listed in this particular table within Appendix F.

It has been noted by several people involved in the Marine Mammal Disentanglement Network that the level designation should be reversed to coincide with designations standard in the Incident Command System structure (lower numbers actually represent the higher risk, greater experience roles). This is a minor point that might help integrate disentanglement response with other agencies' ICS response efforts.

Also under Appendix F, we noticed that the following responders, along with their level designations, were missing from the Alaska Region:

Steve Lewis, Tenekee Springs, AK – level 3 *
Chris Gabriele, Nat. Park Service, Glacier Bay National Park, Gustavus, AK – level 4 *
Pieter Folkens, Alaska Whale Foundation, Petersburg, AK – level 3 *
Sean Hanser, Alaska Whale Foundation, Petersburg, AK – level 3 *
Sara Graef, Alaska Whale Foundation, Petersburg, AK – level 3 *
Jan Straley, University of Alaska, Sitka, AK – level 4
Fred Sharp, Alaska Whale Foundation, Petersburg, AK – level 4
Dan Vos, Anchorage, AK – level 3

Within Appendix H, on page 6 (H-4) a description of the general disentanglement procedures for large whales should include at least the use of sea anchors and perhaps the drag of small boats, in addition to floats to slow, provide some control, and maintain at surface large whales during disentanglement efforts. This would better mirror what is written within the body of the DPEIS.

The DPEIS has strong ramifications regarding marine mammal response efforts of the MMHSRP, and we appreciate the opportunity to comment.

Sincerely,

Edward Lyman

Marine Mammal Response Manager Hawaiian Islands Humpback Whale National Marine Sanctuary

726 S. Kihei Rd Kihei, HI 96753

Cc: David Mattila, Research and Rescue Coordinator for HIHWNMS

^{*} Have been listed under other regions.

THE HUMANE SOCIETY OF THE UNITED STATES

OFFICERS

David Q. Wiebers, M.D. Chair of the Board Anita W. Coupe, Esq. Vice Chair of the Board Eugens W. Lorenz. Board Peasurer Wayne Pacelle President & CEO G. Thomas Waits III Ireasurer & GFD Roger A. Kindler, Esq. General Counsel & GLO Janet D. Frake Secretary.

STAFF VICE PRESIDENTS
Andrew N. Bowan, Ph.D.
Andrew N. Bowan, P. Bowan,

DURECTORS

Melissa Seide Rubin, Esq Field & Disaster Services

Martin L. Stephens, Ph.D. Animal Research Issues

Richard W. Swain Jr. Investigative Services

John M. Snyder Companion Animals

Lesia Lee Absonder, Eq. Partick Marra For, Partick Marra For, Partick Marra For, Partick Marra For, Ph.D. Anta W. Coupe, Etg., Net B. Fang, Esg., CPV Jud Fredman, Jud Fredman, Jud Fredman, M.D. English Chang, M.D. English McChang, S. Reichert, Ph.D. Jeffery O. Rose, English Markyn G. Spriger Walter J. Stevart. Eq. Junes D. Polis E. Talt.

Printed on 100% gost-consumer recycled paper, processed chlorine free and Green Soul and FSC certified, with sov-based into Mr. David Cottingham, Chief Marine Mammal and Sea Turtle Conservation Division Office of Protected Resources National Marine Fisheries Service 1315 East-West Highway Silver Spring, Md. 20910

24 May 2007

Re: Draft Programmatic Environmental Impact Statement on the Marine Mammal Stranding and Health Response Program (MMSHRP)

Dear Mr. Cottingham,

On behalf of the more than 9 million members and constituents of The Humane Society of the United States (The HSUS), I am writing to comment on the Draft Programmatic Environmental Impact Statement on the Marine Mammal Stranding and Health Response Program (the DEIS). We appreciate the National Marine Fisheries Service's (NMFS) effort to evaluate the impacts of response to strandings of marine mammals and evaluation of information that leads to a better understanding of their health and that of the environment in which they live. I am, not only a former member of a stranding network, but also an emeritus member of the Working Group on Marine Mammal Unusual Mortality Events (WGMMUME). I know first hand of the effort and expense involved in stranding response and health assessments and the critical nature of coordination and support from the NMFS.

The HSUS has no overarching concern with the sufficiency of the DEIS, and we find that it takes a much more thorough and appropriately systematic and in-depth look at the program than did another recent Draft Programmatic Environmental Impact Statement for Research on Steller sea lion and Northern fur seal research. These two DEIS's stand in stark contrast to one another. This DEIS provides a more appropriate specificity and acknowledgement of what is known and unknown, with a more appropriate evaluation of impacts. Further, this DEIS more appropriately provided a number of options for various aspects of the program (e.g., stranding agreements, carcass disposal, rehabilitation activities, etc) whereas the Steller sea lion DEIS did not allow for disparities in species status and greater need for conservatism in choice of alternatives for some species. The approach taken in the Stranding DEIS allows for different alternatives to address disparate aspects of the program. This is a helpful approach.

Promoting the protection of all animals

2100 L Street, NW, Washington, DC 20037 = 202-452-1100 = Fax: 202-778-6132 = www.hsus.org

Comments of The HSUS on MMSHRP DPEIS

General Comments

The HSUS has a number of specific comments on chapters and appendices but we wish to raise some general concerns that are overarching across many sections before providing comments on particular chapters and appendices.

There is research proposed under this DEIS. We have noted previously in our comments on the Steller sea lion EIS, that the NMFS does not have an Institutional Animal Care and Use Committee (IACUC) for its own researchers. We also note that it is not a signatory/subscriber to standards published under the Interagency Review Animal Committee (IRAC), although other government agencies are (e.g. Department of Interior). It is imperative that research undertaken or funded by the federal government adhere to standards of the Animal Welfare Act and that government agencies uphold the same standards required of other institutions engaged in research (i.e., IACUC oversight and adherence to IRAC principles). The DEIS should contain an explanation of whether and how the federal government is complying with these standards and if its research does not have this type of oversight and adherence to standards, why not.

We are gratified that the NMFS has taken the step of putting guidance into writing, but these are only guidelines, not regulations. It would seem important to consider providing regulations with additional minimal facility standards, personnel qualifications, staffing patterns and other aspects of facility-based rehabilitation to assure that animals are properly cared for and that the care is uniform nationally and not variable depending on where the animal has the misfortune to strand. Regulations also facilitate enforcement of standards of care.

We are concerned that the stranding response program should make every effort to facilitate beach release of newly stranded animals. While we understand the desire to, and need for the ability to, test animals on the beach; taking time to gather blood samples and do extensive monitoring should not detract from the mission of getting animals back into the water in the case of mass strandings of small cetaceans (e.g. dolphins, pilot whales). We have seen instances in which beach coordinators specifically instruct responders not to return small cetaceans to the water until all biological sampling that can be done is completed. This delay in returning them to the water may compromise the animal's condition. Releases in other countries (e.g., New Zealand) are usually accomplished expeditiously and they should be here as well, since most studies have indicated that mass stranded animals are generally healthy. It is not clear from the protocols described in the DEIS that this is the goal or priority. It should be.

Further, we believe that animals should not be taken into rehabilitation facilities if they are poor candidates for release. This has happened with some regularity with small cetaceans (i.e., neonates being taken in, animals missing or with necrotic body parts, seriously ill animals). It is also not clear that the protocol described in the DEIS and its appendices will prevent this current problem from occurring in the future.

Comments of The HSUS on MMSHRP DPEIS

The DEIS does not discuss in any detail what investigation should be undertaken determine whether human interaction has occurred nor how best to document it in dead animals. Increasingly take reduction teams mandated by the Marine Mammal Protection Act (MMPA) are relying on stranding data to provide evidence of interactions that may be occurring in times, areas or fisheries that are not monitored by observer coverage aboard fishing vessels. Further, the only evidence of large cetacean interactions with ships and commercial fishing gear comes from thorough necropsy. Some specificity might be provided with regard to standards for accurate determination and documentation of human interaction.

Finally, we are concerned with unfunded mandates. The NMFS must assure that it requests adequate funding to ensure that the standards of stranding response and rehabilitation are uniform and sufficient to the important task laid out in portions of the DEIS.

Chapter 3 The Affected Environment

Section 3.2.2.6 discusses impacts of the MMSHRP on marine mammals. Clearly, stranding response is intended to have a positive impact on marine mammals. There is a statement made on page 3-13 that "[o]f the live-stranded small cetaceans, few are taken into a rehabilitation facility and very few are released." The wording in this sentence should be clarified. It is not clear whether this sentence means to inform readers that, of the animals taken into rehabilitation facilities, very few are released; or whether it is stating that few are taken into rehabilitation facilities and, of the remainder who are not, "very few" stranded small cetaceans are released alive from the beach where they stranded. Each of these quite different interpretations has implications that should be addressed in different ways by NMFS.

If "very few" of those taken into facilities are released, then the NMFS program should address the reasons for this (e.g., are poor candidates being chosen, are facilities unable to cope with needs of wild caught animals, etc.) and remedy them. If it is the latter scenario (that very few are released from the beach and die or are euthanized if not taken into rehabilitation facilities) then we believe that this too should be addressed. If the low release rate is because most are single-stranded and likely ill animals, then this would make sense. If most strandings of small cetaceans are mass strandings, then it is not clear why "very few" are successfully returned to the ocean. Other countries (e.g., Australia and New Zealand) have had an historically good success rate of beach releases of mass stranded animals. The reason for this discrepancy in successful beach releases should require further investigation to improve the successful beach release rate for stranded animals in the U.S. One would hope that this is not simply due to a different philosophical approach to stranded animals (i.e., "an animal on the beach should be presumed unlikely to survive even if released from the beach in short order" versus "an animal on the beach should be presumed to survive if released expeditiously").

Comments of The HSUS on MMSHRP DPEIS

We would have appreciated a brief discussion of the likely reason for discrepancies in release of animals shown in charts depicting the fate of stranded pinnipeds and cetaceans shown in figures 3-2 and 3-3 of this chapter and in regional sections such as 3-4 and 3-5. There are virtually no releases of cetaceans shown. If this means that virtually all stranded animals are euthanized, we question this approach. If the "released" portion of each column only refers to animals taken into facilities for rehabilitation and subsequently released, this should be made clear. Similarly, if the "yellow" portion of the bar showing "alive" stranded animals includes animals that were returned to the water from the beach and thus not counted as "released," then it should be so noted, with percentages provided in a separate color to help readers better determine a success rate for stranded animals. As noted in our comments above, if the tiny rate of "released" animals is in fact an indication that live stranded cetaceans are almost always euthanized, then is not the case elsewhere in the world at least for mass stranded animals. A discussion of the reason behind this phenomenon would be helpful and the guidelines presented in the appendix might provide guidance for improving this rate.

Chapter 5

Page 2 discusses procedures and safeguards for use of euthanasia including referring to the AVMA guidance. However, determining whether or not an animal should be euthanized becomes and individual decision. This decision can be guided by a philosophical underpinning which the NMFS needs to provide. For example, NMFS should provide general guidance on situations or types of animals who are clearly not good candidates for release and should be considered for euthanasia and/or when animals might be released from the beach rather than euthanizing them. This sort of guidance has been lacking and has led to situations in which animals that were clearly poor candidates for release were taken into rehabilitation facilities, necessitating the expenditure of resources for their ultimately unsuccessful care or to find placement for non-releasable animals. Contrarily, if most mass stranded small cetaceans are euthanized, as appears to be the case in the previous chapter, then the NMFS should give guidance as to when to give animals the "benefit of the doubt" prior to considering euthanizing them. It would be helpful if NMFS provided guidelines to this end (e.g., in the draft appendices) or provided directed training to holders of letters of authorization.

Mitigation for tagging, described under this chapter's alternatives, as well as in the permit in Appendix G and H should include a stipulation that the tags being used should be the smallest and least intrusive available that has been proven effective to meet the purpose. Further, there should be a stipulation that if any death occurs during capture or tagging of animals, research should be halted pending review by experts as to the reason for the mortality and to recommend means of avoiding additional mortality.

Chapter 6 Cumulative Impacts

Section 6.1.1 and Table 6.1 discuss the possibility of amending regulations under the MMPA to allow public viewing of animals being rehabilitated. Although we understand

The HSUS on MMSHRP DPEIS

the utility of raising this possibility in the DEIS, we would strongly oppose such a measure if it is raised in the future, as it has been in the past. Because captive display is a lucrative industry, allowing animals to be viewed by the public for a fee simply encourages facilities to retain animals for the public to view even if an animal may be ready for release. Further, even if no fee is charged, it is difficult to completely isolate the public from animals. This exposes animals to noise, stress, habituation to excessive human presence and risk of disease transmission. Animals should only be viewed if seen from closed circuit TV. This also allows facilities to play tapes of previously rehabilitated animals when none are in residence.

Comments on Appendices

Appendix C. National Template for Best Policies and Practices

Again, we wish to emphasize our hope that this document will address in some manner that the goal of stranding response is to return animals to their natural habitat if at all possible. This should be done to the greatest extent possible from the stranding site (or nearby), but if taken into captivity, then as soon as possible after rehabilitation.

Page 13, Article IV, has a typo. It says under "B. 1. c" [acronym] shall tag any animals that are immediately release to their natural habitat using..." should say "released."

Article V. A. (page 16) states that "live stranded marine mammals" may be taken for "rehabilitation and release which specifically includes the following activities: 1. Transferring marine mammals to another NMFS approved rehabilitation facility with the [region] for a. release back to the wild, b. temporary placement in a scientific research facility holding [NMFS and APHIS permits], c. for permanent disposition at an authorized facility (i.e., holds and APHIS "exhibitors" license after consultation with NMFS." This language concerns us.

Transferring an animal for "permanent disposition at an authorized facility" does not meet the purpose of this paragraph, which was stated to relate to "rehabilitation and release." Permanent display is not release as we understand the concept of release (and the term is not defined in the glossary) which implies release back to the wild. We are also concerned that this language in a section on the appropriate disposition of stranded animals may encourage animals to be taken from the beach for display rather than releasing them to the wild, particularly if they are from a species that is novel or otherwise desirable to a captive display facility. Clause "c" should be omitted from the section dealing with "release" and the possibility of keeping stranded animals for permanent display should be considered elsewhere.

Page ES-1 says one of the categories is "conditionally non-releasable" (manatees only). The definition of this term does not occur until page 5-22. Nowhere is it explained why this term applies only to manatees. It appears unnecessary or else this category should

Comments of The HSUS on MMSHRP DPEIS

apply to other species as well. The discussion in section 5 simply states that it's applicable when the animal has a condition that would threaten the well-being of the animal or wild populations, but may change over time. Why is this term not used for cetaceans and/or pinnipeds? Why only manatees. The DEIS should explain the unique circumstances that require this extra category here and in section 5.

Page 2-2 and others have a discussion regarding determinations of suitability for release of animals in rehabilitation facilities. This page requests forwarding dissenting opinions of assessment team members for animals deemed "conditionally releasable." This does not address the concern about facilities taking into rehabilitation animals with a very poor prognosis for release. Although page ES-3 discusses what to do with non-releasable animals (i.e. euthanize or send to public display) there is no discussion of how to prevent this outcome by choosing animals that are good candidates for rehabilitation. As we noted above, the NMFS should provide clearer guidance.

Page 2-9 and following pages provide questions to guide the decision regarding suitability of animals for release. Similar questions should be provided elsewhere to guide a determination of the suitability of an animal for transfer from the beach to a rehabilitation facility (versus either euthanasia or beach release). This can prevent situations that have arisen in the past with animals who are marginal or poor candidates being taken into facilities for rehabilitation. Similarly section 3 provides very specific guidance for evaluating the releasability of animals. There should be similar specificity as to what makes an animal a good candidate for removal to a rehabilitation facility (particularly in the case of small cetaceans).

Page 5-2 defines "conditionally non-releasable as it applies to manatees. As we note above, there should be a discussion of why this category is unique to manatees and not appropriate for other species.

Appendix H. General Description of Research Methodologies

As we noted above in our comments on Chapter 5, conditions of the permit and mitigation measures should include a stipulation that tags should not be experimental in design, and should be of a design that is the smallest and least intrusive available that has been proven successful to achieve the purpose of the tagging. There should also be a stipulation that the death of any animal during capture and/or tagging should result in immediate halt to the activity pending review by experts and possible modification of procedures to prevent future mortality.

Section 2.1.3 states that use of auditory evoked potential (AEP) studies on mysticetes is not permitted at this time. But it also states that "if mysticete procedures are approved within the timeframe of the permit (five years), the MMHSRP would use these to conduct research. All protocols would be provided to NMFS PR1 for approval prior to any

6

Comments of The HSUS on MMSHRP DPEIS

research activity." The meaning of this is not entirely clear, but allowing the permit to be used to conduct auditory evoked potential studies on mysticetes should be considered a major amendment of the permit and require publication of the intent to amend the permit in the Federal Register with an opportunity for the public to comment on the methodology and magnitude of the research.

Section 2.1.4 states that the section on vaccination is not completed. The National Environmental Policy Act requires that reviewers be allowed to review and comment on all aspects prior to approval of any procedure.

Appendix L. Required Take Tables for the ESA/MMPA Permit Application

We do not see tables describing impacts of stranding response, other than the very general mention of Project 1, which we assume to be emergency stranding response. All impacts from all possible activities are lumped together. We would expect to see greater detail for stranding response that included, for example, estimates of the number of animals taken by intentional lethal take (i.e., euthanasia) and numbers of animals projected to be taken into/transferred to permanent captive display.

With regard to the tables for the NMFS permit, we note in the tables provided that 50 small cetaceans animals would be subject to study with a requested mortality of up to 3 animals per year. This is 6% mortality for cetaceans, which seems high based on capture and study-related mortality observed in studies by Mote Marine Lab in Sarasota. Further 100 pinnipeds would be taken with a requested mortality of 3. This represents a mortality rate much higher than the rates projected for mortality under the Steller sea lion EIS and in other permits for study of pinnipeds. These mortality rates should be explained. If they are accurate, then NMFS should reconsider the mortality rate allowed to other permit holders and/or question the accuracy of their reporting of mortality.

Conclusion

This DEIS is very thorough, though we would like to see it supplemented in the sections we have identified above. We wish to stress, as stated in our general comments at the beginning, that we believe additional regulations will be necessary to ensure parity in facility standards, personnel qualifications and treatment of animals. We also believe that the NMFS must adhere to the same standards for research as non-governmental entities such as having an IACUC in place. It should also join other government agencies in subscribing to IRAC principles. We also believe that the Stranding Response portion of the program should emphasize the imperative of returning mass stranded animals to the water expeditiously. Further, the NMFS should provide more specific guidance as to which animals make the best candidates for facility-based rehabilitation to prevent ongoing problems of animals being taken in who are poor candidates for release (e.g. infant cetaceans, animals with severe damage or fulminating disease processes)

Comments of The HSUS on MMSHRP DPEIS

Thank you for the opportunity to comment of the Draft Programmatic Environmental Impact Statement for this very important NMFS program.

Sharon B. Young

Sincerely.

Marine Issues Field Director

7

STATE OF ALASKA

SARAH PALIN, GOVERNOR

DEPARTMENT OF FISH AND GAME

DIVISION OF WILDLIFE CONSERVATION

P.O. BOX 115526 JUNEAU, AK 99811-5526 PHONE: (907) 465-4190 FAX: (907) 465-6142

May 25, 2007

Mr. David Cottingham
Chief, Marine Mammal and Sea Turtle Conservation Division
Office of Protected Resources
National Marine Fisheries Service
1315 East-West Highway
Room 13635
Silver Spring, MD 20910

ATTN: MMHSRP PEIS

I appreciate the opportunity to comment on the Draft Programmatic Environmental Impact Statement (DPEIS) titled "Rehabilitation and Release of Marine Mammals" on behalf of the Alaska Department of Fish and Game (ADF&G).

The State of Alaska has the longest coastline of any state and is surrounded by four oceans that provide habitat for eight species of pinnipeds, 17 species of cetaceans, as well as sea otters and polar bears. Many of these species are important to coastal Alaska Natives for food, clothing, boat skins, and material for cultural and art objects. Although the State of Alaska has no formal responsibility for the harvest management of marine mammals it does have an obligation to the residents of Alaska to keep marine mammal populations and their ecosystems healthy.

The following are the ADF&G comments on the DPEIS addressing the activities of the Marine Mammal Health and Stranding Response Program (MMHSRP), which includes: the National Marine Mammal Stranding Network, the Marine Mammal Disentanglement Program, the Marine Mammal Unusual Mortality Event and Emergency Response Program, the Marine Mammal Biomonitoring and Research Program, the John H. Prescott Marine Mammal Rescue Assistance Grant Program, the National Marine Mammal Tissue and Serum Bank, and the MMHSRP Information Management Program. Our comments pertain specifically to the release of rehabilitated marine mammals.

As stated on page 4-17 of the DEIS (lines 7-11) "Any pathogen with a rehabilitation "hospital" setting has the potential to mutate or evolve into a novel organism (including those with drug resistant properties), creating a new (or drug resistant) disease which could then be introduced into the naïve wild population upon the release of an infected animal following rehabilitation, particularly if the animal is not thoroughly evaluated prior to release." Although the DEIS specifies (pg 4-23, lines 8-12) that release criteria would include a "medical assessment with a hands-on physical examination and a review of the animal's complete history, diagnostic test results, and medical and husbandry records," these precautions can only minimize the risk, not eliminate it. Testing is not possible for new diseases as tests are not developed until the disease is known. Many

Mr. David Cottingham

Page 2

May 25, 2007

tests used for marine mammals are developed for domestic animal use and the effectiveness for marine mammals is not known. False negatives from theses tests are common.

In considering the effects of the release of rehabilitated marine mammals on cultural resources (Section 4.4.4.3, pg 4-47) we believe you need to consider that the ability to obtain marine mammals for food, boat covers, rope, clothing, artwork, and cultural objects could be severely affected by the release of a rehabilitated marine mammal that carries an undetected disease or parasite that infects wild populations.

In considering socioeconomics (Section 4.6.4.3, pg 4-61) we believe you need to consider the cost to families in coastal Alaska if they cannot obtain food from the marine mammal resources and must purchase it in local stores. Food costs are extremely high in remote villages due to fuel costs for air transportation.

The benefit to releasing a small number of rehabilitated marine mammals into healthy Alaskan populations does not come close to outweighing the risk to Alaskans dependent on marine mammal resources. Due to the importance of marine mammals to residents of Alaska and the risk to the wild populations, we recommend that the release of any translocated marine mammal (i.e., one that has been transported and placed into captivity for any length of time) into marine waters adjacent to Alaska be prohibited. To the extent that marine mammals can be rehabilitated or assisted in situ and released, we have no objection.

Please contact Dr. Robert Small (907-465-6167), ADF&G's marine mammal program leader, if you require further clarification.

Sincerely,

Matt Robus Director

: R. Small - ADF&G Division of Wildlife Conservation

WA McLellan comments on MMHSRP Draft

Subject: WA McLellan comments on MMHSRP Draft

Date: Tue, 29 May 2007 16:26:27 -0400

From: "McLellan, William" <mclellanw@uncw.edu>

To: mmhsrpeis.comments@noaa.gov

CC: "McLellan, William" <mclellanw@uncw.edu>, "Pabst, D. Ann" <pabsta@uncw.edu>

29 May 2007

Dr David Cottingham

Chief, Marine Mammal and Sea Turtle Conservation Division

Attn: MMHSRP DPEIS

Office of Protected Resources

National Marine Fisheries Service

1315 East-West Highway

Silver Spring, MD 20910

Dear Dr. Cottingham.

Please find below a series of comments, or suggestions for the MMHSR document.

In general, I agree with all of the preferred options identified by NMFS in this document. I am sorry that I was not able to clean up these comments and form a more complete document, but even with the extension of deadline, time has a habit of disappearing. Should you require any clarification or additional comments, please do not hesitate to contact me.

Should the \$4 million specific figure be dropped from the text. I wouldn't want it to look like that is the final figure and can never go up (or down).

3-20 Add striped dolphins to the list of mass strandings in the SER.

I question the comment on page 3-21 that right whales and humpback strandings occur during the winter "migratory period from Nov – Apr". To begin that period described is six months long and therefore describes

WA McLellan comments on MMHSRP Draft

half of the year. Additionally, there is evidence from a number of aerial survey efforts off the mid-Atlantic and SE Atlantic Bight (reference documents as contract reports to the SER) of right whales and especially young humpbacks in the region from Sept to June. I would suggest some language like "southern component of their home range".

Why is there a specific section on "marine mammal population change" only for the Alaska region?

4-8 Direct cardiac injection of euthanasia solution on sedated animals has proven to be effective and relatively safe fro the responding team.

4-13 It is worth mentioning that euthanised animals generally concentrate fluids in the heart, brain and liver (?). These organs could be removed and dealt with separately while the remainder of the carcass was then safe to burry.

4-25 I would like to commend the statement regarding potential injury to entangled animals may be intentional by responders. I believe strongly that we need to be developing more invasive techniques for working with life threatening entanglements. A small injury to the animal, say a quick tissue cut, should not stop teams from going in and actually cutting heavily entangled animals. The faster gear can be cut loose, the better the potential outcome for the animal.

Sincerely

WAM

William McLellan

Biology and Marine Biology

UNC Wilmington

601 South College Road

Wilmington, NC 28403

mclellanw@uncw.edu

910-962-7266 office

910-962-4066 fax



David Cottingham
Chief, Marine Mammal and Sea Turtle Conservation Division
Attn: MMHSRP DPEIS
Office of Protected Resources
National Marine Fisheries Service
1315 East West Highway
Room 13635
Silver Spring, MD 20910-3226

mmhsrpeis.comments@noaa.gov (MMHSRP EIS)

Re: Programmatic Environmental Impact Statement for the Marine Mammal Health and Stranding Response Program (MMHSRP).

29 May 2007

Dear Dr. Cottingham:

On behalf of the Whale and Dolphin Conservation Society- North America (WDCS-NA), I would like to offer the following comments regarding the Programmatic Environmental Impact Statement for the Marine Mammal Health and Stranding Response Program (MMHSRP).

WDCS appreciates the efforts by the NMFS to pursue, standardize and implement standards for the stranding response programs. We believe the stranding and disentanglement response programs are essential to the continued protection and conservation of marine mammals and recognize the need for standardized practices throughout these programs. We also believe there is a need, and there should be mandated requirement, for the continued collection and assessment of data and development of innovative, noninvasive response, rescue and research techniques.

Stranding Agreement and Response Alternatives

While WDCS supports the need for standardizing the program and issuing Stranding Agreements (SA) on a case-by-case basis, we believe that the Preferred Alternative (A4) must be stronger than is currently proposed.

The Preferred Alternative, as written, does not specify the need to respond to floating carcasses. As stated in our previous comments [submitted on February 28, 2006 regarding Docket No. [I.D. 120805B]) on the Notice of Intent to Prepare an EIS for the stranding program, the MMPA includes, in its definition of "stranded" as any marine mammal floating in waters under U.S. jurisdiction. Both humpback and right whales takes are known to exceed the designated Potential Biological Removal rate (PBR) for



these species yet floating carcasses of these species are not always retrieved for necropsy. Carcasses of other species of large whales are even less likely to be retrieved and necropsied resulting in limited information on the causes of death of these species.

We believe that NMFS must respond to reports of all floating large whales, regardless of whether external signs of human interaction are noted on the carcass, but having due regard to the operational conditions that may be limit or constrain such attempts. Vessel strikes are frequently determined by necropsy, and not by external signs of trauma and, according to Moore et al. 2004, post mortem examinations are necessary to ensure better understanding of mortalities that are due to human interaction. We believe that floating large whales should be retrieved and thoroughly necropsied with a draft necropsy report made available within 14 [working] days of when the carcass is examined.

Because there are areas where beaching a carcass for necropsy is difficult, we recommend NMFS funds the research, design and construction of a number of mobile necropsy stations or barges. These would be located along the length of the east coast, with sufficient funding available to allow for the stations or barges to be utilized thus ensuring these data are collected in all US waters and our knowledge increased.

Carcass Disposal Alternatives:

We support Alternative B3 recommending that chemically euthanized carcasses are transported offsite. While this Alternative alleviates many of the concerns of bioaccumulation resulting from scavengers preying on carcasses, we also believe that NMFS must support research into methods of euthanasia which are both humane and environmentally safe.

Rehabilitation Activities Alternatives:

We generally support Alternative C3 which would implement improved Rehabilitation Facility Standards, but we also strongly believe that the NMFS must be clear that the primary objective of the SA holder is to release or refloat an animal immediately from the stranding site and moving a stranded animal into a rehabilitation facility is a last resort.

We are concerned that animals may be taken into rehabilitation with the express intent of supplying a captive facility. Data presented by NMFS in this document appear to substantiate these concerns. For instance, section 3.2.2.6 states that "up to 50% of the rehabilitated seals and sea lions are released back into the environment" and "of the livestranded small cetaceans, few are taken into a rehabilitation facility and very few are released". It is unclear as to what happens to the other 50% of pinnipeds that are not released- are they retained as captive animals, euthanized or die in rehab? Similarly, for cetaceans, it is unclear as to why "very few" are released. Figure 3-3, Cetacean Strandings Nationwide appears to demonstrate that there is a substantially higher number of cetaceans taken into rehab versus the number released. The document offers no



explanation for the discrepancy nor does it indicate what is the fate of those that are not released.

Furthermore, while we acknowledge that, as stated in 4.6.3.3, the cost to facilities resulting from upgrades necessary to meet new standards may be significant, we do not support the proposition that these additional funds can be raised by allowing these facilities to charge visitors to view animals in rehabilitation.

Disentanglement Alternatives

We fully support Alternative E3 which would require the West Coast Disentanglement Network to adhere to the training standards and techniques currently employed by the East Coast Network. This would include the on-going monitoring of animals through scar analyses.

We are concerned, however, that in section 4.2.5, NMFS indicates that "North Atlantic right whales would be greatly affected if disentanglement efforts ceased, as entanglements are known to be a significant source of mortality". While we support the disentanglement program, we do not support the notion that this is an appropriate solution for right whale entanglements. Disentanglement is, at best, a stop-gap measure and should not be viewed as responsible or appropriate mitigation when other risk mitigation measures have already been held up for a number of years.

Biomonitoring and Research Activities Alternatives

While the Preferred Alternative F3, appears the most appropriate, we believe that the number of take permits on wild populations should be minimized and suggest that NMFS establish a sampling archive bank for unused portions of tissue, fecal matter, exhalation, fluids, etc. obtained by stranding networks. Future permit requests requiring these types of samples should be required to utilize archived materials prior to authorization of additional takes from the wild.

We also believe that while all species should be checked for signs of human interaction, it is particularly critical that strategic and/or depleted stocks be thoroughly examined for signs of human interaction (a.g. necropsy rather than external examination only).

General Comments regarding the PEIS

In section 3.3.2.6, subsection, Northeast Region- Human Interaction, the PEIS notes ship strikes to right whales but not to other species. While the issue of ship strikes is a significant contributing factor to the potential demise of the critically endangered North Atlantic right whales, all large whale species are at risk.

© WDCS (NA) 2007 3



In the subsection, Northeast Region-Temporal Changes, it states that "ship strikes and entanglements are frequent in summer". While we do not dispute the accuracy of this statement, we do question why documented entanglements and ship strikes that occur outside of summer are not considered, and have been excluded. Documenting human interaction throughout the year is critical in determining whether seasonal exemptions, as proposed in management schemes, are sufficient or appropriate.

Conclusion

We appreciate efforts by NMFS to increase standards throughout the Marine Mammal Health and Stranding Response Program. While we largely support the Proposed Alternatives within the PEIS, we believe that the document does not sufficiently consider response to reported individual animals from strategic/depleted stocks. Additionally it must increase mandates for thorough examination of carcasses for human interaction.

We thank you for the opportunity to comment and for your time and consideration.

Sincerely,

Pegin A. Asmuti-Slvia Regina A. Asmutis-Silvia

Biologist

Whale and Dolphin Conservation Society

3 Jacqueline Lane

Plymouth, MA 02360

508-830-1977

regina.asmutis-silvia@wdcs.org

Moore, MJ, AR Knowlton, SD Kraus, WA McLellan, and RK Bonde. 2004. Morphomentry, gross morphology and available histopathology in North Atlantic right whale (Eubalaena glacialis) mortalities (1970-2002). J. Cetacean Res. Manage. 6(3):199-214.

© WDCS (NA) 2007 4

ATTN: MMHSRP PEIS

Subject: ATTN: MMHSRP PEIS

Date: Tue, 29 May 2007 15:25:43 -0400

From: "Shilling, Lauren" < LShilling@dnr.state.md.us>

To: mmhsrpeis.comments@noaa.gov

To whom it may concern:

The Maryland Department of Natural Resources (MD DNR) is authorized to respond to all dead stranded marine mammals under 109(h) of the Marine Mammal Protection Act. MD DNR's Marine Mammal and Sea Turtle Stranding Network have been responsible for stranding response efforts since 1990 and is located at the Cooperative Oxford Laboratory and will be hereinafter COL Network. The purpose of this letter is to comment upon the Draft Programmatic Environmental Impact Statement (DPEIS) on the activities of the Marine Mammal Health and Stranding Response Program.

After reviewing the proposed document, MD DNR has the following comments.

- 1. National Template, Article II, section c, part 4: While the participant organization is responsible for most costs incurred during a stranding event, this responsibility is unfair and impractical in the case of an Unusual Mortality Event. Sampling protocols are extensive during a UME and shipping costs to diagnostic labs can be an encumbrance to an organization. NMFS must, not may, support costs associated with UMEs, particularly supplies and shipping and diagnostic costs. A pot of money should be set aside to provide monetary support for UMEs around the country. It is unlikely that a Prescott grant could cover additional costs associated with a UME.
- National Template, Article III, section B, part 1 a: If NMFS is going to implement the ICS structure in certain
 circumstances and expect the responding stranding organization to follow that structure, then NMFS needs to
 provide ICS training to all participants.
- 3. National Template, Article III, section B, part 2 a: The need for completed data such as Level A form is imperative, however, having a set schedule for when the data are due is a cause for concern. A set schedule suggests rigidity and does not allow for flexibility for organizations that have limited available personal or mitigating circumstances. It is a concern that organizations will be penalized if this inflexible schedule is not met.
- 4. Article III, section B, part 2 c: The ability to contact NMFS [Region] Regional Stranding Coordinator when there is a possible or confirmed human interactions, suspected unusual mortalities, extralimital or out of habitat situations, mass strandings, mass mortalities, large whale strandings, and any other involving endangered or threatened species of concern within 24 hours seems to be very time constraining. Many facilities within the region get several hundred stranded animals a year; it would be a huge additional time commitment to those facilities to report each of the scenarios listed above, particularly human interaction cases, within 24 hours. A larger time interval for this information should be taken into consideration as well as the importance of this information (does NMFS need to know about every human interaction case when that information will be submitted through the National Database via the Level A form?). This information will be entered in Level A data forms and other stranding/necropsy data sheets, so the need to also separately report this information seems to be double duty for the responder(s).
- 5. Article III, section B, part 2 d: To require additional information, expedited reports (written and or verbal) of Level B and C data such as analytical results and necropsy reports within 24 hours is also another time restrictive issue. It is not feasible to ask organizations to turn over completed reports and analytical data within 24 hours of the stranding(s). The need to have this information within 24 hours of a stranding is a concern especially for smaller organizations that have limited staff and resources or for organizations that are inclined to have several animals strand simultaneously including mass strandings. It often takes weeks, if not months, to get analytical results, therefore a 24 hour frame is impractical.
- 6. Article III, section B, part 3 a: The retention or transfer of any parts of marine mammals is filled out under the "Specimen Disposition" section on the Level A data sheet. It is redundant to also have to report this information to the NMFS Regional Stranding Coordinator within 30 days of the stranding(s)
- 7. Interim: Policies and Best Practices, section 3.1, part 2: Is NFMS going to provide required equipment lists that outline what they feel is necessary to collect Level A data? It is a concern that facilities may be penalized for not meeting the required equipment list. Throughout the NER facilities and organizations differ in size, number of staff and geographic area as well as in the quantity and variety of species of animals that strand. As a result the equipment needed to respond to strandings in one area may differ from another.

ATTN: MMHSRP PEIS

On behalf of MD DNR, thank you for the opportunity to comment on this document. If you have any questions or need clarification about any of the comments provided above, please contact Lauren Shilling at lshilling@dnr.state.md.us or Tricia Kimmel at lshilling@dnr.state.md.us. We can also be reached at 410-226-5193.

Sincerely,

Lauren Shilling and Tricia Kimmel

Lauren N. Shilling

Marine Mammal and Sea Turtle Stranding Coordinator

Cooperative Oxford Lab

904 South Morris St.

Oxford, MD 21654

Phone: (410) 226-5193 x. 132

Stranding Pager: (410) 819-9426

Fax: (410) 226-0120

Ishilling@dnr.state.md.us

9072246360

ASC Executive

12:38:59 p.m. 05-30-2007

1 /10

9072246360 ASC Executive 12:39:09 p.m. 05-30-2007

2/10

P.O. Box 1329, Seward, AK 99664 Fax (907) 224-6360 Telephone 1-800-224-2525 OR (907) 224-6300

Alaska SeaLife Center



То:	NMF	-S					
Attn:	: MMHSRP PEIS 301-427-2584				Annie Madsen, Husbandry Assistant 907.224.6358		
Fax:							
Phone	N		year.	Pages:	10		
Re:	EIS	for MMHSRP Comm	nents				
□ Urg	jent	☐ For Review	☐ Please Com	ment	Please Reply	Please Recycle	
• Con	nment	ts:					
			007-224-6326 or L	ee Kellar	at 907-224-6364 if y	ou have questions or	
require	e furthe	er information.					

Alaska SeaLife Center® windows to the sea

May 30, 2007

David Cottingham Chief, Marine Mammal and Sea Turtle Conservation Division Office of Protected Resources National Marine Fisheries Service 1315 East-West Highway, Room 13635 Silver Spring, MD 20910

Dear Mr. Cottingham,

Thank you very much for the opportunity to comment on the Environmental Impact Statement (EIS) on the Marine Mammal Health and Stranding Response Program (MMHSRP). Attached, please find a list of comments.

If you have questions regarding this document, please contact Carrie Goertz, Associate Veterinarian and Stranding Program Manager or myself at 907-224-6364.

Sincerely,

R. Lee Kellar Husbandry Director

Attachment: 1

301 Railway Avenue * P.O. Box 1329 * Seward, Alaska 99664 Phone (907) 224-6300 • Fax (907) 224-6320 www.alaskascalife.org

05/30/2007 5:32PM

Environmental Impact Statement (EIS) on the Marine Mammal Health and Stranding Response Program (MMHSRP) Comments

National Template Comments:

Page 1

Having an stranding agreement number would make it easier to reference, or please specify how this agreement should be referenced.

Having an abbreviated (1 page) version to present when transporting animals would be helpful.

Page 5, Section B.

Additional bullet for NMFS responsibility to read: 9. Coordinate regional activities to ensure appropriate division of responsibilities based on geography as well as institutional responsibilities.

Page 5, Section C.

What should an organization do if financial constraints require limiting its efforts? Financial difficulties can come up quite suddenly and may not permit the requested notification time for changing the agreement.

Is an organization still allowed to request payment for reasonable recovery costs for samples transferred to authorized persons or labs?

Page 10, Section B., Number 2, Bullet (e.)

In regards to bullet point (e.), forms or instructions should be provided by the NMFS office.

Page 11, Section A., Number 1, Bullet (b.) & (c.)

In regards to bullet point (b.), it is recommended that AVID chips and satellite tags be added to this list.

In regards to bullet point (c.), there is a formatting problem within the paragraph.

Page 13, Section B., Number 1, Bullet (c.)

In regards to bullet point (c.), it is recommended that AVID chips and satellite tags be added to this list.

Page 16, Section A., Number 3

In regards to number 3, it is recommended that AVID chips and satellite tags be added to this list.

Page 18, Section B., Number 1, Bullet (f.)

In regards to bullet point (f.), we object to a blanket prohibition as public display is possible without impacting the rehabilitation of these animals. Language used in another document concerning distance viewing with no impact is preferred.

Page 18, Section B., Number 2, Bullet (a.)

In regards to bullet point (a.), professional Husbandry staff is in a better position to assess the behavioral readiness and should either also sign or coordinate with the release determination paperwork.

Evaluation Criteria Comments:

Word choice sometimes implies requirements for 'new' applicants only, but doesn't always specify. Please clarify differences between new and existing organizations throughout the document.

Page 2-1, Section 2.1, Number 2.

Organizations will need time to develop the documentation described in 2.1 2. It would be best if the agency would provide examples or templates to work off of. Alternatively, could the organizational summary used for Prescott Grant applications suffice? Perhaps the requirements for both this document and the organizational summary for Prescott grants application be unified.

Page 2-1, Section 2.1, Number 3., Bullet (a.) & (b.)

Bullet (a.) should read: Brief summary of the existing or proposed scope of the stranding program (e.g., all species of cetaceans, pinnipeds), and whether the request is for response to dead animals only, live and dead animals, and/or rehabilitation

Bullet (b.) should read: Justification and description of the existing or proposed geographic area of coverage and why the area of response is appropriate for the organization (e.g., the amount of personnel/volunteers and resources available, relative to shoreline covered.

Page 2-2, Section 2.1, Number 5.

It would be helpful if NMFS could generate a complete list of items and the level of detail ("102 1" x 19G needles" or "a supply of various sized needles" or even just misc. sampling supplies) they are interested in. Otherwise, organizations may not cover what the agency is looking for. Again, an example or template would help.

Page 2-3, Section 2.1, Number 8. & 9.

In regards to number 8, resumes are also required under 2.1 4. b. Pick one place to cover this requirement.

In regards to number 9, this should apply to new Stranding Agreements only.

Page 2-3, Section 2.2

The first paragraph should read: NMFS will evaluate existing and prospective participants based on their demonstrated track record and their capabilities in the following areas as described in their request.

Page 3-1, Section 3.1, Number 1.

In regards to number 1, what is the difference between representative and responder?

Page 4-2, Section 4.2, Number 3.

The paragraph should read: The prospective Participant should demonstrate knowledge of national, state, and local laws relating to live animal response.

Page 5-1, Section 5.1, Number 1., Bullet (a.), Sub-bullet (iii.)

The maximum holding capacity depends upon the species. For facilities that receive a number of different species and have flexible holding options, how would the agency determine max capacity? For example, a facility might have a pool that can hold several small animals (i.e. harbor seals) but only a couple large animals (i.e. steller sea lions). Also, some organizations are limited more by staff and not space, how will NMFS take this into account?

ASC Executive

12:40:26 p.m. 05-30-2007

30-2007

5 /10

9072246360

ASC Executive

12:40:55 p.m. 05-30-2007

Page 5-1, Section 5.1, Number 1., Bullet (b.), Sub-bullet (ii.)

The sentence should read: Human health and safety throughout the rehabilitation facility.

Page 6-1, Section 6

What is the policy for when the agency is proposing a designee for an existing organization?

Standards for Rehabilitation Facilities Comments:

Page 2-1, Section 2.1, Paragraph 4

The last sentence reads: Pinnipeds with evidence of infectious disease must be quarantined (See Sections 2.4 Quarantine).

Does this mean that Pinnipeds with infectious diseases should be quarantines from other rehabilitating animals? How many isolation areas is expected?

Page 2-3, Section 2.1.2, 3rd Bullet Point

Sentence should read: The facility must have a plan to manage adult males.

Page 2-4, Section 2.1.5

Paragraph should read: Animals housed at rehabilitation facilities must be provided with shelter to provide refuge from extreme heat or cold. Pinnipeds held in rehabilitation facilities may not have normal activity levels and thin animals may be unable to thermoregulate properly. These animals may require shade structures to protect them from direct sunlight and extreme heat, or shelter to protect them from cold temperatures or inclement weather. Animals held in indoor facilities should be provided with appropriate light and dark photoperiods which mimic actual seasonal conditions. Except during the pre-release conditioning phase, ensure adequate refuge from extremes.

Page 2-5, Section 2.1.7, 4th Bullet Point

Is the structure referenced in the paragraph meant to be a separate building? Or can it be separate rooms/holding areas that prevent exchange of water and bodily fluids as well as prevent 'nose-to-nose' contact with other animals?

This requirement is stricter than the requirement listed on page 2-15.

Page 2-7, Section 2.1.10, 1st Bullet Point

Addition of the following sentence: Dependant pups are more labor intensive and require more staffing.

Page 2-10, Section 2.2.1, 2nd Bullet Point

Sentence should read; Drain water from pools as often as necessary to keep the pool water quality within acceptable limits

Page 2-12, Section 2.3.2, 1st Bullet Point

Sentence reads: Measure water temperature, pH, salinity (if applicable), chemical additives (if applicable) daily in all pools.

Does this apply to open flow through systems with natural sea water?

Page 2-15, Section 2.4.1, 1st Bullet Point & 5th Bullet Point

In regards to the 1st bullet point, the use of dividers, tarps, or physical space is very different from the structurally separate facility referenced on page 2-5. The description listed here is much more reasonable.

In regards to the 5th bullet point, the sentence should read: Maintain equipment and tools strictly dedicated to the quarantine areas or thorough disinfection.

Page 2-21, Section 2.6.1, 3rd Bullet Point

In regards to the 3rd bullet point, it is excessive for a public display aquarium to have a nutritionist on staff.

Page 2-23, Section 2.7.1, 8th Bullet Point

Sentence reads: Have contingency plan for veterinary backup.

This should be the responsibility of the facility and not the veterinarian who may be a volunteer

Page 2-25, Section 2.7.2, 6th Bullet Point & Reports Bullets

It is not appropriate to assign human health plans to the veterinarian. A human health plan should be developed by the Human Resource personnel with the help of a human medical professional. This should be the responsibility of the facility, not the veterinarian.

The following reports should be the responsibility of the facility and not the veterinarian:

Health and Safety Plan reviews

Animal acquisitions and dispositions

NOAA Form 89864, OMB#0648-0178 (Level A data)

NOAA Form 89878, OMB#0648-0178 (Marine Mammal Rehabilitation Disposition Report)

Page 2-26, Section 2.8, 10th Bullet Point

Sentence reads: Serological assays may only go to labs that have validated tests approved by NMFS, especially for release decisions or determinations.

What does validation constitute? What labs are these? Will NMFS keep up with validations?

Page 2-30, Section 2.13

The verbiage in this paragraph differs from what is in the Stranding Agreement Template. This is a better version.

ASC Executive

12:41:14 p.m. 05-30-2007

7 /10

ASC Executive

9072246360

Standards for Release Comments:

NMFS & USFWS should take into account the recommendations of the stranding facility and the AZA Taxon Advisor or Studbook Keeper for the species before making a decision as to placement.

Page 2-9, Section 2.4, Number 1

When taking an animals history, does mouthing qualify as a bite or does the word bite pertain to an animal breaking the skin of a human?

Page 2-12, Section 2.4, Number 4, 5th Paragraph

The third sentence of this paragraph refers to microbial culture. Other than the obvious wounds, what would the 'routine' samples come from? Fecal? Nasal?

Page 2-13, Section 2.4, Number 5., Bullet (a.)

The paragraph should read:

Required Identification Prior to Release. Marine mammals must be marked prior to release for individual identification in the wild (see 50 CER See 216.27 (a)(5) for species under NMFS jurisdiction). Examples of preapproved identification systems include flipper roto tags, flipper All-Flex tags, Flipper Temple tags, passive integrated transponder tags (PIT tags) radio tags, and freeze branding (Geraci and Loundsbury 2005). (Satellite tags should be included in this list.) Invasive procedures such as...should be done under the direct supervision of the attending veterinarian and will need prior approval from NMFS and FWS and may require a monitoring period following the procedure. Proper photo identification can also be considered part of this protocol. Standard indentification protocols exist for various groups of marine mammals that detail the methods and procedures for marking for future identification in the wild, and are included in the appropriate section for each taxonomic group. Contact the Agency stranding coordinator for more direction on tagging.

Page 2-14, Section 2.4, Number 5., Bullet (b.)

First preference is releasing the animal in the same general/geographical area where the animal was stranded. The second choice, especially if the animal was stranded outside of its normal range, is to release the animal closer to or within its normal range. This is implied later but should probably also be referenced here.

NOTE: Section 4.3 beginning on page 4-4 is formatted differently than 4.4, 4.5 and 4.6, using the number subsections that more or less correspond to the checklist. 4.5's Behavioral subsections are given paragraph numbers. Recommend you standardize the style.

The organization for section 4.3 should mesh with the checklist presented later in the document. Each point on the checklist should be described here and each point here should have a corresponding question on the checklist.

Page 4-5, Number 4.

The last sentence should read: Consultation with NMFS or FWS is thus required for pinnipeds that have a known history of exposure to terrestrial animals.

Note: You can never know for sure what happened before an animal was reported and brought in.

Page 4-5, Number 5.

In regards to the first sentence, you might want to more precisely define bite to specify breaking of skin. "Bites" may occur without a breach of protective gear. Also, when tubing an animal," bites" may occur without breach of protective gear.

In regards to rabies among pinnipeds, there is only one documented case.

Page 4-5, Number 6.

This sentence is confusing. Perhaps more detail can be added.

Page 4-5, Number 7.

We assume that just because an animal was at 2 places, does not mean it isn't releasable.

Page 4-9, Section 4.6, 2nd Paragraph

In the first sentence, list desired parameters. What does Chem-12 include? Also in the first sentence, delete blow hole as a sampling site for pinnipeds.

In the third sentence, 3ml of Serum is recommended but another document recommends 1ml per draw. Please clarify.

Page 4-10, Section 4.7

Recommend structuring this checklist as a stand alone document for greater usability. Recommend keeping it < 2 pages and reduce font size as needed.

Page 4-11, Section 4.7

New Point, History: The environmental conditions are considered acceptable (e.g. prey available, no lingering contamination).

- 7. Please define "bite" somewhere.
- 17. Is this the release determination exam? Don't you have to submit release paperwork 2 weeks prior?
- 19. Is this the exam to be done within 72 hours of release? 17 and 19 seem to overlap.
- 22. Change visual to in vision.
- 25. 3ml total or each? Note, elsewhere this document mentions 1ml per blood draw and that only 2 blood draws are required.

New Point, Medical Clearance: The veterinarian has received and reviewed all records on this animal from other facilities that held this animal.

Appendix E

Explain how the agency will keep this list and testing requirements up to date so that facilities can easily stay informed.

Appendix G

Some formatting issues took place after Appendix G. Unclear of the titles of some pages.

ASC Executive

12:42:07 p.m. 05-30-2007

9 /10

9072246360

ASC Executive

Appendix H

This appendix could use an up front description/summary of how this information should be used in the stranding context (verses the research context).

At points this document seems to refer only to one taxon or species in many places without specifying which and then does not discuss the other taxa/species. Bottom-line, it is not always clear what species is being included and if all other species are excluded.

Appendix H, page H-1, Section 1.1.2 & 1.1.3

Sections 1.1.2 and 1.1.3 are not typical activities for a stranding organization.

Appendix H, page H-2, Section 1.1.4

The first sentence reads:

Capture of marine mammals may be necessary during research activities to collect specimens, perform an examination, or attach tags or scientific instruments.

This appendix should address stranding scenarios, not research, or there should be a pre-amble to discuss how it applies in stranding situations

Appendix H, page H-4, Section 1.1.4

Chemical restraint should require veterinary input.

Appendix H, page H-5, Section 1.1.5

Sedation of large pinnipeds should require veterinary input.

Appendix H, page H-7, Section 1.1.6

Instruments should be attached to the coat of an animal, not to the skin.

Appendix H, page H-8, Section 1.1.7

Restrictions concerning hot branding should be specifically addressed.

Appendix H, page H-10, Section 1.1.9

The second paragraph refers to dolphin biopsy sites. What about other cetaceans and pinnipeds?

Appendix H, page H-10, Section 1.1.10

Some folks prefer 19G or even 20G, some prefer butterflies to straight needles. A4cm needle is longer that needed for some sites/animals and maybe too short in some cases. Recommend this be changed to read 'of appropriate size.'

Appendix H, page H-11, Section 1.1.10

Again, I would leave the precise needle size up to the discretion of the veterinarian. The extradural vessel is not a sampling site in otariids. Otariids and some phocids can be sampled from flipper web veins.

Appendix H, page H-12, Section 1.1.13

The second paragraph refers to extracting the #15 tooth of the lower jaw. What species is this for? Pre-molars are extracted in pinnipeds.

Appendix H, page H-13, Section 1.1.13

Catheterization is also possible in pinnipeds.

The fourth paragraphs last sentence reads: The samples are sent to a diagnostic laboratory for culturing and species identification

Does species refer to the parasite species? Prey analysis?

Appendix H, page H-14, Section 1.1.13

Please site the source of the thermal probes. There are other deep rectal probes available.

In the last paragraph of Section 1.1.13, change brevetoxin to any toxin.

Appendix H, page H-14, Section 1.1.14

Veterinarian involvement should be required.

05/30/2007 18:43 FAX 301 504 0099

MARINE MAMMAL COMM.

21001

05/30/2007 18:43 FAX 301 504 0099

MARINE MAMMAL COMM.

図002

MARINE MAMMAL COMMISSION 4340 East-West Highway, Room 905 BETHESDA, MD 20814-4447

30 May 2007

Mr. David Cottingham Chief, Marine Mammal and Sea Turtle Conservation Division Office of Protected Resources National Marine Fisheries Service 1315 East-West Highway Silver Spring, MD 20910

Dear Mr. Cortingham

The Marine Mammal Commission, in consultation with its Committee of Scientific Advisors on Marine Mammals, has reviewed the Draft Programmatic Environmental Impact Statement (DPEIS) on the National Oceanic and Atmospheric Administration's Marine Mammal Health and Stranding Response Program (MMHSRP) with regard to the goals, policies, and requirements of the Marine Mammal Protection Act and the National Environmental Policy Act. We offer the following comments and recommendations.

RECOMMENDATIONS

The Marine Mammal Commission recommends that the National Marine Fisheries Service revise the DPEIS to-

- provide an update on the status of final reports of unusual mortality events, explore ways to promote completion and circulation of final reports more promptly, and identify actions that the Service can take to improve the synthesis and use of data from unusual mortality events;
- discuss the criteria that the Service intends to use in its review and approval or disapproval of recommended releases of marine maintnals, and plans for such releases, by rehabilitation
- identify the types of information that would be included in protocols for monitoring teleased
- specify actions that the Service plans to take to ensure that rehabilitation facilities are in compliance with the Interim Standards for Rehabilitation Facilities;
- elaborate on the Service's plans for developing draft guidelines to govern when public display of marine mammals undergoing rehabilitation will be authorized, including opportunities for the Commission, the affected facilities, and the public to review the draft guidelines before their adoption; and
- discuss alternatives for addressing overcrowding at rehabilitation facilities, issues associated with the placement of non-teleasable marine mammals in public display facilities, and critetia for making on-site evaluations of the likelihood that a stranded marine mammal can be successfully rehabilitated and released.

PRINTED ON RECYCLED PAPER

PHONE: (301) 504-0087 05/30/2007 6:47PM

MARINE MAMMAL COMMISSION 4340 EAST-WEST HWY., RM. 905 BETHESDA, MD 20814

> Telephone: (301) 504-0087 Facsimile: (301) 504-0099

FACSIMILE TRANSMISSION

Total pages including cover

Facsimile Phone #: 301-427 -25

MMHSRP DETS

05/30/2007 6:47PM

Mr. David Cottingham 30 May 2007 Page 2

RATIONALE

The MMHSRP has been instrumental in coordinating responses to stranding events nationwide, providing care for stranded marine mammals, and examining carcasses and tissue samples to collect background information on the possible causes of morbidity and mortality. The Marine Mammal Commission commends the Service and stranding network participants for these efforts. The Commission also commends the Service for its efforts in developing the DPEIS, which we generally believe provides a thorough analysis of the relevant issues. There are, however, certain areas where we think that the discussion in the DPEIS needs to be expanded or clarified or where additional issues need to be considered. We offer the following comments and recommendations to assist the Service in improving the stranding response program and the DPEIS.

MARINE MAMMAL COMM.

Collection and Synthesis of Data from Unusual Mortality Events

As indicated in the DPEIS, Title IV of the Marine Mammal Protection Act requites, among other things, that the MMHSRP "facilitate the collection and dissemination of reference data on the health of marine mammals and health trends of marine mammal populations in the wild" and "correlate the health of marine mammals and marine mammal populations, in the wild, with available data on physical, chemical, and biological environmental parameters." The National Template Marine Mammal Stranding Agreement (p. 4) states that one of the Service's responsibilities, pursuant to section 402 of the Marine Mammal Protection Act, is to "collect and update periodically and make available to stranding network participants and other qualified scientists, existing information on ... strandings by region to monitor species, numbers, conditions, and causes of illness and death in stranded marine mammals." The Commission notes, however, that of the 26 unusual mortality events that were officially declared by the Working Group on Marine Marnmal Unusual Mortality Events between 1991 and the end of 2005, final reports have been completed for only six events. Draft reports have been prepared on three other unusual mortality events and papers have been published on seven additional events. This means that the circumstances and consequences of 10 events have not been reported. Such reports are of potential value to stranding network participants and to researchers who are responding to and seeking to understand such events. The Commission believes that it is important that these reports be completed in a timely fashion. The Marine Mammal Commission therefore recommends that the Service (1) provide an update on the status of final reports of unusual mortality events and (2) explore ways to complete and circulate final reports more promptly. In this regard, the Commission points to and endorses the recommendations made in Gulland (2006) (enclosed; see pages 23 and 24), which identified several actions that the Service could take to improve the utility of data collected during unusual mortality events.

Those recommended actions are consistent with the Service's mandate under Title IV and would enhance the Service's Marine Matural Unusual Mortality Event Response Program. The

Mr. David Cottingham 30 May 2007 Page 3

05/30/2007 18:44 FAX 301 504 0099

Marine Mammal Commission therefore recommends that the Service revise the DPEIS to discuss actions the Service has taken or plans to take to improve the synthesis and use of data collected during unusual mortality events.

Interim Standards for Release

The Interim Standards for Release appended to the DPEIS include several safeguards for ensuring that marine mammals are not released prematurely or in situations where they might pose a threat to wild populations. For example, the interim standards require that stranding network participants prepare "release determination recommendations" and release plans and to obtain the Service's concurrence prior to release. These requirements recognize that facilities may have incentives to promote inadvisable releases. The interim standards do not, however, recognize that, for some species, there may be a countervailing incentive to retain marine mammals for long-term maintenance in captivity and, perhaps, eventual placement at a public display facility. For such circumstances, protocols need to be established to ensure that the rehabilitation of animals and their preparation for eventual release to the wild are pursued diligently and with suitable agency oversight.

The Commission notes that incentives to retain stranded animals for long-term captive maintenance likely are greatest for species with commercial value, such as bottlenose dolphins, or for depleted species for which public display permits are not available. With only a few exceptions, these are species listed under the Endangered Species Act as threatened or endangered. Thus, this may be an issue best addressed in the context of the new MMPA/ESA permit being contemplated in the DPEIS.

Page 2-2 of the Interim Standards for Release states that "[t]he Regional Administrator (i.e., NMFS staff) will review the recommendation and telease plan [submitted by a stranding facility] and provide a signed written notification to the Stranding Network participant indicating concurrence and authorization to release or direct an alternate disposition...." The DPEIS does not, but should, discuss the criteria that the Service will use to review and approve or disapprove the recommendations and plans. The Commission's concern is underscored by the Service's Southeast Regional Office's authorization in August 2003 of the release of five pilot whales, despite objections from experts in the fields of ceracean biology, behavior, and veterinary medicine and contrary to the Service's own telease guidelines. The animals in question included a dependent calf and a juvenile animal exhibiting aberrant behavior, prompting the outside experts to conclude that release of these animals would be inhumane. Under the Service's own guidelines, the release of dependent calves and animals exhibiting aberrant behavior is precluded. Nine days after the animals' release, scientists tracking the whales observed sharks attacking the calf, and the fate of two other animals was unknown. In that case, the Service chose not to follow its draft release criteria and the advice of the majority of experts it consulted—with adverse consequences. The Marine Mammal Commission therefore recommends that the Service clarify the procedures and substantive criteria, other than those that facilities would need to consider under the Interim Standards for Release, that it will follow in reviewing and approving or disapproving a stranding network participant's recommendation and release plans.

¹ See Gulland 2006. Dr. Gulland noted that there have been 29 unusual mortality events since 1992. We included only 26 in our discussion because the other events are currently ongoing or were closed only recently.

Mr. David Cottingham 30 May 2007 Page 4

The Interim Standards for Release (pages 3-12 and 4-14) note that "[p]ost-release monitoring provides essential information to develop and refine marine matrinal rehabilitation and release practices." On page 2-14 it states that standardization of data collection protocols for monitoring teleased animals may be helpful in comparing individual cases, and that the Service "will provide the stranding network with the desired format for receipt of tracking data in reports." However, the Service does not elaborate on what that format might be. We concur that standardized data collection protocols would be useful, and the Marine Mammal Commission recommends that the DPEIS be revised to identify the types of information that would be included in protocols for monitoring released animals.

Interim Standards for Rehabilitation Facilities

The introduction to this section (page iv) notes that the Interim Standards for Rehabilitation Facilities establish minimum standards for the temporary care of animals undergoing rehabilitation and that it is the Service's intent to provide a reasonable process for facilities to be upgraded to meet or exceed those standards. However, there is no indication of what the Service intends to do to ensure that rehabilitation facilities are, in fact, meeting the minimum standards (e.g., whether inspections will be conducted, how often, and by whom). The Maxine Mammal Commission recommends that this information be provided.

Pages 1-4 and 2-4 state that shade structures or shelters must be provided when local climatic conditions could otherwise compromise the health of the animal. This standard is subjective and allows for broad interpretation. The Service should better define the conditions under which shade must be provided to animals that are undergoing rehabilitation, recognizing that, if such animals are unable to thermoregulate or swim and dive normally, protection from the sun is essential.

Public Viewing of Marine Mammals Undergoing Rehabilitation

Page 6-3 of the DPEIS states that "[c]urrently, public viewing of animals in rehabilitation is not allowed under MMPA regulations..." The discussion goes on to indicate that the MMHSRP "would like to establish guidelines to allow public viewing that would protect the animals as well as the general public..."

Contrary to the statement in the DPEIS, the cited regulation (50 C.F.R. § 216.27(c)(5)) does not establish a complete prohibition on the public display of marine mammals undergoing rehabilitation. Rather, such displays are not allowed unless the Regional Director or the Director of the Office of Protected Resources has specifically authorized them and unless they are conducted in a mannex consistent with the requirements applicable to public display. This being the case, regulatory changes are not needed.

The Commission concurs that establishing guidelines for when and under what conditions public display should be allowed is a good idea. However, the DPEIS does not sufficiently describe the types of guidelines being contemplated by the Service, except to note that those guidelines

Mr. David Cottingham 30 May 2007 Page 5

would be designed to protect the animals and the general public, including animal and human health. It would be helpful if the final EIS expanded on the Service's plans for developing the guidelines and identified other factors that need to be considered before public display of animals in rehabilitation facilities is authorized. For example, public display should only be allowed in situations and in ways in which it would not interfere with the MMHSRP's goal of eventually returning rehabilitated marine mammals to the wild (e.g., precautions should be taken to ensure that viewing opportunities do not acclimate animals to the presence of humans). The Marine Mammal Commission therefore recommends that the DPEIS be revised to elaborate on the Service's plans for developing draft guidelines to govern when public display of marine mammals undergoing rehabilitation will be authorized, including opportunities for the Commission, the affected facilities, and the public to review the draft guidelines prior to their adoption.

A possible complicating issue is whether placing marine mammals undergoing rehabilitation on public display triggers Animal Welfare Act care and maintenance standards that might not otherwise be applicable. Compliance with these standards might place additional financial burdens on rehabilitation facilities and could deflect attention away from achieving the rehabilitation goals of the Marine Mammal Protection Act. The Marine Mammal Commission therefore utges the National Marine Fisheries Service to work closely with the Animal and Plant Health Inspection Service in developing the guidelines for public viewing to ensure that the requirements of the two statutes are met and that the potential for successful rehabilitation is not compromised.

Stranding Network Issues

Over the years, three separate stranding-related issues have generated ongoing concern: insufficient space at rehabilitation facilities, particularly in light of the potential for increased numbers of strandings in the future as a result of climate-related changes; difficulties associated with placing non-releasable marine mammals (particularly pinnipeds, neonates, and animals with chronic health problems [e.g., neutological problems and skin conditions]) in public display facilities; and criteria for determining when stranded marine mammals should be removed from the wild for treatment and rehabilitation (i.e., making on-scene evaluations of the likelihood of a stranded marine mammal being successfully rehabilitated and released). Clear and specific standards also are needed for determining when euthanasia of a stranded animal is appropriate. We understand that this and related issues are discussed in depth by Moore et al. (in press) and suggest that the Service contact the authors for a copy of that paper if it does not already have one. The Commission believes that an in-depth examination of these problems and of potential solutions is warranted. The Marine Mammal Commission recommends that the National Marine Fisheries Service revise the DPEIS to discuss these issues and possible strategies for addressing them.

05/30/2007 18:45 FAX 301 504 0099

MARINE MAMMAL COMM.

Ø 007

Mr. David Cottingham 30 May 2007 Page 6

Please contact me if you have any questions concerning the Commission's comments and recommendations.

Sincerely,

Tim

Timothy J. Ragen, Ph.D. Executive Director

Enclosure

References:

Gulland, F. M. D. 2006. Review of the Marine Mammal Unusual Mortality Event Response Program of the National Marine Fisheries Service. U.S. Dept. of Commerce, NOAA Tech. Memo. NMFS-OPR-35, 32 pp.

Moore, M., G. Early, K. Touĥey, S. Barco, F. Gulland, and R. Wells. In press. Marine mammal rehabilitation and release in the United States, costs and benefits. Marine Mammal Science.

THIS PAGE INTENTIONALLY LEFT BLANK

May 30 07 04:30p comments

Brenda L. Green

(907) 443-5060

p.1

May 30 07 04:30p

Brenda L. Green

(907) 443-5060

p.2

Subject: comments

From: Charles Johnson <CJ.AKNanuuq@alaska.com>

Date: Wed, 30 May 2007 16:06:33 -0800

To: mmhsrpeis@noaa.gov

301 427 2584

David,

The Ice Seal Committee at its annual meeting of Oct, 06 passed a resolution against the reintroduction of rehab seal into the wild, feeling the potential risks of introduced pathogens far outweigh the benefits of a few reintroduced animals to populations that are healthy. Attached are the fminutes and the resolution. The Alaska Nanuug Commission at its Dec. 05 annual meeting also passed a resolution against the reintroduction of rehab seals.

Charles Johnson, Executive Director Alaska Nanuuq Commission

The emails keys coming back

Challe

3ee p 5 7 plante

May 1, 2007

Mr. David Cottingham Chief, Marine Mammal and Sea Turtle Division (F/PR2) Office of Protected Resources National Marine Fisheries Service 1315 East-West Highway, Room 13635 Silver Spring, MD 20910

Charles D.N. Brower Chairman, Ice Seal Committee PO Box 946 Nome, Alaska 99762

Subject: Rehabilitation and Release of Arctic Ice Seals

Dear Mr. Cottingham,

The Ice Seal Committee is opposed to the release of rehabilitated ice seals in the Arctic back to the wild due to the threat of spread of disease. Current regulations and policy require the release of marine mammals that are deemed healthy to return back to the wild, We wish to have this practice stopped for ice seals. We have passed resolution, as have the Eskimo Walrus Commission and the Alaska Nanuug Commission to oppose the release practices for ice seals.

We are willing to work with the National Marine Fisheries Service and other partner organizations to find ways to address the laws, regulations, and policies regarding this issue. We hope to have and exemption for the release of Alaska Arctic ice seals that requires the release stipulations. We do not intend to affect other species within United States jurisdiction.

Sincerely,

Charles D.N. Brower

Chairman, Ice Seal Committee

1 of 1

5/30/2007 4:24 PM

05/30/2007 8:33PM

05/30/2007 8:33PM

р.3

Minutes of the **Ice Seal Committee**

Alaska Nanuuq Commission

24-25 October 2006 Meeting Captain Cook Hotel, Anchorage, Alaska

List of Participants:

<u>Name</u>	<u>Organization</u>	Contact
Members		
Charles D.N.	Brower North Slope Borough	CBrower@Ukpik.com
Molly Chythlook	Bristol Bay Native Assosication	mchythlook@bbna.com
Austin Ahmasuk	Kawerak Inc./Bering Straights	sub.rec@kawerak.org
Jennifer Hooper	Assoc. of Village Council Presidents	jhooper@avcp.org
John Goodwin	Maniilaq	JGoodwin@otz.net
Staff		
Rex Snyder	Alaska Nanuug Commission	harpoon907@yahoo.com
Charles Johnson	Alaska Nanuuq Commission	cj.aknanuuq@alaska.com
n 1 14		•
Federal Agency Peter Boveng	National Marine Mammal Lab	
Michael Cameron	National Marine Mammal Lab	peter.boveng@noaa.gov
Barbara Mahoney	National Marine Fisheries Service	Michael.comeron@noaa.gov
Darbara Manoney	national Marine Fisheries Service	Barbara.mahoney@noaa.gov
Guest Presenters		
Brendan Kelly	University of Alaska Southeast	brendan.kelly@uas.alaska.edu
Lori Quakenbush	Alaska Department of Fish & Game	lori quakenbush@fishgame.state.ak.us
Bob Small	Alaska Department of Fish & Game	bob_small@fishgame.state.ak.us
Paul Stang	Minerals Management Service	paul.stang@mms.gov
Lee Kellar	Alaska SeaLife Center	lee.kellar@alaskasealife.org
Carrie Goertz	Alaska SeaLife Center	•
Monica Riedel	Monica Riedel Indigenous Peoples' Council Marine Mamls mor	
Other Guests		
John Reynolds	Marine Mammal Commission	
Cheryl Rosa	North Slope Borough	
Tim Liebling	Alaska SeaLife Center	
Ann Hoover-Miller	Alaska SeaLife Center	
Pam Tuomi	Alaska SeaLife Center	
Mitch Simionoff	Alaska Native Harbor Seal Commission	
Vera Metcalf	Eskimo Walrus Commission	
Chris Perkins	Eskimo Walrus Commission	
Donna Willoya	Alaska Sea Otter and Sea Lion Commissi	on
Chandra Meek	University of Alaska Fairbanks, Student	

Call to Order: Chairman Charles Brower called the meeting of the Ice Seal Committee (ISC) to order at 8:43am.

Roll Call: Rex Snyder recognized present Charles Brower, Austin Ahmasuk, Jennifer Hooper, John Goodwin, and Molly Chythlook. Quorum Established.

Approval of Agenda: Motion to approve agenda by Jennifer Hooper, 2nd Molly Chythlook, passed unanimously.

Approval of Minutes: Motion to approve January 2006 and February 06 Meetings minutes by Austin Ahmasuk, 2nd by John Goodwin, passed unanimously.

Charlie Johnson suggested that in order for the ISC to be consistent with other commissions it should change its bylaws to be representatives from tribal entities not tribal governments.

John Goodwin mentioned that he does not work for Maniilag but went to the board and asked them to appoint him because he was a seal hunter. He did not want to send an interior person to be on the ISC and they appointed him.

Charlie Brower suggested that an amendment to the bylaws be put forth at the next meeting and he would discuss the issue with Inupiat Community of the Arctic Slope.

Regional Reports:

May 30 07 04:30p

North Slope: Charles Brower-good hunting in all villages this summer. Mr. Brower personally had an excellent harvest. Lost much dried seal meat from seagulls. Some seals unhealthy and unedible but not a bad season.

Maniilaq: John Goodwin- a good harvest season. Stated that his region is losing old hunters. Subsistence Coordinator for Maniilag region connects families in need with hunters. A warm fall season. While out tagging ugruchag noticed more ringed seals this year. The ringed seals were fatter and healthier looking too. Harvested ugruk were not as fat this year. Usually it is the bigger ugruks with rusty faces but some of the young ones had it too. John wants to know more about the red faces and what causes it.

Kawerak Inc./Bering Straits: Austin Ahmasuk reported on comprehensive survey that included questions on seal harvest. Survey is in cooperation with ADFG and North Pacific Research Board funding and is 80% complete. Official report should be available soon. Ice conditions were very good - though trend in weather has been generally warm. Have not heard much in terms of diseases or unhealthy seals. Salmon on increase with record runs - will help spotted seals mostly. A 2002 survey will compliment the 2005 survey. Harvest seems normal from informal discussions. This fall is warm and seems a bit behind in freeze-up; a little late.

Association of Village Council Presidents: Jennifer Hooper reported on not hearing any village concerns. Late Spring break-up with grey summer and fall. Freeze-up is late. AVCP-IUM submitted a joint request for funding with other Indigenous Peoples' Council on Marine Mammals p.5

for line item funding. Jennifer was approached by a museum wanting an ugruk specimen for display. She was uneasy about asking a hunter to catch food to send out and fill with plastic for display. However, request was retracted due to expense of such a display.

Bristol Bay Native Association: Molly Chythlook has replaced Ralph Andersen as the ISC representative. Molly Chythlook described her affiliation with harbor seal surveys with Alaska Native Harbor Seal Commission and ADFG in 13 communities. Numbers of sea lions harvested declined as numbers of animals declined. Bearded seals are less numerous and timid. Mukluk seal's oil is yellow and must not get warm because it spoils easily. Togiak and Twin Hills reported skinny seals. Lot of sea ice this year making open water skiff use difficult. Ice departed in time for normal herring harvest date. Raining and unpredictable summer weather made hunting difficult such as Round Island walrus hunt. February – April is the peak seal harvest and the harvest stops after the salmon come in because the seals taste too fishy then. Hunting starts again in October. Conditions of skins seems to be degrading – cutting through skin easier when flensing blubber.

Austin Ahmasuk said he has heard of thinner skins too. As a trapper he knows it could be a difference in the timing of the harvest because skins are thinner at certain times of year. Skins may be thinner when seals are molting too.

Indigenous Peoples' Council on Marine Mammals

Monica Riedel gave an update and provided a handout titled "Alaska Native Co-Management and Consolidation of IPCoMM" dated 18 October 2006. She said that the document was the result of meetings and discussion and was initiated by IPCoMM members. She urged support from the Marine Mammal Commission and acknowledged support from others. She asked for a resolution of support and letters to Senators and the President. John Reynolds from the Marine Mammal Commission said that she should discuss her request with Tim Ragen, the new Executive Director, but that the MMC planned a fall 2007 Co-management workshop, which may help.

Monica said that IPCoMM's message has already been delivered to Congress but no commitments have been received. They are still optimistic because the 07 spending bill has not been signed. She gave a copy of IPCoMM's agenda for next meeting to Rex.

Staff Reports

Rex Snyder gave an update on activities, funding requests, and ice seal sampling efforts in North Slope villages. Rex Snyder handed out a copy of an Arctic Sounder Article about seal hunting and emphasized the use of Alaska newspapers to get information out to communities. He also passed out an organizational chart for the ISC. Rex also made a plea for a better process for getting money from NMFS for ISC operations. He has been turning in receipts for reimbursement but often he has no money to work with. NMFS responded that they could assist with that.

Charles Johnson, Executive Director of the Alaska Nanuuq Commission (ANC) presented a report on activities of ANC. The primary focus has been the treaty with Russia and the Administrations hesitation to support congressional enactment due to language mandating the assignment of joint commission members as "Alaska Native"; that the President may assign anyone he or she pleases. Highlighted other projects ANC is involved with: Chukotka Traditional Knowledge Study, Annotated Bibliography of Russian research, Treaty enactment, FWS research on population and polar bear village patrols.

BREAK

Unfinished Business:

National Marine Mammal Lab (NMML)- Peter Boveng and Mike Cameron with Polar Ecosystems reported on seal capture and satellite tracking project from the *Thomas Thompson* research cruise vessel at the leading edge of pack- ice in the Bering Sea during April. John Goodwin and Charles Saccheus also participated and felt that having Alaska Natives as research team members was vital and made for a very successful and advantageous for the program. NMML also gave an update on the Kotzebue satellite tagging project.

LUNCH

Unfinished Business Continued:

Austin Ahmasuk gave a presentation on draft results from a Kawerak Inc. ballistics project on the effectiveness of .17 cal. and .22 cal. for seal hunting. Project provides information for hunters and could be transformed into a handbook or other useful tool.

Dr. Kelly gave an update on ringed seal population movements and genetics that are useful for understanding population structure. Warm weather is affecting seal habitat with reduced ice and snow cover as well as limited denning seasons for pups. So far 338 ringed seal DNA samples are being analyzed so far from known breeding sites.

Lori Quakenbush gave and update on ice seal biomonitoring in villages – working with hunters and users to get full suite of tissue samples and information. Program has sampled 1,102 seals. Alaska ice seal contaminant loads appear nearly 10 times lower than the average of three sites in Canada. She also introduced Mark Nelson, ADFG, and a newly funded effort to collect ice seal harvest information. The funding includes money for workshops and meetings to determine the best way to collect the information. The harvest calendars will also be a focus.

Paul Stang with the Minerals Management Service provided information on Outer Continental Shelf oil and gas lease programs. Mr. Stang informed Committee on MMS's Five Year Lease Program for Beaufort and Chukchi sea lease sales. Chairman Brower suggested more wildlife monitors on board seismic vessels.

New Business:

Alaska SeaLife Center (ASLC), National Marine Fisheries, and Ice Seal Committee discussed strengths and weaknesses of rehabilitation and release of arctic seals. Charlie Brower referred to the Resolutions passed by several ANOs, including ISC, but releases are still continuing. ISC members reiterated concerns about introduction of parasites and diseases to the wild population and that the benefit of release of a few seals does not out weigh the huge potential risk.

Lee Keller of the ASLC explained that their stranding agreement with NMFS requires the ASLC to release rehabilitated seals meeting the release criteria. The current stranding agreement and policies between NMFS and ASLC require release of seals that meet requirements. ASLC gave a review of their rehabilitation program and what types of things they can learn from live but sick animals. ASLC doesn't know how to honor the stranding agreement with NMFS and ISC resolutions. The short-term solution appears to be for ISC to continue to promote local actions as laid out by the posters and pursue a long-term solution such as an exemption in the MMPA for release of ice seals in Alaska.

Motion by Austin Ahmasuk to make exemption for Alaska under the MMPA to the release requirements of stranded and rehabilitated ice seals, 2nd by Molly Chythlook. Discussion: wording must be clear and strong for exemption. Passed unanimously.

October 25, 9:10am

Co-management Agreement discussion on any additions or missing elements. Rex Snyder recommended the agreement address some enforcement issues, especially the concerns with border crossings wearing traditional marine mammal clothing. Barbara Mahoney suggested the ISC approach the Custom Agents for their next meeting. NOAA Enforcement would also be able to attend the next ISC meeting to answer questions on ice seal enforcement issues. No changes to Agreement.

Motion by Austin Ahmasuk to sign Agreement, 2nd by Jennifer Hooper, passed unanimously. Signed by Charles Brower and Barbara Mahoney, Members of Co-management Committee appointed are: All 5 members of Ice Seal Committee and Peter Boveng, Barbara Mahoney, and Kaja Brix.

Back to Unfinished Business:

Technical Committee: Peter Boveng took lead on discussion to review and update Ice Seal Research Plan as a guide and tool for fiscal proposals to Congress and reviewing ice seal work. Discussion on introduction to reflect emphasis on promoting needs for funding - with a clearer voice for broad audience. Charles Johnson will be in D.C. in mid November and would like updated introduction of the research plan for his trip.

Motion by Austin Ahmasuk to table elections for next meeting, 2nd by John Goodwin, passed unanimously.

Adjournment: Next meeting at the call of the Chair. *Motion to adjourn by Austin Ahmasuk, 2nd* by John Goodwin, passed unanimously.

Resolution Against the Release of Rehabilitated Seals to the Wild

Ice Seal Committee Resolution # 01-2006

a stated purpose of the Ice Seal Committee is to preserve WHEREAS

and enhance the marine resources of ice seals (ringed,

bearded, spotted, and ribbon), and

WHEREAS healthy ice seal populations are important for the

subsistence of coastal Alaska Native people of the

Bering, Chukchi, and Beaufort Seas, and

WHEREAS the practice of transporting a sick ice seal from its Arctic

> environment (Bering, Chukchi, or Beaufort Sea), nursing it back to health in waters from the Gulf of Alaska, and releasing it back into the Arctic creates great potential risk of introducing diseases and/or parasites into the wild

ice seal populations, and

WHEREAS there is no population crisis for any of the ice seal species

that would justify the potential risk of releasing a few

individuals back to the wild, then

BE IT RESOLVED that the Ice Seal Committee is opposed to this practice

and will act locally to prevent sick ice seals from being

transported for the purposes of rehabilitation and release.

31 January 2006

Date

Charles D. N. Brower





Sarasota Dolphin Research Program

A Collaborative Effort of the

Chicago Zoological Society and Mote Marine Laboratory clo Mote Marine Laboratory

1600 Ken Thompson Parkway Phone: (941) 388-2705 Sarasota, Florida 34236 USA Fax: (941) 388-4223

www.sarasotadolphin.org

Mr. David Cottingham

30 May 2007

Chief, Marine Mammal and Sea Turtle Conservation Division, Office of Protected Resources, National Marine Fisheries Service, 1315 East-West Highway, Room 13635, Silver Spring, MD 20910 mmhsrpeis.comments@noaa.gov

Re: MMHSRP PEIS

Dear David.

Thank you for the opportunity to comment on the MMHSRP PEIS. My familiarity with the issues addressed in this document come from many years of experience as a member and now chair of the Working Group on Marine Mammal Unusual Mortality Events, a long-time participant in stranding response and cetacean rehabilitation along the Florida and central California coasts, a principal investigator for long-term bottlenose dolphin health assessment research, a researcher responsible for follow-up monitoring of released rehabilitated cetaceans, and a member and past-chair of the Atlantic Scientific Review Group. The views expressed in the following comments are strictly my own, however, and do not necessarily reflect those of any organization or group with which I work.

The activities of the Marine Mammal Health and Stranding Response Program should be considered essential to responsible management of marine mammals in the United States. I am continually impressed by the dedication and productivity of the members of this small team of experts, and by the vision of their leader, Dr. Teri Rowles. In spite of: 1) the small size of the program in terms of staffing, 2) ongoing resource limitations, and 3) expectations that they "fight fires" as they occur unexpectedly, program staff members have been able to accomplish a great deal. If the "preferred alternatives" identified in the PEIS (and listed below) are realized, then the program should be able to operate even more effectively and efficiently. I support the implementation of the preferred alternatives.

Stranding Agreements and Response

Alternative Å4 (Preferred) Final SA criteria would be implemented, new SA template would be utilized, current and future activities included.

The national stranding network is far too valuable a resource to allow to disintegrate or to not be coordinated in such a fashion as to optimize its information potential. There needs to be greater consistency across regions in terms of how stranding network participation is managed, and the

boundaries (e.g., Unusual Mortality Events), and lack of consistency in terms of stranding response, data collection, and data access detracts from our ability to understand the causes of strandings, and potentially the expeditious detection of UMEs. More centralized oversight and management of national stranding response, through Headquarters, would be beneficial.

Carcass Disposal

Alternative B3 (Preferred) Recommendation to transport chemically euthanized animal carcasses off-site.

expectations for participant involvement. Many stranding-related issues cross regional

Carcass disposal has been an ongoing issue with stranding response, especially with large whales and with Unusual Mortality Events. It is important that chemically-euthanized animals not remain in areas where the chemicals can be released to the marine environment as the animals decompose.

Rehabilitation Activities

Alternative C3 (Preferred) New SAs would be issued, rehabilitation activities continue. Final Rehabilitation Facility Standards would be implemented.

While there is increasing recognition that many stranded animals may not be appropriate candidates for rehabilitation (Moore et al., in press), there currently is public pressure for rehabilitation of at least some stranded marine mammals. In addition, rehabilitation of endangered species has the potential to provide conservation benefits that are more difficult to identify with non-endangered species. Currently, rehabilitation efforts are performed by facilities with very diverse physical capabilities and husbandry programs. Implementing a minimum set of standards would help to improve care for the animals, and would improve the knowledge base for treatments.

Release of Rehabilitated Animals

Alternative D3 (Preferred) New SAs would be issued, release activities continue. Final Release criteria would be implemented.

Recognizing the risks posed to wild populations by the release of marine mammals from rehabilitation facilities, stringent criteria are needed for deciding which animals are appropriate release candidates. Obligatory follow-up monitoring, with timely dissemination of results, is needed to learn which rehab efforts are useful, and to explore the impacts of released animals on wild populations (e.g., Wells et al. 1999; in review a, in review b). Sample sizes from releases to date are generally too small to be conclusive.

Disentanglement Activities

Alternative E3 (Preferred) Disentanglement network would continue current activities on East Coast with modifications to West Coast network. The Disentanglement Guidelines and training prerequisites would be implemented.

The Disentanglement Network has played an important role with large whales, especially in the case of northern right whales, where each individual is critical to the continuation of the species.

1

This is a highly visible and dangerous activity. Every effort should be made to ensure proper training and maintenance of standards for operations.

Biomonitoring and Research Activities

Alternative F3 (Preferred) New ESA/MMPA permit would be issued to include current and future biomonitoring and research activities.

Biomonitoring and research activities are crucial for identifying current and emerging threats to marine mammal populations, and for placing strandings into appropriate perspective (e.g., Wells et al. 2004). Methods have been developed to accomplish many of these research activities safely and effectively, with minimal risk to the animals, but with tremendous returns in terms of data that can not be obtained in any other way. Focused hypothesis-driven research, as well as research for establishing health baselines, should aid future investigations of Unusual Mortality Events. In order to optimize the value of this research, it is important that a set of standardized diagnostic laboratories be identified or established that will allow for consistent sample analyses, and will be able to expeditiously handle the large number of samples that may result from a research program or Unusual Mortality Event investigation, for example.

I am very supportive of the development and implementation of the "Policies and Best Practices Manual" as described, including:

- · Evaluation Criteria for a Marine Mammal SA (New Applicants and Renewals)
- National Template for Marine Mammal SAs
- Standards for Marine Mammal Rehabilitation Facilities (a.k.a. Rehabilitation Facility Standards)
- · Standards for the Release of Rehabilitated Marine Mammals (a.k.a. release criteria)
- · Marine Mammal Disentanglement Guidelines

Such a package of standardized policies and practices will help to elevate the quality of efforts of the entire network, will increase the value of the information resulting from these activities, and will improve the return on investment the Prescott Grants Program, for example. The Prescott Grants Program has accomplished a great deal to date, and its continuation is crucial to the continuation and improvement of national stranding response.

I would be happy to discuss any of these points in greater detail with you at your convenience. Staff should be commended for the work they put into this lengthy document.

Sincerely,

Randall S. Wells, PhD

P.S. In Section 3-20, line 24, sperm whales should be moved from the list of mysticetes.

Literature Cited

- Moore, M.M, G. Early, K. Touhey, S. Barco, F. Gulland, and R.S. Wells. In press.

 Rehabilitation of marine mammals in the United States: Risks and benefits. Marine Mammal Science.
- Wells, R. S., H. L. Rhinehart, P. Cunningham, J. Whaley, M. Baran, C. Koberna and D. P. Costa. 1999. Long-distance offshore movements of bottlenose dolphins. Marine Mammal Science. 15:1098-1114.
- Wells, R.S., H.L. Rhinehart, L.J. Hansen, J.C. Sweeney, F.I. Townsend, R. Stone, D. Casper, M.D. Scott, A.A. Hohn, and T.K. Rowles. 2004. Bottlenose dolphins as marine ecosystem sentinels: Developing a health monitoring system. EcoHealth 1:246-254.
- Wells, R.S., G.A. Early, J.G. Gannon, R.G. Lingenfelser, and P. Sweeney. In review a. Tagging and tracking of rough-toothed dolphins (Steno bredanensis) from the March 2005 mass stranding in the Florida Keys. NOAA Tech. Memo.
- Wells, R.S., C.A. Marire, D. Smith, J.G. Gannon, D. Fauquier, and K.D. Mullin. In review b. First records of movements and dive patterns of a Risso's dolphin, *Grampus griseus*, in the Gulf of Mexico and Atlantic Ocean.

Attn: MMHSRP PEIS

Subject: Attn: MMHSRP PEIS

Date: Wed, 30 May 2007 08:37:01 -0400 From: Tech Desk <mmsc@verizon.net> Organization: Marine Mammal Stranding Center To: mmhsrpeis.comments@noaa.gov

Dear Mr. Cottingham,

The efforts of NMFS to standardize the care among stranding response organizations is welcome and all of your work is greatly appreciated. The following are some suggestions regarding the "Policies and Best Practices: Marine Mammal Stranding and Response, Rehabilitation and Release standards for Rehabilitation Facilities" specifically as it pertains to pinniped rehabilitation facilities and their pool requirements.

In Section 2.1.1 the recommended standard for pools is for them to meet USDA, APHIS regulations. These standards are based on the adult length of the largest species housed in that pool and were developed for permanent display facilities. These standards would not be very practical for rehabilitation facilities like ours who handle primarily pups and juveniles of various species that can grow to be quite large and rarely, if ever, strand in our area of response as adults. Also, it is not very clear whether these standards would apply to all pools used for rehabilitation or only those used for holding animals in the final stage of care prior to their release.

I appreciate the opportunity to comment and thank you for your time and consideration.

Robert C. Schoelkopf

Director

Marine Mammal Stranding Center

PO Box 773

3625 Brigantine Blvd.

Brigantine, NJ 08203

Phone: 609-266-0538

Fax: 609-266-6300

E-mail: mmsc@verizon.net

Web: www.marinemammalstrandingcenter.org

THIS PAGE INTENTIONALLY LEFT BLANK

1 of 1 5/30/2007 9:00 AM



30 May 2007

Mr. David Cottingham, Chief Marine Mammal and Sea Turtle Conservation Division Office of Protected Resources, National Marine Fisheries Service 1315 East-West Highway, Room 13635 Silver Spring, MD 20910

Dear Mr. Cottingham,

Thank you for the opportunity to comment on the Marine Mammal Health and Stranding Response Program Draft Programmatic Environmental Impact Statement. The document is thorough and thoughtful, and clearly represents a great deal of positive effort on the part of MMHSRP program staff to support and improve the stranding network.

I fully support adoption of the preferred alternatives.

- * Alternative A4 to implement final Stranding Agreement criteria, use a new SA template, and include current and future activities.
- * Alternative B3 to transport chemically euthanized carcasses offsite when possible and practical.
- * Alternative C3 to issue new Stranding Agreements, continue rehabilitation activities, and implement Rehabilitation Facility Standards.
- * Alternative D3 to issue new Stranding Agreements, continue release activities, and implement Release Criteria.
- * Alternative E3 to continue current activities of the Disentanglement Network on the east coast, to continue with modifications the Disentanglement Network on the west coast, and to implement Disentanglement Guidelines and training prerequisites.
- * Alternative F3 to issue a new ESA/MMPA permit to include current and future biomonitoring and research activities.

In order to facilitate organizations meeting and maintaining Rehabilitation Facility Standards and all other standards and activities recommended in the preferred alternatives, I urge NOAA to continue and expand the John H. Prescott Rescue Assistance Grant Program. The Prescott Grant Program has been responsible for many improvements in marine mammal stranding response, rehabilitation, and release. Additionally, the Prescott Grant Program is responsible for significant advances in science that continue to improve our knowledge of marine wildlife health and how that relates to oceans and human health.

Thank you for considering these comments.

Sincerely,

Rathryn A. Zagzebski
President & Executive Director
kzagzebski@nmlc.org

P.O. Box 269 • 120 Main Street • Buzzards Bay, Massachusetts • 02532-0269 Phone: 508 743-9888 • Fax: 508 759-5477 • nmlc@nmlc.org • http://www.nmlc.org THIS PAGE INTENTIONALLY LEFT BLANK



May 30, 2007

David Cottingham, Chief Marine Mammal and Sea Turtle Division NMFS 1315 East-West Highway Silver Spring, MD 20910-3226

Dear Mr. Cottingham,

I am writing on behalf of the New England Aquarium, a stranding agreement holder in the Northeast region, to provide feedback on the Draft Programmatic Environmental Impact Statement for the Marine Mammal Health and Stranding Response Program. We support NOAA in your efforts to develop standards for the national marine mammal stranding and disentanglement networks. We appreciate the effort that has gone into these documents and are grateful for the opportunity to provide comments.

Of great significance are Section 2.1.1.3 Stranding Agreement and Response Alternatives. We reject Alternative A1 and A5 primarily because the risk to public safety is too great. If trained authorized personnel do not respond to injured or distressed marine mammals the public will take matters into their own hands as we have seen in the past. We also reject Alternative A3 and A2 on the grounds that they lack standardization and guidelines for the national network. We endorse Alternative A4 and support NOAA in their goal to offer guidelines, minimum criteria and standardization for network participants.

Although we support NOAA's development of a Policies and Best Practices Manual, we are concerned that there are countless items throughout that add new or increased responsibilities onto stranding organizations. We are very supportive of the cooperative relationship that we have enjoyed for years with NOAA, but the constant addition of new requirements in reporting, inspection, training, etc. add additional strain to organizations that have minimal staff, funding, and time and that cover a huge area of coastline and a large number of stranding responses each year.

Specific Comments on the draft National Stranding Agreement Template

1. Article III section B & C. The language in the NOAA deliverables section is quite different from the language used in the Stranding Agreement Participant section. The NOAA deliverables section includes the phrase "as needed and as available," while in the Participant deliverables section the wording changes dramatically to the participant "shall bear all expenses." While it is appropriate to clarify the financial liability, we believe NOAA should cover the cost, if one exists, of all Level B or C data they request.

Alternatively, the language could be changed to closely match the NOAA section; for example: "as needed and as funds are available".

- Article II section B lists the NMFS responsibilities. It would be helpful to the Stranding Agreement Participants to understand the experience level and qualifications of the NOAA employees in its region. Stranding Participants are all required to provide such information and it seems prudent the NOAA agree to do the same.
- Article II, section C, part 4 states that the stranding participant shall bear any and all
 expenses incurred with the taking, collection, or other activities pursuant to this
 agreement. NMFS may be able to support costs associated with specific analysis and
 additional requests as funds are available and authorized.

This section should clarify that these activities do not include the towing of large whales. We also suggest that the language reflect the fact that activities will be based on the financial resources of the Stranding Participant. If the Stranding Participant does not have the resources available then the samples cannot be collected, shipped, or analyzed. Language used in the NMFS responsibility section such as "as resources are available" would be appropriate here.

4. Article V, section B1, part f states that the stranding participants "shall prohibit the public display and training for the performance of stranded rehabilitating marine mammals as required by 50 CFR 216.27 (c) (5). This includes any aspect of a program involving interaction with the public."

We feel that the sentence, "This includes any aspect of a program involving interaction with the public" should be clarified and the terms defined. As it stands this would eliminate many highly effective yet non-detrimental education programs currently in progress. It would significantly impact many facilities that have free visitation programs to their rehabilitation centers.

Specific Comments on the Evaluation Criteria for a Marine Mammal Stranding Agreement (New Applicants and Renewals)

- Section 2.1 General Evaluation Criteria for Articles III, IV, and V Authorization section 10. This section states that a prospective SA must apprentice under a SA holder for a minimum of three years. We suggest that NOAA assign a number of rehabilitation cases to meet the minimum requirements rather then length of time.
- Section 3.2 states that key personnel are required to have necropsy experience, but
 this seems unnecessary if level B and C data is only collected "if possible" as is
 stated in this section. If necropsies are not required, why is necropsy experience
 for staff?
- Section 4.2 Qualifications for Article IV Authorization section f. Although it states that this qualification is "preferred but not required" it should be removed

- since mass strandings are limited to only a few geographical locations throughout the nation.
- 4. Section 5.2 Qualifications for Article V Authorization section 1 c. "Experience in a supervisory role" should be defined. Does this mean supervising volunteers and interns during husbandry care or supervising the rehabilitation case?

Specific Comments on Standards for Cetacean Rehabilitation Facilities

- Section 1.1 Facilities, Housing and Space
 In the paragraph on unweaned neonate cetaceans, if the rehabilitation facility is considering permanent care, they should also provide an updated staffing plan to NOAA since an unweaned cetacean would likely require 24-hour care for weeks or months.
- 2. Section 1.6.1 Diets and Food Preparation. Bullet three states, "Diets reviewed by a nutritionist and the attending veterinarian." This request seems excessive. Most facilities do not have a nutritionist on staff, even the large facilities like the New England Aquarium. It should be enough that the attending veterinarian and the biologists evaluate and calculate the diets. Requiring that a nutritionist review all the diets may prove to be prohibitively costly for the majority of the rehabilitation centers when the husbandry and veterinary staff can manage this.
- 3. Section 1.6.6. Feed Records, Minimum Standard bullet three states that a girth measurement must be obtained weekly on cetacean rehabilitation candidates. While this may be okay in the beginning stages of rehabilitation, weekly captures in later stages are excessive. Every other week would be more appropriate with cetaceans in the later stages of rehabilitation.
- 4. Section 1.7.1 Veterinary Experience states that veterinarians be available to assess animals during mass stranding events. This should be clarified. In many smaller events veterinarians are often not on site but consulting via phone. We acknowledge that in some regions Participants often act on their own accord with limited or in the absence of veterinary oversight. Wording needs to provide direct guidance for these groups but should also not cripple more responsible mass stranding responders who work consistently under the direction of veterinarians. Under RECOMMENDED for that section is states the vet be a full time employee or contracted veterinarian of record at facilities managing ten or more cetacean cases per year. This does not clarify if that included live and dead animals or just live? If the latter then this requirement could prove prohibitive for smaller facilities with traditionally low cetacean numbers. Section 2.7.1 in the Pinniped section also recommends that the vet consult with the vet on record at facilities managing over 50 pinniped cases per year. Does this included dead animals? If not this seems to go against NMFS new direction of making difficult decisions.

- 5. Section 1.7.2 Veterinary Program section, Minimum Standards. This section taxes the veterinarians with a lot of paperwork that seems excessive, particularly bullet two, which requires a review of Standard Operating Procedures every six months. One time per year is sufficient. Smaller facilities or those not associated with a larger park or Zoo have contracted veterinarians who have another full time job in private practice. While we strongly support veterinary oversight we also think the demands on the veterinarian's time should be reasonable and focused on animal health and direct animal care. Non-veterinarians can perform some of the tasks listed here.
- 6. Section 1.9.1 Record Keeping: Bullet 13 states that medical records should be available for NMFS review upon request. It should be clarified that this statement does not mean that NMFS is able to retain copies of the medical files or diagnostic results, because these are level B and C data and are owned by the Participant. This should be modeled after the AFIS regulations where regular inspections and reviews take place but AFIS does not retain copies. An agent visits the facility and reviews the documents in house. Bullet 14 states that medical records must be kept on site for a minimum of 15 years. It should be clarified if this means hard copies or computer copies. Computer copies can be kept more easily, whereas hard copy storage may be problematic. If this refers to hard copies then ten years on site or fifteen years at a secured storage area should be sufficient. (This is restated in the Pinniped section).
- 7. Section 1.14 Training and Deconditioning Behaviors states the staff veterinarian should evaluate the benefits of training. We recommend that a person with at least three years of operant conditioning with cetaceans be consulted regarding the training plan and the plan for deconditioning. Phone consult would be sufficient before, during and prior to the deconditioning. Many marine mammal trainers will provide support free of charge.

Specific Comments on Release Criteria

8. Section 3.8 Marking for Individual Identification of Cetaceans prior to Release. This section suggests three forms of identification prior to release. One of these is non-invasive while the other two are invasive. We are concerned about freeze branding and whether this is really necessary with a dorsal or satellite tag in place?

New England Aquarium May 30, 2007

New England Aquarium May 30, 2007

ATTN: MMHSRP PEIS

Subject: ATTN: MMHSRP PEIS

Date: Wed, 30 May 2007 20:05:37 -0400

From: Rob DiGiovanni <rdigiovanni@riverheadfoundation.org>

To: mmhsrpeis.comments@noaa.gov **CC:** rdigiovanni@riverheadfoundation.org

Dear Mr. Cottingham,

I would like to thank you for the opportunity to comment on the draft EIS statement. These comments refer to the Interim policies and best practices, Marine Mammal Stranding Response, Rehabilitation and Release.

I feel that the guidelines outlined in this document are acceptable as long as they remain guidelines and do not become regulations. The major issues I have are the discrepancies between the minimum and recommended standards. I do not understand how they relate and how they would be weighted if they became regulations. I feel most facilities will aspire to meet the minimum standards and improve their facilities. However, if the recommended guidelines become regulations this would require an additional upgrade coupled with an increase the cost of conducting rehabilitation. These upgrades would require and additional source of funding not able to be covered under the current John H. Prescott Rescue Assistance Grant Program. Currently the only way to fund moderate upgrades is through this grant program. Unfortunately if these funds are diverted from general operational support our programs will not be able to meet our obligations operationally. As the cap for funding is \$100,000 (and we currently do not have enough funding to support the existing program proposals) when the burden of upgrade is added, funding will fall short.

A couple of examples of where costs of general operations will increase without any increase in animals recovered are as follows. By increasing the coliform sampling regime for rehabilitation tanks to a weekly cycle lab costs for facilities that maintain individual pools for each animal would rise to \$70,000 a year at current prices. When looking at staffing requirements under the proposed guidelines, if we were to maintain 24-hour care, staffing costs would more than double at the current rate. The doubling in staff cost would not be able to be absorbed if Prescott Grant Funding is not increased significantly.

Another concern is that over the year's marine mammal stranding facilities have seen major changes and shifts in numbers and species composition of stranded animals. This would require our facility and many others to make changes in the life support system and staffing levels in addition to our five-year upgrade plan. For example, our facility does not currently rehabilitate pups but if pupping starts occurring in our region there would be a costs associated with modifying the facility to comply with the new regulations. Although we do meet the guidelines set forth to deal with current strandings it is the increase in strandings and rare occurrences that cause concerns. Another general comment is that all references to tank diameters and dimensions should be based on actual animal size being rehabilitated in that tank and not the average adult length. These changes assume that animals will not be in the facilities during construction and operations will be conducted offsite. Another problem associated with these upgrades is related to the continuous operations of the rescue program. If facility upgrades cannot be timed to coincide with a decrease in the number of animals, alternate housing would need to be secured. It would be helpful to have NMFS facilitate a coordinated plan, based on their need assessment throughout each region, to upgrade facilities so as not to create a response void.

Section 1.1 Facilities, housing and space
The statement "prior to receiving an unweaned cetacean calf for rehabilitation, facility personnel must submit a plan to the NMFS regional coordinator which will include options and timeline for decisions regarding disposition" should be clarified whether that means receiving from another facility or picking it up from the beach, as most assessment would be done

ATTN: MMHSRP PEIS

upon arrival at the facility. It should be modified to "shortly after receiving an unweaned cetacean calf for rehabilitation, facility personnel must submit a plan to the NMFS regional coordinator which will include options and timeline for decisions regarding disposition"

Section 1.1.1 Space requirements for pool, bay, or ocean pens
The statement "pools shall have a minimum horizontal dimension of 9.75
meters (32 feet) or two times the average adult length of the largest
species in the pool, whichever is greater" should be changed to "pools shall
have a minimum horizontal dimension of 9.14 meters (30 feet) or two times
the actual length of the largest species in the pool, whichever is greater"

Section 1.1.4 Critical Care Animals and Calves
The statement "control air temperature above the pool between 50 - 80°F when
appropriate to facilitate recovery" should refer to the environmental
parameters encountered by the species undergoing rehabilitation.

Section 1.3.2. Frequency of testing in closed, semi-open or open systems The statement "maintain records for tests with time, level and results - reviewed and signed monthly by the attending veterinarian" should add "or a husbandry care specialist"

Section 1.6.1 Diets and Food Preparation
The statement "diets reviewed by a nutritionist and the attending veterinarian" should be altered to "diets reviewed by a nutritionist, attending veterinarian or animal care specialist"

Section 2.1.1 Pool requirements

The statement "facilities where numerous pinnipeds are rehabilitated consistently each year should be equipped with at last one pool and haul-out area that meets APHIS standards for at least one adult of that species where one or more per year strands as adults" should be altered to "facilities where numerous pinnipeds are rehabilitated consistently each year should be equipped with at last one pool and haul-out area that meets APHIS standards for at least one adult of the species when the average of occurrence increases to one or more per year.

Thank you for you consideration in this matter.

Robert A. DiGiovanni Jr.

Director / Senior Biologist Riverhead Foundation for Marine Research and Preservation 467 East Main Street Riverhead NY 11901 Office: (631)369-9840 Fax: (631)369-9826 Hotline:(631)369-9829

1 of 2 6/1/2007 6:59 AM 2 of 2 6/1/2007 6:59 AM



PO Box 310 Dillingham, Alaska 99576-0310 Tel: (907) 842-5257 Fax: (907) 842-5932

May 31, 2007

Mr. David Cottingham Chief, Marine Mammal and Sea Turtle Conservation Division Office of Protected Resources National Marine Mammal Fisheries Service 1315 East-West Highway Room 13635 Silver Spring, MD 20910

ATTN: MMHSRP PEIS

On behalf of the Qayassiq Walrus Commission, and the Bristol Bay Marine Mammal Council, we thank you for the opportunity to comment on the Draft Programmatic Environmental Impact Statement (DPEIS) on the 'Rehabilitation and Release of Marine Mammals.' I also work for the Bristol Bay Native Association's Marine Mammal Program which serves thirty (30) federally recognized tribal/village councils from Togiak to the Nushagak Bay and Nushagak River watershed communities, the Lake Iliamna sub-region, the Naknek area, and the Alaska Peninsula Region to Ivanoff Bay area.

The Bristol Bay and the Alaska Peninsula coastal and inland communities totally rely heavily on Alaska Native traditional harvest of the food resources which include marine mammals (bearded seals, ringed seals, spotted seals, harbor seals, beluga whales. Steller sea lions, Northern sea otters, and walrus). The marine mammals are an integral part of the culture and economy in Native communities and have been since time immemorial. Traditionally, Native hunters have never looked to just one of these species for sustenance and still do not today. Native communities depend on everything the marine ecosystem can provide including seabirds. waterfowl, salmon, herring, clams, and other shellfish species found in the marine environment. The Alaska Native way of life consists of a year-round cycle in harvesting the marine mammals, seabirds, waterfowl eggs, salmon, herring, smelts, hooligans, Northern pike, whitefish, Dolly varden, trout. Arctic char, blackfish, tomcod fish, herring eggs, clams and other shellfish. Hunting for large land animals, trapping for furbearing animals, and gathering edible berries, plants, and medicinal plants is part of the Native way of life. There are oral traditional Native customs, values, and ways the hunters and gatherers adhere to continue to be provided by Mother Nature. For example, Alaska Native people were taught by their ancestors to treat the land and the sea they harvested from with respect; to get only what they needed and leaving

enough eggs, fish, and animals behind so more will be available next season. This is still a part of conserving the natural resources by the Alaska Native people. The Alaska Native people were taught not to leave the place where they harvested traditional foods disturbed and messy. They were taught to properly dispose of unedible animal parts either to designated land and sea areas. Today, hunt captains have a process they go by in screening their hunt crew to ensure a successful harvest by abiding by the Alaska Native traditions. One of the practices, the Alaska Native's was taught was not to play or treat animals disrespectfully. This is one of the reasons. the majority of Alaska Native communities do not support some of the Western scientists, and institutions research projects. The animals are not to be touched or played with was one of the traditional Alaska Native customs, otherwise if the hunter hunted, slowly, the animals or game he hunted will eventually become scarce. These very important Alaska Native traditions or customs need to be respected by researchers. Cooperatively working with the respected communities of any proposed projects need to be presented to the village council's for their approval. One of Bristol Bay Native Association's goals is to build local capacity. One information and or way of doing this is to hire local people to provide expertise in a project because they are knowledgeable about their environment and their traditional hunting areas. A simple courtesy can go a long ways.

The main concerns I would like to address include release of marine mammals after they have been rehabilitated; freeze branding or marking marine mammals for research purposes; and prescribing medicines to marine mammals. My other comment will be recommendations of this Program to conduct statewide/regional marine mammal stranding workshops in coastal Alaskan sub-regional hub communities in the Bristol Bay, and the Alaska Peninsula.

Release of Marine Mammals After Rehabilitation

We do not support releasing marine mammals after they have been rehabilitated to a different area than from where they originally came from. One of the Bristol Bay Marine Mammals concern is if the Alaska SeaLife Center or agencies rehabilitating a marine mammal, and releases it to a different location than where it originally came from, various diseases, parasites, and new illnesses can be spread to the marine mammals and other marine resources. The recommended process for agencies that rehabilitate marine mammals from communities is to work with the local village council where the call originated from. The Alaska Native traditions is if a baby marine mammal is observed, do not touch it thinking it is orphaned, because usually the mother is nearby feeding and sometimes they feed up to a day. The majority of coastal communities recommend leaving the orphaned baby animal alone, and let nature take care of it. An educational flyer needs to be made about observing marine mammals that may be orphaned. stranded or ill and be sent to all Alaskan coastal communities. I have received some calls from Bristol Bay communities of marine mammals thinking they were orphaned, and they went ahead and called, for example, the Alaska SeaLife Center, or the local National Wildlife Refuge offices without contacting the local village or traditional councils. The recommended procedure is if a call is made to, for example, the Alaska SeaLife Cent to rehabilitate a baby animal, contact the village council. Find out who the Village Council President or Vice-President is and follow their recommendations. If they approve to have the animal rehabilitated, then the person can also contact their regional Native Association marine mammal program, the Refuge, and Fish & Game offices to cooperatively rehabilitate the animal upon approval of the Council. These types

of protocols need to be developed.

Freeze Branding or Marking of Marine Mammals

Another procedure that researchers, federal and state agencies have conducted is branding/marking marine mammal's skin and hides for research tracking purposes. This was a revocation of the federal trust responsibility between the Alaska Natives and the Federal Government. The main Federal Trust Responsibility between the Federal Government and the Alaska Natives is to protect their traditional way of life to ensure it will continue on into the millenium and beyond. This includes harvesting marine mammals for food, to use the fur for parkas, hats, and hide for footwear or for covering the traditional *qayaq* or boat. These so called freezed branding or marking of Sea lions was done without the permission of the local coastal Alaska Native people that traditionally harvest seals. There have been studies done by so Western science 'experts' including marine mammal population trends, genetic research and collecting skin samples. These are good as long as the marine mammal is not 'played' with meaning, treating the animal disrespectfully. Some of the marine mammal studies have concluded a decline in various species. One of the reason is Alaska Native traditional customs are not being adhered to which includes 'freeze branding or marking any animals in the sea, the land, and any location they haulout at. Thus, a population of an animal can misteriously decline, or in the Alaska Native culture, an animal can become scarce for an unknown reason. These are important Native traditional advice to consider before Western scientists touch the animals eaten. Just like the beef rib-eye steaks eaten in the lower '48 and relished by a majority of Americans, coastal Alaska Natives relish and cherish their seal oil, dried seal meat, and traditional delicacies that cannot be replaced by damaged or spoiled goods. Therefore, we do not support any freeze branding or marking of any marine mammals in coastal Alaskan waters. It would be beneficial for researchers and scientists to contact local Alaska Native Organizations or Village Councils or Traditional Councils or IRA's to present them with any proposed research projects including marking, tagging, sampling of any animals.

Prescribing and/or Injecting Medicines to Marine Mammals

Another concern of the Bristol Bay Marine Mammal Council, the Qayassiq Walrus Commission, and Bristol Bay communities is researchers prescribing or injecting medication to marine mammals while in the field. The hunters want to ensure the marine mammals they harvest are healthy and drug free, as well as disease free. They understand and trust agencies which get samples of marine mammals in their area, that the animals will be analyzed and results will be send back to their communities in a timely manner. Due to the high cost of fuel, and oil, the majority of the hunters are staying out longer until they harvest marine mammals. For example, for the Dillingham walrus hunt, it costs approximately \$ 6,000 to traditionally harvest walrus at Round Island. The hunt captain and crew will try to get their quota of four walrus. The walrus will be brought back to Dillingham and will be shared with the surrounding Nushagak Bay communities. The value of hunting a healthy animal is essential for the survival of several communities in Bristol Bay. We want to continue to hunt and harvest healthy marine mammals and know they are drug free.

3

Other Recommendations

I am enclosing the Bristol Bay Native Association's Policy Guidelines for Research In Bristol Bay, Alaska adoped by the BBNA Board of Directors for your information.

For further information on the communities served by the Bristol Bay Native Association, you may connect to the following BBNA web link site at: http://www.bbna.com/who.htm.

Thank you for considering our public programmatic EIS comments and we look forward in working with you in the future.

Sincerely,

Bristol Bay Native Association

Helen M. Chythlook Marine Mammal Coordinator

Enclosure: Bristol Bay Native Association Policy Guidelines for Research in Bristol Bay

BRISTOL BAY NATIVE ASSOCIATION POLICY GUIDELINES FOR RESEARCH IN BRISTOL BAY

The following principles, adopted by the BBNA Board of Directors, are consistent with those adopted by the Alaska Federation of Natives in May of 1993 and shall serve as guidelines for scientific research in the Bristol Bay region.

Alaska Natives in Bristol Bay share with the scientific community an interest in learning more about the history and culture of our societies. The best scientific and ethical standards are obtained when Alaska Natives are directly involved in research conducted in our communities and in studies where the findings have a direct impact on Native populations.

BBNA recommends to public and private institutions that conduct or support research among Alaska Natives in Bristol Bay that they include a standard category of funding in their projects to ensure Native participation. BBNA recommends all scientists and researchers who plan to conduct studies among Alaska Natives in Bristol Bay to comply with the following principles:

Advise Native people who are to be affected by the study of the purpose, goals and timeframe of the research, the data-gathering techniques, and the positive and negative implications of the research.

Obtain the informed consent of the appropriate governing body, village or tribal council through a letter of support or the resolution process.

Hire and train Native people to assist in the study with the intent to building capacity for Native-led research.

Guarantee confidentiality of surveys and sensitive material.

Honor the contributions of Native participants by compensating them for their time, intellectual property and involvement.

Respect the culture and traditions of affected communities.

Use Native language in communities where English is the second language.

Provide the affected Native communities with the opportunity to comment on research reports before a final draft is released.

Include Native viewpoints and acknowledge the contributions of Native resources and people in final publications.

Inform affected parties and villages in a summary and in non-technical language of the major findings of the study.

Provide copies of studies to the local library, villages, agencies and other affected organizations.

THIC	DACL	INTE	NTIONA	IIVI	EET D	T A N/1

Subject: Comments on draft rehab standards

Date: Thu, 31 May 2007 09:39:12 -0700

From: "Dr. Felicia B. Nutter" <felicia_nutter@hotmail.com>

To: mmhsrpeis.comments@noaa.gov

Comments on Interim Policies and Best Practices Marine Mammal Stranding Response, Rehabilitation, and Release: Standards for Rehabilitation Facilities<?xml:namespace prefix = 0 ns = "urn:schemas-microsoft-com:office:office" />

Chapter 2 - Standards for Pinniped Rehabilitation Facilities

Throughout this document, suggest that "at the discretion of the attending veterinarian" be applied to many if not all of the minimum standards. Many situations arise during medical treatment and rehabilitation of stranded marine mammals where it might actually be detrimental to their recovery to follow the standards. For example, activity and access to water may need to be severely limited for animals with fractures.

1.0 Facilities, housing, and space

Due to variations amongst the most commonly rehabilitated species, their growth rates, and varying sizes at different life stages and age classes, standards for space requirements should be based on the individual animal housed at any given time, and not generalized on measurements of adults of the same species.

p 26, line 5: Suggest that the temperature range of 60-80F is too narrow and unrealistic. The range should be the same as pinniped species are exposed to in the wild, with protection from extremes of heat and cold.

1.1 Pool requirements and 1.2 Dry resting area

As stated in 9CFR3.110 (revised January 1, 2005), Sec 3.110(b)

Holding facilities used only for medical treatment and medical training need not meet the minimum space requirements as outlined in Sec 3.104. Holding of a marine mammal in a medical treatment or medical training enclosure that does not meet minimum space requirements for periods longer than 2 weeks must be noted in the animal's medical record and the attending veterinarian must provide justification in the animal's medical record. If holding in such enclosures for medical treatment and/or medical training is to last longer than 2 weeks, such extension must be justified in writing by the attending veterinarian on a weekly basis.

Comments on draft rehab standards

Since the USDA-APHIS standards make a specific exception for medical treatment, and since rehabilitation facilities are by definition providing medical treatment, there should be no requirement for rehabilitation facilities to meet the same USDA-APHIS standards for marine mammal housing for long-term/display facilities. The exception for medical treatment should remain.

To reduce paperwork, particularly in high-volume rehabilitation centers, we suggest that an exception be made to the required weekly written justification for holding animals under medical treatment. Holding in appropriate facilities for medical care should be permitted until the rehabilitated animals are deemed healthy for release by the attending veterinarian.

Veterinary discretion should apply to all pool dimensions, not just surface area of the pool, as written in the recommended standards.

1.2 Dry Resting Area

The description of how to calculate dry resting area is confusing to read. We suggest that a table be prepared, based on body length, for the required surface area. This table could be similar to the one for cetaceans in 9CFR3.104, which is based on body length and not on species.

1.6 Air Temperature

Please clarify whether the proposed minimum standard applies to indoor facilities only. For outdoor rehabilitation facilities, there is no practical way to control ambient air temperature.

Suggest that if protection from extremes of heat and cold are provided, such as access to heating pads, shelters, shade, water spray, etc., the holding of animals in such areas should be at the discretion of the attending veterinarian.

1.7 Housing for Critical Care Animals

The language in section 1.7 is more generally appropriate for ambient conditions: provide shelter from extremes of heat or cold, and provide heat as appropriate for animals held in cold climates.

Please clarify what "appropriate in size" means for individual dry haul out space or individual enclosures.

Providing a structurally separate quarantine facility for all incoming animals in not necessarily appropriate or feasible. If there is adequate separation between portions of a structure and between animals, that should

suffice.

1.8 Housing of Pups

Housing arrangements should be at the discretion of the attending veterinarian and/or trained husbandry staff. In many situations, paired or group housing of young animals helps to decrease stress.

Raised platforms (in both section 1.8 and 1.9) are not appropriate, as animals in the wild often haul out and sleep on hard, cold surfaces. Dry resting areas may be appropriate and necessary for critically ill animals, but should be at the discretion of the attending veterinarian.

1.11 Housekeeping

Requiring enrichment items to be non-porous and cleanable excludes most if not all natural items, such as kelp, driftwood, etc. Suggest that if items are not porous and easily cleaned, that they be disposable and not shared between pens or pools, e.g. used for only one animal or group of animals.

1.12 <?xml:namespace prefix = st1 ns = "urn:schemas-microsoft-com:office:smarttags" />Pest Control

Preventing contact between rehabilitating animals and all wild animals (i.e. birds, small rodents, insects) is not feasible, particularly for outdoor facilities. Control is appropriate.

2.7 Water Temperature

Holding water temperature within the normal habitat range is not feasible, nor is it necessary for short-term rehabilitation. Suggest that this be changed to "protect from extremes of heat and cold," as in other sections.

3.1 Prevention of Animal to Animal Disease Transmission

Individual quarantine of all animals is not necessary or appropriate. Please insert language indicating that batch quarantine is permitted and appropriate, as animals are often admitted in groups during seasons.

Eye shields or safety glasses are not necessary or appropriate. Suggest changing this to the provision of eye-wash stations, and the option for personnel to wear shields or glasses at their discretion.

3.3 Prevention of wild animal to marine mammal transmission of disease

Comments on draft rehab standards

It is not practical to build perimeter fencing that will prevent all wildlife from entering the premises. Suggest deter instead of prevent.

Similarly, it is not practical or even desirable to build net pens that will keep all wildlife (i.e. fish) from coming into contact with rehab animals.

3.6 Methods to reduce spread of disease from animals housed in open sea/bay pen systems

Placing a second set of perimeter nets 30 feet from the pens is not practical nor always desirable.

We suggest that placing pens 1000 m from storm drains is not practical (i.e. run-off from building roofs, etc., can be considered storm drains). Limit this requirement to sewage outfall.

Daily coliform testing for net pens is not practical. Pens may be located in remote areas where testing cannot be carried out, and it is also not feasible to control the coliform count in open water areas.

3.7 Evaluation requirements before placing marine mammals together

Obtaining full bloodwork, cultures, etc., is neither practical nor appropriate in all cases. For example, diseases such as leptospirosis, which is endemic in certain wild populations, can be presumed present in certain groups of animals, and they can be housed together appropriately without extensive preliminary testing.

Please clarify the meaning of contingeny plan. Is this a treatment plan for the various conditions listed? Housing plan? Please also clarify which diseases are reportable for marine mammals, and to which agency. CDC? WHO? OIE? USDA? Suggest that a table would be helpful.

3.8 Zoonotic considerations

This section is very vague. All pinniped handling may result in exposure to potentially zoonotic pathogens. So does all handling, including beach rescues, require full protective gear?

5.0 Food, Handling, and Preparation

Suggest check of wild pinniped foraging literature, as there are many reports that pinnipeds will forage and then haul out for several days.

5.1 Food Storage and Thawing

If daily food intake is recorded per animal or per group, then kCals consumed can be calculated if/when necessary from the medical records. Requiring daily calculation is adding unnecessary work.

Suggest that the composition of each diet routinely used be calculated.

Fish supplies maintain composition analysis records for each batch. It is not necessary for each facility to replicate that work.

5.6 Feed records

Daily feed records cannot be maintained for individuals when they are housed in groups. Group records can be maintained, and together with daily husbandry notes and weekly records of weight provide sufficient indication of individual animal consumption.

Please indicate that food can be weighed before and after feeding to individuals or groups.

6.1 Veterinary Experience

It is not possible for an attending veterinarian to certify that animals are likely to survive, or that they are free from known communicable diseases. We do not test for all known communicable diseases, so we cannot certify that animals are free from them. For example, *E. coli* is a potentially communicable pathogen, and all animals certainly have *E.coli*. Suggest that a more appropriate standard is that animals must be free from clinical signs of disease, able to swim and dive, and free feed.

6.2 Veterinary Program

Suggest that annual review of SOPs is sufficient.

Please clarify what constitutes a health and safety plan. Is a preventative health program required for all staff/personnel?

7.0 Laboaratory Tests and Frequency of Testing

Suggest that one blood sample and CBC/serum chemistry is sufficient, as admit and release exams may be the

Comments on draft rehab standards

same in many cases. Additional testing should be at the discretion of the attending veterinarian.

Measuring girth is not practical in all cases, for example when manual restraint of large animals is used for exams. Most formulas are based on length and weight, so standard length and weekly weights should be sufficient. Suggest that girth measurements be recommended but not required.

Suggest that complete necropsies performed within 72 hours are sufficient, and that 24 hours is not practical.

Suggest that histopathology on select tissues is at the discretion of the attending veterinarian, as for cultures and other diagnostic sampling.

Please clarify which disease are reportable for marine mammals (see notes above), and also which disease require notification to NMFS.

Release should be at the discretion of the attending veterinarian. Advance notice to NMFS is not always practical nor in the best interest of the animal, e.g. animals very stressed by captivity.

For recommended standards, frequency of blood sampling beyond the single collection should be at the discretion of the attending veterinarian.

Please explain the utility of banking the buffy coat. Suggest that it be performed on selected animals only subject to utility.

8.1 Record Keeping

Under recommended record keeping:

Please define the set of standard morphometric measurements that should be collected and include a suggested recording format.

Suggest that obtaining photographic documentation of all animals is not practical and of questionable utility. Animals with distinguishing markings, or other unusual features could be documented.

Please see the previous comments on determining the daily caloric intake for each animal. This is not practical and of questionable utility, particularly in high volume centers. If caloric value of commonly used diets is calculated, and then minimum intakes are set based on weight, that should be sufficient. Additional calculations should be at the discretion of the attending veterinarian.

Daily weighing of pups is too stressful and results in too much handling. Suggest that weekly weight be required, more frequently at the discretion of the attending veterinarian.

8.2 Data Collection

Please define "real time accessible compiled comparative data."

Felicia B. Nutter, DVM, PhD Staff Veterinarian The Marine Mammal Center 1065 Fort Cronkhite Marin Headlands Sausalito, CA 94965 NutterF@tmmc.org 415 289 7346 Office www.tmmc.org

Comments on draft rehab standards



Name: Draft rehab standards response.doc Type: WINWORD File (application/msword)

Encoding: base64

Download Status: Not downloaded with message

7 of 8 7/10/2007 2:53 PM 8 of 8 7/10/2007 2:53 PM 06/14/2007 15:03

2022086970

PEP

PAGE 02/05

06/14/2007 15:03

2022086970

PEP

PAGE 03/05



United States Department of the Interior

OFFICE OF THE SECRETARY Washington, DC 20240



JUN 1 3 2007

In Reply Refer To: ER 07/332

Dr. David Cottingham

Chief, Marine Mammal and Sea Turtle Conservation Division

Attn: MMHSRP DPEIS

Office of Protected Resources National Marine Fisheries Service

1315 East-West Highway

Silver Spring, Maryland 20910

Dear Dr. Cottingham:

The Department of the Interior has reviewed the Draft Programmatic Environmental Impact Statement (EIS) for the Marine Mammal Health and Stranding Response Program (MMHSRP). The notice of availability for this Draft Programmatic EIS was published by the Environmental Protection Agency in the *Federal Register* on March 16, 2007 (72 FR 12611).

The Department has received comments from the Fish and Wildlife Service (FWS) in response to our review request. With the exception of section 408, the MMHSRP is a program created and implemented, as authorized under the Marine Mammal Protection Act, by the Secretary of Commerce. Therefore, for the most part, this Draft Programmatic EIS refers to management of marine mammals under the jurisdiction of the National Marine Fisheries Service, i.e., cetaceans and pinnipeds (except the walrus). Accordingly, the Department's comments are limited to those involving marine mammals under the management jurisdiction of the Secretary of the Interior, i.e., manatees, sea ofters, walruses, and polar bears and, those actions that overlap with the FWS management regimes. Our comments are provided in the enclosure.

We appreciate the opportunity to provide these comments and hope that they prove to be useful. If you have any questions regarding specific technical issues in these comments, please direct them to the Fish and Wildlife Service's Martin Kodis, Chief, Branch of Resource Management Support, at (703) 358-2161. For all other questions, you may contact Ken Havran in the Office of Environmental Policy and Compliance at (202) 208-7116.

Willie R. Taylor

Director

Sincerély

Office of Environmental Policy

and Compliance

Enclosure

06/14/2007 2:36PM

Énclosure

Department of the Interior's Comments on the Draft Programmatic EIS for the Marine Mammal Health and Stranding Response Program

<u>Chapter 1.</u> Purpose and <u>Need for the Proposed Action</u>. To be all inclusive, the Department recommends the following additions to the second full paragraph on page 1-10 concerning permits under the Convention on International Trade in Endangered Species of Wild Fauna and Flora:

"For import and export of marine mammal specimens, the MMHSRP may be required to have import and export permits, if the species is listed on the Convention on International Trade in Endangered Species of Wild Fauna and Flora (CITES) Appendix I, II, or III. The CITES permits for import and export are issued by the FWS and are required to import and export samples, parts, carcasses, or live animal species (for treatment or release) listed in the CITES Appendices. Species listed on CITES Appendix I require both an import permit and an export permit be issued for international shipments. Species listed on CITES Appendix II only require an export permit, unless the importing country has stricter measures than CITES. The only marine mammal listed under Appendix III is the walrus, Obobenus rosmarus; either an export permit or a certificate of origin is required for each international shipment of walrus specimens."

Chapter 3. Affected Environment.

On page 3-24, the paragraph titled UMEs identifies several unusual mortality events that have occurred over the years. We note that a UME was declared for southern sea otters in 2003. Unless this event is being lumped with the "Multi-species UME" for 2003, the 2003 southern sea otter UME should be included in this paragraph.

On page 3-28, first line, including the polar bear, there are twenty-nine marine mammal species that have the potential to occur in the Alaska Region. This change also needs to be made to Table E-18 in Appendix E (see below).

Also on page 3-28, insert the following sentence on line 4 before the sentence beginning with ... "Endangered species include ...": "On January 9, 2007, the polar bear was proposed for listing as a threatened species throughout its range (72 FR 1064-1099); a final determination will be made following the ESA review process."

On page 3-29, at the end of the first paragraph, Mass Strandings, add the following sentences: "There were six polar bear mortalities in 2006. Mass walrus mortalities are occasionally reported at Alaska terrestrial haul-outs. In 2005, about 30 walruses died from terrain falls at Cape Pierce in the Togiak National Wildlife Refuge. Trampling deaths have been reported in the Punuk Islands near St. Lawrence Island."

Also on page 3-29, in the second paragraph under Human Interactions, add the following sentences: "From 1996-2000, the estimated mean mortality of walruses from fisheries activities was 1.2 walruses per year. Most human induced mortality on the Pacific walruses is presently from legal subsistence hunting in Alaska and the Russian Federation (Chukotka). In 2005, the estimated total hunting removal of walruses from the population was 5,276 animals."

06/14/2007 2:36PM

2

On page 3-29, line 13, Temporal Changes, add the following sentences: "Polar bear and Pacific walrus strandings would be most likely attributed to changing sea ice habitat and could occur year round although the most critical times for polar bears would probably be the spring soon after cubs are born through the fall. For Pacific walrus the critical time for young animals and calves would be during the late spring-early summer when the females and calves follow the ice pack north."

PEP

Also, on page 3-29, line 21, Marine Mammal Population Changes, add the following sentences: "The size and trend of the Pacific walrus population are currently unknown. Population point estimates from 1975-1990 ranged between 202,039 to 246,360 walruses, but were not precise enough to accurately reflect trend. The Southern Beaufort Sea Population and Chukchi/Bering Seas populations of Polar bear are thought to be declining."

On page 3-30, ensure that Figure 3-12, Alaska Region Pinniped Strandings 2001-2004, includes the strandings of Pacific walrus.

Appendix C-Policies and Best Practices for Marine Mammal Stranding Response, Rehabilitation, and Release. The NMFS coordinated with the FWS to compile the Standards for Release Guidelines that are a part of these policies and practices. The FWS provided comments throughout the development of these Guidelines and we appreciate that they have been incorporated in the January 2007 version. No further comment is necessary at this time; however, we do have some editorial suggestions:

On page 2-1, under 2.1.1 NMFS Policies, last sentence, delete "with" so the sentence reads: "However, authorization to take ESA listed species by the Stranding Network is currently provided under MMPA/ESA permit #932-1489-01 as amended and requires authorization and direction from with NMFS Regional Stranding Coordinator in the event of a stranding involving a threatened or endangered marine mammal."

On page 2-3, a facility may also request permanent placement under Section 104(c)(3) if an ESA-listed marine mammal is determined unreleasable. Please edit the last paragraph on this page to reflect such:

"For FWS species, LOA and permit holders provide recommendations to the FWS Field Offices for decisions regarding releasability of rehabilitated marine mammals (see Appendix H for contact information). The FWS retains the authority to make the final determination on the disposition of these animals. If FWS determines that a marine mammal is non-releasable, the holding facility may request a permit for permanent placement in captivity as prescribed in Section 104(c)(7) of the MMPA for non-depleted species, or Section 104(c)(3) or 104(c)(4) and Section 10(a)(1)(A) of the ESA for depleted species."

On page 5-1, under Guidelines for Release of Rehabilitated Manatees: Introduction, second paragraph, the third and fourth sentence should read: "All rescue-related communications and the day to day decision making process in the field are generally handled by the local field

Stations of the Florida Fish and Wildlife Conservation Commission (FFWCC) in conjunction with reports from the public using the 1-888-404-FWCC hotline. All activities related to verification of a report of a manatee in trouble, subsequent rescue, and transport to rehabilitation facilities are communicated through the FFWCC Field Stations, according to established protocols."

<u>Appendix E-Biological Resources Tables</u>. In Table E-17, Marine Mammals Common in the NMFS Northwest Region, the northern sea otter is identified as "threatened" under the U.S. Endangered Species Act (ESA). However, the northern sea otter stock that occurs in this area, i.e., Washington State, is not listed as endangered or threatened under the ESA.

In Table E-18, page E-30, Marine Mammals Common in the NMFS Alaska Region, the distribution for the Pacific walrus should read: "Found in shallow water areas, close to ice or land; geographic range is mainly in the Bering Sea and Chukchi Sea ice pack."

In addition, on page E-31, the northern sea otter is identified as "threatened" under the ESA. Although this is correct for the southwest Alaska distinct population segment, neither the southcentral nor the southeast DPS is listed under the ESA.

Also, under Table E-18, we recommend including the Polar bear (*Ursus maritimus*) as a year round resident of the Arctic Circle.

Appendix L-Marine Mammal Oil Spill Response Guidelines. On page 4 under Trustee Organizations, the fifth sentence reads:

"The Marine Manmal Protection Act (MMPA) prohibits the "take" of sea otters, seals, sea lions, walruses, whales, dolphins, and porpoises, which includes harassing or disturbing these animals as well as actual harming or killing . . ." To avoid potential misunderstandings, we suggest including manatees and polar bears in the list of marine mammals for which the MMPA prohibits take.

6	San Fran transcript MS. HOWLETT: Sure.
7	(Recess taken.)
8	MS. HOWLETT: Our court reporter will be
9	recording your comments. Also, your written comments
10	are also welcome today. You can hand them in today. We
11	also have comment sheets up front that you can write on,
12	or you can submit them to us by mail or e-mail. I
13	believe we have on the handouts we also have our
14	information for you to send them to. We just ask for
15	written and verbal comments, that you bring very
16	specific concerns regarding the content of the draft
17	document. And please suggest civic changes to
18	alternative environmental consequences that NMFS should
19	consi der.
20	MR. FOLKENS: You want a written response in
21	addition to the oral?
22	MS. HOWLETT: No. If you just want to give
23	oral, that's fine. If you think of something that you
24	didn't give us, you can feel free to write it down.
25	Just to let you know that additional information is also
	14
1	available via public libraries, and it's available on
2	our NMFS web page. If you comment today, you will get a
3	copy of the final document. But if you're not
4	commenting and you want a copy, please feel free to
5	check up on our sign-in sheet if you would like one. We
6	can begin.
7	MR. FOLKENS: This is Peter Folkens from the
8	Alaska Whale Foundation. I have four specific items to
	Page 13

9	rai se.
10	First one pertains to the recognition of
11	stranding agreements across regions. Due to an ongoing
12	research affiliation at University of California, Davis,
13	a number of Alaska Whale Foundation personnel went over
14	into the San Francisco Bay Area from October to May.
15	We keep two of our six boats here as well.
16	They are assigned at the moment to Contra Costa County
17	Search and Rescue team. In southeast Alaska, we now see
18	more whale entanglements in one season than the
19	southeast region has experienced in a decade.
20	The Alaska Whale Foundation boat,
21	disentanglement equipment, and expertise can be put to
22	good use in Northern California. However, in a recent
23	Alaska stranding network meeting in Anchorage, it was
24	pointed out that stranding agreements are not recognized
25	across regions.

San Fran transcript

Under the notion of best practices, we recommend that the National Marine Mammal Health and Stranding network implements a policy and procedure to either recognize stranding agreements across regions or issue additional stranding agreements to singular organizations that typically cross multiple jurisdictions.

Item 2. Since the 9/11 and Katrina disasters, the federal government has implemented policies and procedures for the standardization of roles and training levels of responders. This has taken the form of the

Page 14

12	ICS 100 and NMFS 200 response management protocols for
13	all types of official responses. I understand the
14	National Marine Fisheries Service employees are trained
15	to these standards.
16	At a recent Alaska Marine Mammal
17	Disentanglement Network meeting in Anchorage, the
18	question was raised about ICS training. It turns out
19	that everyone in attendance except one has had ICS 100
20	training. It was also mentioned by Robert Mahoney from
21	the NMFS office in Anchorage that the disentanglement
22	network follows a de facto NMFS kind of structure. It's
23	my suggestion that an ICS 100 structure be officially
24	part of the entanglement responses across regions.
25	Item 3. In a related issue, responder typing
	16
	10

Can Fran transarint

at the federal and state levels is a 1 to 4 hierarchy with 1 being the highest certification. However, the National Marine Fisheries Service disentanglement response training typing is backwards with 1 being the lowest level of training. Since such responses often include the U.S. Coast Guard and other official government entities that follow the other ICS and NMFS typing protocols, I recommend that National Marine Fisheries Service flips its type numbering so that 1 is at the highest level with perhaps a 1A designation for

I tem 4. For many years, the standard training response data form was one from the Smithsonian

I nstitution designed by comparative anatomists. As the

Page 15

specific right whale responders.

San Fran transcript Marine Mammal Protection Act and National Fisheries
Office of Protective Resources began to play a bigger
role in such events, the response data forms became
heavily focused on soft tissue sampling, probably
largely due to expertise of the veterinarians that were
taking major positions at the federal level.
Unfortunately, this was at a near-complete

Unfortunately, this was at a near-complete disregard for anatomical and morphological data. Here I requested the National Marine Fisheries Service incorporates more anatomical data on its Level A data form. Towards that end, I have offered a couple of

solutions that meet the needs of both the soft tissue collectors and the comparative anatomists. I have copies here that I've given to a few people and I can give for the official record.

To give you an example of a real world situation in which a better data form would have saved literally hundreds of thousands of dollars for the government, I was involved as an expert witness in a ship strike event in which if the original stranding data were taken better and with a more forensic line and morphological and anatomical data, it is unlikely that there would have been litigation over that event, saving literally hundreds of thousands of dollars both for the government and the private sector.

So I feel very strongly that the Level A data form needs to include more forensic, morphological information. Are there any questions?

Page 16



Written Comment Form

Draft Programmatic Environmental Impact Statement (DPEIS) for the Marine Mammal Health and Stranding Response Program

Your input is important to us. Please feel free to use additional comment sheets if more space is needed. To ensure that your comments are considered in the Final PEIS, we must receive them by April 30, 2007.

Concass disposal - Ne will her appropriate trained in other du also request assistance in twels if chemical outhand will be recovered with and the recovery	d appishance with determining porsal co not possible. We remain to toxicity where can consider and in works homer threads homer threads
We support an article addit	ion to the S.A. on small
We support close coordinated when evaluating SA solutions should be cross regional con	son between HQ 1 itsiciss scenlers treleases There osistency when our possible
Ne suggest that 1094 holders a	ers be held to symilar
Your Name & Email Address: Six Rarco Mailing Address: 717 Capital Booth B City, State, Zip Code: VA Black, VA 234	
This form can be submitted to:	For Office Use Only
David Cottingham Chief, Marine Mammal and Sea Turtle Conservation Division Office of Protected Resources, NMFS 1315 East-West Highway. Room 13635 Silver Spring, MD 20910-3226 Email: mmhsrpeis.comments@noaa.gov Fax: 301-427-2584	

THIS PAGE INTENTIONALLY LEFT BLANK

mmhsrp eis

Subject: mmhsrp eis

From: Caleb Pungowiyi <caleb.pungowiyi@maniilaq.org>

Date: Fri, 27 Apr 2007 14:06:05 -0800 **To:** mmhsrpeis.comments@noaa.gov

CC: jgoodwin@otz.net, lori_quakenbush@fishgame.state.ak.us

Mr. David Cottingham, Chief Marine Mammal & Sea Turtle Conservation Division Office of Protected Resources National Marine Fisheries Service 1315 East-West Highway, Room 13635 Silver Springs, MD 20910

Dear Mr. Cottingham;

We strongly recommend that any marine mammal that may be in distress or out of its natural habitat not be disturbed and no attempts be made to pick up or rescue the animal unless and until appropriated approvals have been received or given by the proper authorities. It is unlawful for any citizen of United States to touch or attempt to rescue any marine mammal without proper authorization. This wording should be boldly highlighted in the EIS. We also strongly opposed any release of any marine mammals that have been rehabilitated into the wild. There is too much risk that such released animals will introduce viruses or diseases that the animals in the wild have no immunity to. Regulations must be adopted that prohibits release of rehabilitated marine mammals into the wild.

Sincerely,

Caleb Pungowiyi Coordinator, Natural Resources Maniilaq Association

THIS PAGE INTENTIONALLY LEFT BLANK

1 of 1 1/31/2008 1:58 PM

public comment on peis for marine mammal stranding program of 3/07 deis

Subject: public comment on peis for marine mammal stranding program of 3/07 deis

From: Bk1492@aol.com

Date: Sun, 08 Apr 2007 18:11:44 -0400 (EDT)

To: mmhsrpeis.comments@noaa.gov, americanvoices@mail.house.gov

attention david cottingham mmhsrp dpeis nmfs silver spring md

15 years to come up with this plan - isnt that a little bit tardy and not protecting resources for far too long a time in this eat em up world. Congress decided I5 years ago to have a good plan in place to protect marine mammals in distress

I dont think the us dept of commerce should have jurisdiction over any animals since it is so focused on business and commerce and certainly not interested at all in the welfare of any animal. Profiteers and businessmen rule this dept and the animals get unprotected and abused in this department. Overfishing is rampant in this commerce filled dept, concerned only about more and more and with no conception of saving or protecting.

i have comments on the pages below:

- 1-8 future generations are being robbed blind by mgt policies of this agency. virtually every species is overfished courtesy of this agency.
- 1-11 Prescott grant program accomplishes imporant work. its spending should be closely audited to eliminate all graft and corruption but more of nmfs budget should to to helping mammals in trouble. right now graft and corruption gets too much ot tax dollars.
- 1-13 asking usda to participate (as anti animal a dept as can be imagined in our wildest nightmares) is no help at all in protecting marine mammals. also what does geological survey have to do with marine mammals? this is a very strange choice of participating agencies. meanwhile animal protection groups are blacklisted and kept out of the loop shows how democracy is not working in corrupt washington dc bureaucracy.
- 3-5 public notice and public comment re authorization of "incidental" killing and murder the public comment is given short shrift if it comes in saying protect the marine mammals. these permits to kill are approved l00% of the time. such a l00% system is a scam on the public. it is pro forma.
- 3-18 61% of right whales show entanglement in fishing nets. this must be stopped now. negligence of this agency in regard to this killing and injury is horrendous.
- 3-31 the reporting of marine mammals entangled in fishing gears is NEVER truthfully reported by the commercial fish profiteers. commercial fish profiteers instead carry guns to kill all marine mammals. we need satellite records of all that goes on on commercial fish boats.
- 3-33 under the bush atmospheric deposition has gotten much dirtier and unhealthful. water quality has also been destroyed by policies of corrupt washington.
- 3-34 100% of esturarine area in n ortheast is polluted not 27%. Sediment contamination in this area is poor not fair. why isn't this agency testifying against allowing the contamination that has gone on for the past sixty years? this agency is instead silent and doing NOTHING for a clean environment.
- 3-35- to say Gulf of Mexico with its dead zone the size of NJ is in "fair condition" seems like a ludicrous overstatement.
- 3-39 NMFS enters into co op agreements with alaska native organizations to kill marine mammals NOT TO CO MANAGE THEM.this is a lie and a use of deceptive words so americans dont understand exactly what your are doing.
- 4-4 NMFS/noaa already allows the spread of fish practices that are harmful to marine mammals that is already here. i do not think the stranding network does enough to act as a "surveillance" network.

public comment on peis for marine mammal stranding program of 3/07 deis

- 4-6 tags do caues pain and infection and use of them should be severely restricted, that is not happening.
- 4-10 absolutely periodic review should be made to stay in the stranding network.
- 4-13 public continually wanred about pathogens. no appendix was affixed showing any such issue exists or has existed in last ten years. please advise why you are claiming.
- 4-14 this doesnt have to be a 300 pg book. there is far far too much repetition in writing this book.
- 4-19 dont touch the animal unles syou intend to help it. otherwise leave it alone.
- 4-24 it is illustrative that 300 right whales are such a small population, their efforts at reproduction will probably NOT be successful and this species will probably go extinct like so many many others. it is clear that allowing commercial fish profiteers to use whale life threatening gear is ludicrous and should be stopped now.
- 4-26 educated people on the west coast certainly can follow guidelines on how to disentangle a whale without "training".
- 4-30 tags on marine animals severely disrupt their lives, the use of tags should be banned just about totally.
- 4-32 inescapable that critter cams represent severe drain on a creature's energy causing injury and possible death. how would you like to drag 30 to 50 lbs weight with YOU every day of your life? the cruel abuse of these animals by alleged "researchers" is far too frequent and given much too liberablly.
- 4-33 using bleach to mark an animal what crazy insane researcher is on the loose with that insane idea? if there is no evidence of infection from being hit by a blowgun i think the research is not satisfactory here and believe infection can and does result. this old research from 1992 seems wrong.

the research from I993 on effects on mammal of biopsy should be redone by researcher accompanied by animal protection person. some statements saying animal is "unconcerned" seem like self serving statements of the researcher hoping it is so. so researchers can then continue their assault on these animals.. self serving statements.

4-36 the stupid negligent diversion of all animal life into usda, fws, dot, noaa is far too divisive. there should be ONE AGENCY DEALING WITH ALL ANIMALS LIVING IN USA, STAFFED BY ANIMAL PROTECTIONISTS, NOT STAFFED BY ANIMAL USERS AND ABUSERS.

+37 - 1 E33 OF - WHAT DISEASES HAS THIS DEFT INTHATED WHICH NAIN NAIM ANT DAGED ON
VACCINES INJECTED INTO PERFECTLY HEALTHY MAMMALS.
B. SACHAU
15 ELM ST
FLORHAM PARK NJ07932

+

See what's free at http://www.aol.com

1 of 2 2/8/2008 10:36 AM 2 of 2 2/8/2008 10:36 AM

Commenter Number	Page/Line	Section	Comment	NMFS Response
Specific comm	ents on PEIS sections			
12	N/A	Entire document	While we largely support the Proposed Alternatives within the PEIS, we believe that the document does not sufficiently consider response to reported individual animals from strategic/depleted stocks. Additionally it must increase mandates for thorough examination of carcasses for human interaction.	Response activities are the same for all animals, including those from strategic/depleted stocks. Extra efforts may be made for those species that are threatened or endangered. Information on human interaction documentation were also added to the final PEIS in Section 2.1.1.1. The human interaction handbook and data sheet developed by the Cape Cod Stranding Network and the Virginia Aquarium was also added as Appendix M.
11	Page 1-5	Section 1.2.2	Should the \$4 million specific figure be dropped from the text? I wouldn't want it to look like that is the final figure and can never go up (or down).	On page 1-5, lines 15-19, text was revised to state: "NMFS was authorized to disburse funds to eligible members of the National Stranding Network for: the recovery or treatment of marine mammals; the collection of data from living or dead stranded marine mammals for scientific marine mammal health research; and facility operation costs. Since 2001, Congress has annually appropriated \$4.0 million to the Program, and 187 awards totaling over \$16.5 million have been disbursed to stranding network members." More information on the Prescott Grant Program is provided in Section 1.3.2.4, which does state that the grant program is subject to annual Congressional appropriation. On page 1-5, line 21, the following text was added: "Additional information on the Prescott Grant Program is presented in Section 1.3.2.4."

Commenter Number	Page/Line	Section	Comment	NMFS Response
24	Page 1-10, lines 17-22	Section 1.3.2.2	To be all inclusive, the Department recommends the following additions"For import and export of marine mammal specimens, the MMHSRP may be required to have import and export permits, if the species is listed on the Convention on International Trade in Endangered Species of Wild Fauna and Flora (CITES) Appendix I, II, or III. The CITES permits for import and export are issued by the FWS and are required to import and export samples, parts, carcasses, or live animal species (for treatment or release) listed in the CITES Appendices. Species listed on the CITES Appendix I require both an import permit and an export permit be issued for international shipments. Species listed on CITES Appendix II only require an export permit, unless the importing country has stricter mesaures than CITES. The only marine mammal listed under Appendix III is the walrus, <i>Odobenus rosmarus</i> ; either an import permit or a certificate of origin is required for each international shipment of walrus specimens."	Text revised per comment.
19	Pages 1-11 to 1-12		In order to facilitate organizations meeting and maintaining Rehabilitation Facility Standards and all other standards and activities recommended in the preferred alternatives, I urge NOAA to continue and expand the John H. Prescott Rescue Assistance Grant Program.	Acknowledged
17	Pages 1-11 to 1-12		The Prescott Grants Program has accomplished a great deal to date, and its continuation is crucial to the continuation and improvement of national stranding response.	Acknowledged
19	N/A	Section 2	I fully support adoption of the preferred alternatives.	Acknowledged
17	N/A	Section 2	I support the implementation of the preferred alternatives.	Acknowledged

Commenter Number	Page/Line	Section	Comment	NMFS Response
25	Pages 2-3 to 2-4	Section 2.1.1.3	Under the notion of best practices, we recommend that the National Marine Mammal Health and Stranding network implements a policy and procedure to either recognize stranding agreements across regions or issue addtional stranding agreements to singular organizations that typically cross multiple jurisdictions.	Stranding Agreements are tied to a geographic area in one NMFS region. Stranding Agreements will not be recognized across regions. Article I of the Stranding Agreement states that, if requested by NMFS, people authorized under a Stranding Agreement "may assist in the stranding response outside of their assigned response area or in another Region as coordinated with the appropriate regional NMFS Marine Mammal Stranding Coordinator (s)."
20	Pages 2-3 to 2-4	Section 2.1.1.3	Of great significance are Section 2.1.1.3 Stranding Agreement and Response Alternatives. We reject Alternative A1 and A5 primarily because the risk to public safety is too great. If trained authorized personnel do not respond to injured or distressed marine mammals the public will take matters into their own hands as we have seen in the past. We also reject Alternative A3 and A2 on the grounds that they lack standardization and guidelines for the national network. We endorse Alternative A4 and support NOAA in their goal to offer guidelines, minimum criteria and standardization for network participants.	Acknowledged
12	Pages 2-3 to 2-4	Section 2.1.1.3	We believe that NMFS must respond to reports of all floating large whales, regardless of whether external signs of human interaction are noted on the carcass, but having due regard to the operational conditions that may limit or constrain such attempts. Vessel strikes are frequently determined by necropsy, and not by external signs of trauma and, according to Moore et al. 2004, post mortem examinations are necessary to ensure better understanding of mortalities that are due to human interaction. We believe that floating large whales should be retrieved and thoroughly necropsied with a draft necropsy report made available within 14 [working] days of when the carcass is examined.	NMFS attempts to respond to all floating large whale carcasses. However, response activities may be hampered due to available resources (personnel, money, etc.), weather conditions, and location of the carcass. The condition of the carcass is also a factor in the response. If a carcass is severely decomposed and untowable, a necropsy will not occur. Samples may be taken of ropes or line to identify the source of gear (if possible) and other samples may be taken of the animal for genetics or other scientific analyses.

Commenter Number	Page/Line	Section	Comment	NMFS Response
12	Pages 2-3 to 2-4	Section 2.1.1.3	Because there are areas where beaching a carcass for necropsy is difficult, we recommend NMFS funds the research, design, and construction of a number of mobile necropsy stations or barges. These would be located along the length of the east coast, with sufficient funding available to allow for the stations or barges to be utilized thus ensuring these data are collected in all US waters and our knowledge increased.	We have significant logistical concerns about this plan regarding the number of barges/stations that would be required to cover all of the geographic areas where floating carcasses may be reported, given the limited geographical range and slow cruising speeds of barges. In addition, NMFS believes we are currently making all logistically feasible attempts to land and necropsy all floating carcasses.
17	Pages 2-3 to 2-4	Section 2.1.1.3	More centralized oversight and management of national stranding response, through Headquarters, would be beneficial.	Acknowledged
12	Page 2-5	Section 2.1.2.2	We support Alternative B3 recommending that chemically euthanized carcasses are transported offsite. While this Alternative alleviates many of the concerns of bioaccumulation resulting from scavengers preying on carcasses, we also believe that NMFS must support research into methods of euthanasia which are both humane and environmentally safe.	NMFS has funded research on various methods of chemical euthanasia and the environmental impacts of these methods (see Appendix J). NMFS acknowledges that there is still much to learn regarding the fate of chemical euthanasia solutions in the environment. Section 6 has been updated to include continuation of research in the area of humane euthanasia, which includes research regarding the environmental imposts of chemical euthanasia solutions.
25	Page 2-6	Section 2.1.2.3	We will need assistance with determining appropriate burial if other disposal is not possible. We also request assistance in ranking chemicals for toxicity levels if chemical euthanasia is used and in working with vet and zoo/aquarium groups in developing non-chemical, humane and user friendly ways to euthanize.	NMFS has funded research on environmental impacts of various methods of chemical euthanasia, but acknowledges that there is much still to learn. Section 6 has been updated to include continuation of research in the area of humane euthanasia.
4	Page 2-5	Section 2.1.2.2	Guidelines are also needed for euthanasia, particularly of large whales. Research should be funded to identify or develop methods of euthanasia that are humane, efficient, and pose minimum risks to human safety and environmental health.	NMFS will work with stranding network members to ensure carcasses are disposed of in compliance with local, state, and Federal regulations.

Commenter Number	Page/Line	Section	Comment	NMFS Response
4	Page 2-5	Section 2.1.2.1	"Other methods" of disposal, as listed above, should be further defined and a list of specific, approved disposal methods should be listed in detail. There is the potential for individuals or facilities to loosely interpret "other methods" as a means of disposal; for example, "composting" could be interpreted as burial at the stranding site, which contradicts the intent of the recommendation. The NAIB also recognizes the need to identify alternative disposal methods for non-euthanized carcasses.	Added text to clarify composting: "Composting is an alternative method of carcass disposal involving transporting carcasses to a composting facility." The methods identified in Section 2.1.2.1 are those methods that have been utilized by stranding networks nationwide (incineration, rendering, composting, burial, towing to sea, leaving onsite).
17	Page 2-5	Section 2.1.2.2	It is important that chemically-euthanized animals not remain in areas where the chemicals can be released to the marine environment as the animals decompose.	NMFS concurs with this statement.
9	Page 2-6		Further, we believe that animals should not be taken into rehabilitation facilities if they are poor candidates for release. This has happened with some regularity with small cetaceans (i.e., neonates being taken in, animals missing or with necrotic body parts, seriously ill animals). It is also not clear that the protocol described in the DEIS and its appendices will prevent this current problem from occurring in the future.	NMFS agrees that there is a need for better decisionmaking regarding rehabilitation candidates. NMFS is planning to hold a workshop to develop guidelines for making decisions during response activities (see Section 6).
4	Page 2-7	Section 2.1.3.3	Public display of animals in rehabilitation should be investigated and defined.	See Section 6, Cumulative Impacts, for a discussion on public viewing of animals in rehabilitation.
4	Page 2-7	Section 2.1.3.3	Priority funding should be awarded to organizations that seek to achieve or exceed minimum standards.	Stranding network organizations may receive funding through NMFS via the competitive Prescott Grant Program. The priorities of the Grant Program change yearly, but coming into compliance with rehab facility standards has been and will continue to be a priority for funding.

Commenter Number	Page/Line	Section	Comment	NMFS Response
12	Page 2-7	Section 2.1.3.3	We generally support Alternative C3 which would implement improved Rehabilitation Facility Standards, but we also strongly believe that NMFS must be clear that the primary objective of the SA holder is to release or refloat an animal immediately from the stranding site and moving a stranded animal into a rehabilitation facility is a last resort.	For single strandings, it is general practice to not refloat an animal as it has likely stranded because it is unhealthy. Unhealthy animals that are refloated would likely restrand. Single animals that strand are either euthanized or taken to a rehabilitation facility. For mass strandings, typically most animals are healthy and may be refloated. All strandings are handled on a case-bycase basis, and the onsite responder is responsible for making an assessment of each animals' health.
17	Page 2-7	Section 2.1.3.3	Implementing a minimum set of standards would help to improve care for the animals, and would improve the knowledge base for treatments.	NMFS concurs with this statement.
9	Page 2-8 to 2-9	Section 2.1.4.1	We are concerned that the stranding response program should make every effort to facilitate beach release of newly stranded animals. We have seen instances in which beach coordinators specifically instruct responders not to return small cetaceans to the water until all biological sampling that can be done is completed. This delay is returning them to the water may compromise the animal's condition. Releases in other countries (e.g., New Zealand) are usually accomplished expeditiously and they should be here as well, since most studies have indicated that mass stranded animals are generally healthy. It is not clear from the protocols described in the DEIS that this is the goal or priority. It should be.	unhealthy. Unhealthy animals that are refloated would likely restrand. For single animal strandings, animals are

Commenter Number	Page/Line	Section	Comment	NMFS Response
2, 3, 5, 8, 10, 16, 22, 27	Page 2-8 to 2-9	Section 2.1.4.1	Eight commenters opposed any release of any marine mammals that have been rehabilitated into the wild in Alaska.	Text has been revised in Section 5 (Mitigation), page 5-7, lines 10-18, to state: "Additional measures to minimize the potential for disease transmission from rehabilitated ice seals (bearded, ringed, ribbon, and spotted seals) would be implemented in the Alaska Region. NMFS would not authorize responders to transport stranded ice seals beyond the geographic areas where they strand for the purposes of rehabilitation and release back to the wild. NMFS would review the following situations on a case-by-case basis: 1) an ice seal out-of-habitat; 2) ice seals as part of an official UME; and 3) stranded spotted seals in Bristol Bay, AK. NMFS would work with Alaska Native organizations (co-managers of these species) to determine the best possible solution for those ice seals. After consultation with these organizations, NMFS may reevaluate this policy at anytime, particularly with regard to changes in the status of ice seal populations and their habitat." The text is taken from a letter written from NMFS to John Goodwin (Chairman, Ice Seal Committee). The letter can be found in Appendix N of the Final PEIS.
17	Page 2-10	Section 2.1.4.3	Obligatory follow-up monitoring, with timely dissemination of results, is needed to learn which rehab efforts are useful, and to explore the impacts of released animals on wild populations (e.g., Wells <i>et al.</i> 1999; in review a, in review b). Sample sizes from releases to date are generally to small to be conclusive.	Stranding network organizations may receive funding through NMFS via the competitive Prescott Grant Program. The priorities of the Grant Program change yearly, but telemetry studies to monitor released, rehabilitated animals has been and will continue to be a priority. Collaborative studies between multiple stranding network organizations to increase sample sizes are particularly important.
26	Page 2-10	Section 2.1.5.1	We support an article addition to the SA on small cetacean and pinniped disentanglement.	Acknowledged

Commenter Number	Page/Line	Section	Comment	NMFS Response
25	Page 2-10	Section 2.1.5.1	It's my suggestion that an ICS 100 structure be officially part of the entanglement responses across regions.	NMFS agrees and is working on ways to best incorporate the Incident Command System (ICS) structure into disentanglement responses. NMFS has offered ICS 100 training at a variety of regional and national stranding network meetings and will continue to do so.
25	Page 2-10	Section 2.1.5.1	Since such responses [disentanglement] often include the U.S. Coast Guard and other official government entities that follow the other ICS and NMFS typing protocols, I recommend that National Marine Fisheries Service flips its type of numbering so that 1 is at the highest level with perhaps a 1A designation for specific right whale responders.	NMFS is considering this recommendation. NMFS will determine if this type of change would introduce confusion among disentanglement responders since the ranking criteria has been in place for numerous years.
8	Page 2-10	Section 2.1.5.1	The level designation for responders (Levels 1-5) should be reversed to coincide with designations standard in the Incident Command System Structure (lower numbers respresent the higher risk/greater experience roles). This is a minor point that might help integrate disentanglement response with other agencies' ICS response efforts.	NMFS is considering this recommendation. NMFS will determine if this type of change would introduce confusion among disentanglement responders since the ranking criteria has been in place for numerous years.
12	Page 2-12	Section 2.1.5.3	We fully support Alternative E3 which would require the West Coast Disentanglement Network to adhere to the training standards and techniques currently employed by the East Coast Network.	Acknowledged
17	Page 2-12	Section 2.1.5.3	Every effort should be made to ensure proper training and maintenance of standards for operations.	Acknowledged
9	Page 2-12	Section 2.1.6.1	,	conducted under the MMHSRP will be reviewed and approved by the animal care and use committee.

Commenter Number	Page/Line	Section	Comment	NMFS Response
12	Pages 2-12 to 2-13	Section 2.1.6.2	While the Preferred Alternative F3 appears the most appropriate, we believe that the number of take permits on wild populations should be minimized and suggest that NMFS establish a sampling archive bank for unused protion of tissue, fecal matter, exhalation, fluids, etc. obtained by stranding networks. Future permit requests requiring these types of samples should be required to utilize archived materials prior to authorization of additional takes from the wild.	The NMFS Office of Protected Resources Permits, Conservation and Education Division authorizes takes on wild populations of marine mammals throught the issuance of permits. The MMHSRP currently has a tissue bank for toxicology samples and is starting to bank serum. Individual facilities often archive their own samples taken from stranded animals. The MMHSRP will encourage the Permits Division to inform researchers of these resources for their activities.
17	Page 2-13	Section 2.1.6.2	In order to optimize the value of this research, it is important that a set of standardized diagnostic laboratories be identified or established that will allow for consistent sample analyses, and will be able to expeditiously handle the large number of samples that may result from a research program of Unusual Mortality Event investigation, for example.	NMFS acknowledges that it would be ideal to have a set of standardized diagnostic laboratories. However, there currently are no standard commercial laboratories available for marine mammal diagnostic tests in the U.S. Other logistical challenges make this difficult at the present time.
9	Page 3-13	Section 3.2.2.6	There is a statement made on page 3-13 that "[o]f the live-stranded small cetaceans, few are taken into a rehabilitation facility and very few are released." The wording in this sentence should clarified. It is not clear whether this sentence means to inform readers that, of the animals taken into rehabilitation facilities, very few are released; or whether it is stating that few are taken into rehabilitation facilities and, of the remainder who are not, "very few" stranded small cetaceans are released alive from the beach where they stranded. Each of these quite different interpretations has implications that should be addressed in different ways by NMFS. If "very few" of those taken into facilities are released, then the NMFS program should address the reasons for this (e.g., are poor candidates being chosen, are facilites unable to cope with needs of wild caught animals, etc.) and remedy them. If it is the latter scenario (that very few are released from the beach and die or are euthanized if not taken into rehabilitation facilities) then we believe that this too should be addressed.	Text revised per comment.

Commenter Number	Page/Line	Section	Comment	NMFS Response
12	Pages 3-13 to 3-21	Section 3.2.2.6	We are concerned that animals may be taken into rehabilitation with the express intent of supplying a captive facility. Data presented by NMFS in this document appear to substantiate these concerns. For instance, section 3.2.2.6 states that "up to 50% of the rehabilitated seals and sea lions are released back into the environment" and "of the live-stranded small cetaceans, few are taken into a rehabilitation facility and very few are released." It is unclear as to what happens to the othe 50% of pinnipeds that are not released-are they retained as captive animals, euthanized or die in reahb? Similarly for cetaceans, it is unclear why "very few" are released. Figure 3-3, Cetacean Strandings Nationwide appears to demonstrate that there is a substantially higher number of cetaceans taken into rehab versus the number released. The document offers	
9	Pages 3-13 to 3-21	Section 3.2.2.6	We would have appreciated a brief discussion of the likely reason for discrepancies in release of animals shown in charts depicting the fate of stranded pinnipeds and cetaceans shown in figures 3-2 and 3-3 of this chapter and in regional sections such as 3-4 and 3-5. There are virtually no releases of cetaceans shown. If this means that virtually all stranded animals are euthanized, we question this approach. If the "released" portion of each column only refers to animals taken into facilities for rehabilitation and subsequently released, this should be made clear. Simliarly, if the "yellow" portion of the bar showing "alive" stranded animals includes animals that were returned to the water from the beach and thus not counted as "released," then it should be so noted, with	Text revised per comment.
12	Pages 3-17 to 3-18	Section 3.2.2.6	In section 3.2.2.6, subsection, Northeast Region- Human Interaction, the PEIS notes ship strikes to right whales but not to other species. While the issue of ship strikes is a significant contributing facto to the potential demise of the critically endangered North Atlantic right whales, all large whale species are at risk	The following text was added: "Six confirmed ship strikes of Gulf of Maine humpback whales and eight confirmed ship strikes of Western North Atlantic fin whales occurred from 2001 to 2005 in the Northeast Region (Nelson et al. 2007). Ship strikes have also been documented for sperm, sei, blue, and minke whales (Jensen and Silber 2003)."

Commenter Number	Page/Line	Section	Comment	NMFS Response
12	Pages 3-18	Section 3.2.2.6	In the subsection, Northeast Region-Temporal Changes, it states that "ship strikes and entanglements are frequent in summer." While we do not dispute the accuracy of this statement, we do question why documented entanglements and ship strikes that occur outside of summer are not considered, and have been excluded. Documenting human interaction throughout the year is critical in determining whether seasonal exemptions, as proposed in management schemes, are sufficient or appropriate.	Documented entanglements and ship strikes have not been excluded. This section states when entanglements and ship strikes seem to be more common in the NMFS Northeast Region. Entanglements and ship strikes are documented whenever they occur/reported.
11	Page 3-20, line 29	Section 3.2.2.6	Add striped dolphins to the list of mass strandings in the SER.	Text revised per comment.
11	Page 3-21, lines 13-14	Section 3.2.2.6	I question the comment on page 3-21 that right whales and humpback strandings occur during the winter "migratory period from Nov-Apr." To begin that period described is six months long and therefore describes half of the year. Additionally, there is evidence from a number of aerial survey efforts off the mid-Atlantic and SE Atlantic Bight (reference documents as contract reports to the SER) of right whales and especially young humpbacks in the region from Sept to June. I would suggest some language like "southern component of their home range."	Text revised per comment.
24	Page 3-24, lines 5-9	Section 3.2.2.6	We note that a UME was delared for southern sea otters in 2003. Unless this event is being lumped with the "Multispecies UME" for 2003, the 2003 southern sea otter UME should be included in this paragraph.	Text revised per comment.
24	Page 3-28, line 1	Section 3.2.2.6	including the polar bear, there are twenty-nine marine mammal species that have the potential to occur in the Alaska Region.	Text revised per comment.
24	Page 3-28, line 4	Section 3.2.2.6	insert the following sentence on line 4 before the sentence beginning with "Endangered species include": "On January 9, 2007, the polar bear was proposed for listing as a threatened species throughout its range (72 FR 1064-1099); a final determination will be made following the ESA review process."	Text revised per comment.

Commenter Number	Page/Line	Section	Comment	NMFS Response
24	Page 3-29, line 3	Section 3.2.2.6	add the following sentences: "There were six polar bear mortalities in 2006. Mass walrus mortalities are occasionally reported at Alaska terrestrial haul-outs. In 2005, about 30 walruses died from terrain falls at Cape Pierce in the Togiak National Wildlife Refuge. Trampling deaths have been reported in the Punuk Islands near St. Lawrence Island."	Text revised per comment.
24	Page 3-29, line 11	Section 3.2.2.6	add the following sentences: "From 1996-2000, the estimated mean mortality of walruses from fisheries activities was 1.2 walrus per year. Most human induced mortality on the Pacific walruses is presently from legal subsistence hunting in Alaska and the Russian Federation (Chukotka). In 2005, the estimated total hunting removal of walruses from the population was 5,276 animals."	Text revised to include: "From 1996-2000, the estimated mean mortality of walruses from fisheries activities was 1.2 walrus per year." The rest of the information was not added because the section is only about human interactions that are not legally authorized to occur.
24	Page 3-29, line 13	Section 3.2.2.6	add the following sentences: "Polar bear and Pacific walrus strandings would be most likely attributed to changing sea ice habitat and could occur year round although the most critical times for polar bears would probably be the spring soon after cubs are born through the fall. For Pacific walrus the critical time for young animals and calves would be during the late spring-early summer when the females and calves follow the ice pack north."	Text revised per comment.
11	Page 3-29, lines 14-21	Section 3.2.2.6	Why is there a specific section on "marine mammal population change" only for the Alaska region?	Marine mammal population change sections were added for each of the NMFS regions.
24	Page 3-29, line 21	Section 3.2.2.6	add the following sentences: "The size and trend of the Pacific walrus population are currently unknown. Population point estimates from 1975-1990 ranged between 202,039 to 246,360 walruses, but were not precise enough to accurately reflect trend. The Southern Beaufort Sea Population and Chukchi/Bering Seas populations of Polar bear are thought to be declining."	Text revised per comment.
24	Page 3-30	Section 3.2.2.6	ensure that Figure 3-12, Alaska Region Pinniped Strandings 2001-2004, includes strandings of Pacific walrus.	Stranding information listed in the Figure is only for NMFS pinniped species. Text has been revised on page 3-29, lines 22-26 to state that pinniped stranding information excludes walrus.

Commenter Number	Page/Line	Section	Comment	NMFS Response
11	Page 4-8	Section 4.2.1.2	Direct cardiac injection of euthanasia solution on sedated animals has proven to be effective and relatively safe for the responding team.	Acknowledged
11	Page 4-23, lines 8-12	Section 4.2.4.3	Although the DEIS specifies (pg 4-23, lines 8-12) that release criteria would include a "medical assessment with a a hands-on physical examination and a review of the animal's complete history, diagnostic test results, and medical and husbandry records," these precautions can only minimize the risk, not eliminate it. Testing is not possible for new diseases as tests are not developed until the disease is known. Many tests used for marine mammals are developed for domestic animal use and the effectiveness for marine mammals is not known. False negatives from these tests are common.	NMFS acknowledges that there will still be a risk from releasing animals. However, the release criteria will minimize this risk. The document does state that the criteria will not eliminate the risks to releasing rehabilitated animals.
12	Page 4-24	Section 4.2.5.1		NMFS agrees that disentanglement activities are not the solution to reduce large whale entanglements. However, measures to reduce entanglements do not fall under the activities of the MMHSRP.
11	Page 4-25	Section 4.2.5.2	I would like to commend the statement regarding potential injury to entangled animals may be intentional by responders. I believe strongly that we need to be developing more invasive techniques for working with life threatening entanglements. A small injury to the animal, say a quick tissue cut, should not stop teams from going in and actually cutting heavily entangled animals. The faster gear can be cut loose, the better the potential outcome for the animal.	NMFS concurs with this statement.

Commenter Number	Page/Line	Section	Comment	NMFS Response
10	Page 4-47	Section 4.4.4.3	In considering the effects of the release of rehabilitated marine mammals on cultural resources (Section 4.4.4.3, pg 4-47) we believe you need to consider the ability to obtain marine mammals for food, boat covers, rope, clothing, artwork, and cultural objects could be severely affected by the release of a rehabilitated marine mammal that carries an undetected disease or parasite that infects wild populations.	NMFS believes that this scenario would be highly unlikely to occur given the current mitigation measures (the Release Criteria) and it would be an indirect impact of releasing the animal.
12	Page 4-60	Section 4.6.3.3	Furthermore, while we acknowledge that, as stated in 4.6.3.3, the cost to facilities resulting from upgrades necessary to meet new standards may be significant, we do not support the proposition that these additional funds can be raised by allowing these facilities to charge visitors to view animals in rehabilitation.	Nowhere in the draft PEIS does NMFS suggest that funds for upgrades could be achieved by allowing, and charging for, public viewing of animals in rehabilitation. The document specifially states that currently Prescott Grant funds are the main means to address the costs of upgrading rehabilitation facilities (Section 5.6.3). The document does mention the potential for public viewing as a future activity in Section 6.1. However, an additional assessment of environmental impacts would occur before a decision would be made to continue with this activity.
10	Page 4-61	Section 4.6.4.3	In considering socioeconomics (Section 4.6.4.3, pg 4-61) we believe you need to consider the cost to families in coastal Alaska if they cannot obtain food from the marine mammal resources and must purchase it in local stores. Food costs are extremely high in remote villages due to fuel costs for air transportation.	NMFS believes that this scenario would be highly unlikely to occur given the current mitigation measures (the Release Criteria) and it would be an indirect impact of releasing the animal.
9	Page 5-2	Section 5.2.1	NMFS should provide general guidance on situations or types of animals who are clearly not good candidates for release and should be considered for euthanasia and/or when animals might be released from the beach rather than euthanizing them. This sort of guidance has been lacking and has led to situations in which animals that were clearly poor candidates for release were taken into rehabilitation facilities, necessitating the expenditure of resources for their ultimately unsuccessful care or to find placement for non-releasable animals.	NMFS agrees that there is a need for better decisionmaking regarding rehabilitation candidates. NMFS is planning to hold a workshop to develop guidelines for making decisions during response activities (see Section 6).

Commenter Number	Page/Line	Section	Comment	NMFS Response
9	Page 5-2	Section 5.2.1		Any mitigation for tagging would be issued by the NMFS Permits, Conservation and Education Division as part of the new ESA/MMPA permit.
9	Page 5-11 to 5-12	Section 5.2.6.2	Further, there should be a stipulation that if any death occurs during capture or tagging of animals, research should be halted pending review by experts as to the reason for the mortality and to recommend means of avoiding additional mortality.	Any mitigation for capture and tagging, including halting research activities, would be issued by the NMFS Permits, Conservation and Education Division as part of the new ESA/MMPA permit.
9	Page 6-1	Section 6.1.1	Section 6.1.1 and Table 6.1 discuss the possibility of amending regulations under the MMPA to allow public viewing of animals being rehabilitated. Although we understand the utility of raising this possibility in the DEIS, we would strongly oppose such a measure if it is raised in the future.	
15	Page 6-3	Section 6.1.1	Contrary to the statement in the DPEIS, the cited regulation (50 CFR 216.27(c)(5)) does not establish a complete prohibition on the public display of marine mammals undergoing rehabilitation. Rather, such displays are not allowed unless the Regional Director or the Director of the Office of Protected Resources has specifically authorized them and unless they are conducted in a manner consistent with the requirements applicable to public display. This being the case, regulatory changes are not needed.	

Commenter Number	Page/Line	Section	Comment	NMFS Response
15	Page 6-3	Section 6.1.1	Elaborate on the Service's plans for developing draft guidelines to govern when public display of marine mammals undergoing rehabilitation will be authorized, including opportunities for the Commission, the affected facilities, and the public to review the draft guidelines before their adoption.	the Animal Welfare Act are met. The guidelines would be designed to protect animal health and to ensure that the
15	Page 6-3	Section 6.1.1	The Marine Mammal Commission therefore urges the National Marine Fisheries Service to work closely with the Animal and Plant Health Inspection Service in developing the guidelines for public viewing to ensure that the requirements of the two statutes are met and that the potential for successful rehabilitation is not compromised.	Text revised as follows: "NMFS would work with APHIS to develop public viewing guidelines that ensure the requirements of the MMPA and the Animal Welfare Act are met. The guidelines would be designed to protect animal health and to ensure that the potential for a successful rehabilitation would not be compromised."
Miscellaneous	Comments			
26	Response, Rehabilitation, and Release		We support close coordination between HQ and the regions when evaluating SAs, rehab centers, and releases. There should be cross regional consistency whenever possible.	Acknowledged
15	Response, Rehabilitation, and Release		Discuss alternatives for addressing overcrowding at rehabilitation facilities, issues associated with the placement of non-releasable marine mammals in public display facilities, and criteria for making on-site evaluations of the likelihood that a stranded marine mammal can be successfully rehabilitated and released.	Rehabilitation facilities must submit the maximum holding capacity for their facility, based upon the minimum space requirements listed in the Rehabilitation Facility Standards. If facilities are being overcrowded, animals may be tranferred to other facilities within their region. Overcrowding of pinnipeds at facilities has been reduced by watching animals to determine if they are truly stranded before picking them up. The MMHSRP is working with the Permits, Conservation and Education Division to streamline and improve the placement of non-releasable marine mammals. Section 6 describes NMFS' plan to hold a workshop to discuss and outline the process to decide if an animal is a good rehabilitation

Commenter Number	Page/Line	Section	Comment	NMFS Response
15	Euthanasia		Clear and specific standards also are needed for determining when euthanasia of a stranded animal is appropriate.	The attending veterinarian is ultimately responsible for determining when euthanasia of a stranded animal is appropriate and the most appropriate method to use.
26	109h		We suggest that 109h holders be held to similar criteria as SA holders are.	Acknowledged
25	Level A form		Here I request the National Marine Fisheries Service incorporates more anatomical data on its Level A data form. Towards that end, I have offered a couple of solutions that meet the needs of both the soft tissues collectors and the comparative anatomists. (See copy of form).	This data is Level B or C data, not Level A. NMFS may develop a standard form to include this data and/or may allow it to be entered into the marine mammal stranding database.
12	Human Interaction		We also believe that while all species should be checked for signs of human interaction, it is particularly critical that strategic and/or depleted stocks be thoroughly examined for signs of human interaction (e.g. necropsy rather than external examination only).	Information on human interaction documentation was added to the final PEIS in Section 2.1.1.1. The human interaction handbook and data sheet developed by the Cape Cod Stranding Network and the Virginia Aquarium was also added as Appendix M. Necropsies may not be conducted on animals when/where it is not logistically feasible, however, every effort is made to recover photographs and samples from these carcasses. Animals are examined for signs of human interactions, regardless of the status of their stock.
9	Human Interaction		The DEIS does not discuss in detail what investigation should be undertaken to determine whether human interaction has occurred nor how best to document it in dead animalsSome specificity might be provided with regard to standards for accurate determination and documentation of human interaction.	Information on human interaction documentation was added to the final PEIS in Section 2.1.1.1. Information was also added to Section 6.1.1 regarding a human interaction handbook and data sheet that will be implemented.
9	Funding		Finally, we are concerned with unfunded mandates. The NMFS must assure that it requests adequate funding to ensure that the standards of stranding response and rehabilitation are uniform and sufficient to the important task laid out in portions of the DEIS.	The Office of Management and Budget submits budget requests to Congress for all parts of the Administration, including NMFS.

Commenter Number	Page/Line	Section	Comment	NMFS Response
15	Unusual Mortality Events		Revise the DPEIS to provide an update on the status of final reports of unusual mortality events, explore ways to promote completion and circulation of final reports more promptly, and identify actions that the Service can take to improve the synthesis and use of data from unusual mortality events.	Additional information on UMEs has been added to the final PEIS (including numbers of animals and the cause, if determined). However, the final PEIS is not the appropriate place to discuss the circulation of final reports or how to improve the synthesis and use of data from UMEs. This is an administrative task that can be accomplished outside of the NEPA process.
Comments on A	Appendices			
17	Appendix C	Entire document	I am very supportive of the development and implementation of the "Policies and Best Practices Manual" as describedSuch a package of standardized policies and practices will help to elevate the quality of efforts of the entire network, will increase the value of the information resulting from these activities, and will improve the return on investment [of] the Prescott Grants Program, for example.	
7	Appendix C- Disentanglement		PCCS encourages that two certified national training centers, one on the Atlantic coast and one on the Pacific coast, be established to accomplish the goal of implementing the national standards and guidelines. Having clearly designated certified training centers will greatly facilitate implementation of standardized training so that the full benefits to human safety of Alternative E3 can be realized. Training would not occur exclusively at these training centers; rather those conducting disentanglement training would come from the certified training centers. This model has proven to be very effective on the Atlantic coast where PCCS has hosted trainees in an apprenticeship program and also sent staff to train Network members at various locations.	NMFS is looking for ways to expand disentanglement training.

Commenter Number	Page/Line	Section	Comment	NMFS Response
7	Appendix C- Disentanglement		The training video referred to in Level 1 and 2 criteria was created by PCCS specifically for distribution to U.S. Coast Guard stations to present Level 1 information to Coast Guard personnel. While much of the information is still relevant and accurate, the video is somewhat dated. Viewing this video is not a substitute for on-water experience or training and should be deleted as an "or" criteria listed for Level 2 certification.	NMFS agrees that the video is not a suitable substitute for on-water training. This video is just one component of the training tools and is one appropriate method for qualifying Level 1 and 2 responders. As budget allows, NMFS will work on updating the video.
			Definition of criteria for certification should be improved. Requiring completion of Level 1, Level 2, and Level 3 classroom or on-water training without some indication of the objectives of the training is vague. It should also be recognized that some people have extensive skills and experience that is applicable. We suggest the following objectives be incorporated to help clarify the criteria:	NMFS appreciates these comments and will consider incorporating the suggested changes into the criteria.
7	Appendix C- Disentanglement		Level 1- Level 1 classroom training covers definition of entanglement with examples, information on species usually involved, need for standby, documentation, overview of basic assessment and disentanglement objectives and techniques.	
			Level 2- Documented whale experience or at-sea training, including species and individual ID, visual tracking (standing-by), disentanglement operation protocols, basic understanding of equipment (including telemetry, and disentanglement strategy.	
			Level 3- Demonstrated understanding of Network protocols and authorizations. Demonstrated understanding of, and ability to use, specialized tools including telemetry equipment. Demonstrated understanding of disentanglement strategies, planning, and techniques.	

Commenter Number	Page/Line	Section	Comment	NMFS Response
7	Appendix C- Disentanglement		There are inconsistencies between the responsibilities and certification criteria for some of the Levels. For example, Level 2 personnel are tasked to "provide a thorough assessment of the nature of the entanglement and the species, condition and behavior of the whale," but specific knowledge of species ID and behavior is not required until Level 3 certification. The Level 2 criteria suggested above should help rectify this discrepancy.	NMFS appreciates these comments and will consider incorporating the suggested changes into the criteria.
7	Appendix C- Disentanglement		Level 3 responders may be authorized to disentangle whales under supervision. We suggest striking the words "a minor entanglement with potential to adversely affect" in the last bullet point under responsibilities for Level 3 responders. The bullet point would then read: May be asked (depending on experience) to disentangle any whale other than right whales under the supervision/authorization of Level 4 or 5 network members. Authorization and supervision may be given over the phone or radio depending on the circumstances and level of experience.	NMFS appreciates these comments and will consider the recommendation.
24	Appendix E, page E-29	Table E-17	the northern sea otter is identified as "threatened" under the U.S. Endangered Species Act (ESA). However, the northern sea otter stock that occurs in this area, i.e., Washington State, is not listed as endangered or threatened under the ESA.	Text revised per comment.
24	Appendix E, page E-30	Table E-18	the distribution for the Pacific walrus should read: "Found in shallow water areas, close to ice or land; geographic range is mainly in the Bering Sea and Chukchi Sea ice pack."	Text revised per comment.
24	Appendix E, page E-31	Table E-18	the northern sea otter is identified as "threatened" under the ESA. Although this is correct for the southwest Alaska distinct population segment, neither the southcentral nor the southeast DPS is listed under the ESA.	Text revised per comment.
24	Appendix E, page E-31	Table E-18	we recommend including the Polar bear (<i>Ursus maritimus</i>) as a year round resident of the Arctic Circle.	Text revised per comment.
7, 8, 25	Appendix 1 -		No need to list names of Level 1 and 2 responders	Text revised per comment.

Commenter Number	Page/Line	Section	Comment	NMFS Response
14	Appendix H	Entire document	This appendix could use an up front description/summary of how this information should be used in the stranding context (versus the research context).	Appendix H is a description of the general research methodologies used by Co-Investigators under the ESA/MMPA permit. While it also includes emergency response activities for ESA-listed species, it does not cover basic methods used during stranding response.
14	Appendix H		At points, this document seems to refer only to one taxon or species in many places without specifying which and then does not discuss the other taxa/species. Bottom-line, it is not always clear what species is being included and if all other species are excluded.	Information throughtout the Appendix was clarified to specify if it refers to cetaceans and/or pinnipeds.
14	Appendix H, Page H-1	Section 1.1.2 and Section 1.1.3	Sections 1.1.2 and 1.1.3 are not typical activities for a stranding organization.	Appendix H is a description of the general research methodologies used by Co-Investigators under the ESA/MMPA permit. Activities listed in Sections 1.1.2 and 1.1.3 are used by these Co-Investigators and they have been used during stranding response.
14	Appendix H, Page H-2	Coation 1 1 1	The first sentence reads: Capture of marine mammals may be necessary during research activities to collect specimens, perform an examination, or attach tags or scientific instruments. This appendix should address stranding scenarios, not research, or there should be a pre-amble to discuss how it applies in stranding situations.	Appendix H is a description of the general research methodologies used by Co-Investigators under the ESA/MMPA permit. While it also includes emergency response activities for ESA-listed species, it does not cover basic methods used during stranding response.
14	Appendix H, Page H-4	Section 1.1.4	Chemical restraint should require veterinary input.	Text added in first paragraph to state: "These procedures would be performed or directly supervised by qualified personnel and, if possible, an experienced marine mammal veterinarian would be present to carry out or provide direct on-site supervision of all activities involving the use of anesthesia and sedatives."
14	Appendix H, Page H-5	Section 1.1.5	Sedation of large pinnipeds should require veterinary input.	Text added to state: Sedation of large pinnipeds would be performed or directly supervised by qualified personnel and, if possible, an experienced marine mammal veterinarian would be present to carry out or provide direct on-site supervision of all activities involving the use of sedatives."

Commenter Number	Page/Line	Section	Comment	NMFS Response
14	Appendix H, Page H-7	Section 1.1.6	Instruments should be attached to the coat of the animal, not to the skin.	Text revised to clarify that instruments will not be attached to the skin: "A fast drying epoxy adhesive is used to glue scientific instruments to the hair of pinnipeds."
14	Appendix H, Page H-8	Section 1.1.7	Restrictions concerning hot branding should be specifically addressed.	Text revised to state: "Hot branding of pinnipeds will not be conducted during the MMHSRP's permit activities."
22	Appendix H, Page H-8	Section 1.1.7	Therefore, we do not support any freeze branding or marking of any marine mammals in coastal Alaskan waters.	NMFS encourages the use of satellite tags (which are generally non-invasive and are attached externally using an adhesive) for post-release monitoring of animals. In Alaska, freeze branding has not been used to mark rehabilitated animals released by the Alaska Sea Life Center. Satellite tags and flipper tags are currently used by the Center for post-release monitoring. Current Co-Investigators listed under the MMHSRP ESA/MMPA permit do not engage in live-animal research.
14	Appendix H, Page H-10	Section 1.1.9	The second paragraph refers to dolphin biopsy sites. What about other cetaceans and pinnipeds?	Additional information was provided regarding biopsy sampling of cetaceans and pinnipeds.
14	Appendix H, Page H-10	Section 1.1.10	Some folks prefer 19G or even 20G, some prefer butterflies to straight needles. A 4cm needle is longer than needled for some sites/animals and may be too short in some cases. Recommend this be changed to read "of appropriate size."	Text revised to state: "Needle length and gauge for sampling is dependent on the size of the animal."
14	Appendix H, Page H-11	Section 1.1.10	Again, I would leave the precise needle size up to the discretion of the veterinarian. The extradural vessel is not a sampling site in otariids. Otariids and some phocids can be sampled from flipper web veins.	According to Geraci and Lounsbury (2005) the extradural vessel is a sampling site for otariids. Text revised to include flipper web veins as a sampling site for otariids and phocids.
14	Appendix H, Page H-12	Section 1.1.13	The second paragraph refers to extracting the #15 tooth of the lower jaw. What species is this for? Pre-molars are extracted in pinnipeds.	The tooth sampling methods described here refered only to small cetacean health assessment studies. Tooth sampling methods for pinnipeds were added.
14	Appendix H, Page H-13	Section 1.1.13	Catheterization is also possible in pinnipeds.	Text was revised to include catheterization in pinnipeds.

Commenter Number	Page/Line	Section	Comment	NMFS Response
14	Appendix H. Page H-13 Section 1.1.13 sent to a diagnostic laboratory for cul		The fourth paragraph's last sentence reads: The samples are sent to a diagnostic laboratory for culturing and species identification. Does species refer to the parasite species? Prey analysis?	For health assessment studies, feces samples are sent to diagnostic laboratories for parasite analysis.
14	Appendix H, Page H-14	Section 1.1.13	Please site the source of the thermal probes. There are other deep rectal probes available.	The thermal probes described here are only an example of probes that may be used during research activities.
14	Appendix H, Page H-14	Section 1.1.13	in the last paragraph of Section 1.1.13, change prevetoxin to	Text revised per comment.
14	Appendix H, Page H-14	Section 1.1.14	Veterinarian involvement should be required.	Text added in first paragraph to state: "These procedures would be performed or directly supervised by qualified personnel and, if possible, an experienced marine mammal veterinarian would be present to carry out or provide direct on-site supervision of all activities involving the use of anesthesia and sedatives."
22	Appendix H, Pages H-14 to H-15	Section 1.1.14	Another concern of the Bristol Bay Marine Mammal Council, the Qayassiq Walrus Commission, and Bristol Bay communities is researchers prescribing or injecting medication to marine mammals while in the field.	Animals in the wild may be sedated during response activities, but would not be injected with antibiotics. Animals in rehabilitation are taken off antibiotics so that they clear out of their system before the animals are released.
1	Appendix H	Section 1.1.15	mysticete cetaceans in the research measuring hearing that can be measured using evoked potential procedures. There has been a previous Marine Mammal Permit issued to Dr. Sam Ridgway allowing Auditory Evoked Potentials to be measured on mysticete whales, and to exclude this sort of research now cuts off a very important and necessary source of information on this group of animals. There is no apparent justification for excluding this group of animals and they should be included in	Currently NMFS Permits, Conservation and Education Division does not have a policy regarding the use of AEP procedures on mysticetes. However, procedures will not be used on mysticetes until a successful methodology is developed. Text has been revised to state: "AEP procedures would not be conducted on mysticetes as there is no documentation on methodology that is likely to be successful in applying audiometric procedures on mysticetes. AEP experiments with animals of this size are inherently difficult for a number of reasons and mysticete anatomy presents additional challenges."

Commenter Number	Page/Line	Section	Comment	NMFS Response
1	Appendix H	Section 1.1.15	The first paragraph of 1.1.15 indicates that "sounds are presented through a jawphone attached to the lower jaw". That method of sound presentation is not the best method. While we are assured that bottlenosed dolphins hear well through their lower jaw, (Mohl et al 1999), many other species of odontocetes may not use this same pathway. One can be assured that sound is traveling through the best natural path, and that sound can be best measured in the free field, if it is presented in the water around the animal rather than through a jawphone. Sound presentation to all odontocetes in all Auditory Evoked Potential experiments for stranded animals should certainly not be limited to a "jawphone attached to the lower jaw". The lower jaw would also certainly not be the best place to present sounds to a mysticete.	Text has been revised to include this method of AEP procedures on odontocetes. No methods on mysticetes have been added, as no AEP procedures will be used on
1	Appendix H	Section 1.1.15	The next sentence indicates that"Recording, ground and reference suction cup electrodes are attached along the dorsal midline". That is also not necessary or required. Most animals held in water do not require a ground electrode. Only two electrodes are necessary. A suction cup electrode attached to the dorsal fin is certainly an excellent place to secure it with a suction cup. There is little myogenic electrical noise within the dorsal fin.	Text revised per comment.
1	Appendix H	Section 1.1.15	Many odontocetes that have been examined hear frequencies from 1 to 160 kHz. Some, like the harbour porpoise and the white beaked dolphin, hear as high as 180 kHz (Nachtigall et al, 2000). Some mysticetes, because of the frequency of their emitted signals, are thought to hear as low as 20 Hz. The written range of "Frequencies used for testing range from 5 to 120 kHz" written in section 1.1.15 severely, and unnecessarily, limits the hearing range tests of cetaceans.	Text revised per comment. Information on mysticetes was not added, as testing on mysticetes will not occur at this time under the ESA/MMPA permit.
1	Appendix H	Section 1.1.15	I do not believe that qualified scientists should be limited by the Auditory Evoked Potential guidelines currently presented in Section 1.1.15.	The guidelines presented in Section 1.1.15 are apply only to researchers listed as Co-Investigators under NMFS ESA/MMPA Permit No. 932-1489-09 (as amended).

Commenter Number	Page/Line	Section	Comment	NMFS Response
9	Appendix H, H-18	Section 2.1.3	The meaning of this is not entirely clear, but allowing the permit to be used to conduct auditory evoked potential studies on mysticetes should be considered a major amendment of the permit and require publication of the intent to amend the permit in the Federal Register with an opportunity for the public to comment on the methodology and magnitude of the research.	Conducting auditory evoked potential studies on mysticetes would be considered a major amendment to the permit. PR1 would publish the intended amendment in the Federal Register for a 30-day public comment period. Section 7 consultation may be required or reinitiated if activities would be conducted on endangered species.
9	Appendix H, H-18	Section 2.1.4	Section 2.1.4 states that the section on vaccination is not completed. The National Environmental Policy Act requires that reviewers be allowed to review and comment on all aspects prior to approval of any procedure.	Section 2.1.4 was complete when the draft PEIS was published. The "[Section not completed]" was left in by mistake. This section and all information regarding vaccination have been removed from the PEIS.
Ø	Appendix I		We do not see tables describing impacts of stranding response, other than the very general mention of Project I, which we assume to be emergency stranding response. All impact from possible activities are lumped together. We would expect to see greater detail for stranding response that included, for example, estimates of the number of animals taken by intentional lethal take (i.e., euthanasia) and numbers of animals projected to be taken into/transferred to permanent captive display.	The information in the take tables for emergency response is only for ESA listed species, as these actions are covered under the permit. Takes of non-ESA species are not covered under the permit (they are authorized under Stranding Agreements). These tables were part of the permit application submitted to the NMFS Permits Division (PR1). The tables have been revised according to input from PR1. This new information will be available when PR1 publishes a Notice of Receipt in the Federal Register, which initiates a 30-day public comment period.
9	Appendix I		With regard to the tables for the NMFS permit, we note in the table provided that 50 small cetacean animals would be subject to study with a requested mortality of up to 3 animals per year. This is 6% mortality for cetaceans, which seems high based on capture and study [release?]-related mortality observed in studies by Mote Marine Lab in Sarasota. Further 100 pinnipeds would be taken with a requested mortality of 3. This represents a mortality rate much higher than the rates projected for mortality under the Steller sea lion EIS and in other permits for study of pinnipeds. These mortality rates should be explained.	These tables were part of the permit application submitted to the NMFS Permits Division (PR1). The tables have been revised according to input from PR1. This new information will be available when PR1 publishes a Notice of Receipt in the Federal Register, which initiates a 30-day public comment period. Takes of 300 pinnipeds (annually) during health assessment studies were requested with a requested mortality of 3 animals per year. Takes of 200 small cetaceans were requested, with a requested mortality of 3 animals per year. These take numbers are for assessment studies conducted on any pinniped. small cetaceans species throughout the U.S.

Commenter Number	Page/Line	Section	Comment	NMFS Response
24	Appendix L, page 4		Ingranicae which includes harassing or disturbing these	This comment was passed on to the authors of the Marine Mammal Oil Spill Response Guidelines.

Commenter Number	Page/Line	Section	Comment	NMFS Response
14	Page 1		Having a stranding agreement number would make it easier to reference, or please specify how this agreement should be referenced.	The Stranding Agreement template has been revised to include a header on each page containing the information that should be used to reference the agreement: the region, the participant organizations name, and the period of effectiveness of the Agreement.
14	Page 1		Having an abbreviated (1page) version to present when transporting animals would be helpful.	The signature page of the template has been modified to include a list of those articles authorized. Along with the signature and effective dates listed on this page, it can be taken into the field as a one page summary of the Stranding Agreement.
20	Page 3	Article II	Article II section B lists the NMFS responsibilities. It would be helpful to the Stranding Agreement Participants to understand the experience level and qualifications of the NOAA employees in its region. Stranding Participants are all required to provide such information and it seems prudent the NOAA agree to do the same.	In the revised document, NMFS responsibilities are found in Article II section C. NMFS considers the experience required to implement the MMPA both when hiring and contracting employees, and when designating agents outside the agency.
14	Page 5	Article II, section B	Additional bullet for NMFS responsibility to read: 9. Coordinate regional activities to ensure appropriate division of responsibilities based on geography as well as institutional responsibilities.	Text has been inserted as responsibility number 11 in Article II section C.
14	Page 5	Article II, section C	What should an organization do if financial constraints require limiting its efforts? Financial difficulties can come up quite suddenly and may not permit the requested notification time for changing the agreement.	In the revised version, Participant responsibilities are found in Article II Section D. Stranding Agreement participants should contact their Regional Stranding Coordinator if they are unable to respond to strandings for any reason, including financial reasons. The Regional Stranding Coordinator will request assistance from other network participants when practicable and necessary (see NMFS responsibility Article II C. number 10). NMFS and the Participant can work together to determine whether changes in the stranding participant's situation is temporary, or merits a modification of the stranding agreement.

Commenter Number	Page/Line	Section	Comment	NMFS Response
14	Page 5		Is an organization still allowed to request payment for reasonable recovery costs for samples transferred to authorized persons or labs?	(Article II Section D, part 4 in revision). Yes. Stranding participants may be reimbursed for shipping and other costs by researchers or labs authorized to receive samples collected from stranded marine mammals (marine mammal parts may not be bought or sold). NMFS is considering changes to the regulations (for possible publication in 2008) that may clarify the language regarding reimbursement from recipients for services and transportation costs associated with transferring stranded animal samples or parts.
13	Page 5	Article II, section C, part 4	While the participant organization is responsible for most costs incurred during a stranding event, this responsibility is unfair and impractical in the case of an Unusual Mortality Event. Sampling protocols are extensive during a UME and shipping costs to diagnostic labs can be an encumbrance to an organization. NMFS must, not may, support costs associated with UMEs, particularly supplies and shipping and diagnostic costs. A pot of money should be set aside to provide monetary support for UMEs around the country. It is unlikely that a Prescott grant could cover additional costs associated with a UME.	(Article II Section D, part 4 in revision). When funds are available and authorized, NMFS will continue to support costs associated with specific analyses and additional requests associated with Unusual Mortality Events (in accordance with MMPA section 405-Unusual Mortality Event National Contingency Fund). Additionally, a portion of funds is reserved from the annual Prescott Program appropriation to make emergency assistance available for catastrophic stranding events throughout the year on an as-needed basis. Responders to such stranding events should immediately contact their Regional Office. Because both of these funding sources are dependant upon annual Congressional appropriations, they cannot be guaranteed.
20	Page 5	Article II, section C, part 4	Article II, section C, part 4 states that the stranding participant shall bear any and all expenses incurred with the taking, collection, or other activities pursuant to this agreement. NMFS may be able to support costs associated with specific analysis and additional requests as funds are available and authorized. This section should clarify that these activities do not include the towing of large whales. We also suggest that the language reflect the fact that activities will be based on the financial resources of the Stranding Participant. If the Stranding Participant does not have the resources available then the samples cannot be collected, shipped, or analyzed. Language used in the NMFS responsibility section such as "as resources are available" would be appropriate here.	On occasion, NMFS has financially assisted in the towing of large whale carcasses (particularly North Atlantic right whales). The language in Article II, C 4 (Article II, D.4. in revised version) has been modified to state that the Participant will manage the costs of the response, rather than bear the cost of the response. Costs that cannot be managed by the Participant should not be incurred. The data collection responsibility for level B and C data collection (Article III B. 2. b.) has been modified to include the "as resources are available" language.

Commenter Number	Page/Line	Section	Comment	NMFS Response
13	Page 8	Article III,	If NMFS is going to implement the ICS structure in certain circumstances and expect the responding stranding organization to follow that structure, then NMFS needs to provide ICS training to all participants.	Regional stranding coordinators will be able to provide guidance and information regarding ICS training opportunities to Participants that have not received specialized training. There are also numerous websites with online training for ICS (e.g., FEMA training website: http://training.fema.gov/IS/)
13	Page 9	Article III, section B, 2 a	The need for completed data such as Level A form is imperative, however, having a set schedule for when the data are due is a cause for concern. A set schedule suggests rigidity and does not allow for flexibility for organizations that have limited available personal or mitigating circumstances. It is a concern that organizations will be penalized if this inflexible schedule is not met.	Implementation of the MMHSRP requires timely receipt of Level A data. Title IV of the MMPA, for example, requires NMFS to coordinate effective response to Unusual Mortality Events (UMEs). UMEs occurring in multiple stranding response areas might not be detected rapidly without timely reporting, precluding an effective response. Most participants are able to provide reports within 30 days. Many have received Prescott funds to improve their data collection and reporting abilities. NMFS personnel have been working with stranding participants that periodically have trouble meeting data submission deadlines.
13	Page 9	Article III, section B, part 2 c	The ability to contact NMFS [Region] Regional Stranding Coordinator when there is a possible or confirmed human interactions, suspected unusual mortalities, extralimital or out of habitat situations, mass strandings, mass mortalities, large whale strandings, and any other involving endangered or threatened species of concern within 24 hours seems to be very time constraining. Many facilities within the region get several hundred stranded animals a year; it would be a huge additional time commitment to those facilities to report each of the scenarios listed above, particularly human interaction cases, within 24 hours. A larger time interval for this information should be taken into consideration as well as the importance of this information (does NMFS need to know about every human interaction case when that information will be submitted through the National Database via the Level A form?). This information will be entered in Level A data forms and other stranding/necropsy data sheets, so the need to also separately report this information seems to be double duty for the responder(s).	Many stranding network members already contact NMFS within 24 hours of these events, since they may precipitate enforcement action, require assistance from the stranding coordinator, or heightened vigilance in neighboring stranding response areas. Some regions provide a 24 hour hotline to facilitate rapid notice. Network members that are unable to provide notice within 24 hours when human interactions, unusual mortalities, potential military associated standings, out of habitat situations, mass strandings or large whale and listed species strandings occur should work with their Regional Stranding Coordinator to establish a mutually acceptable reporting program and periodically update the list of reporting expectations.

Commenter Number	Page/Line	Section	Comment	NMFS Response
13	Page 9	2 d	To require additional information, expedited reports (written and or verbal) of Level B and C data such as analytical results and necropsy reports within 24 hours is also another time restrictive issue. It is not feasible to ask organizations to turn over completed reports and analytical data within 24 hours of the stranding(s). The need to have this information within 24 hours of a stranding is a concern especially for smaller organizations that have limited staff and resources or for organizations that are inclined to have several animals strand simultaneously including mass strandings. It often takes weeks, if not months, to get analytical results, therefore a 24 hour frame is impractical.	Generally, the NMFS Regional Stranding Coordinator is requesting this information over telephone calls, and the need for information is discussed and coordinated with the stranding network participant. The phrase "as available" has been inserted to clarify that this is a request for information that is available within 24 hours.
14	Page 10	Article III, section B, part 2 e	In regards to bullet point (e.), forms or instructions should be provided by the NMFS office.	Network members who have not been trained in chain-of-custody procedures will be instructed by NMFS Regional Stranding Coordinators or NMFS Office of Law Enforcement personnel regarding procedures to follow and forms to complete at the time of the event.
13		section B, part	The retention or transfer of any parts of marine mammals is filled out under the "Specimen Disposition" section on the Level A data sheet. It is redundant to also have to report this information to the NMFS Regional Stranding Coordinator within 30 days of the stranding(s)	Currently, parts retained from stranded marine mammals are sometimes transferred well after a stranding event occurs. The regulations implementing the MMPA require notification of the Regional Administrator within 30 days of transfer of any parts. However, if the transfer occurs immediately and is noted on the Level A data report form submitted within 30 days of the stranding, no additional reporting is required. Proposed changes to the regulations are being considered (for possible publication in 2008) that may clarify the language regarding the transfer of stranded animal samples or parts.

Commenter Number	Page/Line	Section	Comment	NMFS Response
20			The language in the NOAA deliverables section is quite different from the language used in the Stranding Agreement Participant section. The NOAA deliverables section includes the phrase "as needed and as available," while in the Participant deliverables section the wording changes dramatically to the participant "shall bear all expenses." While it is appropriate to clarify the financial liability, we believe NOAA should cover the cost, if one exists, of all Level B or C data they request. Alternatively, the language could be changed to closely match the NOAA section; for example: "as needed and as funds are available".	NMFS and Participant Responsibilities are found in Article II Section C and D in the revised version. To ensure that the purposes of the stranding network are clearly identified and the partnership required to implement Title IV and other provisions of the MMPA related to stranding network activities are adequately represented by the Stranding Agreement, the section on joint responsibilities (Article II Section D. in original) has been moved to Article II Section B, before the sections on NMFS and the network participant's responsibilities. Additionally, the language in the particpant responsibility section has been slightly modified to say Level B and C data should be collected "as resources are available" (Article III Section B.2.b), and provided upon request within 24 hours "if available" (Article III Section B.2.d). Many stranding agreement participants currently collect and provide this information to NMFS within 24 hours of unusual strandings, particularly strandings with severe signs of human interactions, military activity, or emergent diseases.
				Additionally, Prescott funds have been made available to enhance the data collection abilities of stranding organizations to further the purposes of the MMPA. However, this requirement is not intended to cause participants to incur costs that they would not incur in the normal course of their response.
14	Page 11, 13, 16	Article IV, section A, part 1 b	In regards to bullet point (b.), it is recommended that AVID chips and satellite tags be added to this list.	AVID chips and satellite tags were not added to the list. As discussed in the NMFS Policies and Best Practices: Standards for Release, the NMFS Regional Administrator must receive advance notification of and approve the application of alternative marking techniques.

Comments on the Stranding Agreement Template

Commenter Number	Page/Line	Section	Comment	NMFS Response
9	Page 16	Article V, section A, part	Transferring an animal for "permanent disposition at an authorized facility" does not meet the purpose of this paragraph, which was stated to relate to "rehabiliation and release." Permanent display is not release as we understand the concept of release (and the term is not defined in the glossary) which implies release back to the wild. We are also concerned that this language in a section on the appropriate disposition of stranded animals may encourage animals to be taken from the beach for display rather than releasing them to the wild, particularly if they are from a specie sthat is novel or otherwise desirable to a captive display facility. Clause "c" should be omitted from the section dealing with "release" and the possibility of keeping stranded animals for permanent display should be considered elsewhere.	The title of this section has been revised to: "Live Animal Response: Rehabilitation and Final Disposition," replacing "Release" with "Final Disposition." NMFS regulations implementing the MMPA include a provision to require the use of a rehabilitated animal in lieu of animals taken from the wild for public display (50 CFR 216.27(b)(4)).
20	Page 18	Article V, section B, part	Article V, section B1, part f states that the stranding participants "shall prohibit the public display and training for the performance of stranded rehabilitating marine mammals as required by 50 CFR 216.27 (c) (5). This includes any aspect of a program involving interaction with the public." We feel that the sentence, "This includes any aspect of a program involving interaction with the public" should be clarified and the terms defined. As it stands this would eliminate many highly effective yet non-detrimental education programs currently in progress. It would significantly impact many facilities that have free visitation programs to their rehabilitation centers.	Proposed changes to the regulations are being considered (for possible publication in 2008) to clarify/define public viewing of animals undergoing rehabilitation.
14	Page 18	Article V, section B, part 1 f	In regards to bullet point (f.), we object to a blanket prohibition as public display is possible without impacting the rehabilitation of these animals. Language used in another document concerning distance viewing with no impact is preferred.	NMFS published an Advanced Notice of Proposed Rulemaking (January 31, 2008) to solicit comments on the need for modifications to the regulations regarding public viewing of animals in rehabilitation.

Comments on the Stranding Agreement Template

Commenter Number	Page/Line	Section	Comment	NMFS Response
14	Page 18	Article V,	In regards to bullet point (a.), professional Husbandry staff is in a better position to assess the behavioral readiness and should either also sign or coordinate with the release determination paperwork.	As stated in the NMFS Policies and Best Practices: Standards for Release, the release determination recommendation should include a signed statement from the attending veterinarian, in consultation with the Assessment Team, stating that the marine mammal is medically and behaviorally suitable for release in accordance with the release criteria (i.e., similar to a health certificate) and include a written release plan and timeline. NMFS may also require a concurrence signature from the "Authorized Representative" or Signatory of the Stranding Agreement. The Assessment Team can consist of other specialized veterinarians, lead animal care supervisor, and consulting biologist with knowledge of species behavior and life history.

Commenter Number	Page/Line	Section	Comment	NMFS Response
14		Entire document	Word choice sometimes implies requirements for "new" applicants only, but doesn't always specify. Please clarify differences between new and existing organizations throughout the document.	As stated in the NMFS Policies and Best Practices Evaluation Criteria for a Marine Mammal Stranding Agreement, the intent of this document is for both renewals and new applicants. Every Article is footnoted. To renew an existing Stranding Agreement, the applicant must demonstrate past compliance with the terms and responsibilities of their Stranding Agreement, including reporting requirements and deadlines." This point has been clarified in the document.
4		Entire document	However, providing the scope and volume of information required in the General Evaluation Criteria for Stranding Agreement renewal will take many weeks of dedicated efforta task that many organizations that rely on volunteer services, including ours, may be unable to achieve in the foreseeable future. We urge NMFS to develop a simpler process, particularly for Stranding Agreement renewals. One possibility would be to reduce the written component and rely more on NMFS inspection teams to conduct onsite evaluations.	NMFS intends to request a comprehensive package with these types of documents as part of the initial review for new applicants and once for exisiting stranding participants. At the time of reviews, organizations will only have to provide updates to the documents. Most exisiting organizations already have these types of documents that can easily be shared with NMFS.
20	Page 2-1	Section 2.1	This section states that a prospective SA must apprentice under a SA holder for a minimum of three years. We suggest that NOAA assign a number of rehabilitation cases to meet the minimum requirements rather then length of time.	Text revised to state "9. For prospective Participants, demonstrate experience working under the direct supervision of an existing Stranding Network Participant in good standing or NMFS for at least three years or equivalent case load."
14	Page 2-1	Section 2.1, number 2	Organizations will need time to develop the documentation described in 2.1.2. It would be best if the agency would provide examples or templates to work off of. Alternatively, could the organizational summary used for Prescott Grant applications suffice? Perhaps the requirements for both this document and the organizational summary fo rthe Prescott grant application be unified.	Much of the information requested for applications for the Prescott Grant Program can also be used to fulfill the document requests for a new or renewal of stranding agreement. However, there is more information that is required including specific protocols.
14	Page 2-1	Section 2.1, number 3	Bullet (a.) should read: Brief summary of the existing or proposed scope of the stranding program (e.g., all species of cetaceans, pinnipeds), and whether the request is for response to dead animals only, live and dead animals, and/or rehabilitation.	Text revised per comment.

Commenter Number	Page/Line	Section	Comment	NMFS Response
14	Page 2-1	Section 2.1, number 3	Bullet (b.) should read: Justification and description of the existing or proposed geographic area of coverage and why the area of response is appropriate for the organization (e.g., the amount of personnel/volunteers and resources available, relative to shoreline covered.	Text revised per comment.
14	Page 2-2	Section 2.1, number 5	supply of various sized needles" or even just misc. sampling supplies) they are interested in. Otherwise, organizations may	NMFS suggests referring to existing Iliterature resources for a list of equipment, such as Marine Mammals Ashore, the CRC Handbook of Marine Mammal Medicine, and the Woods Hole Oceanographic Institution's Necropsy Techniques for Biologists.
14	Page 2-3	Section 2.1, number 8	In regards to number 8, resumes are also required under 2.1.4b. Pick one place to cover this requirement.	Text for 2.1.4b. revised to state: "Brief summary of relevant training, experience, and qualifications for key stranding response personnel, including primary responders, veterinarians and volunteers as appropriate."
14	Page 2-3	Section 2.1, number 9	In regards to number 9, this should apply to new Stranding Agreements only.	This requirement is for new applicants only and this point has been clarified.
14	Page 2-3	Section 2.2	The first paragraph should read: NMFS will evaluate existing and prospective participants based on their demonstrated track record and their capabilities in the following areas as described in their request.	Text revised per comment.
14	Page 3-1	Section 3.1, number 1	In regards to number 1, what is the difference between representative and responder?	The following roles were clarified: The Authorized Representative is the individual with signatory authority for the stranding organization. This individual may be the signatory of the stranding agreement (e.g., Executive Director, President, CEO, etc.). The Primary Responder is who will be on-site or supervising when dead or live animals are being examined or handled and is responsible for the day to day operations (i.e., paid and unpaid staff).

Commenter Number	Page/Line	Section	Comment	NMFS Response
13	Page 3-1	Section 3.1	Is NMFS going to provide required equipment lists that outline what they feel is necessary to collect Level A data? It is a concern that facilities may be penalized for not meeting the required equipment list. Throughout the NER facilities and organizations differ in size, number of staff and geographic area as well as in the quantity and variety of species of animals that strand. As a result the equipment needed to respond to strandings in one area may differ from another.	NMFS suggests referring to existing literature resources for a list of equipment, such as Marine Mammals Ashore, the CRC Handbook of Marine Mammal Medicine, and the Woods Hole Oceanographic Institution's Necropsy Techniques for Biologists. Another use of the equipment list is for NMFS to obtain information on current equipment caches that could be utilized in a large emergency response.
20	Page 3-1	Section 3.2	Section 3.2 states that key personnel are required to have necropsy experience, but this seems unnecessary if level B and C data is only collected "if possible" as is stated in this section. If necropsies are not required, why is necropsy experience for staff?	NMFS believes that conducting necropsies on every carcass is important, but it may not always be possible. For example, when logisites prevent retrieval of a carcass. It is important that the key personnel know how to conduct some level of necrospy and sampling.
20	Page 4-1	Section 4.2, section f	Although it states that this qualification is "preferred but not required" it should be removed since mass strandings are limited to only a few geographical locations throughout the nation.	Mass strandings have been reported in every region of the coastal United States. Mass strandings could be two or more ceteaceans, excluding cow-calf pairs.
14	Page 4-2	Section 4.2, number 3	There paragraph should read: The prospective Participant should demonstrate knowledge of national, state, and local laws relating to live animal response.	Text revised per comment.
14	Page 5-1	Section 5.1, number 1	how would the agency determine max capacity? For example, a facility might have a pool that can hold several small animals (i.e. harbor seals) but only a couple large animals (i.e. Steller sea lions). Also, some organizations are limited more	Maximum capacity is determined prior to a stranding event and communicated to NMFS. As stated in the National Stranding Agreement Template, the Participant shall not exceed their maximum holding capacity for cetaceans and pinnipeds based on the minimum standard space requirements, the number of animals housed in each holding area, and the availability of qualified personnel as described in the NMFS Policies and Best Practices Standards for Rehabilitation Facilities. A written waiver from the NMFS Regional Administrator is required prior to the Participant exceeding the maximum holding capacity. Other considerations for determining maximum holding capacity include on-site veterinary care, adequate volunteer support, experienced staff, adequate food and medical supplies, medical test capabilities, adequate isolation capability, adequate water quality, limited public access, and the ability to maintain current, accurate and thorough records.

Commenter Number	Page/Line	Section	Comment	NMFS Response
14	Page 5-1	Section 5.1, number 1	Bullet (b.), Sub-bullet (ii.). The sentence should read: Human health and safety throughout the rehabilitation facility.	Text revised per comment.
20	Page 5-3	Section 5.2, section 1 c	"Experience in a supervisory role" should be defined. Does this mean supervising volunteers and interns during husbandry care or supervising the rehabilitation case?	The Animal Care Supervisor is responsible for overseeing prescribed treatments, maintaining hospital equipment, and controlling drug supplies. The person should be adequately trained to deal with emergencies until the veterinarian arrives, be able to direct the restraint of the animals, be responsible for administration of post-surgical care, and be skilled in maintaining appropriate medical records. It is important that the animal care supervisor should communicate frequently and directly with the attending veterinarian to ensure that there is a timely transfer of accurate information about medical issues. Ideally, this individual should be a licensed veterinary technician or an animal health technician who reports to, or is responsible to, the attending veterinarian.
14	Page 6-1	Section 6	What is the policy for when the agency is proposing a designee for an existing organization?	As stated in the National Stranding Agreement Template, a Stranding Agreement Holder (Participant) can designate an organization or institution to act on behalf of the Participant. It is up to the Participant to agree to this arrangement. The initial request can come from the Participant or NMFS, but the agreement must be mutual.

Commenter Number	Page/Line	Section	Comment	NMFS Response
15	N/A	N/A	Specify actions that the Service plans to take to ensure that rehabiliation facilities are in compliance with the Interim Standards for Rehabilitation Facilities.	NMFS will send a qualified individual to each institution to document existing facilities, and to advise each facility of their areas of weakness. Once the Standards have been approved, inspections will be carried out on a rotating 1-3 year interval to ensure complliance.
21	N/A	Entire document	I feel that the guidelines outlined in this document are acceptable as long as they remain guidelines and do not become regulations. The major issues I have are the discrepancies between the minimum and recommended standards. I do not understand how they relate and how they would be weighted if they became regulations. I feel most facilities will aspire to meet the minimum standards and improve their facilities. However, if the recommended guidelines become regulations this would require an additional upgrade coupled with an increase the cost of conducting rehabilitation. These upgrades would require and additional source of funding not able to be covered under the current John H. Prescott Rescue Assistance Grant Program. Currently the only way to fund moderate upgrades is through this grant program. Unfortunately if these funds are diverted from general operational support our programs will not be able to meet our obligations operationally. As the cap for funding is \$100,000 (and we currently do not have enough funding to support the existing program proposals) when the best of the program is the program of the p	Minimal Standards will be enforced. Recommended Standards will not be enforced nor are they intended to become regulations, but will help to establish desired guidelines to try to achieve using Prescott Grant money or other forms of funding. Recommended Standards may be used as a means of obtaining funding.

Commenter Number	Page/Line	Section	Comment	NMFS Response
9	N/A	Entire document	It would seem important to consider providing regulations with additional minimal facility standards, personnel qualifications, staffing patterns, and other aspects of facility-based rehabilitation to assure that animals are properly cared for and that the care is uniform nationally and not variable depending on where the animal has the misfortune to strand. Regulations also faciliate enforcement of standards of care.	Acknowledged
21	N/A	Entire document	Another general comment is that all references to tank diameters and dimensions should be based on actual animal size being rehabilitated in that tank and not the average adult length.	· ·
21	N/A	Entire document	These changes assume that animals will not be in the facilities during construction and operations will be conducted offsite. Another problem associated with these upgrades is related to the continuous operations of the rescue program. If facility upgrades cannot be timed to coincide with a decrease in the number of animals, alternate housing would need to be secured. It would be helpful to have NMFS facilitate a coordinated plan, based on their need assessment throughout each region, to upgrade facilities so as not to create a response void.	Facilities should have approximately 3 years to bring their facility into compliance. Very few facilities operate at full capacity year-around. The improvements should be made
20	Page 1-2	Section 1.1	In the paragraph on unweaned neonate cetaceans, if the rehabilitation facility is considering permanent care, they should also provide an updated staffing plan to NOAA since an unweaned cetacean would likely require 24-hour care for weeks or months.	Any rehabilitation facility considering rehabilitating unweaned cetaceans must submit a plan of disposition and additional care information to NMFS approval BEFORE such an animal requires rehabilitation. Text revised per comment. See response to comment below.

Commenter Number	Page/Line	Section	Comment	NMFS Response
21	Page 1-2	Section 1.1	The statement "prior to receiving an unweaned cetacean calf for rehabilitation, facility personnel must submit a plan to the NMFS regional coordinator which will include options and timeline for decisions regarding disposition" should be clarified whether that means receiving from another facility or picking it up from the beach, as most assessment would be done upon arrival at the facility. It should be modified to "shortly after receiving an unweaned cetacean calf for rehabilitation, facility personnel must submit a plan to the NMFS regional coordinator which will include options and a timeline for decisions regarding disposition."	Text clarified per comment. A rehabilitation facility needs to thoughtfully consider these types of cases when developing overall facility goals and objectives. If the facility aims to rehabilitate neonatal and/or unweaned calves, then they need to discuss and seek concurrence with NMFS options for final disposition since most of these cases will be nonreleasable. These issues need to be researched, outlined and NMFS approved prior to admitting any cases.
21	Page 1-3	Section 1.1.1	The statement "pools shall have a minimum horizontal dimension of 9.75 meters (32 feet) or two times the average adult length of the largest species in the pool, whichever is greater" should be changed to "pools shall have a minimum horizontal dimension of 9.14 meters (30 feet) or two times the actual length of the largest species in the pool, whichever is greater"	Text revised per comment.
15	Page 1-4 and 2-4	Section 1.1.3 and 2.1.3	Pages 1-4 and 2-4 state that shade structures or shelters must be provided when local climatic conditions could otherwise compromise the health of the animal. This standard is subjective and allows for broad interpretation. The Service should better define the conditions under which shade must be provided to animals that are undergoing rehabilitation, recognizing that, if such animals are unable to thermoregulate or swim and dive normally, protection from the sun is essential.	Text clarified per comment: "Shade structures or shelters must be provided to animals when local climatic conditions could compromise the health of the animal noting that some cetaceans undergoing rehabilitation may be unable to swim, dive, or thermoregulate, thus requiring either shelter from the elements or shade."
21	Page 1-5	Section 1.1.4	The statement "control air temperature above the pool between 50 – 80°F when appropriate to facilitate recovery" should refer to the environmental parameters encountered by the species undergoing rehabilitation.	It is beyond the scope of the document to mention each and every species. The phrase "when appropriate" should allow appropriate interpretation.
21	Page 1-12	Section 1.3.2	The statement "maintain records for tests with time, level and results – reviewed and signed monthly by the attending veterinarian" should add "or a husbandry care specialist"	Text clarified per comment: "Maintain records for tests with time, level and results – reviewed and signed monthly by the attending veterinarian or the animal care supervisor."

Commenter Number	Page/Line	Section	Comment	NMFS Response
20	Page 1-20	Section 1.6.1	Bullet three states, "Diets reviewed by a nutritionist and the attending veterinarian." This request seems excessive. Most facilities do not have a nutritionist on staff, even the large facilities like the New England Aquarium. It should be enough that the attending veterinarian and the biologists evaluate and calculate the diets. Requiring that a nutritionist review all the diets may prove to be prohibitively costly for the majority of the rehabilitation centers when the husbandry and veterinary staff can manage this.	Text clarified per comment: "Diets reviewed by a nutritionist, attending veterinarian, or the animal care supervisor."
21	Page 1-20	Section 1.6.1	The statement "diets reviewed by a nutritionist and the attending veterinarian" should be altered to "diets reviewed by a nutritionist, attending veterinarian or animal care specialist"	Text clarified per comment: "Diets reviewed by a nutritionist, attending veterinarian, or the animal care supervisor."
20	Page 1-22	Section 1.6.6	Feed Records, Minimum Standard bullet three states that a girth measurement must be obtained weekly on cetacean rehabilitation candidates. While this may be okay in the beginning stages of rehabilitation, weekly captures in later stages are excessive. Every other week would be more appropriate with cetaceans in the later stages of rehabilitation.	Bullet 4 text revised to state: "Obtain body weight or girth measurements at least weekly from debilitated easily-handled animals. Girth measurements are taken at the level of the axilla and the anterior insertion of the dorsal fin. Girth measurements are generally less stressful to obtain than weighing the animal." Bullet 5 text revised to state: "Girth measurements or body weight should be obtained as often as practical in the later stages of rehabilitation without causing undue stress to the animal."
20	Page 1-23	Section 1.7.1	Veterinary Experience states that veterinarians be available to assess animals during mass stranding events. This should be clarified. In many smaller events veterinarians are often not on site but consulting via phone. We acknowledge that in some regions Participants often act on their own accord with limited or in the absence of veterinary oversight. Wording needs to provide direct guidance for these groups but should also not cripple more responsible mass stranding responders who work consistently under the direction of veterinarians.	available to assess animals during a mass stranding directly or indirectly through trained and qualified primary responders.

Commenter Number	Page/Line	Section	Comment	NMFS Response
20	Page 1-24	Section 1.7.1	Under Recommended for that section is states the vet be a full time employee or contracted veterinarian of record at facilities managing ten or more cetacean cases per year. This does not clarify if that included live and dead animals or just live? If the latter then this requirement could prove prohibitive for smaller facilities with traditionally low cetacean numbers.	Recommended and not required. Lext revised to state: "Be
20	Page 1-24	Section 1.7.2	Minimum Standards. This section taxes the veterinarians with a lot of paperwork that seems excessive, particularly bullet two, which requires a review of Standard Operating Procedures every six months. One time per year is sufficient. Smaller facilities or those not associated with a larger park or Zoo have contracted veterinarians who have another full time job in private practice. While we strongly support veterinary oversight we also think the demands on the veterinarian's time should be reasonable and focused on animal health and direct animal care. Non-veterinarians can perform some of the tasks listed here.	Bullet 2 text revised to state: "Standard operating procedures should be reviewed and initialed by the attending veterinarian or the animal care supervisor annually and/or whenever the document is changed or updated. This document may be reviewed by NMFS as part of the NMFS Stranding Agreement or as part of inspections."
20	Page 1-28	Section 1.9.1	Bullet 13 states that medical records should be available for NMFS review upon request. It should be clarified that this statement does not mean that NMFS is able to retain copies of the medical files or diagnostic results, because these are level B and C data and are owned by the Participant. This should be modeled after the AFIS [APHIS] regulations where regular inspections and reviews take place but AFIS [APHIS] does not retain copies. An agent visits the facility and reviews the documents in house. Bullet 14 states that medical records must be kept on site for a minimum of 15 years. It should be clarified if this means hard copies or computer copies. Computer copies can be kept more easily, whereas hard copy storage may be problematic. If this refers to hard copies then ten years on site or fifteen years at a secured storage area should be sufficient. (This is restated in the Pinniped section).	

Commenter Number	Page/Line	Section	Comment	NMFS Response
20	Page 1-31	Section 1.14	Training and Deconditioning Behaviors states the staff veterinarian should evaluate the benefits of training. We recommend that a person with at least three years of operant conditioning with cetaceans be consulted regarding the training plan and the plan for deconditioning. Phone consult would be sufficient before, during and prior to the deconditioning. Many marine mammal trainers will provide support free of charge.	Text clarified per comment: "In some cases, extensive contact with humans, including training, may benefit resolution of the medical case by providing mental stimulation and behavioral enrichment, and may facilitate medical procedures. The relative costs and benefits of training should be evaluated by the attending veterinarian and animal care supervisor and the likelihood of contact with humans following release should be considered. Seeking advice from a qualified cetacean behaviorist (with at least 3 years of experience) may be beneficial."
23	N/A	Section 2	Throughout this document, suggest that "at the discretion of the attending veterinarian" be applied to many if not all of the minimum standards. Many situations arise during medical treatment and rehabilitation of stranded marine mammals where it might actually be detrimental to their recovery to follow the standards. For example, activity and access to water may need to be severely limited for animals with fractures.	This is why most standards allow for deviation of the standard at the discretion of the attending veterinarian.
14	Page 2-1	Section 2.1	Paragraph 4. The last sentence reads: Pinnipeds with evidence of infectious disease must be quarantined (See Section 2.4 Quarantine). Does this mean that Pinnipeds with infectious diseases should be quarantined from other rehabilitating animals? How many isolation areas are expected?	Pinnipeds with evidence of infectious disease should be held in separate areas from other rehabilitating pinnipeds to prevent transmission of disease. Facilities should be prepared to isolate incoming animals with evidence of disease away from other animals utilizing methods to control aersol and water-bourne exposure. Text revised to state: "Pinnipeds with evidence of infectious disease must be held in separate areas from other rehabilitating animals to prevent transmission of disease. There should be sufficient isolation areas to accommodate incoming animals with evidence of disease utilizing methods to control aerosol and water-bourne exposure to other on-site animals (see Section 2.4 Quarantine)."

Commenter Number	Page/Line	Section	Comment	NMFS Response
23	Page 2-1	Section 2.1	Due to variations amongst the most commonly rehabilitated species, their growth rates, and varying sizes at different life stages and age classes, standards for space requirements should be based on the individual animal housed at any given time, and not generalized on measurements of adults of the same species.	We recommend that such information be included in the facility SOPs using this document as guidance.
18	Page 2-2	Section 2.1.1	In Section 2.1.1 the recommended standard for pools is for them to meet USDA, APHIS regulations. These standards are based on the adult length of the largest species housed in that pool and were developed for permanent display facilities. These standards would not be very practical for rehabilitation facilities like our who handle primarily pups and juveniles of various species that can grow to be quite large and rarely, if ever, strand in our area of response as adults. Also, it is not very clear whether these strandards would apply to all pool used for rehabilitation or only those used for holding animals in the final stage of care prior to their release.	
21	Page 2-2	Section 2.1.1	The statement "facilities where numerous pinnipeds are rehabilitated consistently each year should be equipped with at last one pool and haul-out area that meets APHIS standards for at least one adult of that species where one or more per year strands as adults" should be altered to "facilities where numerous pinnipeds are rehabilitated consistently each year should be equipped with at last one pool and haul-out area that meets APHIS standards for at least one adult of the species when the average of occurrence increases to one or more per year.	Recommended Text revised per comment: " If adult pinnipeds are commonly rehabilitated, facilities should be designed to accommodate the average number of adult-sized animals that strand each year, and have at least one pool and haul-out area that meet USDA APHIS AWA standards."

Commenter Number	Page/Line	Section	Comment	NMFS Response
23	not sure (p2-12?)		Suggest that the temperature range of 60-80F is too narrow and unrealistic. The range should be the same as pinniped species are exposed to in the wild, with protection from extremes of heat and cold.	Text clarified per comment: "Method to raise or lower air temperature, as appropriate to maintain proper body temperature should be available. Access to full shade, constant water sprays and fans may be used for animals that have no access to pools during times when the ambient temperature exceeds 85°F (29.4°C). Likewise radiant heating devices or waterproof heating pads may be utilized when ambient temperatures fall below the comfort level of the animal, which will be determined by the species, age, medical condition, and body condition of the animal. Animals should be able to move away from point source heaters. If animals are too debilitated to move, temperature of heaters can not exceed the safe range of 60-80oF at skin surface or animals must be monitored every 2 hours."
23	Page 2-2 to 2-3	Sections 2.1.1 and 2.1.2	As stated in 9CFR3.110 (revised January 1, 2005), Sec 3.110(b): "Holding facilities used only for medical treatment and medical training need not meet the minimum space requirements as outlined in Sec 3.104. Holding of a marine mammal in a medical treatment or medical training enclosure that does not meet minimum space requirements for periods longer than 2 weeks must be noted in the animal's medical record and the attending veterinarian must provide justification in the animal's medical record. If holding in such enclosures for medical treatment and/or medical training is to last longer than 2 weeks, such extension must be justified in writing by the attending veterinarian on a weekly basis." Since the USDA-APHIS standards make a specific exception for medical treatment, and since rehabilitation facilities are by definition providing medical treatment, there should be no requirement for rehabilitation facilities to meet the same USDA-APHIS standards for marine mammal housing for long-term/display facilities. The exception for medical treatment should remain.	

Commenter Number	Page/Line	Section	Comment	NMFS Response
23	Page 2-2 to 2-3	Sections 2.1.1 and 2.1.2	To reduce paperwork, particularly in high-volume rehabilitation centers, we suggest that an exception be made to the required weekly written justification for holding animals under medical treatment. Holding in appropriate facilities for medical care should be permitted until the rehabilitated animals are deemed healthy for release by the attending veterinarian.	NMFS does not require weekly justifications. Regulations that implement the MMPA for NMFS species (50 CFR Sec. 216.27(a)(1)) require that a marine mammal held for rehabilitation be released within six months unless "the attending veterinarian determines that: (i) The marine mammal might adversely affect marine mammals in the wild (ii) Release of the marine mammal to the wild will not likely be successful given the physical condition and behavior of the marine mammal; or (iii) More time is needed to determine whether the release of the marine mammal in the wild will likely be successful" and (b)(1) "The attending veterinarian shall provide the Regional Director or Office Director with a written report setting forth the basis of any determination."
23	Page 2-2 to 2-3	Sections 2.1.1 and 2.1.2	Veterinary discretion should apply to all pool dimensions, not just surface area of the pool, as written in the recommended standards.	Section 2.1.1, minimum standard, bullet 2 text revised to state: "Critically ill animals or young pups are to be housed appropriately, with the pool size and depth as well as the dry resting area determined by the discretion of the attending veterinarian." Section 2.1.2, minimum standard, bullet 4 text revised to state: "Animals may be temporarily housed in smaller areas at the discretion of the veterinarian. The attending veterinarian should determine the minimum space which will be most appropriate for the age or medical condition of the animal."
23	Page 2-3	Section 2.1.2	The description of how to calculate dry resting area is confusing to read. We suggest that a table be prepared, based on body length, for the required surface area. This table could be similar to the one for cetaceans in 9CFR3.104, which is based on body length and not on species.	Species specific tables are beyond the scope of this document. Each facility may prepare their own tables based on the sizes and species most commonly rehabilitated.
14	Page 2-3	Section 2.1.2	3rd bullet point. Sentence should read: The facility must have a plan to manage adult males.	Text revised per comment.

Commenter Number	Page/Line	Section	Comment	NMFS Response
14	Page 2-4	Section 2.1.5	Paragraph should read: Animals housed at rehabilitation facilities must be provided with shelter to provide refuge from extreme heat or cold. Pinnipeds held in rehabilitation facilities may not have normal activitiy levels and thin animals may be unable to thermoregulate properly. These animals may require shade structures to protect them from direct sunlight and extreme heat, or shelter to protect them from cold temperatures or inclement weather. Animals held in indoor facilities should be provided with appropriate light and dark photoperiods which mimic actual seasonal conditions. Except during pre-release conditioning phase, ensure adequate refuge from extremes.	Text revised to state: "Animals housed at rehabilitation facilities must be provided with shelter to provide refuge from extreme heat or coldAt the discretion of the attending veterinarian an exception to refuge from extreme cold during the pre-release conditioning phase may be made. Pinnipeds should be protected at all times from extreme heat."
23	Page 2-4	Section 2.1.6	Please clarify whether the proposed minimum standard applies to indoor facilities only. For outdoor rehabilitation facilities, there is no practical way to control ambient air temperature.	Outdoor enclosures may employ heating pads, heat lamps, fans, etc. to help control ambient air temp.
23	Page 2-4	Section 2.1.6	Suggest that if protection from extremes of heat and cold are provided, such as access to heating pads, shelters, shade, water spray, etc., the holding of animals in such areas should be at the discretion of the attending veterinarian.	Acknowledged
23	Page 2-5	Section 2.1.7	The language in section [2.]1.7 is more generally appropriate for ambient conditions: provide shelter from extremes of heat or cold, and provide heat as appropriate for animals held in cold climates.	Acknowledged
23	Page 2-5	Section 2.1.7	Please clarify what "appropriate in size" means for individual dry haul out space or individual enclosures.	Text revised to state: Individual dry haul out space or individual enclosures shall be large enough to accomodate the most common species of pinnipeds rehabilitated routinely at the facility."
23	Page 2-5	Section 2.1.7	Providing a structurally separate quarantine facility for all incoming animals in not necessarily appropriate or feasible. If there is adequate separation between portions of a structure and between animals, that should suffice.	Text clarified per comment: "Barriers sufficient to isolate incoming animals until the attending veterinarian determines them to be free from contagious disease (See Section 2.4 Quarantine)."

Commenter Number	Page/Line	Section	Comment	NMFS Response
14	Page 2-5	Section 2.1.7	4th bullet point. Is the structure referenced in the paragraph meant ot be a separate building? Or can it be separate rooms/holding areas that prevent exchange of water and bodily fluids as well as prevent 'nose-to-nose' contact with other animals? This requirement is stricter than the requirement listed on page 2-15.	Text revised to state: "Barriers sufficient to isolate incoming animals until the attending veterinarian determines them to be free from contagious disease (see Section 2.4 Quarantine)."
23	Page 2-6	Section 2.1.8	Housing arrangements should be at the discretion of the attending veterinarian and/or trained husbandry staff. In many situations, paired or group housing of young animals helps to decrease stress.	Text revised to state: "Access to raised platforms in dry resting areas for pups of all ages at the discretion of the veterinarian."
23	Page 2-6	Section 2.1.8	Raised platforms (in both section [2.]1.8 and [2.]1.9) are not appropriate, as animals in the wild often haul out and sleep on hard, cold surfaces. Dry resting areas may be appropriate and necessary for critically ill animals, but should be at the discretion of the attending veterinarian.	Text revised to state: "Critical or debilitated pups should not be required to lay on concrete or other hard/cold surfaces."
14	Page 2-7	Section 2.1.10	1st bullet point. Addition of the following sentence: Dependent pups are more labor intensive and require more staffing.	Text revised per comment.
23	Page 2-8	Section 2.1.11	Requiring enrichment items to be non-porous and cleanable excludes most if not all natural items, such as kelp, driftwood, etc. Suggest that if items are not porous and easily cleaned, that they be disposable and not shared between pens or pools, e.g. used for only one animal or group of animals.	Generally speaking, driftwood or kelp may be inappropriate in rehabilitation situations. The goal is not to mimick the wild exactly but to provide appropriate items that are non-porous and cleanable or disposable.
23	Page 2-8	Section 2.1.12	Preventing contact between rehabilitating animals and all wild animals (i.e. birds, small rodents, insects) is not feasible, particularly for outdoor facilities. Control is appropriate.	Contact is prevented by pest control measures. Bullet 1, text revised to state: "This should include physical barriers to help to prevent feral and/or wild animals from contact with the rehabilitating animals."
14	Page 2-10	Section 2.2.1	2nd bullet point. Sentence should read: Drain water from pools as often as necessary to keep the pool water quality within acceptable limits.	Text revised per comment.
14	Page 2-12	Section 2.3.2	1st bullet point. Sentence reads: Measure water temperature, pH, salinity (if applicable), chemical additives (if applicable) daily in all pools. Does this apply to open flow through systems with natural sea water?	Yes, this applies to open flow through systems, especially water temperature.

Commenter Number	Page/Line	Section	Comment	NMFS Response
23	Page 2-14	Section 2.3.7	Holding water temperature within the normal habitat range is not feasible, nor is it necessary for short-term rehabilitation. Suggest that this be changed to "protect from extremes of heat and cold," as in other sections.	It is reasonable to hold water temperature within normal habitat range, which is generally pretty broad, as water temperature which exceeds that range may be considered an extreme of heat or cold.
23	Page 2-15	Section 2.4.1	Individual quarantine of all animals is not necessary or appropriate. Please insert language indicating that batch quarantine is permitted and appropriate, as animals are often admitted in groups during seasons.	Text added to bullet 1 to state: "Animals that are admitted in groups may be quarantined together."
23	Page 2-15	Section 2.4.1	Eye shields or safety glasses are not necessary or appropriate. Suggest changing this to the provision of eyewash stations, and the option for personnel to wear shields or glasses at their discretion.	Text revised per comment.
14	Page 2-15	Section 2.4.1	In regards to the 1st bullet point, the use of dividers, tarps, or physical space is very different from the structurally separate facility referenced on page 2-5. The description listed here is much more reasonable.	Text on page 2-5 has been revised to match the description here. Revised text states: "Barriers sufficient to isolate incoming animals until the attending veterinarian determines them to be free from contagious disease (see Section 2.4 Quarantine)."
14	Page 2-15	Section 2.4.1	In regards to the 5th bullet point, the sentence should read: Maintain equipment and tools strictly dedicated to the quarantine areas or thorough disinfection.	Text revised per comment.
23	Page 2-16	Section 2.4.3	It is not practical to build perimeter fencing that will prevent all wildlife from entering the premises. Suggest deter instead of prevent.	Text clarified per comment: "Ensure perimeter fencing will deter wildlife from entering the rehabilitation premises."
23	Page 2-16	Section 2.4.3	Similarly, it is not practical or even desirable to build net pens that will keep all wildlife (i.e. fish) from coming into contact with rehab animals.	Bullet 3 text revised to state: "Ensure net pens and lagoon areas have sufficient secondary fencing to keep wild mammals from coming in direct contact with the animals housed in the net pens."
23	Page 2-17	Section 2.4.6	Placing a second set of perimeter nets 30 feet from the pens is not practical nor always desirable.	It is desirable to provide a buffer zone between the animals and other wild mammals and the general public.
23	Page 2-17	Section 2.4.6	We suggest that placing pens 1000 m from storm drains is not practical (i.e. run-off from building roofs, etc., can be considered storm drains). Limit this requirement to sewage outfall.	Text revised per comment.

Commenter Number	Page/Line	Section	Comment	NMFS Response
23	Page 2-18	Section 2.4.6	Daily coliform testing for net pens is not practical. Pens may be located in remote areas where testing cannot be carried out, and it is also not feasible to control the coliform count in open water areas.	It is necessary to have some idea of the coliform counts in net pens, even if weekly. Water paddles may be employed to move water if coliforms tend to build up. Bullet 9 text revised to state: "Weekly coliform testing will determine if pathogen build-up exists. Water circulation may be enhanced using water paddles."
23	Page 2-18	Section 2.4.7	Obtaining full bloodwork, cultures, etc., is neither practical nor appropriate in all cases. For example, diseases such as leptospirosis, which is endemic in certain wild populations, can be presumed present in certain groups of animals, and they can be housed together appropriately without extensive preliminary testing.	Text Clarified per comment: " CBC/Chemistries, appropriate cultures, physical examination before moving animals out of quarantine area and at the discretion of the attending veterinarian."
23	Page 2-18	Section 2.4.7	Please clarify the meaning of contingency plan. Is this a treatment plan for the various conditions listed? Housing plan? Please also clarify which diseases are reportable for marine mammals, and to which agency. CDC? WHO? OIE? USDA? Suggest that a table would be helpful.	A contingency plan should be developed if there is an outbreak of highly infectious disease in the rehabilitation facility - the need to separate animals that are ready for release from those with highly contagious disease and this should include housing plans. Also, NMFS will provide future guidance regarding "reportable disease."
23	Page 2-18	Section 2.4.8	This section is very vague. All pinniped handling may result in exposure to potentially zoonotic pathogens. So does all handling, including beach rescues, require full protective gear?	Bullet 5 text revised to state: "Provide appropriate safety equipment, as reasonable, such as protective clothing, eye protection and face masks to all staff who may be exposed to zoonotic diseases (see <i>Occupational and Safety Information for Marine Mammal Workers</i> http://www.vetmed.ucdavis.edu/whc/mmz/)"
23	Page 2-20	Section 2.6	Suggest check of wild pinniped foraging literature, as there are many reports that pinnipeds will forage and then haul out for several days.	The biggest concern is with growing pups. Text revised to clariy this: "Feeding regimens should be tailored to enhance weight gain for underweight animals or growing pups, and should simulate natural patterns in terms of frequency and quantity to the extent possible while following a prescribed course of medical treatment."
14	Page 2-21	Section 2.6.1	In regards to the 3rd bullet point, it is excessive for a public display aquarium to have a nutritionist on staff.	A nutritionist need not be on staff but could consult. Bullet 3 text revised to state: " Diets reviewed by a nutritionist, attending veterinarian, or the animal care supervisor."

Commenter Number	Page/Line	Section	Comment	NMFS Response
23	Page 2-21	Section 2.6.2	If daily food intake is recorded per animal or per group, then kCals consumed can be calculated if/when necessary from the medical records. Requiring daily calculation is adding unnecessary work.	Some facilities have worked this daily calculation into their computer programs. The calculation is also listed as a recommended standard, not a minimum standard.
23	Page 2-21	Section 2.6.2	Suggest that the composition of each diet routinely used be calculated.	Text revised per comment.
23	Page 2-21	Section 2.6.2	Fish supplies maintain composition analysis records for each batch. It is not necessary for each facility to replicate that work.	Text added to bullet 2 to state: "Analysis from fish supplier may be used and a copy should be maintained on site."
23	Page 2-22	Section 2.6.6	Daily feed records cannot be maintained for individuals when they are housed in groups. Group records can be maintained, and together with daily husbandry notes and weekly records of weight provide sufficient indication of individual animal consumption.	Text added at bullet 2: "If animals are fed in groups then group feed records shall be maintained and together with daily husbandry notes and weekly weight records ensure evidence of sufficient feed intake."
23	Page 2-22	Section 2.6.6	Please indicate that food can be weighed before and after feeding to individuals or groups.	Text revised per comment.
23	Page 2-23	Section 2.7.1	It is not possible for an attending veterinarian to certify that animals are likely to survive, or that they are free from known communicable diseases. We do not test for all known communicable diseases, so we cannot certify that animals are free from them. For example, E. coli is a potentially communicable pathogen, and all animals certainly have E.coli. Suggest that a more appropriate standard is that animals must be free from clinical signs of disease, able to swim and dive, and free feed.	We agree and as mandated by Title IV Section 402 (a) of the Marine Mammal Protection Act, NMFS has developed guidance and criteria for release based on optimizing the chances for survival and minimizing the risk to wild populations (NMFS/FWS BEST PRACTICES for Marine Mammal Stranding Response, Rehabilitation, and Release – Standards for Release). These facility standards have been developed to achieve the goals set forth by the Standards for Release.
20	Page 2-23	Section 2.7.1	Section 2.7.1 in the Pinniped section also recommends that the vet consult with the vet on record at facilities managing over 50 pinniped cases per year. Does this included dead animals? If not this seems to go against NMFS new direction of making difficult decisions.	The 50 cases included both live and dead.
14	Page 2-23	Section 2.7.1	8th bullet point. Sentence reads: Have contingency plan for veterinary backup. This should be the responsibility of the facility and not the veterinarian who may be a volunteer.	We agree and this point is also discussed in the NMFS Best Practices for Marine Mammal Stranding Response, Rehabilitation, and Release - Evaluation Criteria for a Marine Mammal Stranding Agreement
23	Page 2-25	Section 2.7.2	Suggest that annual review of SOPs is sufficient.	Text revised per comment.

Commenter Number	Page/Line	Section	Comment	NMFS Response
23	Page 2-25	Section 2.7.2	Please clarify what constitutes a health and safety plan. Is a preventative health program required for all staff/personnel?	A health and safety plan for the staff shall be written and accessible at all times. It shall be reviewed by the attending veterinarian or the animal care supervisor annually or as prescribed by the NMFS Stranding Agreement. All animal care staff will be familiar with the plan. The plan should include protocols for managing bite wounds.
14	Page 2-25	Section 2.7.2	6th bullet point. It is not appropriate to assign human health plans to the veterinarian. A human health plan should be developed by the Human Resource personnel with the help of a human medical professional. This should be the responsibility of the facility, not the veterinarian.	Often the veterinarian is the only health care professional associated with a facility. We've inlcuded that it would be beneficial to consult with an occupational health medical professional when developing these plans.
14	Page 2-25	Section 2.7.2	The following reports should be the responsibility of the facility and not the veterinarian: Health and Safety Plan reviews; Animal acquisitions and dispositions; NOAA Form 89862, OMB#0648-0178 (Level A data); NOAA Form 89878, OMB#0648-0178 (Marine Mammal Rehabilitation Disposition Report).	In some instances the vet is the most qualified, however should allow for other qualified individuals to share the responsibility inlcuding the animal care supervisor and organization stranding coordinator.
23	Page 2-25	Section 2.8	Suggest that one blood sample and CBC/serum chemistry is sufficient, as admit and release exams may be the same in many cases. Additional testing should be at the discretion of the attending veterinarian.	Text clairfied per comment: "For most cases, all animals shall have a minimum of two blood samples drawn for CBC with differential and serum chemistry; upon admission and prior to release (see NMFS/FWS BEST PRACTICES for Marine Mammal Stranding Response, Rehabilitation, and Release – Standards for Release). If duration of rehabilitation is shorter than a week, one blood workup may suffice and is at the attending veterinarian's discretion."
23	Page 2-25	Section 2.8	Measuring girth is not practical in all cases, for example when manual restraint of large animals is used for exams. Most formulas are based on length and weight, so standard length and weekly weights should be sufficient. Suggest that girth measurements be recommended but not required.	Text revised per comment.

Commenter Number	Page/Line	Section	Comment	NMFS Response
23	Page 2-26	Section 2 8	Suggest that complete necropsies performed within 72 hours are sufficient, and that 24 hours is not practical.	Text clarified per comment: "The attending veterinarian or a trained staff member shall perform a necropsy on every animal that dies within 24 hours of death if feasible. If necropsy is to be performed at a later date (ideally no longer than 72 hours postmortem), the carcass should be stored appropriately to delay tissue decomposition."
23	Page 2-26	Section 2.8	Suggest that histopathology on select tissues is at the discretion of the attending veterinarian, as for cultures and other diagnostic sampling.	Text clarified per comment: "Specific requirements for tests will be issued by the NMFS stranding coordinator (or UME Onsite Coordinator) in each region as outlined in the Marine Mammal Health and Stranding Response Program for release determinations, surveillance programs and UME investigations. Routine diagnostic sampling and testing protocols will be determined by the attending veterinarian."
23	Page 2-26	Section 2.8	Please clarify which disease are reportable for marine mammals (see notes above), and also which disease require notification to NMFS.	NMFS, through the NMFS stranding coordinator, will provide future guidance regarding "reportable disease." NMFS defines Reportable Diseases as pathogens that pose a significant concern to public health, agriculture, and marine mammal populations and are required to be reported to NMFS and state agencies.
23	Page 2-26	Section 2.8	Release should be at the discretion of the attending veterinarian. Advance notice to NMFS is not always practical nor in the best interest of the animal, e.g. animals very stressed by captivity.	Text clarified per comment: "NMFS must be provided adequate time and information (including veterinary certificate of health) before the animal is released in all cases as directed in 50 CFR 216.27 (see NMFS Standards for Release). This information is required under 50 CFR 216.27(a) and must be submitted 15 days prior to release unless advanced notice is waived by the NMFS Regional Administrator. Guidance on the waivers is provided in the NMFS/FWS BEST PRACTICES for Marine Mammal Stranding Response, Rehabilitation, and Release – Standards for Release." This regulatory requirement will not be considered for cetacean cases at this time.

Commenter Number	Page/Line	Section	Comment	NMFS Response
14	Page 2-26	Section 2.8	10th bullet point. Sentence reads: Serological assays may only go to labs that have validated tests approved by NMFS, especially for release decisions or determinations. What does validation constitute? What labs are these? Will NMFS keep up with validations?	Text clarified per comment: " For cases involving release decisions, unusual mortality investigations, or surveillance programs, serologic assays may only go to labs that have validated tests approved by NMFS, especially for release decisions or determinations. Guidance will be provided by the NMFS Stranding Coordinators or UME Onsite Coordinator."
23	Page 2-26	Section 2.8	For recommended standards, frequency of blood sampling beyond the single collection should be at the discretion of the attending veterinarian.	For most cases, all animals shall have a minimum of two blood samples drawn for CBC with differential and serum chemistry; upon admission and prior to release (see NMFS/FWS BEST PRACTICES for Marine Mammal Stranding Response, Rehabilitation, and Release – Standards for Release). If duration of rehabilitation is shorter than a week, one blood workup may suffice and is at the attending veterinarian's discretion. Specific requirements for tests will be issued by the NMFS stranding coordinator (or UME Onsite Coordinator) in each region as outlined in the Marine Mammal Health and Stranding Response Program for release determinations, surveillance programs and UME investigations. Routine diagnostic sampling and testing protocols will be determined by the attending veterinarian.
23	Page 2-26	Section 2.8	Please explain the utility of banking the buffy coat. Suggest that it be performed on selected animals only subject to utility.	Text revised per comment.
23	Page 2-28	Section 2.9.1	Under recommended record keeping: Please define the set of standard morphometric measurements that should be collected and include a suggested recording format.	There are several good resources for collecting marine mammal morphometric data (e.g, Marine Mammal Ashore - A Field Guide for Strandings). We recommend consulting with other experts in the field and the literature when developing data collection protocols.
23	Page 2-28	Section 2.9.1	Under recommended record keeping: Suggest that obtaining photographic documentation of all animals is not practical and of questionable utility. Animals with distinguishing markings, or other unusual features could be documented.	This is a "Recommended" standard and could be feasible for facilities with a small to medium case load.

Commenter Number	Page/Line	Section	Comment	NMFS Response
23	Page 2-28	Section 2.9.1	Under recommended record keeping: Please see the previous comments on determining the daily caloric intake for each animal. This is not practical and of questionable utility, particularly in high volume centers. If caloric value of commonly used diets is calculated, and then minimum intakes are set based on weight, that should be sufficient. Additional calculations should be at the discretion of the attending veterinarian.	This is a "Recommended" standard and many institutions are capable of recording the caloric intake of each of the animals in their care, and it has proven to be a useful parameter to measure, and in some instances has aided in their rehabilitation efforts.
23	Page 2-28	Section 2.9.1	Under recommended record keeping: Daily weighing of pups is too stressful and results in too much handling. Suggest that weekly weight be required, more frequently at the discretion of the attending veterinarian.	This is a "Recommended" standard and daily weighing of underweight pups is beneficial. We realize larger pup species may be more difficult to weigh on a daily basis so implement at the discretion of the attending veterinarian.
23	Page 2-28	Section 2.9.2	Please define "real time accessible compiled comparative data."	This is a "Recommended" standard and suggests maintaining case data (Level B and C data) electronically that can be easily accessible if the need arises for such information. In other words, organize files and medical records in a usable and accessible manner so that the data can be compared to other data sets. This is important especially when an event is being considered by the Working Group of Mairne Mammal Unusual Mortality Events.
14	Page 2-30	Section 2.13	The verbage in this paragraph differs from what is in the Stranding Agreement Template. This is a better version.	Text clarified per comment: "NMFS Regulation, U.S.C. 50 CFR 216.2(c)(5) states that marine mammals undergoing rehabilitation shall not be subject to public display. The definition of public display under U.S.C. 50 CFR is "an activity that provides opportunity for the public to view living marine mammals at a facility holding marine mammals captive". Only remote public viewing or distance viewing should be allowed and only when there is no possible impact of the public viewing on the animals being rehabilitated. There is a regulatory requirement for a variance or waiver by NMFS for facilities planning to offer public viewing of any marine mammal undergoing rehabilitation."

Commenter Number	Page/Line	Section	Comment	NMFS Response
15	N/A	N/A	Discuss the criteria that the Service intends to use in its review and approval or disapproval of recommended releases of marine mammals, and plans for such releases, by rehabilitation facilities.	This document outlines the criteria that will be used to review recommended releases. For a list of the criteria by taxa, section 3 covers cetaceans, section 4 is pinnipeds, manatees is section 5, sea otters is section 6, and polar bears is in section 7. The decision tree that will be used to make the approval or disapproval determination is Figure 2.1, page 2-7.
15	N/A	N/A	The interim standards [for release] do not, however, recognize that, for some species, there may be a countervailing incentive to retain marine mammals for long-term maintenance in captivity and, perhaps, eventual placement at a public display facility. For such circumstances, protocols need to be established to ensure that the rehabilitation of animals and their preparation for eventual release to the wild are pursued diligently and with suitable agency oversight.	The decision to maintain a releaseable animal in captivity for either authorized scientific research or public display is addressed in NMFS regulations (50 CFR, section 216.27(b)(4)). This document does not preclude this decision, but it does not specifically cover the criteria by which this decision would be made.
15	N/A	N/A	Identify the types of information that would be included in protocols for monitoring released animals.	Section 3.9 was edited to include the sentence: "The post-release monitoring plan should include, at a minimum: the type of identification used (tag, brand, etc.); the frequency and method of making observations (both visual and indirect) post-release; the expected duration of the monitoring method; criteria or triggers for intervention; and how information regarding the animal will be disseminated to others who may observe it in the future. For individual animals, additional information may be required."
14	N/A	N/A	NMFS & USFWS should take into account the recommendations of the stranding facility and the AZA Taxon Advisor or Studbook Keeper for the species before making a decision as to placement.	NMFS has met with representatives from the AZA and AMMPA. We are finalizing the process by which we will coordinate placements of animals at member facilities of these organizations. This process will take into account the Taxon Advisor and Studbook Keeper. Additionally, all placement decisions are coordinated with APHIS. ANPR to address recommendations of stranding facility (not maintaining animal in permanent collection)

Commenter Number	Page/Line	Section	Comment	NMFS Response
9	Page ES-1 and Page 5-2	Executive Summary and Section 5.2	Page ES-1 says one of the categories is "conditionally non-releasable (manatees only)." The definition of this term does not occur until page 5-22. Nowhere is it explained why this term applies only to manatees. It appears unnecessary or else this category should apply to other species as wellWhy is this term not used for cetaceans and/or pinnipeds? Why only manatees? The DEIS should explain the unique circumstances that require this extra category here and in section 5.	The EIS does not include manatees. A discussion of the conditionally non-releasable category will not be added for cetaceans or pinnipeds within the EIS. As noted in NMFS' regulations, we presume that pinnipeds and cetaceans that have been held in rehabilitation for longer than 2 years will not survive upon release to the wild due to their health status, and additionally learned conditioned behaviors due to extended proximity to humans. Text has been added to Section 2.4 to state: " "Conditionally Non-releasable" is only a category for manatees because the FWS has had success releasing manatees that have been in captivity in excess of 20 years. NMFS species are deemed "Non-releasable" if they have been in captivity for over two years (see 50 CFR 216.27(a)(1)(iii)) and therefore a "Conditionally Non-releasable" category is not necessary.
24	Page 2-1	Section 2.1.1	NMFS Policies, last sentence, delete "with" [before "NMFS Regional"]	Text revised per comment.
9	Page 2-2	Section 2.2	Page 2-2 and others have a discussion regarding determinations of suitability for release of animals from rehabilitation facilitiesThis does not address the concern about facilities taking into rehabilitation animals with a very poor prognosis for releaseAs we noted above, the NMFS should provide clearer guidance.	In the Final PEIS, Section 6 describes NMFS' plan to hold a workshop to discuss and outline the process to decide if an animal is a good rehabilitation candidiate. Following this workshop, guidance and training will be planned and distributed.

Commenter Number	Page/Line	Section	Comment	NMFS Response
24	Page 2-3	Section 2.2	a facility may also request permanent placement under Section 104(c)(3) if an ESA-listed marine mammal is determined unreleasable. Please edit the last paragraph on this page to reflect such: "For FWS species, LOA and permit holders provide recommendations to the FWS Field Offices for decisions regarding releasability of rehabilitated marine mammals (see Appendix H for contact information). The FWS retains the authority to make the final determination on the disposition of these animals. If FWS determines that a marine mammal is non-releasable, the holding facility may request a permit for permanent placement in captivity as prescribed in Section 104(c)(7) of the MMPA for non-depleted species, or Section 104(c)(3) of 104(c)(4) and Section 10(a)(1)(A) of the ESA for depleted species."	Text revised per comment.
9	Page 2-9	Section 2.4		In the Final PEIS, Section 6 describes NMFS' plan to hold a workshop to discuss and outline the process to decide if an animal is a good rehabilitation candidiate. This workshop will aid in the development of similar questions/criteria to inform this decision.
14	Page 2-9	Section 2.4, number 1	When taking an animals history, does mouthing qualify as a bite or does the word bite pertain to an animal breaking the skin of a human?	Revised text to read "attacked and/or bitten (included mouthing of unprotected skin) a human while being handled". Also revised Section 4.3, number 5 with same text.
14	Page 2-12	Section 2.4, number 4	5th paragraph. The third sentence of this paragraph refers to microbial culture. Other than the obvious wounds, what would the 'routine' samples come from? Fecal? Nasal?	Routine samples for surveillance are taxa and situation specific, and could include fecal, wound, oral, nasal, ocular, and blood. Recommended sample collections are discussed further in the sections for each taxon. Questions about sample collection for routine surveillance are asked in the ANPR, and guidance will be forthcoming following the receipt of public comments and decision-making by NMFS.
14	Page 2-13	Section 2.4, number 5	Bullet (a.). Satellite tags should be added to list of pre- approved identification systems.	Satellite tags added to the list of examples in Section 2.4. However, please note that satellite tags are not considered preapproved and require consultation with NMFS prior to their use.

Commenter Number	Page/Line	Section	Comment	NMFS Response
14	Page 2-13	Section 2.4, number 5	Bullet (a.). Sentence should read: Invasive procedures should be done under the direct supervision of the attending veterinarian and will need prior approval from NMFS and FWS and may require a monitoring period following the procedure.	Text revised per comment.
14	Page 2-14	Section 2.4, number 5	First preference is releasing the animal in the same general/geographical area where the animal was stranded. The second choice, especially if the animal was stranded outside of its normal range, it to release the animal closer to or within its normal range. This is implied later but should probably also be referenced here.	This is addressed more specifically, and more appropriately, by taxon in later sections. Also, the original stranding site of the animal should be only one consideration in determining a release site, as determination of an appropriate release site should be made using many factors, outlined in this section.
20		Section 3.8	Marking for Individual Identification of Cetaceans prior to Release. This section suggests three forms of identification prior to release. One of these is non-invasive while the other two are invasive. We are concerned about freeze branding and whether this is really necessary with a dorsal or satellite tag in place?	Freeze branding is viewed as the only feasible long-term method of identification. Photo-identification will vary over the life of the animal, and photo-id catalogues are localized, relatively rare, and only for certain species. Any external tag that is applied will fall, rip, or migrate out of the animal. Therefore, dorsal fin tags are only valid identification methods in the short-term (weeks to months, possibly years), whereas freeze brands will last for the life of the animal (with some fading). This section has been slightly revised for clarity; we are recommending that freeze brands be placed on the dorsal fin and/or on the side of the animal (on a case-specific basis).
14	Page 4-4	Section 4.3	Section 4.3 beginning on page 4-4 is formatted differently than 4.4, 4.5, and 4.6, using the number subsections that more or less correspond to the checklist. 4.5's Behavioral subsections are given paragraph numbers. Recommend you standardize the style.	Text revised per comment.
14	Page 4-4	Section 4.3	The organization for section 4.3 should mesh with the checklist presented later in the document. Each point on the checklist should be described here and each point here should have a corresponding question on the checklist.	Checklist in Section 4.7 was re-ordered to correspond with the text in Section 4.3.

Commenter Number	Page/Line	Section	Comment	NMFS Response
14	Page 4-5	Section 4.3, number 4	The last sentence should read: Consultation with NMFS or FWS is thus required for pinnipeds that have a known history of exposure to terrestrial animals. Note: You can never know for sure what happened before an animal was reported and brought in.	Revised text to read "pinnipeds that have a history of exposure (i.e., confirmed or suspected)."
14	Page 4-5	Section 4.3, number 5	In regards to the first sentence, you might want to more precisely define bite to specify breaking of skin. "Bites" may occur without a breach of protective gear. Also, when tubing an animal, "bites" may occur without breach of protective gear.	Included mouthing of unprotected skin.
14	Page 4-5	Section 4.3, number 5	In regards to rabies among pinnipeds, there is only one documented case.	Referenced publication; However, we note that though only one case has been published there are anecdotal reports, and there are likely other cases where the necessary diagnostic test was not performed.
14	Page 4-5	Section 4.3, number 6	This sentence is confusing. Perhaps more detail can be added.	Added text "as deemed by NOAA Office of Law Enforcement, U.S. Department of Justice, or other Federal, state or local authorities."
14	Page 4-5	Section 4.3, number 7	We assume that just because an animal was at 2 places, does not mean it isn't releasable.	Correct, it does not mean that the animal is non-releaseable. However, it is important to obtain the medical records from all facilities in order to fully evaluate the health records prior to a release determination.
14	Page 4-9	Section 4.6	2nd paragraph. In the first sentence, list desired parameters. What does Chem-12 include? Also in the first sentence, delete blow hole as a sampling site for pinnipeds.	"Blow hole" changed to "nasal." Edited to read "chemistry profile (including BUN and creatinine, enzymes and elecrolytes)"
14	Page 4-9	Section 4.6	2nd paragraph. In the third sentence, 3ml of Serum is recommended but another document recommends 1ml per draw. Please clarify.	Text standardized to read 3 mL, minimum, at admit and pre- release.
14	Page 4-10	Section 4.7	Recommend structuring this checklist as a stand alone document for greater usability. Recommend keeping it <2 pages and reduce font size as needed.	The checklist has been added as a separate document in Appendix J.
14	Page 4-11	Section 4.7	New Point, History: The environmental conditions are considered acceptable (e.g. prey available, no lingering contamination).	The considerations of a release site (including acceptable environmental conditions) will and should be addressed outside of the health certificate for the animal (which requires the veterinarian signature). The release site determination should be included in the documentation provided to NMFS.

Commenter Number	Page/Line	Section	Comment	NMFS Response
14	Page 4-11	Section 4.7	7. Please define "bite" somewhere.	As stated elsewhere in the document, bite includes mouthing unprotected skin or breaking the skin. A definition of "bite" was added to the glossary.
14	Page 4-11	Section 4.7	17. Is this the release determination exam? Don't you have to submit release paperwork 2 weeks prior?	Modified form to have columns for both release determination (15 days in advance) and Pre-release (within 72 hours of release); Modified Section 4.6 to clarify
14	Page 4-11	Section 4.7	19. Is this the exam to be done within 72 hours of release? 17 and 19 seem to overlap.	Modified form to have columns for both release determination (15 days in advance) and Pre-release (within 72 hours of release); Modified Section 4.6 to clarify
14	Page 4-11	Section 4.7	22. Change visual to in vision.	Text revised per comment.
14	Page 4-11	Section 4.7	25. 3ml total or each? Note, elsewhere this document mentions 1ml per blood draw and that only 2 blood draws are required.	Text standardized to read 3 mL, minimum, at admit and pre- release.
14	Page 4-11	Section 4.7	New Point, Medical Clearance: The veterinarian has received and reviewed all records on this animal from other facilities that held this animal.	Text revised per comment.
24	Page 5-1	Section 5.1	second paragraph, the third and fourth sentence should read: "All rescue-related communications and the day to day decision making process in the field are generally handled by the local Field Stations of the Florida Fish and Wildlife Conservation Commission (FFWCC) in conjunction with reports from the public using the 1-888-404-FWCC hotline. All activities related to verification of a report of a manatee in trouble, subsequent rescue, and transport to rehabilitation facilities are communicated throught the FFWCC Field Stations, according to established protocols."	Text revised per comment.
14		Appendix E	Explain how the agency will keep this list and testing requirements up to date so that facilities can easily stay informed.	NMFS will periodically review this information, with the assistance of outside experts such as the Working Group on Marine Mammal Unusual Mortality Events, and will publish any revisions on our website.
14		Appendix G	Some formatting issues took place after Appendix G. Unclear of the titles of some pages.	Formatting issues have been fixed.

Commenter Number	Page/Line	Section	Comment	NMFS Response
4			However, there are several topics that are not addressed in the current release guidelines. The criteria for immediate release, relocation and release, and post-rehabilitation release should be clarified, as each scenario requires a different type of health assessment. Also, post-release monitoring of animals should be encouraged or strongly recommended when appropriate, and funds to support these activities should be made available.	In the Final PEIS, Section 6 describes NMFS' plan to hold a workshop to discuss and outline the process to decide if an animal is a good rehabilitation candidiate, as well as address criteria for making immediate disposition determinations (such as beach release or relocation and release). Following this workshop, guidance and training will be planned and distributed. Post-release monitoring of released animals is strongly encouraged (see Sections 3.9, 4.9, 5.9, and 6.8). Funds to support these activities are available through the John H. Prescott Marine Mammal Rescue Assistance Grant Program.

EPA Comments

Section	Comment	NMFS Response
Water Quality	However, we suggest that care should [be] taken by response personnel to guard against any chemical/medical/fuel spills during the processing of stranded animals (e.g. euthanasia fluids) or their rehabilitation. With this in mind, the FPEIS should highlight that spill prevention best management practices should be established, monitored, and practiced.	Text added in Sections 5.2.1, 5.3.1, and 5.5.1 to state "NMFS would develop spill prevention best management practices for responders to use to reduce the incidence of spills from equipment, euthanasia solution, etc."
Carcass Disposal	Although the DPEIS indicates that in cases where a marine mammal carcass is determined to be "toxic" that the carcass may be removed to an approved incineration facility, the DPEIS does not address the sampling procedure to be followed on marine mammal carcasses to determine how the carcass would be considered "toxic". Accordingly, we recommend that the FPEIS indicate what measures will be used to determine the toxicity of the marine mammal carcass.	NMFS has funded, and will continue to fund, research on the toxicity of carcasses. Currently there is no method to immediately determine if a carcass is toxic. The report in Appendix J summarizes the reported information on the concentrations of Persistent Organic Pollutants (POPs) in marine mammals. NMFS would like use information on known concentrations of POPs to develop criteria that can be use to best estimate if a carcass may be toxic.
Cultural Resources	Although the DPEIS states that all work in the area will be halted in cases where undiscovered or unknown cultural resources are encountered, the FPEIS should clarify how this requirement will be communicated to the voluntary Stranding Network members. One consideration could be to have contacting the State Historic Preservation Officer or Tribal Historic Preservation Office be a requirement of the Stranding Agreements or part of annual training for the members of the Stranding Network. Further, the FPEIS should delineate how undiscovered or unknown Tribal Government cultural resources will be handled when discovered during marine mammal carcass burial operations.	NMFS will encourage stranding network members to be proactive and contact their state or tribal historic preservation officer or local authorities. In Section 5.4.2, the DPEIS states that if cultural resources are discovered during burial operations, all work would cease the State SHPO would be contacted. Any burial activities on Native American/Alaska Native lands would be coordinated with Native American tribes, Alaska Natives, or other aboriginal peoples. This would include contact with the Tribal Historic Preservation Officer.

EPA Comments

Section	Comment	NMFS Response
Cultural Resources	In a related matter, it may be prudent to discuss with the Advisory Council on Historic Preservation the possibility of developing a Programmatic Agreement under Section 106 of the National Historic Preservation Act. As the Stranding Network is a "volunteer" based organization, the process to follow in handling cultural resources may not be readily known. A PA would provide the agency with an appropriate process that Stranding Network members can follow to ensure compliance with Section 106.	NMFS agrees that a Programmatic Agreement would be useful to ensure that Stranding Network members are in compliance with Section 106. NMFS will pursue this in the near future.
Human Health and Safety	The DPEIS does not delineate to any great extent what should be the human health and safety guidelines and practices (especially related to zoonotic diseases communicable to humans: pg 1-7) to be followed for both onsite and off-site disposal of marine mammal carcasses. NMFS should more clearly delineate what the appropriate safety measures are for response personnel (given that some may be untrained volunteers).	In Section 5.5, protective measures for those individuals engaged in response and disposal activities are described. This includes volunteers. All SA holders would have a health and safety plan that is reviewed by NMFS. Responders would have adequate protection for the tasks they are undertaking.

Virginia CZM Comments

Section	Comment	NMFS Response
Rehabilitation	NMFS's program should include criteria that clearly identify high-priority species (such as threatened or endangered species, or species of high conservation concern) that quality [qualify?] for some measures of human intervention. The criteria should also address the sources of debilitation that are appropriate to treat (i.e. human-induced versus natural).	Acknowledged
Carcass Disposal	we concur that the proposed program elements are consistent with the Virgina Coastal Resources Management Program, provided that NMFS complies with all applicable requirements, and that no effort is made to dispose of carcasses in wetlands.	Acknowledged. Text revised in Section 5, page 5-3 to state "Burial would not occur in wetland areas."
Response	The Marine Resources Commission requires a permit for any activities that encroach upon, or over, or take materials form the beds of the bays, ocean, rivers, streams, and creeks which are the property of the Commonwealth. If any such activities are contemplated, application for and issuance of a permit from the Commission will ensure that the permitted activity is consistent with the subaqueous lands management enforceable policy of the Virginia Coastal Resources Management Program.	Acknowledged
Response	However, should it be required, any land-disturbing activity should be minimized, and access through the Chesapeake Bay Preservation Areas should be restricted to one point.	Acknowledged