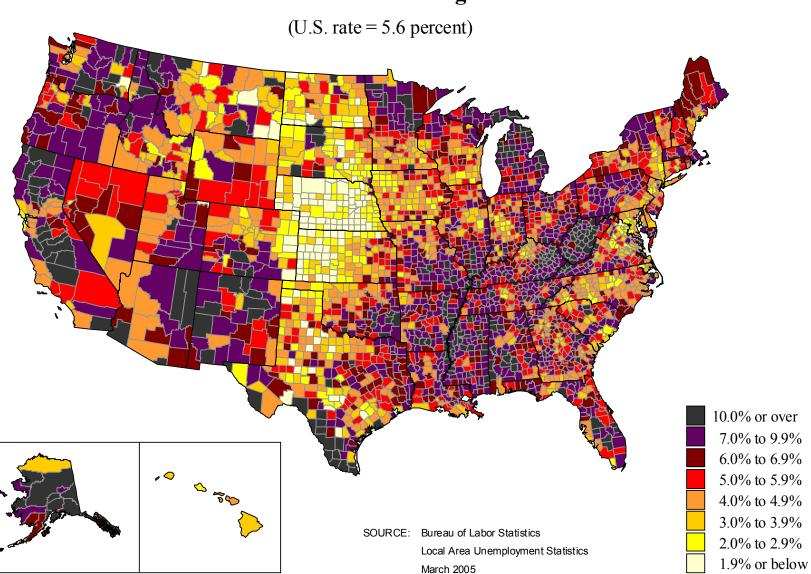
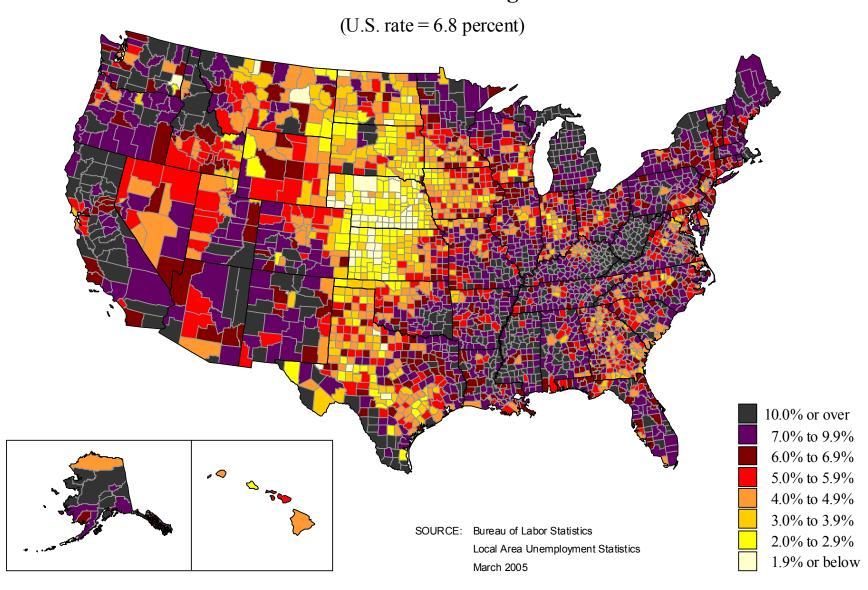
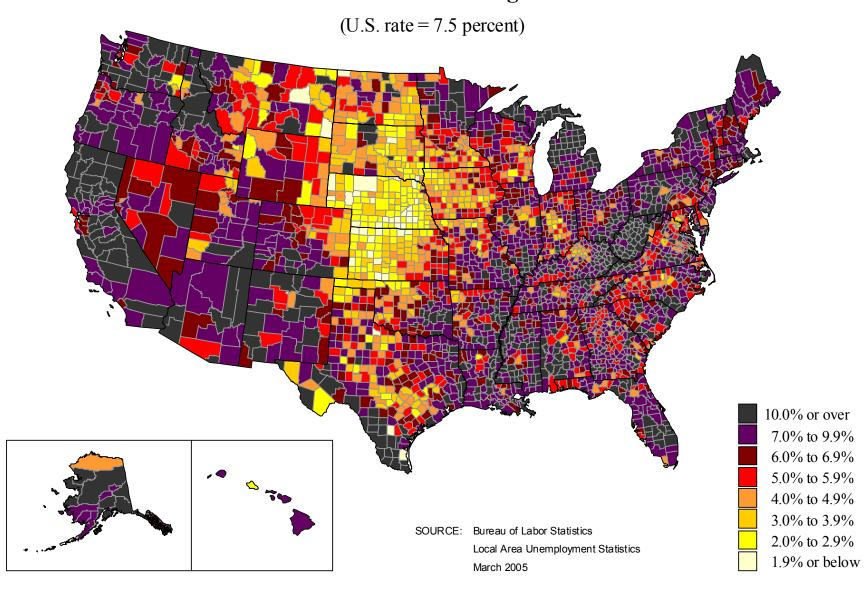
Unemployment rates by county, 1990 annual averages



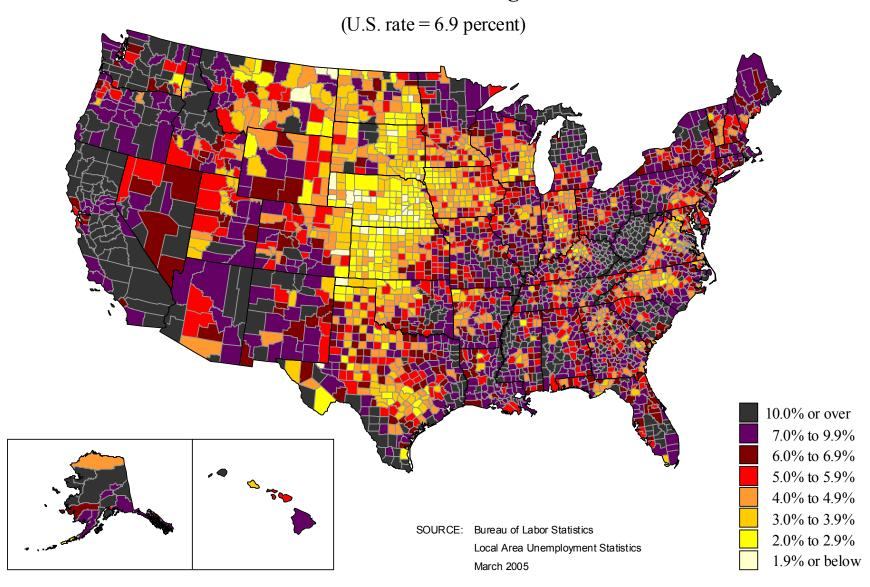
Unemployment rates by county, 1991 annual averages



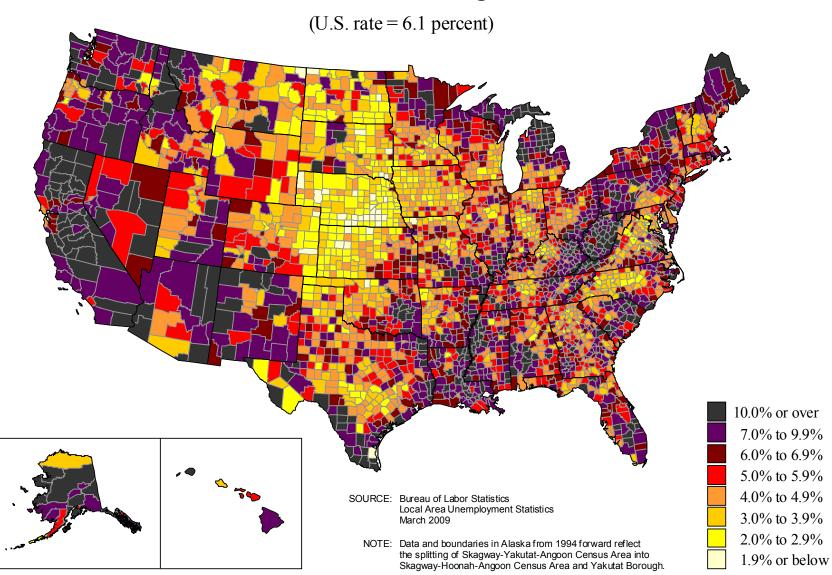
Unemployment rates by county, 1992 annual averages



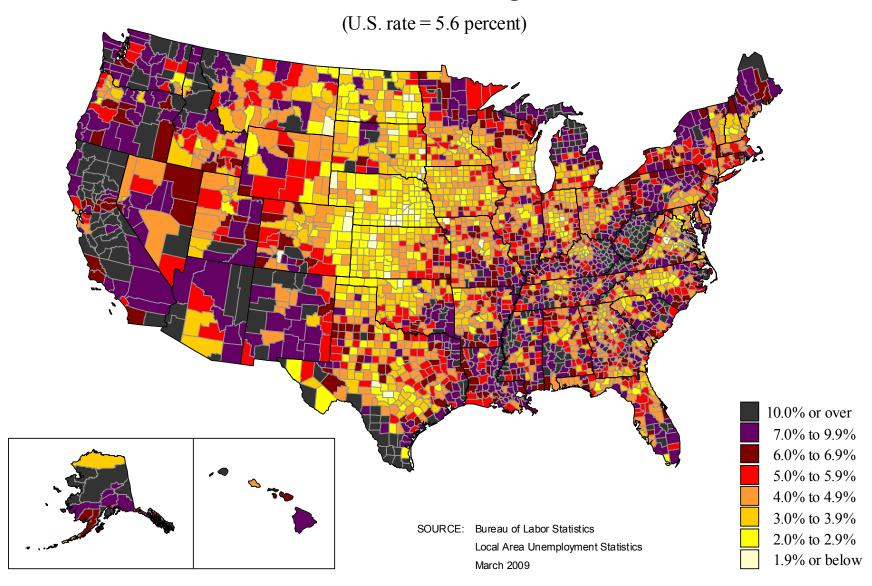
Unemployment rates by county, 1993 annual averages



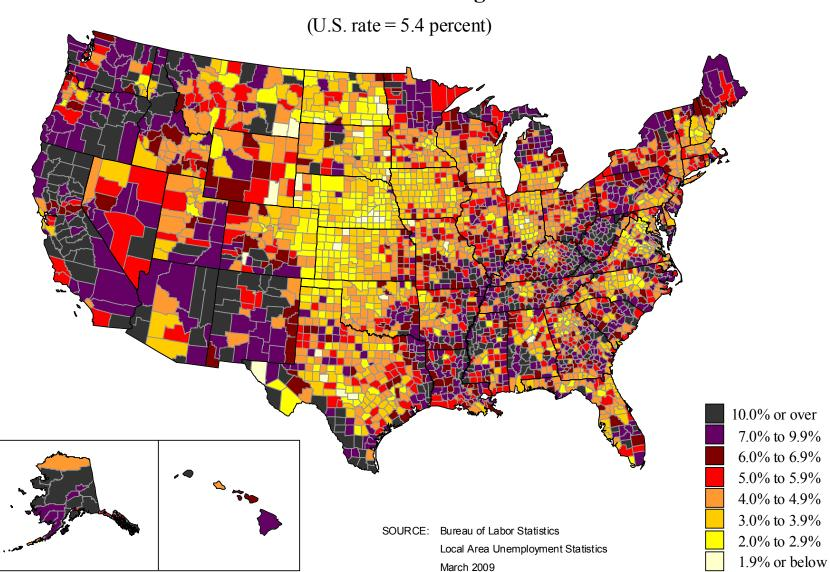
Unemployment rates by county, 1994 annual averages



Unemployment rates by county, 1995 annual averages

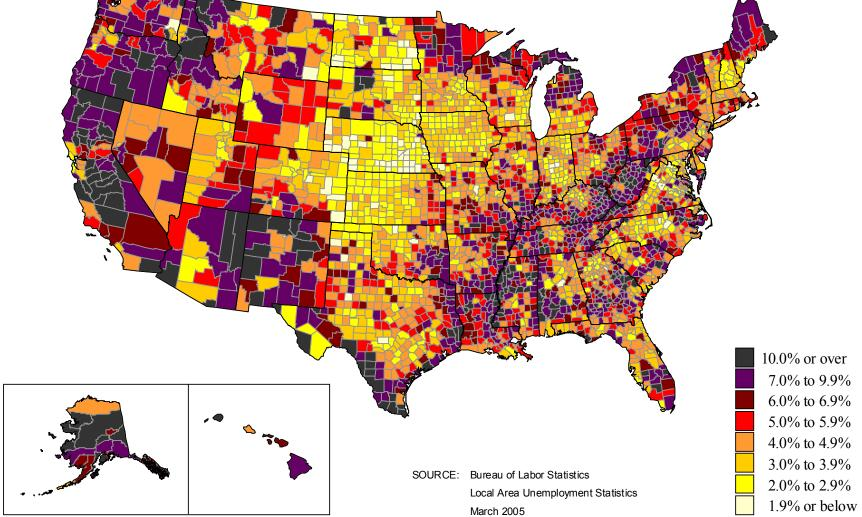


Unemployment rates by county, 1996 annual averages



Unemployment rates by county, 1997 annual averages

(U.S. rate = 4.9 percent)



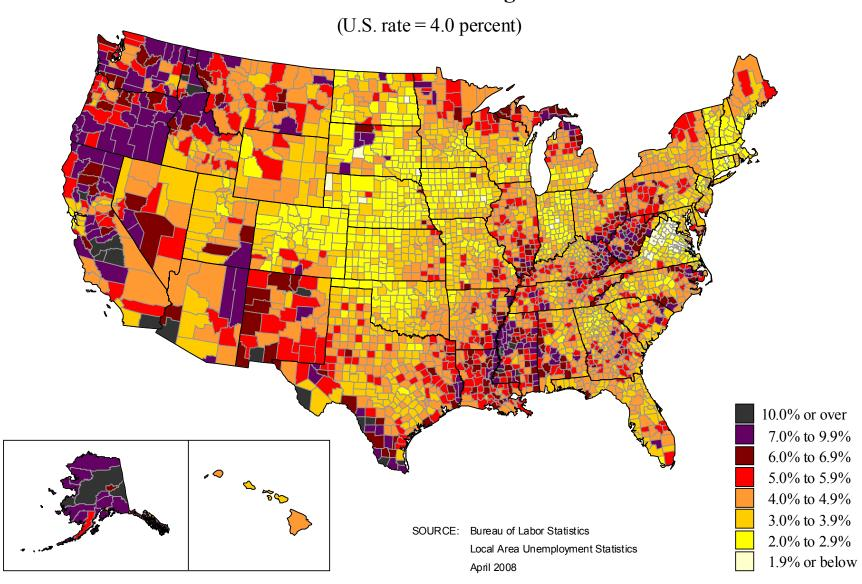
Unemployment rates by county, 1998 annual averages

(U.S. rate = 4.5 percent)10.0% or over 7.0% to 9.9% 6.0% to 6.9% 5.0% to 5.9% 4.0% to 4.9% 3.0% to 3.9% SOURCE: Bureau of Labor Statistics 2.0% to 2.9% Local Area Unemployment Statistics 1.9% or below March 2005

Unemployment rates by county, 1999 annual averages

(U.S. rate = 4.2 percent) 10.0% or over 7.0% to 9.9% 6.0% to 6.9% 5.0% to 5.9% 4.0% to 4.9% 3.0% to 3.9% SOURCE: Bureau of Labor Statistics 2.0% to 2.9% Local Area Unemployment Statistics 1.9% or below May 2006

Unemployment rates by county, 2000 annual averages



Unemployment rates by county, 2001 annual averages

(U.S. rate = 4.7 percent)10.0% or over 7.0% to 9.9% 6.0% to 6.9% 5.0% to 5.9%

4.0% to 4.9% 3.0% to 3.9%

2.0% to 2.9%

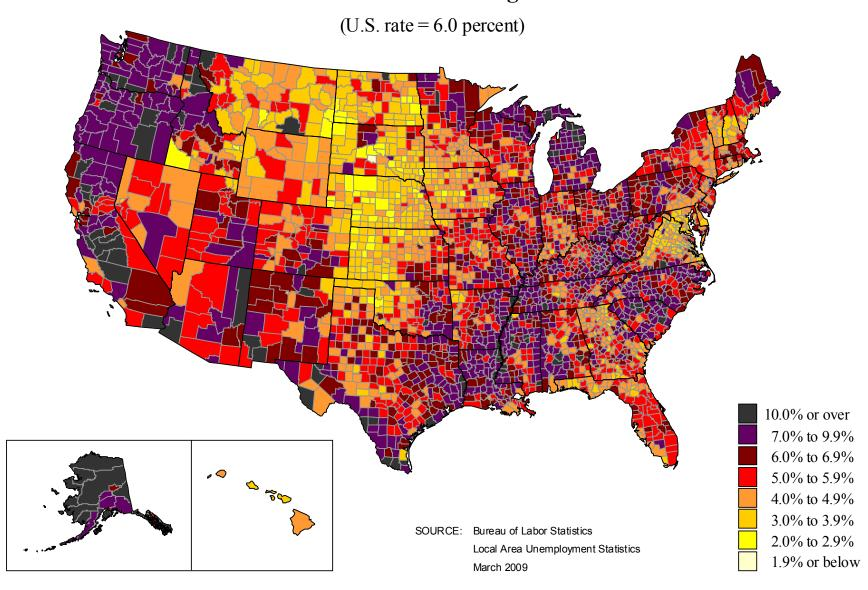
1.9% or below



Unemployment rates by county, 2002 annual averages

(U.S. rate = 5.8 percent)10.0% or over 7.0% to 9.9% 6.0% to 6.9% 5.0% to 5.9% 4.0% to 4.9% 3.0% to 3.9% SOURCE: Bureau of Labor Statistics 2.0% to 2.9% Local Area Unemployment Statistics 1.9% or below March 2009

Unemployment rates by county, 2003 annual averages



Unemployment rates by county, 2004 annual averages

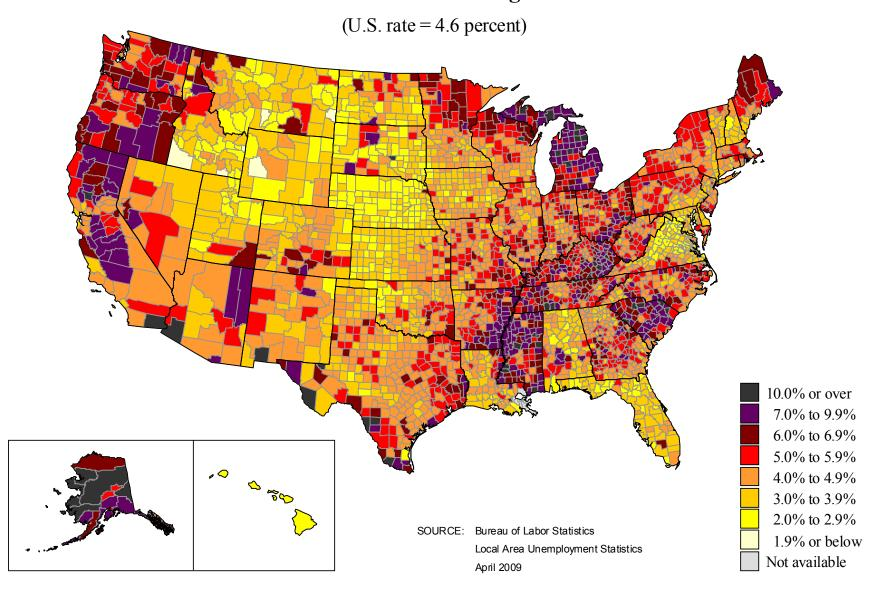
(U.S. rate = 5.5 percent)10.0% or over 7.0% to 9.9% 6.0% to 6.9% 5.0% to 5.9% 4.0% to 4.9% 3.0% to 3.9% SOURCE: Bureau of Labor Statistics 2.0% to 2.9% Local Area Unemployment Statistics 1.9% or below

April 2009

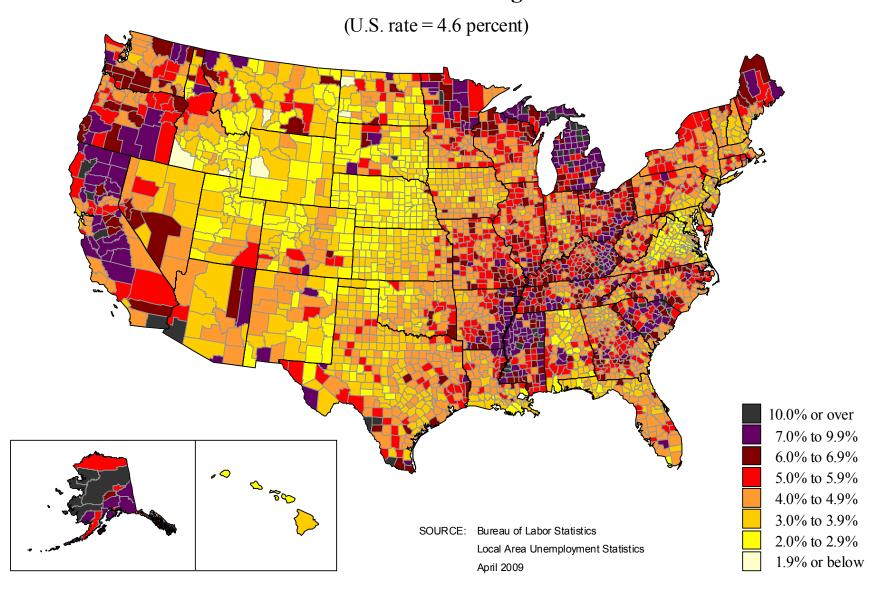
Unemployment rates by county, 2005 annual averages

(U.S. rate = 5.1 percent) 10.0% or over 7.0% to 9.9% 6.0% to 6.9% 5.0% to 5.9% 4.0% to 4.9% 3.0% to 3.9% 2.0% to 2.9% SOURCE: Bureau of Labor Statistics 1.9% or below Local Area Unemployment Statistics Not available April 2009

Unemployment rates by county, 2006 annual averages



Unemployment rates by county, 2007 annual averages



Unemployment rates by county, 2008 annual averages

