Market Snapshot Report



Russia – Import

Blue veined cheeses including Roquefort and Gorgonzola (TNVED 040640) 2004

Prepared for:



U.S. Department of Commerce USA Trade Center Stop R*BISNIS 1401 Constitution Ave, NW Washington, DC 20230 Prepared by:



ClearView RMR, LLC PO Box 236 Lyndeborough, NH 03082 T/F: 1.603.654.7956 info@clearview-rmr.com

* BISNIS is providing this information solely as a courtesy to its clients and makes no endorsements, representations, or warranties as to Clearview RMR, LLC, or the veracity of the information provided by it.

Proper Use – This document is only for the internal use of the company or organization identified as the Client. Distribution to other parties, in whole or in part, is strictly prohibited.

Disclaimer – This report accurately reflects the data sources that are available to ClearView. The raw data is collected by the Russian State Customs Service and the Federal State Statistics Service. ClearView is not able to guarantee the complete accuracy of the data sources themselves, or any omissions of data that were not available at the time of publishing. This report reflects our best efforts to present a concise overview of the market for the product or products presented herein.



Table of Contents

(TOC headings in blue contain information)

OVERVIEW	4
General Trade Information	4
Import: Summary Table	4
Total Imports by Volume and Value: Monthly Chart - Other	
Total Imports by Volume and Value: Monthly Chart – Gorgonzola and Roquefort	
Average Price: Monthly Chart	
TRADING PARTNERS (COUNTRIES)	
Countries of Origin: Top 5 Chart	6
Countries of Origin: Summary Table	6
Shipping Countries: Top 5 Chart	
Shipping Countries: Summary Table	
Trading Countries: Top 5 Chart	
Trading Countries: Summary Table	
TRANSACTION PREFERENCES	
Delivery Terms: Top 5 Chart	
Delivery Terms: Summary Table	
Delivery Points: Top 5 Chart	
Delivery Points: Summary Table	
Customs Point: Top 5 Chart	
Customs Point: Summary Table	
Customs Regime: Top 5 Chart	
Customs Regime: Summary Table	
Transaction Character: Top 5 Chart	
Transaction Character: Summary Chart	
Transaction Currency: Top 5 Chart	
Transaction Currency: Summary Chart	
Russian Banks Servicing Transactions: Top 5 Chart	
Russian Banks Servicing Transactions: Summary Table	
REGIONAL DESTINATIONS	
Destination – Federal District: Top 5 Chart	
Destination – Federal District: Summary Table	
Destination – Economic Region: Top 5 Chart	
Destination – Economic Region: Summary Table	
Destination – Oblast / Krai / Republic (OKR): Top 5 Chart	
Destination – Oblast / Krai / Republic (OKR): Table	
TRANSPORTATION PREFERENCES	
Transport/Carrier Flag: Top 5 Chart	
Transport/Carrier Flag: Summary Table	
Types of Transport to Border: Top 5 Chart	
Types of Transport to Border: Summary Table	
Types of Domestic Transport: Top 5 Chart	
Types of Domestic Transport: Summary Table	
Transport Container Code: Chart	
Transport Container Code: Summary Table	
RADE PARTICIPANTS (COMPANIES)	
IMPORTERS	
Importer: Top 5 Market Share by Volume (Chart)	
	2
	2



Importer: Top 5 Quarterly Totals by Volume (Chart)	
Importer: Summary Table	
SUPPLIERS	
Supplier: Top 5 Market Share by Volume (Chart)	
Supplier: Top 5 Quarterly Totals by Volume (Chart)	
Supplier: Summary Table	
Producers	
Producer: Top 5 Market Share by Volume (Chart)	
Producer: Top 5 Quarterly Totals by Volume (Chart)	
Producer: Summary Table	
CONTACTS	20
Importer (Name, Address)	
Supplier, Trader, Producer (Name, Address)	

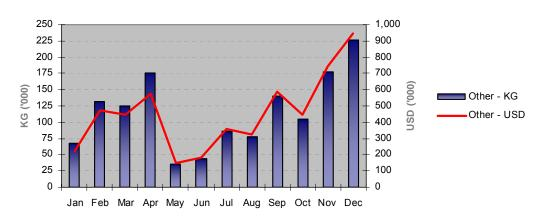
Overview

General Trade Information

Import: Summary Table

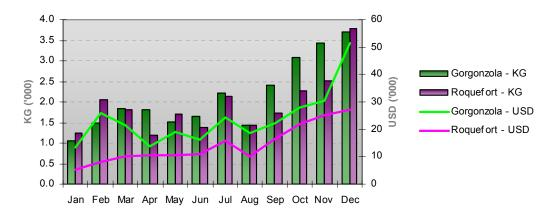
TNVED	Description	KG	USD	USD/KG	% of Total KG	% of Total USD
040640	Blue-veined cheeses	<u>1,439,161</u>	<u>5,914,600.00</u>	4.110	100.00%	100.00%
0406409000 0406405000	Other Gorgonzolla	1,390,313 25,603	5,458,256.00 171,391.00	3.926 6.694	96.61% 1.78%	92.28% 2.90%
0406401000	Roquefort	23,245	284,953.00	12.259	1.62%	4.82%
	# Importers	68				
	# Suppliers / Traders / Producers	92				
	# Countries	29				
	# Transactions	1224				

Total Imports by Volume and Value: Monthly Chart - Other



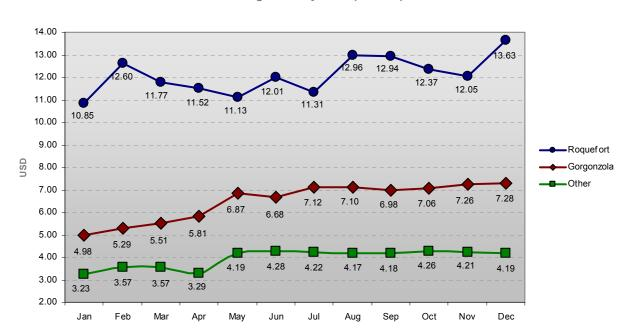
Monthly Volume and Value - Other

Total Imports by Volume and Value: Monthly Chart – Gorgonzola and Roquefort



Monthly Volume and Value: Gorgonzola and Roquefort

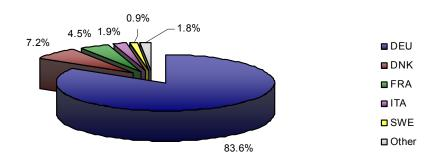
Average Price: Monthly Chart



Average Monthly Price (USD/KG)

Trading Partners (Countries)

Countries of Origin: Top 5 Chart



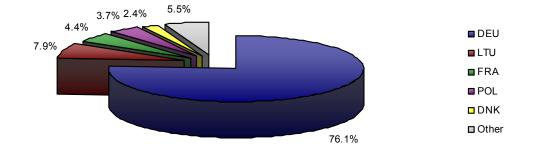
Top 5 Countries of Origin by Volume

Countries of Origin: Summary Table

Countries of Origin	KG	USD	USD/KG	% of Total KG	% of Total USD
DEU	1,203,565	4,523,558.00	3.758	83.63%	76.48%
DNK	103,628	414,667.00	4.001	7.20%	7.01%
FRA	65,468	618,838.00	9.453	4.55%	10.46%
ITA	27,913	182,649.00	6.544	1.94%	3.09%
SWE	12,987	49,774.00	3.833	0.90%	0.84%
ESP	11,029	30,883.00	2.800	0.77%	0.52%
AUT	7,571	45,912.00	6.064	0.53%	0.78%
FIN	6,721	47,270.00	7.033	0.47%	0.80%
LVA	250	862.00	3.448	0.02%	0.01%
POL	18	131.00	7.278	0.00%	0.00%
NLD	8	48.00	6.000	0.00%	0.00%
LTU	3	8.00	2.667	0.00%	0.00%
	1,439,161	5,914,600.00	4.110	100.00%	100.00%

Shipping Countries: Top 5 Chart



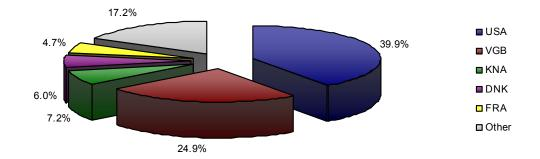


Shipping Countries: Summary Table

Shipping Countries	KG	USD	USD/KG	% of Total KG	% of Total USD
DEU	1,094,996	4,126,647.00	3.769	76.09%	69.77%
LTU	113,052	423,496.00	3.746	7.86%	7.16%
FRA	63,943	605,012.00	9.462	4.44%	10.23%
POL	53,397	214,683.00	4.021	3.71%	3.63%
DNK	34,148	153,118.00	4.484	2.37%	2.59%
EST	24,114	90,995.00	3.774	1.68%	1.54%
LVA	14,209	59,968.00	4.220	0.99%	1.01%
ITA	13,067	84,712.00	6.483	0.91%	1.43%
SWE	7,588	29,788.00	3.926	0.53%	0.50%
AUT	7,571	45,912.00	6.064	0.53%	0.78%
FIN	6,814	48,489.00	7.116	0.47%	0.82%
NLD	6,050	30,447.00	5.033	0.42%	0.51%
???	193	1,202.00	6.228	0.01%	0.02%
USA	19	131.00	6.895	0.00%	0.00%
	1,439,161	5,914,600.00	4.110	100.00%	100.00%

Trading Countries: Top 5 Chart





Trading Countries: Summary Table

Trading Countries	KG	USD	USD/KG	% of Total KG	% of Total USD
USA	574,737	2,106,366.00	3.665	39.94%	35.61%
VGB	358,018	1,461,685.00	4.083	24.88%	24.71%
KNA	104,088	391,703.00	3.763	7.23%	6.62%
DNK	86,709	235,867.00	2.720	6.02%	3.99%
FRA	67,590	629,265.00	9.310	4.70%	10.64%
GBR	60,763	245,118.00	4.034	4.22%	4.14%
CYP	40,684	172,555.00	4.241	2.83%	2.92%
FIN	33,884	149,938.00	4.425	2.35%	2.54%
IRL	31,174	124,803.00	4.003	2.17%	2.11%
NLD	16,029	64,612.00	4.031	1.11%	1.09%
SYC	14,789	59,517.00	4.024	1.03%	1.01%
GIB	14,597	58,814.00	4.029	1.01%	0.99%
DEU	11,222	66,746.00	5.948	0.78%	1.13%
AUT	7,571	45,912.00	6.064	0.53%	0.78%
ITA	6,419	40,644.00	6.332	0.45%	0.69%
PAN	4,289	17,373.00	4.051	0.30%	0.29%
CHE	2,696	17,734.00	6.578	0.19%	0.30%
BLZ	2,588	10,352.00	4.000	0.18%	0.18%
LUX	729	12,597.00	17.280	0.05%	0.21%
LVA	263	895.00	3.403	0.02%	0.02%
???	212	1,333.00	6.288	0.01%	0.02%
RUS	92	640.00	6.957	0.01%	0.01%
POL	18	131.00	7.278	0.00%	0.00%
	1,439,161	5,914,600.00	4.110	100.00%	100.00%



Transaction Preferences

Delivery Terms: Top 5 Chart

not available in sample report

Delivery Terms: Summary Table

not available in sample report

Delivery Points: Top 5 Chart

not available in sample report

Delivery Points: Summary Table

not available in sample report

Customs Point: Top 5 Chart

not available in sample report

Customs Point: Summary Table

not available in sample report

Customs Regime: Top 5 Chart

not available in sample report

Customs Regime: Summary Table

not available in sample report

Transaction Character: Top 5 Chart

not available in sample report

Transaction Character: Summary Chart

not available in sample report

Transaction Currency: Top 5 Chart

not available in sample report

Transaction Currency: Summary Chart

not available in sample report

Russian Banks Servicing Transactions: Top 5 Chart

not available in sample report

Russian Banks Servicing Transactions: Summary Table

not available in sample report

Regional Destinations

Destination – Federal District: Top 5 Chart

not available in sample report



Destination – Federal District: Summary Table

not available in sample report

Destination – Economic Region: Top 5 Chart

not available in sample report

Destination – Economic Region: Summary Table

not available in sample report

Destination – Oblast / Krai / Republic (OKR): Top 5 Chart

not available in sample report

Destination – Oblast / Krai / Republic (OKR): Table

not available in sample report

Transportation Preferences

Transport/Carrier Flag: Top 5 Chart

not available in sample report

Transport/Carrier Flag: Summary Table

not available in sample report

Types of Transport to Border: Top 5 Chart

not available in sample report

Types of Transport to Border: Summary Table

not available in sample report

Types of Domestic Transport: Top 5 Chart

not available in sample report

Types of Domestic Transport: Summary Table

not available in sample report

Transport Container Code: Chart

not available in sample report

Transport Container Code: Summary Table

not available in sample report

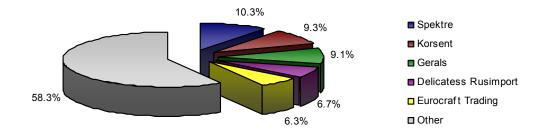


Trade Participants (Companies)

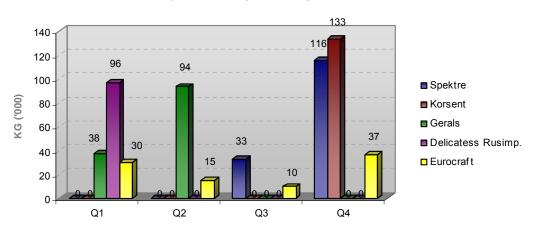
Importers

Importer: Top 5 Market Share by Volume (Chart)





Importer: Top 5 Quarterly Totals by Volume (Chart)



Top 5 Quarterly Totals by Volume

Importer: Summary Table

Importer / Buyer	KG	USD	USD/KG	% of Total KG	% of Total USD
Spoktro 000	149 507	not available in	not available in	10 2250/	not available in sample
Spektre OOO	148,597	sample report not available in	sample report not available in	10.325%	report not available in sample
Korsent OOO	133,242	sample report	sample report	9.258%	report
		not available in	not available in		not available in sample
Gerals OOO	131,051	sample report	sample report	9.106%	report
Delicatess Rusimport OOO	96,482	not available in sample report	not available in sample report	6.704%	not available in sample report
Delicatess Rusimport 000	50,402	not available in	not available in	0.70470	not available in sample
Eurocraft Trading OOO	91,076	sample report	sample report	6.328%	report
K	04 504	not available in	not available in	- 0700/	not available in sample
Korrespondensia OOO	84,561	sample report not available in	sample report not available in	5.876%	report not available in sample
Admiral OOO	82,830	sample report	sample report	5.755%	report
		not available in	not available in		not available in sample
Yusta OOO	61,578	sample report	sample report	4.279%	report
STK Scanditrel OOO	47,337	not available in sample report	not available in sample report	3.289%	not available in sample report
STR Scaliditier 000	47,557	not available in	not available in	5.20970	not available in sample
Techpromsystem OOO	45,113	sample report	sample report	3.135%	report
		not available in	not available in		not available in sample
Lactalis Vostok ZAO	35,578	sample report	sample report	2.472%	report
Triumph OOO	32,988	not available in sample report	not available in sample report	2.292%	not available in sample report
	02,000	not available in	not available in	2.20270	not available in sample
Melsot OOO	29,928	sample report	sample report	2.080%	report
	07.047	not available in	not available in	4.000%	not available in sample
Relief OOO	27,317	sample report not available in	sample report not available in	1.898%	report not available in sample
Metex OOO	27,163	sample report	sample report	1.887%	report
		not available in	not available in		not available in sample
TIS 000	25,301	sample report	sample report	1.758%	report
Prior 000	22,157	not available in sample report	not available in sample report	1.540%	not available in sample report
	22,157	not available in	not available in	1.54070	not available in sample
Kabpa OOO	21,396	sample report	sample report	1.487%	report
	10.070	not available in	not available in		not available in sample
Lisma OOO	19,352	sample report not available in	sample report not available in	1.345%	report not available in sample
Yanus OOO	16,105	sample report	sample report	1.119%	report
	-,	not available in	not available in		not available in sample
Neron OOO	16,029	sample report	sample report	1.114%	report
Promimtek OOO	15,638	not available in	not available in	1.087%	not available in sample
FIGHTIMER 000	15,050	sample report not available in	sample report not available in	1.007 %	report not available in sample
Ailand OOO	14,428	sample report	sample report	1.003%	report
		not available in	not available in		not available in sample
Breeze OOO	13,691	sample report not available in	sample report not available in	0.951%	report not available in sample
Pacific OOO	13,271	sample report	sample report	0.922%	report
		not available in	not available in	0.012,0	not available in sample
Taylor OOO	13,012	sample report	sample report	0.904%	report
Tradaaamaraun 000	10 740	not available in	not available in	0.9950/	not available in sample
Tradecomgroup OOO	12,743	sample report not available in	sample report not available in	0.885%	report not available in sample
Unit Intel OOO	12,359	sample report	sample report	0.859%	report
		not available in	not available in		not available in sample
Rusprom OOO	10,379	sample report	sample report	0.721%	report

ClearView RMR, LLC info@clearview-rmr.com



		(/		
		not available in	not available in		not available in sample
Design Style OOO	9,354	sample report	sample report	0.650%	report
Boolgin otyle e e e	0,001	not available in	not available in	0.00070	not available in sample
Luferenko, Kristina Olegovna	8,729	sample report	sample report	0.607%	report
Eulerenne, raiouna elegerna	0,120	not available in	not available in	0.001 /0	not available in sample
Friko OOO	8,479	sample report	sample report	0.589%	report
	0,110	not available in	not available in	0.00070	not available in sample
Standard OOO	7,823	sample report	sample report	0.544%	report
	1,020	not available in	not available in	0.01170	not available in sample
U-Peter OOO	7,315	sample report	sample report	0.508%	report
	.,	not available in	not available in	0100070	not available in sample
Ekor Market OOO	7,013	sample report	sample report	0.487%	report
	.,	not available in	not available in		not available in sample
Valio SPB ZAO	6,721	sample report	sample report	0.467%	report
	- ,	not available in	not available in		not available in sample
Italfoods OOO	6,551	sample report	sample report	0.455%	report
	- ,	not available in	not available in		not available in sample
ABC-Invest OOO	5,873	sample report	sample report	0.408%	report
	,	not available in	not available in		not available in sample
Stabb OOO	5,261	sample report	sample report	0.366%	report
	·	not available in	not available in		not available in sample
Dyuna OOO	5,224	sample report	sample report	0.363%	report
,	,	not available in	not available in		not available in sample
Aeromar ZAO	5,212	sample report	sample report	0.362%	report
		not available in	not available in		not available in sample
Impex Ktz OOO	5,212	sample report	sample report	0.362%	report
		not available in	not available in		not available in sample
Exitrade OOO	4,780	sample report	sample report	0.332%	report
		not available in	not available in		not available in sample
Stroi-Design OOO	4,335	sample report	sample report	0.301%	report
		not available in	not available in		not available in sample
Stroielite OOO	4,329	sample report	sample report	0.301%	report
		not available in	not available in		not available in sample
Profi OOO	4,289	sample report	sample report	0.298%	report
		not available in	not available in		not available in sample
Stupeni-Imp OOO	3,838	sample report	sample report	0.267%	report
		not available in	not available in	0.00-0/	not available in sample
Kontinental OOO	3,389	sample report	sample report	0.235%	report
Fundamental COO	0.050	not available in	not available in	0.0000/	not available in sample
Expolux OOO	3,258	sample report	sample report	0.226%	report
Creational OOO	2.245	not available in	not available in	0.0050/	not available in sample
Grossfood OOO	3,245	sample report	sample report	0.225%	report
Milk Stuff 000	3,148	not available in	not available in	0.219%	not available in sample
Milk Stuff OOO	5,140	sample report not available in	sample report not available in	0.21970	report not available in sample
Odgi TK OOO	2,696	sample report	sample report	0.187%	report
Rossiskaya Optovaya	2,090	not available in	not available in	0.107 /0	not available in sample
Kompaniya OOO	2,588	sample report	sample report	0.180%	report
	2,000	not available in	not available in	0.10070	not available in sample
Olympic OOO	2,506	sample report	sample report	0.174%	report
	_,	not available in	not available in	0111 170	not available in sample
Elkonto OOO	1,854	sample report	sample report	0.129%	report
	.,	not available in	not available in		not available in sample
Arona OOO	1,717	sample report	sample report	0.119%	report
	-	not available in	not available in		not available in sample
Vanguard OOO	1,325	sample report	sample report	0.092%	report
č		not available in	not available in		not available in sample
Tzetrom OOO	913	sample report	sample report	0.063%	report
		not available in	not available in		not available in sample
Integrita OOO	378	sample report	sample report	0.026%	report
-		not available in	not available in		not available in sample
Ratan-M OOO	335	sample report	sample report	0.023%	report .
		not available in	not available in		not available in sample
Stone OOO	308	sample report	sample report	0.021%	report
					10

ClearView RMR, LLC info@clearview-rmr.com

13

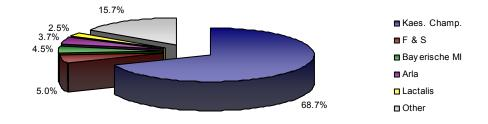


Hochland-Russland OOO Lantan Impex OOO Veles-Trade OOO Galateya OOO	18 13 8 1	not available in sample report not available in sample report not available in sample report not available in sample report	not available in sample report not available in sample report not available in sample report not available in sample report	0.001% 0.001% 0.001% 0.000%	not available in sample report not available in sample report not available in sample report not available in sample report
Dias TF OOO Favorite OOO Spice-Travel OOO	250 148 23	not available in sample report not available in sample report not available in sample report	not available in sample report not available in sample report not available in sample report	0.017% 0.010% 0.002%	not available in sample report not available in sample report not available in sample report

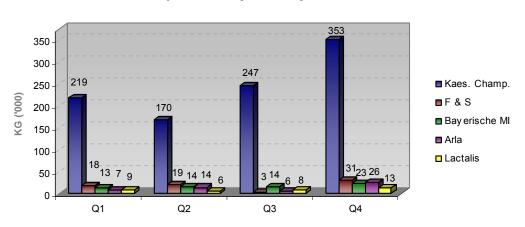
Suppliers

Supplier: Top 5 Market Share by Volume (Chart)





Supplier: Top 5 Quarterly Totals by Volume (Chart)



Top 5 Quarterly Totals by Volume

Supplier: Summary Table

Supplier	KG	USD	USD/KG	% of Total KG	% of Total USD
Kaeserei Champignon Hofmeister GmbH & Co. KG Fude & Serrahn Milchprodukte GmbH & Co. KG	988,902 71,434	not available in sample report not available in sample report not available in	not available in sample report not available in sample report not available in	68.714% 4.964%	not available in sample report not available in sample report not available in
Bayerische Milchindustrie eG	64,467	sample report	sample report	4.479%	sample report

ClearView RMR, LLC info@clearview-rmr.com



		not available in	not available in		not available in
Arla Foods amba	53,385	sample report	sample report	3.709%	sample report
		not available in	not available in		not available in
Lactalis International	35,578	sample report	sample report	2.472%	sample report
Frehauer Faada A/C	00 4 47	not available in	not available in	4.0770/	not available in
Emborg Foods A/S	28,447	sample report	sample report	1.977%	sample report not available in
Rücker GmbH	28,164	not available in sample report	not available in sample report	1.957%	sample report
	20,104	not available in	not available in	1.557 /0	not available in
Bergrader Privatkaeserei GmbH	24,988	sample report	sample report	1.736%	sample report
Bolgrador i mattadooror ombri	21,000	not available in	not available in	1.10070	not available in
Alpenhain Camembert-Werk	23,893	sample report	sample report	1.660%	sample report
	- ,	not available in	not available in		not available in
Bayernland eG	23,845	sample report	sample report	1.657%	sample report
-		not available in	not available in		not available in
Bongrain Export Overseas AS	21,113	sample report	sample report	1.467%	sample report
		not available in	not available in		not available in
Uhrenholt A/S - Cheese & Butter	17,660	sample report	sample report	1.227%	sample report
Alpex Molkereiprodukt Handels	7 574	not available in	not available in	0 5000/	not available in
mbH	7,571	sample report	sample report	0.526%	sample report
	6 701	not available in	not available in	0 467%	not available in
AO Valio	6,721	sample report not available in	sample report not available in	0.467%	sample report not available in
Galbani Egidio SPA	6,497	sample report	sample report	0.451%	sample report
	0,407	not available in	not available in	0.40170	not available in
MS Selection Export	3,838	sample report	sample report	0.267%	sample report
	-,	not available in	not available in		not available in
Cademartori Introbio SPA	3,145	sample report	sample report	0.219%	sample report
		not available in	not available in		not available in
Emborg, DMG, Various	3,104	sample report	sample report	0.216%	sample report
		not available in	not available in		not available in
Allgäuland-Käsereien GmbH	3,094	sample report	sample report	0.215%	sample report
Lille velocie Marteni	0.050	not available in	not available in	0.4000/	not available in
Ullerslev Mejeri	2,856	sample report	sample report	0.198%	sample report
Ital-Market SA	2,696	not available in sample report	not available in sample report	0.187%	not available in sample report
Ital-Market SA	2,090	not available in	not available in	0.107 /0	not available in
Nordex Food A/S	2,588	sample report	sample report	0.180%	sample report
	2,000	not available in	not available in	0.10070	not available in
MAURI EMILIO spa	2,307	sample report	sample report	0.160%	sample report
•		not available in	not available in		not available in
Castelli SPA	2,248	sample report	sample report	0.156%	sample report
		not available in	not available in		not available in
Domaine de Gondole	1,817	sample report	sample report	0.126%	sample report
T F 10 A	4 - 40	not available in	not available in	0.4.400/	not available in
Tomas Export SA	1,716	sample report	sample report	0.119%	sample report not available in
Eurocom S r l	1,703	not available in	not available in	0.118%	
Eurocom S.r.l. oka Import - Export Lebensmittel	1,703	sample report not available in	sample report not available in	0.11070	sample report not available in
GmbH	1,277	sample report	sample report	0.089%	sample report
0	.,	not available in	not available in	0.00070	not available in
IGOR srl	1,146	sample report	sample report	0.080%	sample report
		not available in	not available in		not available in
Bakering Invest International SA	807	sample report	sample report	0.056%	sample report
		not available in	not available in		not available in
Scotberg meierei AS	655	sample report	sample report	0.046%	sample report
		not available in	not available in		not available in
Pari Gastronom	335	sample report	sample report	0.023%	sample report
ST Europa PV	270	not available in	not available in	0.0400/	not available in
ST Europe BV	272	sample report not available in	sample report not available in	0.019%	sample report not available in
Valmieras Piens, a/s	250	sample report	sample report	0.017%	sample report
Hochwald-Nahrungsmittelwerke	200	not available in	not available in	0.01770	not available in
GmbH	221	sample report	sample report	0.015%	sample report

16

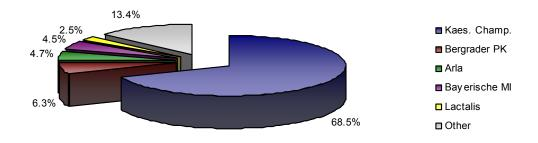


Eurofood SAS Import-Export	148	not available in sample report not available in	not available in sample report not available in	0.010%	not available in sample report not available in
MEDEGHINI spa	100	sample report	sample report	0.007%	sample report
7	o 	not available in	not available in	0.0050/	not available in
Zanetti spa	67	sample report not available in	sample report not available in	0.005%	sample report not available in
Les Fromagers du CAUSSE	22	sample report	sample report	0.002%	sample report
	22	not available in	not available in	0.00270	not available in
AG Food Ltd.	21	sample report	sample report	0.001%	sample report
Fromageries Riches Monts		not available in	not available in		not available in
(Ideval)	19	sample report	sample report	0.001%	sample report
		not available in	not available in	/ - /	not available in
Hochland Polska Sp. z o.o.	18	sample report	sample report	0.001%	sample report
	40	not available in	not available in	0.0040/	not available in
Grand Sales SDB	13	sample report	sample report	0.001%	sample report
FZ Organic Food BV	8	not available in	not available in	0.001%	not available in
FZ Organic Food BV	0	sample report not available in	sample report not available in	0.00176	sample report not available in
Silutes Rambynas, ABF	3	sample report	sample report	0.000%	sample report
	°,	not available in	not available in	0.00070	not available in
Bonneterre	1	sample report	sample report	0.000%	sample report
		not available in	not available in		not available in
Zory Sarl	1	sample report	sample report	0.000%	sample report
	1,439,161	5,914,600.00	4.110	100.000%	100.000%

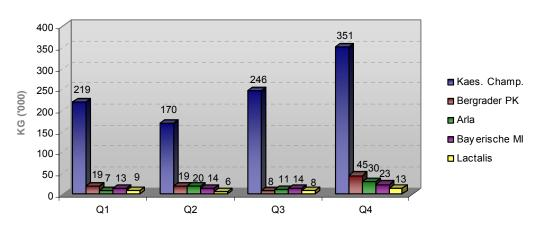
Producers

Producer: Top 5 Market Share by Volume (Chart)





Producer: Top 5 Quarterly Totals by Volume (Chart)



Top 5 Quarterly Totals by Volume



Market Snapshot Report, Russia – Import, Cheese with fat content >52% but <62%, including Maasdam (HS 0406908700), 2004 Client: USFCS Sample – NOT FOR DISTRIBUTION

Producer: Summary Table

Producers	KG	USD	USD/KG	% of Total KG	% of Total USD
Kaeserei Champignon		not available in	not available in		not available in
Hofmeister GmbH & Co. KG	986,275	sample report	sample report	68.531%	sample report
	300,275	not available in	not available in	00.00178	not available in
Bergrader Privatkaeserei GmbH	90,956	sample report	sample report	6.320%	sample report
	90,950	not available in	not available in	0.320%	not available in
Arla Fooda amba	68,123	sample report	sample report	4.734%	sample report
Arla Foods amba	00,123	1 1	, ,	4.73470	/ /
Poveriasha Milahindustria aC	64 467	not available in	not available in	4 4700/	not available in
Bayerische Milchindustrie eG	64,467	sample report	sample report	4.479%	sample report
Lastalia International	25 905	not available in	not available in	2 40 40/	not available in
Lactalis International	35,895	sample report	sample report	2.494%	sample report
	00.000	not available in	not available in	1.070%	not available in
Bayernland eG	26,939	sample report	sample report	1.872%	sample report
		not available in	not available in	4 00004	not available in
Alpenhain Camembert-Werk	23,893	sample report	sample report	1.660%	sample report
		not available in	not available in		not available in
Rücker GmbH	17,140	sample report	sample report	1.191%	sample report
		not available in	not available in		not available in
Tholstrup Cheese A/S	14,938	sample report	sample report	1.038%	sample report
		not available in	not available in		not available in
Bongrain Export Overseas AS	14,223	sample report	sample report	0.988%	sample report
Jhrenholt A/S - Cheese &		not available in	not available in		not available in
Butter	12,478	sample report	sample report	0.867%	sample report
		not available in	not available in		not available in
Emborg Foods A/S	12,077	sample report	sample report	0.839%	sample report
		not available in	not available in		not available in
Jllerslev Mejeri	9,510	sample report	sample report	0.661%	sample report
Fromagerie Bresse Bleu		not available in	not available in		not available in
Bongrain)	8,089	sample report	sample report	0.562%	sample report
(20.9.0)	- ,	not available in	not available in		not available in
Berglandmilch reg. Gen.m.b.H.	7,571	sample report	sample report	0.526%	sample report
	.,	not available in	not available in	0.02070	not available in
AO Valio	6,721	sample report	sample report	0.467%	sample report
	0,721	not available in	not available in	0.10170	not available in
Galbani Egidio SPA	6,551	sample report	sample report	0.455%	sample report
	0,001	not available in	not available in	0.40070	not available in
GOR srl	5,271	sample report	sample report	0.366%	sample report
	5,271	not available in	not available in	0.000 //	not available in
Scotberg meierei AS	4,955	sample report	sample report	0.344%	sample report
bolberg melerer AS	4,355	not available in	not available in	0.544 /8	not available in
AS Solootion Export	3,521	sample report	sample report	0.245%	sample report
MS Selection Export	3,321			0.245%	, ,
Cademartori Introbio SPA	2 1 4 5	not available in	not available in	0.2100/	not available in
	3,145	sample report	sample report	0.219%	sample report
MAURI EMILIO spa	0.007	not available in	not available in	0.4000/	not available in
	2,307	sample report	sample report	0.160%	sample report
	0.000	not available in	not available in	0.4500/	not available in
Castelli SPA	2,269	sample report	sample report	0.158%	sample report
		not available in	not available in		not available in
Tomas Export SA	1,716	sample report	sample report	0.119%	sample report
		not available in	not available in		not available in
Giovanni Colombo spa	1,703	sample report	sample report	0.118%	sample report
ITA ?	1,655	not available in	not available in	0.115%	not available in

ClearView RMR, LLC info@clearview-rmr.com



Market Snapshot Report, Russia – Import, Cheese with fat content >52% but <62%, including Maasdam (HS 0406908700), 2004 Client: USFCS Sample – NOT FOR DISTRIBUTION

		sample report	sample report		sample report
		not available in	not available in		not available in
Fromagère du Livradois	1,611	sample report	sample report	0.112%	sample report
-		not available in	not available in		not available in
Fromageries Bel	1,044	sample report	sample report	0.073%	sample report
		not available in	not available in		not available in
Giglio	1,041	sample report	sample report	0.072%	sample report
		not available in	not available in		not available in
Gabriele Kule	807	sample report	sample report	0.056%	sample report
		not available in	not available in		not available in
LFO	703	sample report	sample report	0.049%	sample report
		not available in	not available in		not available in
Domaine de Gondole	402	sample report	sample report	0.028%	sample report
- · · - · ·		not available in	not available in		not available in
Societe Cartrie	335	sample report	sample report	0.023%	sample report
		not available in	not available in		not available in
Valmieras Piens, a/s	250	sample report	sample report	0.017%	sample report
		not available in	not available in	a a (- a)	not available in
MEDEGHINI spa	248	sample report	sample report	0.017%	sample report
Fromageries Riches Monts		not available in	not available in	a a (= a (not available in
(Ideval)	212	sample report	sample report	0.015%	sample report
		not available in	not available in	0.000%	not available in
Société Fromagère du Livradois	41	sample report	sample report	0.003%	sample report
	05	not available in	not available in	0.000%	not available in
Les Fromagers du CAUSSE	35	sample report	sample report	0.002%	sample report
Lis shi and Dalaha On a s	10	not available in	not available in	0.0040/	not available in
Hochland Polska Sp. z o.o.	18	sample report	sample report	0.001%	sample report
Zenetti ene	13	not available in	not available in	0.001%	not available in
Zanetti spa	15	sample report	sample report	0.001%	sample report
FZ Organic Food BV	8	not available in sample report	not available in sample report	0.001%	not available in
FZ Organic Food BV	0	not available in	not available in	0.001%	sample report not available in
Silutes Rambynas, ABF	3	sample report	sample report	0.000%	sample report
Silutes Rambynas, Abi	5	not available in	not available in	0.000 /0	not available in
Bonneterre	1	sample report	sample report	0.000%	sample report
Bonneterre	I	not available in	not available in	0.00070	not available in
Zory Sarl	1	sample report	sample report	0.000%	sample report
Lory odn	·	sumple report	Sampie report	0.00070	sample report
	1,439,161	5,914,600.00	4,110	100.000%	100.000%
	.,,	0,011,000.00			

Contacts

Importer (Name, Address)

not available in sample report

Supplier, Trader, Producer (Name, Address)

not available in sample report

ClearView RMR, LLC info@clearview-rmr.com