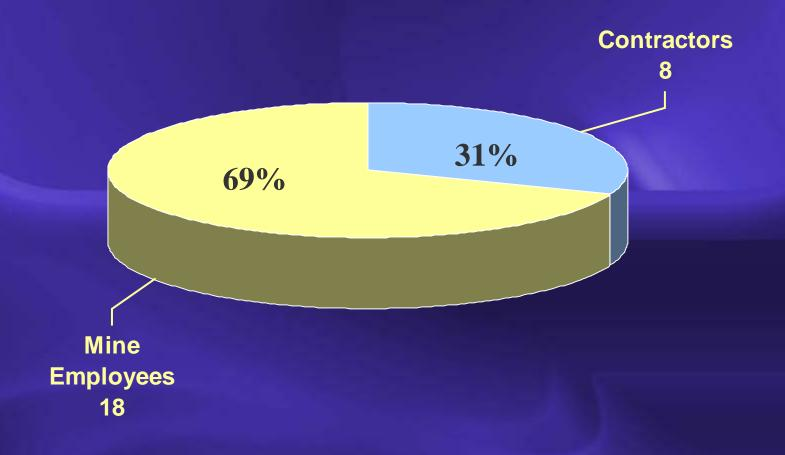
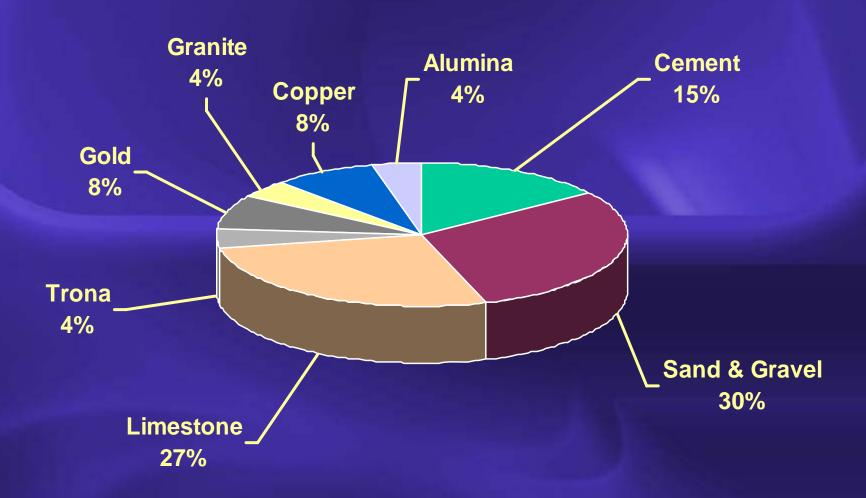
Metal and Nonmetal Fatal Accident Review CY 2004

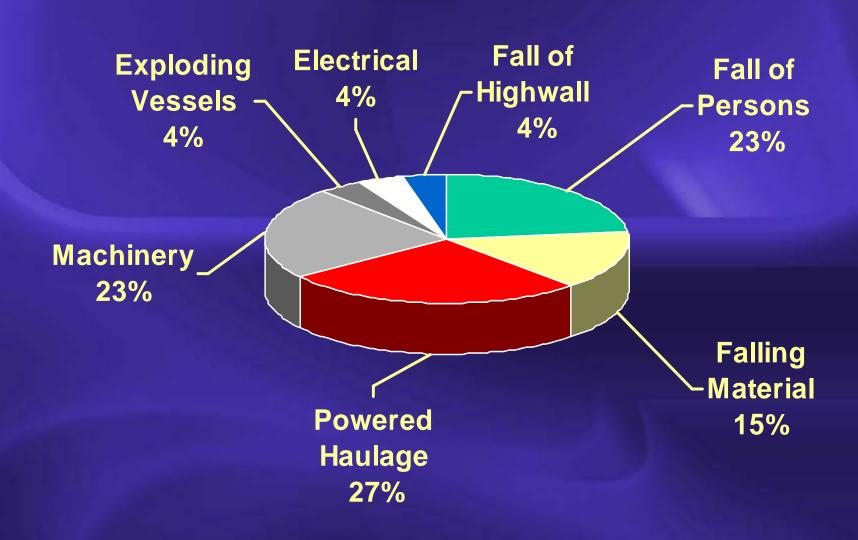
Fatals



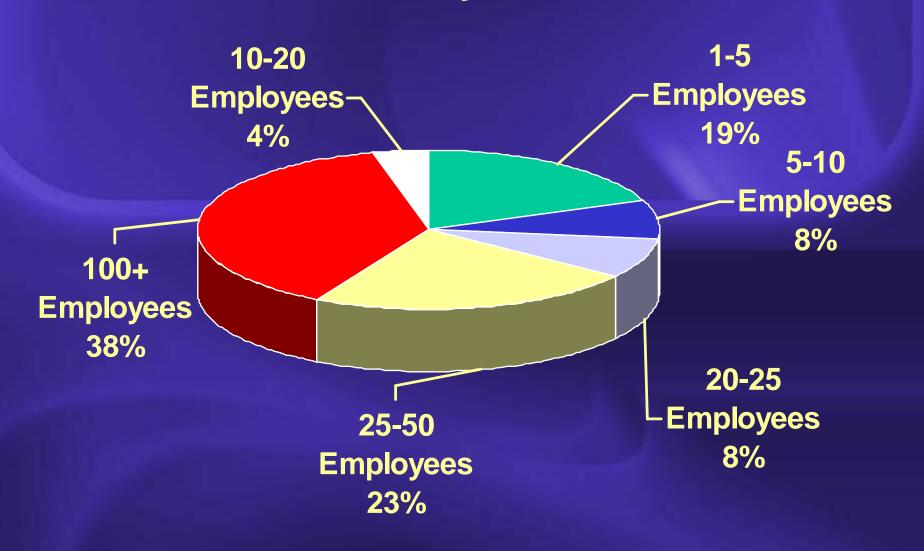
Fatalities by Commodity



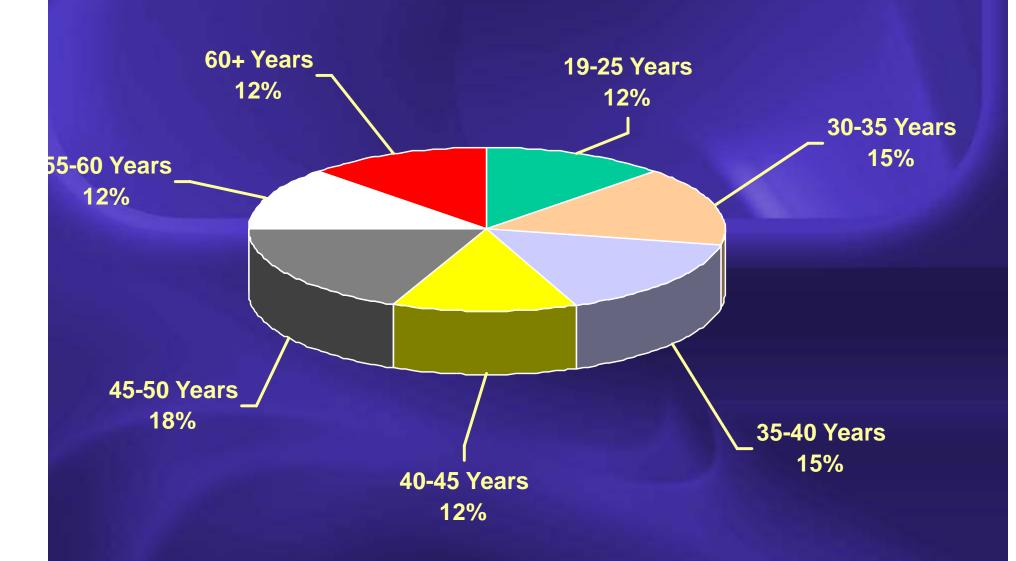
Fatalities by Classification



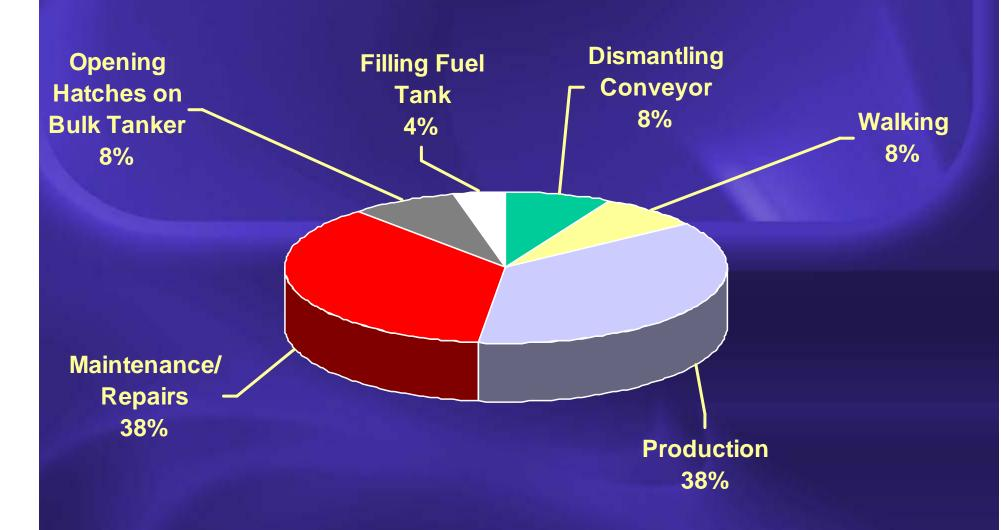
Fatalities by Mine Size



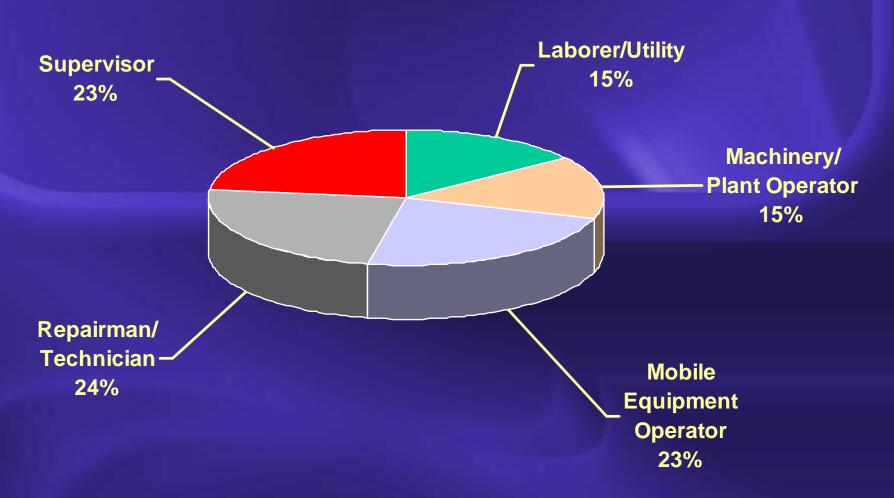
Fatalities by Age



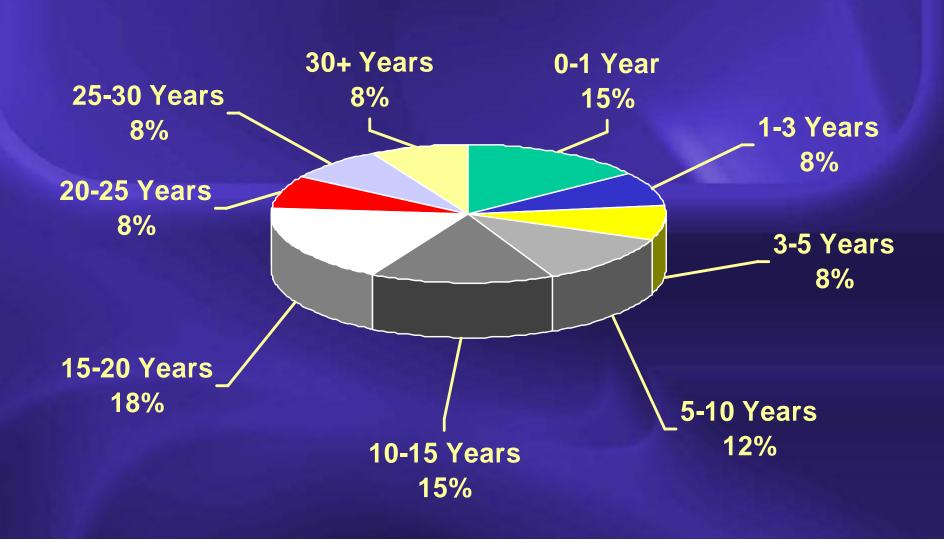
Fatalities by Activity



Fatalities by Occupation



Fatalities by Mining Experience

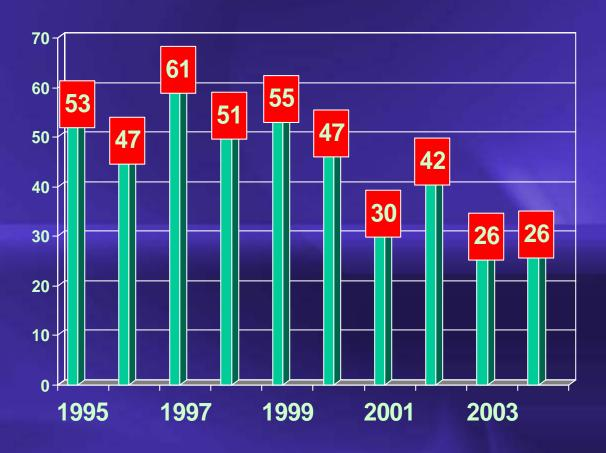


Root Causes



Note: Fatalities may have several causal factors.

MNM Fatalities – 1995-2004



Many fatalities this year in Metal and Nonmetal mines could have been prevented with proper risk assessment. Make sure you're not the next one to go.



STOP, LOOK, ANALYZE, MANAGE RISKS Alert Today, Alive Tomorrow!



Stop - Not so fast! Take a look around. Think through the task.


look - Identify the hazards for each job step.

Analyze - Assess whether you have the knowledge, training, and tools to do the job safely, and determine what else you need.

Manage - Remove or control the hazards and use proper equipment.

Many fatalities this year in Metal and Nonmetal mines could have been prevented with proper risk assessment. Make sure you're not the next one to go.


SLAM Risks - Commit to working safely. Every Job - Every Day - Every Time



Every Job, Every Day, Every Time



2005		
JANUARY	FEBRUARY	MARCH
SMTWTFS	SMTWTFS	SMIWIFS
201 201 201	12345	12345
2345671	6 7 8 9 10 11 12	8 7 8 5 10 11/12
9 10 11 12 13 14 15	13 14 15 16 17 18 19	均每场场行场均
16 17 18 19 20 21 22	20 21 22 23 24 25 26	20 21 22 23 24 25 26
發育2526272826	27.28	27 28 29 30 31
APRIL	MAY	JUNE
1.2	1234587	1234
3458785	8 9 10 11 12 13 14	5 6 7 8 9 10 H
10 11 12 13 14 15 19	15 18 17 18 19 20 21	12 13 14 15 16 17 18
17 18 19 20 21 22 23	22 23 24 25 26 27 28	19 20 21 22 23 24 25
24 25 25 27 28 29 30	29 30 31	26 27 28 29 30
JULY	AUGUST	SEPTEMBER
1.2	123456	123
3 4 5 6 7 8 9	7 8 9 10 11 12 13	4 5 6 7 8 9 10
10 11 12 13 14 15 16	14 15 16 17 18 19 20	11 12 13 14 15 16 17
17 18 19 20 21 22 20	21 22 23 24 25 26 27	18 19 20 21 22 23 24
H 25 28 27 28 29 10	28 29 30 31	25 26 27 28 29 30
OCTOBER	NOVEMBER	DECEMBER
1	12345	123
2345578	6 7 8 9 10 11 12	4 5 6 7 8 8 10
9 10 11 12 13 14 15	13 14 15 18 17 18 19	11 12 13 14 15 16 17
16 17 18 19 20 21 22	20 21 22 20 24 25 26	18 19 20 21 22 23 24
III III 25 26 27 28 29		25 26 27 28 29 30 31
M AT 30 NO. 87 ST. 87	41.44.00.00	44,000,000,000,000,000



Triangle of Success

United States Department of Labor

MSHA

Mine Safety and Health Administration

Compliance Assistance

ENFORCEMENT