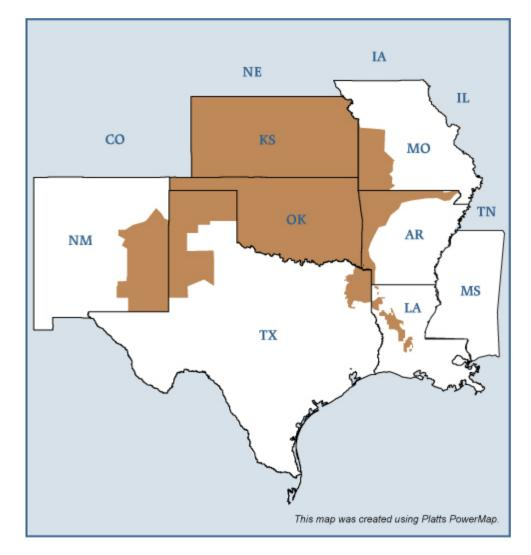
## **Southwest Power Pool Electric Market: Overview and Focal Points**

Federal Energy Regulatory Commission • Market Oversight @ FERC.gov

# **Southwest Power Pool (SPP) Electric Region**



## **Southwest Power Pool Electric Market: Overview and Focal Points**

## Federal Energy Regulatory Commission • Market Oversight @ FERC.gov

## Overview

## Geography

States covered: Kansas, Oklahoma and parts of New Mexico, Texas, Louisiana, Missouri, Mississippi and Arkansas

Reliability region: Southwest Power Pool (SPP)

Balancing authorities: American Electric Power (CSWS), Board of Public Utilities (Kansas City, KS) (KACY), City of Lafayette, LA (LAFA), City Power & Light (Independence, MO) (INDN), Cleco Power, LLC (CLEC), Empire District Electric Company (EDE), Grand River Dam Authority (GRDA), Kansas City Power & Light Company (KCPL), Louisiana Energy & Power Authority (LEPA), Missouri Public Service (MPS), OG+E Electric Services (OGE), Southwestern Power Administration (SPA), Southwestern Public Service Company (SWPS), Sunflower Electric Power Corp. (SECI), West Plains Energy (WPEK), Westar Energy, Inc. (WR), Western Farmers Electric Coop.(WFEC)

Load Zones: American Electric Power (CSWS), Empire District Electric Company (EDE), Grand River Dam Authority (GRDA), Kansas City Board of Public Utilities (KACY), Kansas City P&L Power Supply (KCPL), Oklahoma Gas & Electric Trans. (OKGE), Southwest Public Service (SPS), Sunflower Electric Power Corp. (SECI), West Plains Trans. (WPEK), Westar Energy Generation (WR), Western Farmers Electric Coop. (WFEC)

## **RTO/ISO**

Southwest Power Pool (SPP) (granted RTO status in 2004) provides transmission service on the transmission facilities owned by its members and operates the region's real-time energy imbalance service (EIS) market.

## SPP 2006 State of the Markets Report

Market Monitor: Richard Dillon – Director, Market Development & Analysis Boston Pacific Company, Inc. – External Market Advisor

Market participants trade physical electricity bilaterally, either directly or through brokers, and through the EIS market.

## **Southwest Power Pool Electric Market: Overview and Focal Points**

## Federal Energy Regulatory Commission • Market Oversight @ FERC.gov

#### **Generation/Supply**

Marginal fuel type: Coal and natural gas

Generating capacity (summer 2006): 45,950 MW

Capacity reserve (summer 2006): 3,723 MW

Reserve margin (summer 2006): 9%

#### Demand

All time peak demand: Reliability Footprint: 43.3 GW (set August 14, 2007) Market Footprint: 35.9 GW (set August 14, 2007)

In summer of 2007, demand reached record levels on several occasions due to extremely hot weather.

Peak demand growth: 2.6% (2007–2006)

Summer Peak Demand (GW): 40.5 (2005) 42.2 (2006) 43.3 (2007) Source: Derived from SPP Data.

#### Prices

Annual Average of Platts SPP North Daily Spot Price Index

2004: \$45.19/MWh 2005: \$67.44/MWh 2006: \$55.84/MWh 2007: \$60.21/MWh Federal Energy Regulatory Commission • Market Oversight @ FERC.gov

# **Supply and Demand Statistics for SPP**

Supply Demand Statistics				
	2004	2005	2006	2007
Summer Generating Capacity MW (1)	45,039	45,768	48,267	49,516
Summer Peak Demand MW	39,383	40,451	42,227	43,167
Summer Reserves MW	5,656	5,317	6,040	6,349
Summer Reserve Margin	14%	13%	14%	15%
Annual Load (GWh)	191,829	194,180	205,104	205,675
Annual Net Generation GWh	NA	NA	NA	NA

**Southwest Power Pool Electric Market: Annual Bilateral Prices** 

Federal Energy Regulatory Commission • Market Oversight @ FERC.gov

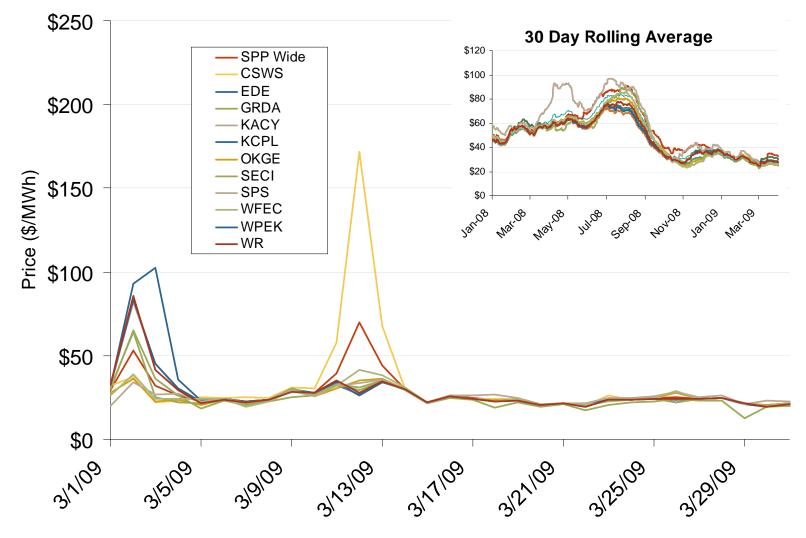
# **Annual Average Bilateral Prices**

Annual Average Day Ahead On Peak Prices	(\$/MWh)					
	2004	2005	2006	2007	2008	5-Year Avg
SPP North	\$45.19	\$67.44	\$55.84	\$60.21	\$68.77	\$59.48
ERCOT North	\$49.55	\$77.14	\$61.03	\$59.53	\$73.42	\$64.13

#### Southwest Power Pool Electric Market: Last Month's RTO Prices

Federal Energy Regulatory Commission • Market Oversight @ FERC.gov

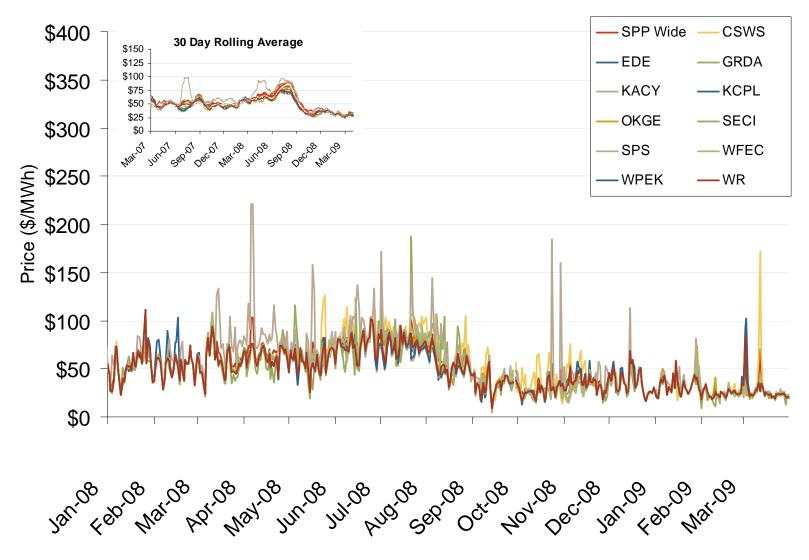
# **Daily Average of SPP Real Time Prices - All Hours**



Source: Derived from SPP data.

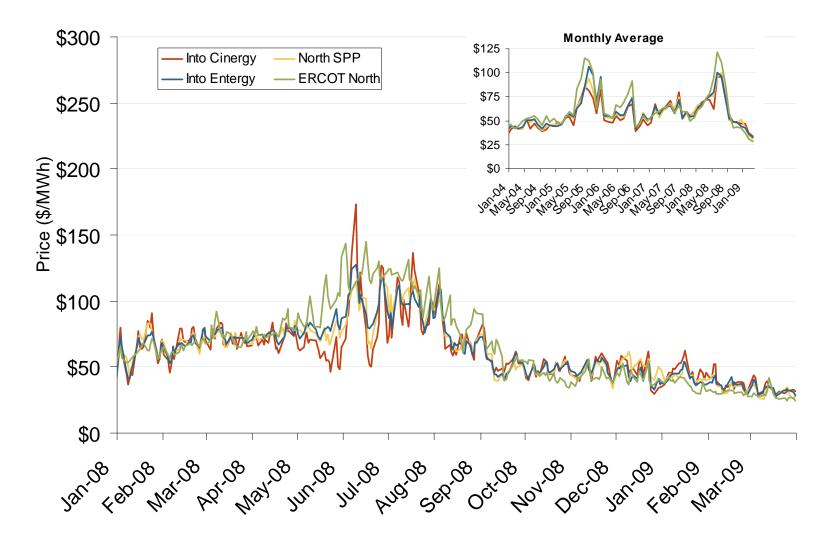
Federal Energy Regulatory Commission • Market Oversight @ FERC.gov

## **Daily Average of SPP Real Time Prices - All Hours**



Federal Energy Regulatory Commission • Market Oversight @ FERC.gov

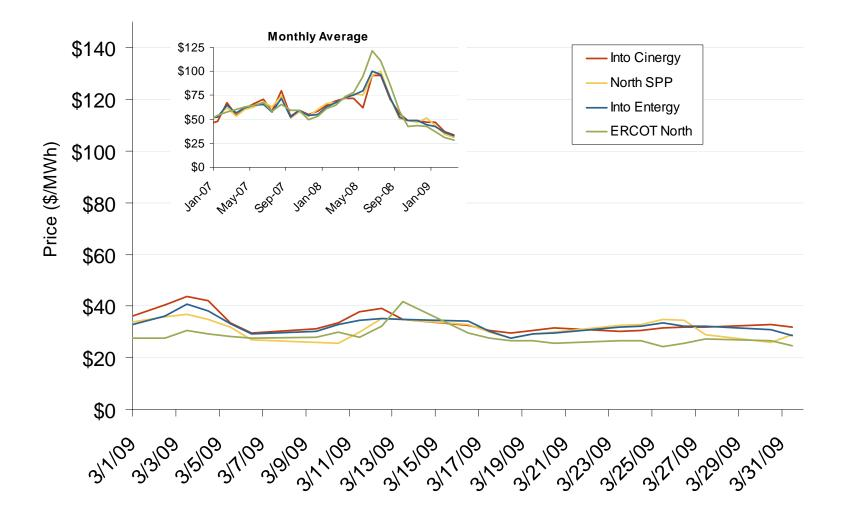
# **Central Daily Bilateral Day-Ahead On-Peak Prices**



## Southwest Power Pool Electric Market: Last Month's Central Bilateral Prices

Federal Energy Regulatory Commission • Market Oversight @ FERC.gov

# **Central Daily Bilateral Day-Ahead On-Peak Prices**

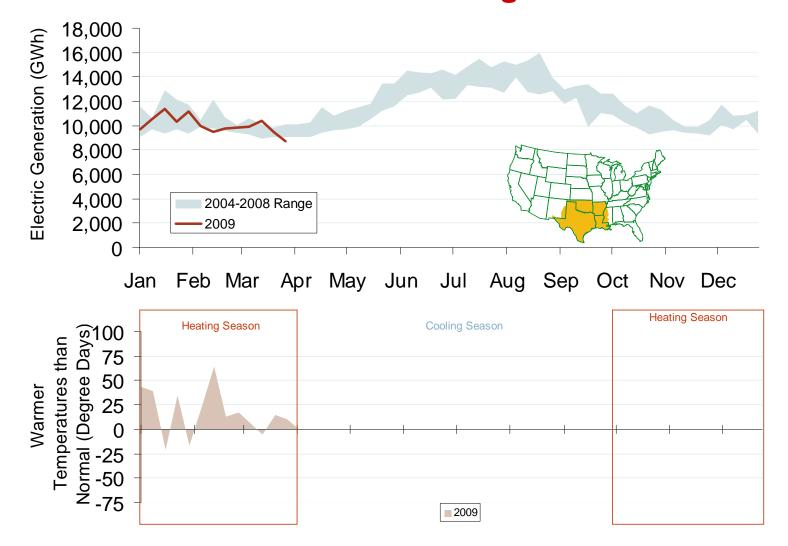


15051

## **Southwest Power Pool Electric Market: Generation Output and Temperatures**

Federal Energy Regulatory Commission • Market Oversight @ FERC.gov

# Weekly Electric Generation Output and Temperatures South Central Region



Source: Derived from EEI and NOAA data.

1118