

Department of the Treasury

Internal Revenue Service

Your Federal Income Tax

For Individuals


Publication 17

Catalog Number 10311G

For use in preparing

2004

Returns



Get forms and other information faster and easier by:

Internet • www.irs.gov

FAX • 703–368–9694 (from your fax machine)



Department of the Treasury

Internal Revenue Service

Your Federal Income Tax

For Individuals

Contents

What's New for 2004	1	Part Five. Standard Deduction and Itemized Deductions
What's New for 2005	1	22 Standard Deduction
		23 Medical and Dental Expenses
Reminders	2	24 Taxes
	_	25 Interest Expense
Introduction	4	26 Contributions
Part One. The Income Tax Return		27 Nonbusiness Casualty and Theft
	7	Losses
1 Filing Information	23	28 Car Expenses and Other Employee
2 Filing Status		Business Expenses 184
3 Personal Exemptions and Dependents	28 37	29 Tax Benefits for Work-Related
4 Decedents	3 <i>1</i> 42	Education
5 Tax Withholding and Estimated Tax	42	30 Miscellaneous Deductions 207
Part Two. Income		31 Limit on Itemized Deductions 214
6 Wages, Salaries, and Other Earnings	50	
7 Tip Income	58	Part Six. Figuring Your Taxes and Credits
8 Interest Income	60	32 How To Figure Your Tax
9 Dividends and Other Corporate	00	33 Tax on Investment Income of Certain
Distributions	68	Minor Children
10 Rental Income and Expenses	72	34 Child and Dependent Care Credit 226
11 Retirement Plans, Pensions, and		35 Credit for the Elderly or the Disabled 236
Annuities	81	36 Child Tax Credit 243
12 Social Security and Equivalent	٥.	37 Education Credits
Railroad Retirement Benefits	87	38 Earned Income Credit 254
13 Other Income		39 Other Credits
To Guilot moonie	٥.	
Part Three. Gains and Losses		2004 Tax Table
14 Basis of Property		2004 Tax Rate Schedules
15 Sale of Property	105	2004 Tax Rate Scriedules
16 Selling Your Home		2004 Tax Computation Worksheet 285
17 Reporting Gains and Losses	116	2001 Tax Comparation Workshoot
		Your Rights as a Taxpayer 286
Part Four. Adjustments to Income		
18 Individual Retirement Arrangements		How To Get Tax Help
(IRAs)		
19 Moving Expenses		Index
20 Alimony		
21 Education-Related Adjustments	144	Order Blank
		(Inside back cover)

All material in this publication may be reprinted freely. A citation to Your Federal Income Tax (2004) would be appropriate. The explanations and examples in this publication reflect the interpretation by the Internal Revenue Service (IRS) of:

- Tax laws enacted by Congress,
- Treasury regulations, and
- Court decisions.

However, the information given does not cover every situation and is not intended to replace the law or change its meaning.

This publication covers some subjects on which a court may have made a decision more favorable to tax-payers than the interpretation by the IRS. Until these differing interpretations are resolved by higher court decisions or in some other way, this publication will continue to present the interpretations by the IRS.

All taxpayers have important rights when working with the IRS. These rights are described in *Your Rights as a Taxpayer* in the back of this publication.

What's New for 2004

This section summarizes important tax changes that took effect in 2004. Most of these changes are discussed in more detail throughout this publication.

Changes are also discussed in Publication 553, Highlights of 2004 Tax Changes.

Higher taxable income limits for using Form 1040A, 1040EZ, and TeleFile. Beginning with the 2004 return, the income limit for using Form 1040A, Form 1040EZ, and TeleFile will increase to taxable income of less than \$100,000. Previously, the limit was taxable income of less than \$50,000. See chapter 1 for other requirements to use these forms.

Tax Computation Worksheet. If your taxable income for 2004 is \$100,000 or more, you will figure your 2004 tax using a new Tax Computation Worksheet, rather than the Tax Rate Schedules. The Tax Computation Worksheet is found on page 285. The Tax Rate Schedules are shown on page 284 so you can see the tax rate that applies to all levels of taxable income. Do not use them to figure your tax.

Standard mileage rates. The standard mileage rate for the cost of operating your car increased to 37.5 cents a mile for all business miles driven. See chapter 28.

The standard mileage rate allowed for use of your car for medical reasons increased to 14 cents a mile. See chapter 23.

The standard mileage rate allowed for use of your car for determining moving expenses increased to 14 cents a mile. See chapter 19.

Retirement savings plans. The following paragraphs highlight changes that affect individual retirement arrangements (IRAs) and pension plans.

Traditional IRA income limits.

If you have a traditional IRA and are covered by a retirement plan at

work, the amount of income you can have and not be affected by the deduction phaseout increases. The amounts vary depending on filing status. See chapter 18.

Limit on elective deferrals. The maximum amount of elective deferrals under a salary reduction agreement that could be contributed to a qualified plan increased to \$13,000 (\$16,000 If you were age 50 or over). However, for SIMPLE plans, the amount increased to \$9,000 (\$10,500 if you were age 50 or over).

Health savings accounts (HSAs). You may be able to deduct contributions made to your health savings account (HSA). HSAs are discussed in Publication 969, Health Savings Accounts and Other Tax-Favored Health Plans.

Deduction for clean-fuel vehicle. You can claim the maximum amount allowed for a clean-fuel vehicle or other clean-fuel vehicle property you placed in service in 2004. The 25% reduction of the maximum amount for 2004 has been eliminated. See Publication 535, chapter 12, for more information on the deduction.

Tax credit for qualified electric vehicle. You can claim the maximum tax credit allowed for a qualified electric vehicle you placed in service in 2004. The 25% reduction of the maximum credit for 2004 has been eliminated. See chapter 39 for more information.

Educator expenses. The deduction as an adjustment to gross income for educator expenses was scheduled to expire at the end of 2003. However, the provision has been extended until the end of 2005. The expenses can be deducted on Form 1040, line 23, or Form 1040A, line 16.

Additional child tax credit. In determining the additional child tax credit, the percentage of taxable earned income taken into account

is increased to 15%. Also, taxable earned income, for this purpose, includes combat pay.

Earned income credit. You can now choose to include combat pay in your earned income for purposes of computing this credit.

Sales tax deduction. You can elect to deduct state and local general sales taxes instead of state and local income taxes as an itemized deduction on Form 1040, Schedule A. See chapter 24 for more information.

Income averaging for farmers and fishermen. Fishermen can elect to use income averaging on Form 1040, Schedule J, Income Averaging for Farmers and Fishermen, to reduce their tax. Also, the benefit of income averaging is extended to farmers and fishermen who owe the alternative minimum tax. See the Instructions for Form 1040, Schedule J for details.

Student loan interest deduction The person legally obligated to make interest payments on a student loan may be able to deduct interest payments on that loan made by someone else. See chapter 21 for more information.

Tuition and fees deduction increased. The amount of qualified education expenses you can take into account in figuring your tuition and fees deduction increased. See chapter 21 for more information.

Hope or lifetime learning credit income limits increased. The amount of income you can have and still receive a Hope or lifetime learning credit has increased. See chapter 37 for more information.

Qualified tuition program (QTP) distributions. You may be able to exclude from income distributions from a QTP established and maintained by an eligible educational institution if the distributions are not more than your qualified

higher education expenses. See chapter 13 for more information.

Certain amounts increased. Some tax items that are indexed for inflation increased for 2004.

Earned income credit (EIC). The maximum amount of income you can earn and still get the earned income credit increased. The amount depends on your filing status and number of children. The maximum amount of investment income you can have and still be eligible for the credit has increased to \$2,650. See chapter 38.

Standard deduction. The standard deduction for taxpayers who do not itemize deductions on Schedule A (Form 1040) has increased. The amount depends on your filing status. See chapter 22.

Exemption amount. You are allowed a \$3,100 deduction for each exemption to which you are entitled. However, your exemption amount could be phased out if you have high income. See chapter 3.

Limit on itemized deduction. Some of your itemized deductions may be limited if your adjusted gross income is more than \$142,700 (\$71,350 if you are married filing separately). See chapter 31.

Tax benefits for adoption. The adoption credit and the maximum exclusion from income of benefits under an employer's adoption assistance program are increased to \$10,390. See Adoption Credit in chapter 39 and Publication 968, Tax Benefits for Adoption.

Social security and Medicare taxes. The maximum wages subject to social security tax (6.2%) increased to \$87,900. All wages are subject to Medicare tax (1.45%).

What's New for 2005

This section summarizes the important changes that take effect in 2005 that could affect your estimated tax payments for 2005. More information on these and other changes can be found in Publication 553.

Retirement savings plans. The following paragraphs highlight changes that affect individual re-

tirement arrangements (IRAs) and pension plans.

Traditional IRA income limits. If you have a traditional IRA and are covered by a retirement plan at work, the amount of income you can have and not be affected by the deduction phaseout increases. The amounts vary depending on filing status.

Limit on elective deferrals.

The maximum amount of elective deferrals under a salary reduction agreement that can be contributed to a qualified plan increases to \$14,000 (\$18,000 if you are age 50 or over). However, for SIMPLE plans, the amount increases to \$10,000 (\$12,000 if you are age 50 or over).

IRA deduction expanded. The amount you, and your spouse if filing jointly, may be able to deduct as an IRA contribution will increase to \$4,000 (\$4,500 if age 50 or older at

the end of 2005). See chapter 18 for more information.

Deduction for clean-fuel vehicle. You can claim the maximum amount allowed for a clean-fuel vehicle or other clean-fuel vehicle property you place in service in 2005. The 50% reduction of the maximum amount for 2005 has been eliminated. See Publication

535, chapter 12, for more information on the deduction.

Tax credit for qualified electric vehicle. You can claim the maximum tax credit allowed for a qualified electric vehicle you place in service in 2005. The 50% reduction of the maximum credit for 2005 has been eliminated. See chapter 39 for more information.

Uniform definition of a child. Beginning in 2005, the definition of "qualified child" for the following tax benefits will change.

- Dependency exemption.
- Head of household filing status.
- Earned income credit (EIC).
- · Child tax credit.
- Child and dependent care credit.

Reminders

Listed below are important reminders and other items that may help you file your 2004 tax return. Many of these items are explained in more detail later in this publication.

Write in your social security number. To protect your privacy, social security numbers (SSNs) are not printed on the peel-off label that comes in the mail with your tax instruction booklet. This means you must enter your SSN in the space provided on your tax form. If you filed a joint return for 2003 and are filling a joint return for 2004 with the same spouse, enter your names and SSNs in the same order as on your 2003 return. See chapter 1.

Taxpayer identification numbers. You must provide the taxpayer identification number for each person for whom you claim certain tax benefits. This applies even if the person was born in 2004. Generally, this number is the person's social security number (SSN). See chapter 1.

Reporting interest and dividends. If you have interest or dividend income of more than \$1,500, you have to file Schedule 1 (Form 1040A) or Schedule B (Form 1040) with your tax return. Also, you cannot file Form 1040EZ if you have more than \$1,500 of taxable interest income.

Tax relief for victims of terrorist attacks. Under the Victims of Terrorism Tax Relief Act of 2001, the federal income tax liability of those killed in the following attacks is forgiven for certain tax years.

- The April 19, 1995, terrorist attack on the Alfred P. Murrah Federal Building (Oklahoma City).
- The September 11, 2001, terrorist attacks.
- The terrorist attacks involving anthrax occurring after September 10, 2001, and before January 2, 2002.

The Act also exempts from federal income tax certain amounts received by survivors.

For more information, see Publication 3920, Tax Relief for Victims of Terrorist Attacks.

Benefits for public safety officer's survivors. A survivor annuity received by the spouse, former spouse, or child of a public safety officer killed in the line of duty will generally be excluded from the recipient's income regardless of the date of the officer's death. The provision applies to a chaplain killed in the line of duty after September 10, 2001. The chaplain must have been responding to a fire, rescue, or emergency as a member or employee of a fire or police department. See chapter 13.

Parent of a kidnapped child. The parent of a child who is presumed by law enforcement authorities to have been kidnapped by someone who is not a family member may be able to take the child into account in determining his or her eligibility for the following.

- Head of household or qualifying widow(er) with dependent child filing status.
- Exemption for dependents.
- · Child tax credit.
- Earned income credit.

See Publication 501, Exemptions, Standard Deduction, and Filing Information and Publication 596, Earned Income Credit (EIC).

Payments received by Holocaust victims. Restitution payments received after 1999 (and certain interest earned on the payments) are not taxable and do not affect the taxability of certain benefits, such as social security benefits. For more details, see chapter 13

Advance earned income credit. If a qualifying child lives with you

and you expect to qualify for the earned income credit in 2005, you may be able to get part of the credit paid to you in advance throughout the year (by your employer) instead of waiting until you file your tax return. See chapter 38.

Sale of your home. Generally, you will only need to report the sale of your home if your gain is more than \$250,000 (\$500,000 if married filing a joint return). See chapter 16.

Retirement planning services. If your employer has a qualified retirement plan, qualified retirement planning services provided for you (or your spouse) by your employer are not included in your income. For more information, see Retirement Planning Services under Fringe Benefits in chapter 6.

Individual retirement arrangements (IRAs). The following paragraphs highlight important reminders that relate to IRAs. See chapter 18 for details.

IRA for spouse. A married couple filing a joint return can contribute up to the maximum amount each to their IRAs, even if one spouse had little or no income.

Spouse covered by plan. Even if your spouse is covered by an employer-sponsored retirement plan, you may be able to deduct contributions to your traditional IRA if you are not covered by an employer plan.

Roth IRA. You may be able to establish a Roth IRA. In this type of IRA, contributions are not deductible but earnings grow tax free and qualified withdrawals are not taxable. You may also be able to convert a traditional IRA to a Roth IRA, but you must include all or part of the taxable converted amount in incame.

Retirement savings contributions credit. If you contribute to an individual retirement arrangement (IRA) or to a retirement plan sponsored by your employer, you may qualify for a tax credit. See Retirement Savings Contributions Credit in chapter 39.

Foreign source income. If you are a U.S. citizen with income from sources outside the United States (foreign income), you must report all such income on your tax return unless it is exempt by U.S. law. This is true whether you reside inside or outside the United States and whether or not you receive a Form W-2 or 1099 from the foreign payer. This applies to earned income (such as wages and tips) as well as unearned income (such as interest, dividends, capital gains, pensions, rents and royalties).

If you reside outside the United States, you may be able to exclude part or all of your foreign source earned income. For details, see Publication 54, Tax Guide for U.S. Citizens and Resident Aliens Abroad.

Child tax credit. You may be able to claim a tax credit for each of your qualifying children under age 17 at the end of the year. See chapter 36.

Health insurance credit. If you are an eligible individual, you can claim a tax credit equal to 65% of the amount you pay for qualified health insurance coverage. See chapter 39.

Joint return responsibility. Generally, both spouses are responsible for the tax and any interest or penalties on a joint tax return. In some cases, one spouse may be relieved of that responsibility for items of the other spouse that were incorrectly reported on the joint return. For details, see Joint responsibility in chapter 2.

Include your phone number on your return. To promptly resolve any questions we have in processing your tax return, we would like to be able to call you. Please enter your daytime telephone number on

your tax form next to your signature.

Third party designee. You can check the "Yes" box in the "Third Party Designee" area of your return to authorize the IRS to discuss your return with a friend, family member, or any other person you choose. This allows the IRS to call the person you identified as your designee to answer any questions that may arise during the processing of your return. It also allows your designee to perform certain actions. See your income tax package for details

Payment of taxes. Make your check or money order payable to "United States Treasury." You can pay your taxes by credit card, using the Electronic Federal Tax Payment System (EFTPS), or, if you file electronically, by electronic funds withdrawal. See chapter 1.

Faster ways to file your return. The IRS offers fast, accurate ways to file your tax return information without filing a paper tax return. You can use IRS *e-file* (electronic filing). For details, see chapter 1.

Free electronic filing. You may be able to file your 2004 taxes online for free thanks to an electronic filing agreement. See chapter 1.

Mailing your return. If you are filing a paper return, you may be mailing your return to a different address because the IRS has changed the filing location for several areas. If you received an envelope with your tax package, please use it. Otherwise, see the last page of this publication for a list of IRS addresses.

Private delivery services. You may be able to use a designated private delivery service to mail your tax returns and payments. See chapter 1 for more information.

Change of address. If you change your address, you should notify the IRS. See *Change of Address*, under *What Happens After I File*, in chapter 1.

Refund on a late filed return. If you were due a refund but you did not file a return, you generally must file your return within 3 years from

the date the return was due (including extensions) to get that refund. See chapter 1 for more information.

Privacy Act and paperwork reduction information. The IRS Restructuring and Reform Act of 1998, the Privacy Act of 1974, and the Paperwork Reduction Act of 1980 require that when we ask you for information we must first tell you what our legal right is to ask for the information, why we are asking for it, how it will be used, what could happen if we do not receive it, and whether your response is voluntary, required to obtain a benefit, or mandatory under the law. A complete statement on this subject can be found in your tax form instruction booklet.

Customer service for taxpayers expanded. The Internal Revenue Service has expanded customer service for taxpayers. Through the agency's Everyday Tax Solutions service, you can set up a personal appointment at the most convenient Taxpayer Assis-

tance Center, on the most convenient business day. See *How To Get Tax Help* in the back of this publication.

Treasury Inspector General for Tax Administration. If you want to confidentially report misconduct, waste, fraud, or abuse by an IRS employee, you can call 1-800-366-4484 (1-800-877-8339 for TTY/TDD users). You can remain anonymous.

Photographs of missing children. The Internal Revenue Service is a proud partner with the National Center for Missing and Exploited Children. Photographs of missing children selected by the Center may appear in this publication on pages that would otherwise be blank. You can help bring these children home by looking at the photographs and calling 1 - 8 0 0 - T H E - L O S T (1-800-843-5678) if you recognize a child.

Introduction

This publication covers the general rules for filing a federal income tax return. It supplements the information contained in your tax form instruction booklet. It explains the tax law to make sure you pay only the tax you owe and no more.

How this publication is arranged. This publication closely follows Form 1040, U.S. Individual Income Tax Return. It is divided into six parts which cover different sections of Form 1040. Each part is further divided into chapters which generally discuss one line of the form.

Figure 1, Finding Form 1040 Information in Publication 17, beginning on the next page shows you line-by-line where the items found on Form 1040 are discussed in this publication. Do not worry if you file Form 1040A or Form 1040EZ. Anything included on a line of either of these forms is also included on Form 1040.

The table of contents inside the front cover and the index in the back of the publication are also useful tools to help you find the information you need.

What is in this publication. The publication begins with the rules for filing a tax return. It explains:

- 1. Who must file a return,
- 2. Which tax form to use,
- 3. When the return is due,
- 4. How to e-file your return, and
- 5. Other general information.

It will help you identify which filing status you qualify for, whether you

can claim any dependents, and whether the income you receive is taxable. The publication goes on to explain the standard deduction, the kinds of expenses you may be able to deduct, and the various kinds of credits you may be able to take to reduce your tax.

Throughout the publication are examples showing how the tax law applies in typical situations. Sample forms and schedules show you how to report certain items on your return. Also throughout the publication are flowcharts and tables that present tax information in an easy-to-understand manner.

Many of the subjects discussed in this publication are discussed in greater detail in other IRS publications. References to those other publications are provided for your information.

Icons. Small graphic symbols, or icons, are used to draw your attention to special information. See Table 1, Legend of Icons, below, for an explanation of each icon used in this publication.

What is not covered in this publication. Some material that you may find helpful is not included in this publication but can be found in your tax form instruction booklet. This includes lists of:

- Where to report certain items shown on information documents, and
- Recorded tax information topics (TeleTax).

If you operate your own business or have other self-employment in-

come, such as from babysitting or selling crafts, see the following publications for more information.

- Publication 334, Tax Guide for Small Business (For Individuals Who Use Schedule C or C-EZ).
- Publication 533, Self-Employment Tax.
- Publication 535, Business Expenses.
- Publication 587, Business
 Use of Your Home (Including
 Use by Daycare Providers).
- Publication 911, Direct Sellers.

IRS mission. Provide America's taxpayers top quality service by helping them understand and meet their tax responsibilities and by applying the tax law with integrity and fairness to all.

Help from the IRS. There are many ways you can get help from the IRS. These are explained under *How To Get Tax Help* in the back of this publication.

- Tax questions. Visit www.irs.gov or call 1-800-829-1040.
- Forms and publications. Visit www.irs.gov to download them, call 1-800- 829-3676, or write to one of the three addresses shown on page 290.

Comments and suggestions.
We welcome your comments about

this publication and your suggestions for future editions.

You can write to us at the following address:

Internal Revenue Service Individual Forms and Publications Branch SE:W:CAR:MP:T:I 1111 Constitution Ave. NW Washington, DC 20224

We respond to many letters by telephone. Therefore, it would be helpful if you would include your daytime phone number, including the area code, in your correspondence.

You can email us at *taxforms@irs.gov. (The asterisk must be included in the address.) Please put "Publications Comment" on the subject line. Although we cannot respond individually to each email, we do appreciate your feedback and will consider your comments as we revise our tax products.

Tax questions. If you have a tax question, visit *www.irs.gov* or call 1-800-829-1040. We cannot answer tax questions at either of the addresses listed above.

Ordering forms and publications. Visit www.irs.gov/form-spubs to download forms and publications, call 1-800-829-3676, or write to one of the three addresses shown under How To Get Tax Help in the back of this publication.

Table 1. Legend of Icons

Icon	Explanation
CAUTION	Items that may cause you particular problems, or an alert about pending legislation that may be enacted after this publication goes to print.
	An Internet site or an email address.
	An address you may need.
RECORDS	Items you should keep in your personal records.
	Items you may need to figure or a worksheet you may need to complete.
	An important phone number.
TIP	Helpful information you may need.

Figure 1—Finding Form 1040 Information in Publication 17

Questions about what to put on a line? Help is on the page number in the circle.

For the year Jan. 1-Dec. 31, 2004, or other tax year beginning , 2004, ending , 20 OMB No. 1545-0074 Your first name and initial Last name Your social security number (See Instructions on page 16) If a joint return, spouse's first name and initial Last name Spouse's social security number	1040		artment of the Treasury—Internal Revenue Individual Income Tax Re		2004	.	(99) IRS Use (nlv—Do no	nt write o	r stanle in this snace	
Vour social security number Spouse's Spo		_			, 200						
Income 48 Attach Formig W-2 Pers. Also attach Formig W-2 Total number of exemptions claimed Total number of exemptions claimed Taxable interest, aftach Schedule B if required W-2 Pers. Also attach Formig W-2 Total number of exemptions claimed Taxable interest, aftach Schedule B if required W-2 Pers. Also attach Formig W-2 Total number of exemptions claimed Taxable interest, aftach Schedule B if required Total numbers of exemptions claimed Taxable interest, Attach Schedule B if required Total numbers of exemptions claimed Taxable interest, Attach Schedule B if required Total number of exemptions claimed Taxable interest, Attach Schedule B if required Total number of exemptions claimed To		Yo	ur first name and initial	Last na	me						
Total number of exemptions Secretary in the presentation Secretary in the presentation Secretary Secret		1								1 1	(15)
Une the RIS Label, Otherwise Part Debt De	IIISTRUCTIONS B	If a	a joint return, spouse's first name and initial	Last na	me				Spous	e's social security r	number
liabel, Otherwise, pilease print E City, town or post office, states, and ZIP code. If you have a foreign actives, see page 16. City, town or post office, states, and ZIP code. If you have a foreign actives, see page 16. You must entire your SSN(s) above. You would not some your spouse of the check only one box. No. Otherwise, file City, town or post office, states, and ZIP code. If you have a foreign active your refund. You would not some your spouse if filing a joint return, want \$3 to go to this fund? You would person in a child but not your dependent, enter his child's and full name here. You would person in a child but not your dependent, enter his child's and full name here. You would person in a child but not your dependent, enter his child's and full name here. You would person in a child but not your dependent, enter his child's and full name here. You would person in a child but not your dependent, enter his child's and full name here. You would person in a child but not your dependent, enter his child's and full name here. You would person in a child but not your dependent, enter his child's and full name here. You would person in a child but not your dependent, enter his child's and full name here. You would person in a child but not your dependent, enter his child's and full name here. You would person in a child but not your dependent, enter his child's and full name here. You would person in a child but not your dependent, enter his child's and full name here. You would person in a child but not your dependent, enter his child's and his full name here. You would person in a child but not your dependent child would not have the his full name here. You would person in a child but not your dependent child would not have the his full name here. You would have the his full name here. You wou			OR REFERENCE		_Y-D(<u> 107 F1</u>	LE :			(15)
City, town or post office, state, and ZIP code. If you have a foreign address, see page 16.		Ho	me address (number and street). If you have	a P.O. bo	x, see page 16	5.	Apt. no	. [Important!	
Presidential Election Campaign Note. Checking "Yes" will not change your tax or reduce your refund. Note. Checking "Yes" will not change your tax or reduce your refund. Do you, or your spouse if filing a joint return, want \$3 top to this fund? Yes No Yes Ye		╙							_ \	-	_
Note. Checking "Yes" will not change your tax or reduce your refund. You Solution Yes No	piodoo piiit	Cit	y, town or post office, state, and ZIP code. If	you have	a foreign addr	ress, se	e page 16.	J			€.
Check conty Seal part Filling Status 1 Single (28) Seal part		Ļ–							Yo	ou Spous	se
Filing Status Check only one box. Check only one one one one box. Check only one one one one one box. Check only one one one one one one one box. Check one	Election Campaign	16	91	•							
Filing Status Check only Sharried filing separately. Enter spouse's SSN above Married filing separately. Enter spouse's SSN above Sharried filing separately. Enter sharried filing sharried fil		, 		Teturi, v		$\overline{}$					
Check only and full name here. ▶ Spouse Exemptions (28) by Courself: If someone can claim you as a dependent, do not check box 6 a	Filing Status		_ (23)	o had inc		; —		,		. , .	, ,
and full name here. ▶ 5 Qualifying widow(er) with dependent child value of the property of th	_		_		(24))	•	a but not	your u	spendent, enter this	Gilliu 3
Exemptions 29 b Spouse Spo		J [36 3 001		\ —		w(er) with	depen	dent child	
Exemptions(28)			Yourself. If someone can claim y	ou as a	dependent, d	o not	check box 6a		. 1		
Company of the process of the proc	Exemptions (2)	3) b	Spouse						}	No. of children	
Company Com		С	Dependents:								
Total number of exemptions claimed Total number of exemptions and dark under the exemption Total number of exemptions and exemption Total number of exemptions and exemption Total number of exemption Total number of exemptions and exemption Total number of exemption Total n			(1) First name Last name	SOCI	ai security numb	er					
d Total number of exemptions claimed Total number of exemptions claimed Total number of exemptions Total number of					1 1	\vdash			_		/>
d Total number of exemptions claimed Total number of exemptions claimed Total number of exemptions Total number of				+	· · · · · · · · · · · · · · · · · · ·	15)			(243)	Dependents on 6c	
Income 48 Attach Form(s) W2 here. Also attach Forms W-2a and 1099-R if tax was withheld. 10 Taxable refunds, credits, or offsets of state and local income taxes. 10 Taxable refunds, credits, or offsets of state and local income taxes. 11 Alimony received. 12 Useliness income or (loss). Attach Schedule D if required. If not required, check here last and not attach, any payment. Also, please use Form 1040-V. 11 To remain income or (loss). Attach Form 4797 12 Income 13 Capital gain or (losse). Attach Form 4797 15 IR Ad distributions 15a Pensions and annuities 16a 81 16a 81 17 Rental real estate, royalties, partnerships, S corporations, trusts, etc. Attach Schedule E forms 199 18 Form 1040-V. 19 Unemployment compensation 20 Social security benefits, 20a (Bit) b Taxable amount 99 21 Add the amounts in the far right column for lines 7 through 21. This is your total income 24 (Add the amounts of the far right column for lines 7 through 21. This is your total income 24 (Add the amounts of the far right column for lines 7 through 21. This is your total income 24 (Add the amounts of the far right column for lines 7 through 21. This is your total income 25 (Taylor) 199 23 Educator expenses Certain business expenses of reservists, performing artists, and fee-basis government officials. Attach Form 889 29 (Moving expenses. Attach Form 3903 30 One-half of self-employment tax. Attach Schedule E 30 (Mallines 23 through 34a Alimony paid b Recipient's SSN P 36 (Subtract line 35 from line 22. This is your adjusted gross income 5 36 (Subtract line 35 from line 22. This is your adjusted gross income 5 36 (Subtract line 35 from line 22. This is your adjusted gross income 5 36 (Subtract line 35 from line 22. This is your adjusted gross income 5 36 (Subtract line 35 from line 22. This is your adjusted gross income 5 36 (Subtract line 35 from line 22. This is your adjusted gross income 5 36 (Subtract line 35 from line 22. This is your adjusted gross income 5 36 (Subtract line 35 from line 22. This is your adjusted gross				+		+				not entered above	—
Name		А	Total number of exemptions claimed		<u> </u>			ш			
Attach Form(s) W-2 here. Also W-2 here. Also was withheld.			·	· · ·							op
Attach Form(s) W-2 here. Also attach Forms W-2G and 1099-Ri ft ax was withheld. 10 10 11 11 11 11 11 1	Income (48)			. ,	 d					-	$\overline{}$
W-2 here. Also attach Forms W-2G and 1099-R if tax was withheld. 9a G8 10 b Qualified dividends. Attach Schedule B if required 4099-R if tax was withheld. 10 10 83 11 Alimony received. 11 11 (4) <td>Attach Form(c)</td> <td></td> <td></td> <td></td> <td></td> <td>8b</td> <td>· · ·(66) ·</td> <td>·</td> <td></td> <td></td> <td></td>	Attach Form(c)					8b	· · ·(66) ·	·			
W-2G and 1099-R if tax 10 Taxable refunds, credits, or offsets of state and local income taxes 10 11 (41)			-		—(60)	·		<u></u>	9a	(68)	
1099-R if tax was withheld. 11		b	Qualified dividends			9b	(6	9		(m)	
1		10	Taxable refunds, credits, or offsets of	state an	d local incom	ne taxe	s		10	\sim	
13 Capital gain or (loss). Attach Schedule D if required. If not required, check here	was withheld.	11	Alimony received								₩
48 14 Other gains or (losses). Attach Form 4797		12	Business income or (loss). Attach Sch	edule C	or C-EZ .			· <u>·</u>		$-\sim$	
15a IRA distributions 15a 18a 16a 81 16a 81 16b 81	(49)				uired. If not r	require	d, check here	▶ ⊔		\rightarrow	+
193 14A distributions 16a 81 b Taxable amount 16b 81	48		lar.		a) : : i :					$-\sim$	+
Enclose, but do not attach, any payment. Also, please use Form 1040-V. Add the amounts in the far right column for lines 7 through 21. This is your total income Adjusted Gross Income 17 Rental real estate, royalties, partnerships, S corporations, trusts, etc. Attach Schedule E 18 Farm income or (loss). Attach Schedule F 19 Unemployment compensation 20a Social security benefits, 20a 87 b Taxable amount 21 Other income. List type and amount 22 Educator expenses. 23 Educator expenses 24 Certain business expenses of reservists, performing artists, and fee-basis government officials. Attach Form 2106 or 2106-EZ 18 Educator expenses 24 Certain business expenses of reservists, performing artists, and fee-basis government officials. Attach Form 2106 or 2106-EZ 18 Educator expenses 25 Educator expenses 26 Certain business expenses of reservists, performing artists, and fee-basis government officials. Attach Form 2106 or 2106-EZ 18 Farm income or (loss). Attach Form 2106 or 2106-EZ 28 Educator expenses 29 Educator expenses 20 Certain business expenses of reservists, performing artists, and fee-basis government officials. Attach Form 2106 or 2106-EZ 25 [124] 26 [144] 27 [146] 28 [153] (NEW) 30 One-half of self-employment tax. Attach Schedule SE 31 Self-employed health insurance deduction 32 Self-employed health insurance deduction 33 Penalty on early withdrawal of savings 34 Add lines 23 through 34a 35 Add lines 23 through 34a 36 Subtract line 35 from line 22. This is your adjusted gross income 17 (72) 18 Partition Attach Schedule F 19 Draxble amount 19 95 20b 87 21 Determination of the fer right column for lines 7 through 21. This is your total income 24 (207) 25 [144] 26 [144] 27 [146] 28 [153] (NEW) 30 [162] 31 [1658] 32 [1658] 33 [167] 34 [167] 34 [167] 35 [167] 36 [167] 36 [167] 37 [167] 38 [167] 39 [167] 39 [167] 30 [167] 30 [167] 31 [167] 32 [167] 33 [167] 34 [167] 35 [167] 36 [167] 37 [167] 38 [167] 39 [167] 39 [167] 30 [167] 30 [167] 31 [167]			11 by distributions	$\overline{}$	/ "						+
18	Enclose but do		Terisions and armanes							\sim	_
payment. Also, please use Form 1040-V. 20a Social security benefits. 20a 87 b Taxable amount 21 Other income. List type and amount 22 Add the amounts in the far right column for lines 7 through 21. This is your total income 22 2 2 2 2 2 2 2 2 2 2 2 2 2 2 2 2 2					iporations, tre	J313, 61	o. Attaon oche	dule L			$\overline{}$
20a Social security benefits 20a 87 b Taxable amount 21 Other income. List type and amount 22 Add the amounts in the far right column for lines 7 through 21. This is your total income 22 23 Educator expenses 23 Educator expenses 23 Educator expenses 24 Certain business expenses of reservists, performing artists, and fee-basis government officials. Attach Form 2106 or 2106-EZ IRA deduction 25 IRA deduction 26 Student loan interest deduction 27 Tuition and fees deduction 27 Tuition and fees deduction 28 Health savings account deduction. Attach Form 8889 28 153 NEW 29 (136) 30 One-half of self-employment tax. Attach Schedule SE 30 (162) 31 Self-employed health insurance deduction 31 (158) 32 Self-employed SEP, SIMPLE, and qualified plans 32 Self-employed SEP, SIMPLE, and qualified plans 32 33 Penalty on early withdrawal of savings 34a Alimony paid b Recipient's SSN 34a Alimony paid b Recipient's SSN 34a Malimony paid b Recipient's SSN 34a Malimony paid Subtract line 35 from line 22. This is your adjusted gross income 36 36 36 36 36 36 36 3			, ,						19		
Adjusted Gross Income 22		20a	Social security benefits. 20a	(8:	7) b	Taxabl	e amount		20b	(87)	
Adjusted Gross Income 23	(17)		Other income. List type and amount								<u> </u>
Adjusted Gross 24 Certain business expenses of reservists, performing artists, and fee-basis government officials. Attach Form 2106 or 2106-EZ IRA deduction 25 IRA deduction 26 Student loan interest deduction 27 Tuition and fees deduction 28 Health savings account deduction. Attach Form 8889 29 Moving expenses. Attach Form 3903 20 Moving expenses. Attach Form 3903 30 One-half of self-employment tax. Attach Schedule SE 31 Self-employed health insurance deduction 32 Self-employed SEP, SIMPLE, and qualified plans 33 Penalty on early withdrawal of savings 34 Alimony paid b Recipient's SSN 35 Add lines 23 through 34a 36 Subtract line 35 from line 22. This is your adjusted gross income 24 207 24 207 25 [124] 26 [144] 27 [146] 27 [158] 30 [162] 31 [158] 32 [158] 33 [67] 34 [141] 35 Add lines 23 through 34a		22	Add the amounts in the far right column	for lines	7 through 21			$\overline{}$	22		
Certain Dushiess expenses of reservists, performing artists, and fee-basis government officials. Attach Form 2106 or 2106-EZ IRA deduction	Adjusted	23	Educator expenses			23	(14	"	-		
1		24				04	(207)				
26 Student loan interest deduction		05	=				\sim)	1		
Tuition and fees deduction	moonic						\sim		1		
28 Health savings account deduction. Attach Form 8889 . 29 Moving expenses. Attach Form 3903							146		1		
29 Moving expenses. Attach Form 3903						28	(153) (NEW				
30 One-half of self-employment tax. Attach Schedule SE . 31 Self-employed health insurance deduction			•			29)			
32 Self-employed health insurance deduction		30	= :			30		$\downarrow \downarrow$			
33 Penalty on early withdrawal of savings		31	Self-employed health insurance deduc	ction			(15	8)	_		
34a Alimony paid b Recipient's SSN ►		32	Self-employed SEP, SIMPLE, and qua	ılified pla	ans		<u></u>	+	-		
34a Alimony paid b Recipient's SSN 35 Add lines 23 through 34a							\sim	<u> </u>	-		
36 Subtract line 35 from line 22. This is your adjusted gross income									25		
											+-
	For Disclosure P							11320R	30	Form 1040	

Figure 1—Finding Form 1040 Information in Publication 17, continued

Questions about what to put on a line? Help is on the page number in the circle.

Form 1040 (2004) Page 2						
Tax and	37	Amount from line 36 (adjusted gross income)	37			
Credits	38a	Check ∫ ☐ You were born before January 2, 1940, ☐ Blind. ☐ Total boxes				
Orcaits		if:				
Standard	b	If your spouse itemizes on a separate return or you were a dual-status alien, se 149 e 31 and check here ▶ 38b □				
Deduction for—	39	Itemized deductions (from Schedule A) or your standard deduction (see left margin) .	39 (150)			
	40	Subtract line 39 from line 37	40			
 People who checked any 	41	If line 37 is \$107,025 or less, multiply \$3,100 by the total number of exemptions claimed on				
box on line 38a or 38b or		41 (36)				
who can be claimed as a	42	42				
dependent.	43	Tax (see page 33). Check if any tax is from: a ☐ Form(s) 8814 b ☐ Form 4972	43 (216)			
	44	Alternative minimum tax. Attach Form 6251	44 (217)			
All others:	45	Add lines 43 and 44	45			
Single or Married filing	46	Foreign tax credit. Attach Form 1116 in required	-			
separately,	47	Credit for child and dependent care expenses. Attach Form 2441	1			
\$4,850	48 49	Color for the closely of the disabled. Attach conceded in .	-			
Married filing jointly or	50	Education credits. Attach Form 8863				
Qualifying	51	Child tax credit	-			
widow(er), \$9,700	52	Adoption credit. Attach Form 8839				
Head of	53	Credits from: a ☐ Form 8396 b ☐ Form 8859				
household, \$7,150	54	Other credits. Check applicable box(es): a Form 3800				
Ψί,130) .	b ☐ Form 8801				
(31)	55	Add lines 46 through 54. These are your total credits	55			
	56	Subtract line 55 from line 45. If line 55 is more than line 45, enter -0	56			
Other	57	Self-employment tax. Attach Schedule SE	57			
Taxes	58	Social security and Medicare tax on tip income not reported to employer. Attach Form 4137 .	58 (59)			
laxes	59	Additional tax on IRAs, other qualified retirement plans, etc. Attach Form 5329 if required	59 (132)			
	60	Advance earned income credit payments from Form(s) W-2	60 (263)			
	61	Household employment taxes. Attach Schedule H	61			
	62	Add lines 56 through 61. This is your total tax	62			
Payments Payments	63	Federal income tax withheld from Forms W-2 and 1099 . 63 (42)	-			
	64	2007 Collinated tax payments and amount applied from 2000 return	-			
If you have a qualifying	_65a	NEW 1				
child, attach Schedule EIC.	66	Excess social security and tier 1 RRTA tax withheld 66 270				
Ochedule Elo.	67	Additional child tax credit. Attach Form 8812				
	68	Amount paid with request for extension to file 68 (47)				
	69	Other payments from: a Form 2439 b Form 4136 c Form 8885 . 69 (45)				
	70	Add lines 63, 64, 65a, and 66 through 69. These are your total payments	70			
Refund	71	If line 70 is more than line 62, subtract line 62 from line 70	71 (17)			
Direct deposit?	72a	Amount of line 71 you want refunded to you	72a			
See page 54	b	Routing number	(17)			
and fill in 72b, 72c, and 72d.	► d	Account number				
	73	Amount of line 71 you want applied to your 2005 estimated tax ► 73 47	17)			
Amount You Owe	74 75	Amount you owe. Subtract line 70 from line 62. For details on how to pay Estimated tax penalty (see page 55)	74			
		you want to allow another person to discuss this return with the IRS? Yes. Complete the	following. No			
	Third Party					
Designee	Designee Designee's name Phone no. Personal identification number (PIN)					
Sign		der penalties of perjury, I declare that I have examined this return and accompanying schedules and statements, an				
Here		ef, they are true, correct, and complete. Declaration of preparer (other than taxpayer) is based on all information of w				
Joint return?	You	ur signature Date Your occupation	Daytime phone number			
Keep a copy	_	<u> </u>	()			
for your records.	Spo	puse's signature. If a joint return, both must sign. Date Spouse's occupation				
Paid		parer's Date Check if self-employed self-employed	Preparer's SSN or PTIN			
Preparer's	_	nature self-employed self-employed	L			
Use Only	you	n's name (or EIN ris if self-employed),	1			
	ado	dress, and ZIP code Phone no.	()			
			Form 1040 (2004)			

Page 6

The Income Tax Return

The five chapters in this part provide basic information on the tax system. They take you through the first steps of filling out a tax return— such as deciding what your filing status is, how many exemptions you can take, and what form to file. They also discuss recordkeeping requirements, IRS e-file (electronic filing), certain penalties, and the two methods used to pay tax during the year: withholding and estimated tax.

1.

Filing Information

What's New

Who must file. Generally, the amount of income you can receive before you must file a return has been increased. See Table 1-1, Table 1-2, and Table 1-3 for the specific amounts.

Higher taxable income limits for filing Form 1040A, 1040EZ, and TeleFile. Beginning with the 2004 tax return, you can use Form 1040A, Form 1040EZ, and TeleFile if your taxable income is less than \$100,000. Previously, the limit was taxable income of less than \$50,000.

Mailing your return. You may be mailing your return to a different address this year because the IRS has changed the filing location for several areas. If you received an envelope with your tax package, please use it. Otherwise, see *Where Do I File*, later in this chapter.

Reminders

Alternative filing methods. Rather than filing a return on paper, you may be able to file electronically using IRS *e-file*. Create your own personal identification number (PIN) and file a completely paperless tax return. For more information, see *Does My Return Have To Be on Paper*, later.

Change of address. If you change your address, you should notify the IRS. See *Change of Address*, later, under *What Happens After I File*.

Write in your social security number. You must write your social security number (SSN) in the spaces provided on your tax return. If you file a joint return, write the SSNs in the same order as the names.

Direct deposit of refund. Instead of getting a paper check, you may be able to have your refund deposited directly into your account at a bank or other financial institution. See *Direct Deposit* under *Refunds*, later.

Alternative payment methods. If you owe additional tax, you may be able to pay electronically. See *How To Pay*, later.

Installment agreement. If you cannot pay the full amount due with your return, you may ask to make monthly installment payments. See *Installment Agreement*, later, under *Amount You Owe*.

Service in combat zone. You are allowed extra time to take care of your tax matters if you are a member of the Armed Forces who served in a combat zone, or if you served in the combat zone in support of the Armed Forces. See *Individuals Serving in Combat Zone*, later, under *When Do I Have To File*.

Adoption taxpayer identification number. If a child has been placed in your home for purposes of legal adoption and you will not be able to get a social security number for the child in time to file your return, you may be able to get an adoption taxpayer identification number (ATIN). For more information, see *Social Security Number*, later.

Taxpayer identification number for aliens. If you or your dependent is a nonresident or resident alien who does not have and is not eligible to get a social security number, file Form

W-7, Application for IRS Individual Taxpayer Identification Number, with the IRS. For more information, see *Social Security Number*, later.

Third party designee. You can allow the IRS to discuss your tax return with a friend, family member, or any other person you choose by checking the "Yes" box in the *Third party designee* area of your return. For more information, see *Third Party Designee*, later.

Introduction

This chapter discusses:

- · Whether you have to file a return,
- Which form to use.
- How to file electronically,
- When, how, and where to file your return,
- What happens if you pay too little or too much tax,
- What records you should keep and how long you should keep them, and
- How you can change a return you have already filed.

Table 1-1. 2004 Filing Requirements for Most Taxpayers

IF your filing status is	AND at the end of 2004 you were*	THEN file a return if your gross income was at least**
single	under 65	\$ 7,950
	65 or older	\$ 9,150
married filing jointly***	under 65 (both spouses)	\$15,900
	65 or older (one spouse)	\$16,850
	65 or older (both spouses)	\$17,800
married filing separately	any age	\$ 3,100
head of household	under 65	\$10,250
	65 or older	\$11,450
qualifying widow(er) with	under 65	\$12,800
dependent child	65 or older	\$13,750

^{*} If you were born on January 1, 1940, you are considered to be age 65 at the end of 2004.

^{**} Gross income means all income you received in the form of money, goods, property, and services that is not exempt from tax, including any income from sources outside the United States (even if you may exclude part or all of it). Do not include social security benefits as gross income unless you are married filing a separate return and you lived with your spouse at any time during 2004.

^{***} If you did not live with your spouse at the end of 2004 (or on the date your spouse died) and your gross income was at least \$3,100, you must file a return regardless of your age.

Table 1-2. 2004 Filing Requirements for Dependents

See chapter 3 to find out if someone can claim you as a dependent.

If your parents (or someone else) can claim you as a dependent, and any of the situations below apply to you, you must file a return. (See Table 1-3 for other situations when you must file.)

In this table, **earned income** includes salaries, wages, tips, and professional fees. It also includes taxable scholarship and fellowship grants. (See *Scholarship and Fellowship Grants* in chapter 13.) **Unearned income** includes investment-type income such as taxable interest, ordinary dividends, and capital gain distributions. It also includes unemployment compensation, taxable social security benefits, pensions, annuities, and distributions of unearned income from a trust. **Gross income** is the total of your earned and unearned income.

Caution: If your gross income was \$3,100 or more, you generally cannot be claimed as a dependent unless you were under age 19 **or** a full-time student under age 24. For details, see *Gross Income Test* in chapter 3.

Single dependents—Were you either age 65 or older or blind?

- □ No. You must file a return if any of the following apply.
 - Your unearned income was more than \$800.
 - Your earned income was more than \$4,850.
 - Your gross income was more than the larger of:
 - \$800. or
 - Your earned income (up to \$4,600) plus \$250.
- ☐ Yes. You must file a return if any of the following apply.
 - Your unearned income was more than \$2,000 (\$3,200 if 65 or older and blind).
 - Your earned income was more than \$6,050 (\$7,250 if 65 or older and blind).
 - Your gross income was more than \$1,200 (\$2,400 if 65 or older and blind)
 plus the larger of:
 - \$800, or
 - Your earned income (up to \$4,600) plus \$250.

Married dependents—Were you either age 65 or older or blind?

- □ No. You must file a return if any of the following apply.
 - Your unearned income was more than \$800.
 - Your earned income was more than \$4,850.
 - Your gross income was at least \$5 and your spouse files a separate return and itemizes deductions.
 - Your gross income was more than the larger of:
 - \$800, or
 - Your earned income (up to \$4,600) plus \$250.
- ☐ **Yes.** You must file a return if **any** of the following apply.
 - Your unearned income was more than \$1,750 (\$2,700 if 65 or older and blind).
 - Your earned income was more than \$5,800 (\$6,750 if 65 or older and blind).
 - Your gross income was at least \$5 and your spouse files a separate return and itemizes deductions.
 - Your gross income was more than \$950 (\$1,900 if 65 or older and blind) plus the larger of:
 - \$800, or
 - Your earned income (up to \$4,600) plus \$250.

Do I Have To File a Return?

You must file a federal income tax return if you are a citizen or resident of the United States or a resident of Puerto Rico and you meet the filing requirements for any of the following categories that apply to you.

- Individuals in general. (There are special rules for surviving spouses, executors, administrators, legal representatives, U.S. citizens and residents living outside the United States, residents of Puerto Rico, and individuals with income from U.S. possessions.)
- 2. Dependents.
- 3. Children under age 14.

- 4. Self-employed persons.
- 5. Aliens.

The filing requirements for each category are explained in this chapter.

The filing requirements apply even if you do not owe tax.



Even if you do not have to file a return, it may be to your advantage to do so. See Who Should File, later.



File only one federal income tax return for the year regardless of how many jobs you had, how many Forms W-2

you received, or how many states you lived in during the year.

Individuals—In General

If you are a U.S. citizen or resident, whether you must file a return depends on three factors:

- 1. Your gross income,
- 2. Your filing status, and
- 3. Your age.

To find out whether you must file, see Table 1-1, Table 1-2, and Table 1-3. Even if no table shows that you must file, you may need to file to get money back. (See *Who Should File*, later.)

Gross income. This includes all income you receive in the form of money, goods, property, and services that is not exempt from tax. It also includes income from sources outside the United States (even if you may exclude all or part of it). Common types of income are discussed in *Part Two* of this publication.

Community income. If you are married and your permanent home is in a community property state, half of any income described by state law as community income may be considered yours. This affects your federal taxes, including whether you must file if you do not file a joint return with your spouse. See Publication 555, Community Property, for more information.

Self-employed individuals. If you are self-employed, your gross income includes the amount on line 7 of Schedule C (Form 1040), Profit or Loss From Business, line 1 of Schedule C-EZ (Form 1040), Net Profit From Business, and line 11 of Schedule F (Form 1040), Profit or Loss From Farming. See Self-Employed Persons, later, for more information about your filing requirements.



If you do not report all of your self-employment income, your social security benefits may be lower when you retire.

Filing status. Your filing status depends on whether you are single or married and on your family situation. Your filing status is determined on the last day of your tax year, which is December 31 for most taxpayers. See chapter 2 for an explanation of each filing status.

Age. If you are 65 or older at the end of the year, you generally can have a higher amount of gross income than other taxpayers before you must file. See Table 1-1. You are considered 65 on the day before your 65th birthday. For example, if your 65th birthday is on January 1, 2005, you are considered 65 for 2004.

Surviving Spouses, Executors, Administrators, and Legal Representatives

You must file a final return for a decedent (a person who died) if both of the following are true.

- You are the surviving spouse, executor, administrator, or legal representative.
- The decedent met the filing requirements at the date of death.

For more information on rules for filing a decedent's final return, see chapter 4.

U.S. Citizens and Residents Living Outside the United States

If you are a U.S. citizen or resident living outside the United States, you must file a return if you meet the filing requirements. For information on special tax rules that may apply to you, get Publication 54, Tax Guide for U.S. Citizens and Resident Aliens Abroad. It is available at most U.S. embassies and consulates. Also see *How To Get Tax Help* in the back of this publication.

Residents of Puerto Rico

Generally, if you are a U.S. citizen and a resident of Puerto Rico, you must file a U.S. income tax return if you meet the filing requirements. This is in addition to any legal requirement you may have to file an income tax return for Puerto Rico.

If you are a resident of Puerto Rico for the entire year, gross income does not include income from sources within Puerto Rico, except for amounts received as an employee of the United States or a U.S. agency. If you receive income from Puerto Rican sources that is not subject to U.S. tax, you must reduce your standard deduction. As a result, the amount of income you must have before you are required to file a U.S. income tax return is lower than the applicable amount in Table 1-1 or Table 1-2. For more information, see U.S. taxation and its discussion, Standard deduction, under The Commonwealth of Puerto Rico in Publication 570. Tax Guide for Individuals With Income From U.S. Possessions.

Individuals With Income From U.S. Possessions

If you had income from Guam, the Commonwealth of the Northern Mariana Islands, American Samoa, or the Virgin Islands, special rules may apply when determining whether you must file a U.S. federal income tax return. In addition, you may have to file a return with the individual island government. See Publication 570 for more information.

Dependents

If you are a dependent (one who meets the dependency tests in chapter 3), see Table 1-2 to find whether you must file a return. You also must file if your situation is described in Table 1-3.

Responsibility of parent. Generally, a child is responsible for filing his or her own tax return and for paying any tax on the return. But if a dependent child who must file an income tax return cannot file it for any reason, such as age, then a parent, guardian, or other legally responsible person must file it for the child. If the child cannot sign the return, the parent or guardian must sign the child's name followed by the words "By (your signature), parent for minor child."

Child's earnings. Amounts a child earns by performing services are his or her gross income. This is true even if under local law the child's parents have the right to the earnings and may

actually have received them. If the child does not pay the tax due on this income, the parent is liable for the tax.

Children Under Age 14

If a child's only income is interest and dividends (including capital gain distributions and Alaska Permanent Fund dividends) and certain other conditions are met, a parent can elect to include the child's income on the parent's return. If this election is made, the child does not have to file a return. See *Parent's Election To Report Child's Interest and Dividends* in chapter 33.

Self-Employed Persons

You are self-employed if you:

- Carry on a trade or business as a sole proprietor,
- · Are an independent contractor,
- · Are a member of a partnership, or
- Are in business for yourself in any other way.

Self-employment can include work in addition to your regular full-time business activities, such as certain part-time work you do at home or in addition to your regular job.

You must file a return if your gross income is at least as much as the filing requirement amount for your filing status and age (shown in Table 1-1). Also, you must file Form 1040 and Schedule SE (Form 1040), Self-Employment Tax, if:

- Your net earnings from self-employment (excluding church employee income) were \$400 or more, or
- 2. You had church employee income of \$108.28 or more. (See Table 1-3.)

Use Schedule SE (Form 1040) to figure your self-employment tax. Self-employment tax is comparable to the social security and Medicare tax withheld from an employee's wages. For more information about this tax, get Publication 533, Self-Employment Tax.

Employees of foreign governments or international organizations. If you are a U.S. citizen who works in the United States for an international organization, a foreign government, or a wholly owned instrumentality of a foreign government, and your employer is not required to withhold social security and Medicare taxes from your wages, you must include your earnings from services performed in the United States when figuring your net earnings from self-employment.

Ministers. You must include income from services you performed as a minister when figuring your net earnings from self-employment, unless you have an exemption from self-employment tax. This also applies to Christian Science practitioners and members of a religious order who have not taken a vow of poverty. For more information, get Publication 517, Social Security and Other Information for Members of the Clergy and Religious Workers.

Aliens

Your status as an alien—resident, nonresident, or dual-status—determines whether and how you must file an income tax return.

The rules used to determine your alien status are discussed in Publication 519, U.S. Tax Guide for Aliens.

Resident alien. If you are a resident alien for the entire year, you must file a tax return following the same rules that apply to U.S. citizens. Use the forms discussed in this publication.

Nonresident alien. If you are a nonresident alien, the rules and tax forms that apply to you are different from those that apply to U.S. citizens and resident aliens. See Publication 519 to find out if U.S. income tax laws apply to you and which forms you should file.

Dual-status taxpayer. If you are a resident alien for part of the tax year and a nonresident alien for the rest of the year, you are a dual-status taxpayer. Different rules apply for each part of the year. For information on dual-status taxpayers, see Publication 519.

Who Should File

Even if you do not have to file, you should file a federal income tax return to get money back if any of the following conditions apply.

- 1. You had federal income tax withheld from your pay.
- 2. You qualify for the earned income credit. See chapter 38 for more information.
- You qualify for the additional child tax credit. See chapter 36 for more information.
- You qualify for the health coverage tax credit. See chapter 39 for more information.

Which Form Should I Use?

You must use one of three forms to file your return: Form 1040EZ, Form 1040A, or Form 1040. (But also see *Does My Return Have To Be on Paper*, later.)

Form 1040EZ

Form 1040EZ is the simplest form to use.

You can use Form 1040EZ if all of the following apply.

- Your filing status is single or married filing jointly. If you were a nonresident alien at any time in 2004, your filing status must be married filing jointly.
- You (and your spouse if married filing a joint return) were under age 65 and not blind at the end of 2004. If you were born on January 1, 1940, you are considered to be age 65 at the end of 2004.
- 3. You do not claim any dependents.

Table 1-3. Other Situations When You Must File a 2004 Return

If any of the four conditions listed below apply, you must file a return, even if your income is less than the amount shown in Table 1-1 or Table 1-2.

- 1. You owe any special taxes, such as:
 - Social security or Medicare tax on tips you did not report to your employer. (See chapter 7.)
 - Uncollected social security, Medicare, or railroad retirement tax on tips you reported to your employer. (See chapter 7.)
 - Uncollected social security, Medicare, or railroad retirement tax on your group-term life insurance. This amount should be shown in box 12 of your Form W-2.
 - Alternative minimum tax. (See chapter 32.)
 - Additional tax on a qualified retirement plan, including an individual retirement arrangement (IRA). (See chapter 18.)
 - Additional tax on an Archer MSA or health savings account. (See Publication 969, Health Savings Accounts and Other Tax-Favored Health Plans.)
 - Additional tax on a Coverdell ESA or qualified tuition program. (See Publication 970, Tax Benefits for Education.)
 - Recapture of an investment credit or a low-income housing credit. (See the instructions for Form 4255, Recapture of Investment Credit, or Form 8611, Recapture of Low-Income Housing Credit.)
 - Recapture tax on the disposition of a home purchased with a federally-subsidized mortgage. (See chapter 16.)
 - Recapture of the qualified electric vehicle credit. (See chapter 39.)
 - Recapture of an education credit. (See chapter 37.)
 - Recapture of the Indian employment credit. (See the instructions for Form 8845, Indian Employment Credit.)
 - Recapture of the new markets credit. (See Form 8874, New Markets Credit.)
- 2. You received any advance earned income credit (EIC) payments from your employer. This amount should be shown in box 9 of your Form W-2. (See chapter 38.)
- 3. You had net earnings from self-employment of at least \$400. (See Self-Employed Persons earlier in this chapter.)
- 4. You had wages of \$108.28 or more from a church or qualified church-controlled organization that is exempt from employer social security and Medicare taxes. (See Publication 533.)
- 4. Your taxable income is less than \$100,000.
- Your income is only from wages, salaries, tips, unemployment compensation, Alaska Permanent Fund dividends, taxable scholarship and fellowship grants, and taxable interest of \$1,500 or less.
- 6. You did not receive any advance earned income credit (EIC) payments.
- You do not claim any adjustments to income, such as a deduction for IRA contributions or student loan interest.
- 8. You do not claim any credits other than the earned income credit.
- You do not owe any household employment taxes on wages you paid to a household employee.

You must meet all of these requirements to use Form 1040EZ. If you do not, you must use Form 1040A or Form 1040.

Figuring tax. On Form 1040EZ, you can use only the tax table to figure your tax. You cannot use Form 1040EZ to report any other tax.

Form 1040A

If you do not qualify to use Form 1040EZ, you may be able to use Form 1040A.

You can use Form 1040A if all of the following apply.

- Your income is only from wages, salaries, tips, IRA distributions, pensions and annuities, taxable social security and railroad retirement benefits, taxable scholarship and fellowship grants, interest, ordinary dividends (including Alaska Permanent Fund dividends), capital gain distributions, and unemployment compensation.
- 2. Your taxable income is less than \$100,000.

- Your adjustments to income are for only the following items.
 - a. Educator expenses.
 - b. IRA deduction.
 - c. Student loan interest deduction.
 - d. Tuition and fees deduction.
- 4. You do not itemize your deductions.
- Your taxes are from only the following items.
 - a. Tax Table.
 - b. Alternative minimum tax. (See chapter 32.)
 - Advance earned income credit (EIC) payments, if you received any. (See chapter 38.)
 - d. Recapture of an education credit. (See chapter 37.)
 - e. Form 8615, Tax for Children Under Age 14 With Investment Income of More Than \$1,600.
 - f. Qualified Dividends and Capital Gain Tax Worksheet.
- 6. You claim only the following tax credits.
 - a. The credit for child and dependent care expenses. (See chapter 34.)
 - b. The credit for the elderly or the disabled. (See chapter 35.)
 - c. The child tax credit. (See chapter 36.)
 - d. The additional child tax credit. (See chapter 36.)

- e. The education credits. (See chapter 37.)
- f. The retirement savings contributions credit. (See chapter 39.)
- g. The earned income credit. (See chapter 38.)
- h. The adoption credit. (See chapter 39.)
- You did not have an alternative minimum tax adjustment on stock you acquired from the exercise of an incentive stock option. (See Publication 525, Taxable and Nontaxable Income.)

You must meet all of the above requirements to use Form 1040A. If you do not, you must use Form 1040.

If you meet the above requirements, you can use Form 1040A even if you received employer-provided adoption benefits or dependent care benefits.



If you receive a capital gain distribution that includes unrecaptured section 1250 gain, section 1202 gain, or col-

lectibles (28%) gain, you cannot use Form 1040A. You must use Form 1040.

Form 1040

If you cannot use Form 1040EZ or Form 1040A, you must use Form 1040. You can use Form 1040 to report all types of income, deductions, and credits.

You may have received Form 1040A or Form 1040EZ in the mail because of the return you filed last year. If your situation has changed this year, it may be to your advantage to file Form 1040 instead. You may pay less tax by filing Form 1040 because you can take itemized deductions, some adjustments to income, and credits you cannot take on Form 1040A or Form 1040EZ.

You must use Form 1040 if any of the following apply.

- 1. Your taxable income is \$100,000 or more.
- 2. You itemize your deductions.
- 3. You had income that cannot be reported on Form 1040EZ or Form 1040A, including tax-exempt interest from private activity bonds issued after August 7, 1986.
- You claim any adjustments to gross income other than the adjustments listed earlier under Form 1040A.
- Your Form W-2, box 12, shows uncollected employee tax (social security and Medicare tax) on tips (see chapter 7) or group-term life insurance (see chapter 6).
- You received \$20 or more in tips in any one month and did not report all of them to your employer. (See chapter 7.)
- 7. You claim any credits other than the credits listed earlier under *Form 1040A*.
- You owe the excise tax on insider stock compensation from an expatriated corporation.
- You have to file other forms with your return to report certain exclusions, taxes, or transactions.

Does My Return Have To Be on Paper?

You may be able to file a paperless return using IRS *e-file* (electronic filing). It's so easy, over 61 million taxpayers preferred *e-file* over filing a paper tax return last year.

This section explains how to e-file:

- Using an Authorized IRS e-file Provider,
- Using your personal computer, or
- Using a telephone (TeleFile).

IRS e-file



Table 1-4 lists the benefits of IRS *e-file*. IRS *e-file* uses automation to replace most of the manual steps needed to process paper returns. As a result, the processing of *e-file* returns is faster and more accurate than the processing of paper returns. However, as with a paper return, you are responsible for making sure your return contains accurate information and is filed on time

Using *e-file* does not affect your chances of an IRS examination of your return.

Electronic signatures. Create your own personal identification number (PIN) and use a tax professional or file your own paperless return electronically. If you are married filing jointly, you and your spouse will each need to create a PIN and enter these PINs as your electronic signatures.

A PIN is any combination of five numbers, except five zeros. If you use a PIN, there is nothing to sign and nothing to mail—not even your Forms W-2.

To verify your identity, you will be asked to enter your adjusted gross income (AGI) from your originally filed 2003 income tax return, if applicable. Do not use your AGI from an amended return (Form 1040X), math error notice, or other changed amount from the IRS. AGI is the amount shown on your 2003 Form 1040, line 34; Form 1040A, line 21; Form 1040EZ, line 4; and on the TeleFile Tax Record, line I. If you do not have your 2003 income tax return, call the IRS at 1-800-829-1040 to get a free transcript of your account. You will also be asked to enter your date of birth (DOB). Make sure your DOB is accurate and matches the information on record with the Social Security Administration by checking your annual Social Security Statement.



You cannot sign your return electronically if you are a first-time filer under age 16 at the end of 2004, or if you are

filing Form 3115, 3468 (if attachments are required), 5713, 8283 (if completing Section B), 8332, 8858, or 8885.

For more details on the PIN method, visit www.irs.gov/efile and click on "IRS e-file for Individual Taxpayers."



An Authorized IRS e-file Provider can, with your authorization, generate a PIN for you.

Forms 8453 and 8453-OL. Your return is not complete without your signature. If you are not eligible or choose not to sign your return electronically, you must complete, sign, and file Form 8453, U.S. Individual Income Tax Declaration for an IRS *e-file* Return, or Form 8453-OL, U.S. Individual Income Tax Declaration for an IRS *e-file* Online Return, whichever applies.

State returns. In most states, you can file an electronic state return simultaneously with your federal return. For more information, check with

your local IRS office, state tax agency, tax professional, or the IRS web site at www.irs.gov/efile

Refunds. You can have a refund check mailed to you, or you can have your refund deposited directly to your checking or savings account.

With *e-file*, your refund will be issued in half the time as when filing on paper. If you choose direct deposit, you can receive your refund in as few as 10 days.

As with a paper return, you may not get all of your refund if you owe certain past-due amounts, such as federal tax, state tax, a student loan, or child support. See *Offset against debts* under *Refunds*, later.

Refund inquiries. If you do not receive your refund within 3 weeks after your electronically-filed return was accepted by IRS, see *Past-Due Refund*, later.

Balance due. If you owe tax, you must pay it by April 15, 2005, to avoid late-payment penalties and interest. You can make your payment electronically by credit card or by scheduling an electronic funds withdrawal from your checking or savings account.

See *How To Pay*, later, for information on how to pay the balance due.

Using an Authorized IRS e-file Provider



Many tax professionals electronically file tax returns for their clients. As a taxpayer, you have two options.

- You can prepare your return, take it to an Authorized IRS e-file Provider, and have the provider transmit it electronically to the IRS.
- You can have a tax professional prepare your return and transmit it for you electronically.

Table 1-4. Benefits of IRS e-file

Free File Options!

- At least 60 percent of taxpayers are eligible to use free commercial online tax preparation software to e-file.
- Visit www.irs.gov/efile to see if you qualify and to access these free services offered by the tax software industry (not the IRS).

Fast! Easy! Convenient!

- Get your refund in half the time as paper filers do, even faster and safer with Direct Deposit—in as few as 10 days.
- Sign electronically and file a completely paperless return.
- Receive an electronic proof of receipt within 48 hours that the IRS received your return.
- If you owe, you can e-file and authorize an electronic funds withdrawal or
 pay by credit card. If you e-file before April 15, 2005, you can schedule an
 electronic funds withdrawal from your checking or savings account as late
 as April 15, 2005.
- Prepare and file your federal and state returns together and save time.

Accurate! Secure!

- IRS computers quickly and automatically check for errors or other missing information.
- The chance of being audited does not differ whether you e-file or file a
 paper tax return.
- Your bank account information is safeguarded along with other tax return information. The IRS does not have access to credit card numbers.

You may personally enter your PIN or complete Form 8879, IRS e-file Signature Authorization, to authorize the provider to enter your PIN on your return.

Note. Tax professionals may charge a fee for IRS e-file. Fees may vary depending on the professional and the specific services rendered.

Using Your Personal Computer



You can file your tax return in a fast, easy, convenient way using your personal computer. A computer with a

modem or Internet access and tax preparation software are all you need. You can e-file from the comfort of your home 24 hours a day, 7 days a week. Best of all, you may qualify for Free File.

If you do not qualify for the Free File options, visit our Partners Page for partners that offer other free or low-cost filing options.

IRS approved tax preparation software is available for online use on the Internet, for download from the Internet, and in retail stores.

For information on Free File, Partners Page, and tax preparation software, visit our website at www.irs.gov/efile.

Using a Telephone (TeleFile)



For millions of eligible taxpayers, TeleFile is the easiest way to file. TeleFile allows you to file your simple

federal tax return using a touch-tone telephone. Only taxpayers who met the qualifications for Form 1040EZ in the prior year are eligible to receive the TeleFile tax package for the current year. A TeleFile tax package is automatically mailed to you if you are eligible. TeleFile is completely paperless-there are no forms to mail in. Just follow the instructions in the TeleFile tax package. TeleFile is filed directly with the IRS, usually in 10 minutes, and it's FREE.



Parents: If your children receive a TeleFile tax package, please encourage them to use TeleFile.

Through Employers and Financial Institutions

Some businesses offer free e-file to their employees, members, or customers. Others offer it for a fee. Ask your employer or financial institution if they offer IRS e-file as an employee, member, or customer benefit.

Free Help With Your Return

Free help in preparing your return is available nationwide from IRS-trained volunteers. The Volunteer Income Tax Assistance (VITA) program is designed to help low-income taxpayers and the Tax Counseling for the Elderly (TCE) program is designed to assist taxpayers age 60 or older with their tax returns. Many VITA sites offer free electronic filing and all volunteers will let you know about the credits and deductions you may be entitled to claim. To find a site near

you, call 1-800-829-1040. Or to find the nearest AARP TaxAide site, visit AARP's website at www.aarp.org/taxaide or call 1-888-227-7669. For more information on these programs, go to www.irs.gov and enter keyword "VITA" in the upper right-hand corner.

When Do I Have To File?

April 15, 2005, is the due date for filing your 2004 income tax return if you use the calendar year. For a quick view of due dates for filing a return with or without an extension of time to file (discussed later), see Table 1-5.

If you use a fiscal year (a year ending on the last day of any month except December, or a 52-53-week year), your income tax return is due by the 15th day of the 4th month after the close of your fiscal year.

When the due date for doing any act for tax purposes—filing a return, paying taxes, etc. falls on a Saturday, Sunday, or legal holiday, the due date is delayed until the next business day.

Filing on time. Your paper return is filed on time if it is mailed in an envelope that is properly addressed, has enough postage, and is postmarked by the due date. If you send your return by registered mail, the date of the registration is the postmark date. The registration is evidence that the return was delivered. If you send a return by certified mail and have your receipt postmarked by a postal employee, the date on the receipt is the postmark date. The postmarked certified mail receipt is evidence that the return was delivered.

Private delivery services. If you use a private delivery service designated by the IRS to send your return, the postmark date generally is the date the private delivery service records in its database or marks on the mailing label. The private delivery service can tell you how to get written proof of this date.

The following are designated private delivery services.

- DHL Express (DHL): DHL Same Day Service, DHL Next Day 10:30 am, DHL Next Day 12:00 pm, DHL Next Day 3:00 pm, and DHL 2nd Day Service.
- Federal Express (FedEx): FedEx Priority Overnight, FedEx Standard Overnight, FedEx 2Day, FedEx International Priority, and FedEx International First.

 United Parcel Service (UPS): UPS Next Day Air, UPS Next Day Air Saver, UPS 2nd Day Air, UPS 2nd Day Air A.M., UPS Worldwide Express Plus, and UPS Worldwide Express.



Private delivery services cannot deliver items to P.O. boxes. You must use the U.S. Postal Service to mail any item to an IRS P.O. box address.

Electronically filed returns. If you use IRS e-file, your return is considered filed on time if the authorized electronic return transmitter postmarks the transmission by the due date. An authorized electronic return transmitter is a participant in the IRS e-file program that transmits electronic tax return information directly to the

The electronic postmark is a record of when the authorized electronic return transmitter received the transmission of your electronically filed return on its host system. The date and time in your time zone controls whether your electronically filed return is timely.

Filing late. If you do not file your return by the due date, you may have to pay a failure-to-file penalty and interest. For more information, see Penalties, later. Also see Interest under Amount You Owe.

If you were due a refund but you did not file a return, you generally must file within 3 years from the date the return was due (including extensions) to get that refund.

Nonresident alien. If you are a nonresident alien and earn wages subject to U.S. income tax withholding, your 2004 U.S. income tax return (Form 1040NR or Form 1040NR-EZ) is due by:

- April 15, 2005, if you use a calendar year, or
- The 15th day of the 4th month after the end of your fiscal year if you use a fiscal year.

If you do not earn wages subject to U.S. income tax withholding, your return is due by:

- June 15, 2005, if you use a calendar year,
- The 15th day of the 6th month after the end of your fiscal year, if you use a fiscal

Get Publication 519 for more filing information.

Filing for a decedent. If you must file a final income tax return for a taxpayer who died during

Table 1-5. When To File Your 2004 Return

For U.S. citizens and residents who file returns on a calendar year.

	For Most Taxpayers	For Certain Taxpayers Outside the U.S.
No extension requested	April 15, 2005	June 15, 2005
Automatic extension Form 4868 filed, or credit card payment made	August 15, 2005	August 15, 2005
2nd extension Form 2688 filed after getting automatic extension	October 17, 2005	October 17, 2005

the year (a decedent), the return is due by the 15th day of the 4th month after the end of the decedent's normal tax year. In most cases, for a 2004 return, this will be April 15, 2005. See *Final Return for the Decedent* in chapter 4.

Extensions of Time To File

You may be able to get an extension of time to file your return. Special rules apply for those who were:

- · Outside the United States, or
- · Serving in a combat zone.

Automatic Extension

If you cannot file your 2004 return by the due date, you may be able to get an automatic 4-month extension of time to file.

Example. If your return is due on April 15, 2005, you will have until August 15, 2005, to file.



If you do not pay the tax due by the regular due date (generally, April 15), you will owe interest. You may also be

charged penalties, discussed later.

How to get the automatic extension. You can get the automatic extension by:

- 1. Using IRS e-file (electronic filing), or
- 2. Filing a paper form.

E-file options. There are three ways you can use *e-file* to get an extension of time to file. If you *e-file*, you will get a confirmation number when you complete the transaction. Keep the number with your records.

Complete Form 4868, Application for Automatic Extension of Time To File U.S. Individual Income Tax Return, to use as a worksheet. If you think you may owe tax when you file your return, use *Part II* of the form to estimate your balance due. Do not send Form 4868 to the IRS.

E-file by phone. You can file Form 4868 by phone any time from February 2 through April 15, 2005. You will need to provide certain information from your tax return for 2003. If you wish to make a payment by electronic funds withdrawal, see *Electronic payment options*, under *How To Pay*, later in this chapter.

E-file using your personal computer or a tax professional. You can use a tax software package with your personal computer or a tax professional to file Form 4868 electronically. You will need to provide certain information from your tax return for 2003. If you wish to make a payment by electronic funds withdrawal, see Electronic payment options, under How To Pay, later in this chapter.

E-file and pay by credit card. You can get an extension by paying part or all of your estimate of tax due by using a credit card. You can do this by phone or over the Internet. You do not file Form 4868. See *Credit card*, under *How To Pay*, later in this chapter.

Filing a paper Form 4868. You can get an extension of time to file by filing a paper Form 4868. Mail it to the address shown in the form instructions.

If you want to make a payment with the form, make your check or money order payable to the "United States Treasury." Write your SSN, day-time phone number, and "2004 Form 4868" on your check or money order.

When to file. You must request the automatic extension by the due date for your return. You can file your return any time before the 4-month extension period ends.

When you file your return. Enter any payment you made related to the extension of time to file on line 68, Form 1040. If you file Form 1040EZ or Form 1040A, include that payment in your total payments on line 9 of Form 1040EZ or line 43 of Form 1040A. Also print "Form 4868" and the amount paid in the space to the left of line 9 or line 43.

Extension beyond 4 months. If you get the 4-month extension and you later find that you are not able to file within the 4-month extension period, you may be able to get 2 more months to file, for a total of 6 months.

You can apply for an extension beyond the 4-month extension either by writing a letter to the IRS or by filing Form 2688, Application for Additional Extension of Time To File U.S. Individual Income Tax Return. Except in cases of undue hardship, a request for additional time will not be approved unless you have first used the automatic 4-month extension. Form 2688 or your letter will not be considered if you file it after the extended due date.



You should ask for the extension early so that, if it is not approved, you still will be able to file on time.

To get an extension beyond the automatic 4-month extension, you must give all the following information.

- The reason for requesting the extension.
- The tax year to which the extension applies.
- The length of time needed for the extension.
- Whether another extension of time to file has already been requested for this tax year.

You must sign the request for this extension, or it may be signed by your attorney, CPA, enrolled agent, or a person with a power of attorney. If you are unable to sign the request because of illness or for another good reason, a person with a close personal or business relationship to you can sign for you, stating why you could not sign the request.

E-file. Refer to your tax software package or tax preparer for ways to file Form 2688 electronically. You will need to provide certain information from your tax return for 2003. If you file electronically, do not mail the Form 2688.

Extension approved. If your application for this extension is approved, you will be notified by the IRS.

If the IRS later determines that the statements made on your request for this extension are false or misleading and an extension would not have been approved at the time based on the true facts, the extension will be null and void. You will have to pay the failure-to-file penalty (discussed later under *Civil Penalties*).

Extension not approved. If your application for this extension is not approved, you must file your return by the extended due date of the automatic extension. You may be allowed to file within 10 days of the date of the notice you get from the IRS if the end of the 10-day period is later than the due date. The notice will tell you if the 10-day grace period is granted.

No further extensions. If you are in the United States, an extension of more than 6 months will not be approved.

Individuals Outside the United States

You are allowed an automatic 2-month extension (until June 15, 2005, if you use the calendar year) to file your 2004 return and pay any federal income tax due if:

- 1. You are a U.S. citizen or resident, and
- 2. On the due date of your return:
 - You are living outside of the United States and Puerto Rico, and your main place of business or post of duty is outside the United States and Puerto Rico, or
 - You are in military or naval service on duty outside the United States and Puerto Rico.

However, if you pay the tax due after the regular due date (generally, April 15), interest will be charged from that date until the date the tax is paid.

If you served in a combat zone or qualified hazardous duty area, you may be eligible for a longer extension of time to file. See *Individuals Serving in Combat Zone*, later, for special rules that apply to you.

Married taxpayers. If you file a joint return, only one spouse has to qualify for this automatic extension. If you and your spouse file separate returns, this automatic extension applies only to the spouse who qualifies.

How to get the extension. To use this special automatic extension, you must attach a statement to your return explaining what situation qualified you for the extension. (See the situations listed under (2), earlier.)

Extensions beyond 2 months. If you cannot file your return within the automatic 2-month extension period, you may be able to get an additional 2-month extension, for a total of 4 months. Generally, you must file a paper Form 4868 by the end of the automatic extension period (usually June 15) to get this additional 2-month extension. Write "Taxpayer Abroad" across the top of Form 4868.

This additional 2-month extension of time to file is not a further extension of time to pay. You can use a credit card to pay your estimate of tax due. See *How To Pay*, later in this chapter.

Extension beyond 4 months. If you are still unable to file your return within the 4-month extension period, you may be able to get an extension for 2 more months, for a total of 6 months. See *Extension beyond 4 months*, earlier.

No further extension. An extension of more than 6 months will generally not be granted. However, if you are outside the United States and meet certain tests, you may be granted a longer extension. For more information, see *Further extensions* under *When To File and Pay* in Publication 54.

Individuals Serving in Combat Zone

The deadline for filing your tax return, paying any tax you may owe, and filing a claim for refund is automatically extended if you serve in a combat zone. This applies to members of the Armed Forces, as well as merchant marines serving aboard vessels under the operational control of the Department of Defense, Red Cross personnel, accredited correspondents, and civilians under the direction of the Armed Forces in support of the Armed Forces.

Combat zone. For purposes of the automatic extension, the term "combat zone" includes the following areas.

- 1. The Persian Gulf area, effective January 17, 1991.
- The qualified hazardous duty area of Bosnia and Herzegovina, Croatia, and Macedonia, effective November 21, 1995.
- The qualified hazardous duty area of the Federal Republic of Yugoslavia (Serbia/ Montenegro), Albania, the Adriatic Sea, and the Ionian Sea north of the 39th parallel, effective March 24, 1999.
- 4. Afghanistan, effective September 19, 2001.

See Publication 3, Armed Forces' Tax Guide, for information about other tax benefits available to military personnel serving in a combat zone.

Extension period. The deadline for filing your return, paying any tax due, and filing a claim for refund is extended for at least 180 days after the later of:

- The last day you are in a combat zone or the last day the area qualifies as a combat zone, or
- The last day of any continuous qualified hospitalization for injury from service in the combat zone.

In addition to the 180 days, your deadline is also extended by the number of days you had left to take action with the IRS when you entered the combat zone. For example, you have 3½ months (January 1–April 15) to file your tax return. Any days left in this period when you entered the combat zone (or the entire 3½ months if you entered it before the beginning of the year) are added to the 180 days. See *Extension of Deadline* in Publication 3 for more information.

The above rules on the extension for filing your return also apply when you are deployed outside the United States (away from your permanent duty station) while participating in a designated contingency operation.

How Do I Prepare My Return?

This section explains how to get ready to fill in your tax return and when to report your income and expenses. It also explains how to complete certain sections of the form. You may find Table 1-6 helpful when you prepare your return.

In most cases, based on what you filed last year, the IRS will mail you Form 1040, Form 1040A, or Form 1040EZ with related instructions, or a TeleFile package. Before you fill in the form, look at the form instructions to see if you need, or would benefit from filing, a different form this year. Also see if you need any additional forms or schedules. You may also want to read *Does My Return Have To Be on Paper*, earlier.

If you do not receive a tax return package in the mail, or if you need other forms, you can order them or print them from the Internet. See *How To Get Tax Help* in the back of this publication.

Table 1-6. Six Steps for Preparing Your Return

- 1 Get your records together for income and expenses.
- 2 Get the forms, schedules, and publications you need.
- 3 Fill in your return.
- Check your return to make sure it is correct.
- 5 Sign and date your return.
- Attach all required forms and schedules.

Substitute tax forms. You cannot use your own version of a tax form unless it meets the requirements explained in Publication 1167, General Rules and Specifications for Substitute Forms and Schedules.

Form W-2. If you are an employee, you should receive Form W-2 from your employer. You will need the information from this form to prepare your return. See *Form W-2* under *Credit for Withholding and Estimated Tax* in chapter 5.

If you do not receive Form W-2 by January 31, 2005, contact your employer. If you still do not get the form by February 15, the IRS can help you by requesting the form from your employer. When you request IRS help, be prepared to provide the following information.

- Your name, address (including zip code), and phone number.
- · Your SSN.
- Your dates of employment.
- Your employer's name, address (including zip code), and phone number.

Form 1099. If you received certain types of income, you may receive a Form 1099. For example, if you received taxable interest of \$10 or more, the payer generally must give you a Form 1099-INT. If you have not received it by

January 31, 2005, contact the payer. If you still do not get the form by February 15, call the IRS for help.

When Do I Report My Income and Expenses?

You must figure your taxable income on the basis of a tax year. A "tax year" is an annual accounting period used for keeping records and reporting income and expenses. You must account for your income and expenses in a way that clearly shows your taxable income. The way you do this is called an accounting method. This section explains which accounting periods and methods you can use.

Accounting Periods

Most individual tax returns cover a calendar year—the 12 months from January 1 through December 31. If you do not use a calendar year, your accounting period is a fiscal year. A regular fiscal year is a 12-month period that ends on the last day of any month except December. A 52-53-week fiscal year varies from 52 to 53 weeks and always ends on the same day of the week.

You choose your accounting period (tax year) when you file your first income tax return. It cannot be longer than 12 months.

More information. For more information on accounting periods, including how to change your accounting period, see Publication 538, Accounting Periods and Methods.

Accounting Methods

Your accounting method is the way you account for your income and expenses. Most taxpayers use either the cash method or an accrual method. You choose a method when you file your first income tax return. If you want to change your accounting method after that, you generally must get IRS approval.

Cash method. If you use this method, report all items of income in the year in which you actually or constructively receive them. Generally, you deduct all expenses in the year you actually pay them. This is the method most individual taxpayers use.

Constructive receipt. Generally, you constructively receive income when it is credited to your account or set apart in any way that makes it available to you. You do not need to have physical possession of it. For example, interest credited to your bank account on December 31, 2004, is taxable income to you in 2004 if you could have withdrawn it in 2004 (even if the amount is not entered in your passbook or withdrawn until 2005).

Garnisheed wages. If your employer uses your wages to pay your debts, or if your wages are attached or garnisheed, the full amount is constructively received by you. You must include these wages in income for the year you would have received them.

Brokerage and other accounts. Profits from a brokerage account, or similar account,

are fully taxable in the year you earn them. This is true even if:

- 1. You do not withdraw the earnings,
- The credit balance in the account may be reduced or eliminated by losses in later years, or
- 3. Current profits are used to reduce or eliminate a debit balance from previous years.

Debts paid for you. If another person cancels or pays your debts (but not as a gift or loan), you have constructively received the amount and generally must include it in your gross income for the year. See *Canceled Debts* in chapter 13 for more information.

Payment to third party. If a third party is paid income from property you own, you have constructively received the income. It is the same as if you had actually received the income and paid it to the third party.

Payment to an agent. Income an agent receives for you is income you constructively received in the year the agent receives it. If you indicate in a contract that your income is to be paid to another person, you must include the amount in your gross income when the other person receives it.

Check received or available. A valid check that was made available to you before the end of the tax year is constructively received by you in that year. A check that was "made available to you" includes a check you have already received, but not cashed or deposited. It also includes, for example, your last paycheck of the year that your employer made available for you to pick up at the office before the end of the year. It is constructively received by you in that year whether or not you pick it up before the end of the year or wait to receive it by mail after the end of the year.

No constructive receipt. There may be facts to show that you did not constructively receive income.

Example. Alice Johnson, a teacher, agreed to her school board's condition that, in her absence, she would receive only the difference between her regular salary and the salary of a substitute teacher hired by the school board. Therefore, Alice did not constructively receive the amount by which her salary was reduced to pay the substitute teacher.

Accrual method. If you use an accrual method, you generally report income when you earn it, rather than when you receive it. You generally deduct your expenses when you incur them, rather than when you pay them.

Income paid in advance. An advance payment of income is generally included in gross income in the year you receive it. Your method of accounting does not matter as long as the income is available to you. An advance payment may include rent or interest you receive in advance and pay for services you will perform later.

Beginning in 2004, a limited deferral until the next tax year may be allowed for certain advance payments. See Publication 538 for specific information.

Additional information. For more information on accounting methods, including how to change your accounting method, get Publication 538

Social Security Number

You must enter your social security number (SSN) in the space provided on your return. Be sure the SSN on your return is the same as the SSN on your social security card. If you are married, enter the SSNs for both you and your spouse, whether you file jointly or separately.

If you are filing a joint return, write the SSNs in the same order as the names. Use this same order in submitting other forms and documents to the IRS.

Name change. If you changed your name because of marriage, divorce, etc., immediately notify your Social Security Administration (SSA) office so the name on your tax return is the same as the one the SSA has on its records. This will help prevent delays in issuing your refund and safeguard your future social security benefits.

Dependent's social security number. You must provide the SSN of each dependent you claim, regardless of the dependent's age. This requirement applies to all dependents (not just your children) claimed on your tax return.

Exception. If your child was born and died in 2004 and you do not have an SSN for the child, you may attach a copy of the child's birth certificate instead. If you do, enter "DIED" in column (2) of line 6c (Form 1040 or 1040A).

No social security number. File Form SS-5, Application for a Social Security Card, with your local SSA office to get an SSN for yourself or your dependent. It usually takes about 2 weeks to get an SSN. If you or your dependent is not eligible for an SSN, see *Individual taxpayer identification number (ITIN)*, later.

If you are a U.S. citizen or resident alien, you must show proof of age, identity, and citizenship or alien status with your Form SS-5. If you are 12 or older and have never been assigned an SSN, you must appear in person with this proof at an SSA office.

Form SS-5 is available at any SSA office, on the Internet at *www.socialsecurity.gov*, or by calling 1-800-772-1213. If you have any questions about which documents you can use as proof of age, identity, or citizenship, contact your SSA office.

If your dependent does not have an SSN by the time your return is due, you may want to ask for an extension of time to file, as explained earlier under *When Do I Have To File*.

If you do not provide a required SSN or if you provide an incorrect SSN, your tax may be increased and any refund may be reduced.

Adoption taxpayer identification number (ATIN). If you are in the process of adopting a child who is a U.S. citizen or resident and cannot get an SSN for the child until the adoption is final, you can apply for an ATIN to use instead of an SSN.

File Form W-7A, Application for Taxpayer Identification Number for Pending U.S. Adoptions, with the IRS to get an ATIN if all of the following are true.

- You have a child living with you who was placed in your home for legal adoption by an authorized placement agency.
- You cannot get the child's existing SSN even though you have made a reasonable attempt to get it from the birth parents, the placement agency, and other persons.
- You cannot get an SSN for the child from the SSA because, for example, the adoption is not final.
- You cannot get an Individual Taxpayer Identification Number (ITIN) (discussed later) for the child.
- You are eligible to claim the child as a dependent on your tax return.

After the adoption is final, you must apply for an SSN for the child. You cannot continue using the ATIN.

See Form W-7A for more information.

Nonresident alien spouse. If your spouse is a nonresident alien and you file a joint or separate return, your spouse must have either an SSN or an ITIN. If your spouse is not eligible for an SSN, see the next discussion.

Individual taxpayer identification number (ITIN). The IRS will issue you an ITIN if you are a nonresident or resident alien and you do not have and are not eligible to get an SSN. To apply for an ITIN, file Form W-7 with the IRS. It usually takes about 4 to 6 weeks to get an ITIN. Enter this number on your tax return wherever your SSN is requested.



If you are applying for an ITIN in order to file your tax return, attach your completed tax return to your Form W-7.

See the Form W-7 instructions for how and where to file.

Alien dependent. If your dependent is a nonresident or resident alien who does not have and is not eligible to get an SSN, file Form W-7 with the IRS to apply for an ITIN. Enter this number on your return wherever the dependent's SSN is requested.



An ITIN is for tax use only. It does not entitle you or your dependent to social security benefits or change the em-

ployment or immigration status of either of you under U.S. law.

Penalty for not providing social security number. If you do not include your SSN or the SSN of your spouse or dependent as required, you may have to pay a penalty. See the discussion on *Penalties*, later, for more information.

SSN on correspondence. If you write to the IRS about your tax account, be sure to include your SSN (and the name and SSN of your spouse, if you filed a joint return) in your correspondence. Because your SSN is used to identify your account, this helps the IRS respond to your correspondence promptly.

Presidential Election Campaign Fund

This fund was set up to help pay for presidential election campaigns. If you have a tax liability of

at least \$3, you may have \$3 of your tax liability go to this fund by checking the "Yes" box on Form 1040, Form 1040A, or Form 1040EZ. If you are filing a joint return and have a tax liability of at least \$6, your spouse may also have \$3 go to the fund. If you check "Yes," it will not change the tax you pay or the refund you will receive.

Computations

The following information on entering numbers on your tax return may be useful in making the return easier to complete.

Rounding off dollars. You may round off cents to whole dollars on your return and schedules. If you do round to whole dollars, you must round all amounts. To round, drop amounts under 50 cents and increase amounts from 50 to 99 cents to the next dollar. For example, \$1.39 becomes \$1 and \$2.50 becomes \$3.

If you have to add two or more amounts to figure the amount to enter on a line, include cents when adding the amounts and round off only the total.

Example. You receive two Forms W-2: one showing wages of \$5,000.55 and one showing wages of \$18,500.73. On Form 1040, line 7, you would enter \$23,501 (\$5,000.55 + \$18,500.73 = \$23,501.28), not \$23,502 (\$5,001 + \$18,501).

Equal amounts. If you are asked to enter the smaller or larger of two equal amounts, enter that amount.

Example. Line 1 is \$500. Line 3 is \$500. Line 5 asks you to enter the smaller of line 1 or 3. Enter \$500 on line 5.

Negative amounts. If you need to enter a negative amount, put the amount in parentheses rather than using a minus sign. To combine positive and negative amounts, add all the positive amounts together and then subtract the negative amounts.

Attachments

Depending on the form you file and the items reported on your return, you may have to complete additional schedules and forms and attach them to your return.



You may be able to file a paperless return using IRS e-file. There's nothing to sign, attach, or mail, not even your

Forms W-2.

Form W-2. Form W-2 is a statement from your employer of wages and other compensation paid to you and taxes withheld from your pay. You should have a Form W-2 from each employer. Be sure to attach a copy of Form W-2 in the place indicated on the front page of your return. Attach it only to the front page of your return, not to any attachments. For more information, see Form W-2 in chapter 5.

If you received a Form 1099-R, Distributions From Pensions, Annuities, Retirement or Profit-Sharing Plans, IRAs, Insurance Contracts, etc., showing federal income tax withheld, attach a copy of that form in the place indicated on the front page of your return.

Form 1040EZ. There are no additional schedules to file with Form 1040EZ.

Form 1040A. Attach the additional schedules and forms that you had to complete behind the Form 1040A in order by number. If you are filing Schedule EIC, put it last. Do not attach items unless required to do so.

Form 1040. Attach any forms and schedules behind Form 1040 in order of the "Attachment Sequence Number" shown in the upper right corner of the form or schedule. Then arrange all other statements or attachments in the same order as the forms and schedules they relate to and attach them last. Do not attach items unless required to do so.

Third Party Designee

You can authorize the IRS to discuss your return with a friend, family member, or any other person you choose. If you check the "Yes" box in the Third party designee area of your 2004 tax return and provide the information required, you are authorizing:

- 1. The IRS to call the designee to answer any questions that arise during the processing of your return, and
- 2. The designee to:
 - a. Give information that is missing from your return to the IRS,
 - b. Call the IRS for information about the processing of your return or the status of your refund or payments,
 - c. Receive copies of notices or transcripts related to your return, upon request,
 - d. Respond to certain IRS notices about math errors, offsets (see Refunds, later), and return preparation.

The authorization will automatically end no later than the due date (without any extensions) for filing your 2005 tax return. This is April 17, 2006, for most people.

See your form instructions for more information.



If you want to allow the paid preparer who signed your return to discuss it with the IRS, just enter "Preparer" in

the space for the designee's name.

Signatures

You must sign and date your return. If you file a joint return, both you and your spouse must sign the return, even if only one of you had income.



If you file a joint return, both spouses are generally liable for the tax, and the entire tax liability may be assessed against either spouse. See chapter 2.



If you e-file your return, you can use an electronic signature to sign your return. See Does My Return Have To Be on

If you are due a refund, it cannot be issued unless you have signed your return.

Enter your occupation in the space provided in the signature section. If you file a joint return, enter both your occupation and your spouse's occupation. Entering your daytime phone number may help speed the processing of your re-

When someone can sign for you. You can appoint an agent to sign your return if you are:

- 1. Unable to sign the return because of disease or injury,
- 2. Absent from the United States for a continuous period of at least 60 days before the due date for filing your return, or
- 3. Given permission to do so by the IRS office in your area.

Power of attorney. A return signed by an agent in any of these cases must have a power of attorney (POA) attached that authorizes the agent to sign for you. You can use a POA that states that the agent is granted authority to sign the return, or you can use Form 2848, Power of Attorney and Declaration of Representative. Part I of Form 2848 must state that the agent is granted authority to sign the return.

Unable to sign. If the taxpayer is mentally incompetent and cannot sign the return, it must be signed by a court-appointed representative who can act for the taxpayer.

If the taxpayer is mentally competent but physically unable to sign the return or POA, a valid "signature" is defined under state law. It can be anything that clearly indicates the taxpayer's intent to sign. For example, the taxpayer's "X" with the signatures of two witnesses might be considered a valid signature under a state's law.

Spouse unable to sign. If your spouse is unable to sign for any reason, see Signing a joint return in chapter 2.

Child's return. If a child has to file a tax return but cannot sign the return, the child's parent, guardian, or another legally responsible person must sign the child's name, followed by the words "By (your signature), parent for minor child."

Paid Preparer

Generally, anyone you pay to prepare, assist in preparing, or review your tax return must sign it and fill in the other blanks in the paid preparer's area of your return.

A paid preparer can sign the return manually or use a rubber stamp, mechanical device, or computer software program. The preparer is personally responsible for affixing his or her signature to the return.

If the preparer is self-employed (that is, not employed by any person or business to prepare the return), he or she should check the self-employed box in the Paid Preparer's Use Only space on the return.

The preparer must give you a copy of your return in addition to the copy filed with the IRS.

If you prepare your own return, leave this area blank. If another person prepares your return and does not charge you, that person should not sign your return.

If you have questions about whether a preparer must sign your return, contact any IRS office.

Refunds

When you complete your return, you will determine if you paid more income tax than you owed. If so, you can get a refund of the amount you overpaid or, if you file Form 1040 or Form 1040A, you can choose to apply all or part of the overpayment to your next year's (2005) estimated tax. You cannot have your overpayment applied to your 2005 estimated tax if you file Form 1040EZ.



If you choose to have a 2004 overpayment applied to your 2005 estimated tax, you cannot change your mind and

have any of it refunded to you after the due date (without extensions) of your 2004 return.

Follow the form instructions to complete the entries to claim your refund and/or to apply your overpayment to your 2005 estimated tax.



If your refund for 2004 is large, you may want to decrease the amount of income tax withheld from your pay in 2005. See chapter 5 for more information.

DIRECT DEPOSIT Instead of getting a paper check, you may be able to have your refund deposited directly into

your account at a bank or other financial institution. Follow the form instructions to request direct deposit.

If the direct deposit cannot be done, the IRS will send a check instead.

Overpayment less than one dollar. If your overpayment is less than one dollar, you will not get a refund unless you ask for it in writing.

Cashing your refund check. Cash your tax refund check soon after you receive it. Checks not cashed within 12 months of the date they are issued will be canceled and the proceeds returned to the IRS.

If your check has been canceled, you can apply to the IRS to have it reissued.

Refund more or less than expected. If you receive a check for a refund you are not entitled to, or for an overpayment that should have been credited to estimated tax, do not cash the check. Call the IRS.

If you receive a check for more than the refund you claimed, do not cash the check until you receive a notice explaining the difference.

If your refund check is for less than you claimed, it should be accompanied by a notice explaining the difference. Cashing the check does not stop you from claiming an additional amount of refund.

If you did not receive a notice and you have any questions about the amount of your refund. you should wait 2 weeks. If you still have not received a notice, call the IRS.

Offset against debts. If you are due a refund but have not paid certain amounts you owe, all or part of your refund may be used to pay all or part of the past-due amount. This includes past-due federal income tax, other federal debts (such as student loans), state income tax, and child and spousal support payments. You will be notified if the refund you claimed has been offset against your debts.

Joint return and injured spouse. When a joint return is filed and only one spouse owes a past-due amount, the other spouse can be con-

sidered an injured spouse. An injured spouse can get a refund for his or her share of the overpayment that would otherwise be used to pay the past-due amount.

To be considered an injured spouse, you

- 1. File a joint return, and
- 2. Have reported income (such as wages, interest, etc.), or
- 3. Have made and reported tax payments (such as federal income tax withheld from wages or estimated tax payments), or claimed the earned income credit or other refundable credit, and
- 4. Not be required to pay the past-due amount.

Note. If the injured spouse's permanent home is in a community property state, then the injured spouse must only meet (1) and (4) above. For more information, see Publication 555, Community Property.

If you are an injured spouse, you must file Form 8379, Injured Spouse Claim and Allocation, to have your portion of the overpayment refunded to you. Follow the instructions on the form.

If you have not filed your joint return and you know that your joint refund will be offset, file Form 8379 with your return. You should receive your refund within 14 weeks from the date the paper return is filed or within 11 weeks from the date the return is filed electronically.

If you filed your joint return and your joint refund was offset, file Form 8379 by itself. When filed after offset, it can take up to 8 weeks to receive your refund. Do not attach the previously filed tax return, but do include copies of all Forms W-2 and W-2G for both spouses and any Forms 1099 that show income tax withheld.

Generally, you must file Form 8379 no later than 6 years from the date you are notified of the offset (3 years if the offset was used to pay federal tax debt). A separate Form 8379 must be filed for each tax year to be considered.



An injured spouse claim is different from an innocent spouse relief request. An injured spouse uses Form 8379 to

request the division of the tax overpayment attributed to each spouse. An innocent spouse uses Form 8857, Request for Innocent Spouse Relief, to request relief from joint liability for tax, interest, and penalties on a joint return for items of the other spouse (or former spouse) that were incorrectly reported on the joint return. For information on innocent spouses, see Relief from joint liability under Filing a Joint Return in chapter 2.

Amount You Owe

When you complete your return, you will determine if you have paid the full amount of tax that you owe. If you owe additional tax, you should pay it with your return.

If the IRS figures your tax for you, you will receive a bill for any tax that is due. You should pay this bill within 30 days (or by the due date of your return, if later). See Tax Figured by IRS in chapter 32.



If you do not pay your tax when due, you may have to pay a failure-to-pay penalty. See Penalties, later. For more

information about your balance due, see Publication 594, The IRS Collection Process.



If the amount you owe for 2004 is large, you may want to increase the amount of income tax withheld from your pay or

make estimated tax payments for 2005. See chapter 5 for more information.

How To Pay

If you have an amount due on your tax return, you can pay by check, money order, or credit card. If you filed electronically, you also may be able to make your payment electronically.



You do not have to pay if the amount you owe is less than \$1.

Check or money order. If you pay by check or money order, make it out to the "United States Treasury." Show your correct name, address, SSN, daytime phone number, and the tax year and form number on the front of your check or money order. If you are filing a joint return, enter the SSN shown first on your tax return.

For example, if you file Form 1040 for 2004 and you owe additional tax, show your name, address. SSN, davtime phone number, and "2004 Form 1040" on the front of your check or money order. If you file an amended return (Form 1040X) for 2003 and you owe tax, show your name, address, SSN, daytime phone number, and "2003 Form 1040X" on the front of your check or money order.

Enclose your payment with your return, but do not attach it to the form. If you filed Form 1040, please complete Form 1040-V, Payment Voucher, and enclose it with your payment and return. Form 1040-V will help us process your payment more accurately and efficiently. Follow the instructions that come with the form.

Do not mail cash with your return. If you pay cash at an IRS office, keep the receipt as part of your records.

Payment not honored. If your check or money order is not honored by your bank (or other financial institution) and the IRS does not receive the funds, you still owe the tax. In addition, you may be subject to a dishonored check penalty.

Electronic payment options. Electronic payment options are convenient, safe and secure methods for paving individual income taxes. There's no check to write, money order to buy, or voucher to mail. Payments can be made 24 hours a day, 7 days a week.

Credit card. You can use your American Express®, Discover®, MasterCard®, or Visa® credit card.

To pay by credit card, call a service provider and follow the recorded instructions. You can also pay by credit card over the Internet using a service provider's web site.

The service providers charge a convenience fee based on the amount you are paying. Fees may vary between the providers. You will be told what the fee is during the transaction and will

have the option to continue or end the transaction. You may also obtain the convenience fee by calling the service provider's automated customer service telephone number or visiting their respective web site.



Do not add the convenience fee to your tax payment.

If you pay by credit card, write the confirmation number you were given at the end of the transaction and the tax payment amount in the upper left corner of page 1 of your tax return.

Service Providers

Official Payments Corporation

To make a payment, call 1-800-2PAY-TAXSM or 1-800-272-9829

For Customer

Service 1-877-754-4413

Web Address www.officialpayments.com

Link2Gov Corporation

payment, call 1-888-PAY-1040SM or 1-888-729-1040

For Customer

Service 1-888-658-5465

Web Address www.PAY1040.com

You can e-file and pay in a single step by authorizing a credit card payment. This option is available through some tax software packages and tax professionals. You can also pay by credit card using the telephone or the Internet.

Electronic funds withdrawal. You can e-file and pay in a single step by authorizing an electronic funds withdrawal from your checking or savings account. This option is available through tax software packages, tax professionals, and TeleFile. If you select this payment option, you will need to have your account number, your financial institution's routing transit number, and account type (checking or savings). You can schedule the payment for any future date up to and including the return due date (April 15, 2005).



Be sure to check with your financial institution to make sure that an electronic funds withdrawal is allowed and

to get the correct routing and account numbers.

Electronic Federal Tax Payment System (EFTPS). EFTPS is a free tax payment system that all individual and business taxpayers can use. You can make payments online or by

Here are just a few of the benefits of this easy-to-use system.

- Convenient and flexible. You can use it to schedule payments in advance. For example, you can schedule estimated tax payments (Form 1040-ES) or installment agreement payments weekly, monthly, or quarterly.
- Fast and accurate. You can make a tax payment in minutes. Because there are verification steps along the way, you can

- check and review your information before sending it.
- · Safe and secure. It offers the highest available levels of security. Every transaction receives an immediate confirmation.

For more information or details on enrolling, visit www.EFTPS.gov or call EFTPS Customer Service at 1-800-555-4477.

Estimated tax payments. Do not include any 2005 estimated tax payment in the payment for your 2004 income tax return. See chapter 5 for information on how to pay estimated tax.

Interest

Interest is charged on tax you do not pay by the due date of your return. Interest is charged even if you get an extension of time for filing.



If the IRS figures your tax for you, interest cannot start earlier than the 31st day after the IRS sends you a bill. For

information, see Tax Figured by IRS in chapter

Interest on penalties. Interest is charged on the failure-to-file penalty, the accuracy-related penalty, and the fraud penalty from the due date of the return (including extensions) to the date of payment. Interest on other penalties starts on the date of notice and demand, but is not charged on penalties paid within 21 calendar days from the date of the notice (or within 10 business days if the notice is for \$100,000 or more).

Interest due to IRS error or delay. All or part of any interest you were charged can be forgiven if the interest is due to an unreasonable error or delay by an officer or employee of the IRS in performing a ministerial or managerial act.

A ministerial act is a procedural or mechanical act that occurs during the processing of your case. A managerial act includes personnel transfers and extended personnel training. A decision concerning the proper application of federal tax law is not a ministerial or managerial act.

The interest can be forgiven only if you are not responsible in any important way for the error or delay and the IRS has notified you in writing of the deficiency or payment. For more information, get Publication 556, Examination of Returns, Appeal Rights, and Claims for Refund.

Interest and certain penalties may also be suspended for a limited period if you filed your return by the due date (including extensions) and the IRS does not provide you with a notice specifically stating your liability and the basis for it before the close of the 18-month period beginning on the later of:

- . The date the return is filed, or
- · The due date of the return without regard to extensions.

For more information, get Publication 556.

Installment Agreement

If you cannot pay the full amount due with your return, you can ask to make monthly installment payments for the full or a partial amount. However, you will be charged interest and may be charged a late payment penalty on the tax not paid by April 15, 2005, even if your request to pay in installments is granted. If your request is granted, you must also pay a fee. To limit the interest and penalty charges, pay as much of the tax as possible with your return. But before requesting an installment agreement, you should consider other less costly alternatives, such as a bank loan.

To ask for an installment agreement, use Form 9465, Installment Agreement Request. You should receive a response to your request within 30 days. But if you file your return after March 31, it may take longer for a reply.

In addition to paying by check or money order, you can use a credit card or EFTPS to make installment agreement payments. See Credit card and Electronic Federal Tax Payment System (EFTPS), under How To Pay, earlier.

Guaranteed availability of installment agreement. The IRS must agree to accept the full payment of your tax liability in installments if, as of the date you offer to enter into the agreement:

- 1. Your total taxes (not counting interest, penalties, additions to the tax, or additional amounts) do not exceed \$10,000,
- 2. In the last 5 years, you (and your spouse if the liability relates to a joint return) have
 - a. Failed to file any required income tax return.
 - b. Failed to pay any tax shown on any such return, or
 - c. Entered into an installment agreement for the payment of any income tax,
- 3. You show you cannot pay your income tax in full when due,
- 4. The tax will be paid in full in 3 years or less, and
- 5. You agree to comply with the tax laws while your agreement is in effect.

Gift To Reduce Debt Held by the Public



You can make a contribution (gift) to reduce debt held by the public. If you wish to do so, make a separate check payable to "Bureau of the Public Debt."

Send your check to:

Bureau of the Public Debt Department G P.O. Box 2188 Parkersburg, WV 26106-2188.

Or, enclose your separate check in the envelope with your income tax return. Do not add this gift to any tax you owe.

You can deduct this gift as a charitable contribution on next year's tax return if you itemize your deductions on Schedule A (Form 1040).

Peel-Off Address Label

After you have completed your return, peel off the label with your name and address from the back of your tax return package and place it in the appropriate area of the Form 1040, Form 1040A, or Form 1040EZ you send to the IRS. If you have someone prepare your return, give that person your label to use on your tax return.

If you file electronically and you are not eligible or choose not to sign your return using your PIN, use your label on Form 8453 or 8453-OL. (More information on electronic filing is found earlier in this chapter.)

The label helps the IRS to correctly identify your account. It also saves processing costs and speeds up processing so that refunds can be issued sooner.



You must write your SSN in the spaces provided on your tax return.

Correcting the label. Make necessary name and address changes on the label. If you have an apartment number that is not shown on the label, please write it in. If you changed your name, see the discussion under *Social Security Number*, earlier.

No label. If you did not receive a tax return package with a label, print or type your name and address in the spaces provided at the top of Form 1040 or Form 1040A. If you are married filing a separate return, do not enter your spouse's name in the space at the top. Instead, enter his or her name in the space provided on line 3.

If you file Form 1040EZ and you do not have a label, print or type this information in the spaces provided.

P.O. box. If your post office does not deliver mail to your street address and you have a P.O. box, print your P.O. box number on the line for your present home address instead of your street address.

Foreign address. If your address is outside the United States or its possessions or territories, enter the information on the line for "City, town or post office, state, and ZIP code" in the following order:

- 1. City,
- 2. Province or state, and
- 3. Name of foreign country. (Do not abbreviate the name of the country.)

Follow the country's practice for entering the postal code.

Where Do I File?

After you complete your return, you must send it to the IRS. You can mail it or you may be able to file it electronically. See *Does My Return Have To Be on Paper*, earlier.

Mailing your return. If an addressed envelope came with your tax forms package, you should mail your return in that envelope.

If you do not have an addressed envelope or if you moved during the year, mail your return to the address shown at the end of this publication for the area where you now live.

What Happens After I File?

After you send your return to the IRS, you may have some questions. This section discusses concerns you may have about recordkeeping, your refund, and what to do if you move.

What Records Should I Keep?



You must keep records so that you can prepare a complete and accurate income tax return. The law does not re-

quire any special form of records. However, you should keep all receipts, canceled checks or other proof of payment, and any other records to support any deductions or credits you claim.

If you file a claim for refund, you must be able to prove by your records that you have overpaid your tax.

How long to keep records. You must keep your records for as long as they are important for the federal tax law.

Keep records that support an item of income or a deduction appearing on a return until the period of limitations for the return runs out. (A period of limitations is the period of time after which no legal action can be brought.) For assessment of tax you owe, this generally is 3 years from the date you filed the return. For filing a claim for credit or refund, this generally is 3 years from the date you filed the original return, or 2 years from the date you paid the tax, whichever is later. Returns filed before the due date are treated as filed on the due date.

If you did not report income that you should have reported on your return, and it is more than 25% of the income shown on the return, the period of limitations does not run out until 6 years after you filed the return. If a return is false or fraudulent with intent to evade tax, or if no return is filed, an action can generally be brought at any time.

You may need to keep records relating to the basis of property longer than the period of limitations. Keep those records as long as they are important in figuring the basis of the original or replacement property. Generally, this means for as long as you own the property and, after you dispose of it, for the period of limitations that applies to you. See chapter 14 for information on basis.

Note. If you receive a Form W-2, keep Copy C until you begin receiving social security benefits. This will help protect your benefits in case there is a question about your work record or earnings in a particular year. Review the information shown on your annual (for workers over age 25) Social Security Statement.

Copies of returns. You should keep copies of tax returns you have filed and the tax forms package as part of your records. They may be

helpful in amending filed returns or preparing future ones.

If you need a copy of a prior year tax return, you can get it from the IRS. Use Form 4506, Request for Copy of Tax Return. There is a charge for a copy of a return, which you must pay with Form 4506. It may take up to 60 days to process your request.

Transcript of tax return. If you just need information from your return, you can order a transcript by calling 1-800-829-1040, or using Form 4506-T, Request for Transcript of Tax Return. There is no fee for a transcript. Most requests will be processed within 10 business days.

Return transcript. This is available for the current year and the 3 preceding years. A tax return transcript usually contains the information that a third party (such as a mortgage company) requires. You will get the following information from your original return.

- Type of return filed.
- · Filing status.
- Tax shown on return.
- Adjusted gross income.
- Mortgage interest.
- · Real estate tax deduction.
- Taxable income.
- Number of exemptions.
- Federal income tax withheld.
- · Refund per return.
- Earned income credit.
- Self-employment tax paid.

Account transcript. This shows any later changes that you or the IRS made to your original return. In addition to the items shown on a tax return transcript, you will receive the following information.

- Amount of estimated payments.
- · Penalty paid or assessed.
- Interest paid or assessed.
- Interest paid to the taxpayer by the IRS.
- Balance due with accruals.

More information. For more information on recordkeeping, get Publication 552, Recordkeeping for Individuals.

Interest on Refunds

If you are due a refund, you may get interest on it. The interest rates are adjusted quarterly.

If the refund is made within 45 days after the due date of your return, no interest will be paid. If you file your return after the due date (including extensions), no interest will be paid if the refund is made within 45 days after the date you filed. If the refund is not made within this 45-day period, interest will be paid from the due date of the return or from the date you filed, whichever is later

Accepting a refund check does not change your right to claim an additional refund and inter-

est. File your claim within the period of time that applies. See *Amended Returns and Claims for Refund*, later. If you do not accept a refund check, no more interest will be paid on the overpayment included in the check.

Interest on erroneous refund. All or part of any interest you were charged on an erroneous refund generally will be forgiven. Any interest charged for the period before demand for repayment was made will be forgiven unless:

- 1. You, or a person related to you, caused the erroneous refund in any way, or
- 2. The refund is more than \$50,000.

For example, if you claimed a refund of \$100 on your return, but the IRS made an error and sent you \$1,000, you would not be charged interest for the time you held the \$900 difference. You must, however, repay the \$900 when the IRS asks.

Past-Due Refund

You can check on the status of your 2004 refund if it has been at least 6 weeks from the date you filed your return (3 weeks if you filed electronically). Be sure to have a copy of your 2004 tax return available because you will need to know the filing status, the first SSN shown on the return, and the exact whole-dollar amount of the refund. To check on your refund, do one of the following.

- Go to www.irs.gov, and click on "Where's My Refund."
- Call 1-800-829-4477 for automated refund information and follow the recorded instructions.
- Call 1-800-829-1954 during the hours shown in your form instructions.

Change of Address

If you have moved, file your return using your new address

If you move after you filed your return, you should give the IRS clear and concise written notification of your change of address. Send the notification to the Internal Revenue Service Center serving your old address. You can use Form 8822, Change of Address. If you are expecting a refund, also notify the post office serving your old address. This will help in forwarding your check to your new address (unless you chose direct deposit of your refund).

Be sure to include your SSN (and the name and SSN of your spouse, if you filed a joint return) in any correspondence with the IRS.

What If I Made a Mistake?

Errors may delay your refund or result in notices being sent to you. If you discover an error, you can file an amended return or claim for refund.

Amended Returns and Claims for Refund

You should correct your return if, after you have filed it, you find that:

- 1. You did not report some income,
- 2. You claimed deductions or credits you should not have claimed,
- You did not claim deductions or credits you could have claimed, or
- 4. You should have claimed a different filing status. (You cannot change your filing status from married filing jointly to married filing separately after the due date of the original return. However, an executor may be able to make this change for a deceased spouse.)

If you need a copy of your return, see Copies of returns under What Records Should I Keep, earlier in this chapter.

Form 1040X. Use Form 1040X, Amended U.S. Individual Income Tax Return, to correct a return you have already filed. An amended tax return cannot be filed electronically under the *e-file* system.

Completing Form 1040X. On Form 1040X, write your income, deductions, and credits as you originally reported them on your return, the changes you are making, and the corrected amounts. Then figure the tax on the corrected amount of taxable income and the amount you owe or your refund.

If you owe tax, pay the full amount with Form 1040X. The tax owed will not be subtracted from any amount you had credited to your estimated tax

If you cannot pay the full amount due with your return, you can ask to make monthly installment payments. See *Installment Agreement*, earlier.

If you overpaid tax, you can have all or part of the overpayment refunded to you, or you can apply all or part of it to your estimated tax. If you choose to get a refund, it will be sent separately from any refund shown on your original return.

Filing Form 1040X. After you finish your Form 1040X, check it to be sure that it is complete. Do not forget to show the year of your original return and explain all changes you made. Be sure to attach any forms or schedules needed to explain your changes. Mail your Form 1040X to the Internal Revenue Service Center serving the area where you now live (as shown in the instructions to the form). However, if you are filing Form 1040X in response to a notice you received from the IRS, mail it to the address shown on the notice. Do not use the addresses listed at the end of this publication.

File a separate form for each tax year involved.

Time for filing a claim for refund. Generally, you must file your claim for a credit or refund within 3 years after the date you filed your original return or within 2 years after the date you paid the tax, whichever is later. Returns filed before the due date (without regard to extensions) are considered filed on the due date (even if the due date was a Saturday, Sunday, or legal holiday). These time periods are sus-

pended while you are financially disabled, discussed later.

If the last day for claiming a credit or refund is a Saturday, Sunday, or legal holiday, you can file the claim on the next business day.

If you do not file a claim within this period, you may not be entitled to a credit or a refund.

Late-filed return. If you were due a refund but you did not file a return, you generally must file your return within 3 years from the date the return was due (including extensions) to get that refund. Generally, your return must be postmarked no later than 3 years from the date the return was due (including extensions). For information on postmarks, see Filing on time, under When Do I Have To File, earlier.

Limit on amount of refund. If you file your claim within 3 years after the date you filed your return, the credit or refund cannot be more than the part of the tax paid within the 3-year period (plus any extension of time for filing your return) immediately before you filed the claim. This time period is suspended while you are financially disabled, discussed later.

Tax paid. Payments, including estimated tax payments, made before the due date (without regard to extensions) of the original return are considered paid on the due date. For example, income tax withheld during the year is considered paid on the due date of the return, April 15 for most taxpayers.

Example 1. You made estimated tax payments of \$500 and got an automatic extension of time to August 15, 2002, to file your 2001 income tax return. When you filed your return on that date, you paid an additional \$200 tax. On August 15, 2005, you filed an amended return and claimed a refund of \$700. Because you filed your claim within 3 years after you filed your original return, you can get a refund of up to \$700, the tax paid within the 3 years plus the 4-month extension period immediately before you filed the claim.

Example 2. The situation is the same as in Example 1, except you filed your return on October 27, 2002, 2½ months after the extension period ended. You paid an additional \$200 on that date. On October 27, 2005, you filed an amended return and claimed a refund of \$700. Although you filed your claim within 3 years from the date you filed your original return, the refund was limited to \$200, the tax paid within the 3 years plus the 4-month extension period immediately before you filed the claim. The estimated tax of \$500 paid before that period cannot be refunded or credited.

If you file a claim more than 3 years after you file your return, the credit or refund cannot be more than the tax you paid within the 2 years immediately before you file the claim.

Example 3. You filed your 2001 tax return on April 15, 2002. You paid taxes of \$500. On November 3, 2003, after an examination of your 2001 return, you had to pay an additional tax of \$200. On May 13, 2005, you file a claim for a refund of \$300. However, because you filed your claim more than 3 years after you filed your return, your refund will be limited to the \$200 you paid during the 2 years immediately before you filed your claim.

Financially disabled. The time periods for claiming a refund are suspended for the period in which you are financially disabled. For a joint income tax return, only one spouse has to be financially disabled for the time period to be suspended. You are financially disabled if you are unable to manage your financial affairs because of a medically determinable physical or mental impairment which can be expected to result in death or which has lasted or can be expected to last for a continuous period of not less than 12 months. However, you are not treated as financially disabled during any period your spouse or any other person is authorized to act on your behalf in financial matters.

To claim that you are financially disabled, you must send in the following written statements with your claim for refund.

- 1. A statement from your qualified physician that includes:
 - a. The name and a description of your physical or mental impairment,
 - The physician's medical opinion that the impairment prevented you from managing your financial affairs,
 - c. The physician's medical opinion that the impairment was or can be expected to result in death, or that its duration has lasted, or can be expected to last, at least 12 months.
 - d. The specific time period (to the best of the physician's knowledge), and
 - e. The following certification signed by the physician: "I hereby certify that, to the best of my knowledge and belief, the above representations are true, correct, and complete."
- A statement made by the person signing the claim for credit or refund that no person, including your spouse, was authorized to act on your behalf in financial matters during the period of disability (or the exact dates that a person was authorized to act for you).

Exceptions for special types of refunds. If you file a claim for one of the items listed below, the dates and limits discussed earlier may not apply. These items, and where to get more information, are as follows.

- Bad debt. (See Nonbusiness Bad Debts in chapter 15.)
- Worthless security. (See *Worthless securities* in chapter 15.)
- Foreign tax paid or accrued. (See Publication 514, Foreign Tax Credit for Individuals.)
- Net operating loss carryback. (See Publication 536, Net Operating Losses (NOLs) for Individuals, Estates, and Trusts.)
- Carryback of certain business tax credits. (See Form 3800, General Business Credit.)
- Claim based on an agreement with the IRS extending the period for assessment of tax.

 Injured spouse claim. (See Offset against debts, under Refunds, earlier.)

Processing claims for refund. Claims are usually processed shortly after they are filed. Your claim may be accepted as filed, disallowed, or subject to examination. If a claim is examined, the procedures are the same as in the examination of a tax return.

If your claim is disallowed, you will receive an explanation of why it was disallowed.

Taking your claim to court. You can sue for a refund in court, but you must first file a timely claim with the IRS. If the IRS disallows your claim or does not act on your claim within 6 months after you file it, you can then take your claim to court. For information on the burden of proof in a court proceeding, see Publication 556.

The IRS provides a fast method to move your claim to court if:

- You are filing a claim for a credit or refund based solely on contested income tax or on estate tax or gift tax issues considered in your previously examined returns, and
- You want to take your case to court instead of appealing it within the IRS.

When you file your claim with the IRS, you get the fast method by requesting in writing that your claim be immediately rejected. A notice of claim disallowance will then be promptly sent to you.

You have 2 years from the date of mailing of the notice of disallowance to file a refund suit in the United States District Court having jurisdiction or in the United States Court of Federal Claims

Interest on refund. If you receive a refund because of your amended return, interest will be paid on it from the due date of your original return or the date you filed your original return, whichever is later, to the date you filed the amended return. However, if the refund is not made within 45 days after you file the amended return, interest will be paid up to the date the refund is paid.

Reduced refund. Your refund may be reduced by an additional tax liability that has been assessed against you.

Also, your refund may be reduced by amounts you owe for past-due child support, debts to another federal agency, or for state tax. If your spouse owes these debts, see *Offset against debts*, under *Refunds*, earlier, for the correct refund procedures to follow.

Effect on state tax liability. If your return is changed for any reason, it may affect your state income tax liability. This includes changes made as a result of an examination of your return by the IRS. Contact your state tax agency for more information.

Penalties

The law provides penalties for failure to file returns or pay taxes as required.

Civil Penalties

If you do not file your return and pay your tax by the due date, you may have to pay a penalty. You may also have to pay a penalty if you substantially understate your tax, file a frivolous return, or fail to supply your SSN or individual taxpayer identification number. If you provide fraudulent information on your return, you may have to pay a civil fraud penalty.

Filing late. If you do not file your return by the due date (including extensions), you may have to pay a failure-to-file penalty. The penalty is usually 5% for each month or part of a month that a return is late, but not more than 25%. The penalty is based on the tax not paid by the due date (without regard to extensions).

Fraud. If your failure to file is due to fraud, the penalty is 15% for each month or part of a month that your return is late, up to a maximum of 75%.

Return over 60 days late. If you file your return more than 60 days after the due date or extended due date, the minimum penalty is the smaller of \$100 or 100% of the unpaid tax.

Exception. You will not have to pay the penalty if you show that you failed to file on time because of reasonable cause and not because of willful neglect.

Paying tax late. You will have to pay a failure-to-pay penalty of ½ of 1% (.50%) of your unpaid taxes for each month, or part of a month, after the due date that the tax is not paid. This penalty does not apply during the automatic 4-month extension of time to file period if you paid at least 90% of your actual tax liability on or before the due date of your return and pay the balance when you file the return.

The monthly rate of the failure-to-pay penalty is half the usual rate (.25% instead of .50%) if an installment agreement is in effect for that month. You must have filed your return by the due date (including extensions) to qualify for this reduced penalty.

If a notice of intent to levy is issued, the rate will increase to 1% at the start of the first month beginning at least 10 days after the day that the notice is issued. If a notice and demand for immediate payment is issued, the rate will increase to 1% at the start of the first month beginning after the day that the notice and demand is issued.

This penalty cannot be more than 25% of your unpaid tax. You will not have to pay the penalty if you can show that you had a good reason for not paying your tax on time.

Combined penalties. If both the failure-to-file penalty and the failure-to-pay penalty (discussed earlier) apply in any month, the 5% (or 15%) failure-to-file penalty is reduced by the failure-to-pay penalty. However, if you file your return more than 60 days after the due date or extended due date, the minimum penalty is the smaller of \$100 or 100% of the unpaid tax.

Accuracy-related penalty. You may have to pay an accuracy-related penalty if you underpay your tax because:

- 1. You show negligence or disregard of the rules or regulations, or
- 2. You substantially understate your income tax.

The penalty is equal to 20% of the underpayment. The penalty will not be figured on any part

of an underpayment on which the fraud penalty (discussed later) is charged.

Negligence or disregard. The term "negligence" includes a failure to make a reasonable attempt to comply with the tax law or to exercise ordinary and reasonable care in preparing a return. Negligence also includes failure to keep adequate books and records. You will not have to pay a negligence penalty if you have a reasonable basis for a position you took.

The term "disregard" includes any careless, reckless, or intentional disregard.

Adequate disclosure. You can avoid the penalty for disregard of rules or regulations if you adequately disclose on your return a position that has at least a reasonable basis. See Disclosure statement, later.

This exception will not apply to an item that is attributable to a tax shelter. In addition, it will not apply if you fail to keep adequate books and records, or substantiate items properly.

Substantial understatement of income tax. You understate your tax if the tax shown on your return is less than the correct tax. The understatement is substantial if it is more than the larger of 10% of the correct tax or \$5,000. However, the amount of the understatement may be reduced to the extent the understatement is due

- 1. Substantial authority, or
- 2. Adequate disclosure and a reasonable ba-

If an item on your return is attributable to a tax shelter, there is no reduction for an adequate disclosure. However, there is a reduction for a position with substantial authority, but only if you reasonably believed that your tax treatment was more likely than not the proper treatment.

Substantial authority. Whether there is or was substantial authority for the tax treatment of an item depends on the facts and circumstances. Some of the items that may be considered are court opinions, Treasury regulations, revenue rulings, revenue procedures, and notices and announcements issued by the IRS and

published in the Internal Revenue Bulletin that involve the same or similar circumstances as vours.

Disclosure statement. To adequately disclose the relevant facts about your tax treatment of an item, use Form 8275, Disclosure Statement. You must also have a reasonable basis for treating the item the way you did.

In cases of substantial understatement only, items that meet the requirements of Revenue Procedure 2003-77 (or later update) are considered adequately disclosed on your return without filing Form 8275.

Use Form 8275-R, Regulation Disclosure Statement, to disclose items or positions contrary to regulations.

Reasonable cause. You will not have to pay a penalty if you show a good reason (reasonable cause) for the way you treated an item. You must also show that you acted in good faith.

Frivolous return. You may have to pay a penalty of \$500 if you file a frivolous return. A frivolous return is one that does not include enough information to figure the correct tax or that contains information clearly showing that the tax you reported is substantially incorrect.

You will have to pay the penalty if you filed this kind of return because of a frivolous position on your part or a desire to delay or interfere with the administration of federal income tax laws. This includes altering or striking out the preprinted language above the space provided for your signature.

This penalty is added to any other penalty provided by law.

The penalty must be paid in full upon notice and demand from IRS even if you protest the penalty.

Fraud. If there is any underpayment of tax on your return due to fraud, a penalty of 75% of the underpayment due to fraud will be added to your

Joint return. The fraud penalty on a joint return does not apply to a spouse unless some part of the underpayment is due to the fraud of that spouse.

Failure to supply social security number. If you do not include your SSN or the SSN of another person where required on a return, statement, or other document, you will be subject to a penalty of \$50 for each failure. You will also be subject to a penalty of \$50 if you do not give your SSN to another person when it is required on a return, statement, or other document.

For example, if you have a bank account that earns interest, you must give your SSN to the bank. The number must be shown on the Form 1099-INT or other statement the bank sends you. If you do not give the bank your SSN, you will be subject to the \$50 penalty. (You also may be subject to "backup" withholding of income tax. See chapter 5.)

You will not have to pay the penalty if you are able to show that the failure was due to reasonable cause and not willful neglect.

Failure to furnish tax shelter registration number. A person who sells (or otherwise transfers) to you an interest in a tax shelter must give you the tax shelter registration number or be subject to a \$100 penalty. If you claim any deduction, credit, or other tax benefit because of the tax shelter, you must attach Form 8271, Investor Reporting of Tax Shelter Registration Number, to your return to report this number. You will have to pay a penalty of \$250 for each failure to report a tax shelter registration number on your return. The penalty can be excused if you have a reasonable cause for not reporting the number.

Criminal Penalties

You may be subject to criminal prosecution (brought to trial) for actions such as:

- 1. Tax evasion,
- 2. Willful failure to file a return, supply information, or pay any tax due,
- 3. Fraud and false statements, or
- 4. Preparing and filing a fraudulent return.

Filing Status

Introduction

This chapter helps you determine which filing status to use. There are five filing statuses:

- · Single,
- · Married Filing Jointly,
- Married Filing Separately,
- · Head of Household, and
- Qualifying Widow(er) With Dependent Child.



If more than one filing status applies to you, choose the one that will give you the lowest tax.

You must determine your filing status before you can determine your filing requirements (chapter 1), standard deduction (chapter 22), and correct tax (chapter 32). You also use your filing status in determining whether you are eligible to claim certain deductions and credits.

Useful Items

You may want to see:

Publication

□ 501 Exemptions, Standard Deduction, and Filing Information

□ 519 U.S. Tax Guide for Aliens

□ 555 Community Property

Marital Status

In general, your filing status depends on whether you are considered unmarried or married. A marriage means only a legal union between a man and a woman as husband and wife.

Unmarried persons. You are considered unmarried for the whole year if, on the last day of your tax year, you are unmarried or legally separated from your spouse under a divorce or a separate maintenance decree. State law governs whether you are married or legally separated under a divorce or separate maintenance

Divorced persons. If you are divorced under a final decree by the last day of the year, you are considered unmarried for the whole year.

Divorce and remarriage. If you obtain a divorce in one year for the sole purpose of filing tax returns as unmarried individuals, and at the time of divorce you intended to and did remarry

each other in the next tax year, you and your spouse must file as married individuals.

Annulled marriages. If you obtain a court decree of annulment, which holds that no valid marriage ever existed, you are considered unmarried even if you filed joint returns for earlier years. You must file Form 1040X, Amended U.S. Individual Income Tax Return, claiming single or head of household status for each tax year affected by the annulment that is not closed by the statute of limitations for filing a tax return. The statute of limitations generally does not expire until 3 years after your original return was

Head of household or qualifying widow(er) with dependent child. If you are considered unmarried, you may be able to file as a head of household or as a qualifying widow(er) with a dependent child. See Head of Household and Qualifying Widow(er) With Dependent Child to see if you qualify.

Married persons. If you are considered married for the whole year, you and your spouse can file a joint return, or you can file separate re-

Considered married. You are considered married for the whole year if on the last day of your tax year you and your spouse meet any one of the following tests.

- 1. You are married and living together as husband and wife.
- 2. You are living together in a common law marriage that is recognized in the state where you now live or in the state where the common law marriage began.
- 3. You are married and living apart, but not legally separated under a decree of divorce or separate maintenance.
- 4. You are separated under an interlocutory (not final) decree of divorce. For purposes of filing a joint return, you are not considered divorced.

Spouse died. If your spouse died during the year, you are considered married for the whole year for filing status purposes.

If you did not remarry before the end of the tax year, you can file a joint return for yourself and your deceased spouse. For the next 2 years, you may be entitled to the special benefits described later under Qualifying Widow(er) With Dependent Child.

If you remarried before the end of the tax year, you can file a joint return with your new spouse. Your deceased spouse's filing status is married filing separately for that year.

Married persons living apart. If you live apart from your spouse and meet certain tests, you may be considered unmarried. If this applies to you, you can file as head of household even though you are not divorced or legally separated. If you qualify to file as head of household instead of as married filing separately, your standard deduction will be higher. Also, your tax may be lower, and you may be able to claim the earned income credit. See Head of Household, later.

Single

Your filing status is single if, on the last day of the year, you are unmarried or legally separated from your spouse under a divorce or separate maintenance decree, and you do not qualify for another filing status. To determine your marital status on the last day of the year, see Marital Status, earlier.

Your filing status may be single if you were widowed before January 1, 2004, and did not remarry in 2004. However, you might be able to use another filing status that will give you a lower tax. See Head of Household and Qualifying Widow(er) With Dependent Child to see if you

How to file. You can file Form 1040EZ (if you have no dependents, are under 65 and not blind, and meet other requirements), Form 1040A, or Form 1040. If you file Form 1040A or Form 1040, show your filing status as single by checking the box on line 1. Use the Single column of the Tax Table or Section A of the Tax Computation Worksheet to figure your tax.

Married Filing Jointly

You can choose married filing jointly as your filing status if you are married and both you and your spouse agree to file a joint return. On a joint return, you report your combined income and deduct your combined allowable expenses. You can file a joint return even if one of you had no income or deductions.

If you and your spouse decide to file a joint return, your tax may be lower than your combined tax for the other filing statuses. Also, your standard deduction (if you do not itemize deductions) may be higher, and you may qualify for tax benefits that do not apply to other filing statuses.



If you and your spouse each have income, you may want to figure your tax both on a joint return and on separate returns (using the filing status of married filing separately). Choose the method that gives the

How to file. If you file as married filing jointly, vou can use Form 1040 or Form 1040A. If you have no dependents, are under 65 and not blind, and meet other requirements, you can file Form 1040EZ. If you file Form 1040 or Form 1040A, show this filing status by checking the box on line 2. Use the Married filing jointly column of the Tax Table or Section B of the Tax Computation Worksheet to figure your tax.

two of you the lower combined tax.

Spouse died during the year. If your spouse died during the year, you are considered married for the whole year and can choose married filing jointly as your filing status. See Spouse died, earlier, for more information.

Divorced persons. If you are divorced under a final decree by the last day of the year, you are considered unmarried for the whole year and you cannot choose married filing jointly as your filing status.

Filing a Joint Return

Both you and your spouse must include all of your income, exemptions, and deductions on your joint return.

Accounting period. Both of you must use the same accounting period, but you can use different accounting methods. See *Accounting Periods* and *Accounting Methods* in chapter 1.

Joint responsibility. Both of you may be held responsible, jointly and individually, for the tax and any interest or penalty due on your joint return. One spouse may be held responsible for all the tax due even if all the income was earned by the other spouse.

Divorced taxpayer. You may be held jointly and individually responsible for any tax, interest, and penalties due on a joint return filed before your divorce. This responsibility may apply even if your divorce decree states that your former spouse will be responsible for any amounts due on previously filed joint returns.

Relief from joint liability. In some cases, one spouse may be relieved of joint liability for tax, interest, and penalties on a joint return for items of the other spouse that were incorrectly reported on the joint return. You can ask for relief no matter how small the liability.

There are three types of relief available.

- Innocent spouse relief, which applies to all joint filers.
- Separation of liability, which applies to joint filers who are divorced, widowed, legally separated, or have not lived together for the 12 months ending on the date election of this relief is filed.
- 3. Equitable relief, which applies to all joint filers who do not qualify for innocent spouse relief or separation of liability.

You must file Form 8857, Request for Innocent Spouse Relief, to request any of these kinds of relief. Publication 971, Innocent Spouse Relief, explains these kinds of relief and who may qualify for them.

Signing a joint return. For a return to be considered a joint return, both husband and wife generally must sign the return. If your spouse died before signing the return, see *Signing the return* in chapter 4.

Spouse away from home. If your spouse is away from home, you should prepare the return, sign it, and send it to your spouse to sign so that it can be filed on time.

Injury or disease prevents signing. If your spouse cannot sign because of disease or injury and tells you to sign, you can sign your spouse's name in the proper space on the return followed by the words "By (your name), Husband (or Wife)." Be sure to also sign in the space provided for your signature. Attach a dated statement, signed by you, to the return. The statement should include the form number of the return you are filing, the tax year, the reason your spouse cannot sign, and that your spouse has agreed to your signing for him or her.

Signing as guardian of spouse. If you are the guardian of your spouse who is mentally

incompetent, you can sign the return for your spouse as guardian.

Spouse in combat zone. If your spouse is unable to sign the return because he or she is serving in a combat zone (such as the Persian Gulf Area, Yugoslavia, or Afghanistan), or a qualified hazardous duty area (Bosnia and Herzegovina, Croatia, and Macedonia), or a contingency operation, and you do not have a power of attorney or other statement, you can sign for your spouse. Attach a signed statement to your return that explains that your spouse is serving in a combat zone. For more information on special tax rules for persons who are serving in a combat zone, or who are in missing status as a result of serving in a combat zone, get Publication 3, Armed Forces' Tax Guide.

Other reasons spouse cannot sign. If your spouse cannot sign the joint return for any other reason, you can sign for your spouse only if you are given a valid power of attorney (a legal document giving you permission to act for your spouse). Attach the power of attorney (or a copy of it) to your tax return. You can use Form 2848, Power of Attorney and Declaration of Representative

Nonresident alien or dual-status alien. A joint return generally cannot be filed if either spouse is a nonresident alien at any time during the tax year. However, if one spouse was a nonresident alien or dual-status alien who was married to a U.S. citizen or resident at the end of the year, the spouses can choose to file a joint return. If you do file a joint return, you and your spouse are both treated as U.S. residents for the entire tax year. For information on this choice, see chapter 1 of Publication 519.

Married Filing Separately

You can choose married filing separately as your filing status if you are married. This filing status may benefit you if you want to be responsible only for your own tax or if it results in less tax than filing a joint return.

If you and your spouse do not agree to file a joint return, you may have to use this filing status.

You may be able to choose head of household filing status if you live apart from your spouse, meet certain tests, and are considered unmarried (explained later, under *Head of Household*). This can apply to you even if you are not divorced or legally separated. If you qualify to file as head of household, instead of as married filing separately, your tax may be lower, you may be able to claim the earned income credit and certain other credits, and your standard deduction will be higher. The head of household filing status allows you to choose the standard deduction even if your spouse chooses to itemize deductions. See *Head of Household*, later, for more information.



Unless you are required to file separately, you should figure your tax both ways (on a joint return and on separate

returns). This way you can make sure you are using the filing status that results in the lowest

combined tax. However, you will generally pay more combined tax on separate returns than you would on a joint return for the reasons listed under Special Rules, later.

How to file. If you file a separate return, you generally report only your own income, exemptions, credits, and deductions on your individual return. You can claim an exemption for your spouse if your spouse had no gross income and was not the dependent of another person. However, if your spouse had any gross income or was the dependent of someone else, you cannot claim an exemption for him or her on your separate return.

If you file as married filing separately, you can use Form 1040A or Form 1040. Select this filing status by checking the box on line 3 of either form. You also must enter your spouse's social security number and full name in the spaces provided. Use the *Married filing separately* column of the Tax Table or Section C of the Tax Computation Worksheet to figure your tax.

Special Rules

If you choose married filing separately as your filing status, the following special rules apply. Because of these special rules, you will usually pay more tax on a separate return than if you used another filing status that you qualify for.

- 1. Your tax rate generally will be higher than on a joint return.
- Your exemption amount for figuring the alternative minimum tax will be half that allowed to a joint return filer.
- 3. You cannot take the credit for child and dependent care expenses in most cases, and the amount that you can exclude from income under an employer's dependent care assistance program is limited to \$2,500 (instead of \$5,000 if you filed a joint return). For more information about these expenses, the credit, and the exclusion, see chapter 34.
- 4. You cannot take the earned income credit.
- You cannot take the exclusion or credit for adoption expenses in most cases.
- You cannot take the education credits (the Hope credit and the lifetime learning credit), the deduction for student loan interest, or the tuition and fees deduction.
- You cannot exclude any interest income from qualified U.S. savings bonds that you used for higher education expenses.
- 8. If you lived with your spouse at any time during the tax year:
 - a. You cannot claim the credit for the elderly or the disabled.
 - You will have to include in income more (up to 85%) of your social security benefits or equivalent railroad retirement benefits you received, and
 - c. You cannot roll over amounts from a traditional IRA into a Roth IRA.

- The following deductions and credits are reduced at income levels that are half those for a joint return:
 - a. The child tax credit,
 - The retirement savings contributions credit,
 - c. Itemized deductions, and
 - d. The deduction for personal exemptions.
- Your capital loss deduction limit is \$1,500 (instead of \$3,000 if you filed a joint return).
- 11. If your spouse itemizes deductions, you cannot claim the standard deduction. If you can claim the standard deduction, your basic standard deduction is half the amount allowed on a joint return.

Individual retirement arrangements (IRAs). You may not be able to deduct all or part of your contributions to a traditional IRA if you or your spouse was covered by an employee retirement plan at work during the year. Your deduction is reduced or eliminated if your income is more than a certain amount. This amount is much lower for married individuals who file separately and lived together at any time during the year. For more information, see *How Much Can You Deduct* in chapter 18.

Rental activity losses. If you actively participated in a passive rental real estate activity that produced a loss, you generally can deduct the loss from your nonpassive income, up to \$25,000. This is called a special allowance. However, married persons filing separate returns who lived together at any time during the year cannot claim this special allowance. Married persons filing separate returns who lived apart at all times during the year are each allowed a \$12,500 maximum special allowance for losses from passive real estate activities. See Limits on Rental Losses in chapter 10.

Community property states. If you live in Arizona, California, Idaho, Louisiana, Nevada, New Mexico, Texas, Washington, or Wisconsin and file separately, your income may be considered separate income or community income for income tax purposes. See Publication 555.

Joint Return After Separate Returns

You can change your filing status by filing an amended return using Form 1040X.

If you or your spouse (or both of you) file a separate return, you generally can change to a joint return any time within 3 years from the due date of the separate return or returns. This does not include any extensions. A separate return includes a return filed by you or your spouse claiming married filing separately, single, or head of household filing status.

Separate Returns After Joint Return

Once you file a joint return, you cannot choose to file separate returns for that year after the due date of the return.

Exception. A personal representative for a decedent can change from a joint return elected by the surviving spouse to a separate return for the decedent. The personal representative has 1 year from the due date of the return to make the change. See chapter 4 for more information on filing a return for a decedent.

Head of Household

You may be able to file as head of household if you meet all of the following requirements.

- 1. You are unmarried or "considered unmarried" on the last day of the year.
- 2. You paid more than half the cost of keeping up a home for the year.
- 3. A "qualifying person" lived with you in the home for more than half the year (except for temporary absences, such as school). However, your dependent parent does not have to live with you. See *Special rule for parent*, later, under *Qualifying Person*. A foster child must live with you all year. Also, see *Table 2-1*, later.



If you qualify to file as head of household, your tax rate usually will be lower than the rates for single or married fil-

ing separately. You will also receive a higher standard deduction than if you file as single or married filing separately.

Kidnapped child. A child may qualify you to file as head of household even if the child has been kidnapped. For more information, see Publication 501.

How to file. If you file as head of household, you can use either Form 1040A or Form 1040. Indicate your choice of this filing status by checking the box on line 4 of either form. Use the *Head of a household* column of the Tax Table or Section D of the Tax Computation Worksheet to figure your tax.

Considered Unmarried

You are considered unmarried on the last day of the tax year if you meet all the following tests.

- 1. You file a separate return, defined earlier under *Joint Return After Separate Returns*.
- 2. You paid more than half the cost of keeping up your home for the tax year.
- Your spouse did not live in your home during the last 6 months of the tax year. Your spouse is considered to live in your home even if he or she is temporarily absent due to special circumstances. See *Temporary absences*, under *Qualifying Person*, later.

- 4. Your home was the main home of your child, stepchild, or adopted child for more than half the year or was the main home of your foster child for the entire year. (See Home of qualifying person, under Qualifying Person, later, for rules applying to a child's birth, death, or temporary absence during the year.)
- 5. You must be able to claim an exemption for the child. However, you can still meet this test if you cannot claim the exemption only because the noncustodial parent is allowed to claim the exemption for the child. See Exception under Support Test for Child of Divorced or Separated Parents in chapter 3 for situations where the noncustodial parent is allowed to claim the exemption for the child. The general rules for claiming an exemption for a dependent are explained in chapter 3.



If you were considered married for part of the year and lived in a community property state (listed earlier under Mar-

ried Filing Separately), special rules may apply in determining your income and expenses. See Publication 555 for more information.

Nonresident alien spouse. You are considered unmarried for head of household purposes if your spouse was a nonresident alien at any time during the year and you do not choose to treat your nonresident spouse as a resident alien. However, your spouse is not a qualifying person for head of household purposes. You must have another qualifying person and meet the other tests to be eligible to file as a head of household.

Earned income credit. Even if you are considered unmarried for head of household purposes because you are married to a nonresident alien, you are still considered married for purposes of the earned income credit (unless you meet the five tests listed earlier). You are not entitled to the credit unless you file a joint return with your spouse and meet other qualifications. See chapter 38 for more information.

Choice to treat spouse as resident. You are considered married if you choose to treat your spouse as a resident alien.

Keeping Up a Home

To qualify for head of household status, you must pay more than half of the cost of keeping up a home for the year. You can determine whether you paid more than half of the cost of keeping up a home by using the *Cost of Keeping Up a Home* worksheet, shown on the next page.

Cost of Keeping Up a Home



	Amount You <u>Paid</u>	Total <u>Cost</u>
Property taxes	\$	\$
Mortgage interest expense Rent		
Utility charges		
Upkeep and repairs		
Property insurance		
Food consumed on the premises		
Other household expenses		
Totals	\$	\$
Minus total amount you paid		()
Amount others paid		\$

If the total amount you paid is more than the amount others paid, you meet the requirement of paying more than half the cost of keeping up the home.

Costs you include. Include in the cost of upkeep expenses such as rent, mortgage interest, real estate taxes, insurance on the home, repairs, utilities, and food eaten in the home.

Costs you do not include. Do not include in the cost of upkeep expenses such as clothing, education, medical treatment, vacations, life insurance, or transportation. Also, do not include the rental value of a home you own or the value of your services or those of a member of your household.

Qualifying Person

See *Table 2-1* to see who is a qualifying person. Any person not described in *Table 2-1* is not a qualifying person.

Home of qualifying person. Generally, the qualifying person must live with you for more than half of the year.

Special rule for parent. You may be eligible to file as head of household even if the parent for whom you can claim an exemption does not live with you. You must pay more than half the cost of keeping up a home that was the main home for the entire year for your father or mother. You are keeping up a main home for

your father or mother if you pay more than half the cost of keeping your parent in a rest home or home for the elderly.

Temporary absences. You and your qualifying person are considered to live together even if one or both of you are temporarily absent from your home due to special circumstances such as illness, education, business, vacation, or military service. It must be reasonable to assume that the absent person will return to the home after the temporary absence. You must continue to keep up the home during the absence.

Death or birth. You may be eligible to file as head of household if the individual who qualifies you for this filing status is born or dies during the year. You must have provided more than half of the cost of keeping up a home that was the individual's main home for more than half the year or, if less, the period during which the individual lived.

Example. You are unmarried. Your mother, for whom you can claim an exemption, lived in an apartment by herself. She died on September 2. The cost of the upkeep of her apartment for the year until her death was \$6,000. You paid \$4,000 and your brother paid \$2,000. Your

Table 2-1. Who Is a Qualifying Person for Filing as Head of Household?¹

IF the person is your	AND	THEN that person is
parent, grandparent, brother, sister, stepbrother, stepsister, stepmother,	you can claim an exemption for him or her ²	a qualifying person.
stepfather, mother-in-law, father-in-law, half brother, half sister, brother-in-law, sister-in-law, son-in-law, or daughter-in-law	you cannot claim an exemption for him or her	not a qualifying person.
uncle, aunt, nephew, or niece	he or she is related to you by blood <u>and</u> you can claim an exemption for him or her ^{2, 3}	a qualifying person.
	he or she is not related to you by blood ³	not a qualifying person.
	you cannot claim an exemption for him or her	
child, grandchild, stepchild, or	he or she is single	a qualifying person.4
adopted child	he or she is married, <u>and</u> you can claim an exemption for him or her ²	a qualifying person.
	he or she is married, <u>and</u> you cannot claim an exemption for him or her	not a qualifying person.5
foster child ⁶	the child lived with you all year, and you can claim an exemption for him or her2	a qualifying person.
	the child lived with you all year, <u>and</u> you cannot claim an exemption for him or her	not a qualifying person.

¹A person cannot qualify more than one taxpayer to use the head of household filing status for the year.

²If you can claim an exemption for a person only because of a multiple support agreement, that person cannot be a qualifying person. See *Multiple Support Agreement* in chapter 3.

³You are related by blood to an uncle or aunt if he or she is the brother or sister of your mother or father. You are related by blood to a nephew or niece if he or she is the child of your brother or sister.

⁴This child is a qualifying person even if you cannot claim an exemption for the child.

⁵This child is a qualifying person if you could claim an exemption for the child except that the child's other parent claims the exemption under the special rules for a noncustodial parent discussed under *Support Test for Child of Divorced or Separated Parents* in chapter 3. ⁶The term "foster child" is defined under *Exemptions for Dependents* in chapter 3.

brother made no other payments toward your mother's support. Your mother had no income. Because you paid more than half the cost of keeping up your mother's apartment from January 1 until her death, and you can claim an exemption for her, you can file as a head of household.

Qualifying Widow(er) With Dependent Child

If your spouse died in 2004, you can use married filing jointly as your filing status for 2004 if you otherwise qualify to use that status. The year of death is the last year for which you can file jointly with your deceased spouse. See *Married Filing Jointly*, earlier.

You may be eligible to use qualifying widow(er) with dependent child as your filing status for 2 years following the year your spouse died. For example, if your spouse died in 2003, and you have not remarried, you may be able to use this filing status for 2004 and 2005.

This filing status entitles you to use joint return tax rates and the highest standard deduc-

tion amount (if you do not itemize deductions). This status does not entitle you to file a joint return.

How to file. If you file as qualifying widow(er) with dependent child, you can use either Form 1040A or Form 1040. Indicate your filing status by checking the box on line 5 of either form. Use the *Married filing jointly* column of the Tax Table or Section B of the Tax Computation Worksheet to figure your tax.

Eligibility rules. You are eligible to file your 2004 return as a qualifying widow(er) with dependent child if you meet all of the following tests.

- You were entitled to file a joint return with your spouse for the year your spouse died. It does not matter whether you actually filed a joint return.
- 2. Your spouse died in 2002 or 2003 and you did not remarry before the end of 2004.
- You have a child, stepchild, adopted child, or foster child for whom you can claim an exemption.
- 4. You paid more than half the cost of keeping up a home that is the main home for

you and that child for the entire year, except for temporary absences. See *Temporary absences* and *Keeping Up a Home*, discussed earlier under *Head of Household*.



As mentioned earlier, this filing status is only available for 2 years following the year your spouse died.

Example. John Reed's wife died in 2002. John has not remarried. During 2003 and 2004, he continued to keep up a home for himself and his child (for whom he can claim an exemption). For 2002 he was entitled to file a joint return for himself and his deceased wife. For 2003 and 2004 he can file as qualifying widower with a dependent child. After 2004 he can file as head of household if he qualifies.

Death or birth. You may be eligible to file as a qualifying widow(er) with dependent child if the child who qualifies you for this filing status is born or dies during the year. You must have provided more than half of the cost of keeping up a home that was the child's main home during the entire part of the year he or she was alive.

Personal Exemptions and Dependents

What's New for 2004

Exemption amount. The amount you can deduct for each exemption has increased from \$3,050 in 2003 to \$3,100 in 2004.

Exemption phaseout. You lose all or part of the benefit of your exemptions if your adjusted gross income is above a certain amount. The amount at which this phaseout begins depends on your filing status. For 2004, the phaseout begins at \$107,025 for married persons filing separately, \$142,700 for single individuals, \$178,350 for heads of household, and \$214,050 for married persons filing jointly or qualifying widow(er)s. See Phaseout of Exemptions, later.

What's New for 2005

Dependency exemption. Beginning in 2005, you will use new rules to determine whether you can claim an exemption for a dependent. For details, see Publication 553, Highlights of 2004 Tax Changes.

Introduction

This chapter discusses exemptions. The following topics will be explained.

- Personal exemptions You generally can take one for yourself and, if you are married, one for your spouse.
- Exemptions for dependents You must meet five dependency tests for each exemption you claim for a dependent. If you are entitled to claim an exemption for a dependent, that dependent cannot claim a personal exemption on his or her own tax return.
- Phaseout of exemptions You get less of a deduction when your adjusted gross income goes above a certain amount.
- Social security number (SSN) requirement for dependents — You must list the social security number of any dependent for whom you claim an exemption.

Deduction. Exemptions reduce your taxable income. Generally, you can deduct \$3,100 for each exemption you claim in 2004. But, you may lose the benefit of part or all of your exemption if your adjusted gross income is above a certain amount. See Phaseout of Exemptions, later.

How you claim an exemption. claim an exemption on your tax return depends on which form you file.

If you file Form 1040EZ, the exemption amount is combined with the standard deduction amount and entered on line 5.

If you file Form 1040A or Form 1040, follow the instructions for the form. The total number of exemptions you can claim is the total in the box on line 6d. Also complete line 26 (Form 1040A) or line 41 (Form 1040) by multiplying the total number of exemptions shown in the box on line 6d by \$3,100. If your adjusted gross income is more than \$107,025, see Phaseout of Exemptions, later.

Useful Items

You may want to see:

Publication

□ 501 Exemptions, Standard Deduction, and Filing Information

Form (and Instructions)

- ☐ 2120 Multiple Support Declaration
- □ 8332 Release of Claim to Exemption for Child of Divorced or Separated **Parents**

Exemptions

There are two types of exemptions: personal exemptions and exemptions for dependents. While each is worth the same amount (\$3,100 for 2004), different rules apply to each type.

Personal Exemptions

You are generally allowed one exemption for yourself and, if you are married, one exemption for your spouse. These are called personal exemptions.

Your Own Exemption

You can take one exemption for yourself unless you can be claimed as a dependent by another taxpayer.

Single persons. If another taxpayer is entitled to claim you as a dependent, you cannot take an exemption for yourself. This is true even if the other taxpayer does not actually claim your ex-

Married persons. If you file a joint return, you can take your own exemption. If you file a separate return, you can take your own exemption only if another taxpayer is not entitled to claim you as a dependent.

Your Spouse's Exemption

Your spouse is never considered your dependent. You may be able to take one exemption for your spouse only because you are married.

Joint return. On a joint return you can claim one exemption for yourself and one for your spouse.

Separate return. If you file a separate return, you can claim the exemption for your spouse only if your spouse had no gross income, is not filing a return, and was not the dependent of another taxpayer. This is true even if the other taxpayer does not actually claim your spouse's exemption. This is also true if your spouse is a nonresident alien.

Death of spouse. If your spouse died during the year, you generally can claim your spouse's exemption under the rules just explained under Joint return and Separate return.

If you remarried during the year, you cannot take an exemption for your deceased spouse.

If you are a surviving spouse without gross income and you remarry in the year your spouse died, you can be claimed as an exemption on both the final separate return of your deceased spouse and the separate return of your new spouse for that year. If you file a joint return with your new spouse, you can be claimed as an exemption only on that return.

Divorced or separated spouse. If you obtained a final decree of divorce or separate maintenance by the end of the year, you cannot take your former spouse's exemption. This rule applies even if you provided all of your former spouse's support.

Exemptions for Dependents

You are allowed one exemption for each person you can claim as a dependent.

To claim the exemption for a dependent, you must meet all five of the dependency tests, discussed later. You can claim an exemption for your dependent even if your dependent files a return.



If you are entitled to claim an exemption for your dependent, that dependent cannot claim his or her own personal exemption.

Kidnapped child. You may be eligible to claim the exemption for a child even if the child has been kidnapped. For more information, see Publication 501.

Child born alive. If your child was born alive during the year, and the dependency tests are met, you can claim the exemption. This is true even if the child lived only for a moment. State or local law must treat the child as having been born alive. There must be proof of a live birth shown by an official document, such as a birth certificate.

Stillborn child. You cannot claim an exemption for a stillborn child.

Death of dependent. If your dependent died during the year and otherwise met the dependency tests, you can claim the exemption for your dependent.

Example. Your dependent mother died on January 15. The five dependency tests are met. You can claim the exemption for her on your return.

Housekeepers, maids, or servants. If these people work for you, you cannot claim exemptions for them.

Child tax credit. You may be entitled to a child tax credit for each of your qualifying children for whom you can claim an exemption. For more information, see chapter 36.

Dependency Tests

The following five tests must be met for you to claim an exemption for a dependent.

- Member of Household or Relationship Test.
- 2. Citizen or Resident Test.
- 3. Joint Return Test.
- 4. Gross Income Test.
- 5. Support Test.

Member of Household or Relationship Test

To meet this test, a person must either:

- Live with you for the entire year as a member of your household, or
- 2. Be related to you in one of the ways listed later under *Relatives who do not have to live with you.*

If at any time during the year the person was your spouse, that person cannot be your dependent. However, see *Personal Exemptions*, earlier

Temporary absences. A person lives with you as a member of your household even if either (or both) of you are temporarily absent due to special circumstances. Temporary absences due to special circumstances include absences because of illness, education, business, vacation, or military service.

If the person is placed in a nursing home for an indefinite period of time to receive constant medical care, the absence is considered temporary.

Death or birth. A person who died during the year, but was a member of your household until death, will meet the member of household test. The same is true for a child who was born during the year and was a member of your household for the rest of the year. The test is also met if a child would have been a member except for any required hospital stay following birth.

Local law violated. A person does not meet the member of household test if at any time during your tax year the relationship between you and that person violates local law.

Relatives who do not have to live with you. A person related to you in any of the following ways does not have to live with you for the entire year as a member of your household to meet this test.

- Your child, grandchild, great grandchild, etc. (A legally adopted child is considered your child.)
- · Your stepchild.

- Your brother, sister, half brother, half sister, stepbrother, or stepsister.
- Your parent, grandparent, or other direct ancestor, but not foster parent.
- · Your stepfather or stepmother.
- A brother or sister of your father or mother.
- · A son or daughter of your brother or sister.
- Your father-in-law, mother-in-law, son-in-law, daughter-in-law, brother-in-law, or sister-in-law.

Any of these relationships that were established by marriage are not ended by death or divorce.

Adoption. Even if your adoption of a child is not yet final, the child is considered to be your child if he or she was placed with you for legal adoption by an authorized placement agency. The child also must be a member of your household, but does not have to be a member of your household for the entire year.

If the child was not placed with you by an authorized placement agency, the child will meet this test only if he or she was a member of your household for your entire tax year.

Authorized placement agency. An authorized placement agency includes any person or court authorized by state law to place children for legal adoption.

Foster child. A foster child must live with you as a member of your household for the entire year to qualify as your dependent. For this test, a foster child is one who is in your care that you care for as your own child. It does not matter how the child became a member of the household.

Cousin. You can claim an exemption for your cousin only if he or she lives with you as a member of your household for the entire year. A cousin is a descendant of a brother or sister of your father or mother.

Joint return. If you file a joint return, you do not need to show that a person is related to both you and your spouse. You also do not need to show that a person is related to the spouse who provides support.

For example, your spouse's uncle who receives more than half his support from you may be your dependent, even though he does not live with you. However, if you and your spouse file separate returns, your spouse's uncle can be your dependent only if he is a member of your household and lives with you for your entire tax year.

Citizen or Resident Test

You cannot claim an exemption for a dependent unless that person is a U.S. citizen or resident, or a resident of Canada or Mexico, for some part of the calendar year in which your tax year begins. However, there is an exception for certain adopted children, as explained next.

Children's place of residence. Children usually are citizens or residents of the country of their parents.

If you were a U.S. citizen when your child was born, the child may be a U.S. citizen although the other parent was a nonresident alien

and the child was born in a foreign country. If so, and the other dependency tests are met, you can take the exemption. It does not matter if the child lives abroad with the nonresident alien parent.

Adopted child. If you are a U.S. citizen who has legally adopted a child who is not a U.S. citizen or resident, and the other dependency tests are met, you can take the exemption if your home is the child's main home and the child is a member of your household for your entire tax year.

Foreign students' place of residence. Foreign students brought to this country under a qualified international education exchange program and placed in American homes for a temporary period generally are not U.S. residents and do not meet the citizen or resident test. You cannot claim exemptions for them. However, if you provided a home for a foreign student, you may be able to take a charitable contribution deduction. See *Expenses Paid for Student Living With You* in chapter 26.

Joint Return Test

Even if the other dependency tests are met, you generally are not allowed an exemption for your dependent if he or she files a joint return.

Example. You supported your daughter for the entire year while her husband was in the Armed Forces. The couple files a joint return. Even though all the other tests are met, you cannot take an exemption for your daughter.

Exception. The joint return test does not apply if a joint return is filed by the dependent and his or her spouse merely as a claim for refund and no tax liability would exist for either spouse on separate returns.

Example. Your son and his wife each had less than \$3,000 of wages and no unearned income. Neither is required to file a tax return. Taxes were taken out of their pay, so they file a joint return to get a refund. You are allowed to take exemptions for your son and daughter-in-law if the other dependency tests are met, even though they file a joint return.

Gross Income Test

Generally, you cannot take an exemption for a dependent if that person had gross income of \$3,100 or more for 2004. This test does not apply if the person is your child and is either:

- 1. Under age 19 at the end of the year, or
- A student under age 24 at the end of the vear.

The exceptions for children under age 19 and students under age 24 are discussed in detail later.

If you file on a fiscal year basis, the gross income test applies to the calendar year in which your fiscal year begins.

Gross income defined. All income in the form of money, property, and services that is not exempt from tax is gross income.

In a manufacturing, merchandising, or mining business, gross income is the total net sales

minus the cost of goods sold, plus any miscellaneous income from the business.

Gross receipts from rental property are gross income. Do not deduct taxes, repairs, etc., to determine the gross income from rental property.

Gross income includes a partner's share of the gross, not a share of the net, partnership income.

Gross income also includes all unemployment compensation and certain scholarship and fellowship grants. Scholarships received by degree candidates that are used for tuition, fees, supplies, books, and equipment required for particular courses may not be included in gross income. For more information about scholarships, see chapter 13.

Tax-exempt income, such as certain social security payments, is not included in gross income.

Disabled dependents. For this gross income test, gross income does not include income received by a permanently and totally disabled individual for services performed at a sheltered workshop. The availability of medical care must be the main reason the individual is at the workshop. Also, the income must come solely from activities at the workshop that are incident to this medical care. A sheltered workshop is a school operated by certain tax-exempt organizations, or by a state, a U.S. possession, a political subdivision of a state or possession, the United States, or the District of Columbia, that provides special instruction or training designed to alleviate the disability of the individual.

Child defined. For purposes of the gross income test, your child is your son, stepson, daughter, stepdaughter, a legally adopted child, or a child who was placed with you by an authorized placement agency for your legal adoption. A foster child who was a member of your household for your entire tax year is also considered your child.

Child under age 19. If your child is under 19 at the end of the year, the gross income test does not apply. Your child can have any amount of income and you still can claim an exemption if the other dependency tests, including the support test, are met.

Example. Marie, 18, earned \$4,000. Her father provided more than half her support. Because Marie is under 19, the gross income test does not apply. If the other dependency tests were met, Marie's father can claim an exemption for her.

Student under age 24. The gross income test does not apply if your child is a student who is under age 24 at the end of the calendar year. The other dependency tests still must be met.

Student defined. To qualify as a student, your child must be, during some part of each of 5 calendar months during the calendar year (not necessarily consecutive):

- A full-time student at a school that has a regular teaching staff, course of study, and regularly enrolled body of students in attendance, or
- 2. A student taking a full-time, on-farm training course given by a school described in

(1) above or a state, county, or local government.

Full-time student defined. A full-time student is a person who is enrolled for the number of hours or courses the school considers to be full-time attendance.

School defined. The term "school" includes elementary schools, junior and senior high schools, colleges, universities, and technical, trade, and mechanical schools. It does not include on-the-job training courses, correspondence schools, and night schools.

Example. James, 22, attends college as a full-time student. During the summer, James earned \$4,000. If the other dependency tests are met, his parents can take the exemption for James.

Vocational high school students. People who work on "co-op" jobs in private industry as a part of the school's prescribed course of classroom and practical training are considered full-time students.

Night school. Your child is not a full-time student while attending school only at night. However, full-time attendance at a school can include some attendance at night as part of a full-time course of study.

Support Test

Generally, you must provide more than half of a person's total support during the calendar year to meet the support test. However, there are special rules that apply in the following two situations.

- Two or more persons provide support, but no one person provides more than half of a person's total support. See Multiple Support Agreement, later.
- The person supported is the child of divorced or separated parents. See Support Test for Child of Divorced or Separated Parents, later.

How to determine if test is met. You figure whether you have provided more than half of a person's total support by comparing the amount you contributed to that person's support with the entire amount of support that person received from all sources. This includes support the person provided from his or her own funds.

You may find *Table 3-1* helpful in figuring whether you provided more than half of a person's support.

Person's own funds not used for support. A person's own funds are not support unless they are actually spent for support.

Example. Your mother received \$2,400 in social security benefits and \$300 in interest. She paid \$2,000 for lodging and \$400 for recreation. She put \$300 in a savings account.

Even though your mother received a total of \$2,700, she spent only \$2,400 for her own support. If you spent more than \$2,400 for her support and no other support was received, you have provided more than half of her support.

Child's wages used for own support. You cannot include in your contribution to your

child's support any support that is paid for by the child with the child's own wages, even if you paid the wages.

Year support is provided. The year you provide the support is the year you pay for it, even if you do so with borrowed money that you repay in a later year.

If you use a fiscal year to report your income, you must provide more than half of the dependent's support for the calendar year in which your fiscal year begins.

Armed Forces dependency allotments. The part of the allotment contributed by the government and the part taken out of your military pay are both considered provided by you in figuring whether you provide more than half of the support. If your allotment is used to support persons other than those you name, you can take the exemptions for them if they otherwise qualify.

Example. You are in the Armed Forces. You authorize an allotment for your widowed mother that she uses to support herself and your sister. If the allotment provides more than half of their support, you can take an exemption for each of them, if they otherwise qualify, even though you authorize the allotment only for your mother.

Tax-exempt military quarters allowances. These allowances are treated the same way as dependency allotments in figuring support. The allotment of pay and the tax-exempt basic allowance for quarters are both considered as provided by you for support.

Tax-exempt income. In figuring a person's total support, include tax-exempt income, savings, and borrowed amounts used to support that person. Tax-exempt income includes certain social security benefits, welfare benefits, nontaxable life insurance proceeds, Armed Forces family allotments, nontaxable pensions, and tax-exempt interest.

Example 1. You provide \$4,000 toward your mother's support during the year. She has earned income of \$600, nontaxable social security benefit payments of \$4,800, and tax-exempt interest of \$200. She uses all these for her support. You cannot claim an exemption for your mother because the \$4,000 you provide is not more than half of her total support of \$9,600.

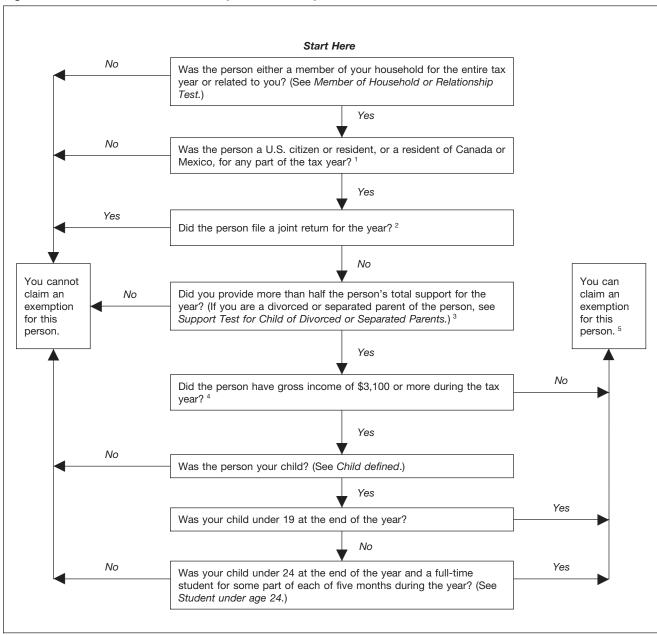
Example 2. Your daughter takes out a student loan of \$2,500 and uses it to pay her college tuition. She is personally responsible for the loan. You provide \$2,000 toward her total support. You cannot claim an exemption for your daughter because you provide less than half of her support.

Social security benefit payments. If a husband and wife each receive payments that are paid by one check made out to both of them, half of the total paid is considered to be for the support of each spouse, unless they can show otherwise.

If a child receives social security benefits and uses them toward his or her own support, the payments are considered as provided by the child.

Support provided by the state (food stamps, housing, etc.). Benefits provided by the state to a needy person generally are con-

Figure 3-A. Can You Claim an Exemption for a Dependent?



¹ If the person was your legally adopted child and lived in your home as a member of your household for the entire tax year, answer "yes" to this question.

sidered support provided by the state. However, payments based on the needs of the recipient will not be considered as used entirely for that person's support if it is shown that part of the payments were not used for that purpose.

Foster care payments and expenses. Payments you receive for the support of a foster child from a child placement agency are considered support provided by the agency. Similarly, payments you receive for the support of a foster child from a state or county are considered support provided by the state or county.

If you are not in the trade or business of providing foster care and your unreimbursed out-of-pocket expenses in caring for a foster child were mainly to benefit an organization qualified to receive deductible charitable contributions, the expenses are deductible as charitable contributions, but are not considered support you provided. For more information about the deduction for charitable contributions, see chapter 26. If your unreimbursed expenses are not deductible as charitable contributions, they are considered support you provided.

If you are in the trade or business of providing foster care, your unreimbursed expenses are not considered support provided by you.

Home for the aged. If you make a lump-sum advance payment to a home for the aged to take care of your relative for life and the payment is based on that person's life expectancy, the amount of support you provide each year is the

lump-sum payment divided by the relative's life expectancy. The amount of support you provide also includes any other amounts that you provided during the year.

Total Support

To figure if you provided more than half of a person's support, you must first determine the total support provided for that person. Total support includes amounts spent to provide food, lodging, clothing, education, medical and dental care, recreation, transportation, and similar necessities.

² If neither the person nor the person's spouse is required to file a return, but they file a joint return only to claim a refund of tax withheld, answer "no" to this question.

³ Answer "yes" to this question if you meet the multiple support requirements under *Multiple Support Agreement*.

⁴ Gross income for this purpose does not include income received by a permanently disabled individual at a sheltered workshop. See *Disabled dependents*.

⁵ If your adjusted gross income is more than \$107,025, see *Phaseout of Exemptions*.





Funds	Belonging to the Person You Supported	
1.	Enter the total funds belonging to the person you supported, including income received (taxable and nontaxable) and amounts borrowed during the year, plus the amount in savings and other accounts at the beginning of the year.	_
2. 3. 4. 5.	Enter the amount on line 1 that was used for the person's support	2
Expens	ses for Entire Household (where the person you supported lived)	
6.	Lodging (complete line 6a or 6b): 6a. Enter the amount of rent paid	
7. 8. 9.	include this amount in line 20	7. 8.
10. 11. 12.	Enter the total of other expenses. Do not include expenses of maintaining the home, such as mortgage interest, real estate taxes, and insurance	11.
Expens	ses for the Person You Supported	
13. 14. 15. 16. 17. 18.	Divide line 11 by line 12. This is the person's share of the household expenses Enter the person's total clothing expenses Enter the person's total education expenses Enter the person's total medical and dental expenses not paid for or reimbursed by insurance Enter the person's total travel and recreation expenses Enter the total of the other person's other expenses Add lines 13 through 18. This is the total cost of the person's support for the year	14
Did Yo	u Provide More Than Half?	
20. 21. 22. 23. 24.	Enter the amount from line 2, plus the amount from line 6b if the person you supported owned the home. This is the amount the person provided for his or her own support. Enter the amount others provided for the person's support. Include amounts provided by state, local, and other welfare societies or agencies. Do not include any amounts included on line 1. Add lines 20 and 21. Subtract line 22 from line 19. This is the amount you provided for the person's support Multiply line 19 by 50% (.50)	21
Is line	23 more than line 24?	
Yes.	You meet the support test for the person. If the other dependency tests are met, you can claim an exemption for the person.	
No.	You do not meet the support test for the person. You cannot claim an exemption for the person unless you can do so under a multiple support agreement. See <i>Multiple Support Agreement</i> later in this chapter.	

Generally, the amount of an item of support is the amount of the expense incurred in providing that item. For lodging, the amount of support is the fair rental value of the lodging.

Expenses that are not directly related to any one member of a household, such as the cost of food for the household, must be divided among the members of the household.

Example. Your parents live with you, your spouse, and your two children in a house you own. The fair rental value of your parents' share of lodging is \$2,000 a year, which includes furnishings and utilities. Your father receives a nontaxable pension of \$4,200, which he spends equally between your mother and himself for items of support such as clothing, transportation, and recreation. Your total food expense for the household is \$6,000. Your heat and utility bills amount to \$1,200. Your mother has hospital and medical expenses of \$600, which you pay during the year. Figure your parents' total support as follows:

Support Provided	Father	Mother
Fair rental value of lodging	\$1,000	\$1,000
Pension spent for their support	2.100	2.100
Share of food (1/6 of	2,100	2,100
\$6,000)	1,000	1,000
Medical expenses for mother		600
Parents' total support	\$4,100	\$4,700

You must apply the support test separately to each parent. You provide \$2,000 (\$1,000 lodging, \$1,000 food) of your father's total support of \$4,100 — less than half. You provide \$2,600 to your mother (\$1,000 lodging, \$1,000 food, \$600 medical) — more than half of her total support of \$4,700. You meet the support test for your mother, but not your father. Heat and utility costs are included in the fair rental value of the lodging, so these are not considered separately.

Lodging defined. If you provide a person with lodging, you are considered to provide support equal to the fair rental value of the room, apartment, house, or other shelter in which the person lives. Fair rental value includes a reasonable allowance for the use of furniture and appliances and for heat and other utilities that are provided.

Fair rental value defined. This is the amount you could reasonably expect to receive from a stranger for the same kind of lodging. It is used instead of actual expenses, such as rent, taxes, interest, depreciation, paint, insurance, utilities, cost of furniture and appliances, etc. In some cases, fair rental value may be equal to the rent paid.

If you provide the total lodging, the amount of support you provide is the fair rental value of the room the person uses, or a share of the fair rental value of the entire dwelling if the person has use of your entire home. If you do not provide the total lodging, the total fair rental value must be divided depending on how much of the total lodging you provide. If you provide only a part and the person supplies the rest, the fair rental value must be divided between both of you according to the amount each provides.

Example. Your parents live rent free in a house you own. It has a fair rental value of \$5,400 a year furnished, which includes a fair rental value of \$3,600 for the house and \$1,800 for the furniture. This does not include heat and utilities. The house is completely furnished with furniture belonging to your parents. You pay \$600 for their utility bills. Utilities are not usually included in rent for houses in the area where your parents live. Therefore, you consider the total fair rental value of the lodging to be \$6,000 (\$3,600 fair rental value of the unfurnished house, \$1,800 allowance for the furnishings provided by your parents, and \$600 cost of utilities) of which you are considered to provide \$4,200 (\$3,600 + \$600).

Person living in his or her own home. The total fair rental value of a person's home that he or she owns is considered support contributed by that person.

Living with someone rent free. If you live with a person rent free in his or her home, you must reduce the amount you provide for support by the fair rental value of lodging he or she provides you.

Property. Property provided as support is measured by its fair market value. Fair market value is the price that property would sell for on the open market. It is the price that would be agreed upon between a willing buyer and a willing seller, with neither being required to act, and both having reasonable knowledge of the relevant facts.

Capital expenses. Capital items, such as furniture, appliances, and cars, that are bought for a person during the year can be included in total support under certain circumstances.

The following examples show when a capital item is or is not support.

Example 1. You buy a \$200 power lawn mower for your 13-year-old child. The child is given the duty of keeping the lawn trimmed. Because a lawn mower is ordinarily an item you buy for personal and family reasons that benefits all members of the household, you cannot include the cost of the lawn mower in the support of your child.

Example 2. You buy a \$150 television set as a birthday present for your 12-year-old child. The television set is placed in your child's bedroom. You can include the cost of the television set in the support of your child.

Example 3. You pay \$5,000 for a car and register it in your name. You and your 17-year-old daughter use the car equally. Because you own the car and do not give it to your daughter but merely let her use it, you cannot include the cost of the car in your daughter's total support. However, you can include in your daughter's support your out-of-pocket expenses of operating the car for her benefit.

Example 4. Your 17-year-old son, using personal funds, buys a car for \$4,500. You provide all the rest of your son's support — \$4,000. Since the car is bought and owned by your son, the car's fair market value (\$4,500) must be included in his support. The \$4,000 support you provide is less than half of his total support of

\$8,500. You cannot claim an exemption for your son

Medical insurance premiums. Medical insurance premiums you pay, including premiums for supplementary Medicare coverage, are included in the support you provide.

Medical insurance benefits. Medical insurance benefits, including basic and supplementary Medicare benefits, are not part of support.

Tuition payments and allowances under the GI Bill. Amounts veterans receive under the GI Bill for tuition payments and allowances while they attend school are included in total support.

Example. During the year, your son receives \$2,200 from the government under the GI Bill. He uses this amount for his education. You provide the rest of his support — \$2,000. Because GI benefits are included in total support, your son is not your dependent.

Child care expenses. If you pay someone to provide child care or disabled dependent care, you can include these payments in the amount you provided for the support of your child or disabled dependent, even if you claim a credit for the payments. For information on the credit, see chapter 34.

Other support items. Other items may be considered as support depending on the facts in each case.

Do Not Include in Total Support

The following items are not included in total support.

- Federal, state, and local income taxes paid by persons from their own income.
- Social security and Medicare taxes paid by persons from their own income.
- 3. Life insurance premiums.
- 4. Funeral expenses.
- 5. Scholarships received by your child if your child is a full-time student.
- Survivors' and Dependents' Educational Assistance payments used for support of the child who receives them.

Multiple Support Agreement

Sometimes no one provides more than half of the support of a person. Instead, two or more persons, each of whom would be able to take the exemption but for the support test, together provide more than half of the person's support.

When this happens, you can agree that any one of you who individually provides more than 10% of the person's support, but only one, can claim an exemption for that person. Each of the others must sign a statement agreeing not to claim the exemption for that year. The person who claims the exemption must keep these signed statements for his or her records. A multiple support declaration identifying each of the others who agreed not to claim the exemption must be attached to the return of the person

claiming the exemption. Form 2120, Multiple Support Declaration, can be used for this purpose.

Example 1. You, your sister, and your two brothers provide the entire support of your mother for the year. You provide 45%, your sister 35%, and your two brothers each provide 10%. Either you or your sister can claim an exemption for your mother. The other must sign a statement agreeing not to take an exemption for your mother. The one who claims the exemption must attach a Form 2120 or similar declaration to his or her return and must keep the statement signed by the other for his or her records. Because neither brother provides more than 10% of the support, neither can take the exemption and neither has to sign a statement.

Example 2. You and your brother each provide 20% of your mother's support for the year. The remaining 60% of her support is provided equally by two persons who are not related to her. She does not live with them. Because more than half of her support is provided by persons who cannot claim an exemption for her, no one can take the exemption.

Example 3. Your father lives with you and receives 25% of his support from social security, 40% from you, 24% from his brother, and 11% from a friend. Either you or your uncle can take the exemption for your father if the other signs a statement agreeing not to. The one who takes the exemption must attach a Form 2120 or a similar declaration to his return and must keep for his records the signed statement from the one agreeing not to take the exemption.

Support Test for Child of Divorced or **Separated Parents**

The support test for a child of divorced or separated parents is based on the special rules explained here and shown in Figure 3-B. However, these special rules apply only if all of the follow-

- 1. The parents are divorced or legally separated under a decree of divorce or separate maintenance, or separated under a written separation agreement, or lived apart at all times during the last 6 months of the calendar year.
- 2. One or both parents provide more than half of the child's total support for the calendar year.
- 3. One or both parents have custody of the child for more than half of the calendar

"Child" is defined earlier under Gross Income Test.

This discussion does not apply if the support of the child is determined under a multiple support agreement, discussed earlier.

General rule. The parent who has custody of the child for the greater part of the year (the custodial parent) is generally treated as the parent who provides more than half of the child's support. It does not matter whether the custodial

parent actually provided more than half of the support.

Custody. Custody is usually determined by the terms of the most recent decree of divorce or separate maintenance, or a later custody decree. If there is no decree, use the written separation agreement. If neither a decree nor agreement establishes custody, then the parent who has the physical custody of the child for the greater part of the year is considered to have custody of the child. This also applies if the validity of a decree or agreement awarding custody is uncertain because of legal proceedings pending on the last day of the calendar year.

If the parents are divorced or separated during the year and had joint custody of the child before the separation, the parent who has custody for the greater part of the rest of the year is considered to have custody of the child for the tax year.

Example 1. Under the terms of your divorce, you have custody of your child for 10 months of the year. Your former spouse has custody for the other 2 months. You and your former spouse provide the child's total support. You are considered to have provided more than half of the support of the child. However, see Exception, later.

Example 2. You and your former spouse provided your child's total support for 2004. For the first 8 months of the year, you had custody of your child under your 1996 divorce decree (the most recent decree at the time). On August 31, 2004, a new custody decree granted custody to your former spouse. Because you had custody for the greater part of the year, you are considered to have provided more than half of your child's support, unless the exception described next applies.

Exception. The noncustodial parent will be treated as providing more than half of the child's support if:

- 1. The custodial parent signs a written declaration that he or she will not claim the exemption for the child, and the noncustodial parent attaches this written declaration to his or her return.
- 2. The custodial parent signed a decree or agreement executed after 1984 stating he or she will not claim the exemption for the child and that the noncustodial parent can claim an exemption for the child without regard to any condition, such as payment of support, and the noncustodial parent attaches to his or her return the documentation described later under Divorce decree or separation agreement made after 1984,
- 3. A decree or agreement executed before 1985 provides that the noncustodial parent is entitled to the exemption, and he or she provides at least \$600 for the child's support during the year, unless the pre-1985 decree or agreement is modified after 1984 to specify that this provision will not apply.

Noncustodial parent. The noncustodial parent is the parent who has custody of the child for the shorter part of the year or who does not have custody at all.

Written declaration. The custodial parent may use either Form 8332 or a similar statement (containing the same information required by the form) to make the written declaration to release the exemption to the noncustodial parent. The noncustodial parent must attach the form or statement to his or her tax return.

The exemption can be released for a single year, for a number of specified years (for example, alternate years), or for all future years, as specified in the declaration. If the exemption is released for more than one year, the original release must be attached to the return of the noncustodial parent for the first year, and a copy must be attached for each later year.

Divorce decree or separation agreement made after 1984. If your divorce decree or separation agreement was executed after 1984, the noncustodial parent does not have to attach Form 8332 if both of the following requirements are met.

- 1. The decree or agreement is signed by the custodial parent and states all of the fol
 - a. The custodial parent will not claim the child as a dependent for the year.
 - b. The noncustodial parent can claim the child as a dependent without regard to any condition, such as payment of support.
 - c. The years for which the noncustodial parent, rather than the custodial parent, can claim the child as a dependent.
- 2. The noncustodial parent attaches a copy of the following pages of the decree or agreement to his or her tax return.
 - a. The cover page (write the other parent's social security number on this page).
 - b. The pages that contain the information shown in item (1).
 - c. The signature page with the other parent's signature and the date of the agreement.



If these requirements are not met, the noncustodial parent must attach to his or her return Form 8332 or a similar

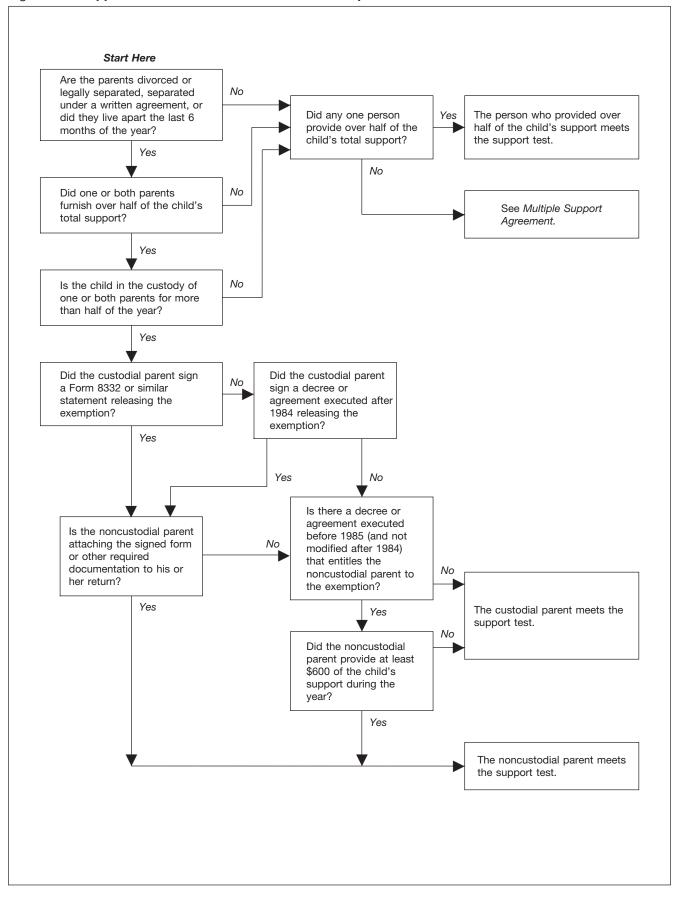
statement from the custodial parent releasing the exemption.

Child support. All child support payments actually received from the noncustodial parent are considered used for the support of the child.

Example. The noncustodial parent provides \$1,200 for the child's support. This amount is considered support provided by the noncustodial parent even if the \$1,200 was actually spent on things other than support.

Paid in a later year. If you fail to pay child support in the year it is due, but pay it in a later year, your payment of the overdue amount is not considered paid for the support of your child, either for the year the payment was due or for the year it is paid. It is payment of an amount you

Figure 3-B. Support Test for Children of Divorced or Separated Parents



owed to the custodial parent, but it is not considered paid by you for the support of your child.

Example. You owed but failed to pay child support last year. This year, you pay all of the amount owed from last year and the full amount due for this year. Your payment of this year's child support counts as your support for this year, but your payment of the amount owed from last year does not count as support either for this year or for last year.

Third-party support. Support provided by a third party for a divorced or separated parent is not included as support provided by that parent. However, see *Remarried parent*, later.

Example. You are divorced. During the entire year, you and your child live with your mother in a house she owns. The fair rental value of the lodging provided by your mother for your child is \$3,000. The home provided by your mother is not included in the amount of support you provide.

Remarried parent. If you remarry, the support provided by your new spouse is treated as provided by you.

Example. You have two children from a former marriage who live with you. You have remarried and are living in a home owned by your new spouse. The fair rental value of the home provided to the children by your new spouse is treated as provided by you.

Home jointly owned. If you and your former spouse have the right to use and live in the home, each of you is considered to provide half of your child's lodging. However, if the divorce decree gives only you the right to use and live in the home, you are considered to provide your child's entire lodging. It does not matter if the legal title to the home remains in the names of both parents.

Parents who never married. These special rules for divorced or separated parents also apply to parents who never married.

Phaseout of Exemptions

The amount you can claim as a deduction for exemptions is phased out once your adjusted

gross income (AGI) goes above a certain level for your filing status. These levels are as follows:

AGI Level

Filing Status	Which Reduces Exemption Amount
Married filing separately	\$ 107,025
Single	142,700
Head of household	178,350
Married filing jointly	214,050
Qualifying widow(er)	214,050

If your AGI exceeds the level for your filing status, use the *Deduction for Exemptions Worksheet* in the instructions for Form 1040 to figure the amount of your deduction for exemptions.

You must reduce the dollar amount of your exemptions by 2% for each \$2,500, or part of \$2,500 (\$1,250 if you are married filing separately), that your AGI exceeds the amount shown above for your filing status. If your AGI exceeds the amount shown by more than \$122,500 (\$61,250 if married filing separately), the amount of your deduction for exemptions is reduced to zero.

Social Security Numbers for Dependents

You must list the social security number (SSN) of any person for whom you claim an exemption in column (2) of line 6c of your Form 1040 or Form 1040A.



lowed.

If you do not list the dependent's SSN when required or if you list an incorrect SSN, the exemption may be disal-

No SSN. If a person for whom you expect to claim an exemption on your return does not have an SSN, either you or that person should apply for an SSN as soon as possible by filing Form SS-5, Application for a Social Security Card, with the Social Security Administration (SSA). Information about applying for an SSN and Form SS-5 is available at your local SSA office.

It usually takes about 2 weeks to get an SSN. If you do not have a required SSN by the filing due date, you can file Form 4868 for an extension of time to file.

Born and died in 2004. If your child was born and died in 2004, and you do not have an SSN for the child, you may attach a copy of the child's birth certificate instead. If you do, enter "DIED" in column (2) of line 6c of your Form 1040 or Form 1040A.

Alien or adoptee with no SSN. If your dependent does not have and cannot get an SSN, you must list the individual taxpayer identification number (ITIN) or adoption taxpayer identification number (ATIN) instead of an SSN.

Taxpayer identification numbers for aliens. If your dependent is a resident or non-resident alien who does not have and is not eligible to get an SSN, your dependent must apply for an individual taxpayer identification number (ITIN). Write the number in column (2) of line 6c of your Form 1040 or Form 1040A. To apply for an ITIN, use Form W-7, Application for IRS Individual Taxpayer Identification Number.

Taxpayer identification numbers for adoptees. If you have a child who was placed with you by an authorized placement agency, you may be able to claim an exemption for the child. However, if you cannot get an SSN or an ITIN for the child, you must get an adoption taxpayer identification number (ATIN) for the child from the IRS. See Form W-7A, Application for Taxpayer Identification Number for Pending U.S. Adoptions, for details.

4.

Decedents

Reminders

Estate tax return. Generally, if the decedent died during 2004, an estate tax return (Form 706) must be filed if the gross estate is more than \$1,500,000.

Consistent treatment of estate items. Beneficiaries must generally treat estate items the same way on their individual returns as they are treated on the estate's return. For more information, see *How and When To Report* under *Distributions to Beneficiaries From an Estate* in Publication 559, Survivors, Executors, and Administrators.

Introduction

This chapter discusses the tax responsibilities of the person who is in charge of the property (estate) of an individual who has died (decedent). It also covers the following topics.

- · Filing the decedent's final return.
- · Tax effects on survivors.

This chapter does not discuss the requirements for filing an income tax return of an estate (Form 1041). For information on Form 1041, see *Income Tax Return of an Estate—Form 1041* in Publication 559. This chapter also does not discuss the requirements for filing an estate tax return (Form 706). For information, see Form 706 and its instructions.

Useful Items

You may want to see:

Publication

□ 559 Survivors, Executors, and Administrators

Form (and Instructions)

- □ 56 Notice Concerning Fiduciary Relationship
- ☐ 1310 Statement of Person Claiming Refund Due a Deceased Taxpayer
- □ 4810 Request for Prompt Assessment Under Internal Revenue Code Section 6501(d)

Personal Representative

A personal representative of an estate is an executor, administrator, or anyone who is in charge of the decedent's property.

Executor. Generally, an executor (or executrix) is named in a decedent's will to administer the estate (property and debts left by the decedent) and distribute properties as the decedent has directed.

Administrator. An administrator (or administratrix) is usually appointed by the court if no will exists, if no executor was named in the will, or if the named executor cannot or will not serve.

Personal representative. In general, an executor and an administrator perform the same duties and have the same responsibilities. Because a personal representative for a decedent's estate can be an executor, administrator, or anyone in charge of the decedent's property, the term personal representative will be used throughout this chapter.

The surviving spouse may or may not be the personal representative, depending on the terms of the decedent's will or the court appointment.

Duties

The primary duties of a personal representative are to collect all of the decedent's assets, pay the creditors, and distribute the remaining assets to the heirs or other beneficiaries.

The personal representative also must perform the following duties.

- Notify the IRS (as discussed below) that he or she is acting as the personal representative.
- File any income tax and estate tax return when due. (See Final Return for the Decedent, later.)
- 3. Pay any tax determined up to the date of discharge from duties.
- Provide the payers of any interest and dividends the name(s) and identification number(s) of the new owner(s). (See Interest and Dividend Income (Forms 1099), later.)

For more information on the duties and responsibilities of the personal representative, see *Duties* under *Personal Representative* in Publication 559.

Notifying the IRS. If you are appointed to act in any fiduciary capacity for another, you must file a written notice with the IRS stating this. Form 56 can be used for this purpose. The instructions and other requirements are given on the back of the form.

Final Return for the Decedent

The same filing requirements that apply to individuals determine if a final income tax return must be filed for the decedent. Filing requirements are discussed in chapter 1.

Filing to get a refund. A return should be filed to obtain a refund if tax was withheld from salaries, wages, pensions, or annuities, or if estimated tax was paid, even if a return is not required to be filed. See *Claiming a refund*, later. Also, the decedent may be entitled to other credits that result in a refund. See chapters 38 and 39 for additional information on refundable credits and see chapter 36 for information on the child tax credit.

Determining income and deductions. The method of accounting regularly used by the decedent before death generally determines what income you must include and what deductions you can take on the final return. Generally, individuals use one of two methods of accounting: cash or accrual.

Cash method. If the decedent used the cash method of accounting, include only the items of income actually or constructively received before death and deduct only the expenses the decedent paid before death. For an exception for certain medical expenses not paid before death, see *Decedent* in chapter 23.

Accrual method. If the decedent used an accrual method of accounting, report only those items of income that the decedent accrued, or earned, before death. Deduct those expenses the decedent was liable for before death, regardless of whether the expenses were paid.

Additional information. For more information on the cash and accrual methods, see *Accounting Methods* in chapter 1.

Who must file the return? The personal representative (defined earlier) must file the final income tax return (Form 1040) of the decedent for the year of death and any returns not filed for preceding years. A surviving spouse, under certain circumstances, may have to file the returns for the decedent. See *Joint return*, later.

Example. Samantha Smith died on March 21, 2004, before filing her 2003 tax return. Her personal representative must file her 2003 return by April 15, 2004. Her final tax return is due April 15, 2005.

Filing the return. The word "DECEASED," the decedent's name, and the date of death should be written across the top of the tax return. In the name and address space, you should write the name and address of the decedent and, if a joint return, of the surviving spouse. If a joint return is not being filed, the decedent's name should be written in the name space and the personal representative's name and address should be written in the remaining space.

Example. John Stone died in early 2004. He was survived by his wife Jane. The top of their final joint return on Form 1040, which includes the required information, is illustrated on the next page.

Signing the return. If a personal representative has been appointed, that person must sign the return. If it is a joint return, the surviving spouse must also sign it.

If no personal representative has been appointed, the surviving spouse (on a joint return) should sign the return and write in the signature area "Filing as surviving spouse." See *Joint return*, later.

If no personal representative has been appointed and if there is no surviving spouse, the person in charge of the decedent's property must file and sign the return as "personal representative."

Example. Assume in the previous example that no personal representative has been appointed. The bottom of the final joint return, which shows that Jane is filing the return as the surviving spouse, is illustrated on the next page.

Third party designee. You can check the "Yes" box in the Third Party Designee area of the return to authorize the IRS to discuss the return with a friend, family member, or any other person you choose. This allows the IRS to call the person you identified as the designee to answer any questions that may arise during the processing of the return. It also allows the designee to perform certain actions. See your income tax package for details.

Claiming a refund. Generally, a person who is filing a return for a decedent and claiming a refund must file Form 1310 with the return. However, if the person claiming the refund is a surviving spouse filing a joint return with the decedent, or a court-appointed or certified personal representative filing an original return for the decedent, Form 1310 is not needed. The personal representative must attach to the return a copy of the court certificate showing that he or she was appointed the personal representative.

If the personal representative is filing a claim for refund on Form 1040X, Amended U.S. Individual Income Tax Return, or Form 843, Claim for Refund and Request for Abatement, and the court certificate has already been filed with the IRS, attach Form 1310 and write "Certificate Previously Filed" at the bottom of the form.

Example. Mr. Green died before filing his tax return. You were appointed the personal representative for Mr. Green's estate and you file his Form 1040 showing a refund due. You do not need Form 1310 to claim the refund if you attach a copy of the court certificate showing you were appointed the personal representative.

When and where to file. The final income tax return is due at the same time the decedent's return would have been due had death not occurred. The final return for a decedent who was a calendar year taxpayer is generally due April 15 following the year death occurred. However, when the due date falls on a Saturday, Sunday, or legal holiday, the return is filed timely if filed by the next business day.

Generally, you must file the final income tax return of the decedent with the Internal Revenue

Service Center for the place where you live. A tax return for a decedent can be electronically filed. A personal representative may also obtain an income tax filing extension on behalf of a decedent.

Joint return. Generally, the personal representative and the surviving spouse can file a joint return for the decedent and the surviving spouse. However, the surviving spouse alone can file the joint return if no personal representative has been appointed before the due date for filing the joint return for the year of death. This also applies to the return for the preceding year if the decedent died after the close of the preceding tax year and before filing the return for that year. The income of the decedent that was includible on his or her return for the year up to the date of death (as explained under Determining income and deductions, earlier) and the income of the surviving spouse for the entire year must be included in the final joint return.

A joint return with the decedent cannot be filed for the year of death if the surviving spouse remarried before the end of the year of the decedent's death. The filing status of the decedent in this instance is married filing separate return.

Personal representative may revoke joint return election. A court-appointed personal representative may revoke an election to file a joint return that was previously made by the surviving spouse alone. This is done by filing a separate return for the decedent within one year from the due date of the return (including any extensions). The joint return made by the surviving spouse will then be regarded as the separate return of that spouse by excluding the decedent's items and refiguring the tax liability.

Relief from joint liability. In some cases, one spouse may be relieved of joint liability for tax, interest, and penalties on a joint return for items of the other spouse that were incorrectly reported on the joint return. If the decedent qualified for this relief while alive, the personal representative can pursue an existing request, or file a request, for relief from joint liability within two years of the first collection activity against the requesting spouse. For information on requesting this relief, see Filing a Joint Return in chapter 2.

How To Report Certain Income

This section explains how to report certain types of income on the final return. The rules on income discussed in the other chapters of this publication also apply to a decedent's final return. See chapters 6 through 17, if they apply.

Interest and Dividend Income (Forms 1099)

A Form 1099 should be received for the decedent reporting interest and dividends earned before death. These amounts must be included on the decedent's final return. A separate Form 1099 should show the interest and dividends earned after the date of the decedent's death

and paid to the estate or other recipient that must include those amounts on its return. You can request corrected Forms 1099 if these forms do not properly reflect the right recipient or amounts

For example, a Form 1099-INT reporting interest payable to the decedent may include income that should be reported on the final income tax return of the decedent, as well as income that the estate or other recipient should report, either as income earned after death or as income in respect of the decedent (discussed later). For income earned after death, you should ask the payer for a Form 1099 that properly identifies the recipient (by name and identification number) and the proper amount. If that is not possible, or if the form includes an amount that represents income in respect of the decedent, report the interest, as shown next under How to report.

See *U.S.* savings bonds acquired from decedent in Publication 559 for information on savings bond interest that may have to be reported on the final return.

How to report. If you are preparing the decedent's final return and you have received a Form 1099-INT for the decedent that includes amounts belonging to the decedent and to another recipient (the decedent's estate or another beneficiary), report the total interest shown on Form 1099-INT on Schedule 1 (Form 1040A) or on Schedule B (Form 1040). Next, enter a subtotal of the interest shown on Forms 1099 and the interest reportable from other sources for which you did not receive Forms 1099. Then, show any interest (including any interest you receive as a nominee) belonging to another recipient separately and subtract it from the subtotal. Identify this adjustment as a "Nominee Distribution" or other appropriate designation.

Report dividend income for which you received a Form 1099-DIV, Dividends and Distributions, on the appropriate schedule using the same procedure.

Note. If the decedent received amounts as a nominee, you must give the actual owner a Form 1099, unless the owner is the decedent's spouse. See *General Instructions for Forms* 1099, 1098, 5498, and W-2G, for more information on filing forms 1099.

Accelerated Death Benefits

Accelerated death benefits are amounts received under a life insurance contract before the death of the insured individual. These benefits also include amounts received on the sale or assignment of the contract to a provider of viatical settlements (life insurance payouts prior to death).

Generally, if the decedent received accelerated death benefits either on his or her own life or on the life of another person, those benefits are not included in the decedent's income. This exclusion applies only if the insured was a terminally or chronically ill individual. For more information, see *Accelerated death benefits* under *Gifts, Insurance, and Inheritances* in Publication 559.

	DECEASED JOHN S.				FEBR	UARY 28, 2004
1040	Department of the Treasury—Internal Revenue Some Solution Tax Ret		04 (9	99) IRS U	Jse Only—Do ı	not write or staple in this space.
	For the year Jan. 1-Dec. 31, 2004, or other tax year begin	ning	, 2004, ending		, 20	OMB No. 1545-0074
Label (See		D	DT + + C D O '	٦		Your social security number 765 : 00 : 4321
instructions on page 16.)	LP	(1 20	1092**1905 P52		L	Spouse's social security number 123 ; 00 ; 4567
label. Otherwise,	TZ NAO SPPE		70858	13	R S	▲ Important! ▲
please print or type. Presidential						You must enter your SSN(s) above.
Election Campaig	Note. Checking "Yes" will not change y	our tax or red	uce vour refu	ınd		You Spouse
(See page 16.)	Do you, or your spouse if filing a joint re		•		•	☐ Yes ☐ No ☐ Yes ☐ No
Filing Status	2 Married filing jointly (even if only one h	······································	tl	his child's r	name here.	a child but not your dependent, enter
Third Party	Do you want to allow another person to discuss	this return wit	h the IRS (see	e page 56)	? Yes	a. Complete the following. ✓ No
Designee	3	Phone no. ▶ ()		ersonal ident ımber (PIN)	ification •
Sign	Under penalties of perjury, I declare that I have examined this return and accompanying schedules and statements, and to the best of my knowledge and belief, they are true, correct, and complete. Declaration of preparer (other than taxpayer) is based on all information of which preparer has any knowledge.					
Here Joint return? See page 17. Keep a copy for your records.	Your signature	Date	Your occupa	ation		Daytime phone number
	Jane M. Stone	4/1/05	Engineer	•		()
	Spouse's signature. If a joint return, both must sign. Filling as surviving spouse	Date	Spouse's oc	cupation		
Paid Preparer's -	Preparer's signature		Date	Check self-e	k if mployed _	Preparer's SSN or PTIN
Use Only	Firm's name (or yours if self-employed), address, and ZIP code				EIN Phone no.	()

Business Income

This section discusses some of the business income which may have to be included on the final return.

Partnership income. The death of a partner closes the partnership's tax year for that partner. Generally, it does not close the partnership's tax year for the remaining partners. The decedent's distributive share of partnership items must be figured as if the partnership's tax year ended on the date the partner died. To avoid an interim closing of the partnership books, the partners can agree to estimate the decedent's distributive share by prorating the amounts the partner would have included for the entire partnership tax year.

On the decedent's final return, include the decedent's distributive share of partnership items for the following periods.

- The partnership's tax year that ended within or with the decedent's final tax year (the year ending on the date of death); and
- 2. The period, if any, from the end of the partnership's tax year in (1) to the decedent's date of death.

S corporation income. If the decedent was a shareholder in an S corporation, include on the final return the decedent's share of the S corporation's items of income, loss, deduction, and credit for the following periods.

- The corporation's tax year that ended within or with the decedent's final tax year (the year ending on the date of death); and
- The period, if any, from the end of the corporation's tax year in (1) to the decedent's date of death.

Self-employment income. Include self-employment income actually or constructively received or accrued, depending on the decedent's accounting method. For self-employment tax purposes only, the decedent's self-employment income will include the decedent's distributive share of a partnership's income or loss through the end of the month in which death occurred. For this purpose, the partnership income or loss is considered to be earned ratably over the partnership's tax year. For more information on how to compute self-employment income, see Publication 533, Self-Employment Tax.

Coverdell Education Savings Account (ESA)

Generally, the balance in a Coverdell ESA must be distributed within 30 days after the individual for whom the account was established reaches age 30, or dies, whichever is earlier. The treatment of the Coverdell ESA at the death of an individual under age 30 depends on who acquires the interest in the account. If the decedent's estate acquires the interest, the earnings on the account must be included on the final income tax return of the decedent. If a beneficiary acquires the interest, see the discussion under *Income in Respect of the Decedent,* later.

Form **1040** (2004)

The age 30 limit does not apply if the individual for whom the account was established, or the beneficiary that acquires the account, is an individual with special needs. This includes an individual who because of a physical, mental, or emotional condition (including a learning disability) requires additional time to complete his or her education.

For more information on Coverdell ESAs, see Publication 970, Tax Benefits for Education.

Archer MSA

The treatment of an Archer MSA or a Medicare Advantage MSA, at the death of the account holder, depends on who acquires the interest in the account. If the decedent's estate acquires the interest, the fair market value of the assets in the account on the date of death is included in income on the decedent's final return.

If a beneficiary acquires the interest, see the discussion under *Income in Respect of the Decedent,* later. For more information on Archer MSAs, see Publication 969, Health Savings Accounts and Other Tax-Favored Health Plans.

Exemptions, Deductions, and Credits

Generally, the rules for exemptions, deductions, and credits allowed to an individual also apply to the decedent's final income tax return. Show on the final return deductible items the decedent paid (or accrued, if the decedent reported deductions on an accrual method) before death.

Exemptions

You can claim the decedent's personal exemption on the final income tax return. If the decedent was another person's dependent (for example, a parent's), you cannot claim the personal exemption on the decedent's final return.

Standard Deduction

If you do not itemize deductions on the final return, the full amount of the appropriate standard deduction is allowed regardless of the date of death. For information on the appropriate standard deduction, see chapter 22.

Itemized Deductions

If the total of the decedent's itemized deductions is more than the decedent's standard deduction, the federal income tax will generally be less if you claim itemized deductions on the final return. See chapters 23 through 30 for the types of expenses that are allowed as itemized deductions.

Medical expenses. Medical expenses paid before death by the decedent are deductible, subject to limits, on the final income tax return if deductions are itemized. This includes expenses for the decedent as well as for the decedent's spouse and dependents.



Qualified medical expenses are not deductible if paid with a tax-free distribution from an Archer MSA.

For information on certain medical expenses that were not paid before death, see *Decedent* in chapter 23.

Unrecovered investment in pension. If the decedent was receiving a pension or annuity (with an annuity starting date after 1986) and died without a surviving annuitant, you can take a deduction on the decedent's final return for the amount of the decedent's investment in the pension or annuity contract that remained unrecovered at death. The deduction is a miscellaneous itemized deduction that is not subject to the 2% limit on adjusted gross income. See chapter 30.

Deduction for Losses

A decedent's net operating loss deduction from a prior year and any capital losses (including capital loss carryovers) can be deducted only on the decedent's final income tax return. A net operating loss on the decedent's final income tax return can be carried back to prior years (see Publication 536, Net Operating Losses (NOLs) for Individuals, Estates, and Trusts). You cannot

deduct any unused net operating loss or capital loss on the estate's income tax return.

Credits

Any of the tax credits discussed in this publication also apply to the final return if the decedent was eligible for the credits at the time of death. These credits are discussed in chapters 34 through 39.

Tax withheld and estimated payments. There may have been income tax withheld from the decedent's pay, pensions, or annuities before death, and the decedent may have paid estimated income tax. To get credit for these tax payments, you must claim them on the decedent's final return. For more information, see *Credit for Withholding and Estimated Tax* in chapter 5.

Tax Effect on Others

This section contains information about the effect of an individual's death on the income tax liability of the survivors (including the widow or widower and any beneficiaries) and the estate. A survivor should coordinate the filing of his or her own tax return with the personal representative handling the decedent's estate. The personal representative can coordinate filing status, exemptions, income, and deductions so that the decedent's final return and the income tax returns of the survivors and the estate are all filed correctly.

Gifts and inheritances. Property received as a gift, bequest, or inheritance is not included in your income. However, if property you receive in this manner later produces income, such as interest, dividends, or rent, that income is taxable to you. If the gift, bequest, or inheritance you receive is the income from property, that income is taxable to you.

If you inherited the right to receive income in respect of the decedent, see *Income in Respect* of the Decedent, later.

Joint return by surviving spouse. A surviving spouse can file a joint return for the year of death and may qualify for special tax rates for the following 2 years. For more information, see *Qualifying Widow(er) With Dependent Child* in chapter 2.

Decedent as your dependent. If the decedent qualified as your dependent for the part of the year before death, you can claim the exemption for the dependent on your tax return, regardless of when death occurred during the year.

If the decedent was your qualifying child, you may be able to claim the child tax credit. See chapter 36.

Income in Respect of the Decedent

All income that the decedent would have received had death not occurred and that was not properly includible on the final return, discussed earlier, is income in respect of the decedent.

How To Report

Income in respect of a decedent must be included in the income of one of the following.

- The decedent's estate, if the estate receives it.
- The beneficiary, if the right to income is passed directly to the beneficiary and the beneficiary receives it.
- Any person to whom the estate properly distributes the right to receive it.



If you have to include income in respect of the decedent in your gross income and an estate tax return was

filed for the decedent, you may be able to claim a deduction for the estate tax paid on that income. For more information, see Publication 550

Example 1. Frank Johnson owned and operated an apple orchard. He used the cash method of accounting. He sold and delivered 1,000 bushels of apples to a canning factory for \$2,000, but did not receive payment before his death. The proceeds from the sale are income in respect of the decedent. When the estate was settled, payment had not been made and the estate transferred the right to the payment to his widow. When Frank's widow collects the \$2,000, she must include that amount in her return. It is not to be reported on the final return of the decedent or on the return of the estate.

Example 2. Assume the same facts as in Example 1, except that Frank used an accrual method of accounting. The amount accrued from the sale of the apples would be included on his final return. Neither the estate nor the widow will realize income in respect of the decedent when the money is later paid.

Example 3. Cathy O'Neil was entitled to a large salary payment at the date of her death. The amount was to be paid in five annual installments. The estate, after collecting two installments, distributed the right to the remaining installments to you, the beneficiary. The payments are income in respect of the decedent. None of the payments were includible in Cathy's final return. The estate must include in its income the two installments it received, and you must include in your income each of the three installments as you receive them.

Transferring your right to income. If you transfer your right to income in respect of a decedent, you must include in your income the greater of:

- The amount you receive for the right, or
- The fair market value of the right at the time of the transfer.

Fair market value (FMV). FMV is the price at which the property would change hands between a buyer and a seller, neither having to buy or sell, and both having reasonable knowledge of all necessary facts.

Giving your right to income as a gift. If you give your right to receive income in respect of a decedent as a gift, you must include in your income the fair market value of the right at the time you make the gift.

Type of income. The character or type of income that you receive in respect of a decedent is the same as it would be to the decedent if he or she were alive. If the income would have been a capital gain to the decedent, it will be a capital gain to you.

Inherited IRAs. If a beneficiary receives a lump-sum distribution from a traditional IRA he or she inherited, all or some of it may be taxable. The distribution is taxable in the year received as income in respect of a decedent up to the decedent's taxable balance. This is the decedent's balance at the time of death, including unrealized appreciation and income accrued to date of death, minus any basis (nondeductible contributions). Amounts distributed that are more than the decedent's entire IRA balance (including taxable and nontaxable amounts) at the time of death are the income of the beneficiary.

If the beneficiary of a traditional IRA is the decedent's surviving spouse who properly rolls over the distribution into another traditional IRA, the distribution is not currently taxed. A surviving spouse can also roll over tax free the taxable part of the distribution into a qualified plan, section 403(b) annuity, or section 457 plan.

Example. At the time of his death, Greg owned a traditional IRA. All of the contributions by Greg to the IRA had been deductible contributions. Greg's nephew, Mark, was the sole beneficiary of the IRA. The entire balance of the IRA, including income accruing before and after Greg's death, was distributed to Mark in a lump sum. Mark must include the total amount received in his income. The portion of the lump-sum distribution that equals the amount of

the balance in the IRA at Greg's death, including the income earned before death, is income in respect of the decedent.

For more information on inherited IRAs, see Publication 590, Individual Retirement Arrangements (IRAs).

Roth IRAs. Qualified distributions from a Roth IRA are not subject to tax. A distribution made to a beneficiary or to the Roth IRA owner's estate on or after the date of death is a qualified distribution if it is made after the 5-year tax period beginning with the first tax year in which a contribution was made to any Roth IRA of the owner.

Part of any distribution to a beneficiary that is not a qualified distribution may be includible in the beneficiary's income. Generally, the part includible is the earnings in the Roth IRA. Earnings attributable to the period ending with the decedent's date of death are income in respect of the decedent. Additional earnings are the income of the beneficiary.

For more information on Roth IRAs, see Publication 590.

Coverdell education savings account (ESA). If the decedent's spouse or other family member is the decignated beneficiary of the decedent's

is the designated beneficiary of the decedent's account, the Coverdell ESA becomes that person's Coverdell ESA. It is subject to the rules discussed in Publication 970.

Any other beneficiary (including a spouse or family member who is not the designated beneficiary) must include in income the earnings portion of the distribution. Any balance remaining at the close of the 30-day period is deemed to be distributed at that time. The amount included in income is reduced by any qualified education expenses of the decedent that are paid by the beneficiary within 1 year after the decedent's date of death.

Archer MSA. If the decedent's spouse is the designated beneficiary of the account, the account becomes that spouse's Archer MSA. It is subject to the rules discussed in Publication 969.

Any other beneficiary (including a spouse that is not the designated beneficiary) must include in income the fair market value of the assets in the account on the decedent's date of death. This amount must be reported for the beneficiary's tax year that includes the decedent's date of death. The amount included in income is reduced by any qualified medical expenses for the decedent that are paid by the beneficiary within 1 year after the decedent's date of death.

Other income. For examples of other income situations concerning decedents, see *Specific Types of Income in Respect of a Decedent* in Publication 559.

Deductions in Respect of the Decedent

Items such as business expenses, income-producing expenses, interest, and taxes, for which the decedent was liable but that are not properly allowable as deductions on the decedent's final income tax return will be allowed as a deduction to one of the following when paid.

- The estate; or
- The person who acquired an interest in the decedent's property (subject to such obligations) because of the decedent's death, if the estate was not liable for the obligation.

Tax Withholding and Estimated Tax

What's New for 2005

Tax law changes for 2005. When you figure how much income tax you want withheld from your pay and when you figure your estimated tax, consider tax law changes effective in 2005. See What's New for 2005 in the front of this publication, or get Publication 553, Highlights of 2004 Tax Changes.

Reminders

Estimated tax safe harbor for higher income taxpayers. If your adjusted gross income was more than \$150,000 (\$75,000 if you are married filing a separate return), you will have to deposit the smaller of 90% of your expected tax for 2005 or 110% of the tax shown on your 2004 return to avoid an estimated tax penalty.

Payment of estimated tax by electronic funds withdrawal. You may be able to pay your estimated tax by authorizing an automatic withdrawal from your checking or savings account. For more information, see Payment by Electronic Funds Withdrawal in chapter 2 of Publication 505.

Introduction

This chapter discusses how to pay your tax as you earn or receive income during the year. In general, the federal income tax is a pay-as-you-go tax. There are two ways to pay as vou go.

- Withholding. If you are an employee, your employer probably withholds income tax from your pay. Tax may also be withheld from certain other income, including pensions, bonuses, commissions, and gambling winnings. In each case, the amount withheld is paid to the IRS in your name.
- Estimated tax. If you do not pay your tax through withholding, or do not pay enough tax that way, you might have to pay estimated tax. People who are in business for themselves generally will have to pay their tax this way. You may have to pay estimated tax if you receive income such as dividends, interest, capital gains, rent, and royalties. Estimated tax is used to pay not

only income tax, but self-employment tax and alternative minimum tax as well.

This chapter explains both of these methods. In addition, it explains the following.

- Credit for withholding and estimated tax. When you file your 2004 income tax return, take credit for all the income tax withheld from your salary, wages, pensions, etc., and for the estimated tax you paid for 2004.
- Underpayment penalty. If you did not pay enough tax during the year either through withholding or by making estimated tax payments, you may have to pay a penalty. The IRS usually can figure this penalty for you. See Underpayment Penalty at the end of this chapter.

Useful Items

You may want to see:

Publication

- □ 505 Tax Withholding and Estimated Tax
- Highlights of 2003 Tax Changes □ 553
- □ 919 How Do I Adjust My Tax Withholding?

Form (and Instructions)

- □ W-4 Employee's Withholding Allowance Certificate
- □ W-4P Withholding Certificate for Pension or Annuity Payments
- □ W-4S Request for Federal Income Tax Withholding From Sick Pay
- □ W-4V Voluntary Withholding Request
- □ 1040-ES Estimated Tax for Individuals
- ☐ 2210 Underpayment of Estimated Tax by Individuals, Estates, and Trusts

Withholding

This section discusses income tax withholding on these types of income:

- · Salaries and wages,
- Tips,
- Taxable fringe benefits,
- Sick pay,
- · Pensions and annuities,
- · Gambling winnings,
- · Unemployment compensation, and
- · Certain federal payments, such as social security.

This section explains in detail the rules for withholding tax from each of these types of income.

This section also covers backup withholding on interest, dividends, and other payments.

Salaries and Wages

Income tax is withheld from the pay of most employees. Your pay includes your regular pay, bonuses, commissions, and vacation allowances. It also includes reimbursements and other expense allowances paid under a nonaccountable plan. See Supplemental Wages, later, for more information about reimbursements and allowances paid under a nonaccountable plan.

If your income is low enough that you will not have to pay income tax for the year, you may be exempt from withholding. This is explained under Exemption From Withholding, later.

Military retirees. Military retirement pay is treated in the same manner as regular pay for income tax withholding purposes, even though it is treated as a pension or annuity for other tax purposes.

Household workers. If you are a household worker, you can ask your employer to withhold income tax from your pay.

Tax is withheld only if you want it withheld and your employer agrees to withhold it. If you do not have enough income tax withheld, you may have to pay estimated tax, as discussed later under Estimated Tax.

Farmworkers. Income tax is generally withheld from your cash wages for work on a farm unless your employer both:

- Pays you cash wages of less than \$150 during the year, and
- · Has expenditures for agricultural labor totaling less than \$2,500 during the year.

You can ask your employer to withhold income tax from noncash wages and other wages not subject to withholding. If your employer does not agree to withhold tax, or if not enough is withheld, you may have to pay estimated tax, as discussed later under Estimated Tax.

Determining Amount of Tax Withheld Using Form W-4

The amount of income tax your employer withholds from your regular pay depends on two

- The amount you earn.
- · The information you give your employer on Form W-4.

Form W-4 includes three types of information that your employer will use to figure your with-

- Whether to withhold at the single rate or at the lower married rate.
- · How many withholding allowances you claim. (Each allowance reduces the amount withheld.)
- Whether you want an additional amount withheld.

Note. You must specify a filing status and a number of withholding allowances on Form W-4.

You cannot specify only a dollar amount of withholding.

New Job

When you start a new job, you must fill out Form W-4 and give it to your employer. Your employer should have copies of the form. If you need to change the information later, you must fill out a new form.

If you work only part of the year (for example, you start working after the beginning of the year), too much tax may be withheld. You may be able to avoid overwithholding if your employer agrees to use the part-year method. See *Part-Year Method* in chapter 1 of Publication 505 for more information.

Changing Your Withholding

Events during the year may change your marital status or the exemptions, adjustments, deductions, or credits you expect to claim on your return. When this happens, you may need to give your employer a new Form W-4 to change your withholding status or number of allowances.

If the event changes your withholding status or the number of allowances you are claiming, you must give your employer a new Form W-4 within 10 days after either of the following.

- Your divorce, if you have been claiming married status.
- Any event that decreases the number of withholding allowances you can claim.

Generally, you can submit a new Form W-4 whenever you wish to change the number of your withholding allowances for any other reason.

Changing your withholding for 2006. If events in 2005 will decrease the number of your withholding allowances for 2006, you must give your employer a new Form W-4 by December 1, 2005. If the event occurs in December 2005, submit a new Form W-4 within 10 days.

Checking Your Withholding

After you have given your employer a Form W-4, you can check to see whether the amount of tax withheld from your pay is too little or too much. See *Publication 919*, later. If too much or too little tax is being withheld, you should give your employer a new Form W-4 to change your withholding.

Note. You cannot give your employer a payment to cover withholding for past pay periods or a payment for estimated tax.

Completing Form W-4 and Worksheets

Form W-4 has worksheets to help you figure how many withholding allowances you can claim. The worksheets are for your own records. Do not give them to your employer.

Two jobs. If you have income from two jobs at the same time, complete only one set of Form W-4 worksheets. Then split your allowances between the Forms W-4 for each job. You cannot claim the same allowances with more than one employer at the same time. You can claim all your allowances with one employer and none with the other, or divide them any other way.

Married individuals. If both you and your spouse are employed and expect to file a joint return, figure your withholding allowances using your combined income, adjustments, deductions, exemptions, and credits. Use only one set of worksheets. You can divide your total allowances any way, but you cannot claim an allowance that your spouse also claims.

If you and your spouse expect to file separate returns, figure your allowances using separate worksheets based on your own individual income, adjustments, deductions, exemptions, and credits.

Alternative method of figuring withholding allowances. You do not have to use the Form W-4 worksheets if you use a more accurate method of figuring the number of withholding allowances. See Alternative method of figuring withholding allowances under Completing Form W-4 and Worksheets in chapter 1 of Publication 505 for more information.

Personal allowances worksheet. Use the Personal Allowances Worksheet on page 1 of Form W-4 to figure your withholding allowances for exemptions and any special allowances that apply.

Deductions and adjustments worksheet. Use this worksheet if you plan to itemize your deductions or claim adjustments to your income and you want to reduce your withholding.

Fill out this worksheet to adjust the number of your withholding allowances for deductions, adjustments to income, and tax credits. The Deductions and Adjustments Worksheet is on page 2 of Form W-4. Chapter 1 of Publication 505 explains this worksheet.

Two-earner/two-job worksheet. You may need to complete this worksheet if you have two jobs or a working spouse. You can also add to the amount, if any, on line 8 of this worksheet, any additional withholding necessary to cover any amount you expect to owe other than income tax, such as self-employment tax.

Getting the Right Amount of Tax Withheld

In most situations, the tax withheld from your pay will be close to the tax you figure on your return if you follow these two rules.

- You accurately complete all the Form W-4 worksheets that apply to you.
- You give your employer a new Form W-4 when changes occur.

But because the worksheets and withholding methods do not account for all possible situations, you may not be getting the right amount withheld. This is most likely to happen in the following situations.

 You are married and both you and your spouse work.

- You have more than one job at a time.
- You have nonwage income, such as interest, dividends, alimony, unemployment compensation, or self-employment income.
- You will owe additional amounts with your return, such as self-employment tax.
- Your withholding is based on obsolete Form W-4 information for a substantial part of the year.

Cumulative wage method. If you change the number of your withholding allowances during the year, too much or too little tax may have been withheld for the period before you made the change. You may be able to compensate for this if your employer agrees to use the cumulative wage withholding method for the rest of the year. You must ask in writing that your employer use this method.

To be eligible, you must have been paid for the same kind of payroll period (weekly, biweekly, etc.) since the beginning of the year.

Publication 919

To make sure you are getting the right amount of tax withheld, get Publication 919. It will help you compare the total tax to be withheld during the year with the tax you can expect to figure on your return. It also will help you determine how much additional withholding, if any, is needed each payday to avoid owing tax when you file your return. If you do not have enough tax withheld, you may have to pay estimated tax, as explained under *Estimated Tax*, later.

Rules Your Employer Must Follow

It may be helpful for you to know some of the withholding rules your employer must follow. These rules can affect how to fill out your Form W-4 and how to handle problems that may arise.

New Form W-4. When you start a new job, your employer should give you a Form W-4 to fill out. Your employer will use the information you give on the form to figure your withholding beginning with your first payday.

If you later fill out a new Form W-4, your employer can put it into effect as soon as possible. The deadline for putting it into effect is the start of the first payroll period ending 30 or more days after you turn it in.

No Form W-4. If you do not give your employer a completed Form W-4, your employer must withhold at the highest rate, as if you were single and claimed no allowances.

Repaying withheld tax. If you find you are having too much tax withheld because you did not claim all the withholding allowances you are entitled to, you should give your employer a new Form W-4. Your employer cannot repay any of the tax previously withheld.

However, if your employer has withheld more than the correct amount of tax for the Form W-4 you have in effect, you do not have to fill out a new Form W-4 to have your withholding lowered to the correct amount. Your employer can

repay the amount that was incorrectly withheld. If you are not repaid, your Form W-2 will reflect the full amount actually withheld.

Exemption From Withholding

If you claim exemption from withholding, your employer will not withhold federal income tax from your wages. The exemption applies only to income tax, not to social security or Medicare tax.

You can claim exemption from withholding for 2005 only if both the following situations apply.

- For 2004 you had a right to a refund of all federal income tax withheld because you had no tax liability.
- For 2005 you expect a refund of all federal income tax withheld because you expect to have no tax liability.

Student. If you are a student, you are not automatically exempt. See chapter 1 to see whether you must file a return. If you work only part time or only during the summer, you may qualify for exemption from withholding.

Age 65 or older or blind. If you are 65 or older or blind, use one of the worksheets in chapter 1 of Publication 505, under Exemption From Withholding, to help you decide whether you can claim exemption from withholding. Do not use either worksheet if you will itemize deductions, claim exemptions for dependents, or claim tax credits on your 2005 return. See Itemizing deductions or claiming exemptions or credits in Publication 505.

Claiming exemption from withholding. To claim exemption, you must give your employer a Form W-4. Enter "exempt" on line 7.

Your employer must send the IRS a copy of your Form W-4 if you claim exemption from withholding and your pay is expected to usually be more than \$200 a week. If it turns out that you do not qualify for exemption, the IRS will send both you and your employer a written notice.

If you claim exemption, but later your situation changes so that you will have to pay income tax after all, you must file a new Form W-4 within 10 days after the change. If you claim exemption in 2005, but you expect to owe income tax for 2006, you must file a new Form W-4 by December 1, 2005.

An exemption is good for only one year. You must give your employer a new Form W-4 by February 15 each year to continue your exemption.

Supplemental Wages

Supplemental wages include bonuses, commissions, overtime pay, vacation allowances, certain sick pay, and expense allowances under certain plans. The payer can figure withholding on supplemental wages using the same method used for your regular wages. If these payments are identified separately from your regular wages, your employer or other payer of supplemental wages can withhold income tax from these wages at a flat rate.

Expense allowances. Reimbursements or other expense allowances paid by your employer under a nonaccountable plan are treated as supplemental wages.

Reimbursements or other expense allowances paid under an accountable plan that are more than your proven expenses are treated as paid under a nonaccountable plan if you do not return the excess payments within a reasonable period of time.

For more information about accountable and nonaccountable expense allowance plans, see *Reimbursements* in chapter 28.

Penalties

You may have to pay a penalty of \$500 if both of the following apply.

- You make statements or claim withholding allowances on your Form W-4 that reduce the amount of tax withheld.
- You have no reasonable basis for those statements or allowances at the time you prepare your Form W-4.

There is also a criminal penalty for willfully supplying false or fraudulent information on your Form W-4 or for willfully failing to supply information that would increase the amount withheld. The penalty upon conviction can be either a fine of up to \$1,000 or imprisonment for up to one year, or both.

These penalties will apply if you deliberately and knowingly falsify your Form W-4 in an attempt to reduce or eliminate the proper withholding of taxes. A simple error, an honest mistake, will not result in one of these penalties. For example, a person who has tried to figure the number of withholding allowances correctly, but claims seven when the proper number is six, will not be charged a W-4 penalty.

Tips

The tips you receive while working on your job are considered part of your pay. You must include your tips on your tax return on the same line as your regular pay. However, tax is not withheld directly from tip income, as it is from your regular pay. Nevertheless, your employer will take into account the tips you report when figuring how much to withhold from your regular pay.

See chapter 7 for information on reporting your tips to your employer. For more information on the withholding rules for tip income, see Publication 531, Reporting Tip Income.

How employer figures amount to withhold. The tips you report to your employer are counted as part of your income for the month you report them. Your employer can figure your withholding in either of two ways.

- By withholding at the regular rate on the sum of your pay plus your reported tips.
- By withholding at the regular rate on your pay plus a percentage of your reported tips.

Not enough pay to cover taxes. If your regular pay is not enough for your employer to with-

hold all the tax (including income tax, social security tax, Medicare tax, or railroad retirement tax) due on your pay plus your tips, you can give your employer money to cover the shortage. See *Giving your employer money for taxes* in chapter 7.

Allocated tips. Your employer should not withhold income tax, social security tax, Medicare tax, or railroad retirement tax on any allocated tips. Withholding is based only on your pay plus your reported tips. Your employer should refund to you any incorrectly withheld tax. See *Allocated Tips* in chapter 7 for more information.

Taxable Fringe Benefits

The value of certain fringe benefits you receive from your employer is considered part of your pay. Your employer generally must withhold income tax on these benefits from your regular pay.

For information on fringe benefits, see *Fringe Benefits* under *Employee Compensation* in chapter 6.

Your employer can choose not to withhold income tax on the value of your personal use of an employer-provided car, truck, or other highway motor vehicle. Your employer must notify you if this choice is made.

For more information on withholding on taxable fringe benefits, see chapter 1 of Publication 505.

Sick Pay

Sick pay is a payment to you to replace your regular wages while you are temporarily absent from work due to sickness or personal injury. To qualify as sick pay, it must be paid under a plan to which your employer is a party.

If you receive sick pay from your employer or an agent of your employer, income tax must be withheld. An agent who does not pay regular wages to you may choose to withhold income tax at a flat rate.

However, if you receive sick pay from a third party who is not acting as an agent of your employer, income tax will be withheld only if you choose to have it withheld. See *Form W-4S*, later

If you receive payments under a plan in which your employer does not participate (such as an accident or health plan where you paid all the premiums), the payments are not sick pay and usually are not taxable.

Union agreements. If you receive sick pay under a collective bargaining agreement between your union and your employer, the agreement may determine the amount of income tax withholding. See your union representative or your employer for more information.

Form W-4S. If you choose to have income tax withheld from sick pay paid by a third party, such as an insurance company, you must fill out Form W-4S. Its instructions contain a worksheet you can use to figure the amount you want withheld. They also explain restrictions that may apply.

Give the completed form to the payer of your sick pay. The payer must withhold according to your directions on the form.

If you do not request withholding on Form W-4S, or if you do not have enough tax withheld, you may have to make estimated tax payments. If you do not pay enough estimated tax or have enough income tax withheld, you may have to pay a penalty.

Pensions and Annuities

Income tax usually will be withheld from your pension or annuity distributions unless you choose not to have it withheld. This rule applies to distributions from:

- A traditional individual retirement arrangement (IRA),
- A life insurance company under an endowment, annuity, or life insurance contract,
- A pension, annuity, or profit-sharing plan,
- · A stock bonus plan, and
- Any other plan that defers the time you receive compensation.

The amount withheld depends on whether you receive payments spread out over more than one year (periodic payments), within one year (nonperiodic payments), or as an eligible rollover distribution (ERD). You cannot choose not to have income tax withheld from an ERD.

More information. For more information on taxation of annuities and distributions (including eligible rollover distributions) from qualified retirement plans, see chapter 11. For information on IRAs, see chapter 18. For more information on withholding on pensions and annuities, including a discussion of Form W-4P, see *Pensions and Annuities* in chapter 1 of Publication

Gambling Winnings

Income tax is withheld from certain kinds of gambling winnings at a flat rate.

Gambling winnings of more than \$5,000 from the following sources are subject to income tax withholding.

- Any sweepstakes, wagering pool, or lottery.
- Any other wager, if the proceeds are at least 300 times the amount of the bet.

It does not matter whether your winnings are paid in cash, in property, or as an annuity. Winnings not paid in cash are taken into account at their fair market value.

Gambling winnings from bingo, keno, and slot machines generally are not subject to income tax withholding. However, you may need to provide the payer with a social security number to avoid withholding. See *Backup withholding on gambling winnings* in Publication 505. If you receive gambling winnings not subject to withholding, you may need to pay estimated tax. See *Estimated Tax*, later.

If you do not pay enough tax through withholding or estimated tax payments, you may have to pay a penalty. See *Underpayment Penalty*, later. Form W-2G. If a payer withholds income tax from your gambling winnings, you should receive a Form W-2G, Certain Gambling Winnings, showing the amount you won and the amount withheld. Report the tax withheld on line 63 of Form 1040.

Unemployment Compensation

You can choose to have income tax withheld from unemployment compensation. To make this choice, you will have to fill out Form W-4V (or a similar form provided by the payer) and give it to the payer.

Unemployment compensation is taxable. So, if you do not have income tax withheld, you may have to pay estimated tax. See *Estimated Tax*, later.

If you do not pay enough tax either through withholding or estimated tax, you may have to pay a penalty. See *Underpayment Penalty*, later, for information.

Federal Payments

You can choose to have income tax withheld from certain federal payments you receive. These payments are:

- 1. Social security benefits,
- 2. Tier 1 railroad retirement benefits,
- 3. Commodity credit loans you choose to include in your gross income, and
- 4. Payments under the Agricultural Act of 1949 (7 U.S.C. 1421 et. seq.), or title II of the Disaster Assistance Act of 1988, as amended, that are treated as insurance proceeds and that you receive because:
 - Your crops were destroyed or damaged by drought, flood, or any other natural disaster, or
 - You were unable to plant crops because of a natural disaster described in (a).

To make this choice, you will have to fill out Form W-4V (or a similar form provided by the payer) and give it to the payer.

If you do not choose to have income tax withheld, you may have to pay estimated tax. See *Estimated Tax*, later.

If you do not pay enough tax either through withholding or estimated tax, you may have to pay a penalty. See *Underpayment Penalty*, later, for information.

More information. For more information about the tax treatment of social security and railroad retirement benefits, see chapter 12. Get Publication 225, Farmer's Tax Guide, for information about the tax treatment of commodity credit loans or crop disaster payments.

Backup Withholding

Banks and other businesses that pay you certain kinds of income must file an information return (Form 1099) with the IRS. The information return shows how much you were paid during the year. It also includes your name and

taxpayer identification number (TIN). TINs are explained in chapter 1.

These payments generally are not subject to withholding. However, "backup" withholding is required in certain situations. Backup withholding can apply to most kinds of payments that are reported on Form 1099.

The payer must withhold at a flat rate in the following situations.

- You do not give the payer your TIN in the required manner.
- The IRS notifies the payer that the TIN you gave is incorrect.
- You are required, but fail, to certify that you are not subject to backup withholding.
- The IRS notifies the payer to start withholding on interest or dividends because you have underreported interest or dividends on your income tax return. The IRS will do this only after it has mailed you four notices over at least a 120-day period.

See *Backup Withholding* in chapter 1 of Publication 505 for more information.

Penalties. There are civil and criminal penalties for giving false information to avoid backup withholding. The civil penalty is \$500. The criminal penalty, upon conviction, is a fine of up to \$1,000 or imprisonment of up to 1 year, or both.

Estimated Tax

Estimated tax is the method used to pay tax on income that is not subject to withholding. This includes income from self-employment, interest, dividends, alimony, rent, gains from the sale of assets, prizes, and awards. You also may have to pay estimated tax if the amount of income tax being withheld from your salary, pension, or other income is not enough.

Estimated tax is used to pay both income tax and self-employment tax, as well as other taxes and amounts reported on your tax return. If you do not pay enough through withholding or estimated tax payments, you may have to pay a penalty. If you do not pay enough by the due date of each payment period (see *When To Pay Estimated Tax*, later), you may be charged a penalty even if you are due a refund when you file your tax return. For information on when the penalty applies, see *Underpayment Penalty*,

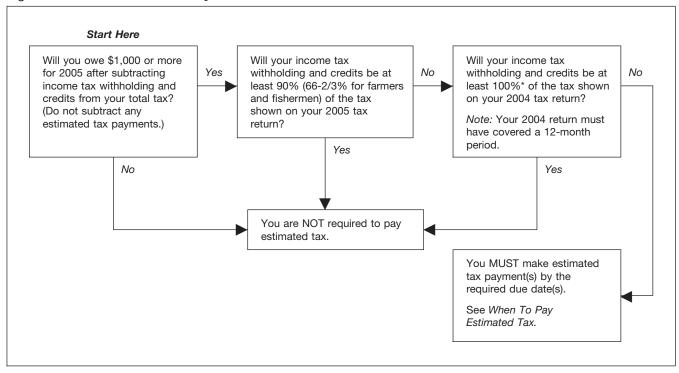
Who Does Not Have To Pay Estimated Tax

If you receive salaries or wages, you can avoid having to pay estimated tax by asking your employer to take more tax out of your earnings. To do this, give a new Form W-4 to your employer. See chapter 1 of Publication 505.

Estimated tax not required. You do not have to pay estimated tax for 2005 if you meet all three of the following conditions.

- You had no tax liability for 2004.
- You were a U.S. citizen or resident for the whole year.

Figure 5-A. Do You Have To Pay Estimated Tax?



- * 110% if less than two-thirds of your gross income for 2004 and 2005 is from farming or fishing and your 2004 adjusted gross income was more than \$150,000 (\$75,000 if your filing status for 2005 is married filing a separate return).
- Your 2004 tax year covered a 12-month period.

You had no tax liability for 2004 if your total tax was zero or you did not have to file an income tax return.

Who Must Pay Estimated Tax?

If you had a tax liability for 2004, you may have to pay estimated tax for 2005.

General rule. You must pay estimated tax for 2005 if both of the following apply.

- You expect to owe at least \$1,000 in tax for 2005 after subtracting your withholding and credits.
- 2. You expect your withholding and credits to be less than the smaller of:
 - a. 90% of the tax to be shown on your 2005 tax return, or
 - b. 100% of the tax shown on your 2004 tax return. Your 2004 tax return must cover all 12 months.

Special rules for farmers, fishermen, and higher income taxpayers. There are exceptions to the general rule for farmers, fishermen, and certain higher income taxpayers. See Figure 5-A and chapter 2 of Publication 505 for more information.

Aliens. Resident and nonresident aliens may also have to pay estimated tax. Resident aliens should follow the rules in this chapter unless noted otherwise. Nonresident aliens should get Form 1040-ES(NR), U.S. Estimated Tax for Nonresident Alien Individuals.

Married taxpayers. To figure whether you must pay estimated tax, apply the rules discussed here to your separate estimated income. If you can make joint estimated tax payments, you can apply these rules on a joint basis.

You and your spouse can make joint estimated tax payments even if you are not living together.

You and your spouse cannot make joint estimated tax payments if:

- You are legally separated under a decree of divorce or separate maintenance,
- Either spouse is a nonresident alien, or
- You and your spouse have different tax years.

Whether you and your spouse make joint estimated tax payments or separate payments will not affect your choice of filing a joint tax return or separate returns for 2005.

2004 separate returns and 2005 joint return. If you plan to file a joint return with your spouse for 2005, but you filed separate returns for 2004, your 2004 tax is the total of the tax shown on your separate returns. You filed a separate return if you filed as single, head of household, or married filing separately.

2004 joint return and 2005 separate returns. If you plan to file a separate return for 2005, but you filed a joint return for 2004, your 2004 tax is your share of the tax on the joint return. You file a separate return if you file as single, head of household, or married filing separately.

To figure your share of the tax on the joint return, first figure the tax both you and your spouse would have paid had you filed separate returns for 2004 using the same filing status as

for 2005. Then multiply the tax on the joint return by the following fraction.

The tax you would have paid had you filed a separate return

The total tax you and your spouse would have paid had you filed separate returns

Example. Joe and Heather filed a joint return for 2004 showing taxable income of \$48,500 and a tax of \$6,564. Of the \$48,500 taxable income, \$40,100 was Joe's and the rest was Heather's. For 2005, they plan to file married filing separately. Joe figures his share of the tax on the 2004 joint return as follows.

Tax on \$40,100 based on a separate return	\$ 6,769
Tax on \$8,400 based on a separate	
return	906
Total	\$ 7,675
Joe's percentage of total (\$6,769 ÷	
\$7,675)	88%
Joe's share of tax on joint return	
(\$6,564 × 88%)	\$ 5,776

How To Figure Estimated Tax

To figure your estimated tax, you must figure your expected adjusted gross income, taxable income, taxes, deductions, and credits for the year.

When figuring your 2005 estimated tax, it may be helpful to use your income, deductions, and credits for 2004 as a starting point. Use your 2004 federal tax return as a guide. You can use Form 1040-ES to figure your estimated tax.

You must make adjustments both for changes in your own situation and for recent

changes in the tax law. For 2005, there are several changes in the law. Some of these changes are discussed in Publication 553, Highlights of 2004 Tax Changes, or visit the IRS website at *www.irs.gov*.

Form 1040-ES includes a worksheet to help you figure your estimated tax. Keep the worksheet for your records.

For more complete information and examples of how to figure your estimated tax for 2005, see chapter 2 of Publication 505.

When To Pay Estimated Tax

For estimated tax purposes, the year is divided into four payment periods. Each period has a specific payment due date. If you do not pay enough tax by the due date of each of the payment periods, you may be charged a penalty even if you are due a refund when you file your income tax return. The following chart gives the payment periods and due dates for estimated tax payments.

For the period:	Due date:
Jan. 1* through Mar. 31	Apr. 15
April 1 through May 31	June 15
June 1 through Aug. 31	Sept. 15
Sept. 1 through Dec. 31	Jan. 15 next year**

^{*}If your tax year does not begin on January 1, see the Form 1040-ES instructions.

Saturday, Sunday, holiday rule. If the due date for an estimated tax payment falls on a Saturday, Sunday, or legal holiday, the payment will be on time if you make it on the next day that is not a Saturday, Sunday, or legal holiday. For example, a payment due Sunday, January 15, 2006, will be on time if you make it by Tuesday, January 17, 2006. January 16 is a legal holiday.

January payment. If you file your 2005 Form 1040 or Form 1040A by January 31, 2006, and pay the rest of the tax you owe, you do not need to make the payment due on January 15, 2006.

Fiscal year taxpayers. If your tax year does not start on January 1, see the Form 1040-ES instructions for your payment due dates.

When To Start

You do not have to make estimated tax payments until you have income on which you will owe the tax. If you have income subject to estimated tax during the first payment period, you must make your first payment by the due date for the first payment period. You can pay all your estimated tax at that time, or you can pay it in installments. If you choose to pay in installments, make your first payment by the due date for the first payment period. Make your remaining installment payments by the due dates for the later periods.

No income subject to estimated tax during first period. If you do not have income subject

to estimated tax until a later payment period, you can make your first payment by the due date for that period. You can pay your entire estimated tax by the due date for that period, or you can pay it in installments by the due date for that period and the due dates for the remaining periods. The following chart shows when to make installment payments.

If you first have income on which you must pay estimated tax:	payment	Make later installments by:
Before Apr. 1	Apr. 15	June 15 Sept. 15 Jan. 15 next year*
After Mar. 31 and before June 1	June 15	Sept. 15 Jan. 15 next year*
After May 31 and before Sept. 1	Sept. 15	Jan. 15 next year*
After Aug. 31	Jan. 15 next year*	(None)

^{*}See January payment, and Saturday, Sunday, holiday rule under When To Pay Estimated Tax, earlier.

How much to pay to avoid a penalty. To determine how much you should pay by each payment due date, see *How To Figure Each Payment*, next. If the earlier discussion of *No income subject to estimated tax during first period* or the later discussion of *Change in estimated tax* apply to you, you may need to read *Annualized Income Installment Method* in chapter 2 of Publication 505 for information on how to avoid a penalty.

How To Figure Each Payment

You should pay enough estimated tax by the due date of each payment period to avoid a penalty for that period. You can figure your required payment for each period by using either the regular installment method or the annualized income installment method. These methods are described in Publication 505. If you do not pay enough each payment period, you may be charged a penalty even if you are due a refund when you file your tax return.

Underpayment penalty. If your estimated tax payment for a previous period is less than one-fourth of your amended estimated tax, you may be charged a penalty for underpayment of estimated tax for that period when you file your tax return. See chapter 4 of Publication 505 for more information.

Change in estimated tax. After you make an estimated tax payment, changes in your income,

adjustments, deductions, credits, or exemptions may make it necessary for you to refigure your estimated tax. Pay the unpaid balance of your amended estimated tax by the next payment due date after the change or in installments by that date and the due dates for the remaining payment periods.

Estimated Tax Payments Not Required

You do not have to pay estimated tax if your withholding in each payment period is at least as much as:

- One-fourth of your required annual payment, or
- Your required annualized income installment for that period.

You also do not have to pay estimated tax if you will pay enough through withholding to keep the amount you owe with your return under \$1,000.

How To Pay Estimated Tax

There are five ways to pay estimated tax.

- By crediting an overpayment on your 2004 return to your 2005 estimated tax.
- By sending in your payment with a payment-voucher from Form 1040-ES.
- By using the Electronic Federal Tax Payment System (EFTPS). For EFTPS information, see chapter 1.
- By electronic funds withdrawal if you are filing Form 1040 or Form 1040A electronically.
- By credit card using a pay-by-phone system or the Internet.

Crediting an Overpayment

When you file your Form 1040 or Form 1040A for 2004 and you have an overpayment of tax, you can apply part or all of it to your estimated tax for 2005. On line 73 of Form 1040, or line 46 of Form 1040A, enter the amount you want credited to your estimated tax rather than refunded. The amount you have credited should be taken into account when figuring your estimated tax payments.

The credit will be applied to your payments in the order necessary to avoid the penalty for underpayment of estimated tax. You cannot have any of that amount refunded to you until the close of that tax year. You also cannot use that overpayment in any other way.

Using the Payment-Vouchers

Each payment of estimated tax must be accompanied by a payment-voucher from Form 1040-ES. If you made estimated tax payments last year, you should receive a copy of the 2005 Form 1040-ES in the mail. It will have payment-vouchers preprinted with your name, address, and social security number. Using the preprinted vouchers will speed processing, reduce the chance of error, and help save processing costs.

^{**}See January payment, later.

If you did not pay estimated tax last year, you will have to get Form 1040-ES. After you make your first payment, a Form 1040-ES package with the preprinted vouchers will be mailed to you. Follow the instructions in the package to make sure you use the vouchers correctly.

Use the window envelopes that came with your Form 1040-ES package. If you use your own envelope, make sure you mail your payment-vouchers to the address shown in the Form 1040-ES instructions for the place where you live.



Do not use the address shown in the Form 1040 or Form 1040A instruc-

If you file a joint return and you are making joint estimated tax payments, please enter the names and social security numbers on the payment voucher in the same order as they will appear on the joint return.

Change of address. You must notify the IRS if you are making estimated tax payments and you changed your address during the year. You must send a clear and concise written statement to the IRS Service Center where you filed your last return and provide all of the following:

- Your full name (and your spouse's full name),
- Your signature (and spouse's signature),
- Your old address (and spouse's old address if different),
- Your new address, and
- Your social security number (and spouse's social security number).

You can use Form 8822, Change of Address, for this purpose.

You can continue to use your old preprinted payment-vouchers until the IRS sends you new ones. However, do not correct the address on the old voucher.

Payment by Electronic Funds Withdrawal or Credit Card

If you want to make estimated payments by electronic funds withdrawal or by credit card, see the Form 1040-ES instructions or *How To Pay Estimated Tax* in Publication 505.

Credit for Withholding and Estimated Tax

When you file your 2004 income tax return, take credit for all the income tax and excess social security or railroad retirement tax withheld from your salary, wages, pensions, etc. Also, take credit for the estimated tax you paid for 2004. These credits are subtracted from your tax. You should file a return and claim these credits, even if you do not owe tax.

If you had two or more employers and were paid wages of more than \$87,900 during 2004, too much social security or railroad retirement tax may have been withheld from your wages.

See Credit for Excess Social Security Tax or Railroad Retirement Tax Withheld in chapter 39.

Withholding

If you had income tax withheld during 2004, you should be sent a statement by January 31, 2005, showing your income and the tax withheld. Depending on the source of your income, you will receive:

- Form W-2, Wage and Tax Statement,
- Form W-2G, Certain Gambling Winnings, or
- A form in the 1099 series.

Forms W-2 and W-2G. You file Form W-2 with your income tax return. File Form W-2G with your return if it shows any federal income tax withheld from your winnings.

You should get at least two copies of each form you receive. Attach one copy to the front of your federal income tax return. Keep one copy for your records. You should also receive copies to file with your state and local returns.

Form W-2

Your employer should send you a Form W-2 for 2004 by January 31, 2005. You should receive a separate Form W-2 from each employer you worked for

If you stopped working before the end of the year, your employer could have given you your Form W-2 at any time after you stopped working. However, your employer must send it to you by January 31, 2005.

If you ask for the form, your employer must send it to you within 30 days after receiving your written request or within 30 days after your final wage payment, whichever is later.

If you have not received your Form W-2 on time, you should ask your employer for it. If you do not receive it by February 15, call the IRS.

Form W-2 shows your total pay and other compensation and the income tax, social security tax, and Medicare tax that was withheld during the year. Include the federal income tax withheld (as shown on Form W-2) on:

- Line 63 if you file Form 1040,
- Line 39 if you file Form 1040A, or
- Line 7 if you file Form 1040EZ.

Form W-2 is also used to report any taxable sick pay you received and any income tax withheld from your sick pay.

Form W-2G

If you had gambling winnings in 2004, the payer may have withheld income tax. If tax was withheld, the payer will give you a Form W-2G showing the amount you won and the amount of tax withheld

Report the amounts you won on line 21 of Form 1040. Take credit for the tax withheld on line 63 of Form 1040. If you had gambling winnings, you must use Form 1040; you cannot use Form 1040A or Form 1040EZ.

The 1099 Series

Most forms in the 1099 series are not filed with your return. You should be sent these forms by January 31, 2005. Keep these forms for your records. There are several different forms in this series, including:

- Form 1099-B, Proceeds From Broker and Barter Exchange Transactions,
- Form 1099-DIV, Dividends and Distributions,
- Form 1099-G, Certain Government Payments,
- Form 1099-INT, Interest Income,
- Form 1099-MISC, Miscellaneous Income,
- Form 1099-OID, Original Issue Discount,
- Form 1099-R, Distributions From Pensions, Annuities, Retirement or Profit-Sharing Plans, IRAs, Insurance Contracts, etc.,
- Form SSA-1099, Social Security Benefit Statement, and
- Form RRB-1099, Payments by the Railroad Retirement Board.

If you received the types of income reported on some forms in the 1099 series, you may not be able to use Form 1040A or Form 1040EZ. See the instructions to these forms for details.

Form 1099-R. Attach Form 1099-R to your return if box 4 shows federal income tax withheld. Include the amount withheld in the total on line 63 of Form 1040 or line 39 of Form 1040A. You cannot use Form 1040EZ if you received payments reported on Form 1099-R.

Backup withholding. If you were subject to backup withholding on income you received during 2004, include the amount withheld, as shown on your Form 1099, in the total on line 63 of Form 1040, or line 39 of Form 1040A.

Form Not Correct

If you receive a form with incorrect information on it, you should ask the payer for a corrected form. Call the telephone number or write to the address given for the payer on the form. The corrected Form W-2G or Form 1099 you receive will be marked "Corrected." A special form, Form W-2c, Corrected Wage and Tax Statement, is used to correct a Form W-2.

Form Received After Filing

If you file your return and you later receive a form for income that you did not include on your return, you should report the income and take credit for any income tax withheld by filing Form 1040X, Amended U.S. Individual Income Tax Return.

Separate Returns

If you are married but file a separate return, you can take credit only for the tax withheld from your own income. Do not include any amount withheld from your spouse's income. However,

different rules may apply if you live in a community property state.

Community property states are listed in chapter 2. For more information on these rules, and some exceptions, see Publication 555, Community Property.

Fiscal Years

If you file your tax return on the basis of a fiscal year (a 12-month period ending on the last day of any month except December), you must follow special rules to determine your credit for federal income tax withholding. For a discussion of how to take credit for withholding on a fiscal year return, see *Fiscal Years* in chapter 3 of Publication 505.

Estimated Tax

Take credit for all your estimated tax payments for 2004 on line 64 of Form 1040 or line 40 of Form 1040A. Include any overpayment from 2003 that you had credited to your 2004 estimated tax. You must use Form 1040 or Form 1040A if you paid estimated tax. You cannot use Form 1040EZ.

Name changed. If you changed your name, and you made estimated tax payments using your old name, attach a brief statement to the front of your tax return indicating:

- When you made the payments,
- The amount of each payment,
- The IRS address to which you sent the payments,
- Your name when you made the payments, and
- Your social security number.

The statement should cover payments you made jointly with your spouse as well as any you made separately.

Separate Returns

If you and your spouse made separate estimated tax payments for 2004 and you file separate returns, you can take credit only for your own payments.

If you made joint estimated tax payments, you must decide how to divide the payments between your returns. One of you can claim all of the estimated tax paid and the other none, or you can divide it in any other way you agree on. If you cannot agree, you must divide the payments in proportion to each spouse's individual tax as shown on your separate returns for 2004.

Divorced Taxpayers

If you made joint estimated tax payments for 2004, and you were divorced during the year, either you or your former spouse can claim all of the joint payments, or you each can claim part of them. If you cannot agree on how to divide the payments, you must divide them in proportion to each spouse's individual tax as shown on your separate returns for 2004.

If you claim any of the joint payments on your tax return, enter your former spouse's social security number (SSN) in the space provided on the front of Form 1040 or Form 1040A. If you divorced and remarried in 2004, enter your present spouse's SSN in that space and write your former spouse's SSN, followed by "DIV," to the left of line 64, Form 1040, or line 40, Form 1040A.

Underpayment Penalty

If you did not pay enough tax either through withholding or by making estimated tax pay-

ments, you will have an underpayment of estimated tax and you may have to pay a penalty. Generally, you will not have to pay a penalty for 2004 if any of the following situations applies.

- The total of your withholding and estimated tax payments was at least as much as your 2003 tax (or 110% of your 2003 tax if your adjusted gross income was more than \$150,000, \$75,000 if your 2004 filing status is married filing separately) and you paid all required estimated tax payments on time.
- The tax balance due on your return is no more than 10% of your total 2004 tax, and you paid all required estimated tax payments on time.
- Your total 2004 tax minus your withholding is less than \$1,000.
- You did not have a tax liability for 2003.
- You did not have any withholding taxes and your current year tax less any household employment taxes is less than \$1,000.

Special rules apply if you are a farmer or fisherman. See *Farmers and Fishermen* in chapter 4 of Publication 505 for more information.

IRS can figure the penalty for you. If you think you owe the penalty but you do not want to figure it yourself when you file your tax return, you may not have to. Generally, the IRS will figure the penalty for you and send you a bill. However, you must complete Form 2210 and attach it to your return if you think you are able to lower or eliminate your penalty. See chapter 4 of Publication 505.

Income

The eight chapters in this part discuss many kinds of income. They explain which income is and is not taxed. See Part Three for information on gains and losses you report on Schedule D (Form 1040) and for information on selling your home.

6.

Wages, Salaries, and Other Earnings

What's New

Elective deferrals. The limit on the amount of your wages you can elect to defer into certain retirement plans (such as section 401(k) plans) increases each year through 2006. If you are age 50 or older, you may be able to make additional catch-up elective deferrals. See Elective deferrals in Retirement Plan Contributions under Employee Compensation.

Reminder

Foreign income. If you are a U.S. citizen or resident alien, you must report income from sources outside the United States (foreign income) on your tax return unless it is exempt by U.S. law. This is true whether you reside inside or outside the United States and whether or not you receive a Form W-2, Wage and Tax Statement, or Form 1099 from the foreign payer. This applies to earned income (such as wages and tips) as well as unearned income (such as interest, dividends, capital gains, pensions, rents, and royalties).

If you reside outside the United States, you may be able to exclude part or all of your foreign source earned income. For details, see Publication 54, Tax Guide for U.S. Citizens and Resident Aliens Abroad.

Introduction

This chapter discusses compensation received for services as an employee, such as wages, salaries, and fringe benefits. The topics include:

- Bonuses and awards,
- Special rules for certain employees, and
- · Sickness and injury benefits.

The chapter explains what income is included in the employee's gross income and what is not included.

Useful Items

You may want to see:

Publication

- ☐ 463 Travel, Entertainment, Gift, and Car Expenses
- ☐ 503 Child and Dependent Care Expenses
- ☐ 505 Tax Withholding and Estimated Tax
- ☐ 525 Taxable and Nontaxable Income

Employee Compensation

This section discusses various types of employee compensation including fringe benefits, retirement plan contributions, stock options, and restricted property.

Form W-2. If you are an employee, you should receive Form W-2 from your employer showing the pay you received for your services. Include your pay on line 7 of Form 1040 or Form 1040A, or on line 1 of Form 1040EZ, even if you do not receive a Form W-2.

Child care providers. If you provide child-care, either in the child's home or in your home or other place of business, the pay you receive must be included in your income. If you are not an employee, you are probably self-employed and must include payments for your services on Schedule C (Form 1040), Profit or Loss From Business, or Schedule C-EZ (Form 1040), Net Profit From Business. You are generally not an employee unless you are subject to the will and control of the person who employs you as to what you are to do and how you are to do it.

Baby-sitting. If you baby-sit for relatives or neighborhood children, whether on a regular basis or only periodically, the rules for childcare providers apply to you.

Miscellaneous Compensation

This section discusses different types of employee compensation.

Advance commissions and other earnings. If you receive advance commissions or other amounts for services to be performed in the future and you are a cash-method taxpayer, you must include these amounts in your income in the year you receive them.

If you repay unearned commissions or other amounts in the same year you receive them, reduce the amount included in your income by the repayment. If you repay them in a later tax year, you can deduct the repayment as an itemized deduction on your Schedule A (Form 1040), or you may be able to take a credit for that year. See *Repayments* in chapter 13.

Allowances and reimbursements. If you receive travel, transportation, or other business expense allowances or reimbursements from your employer, see Publication 463. If you are reimbursed for moving expenses, see Publication 521, Moving Expenses.

Back pay awards. Include in income amounts you are awarded in a settlement or judgment for back pay. These include payments made to you for damages, unpaid life insurance premiums, and unpaid health insurance premiums. They should be reported to you by your employer on Form W-2.

Bonuses and awards. Bonuses or awards you receive for outstanding work are included in your income and should be shown on your Form W-2. These include prizes such as vacation trips for meeting sales goals. If the prize or award you receive is goods or services, you must include the fair market value of the goods or services in your income. However, if your employer merely promises to pay you a bonus or award at some future time, it is not taxable until you receive it or it is made available to you.

Employee achievement award. If you receive tangible personal property (other than cash, a gift certificate, or an equivalent item) as an award for length of service or safety achievement, you can generally exclude its value from your income. However, the amount you can exclude is limited to your employer's cost and cannot be more than \$1,600 (\$400 for awards that are not qualified plan awards) for all such awards you receive during the year. Your employer can tell you whether your award is a qualified plan award. Your employer must make the award as part of a meaningful presentation, under conditions and circumstances that do not create a significant likelihood of it being disquised pay.

However, the exclusion does not apply to the following awards.

- A length-of-service award if you received it for less than 5 years of service or if you received another length-of-service award during the year or the previous 4 years.
- A safety achievement award if you are a manager, administrator, clerical employee, or other professional employee or if more than 10% of eligible employees previously received safety achievement awards during the year.

Example. Ben Green received three employee achievement awards during the year: a nonqualified plan award of a watch valued at

\$250, and two qualified plan awards of a stereo valued at \$1,000 and a set of golf clubs valued at \$500. Assuming that the requirements for qualified plan awards are otherwise satisfied, each award by itself would be excluded from income. However, because the \$1,750 total value of the awards is more than \$1,600, Ben must include \$150 (\$1,750 - \$1,600) in his income.

Government cost-of-living allowances. Cost-of-living allowances generally are included in your income. However, they are not included in your income if you are a federal civilian employee or a federal court employee who is stationed in Alaska, Hawaii, or outside the United States.

Allowances and differentials that increase your basic pay as an incentive for taking a less desirable post of duty are part of your compensation and must be included in income. For example, your compensation includes Foreign Post, Foreign Service, and Overseas Tropical differentials. For more information, see Publication 516, U.S. Government Civilian Employees Stationed Abroad.

Note received for services. If your employer gives you a secured note as payment for your services, you must include the fair market value (usually the discount value) of the note in your income for the year you receive it. When you later receive payments on the note, a proportionate part of each payment is the recovery of the fair market value that you previously included in your income. Do not include that part again in your income. Include the rest of the payment in your income in the year of payment.

If your employer gives you a nonnegotiable unsecured note as payment for your services, payments on the note that are credited toward the principal amount of the note are compensation income when you receive them.

Severance pay. Amounts you receive as severance pay are taxable. A lump-sum payment for cancellation of your employment contract must be included in your income in the tax year you receive it.

Accrued leave payment. If you are a federal employee and receive a lump-sum payment for accrued annual leave when you retire or resign, this amount will be included as wages on your Form W-2.

If you resign from one agency and are reemployed by another agency, you may have to repay part of your lump-sum annual leave payment to the second agency. You can reduce gross wages by the amount you repaid in the same tax year in which you received it. Attach to your tax return a copy of the receipt or statement given to you by the agency you repaid to explain the difference between the wages on the return and the wages on your Forms W-2.

Outplacement services. If you choose to accept a reduced amount of severance pay so that you can receive outplacement services (such as training in résumé writing and interview techniques), you must include the unreduced amount of the severance pay in income.

However, you can deduct the value of these outplacement services (up to the difference between the severance pay included in income and the amount actually received) as a miscellaneous deduction (subject to the 2% limit) on Schedule A (Form 1040).

Sick pay. Pay you receive from your employer while you are sick or injured is part of your salary or wages. In addition, you must include in your income sick pay benefits received from any of the following payers.

- · A welfare fund.
- · A state sickness or disability fund.
- An association of employers or employees.
- An insurance company, if your employer paid for the plan.

However, if you paid the premiums on an accident or health insurance policy, the benefits you receive under the policy are not taxable.

Social security and Medicare taxes paid by employer. If you and your employer have an agreement that your employer pays your social security and Medicare taxes without deducting them from your gross wages, you must report the amount of tax paid for you as taxable wages on your tax return. The payment is also treated as wages for figuring your social security and Medicare taxes and your social security and Medicare benefits. However, these payments are not treated as social security and Medicare wages if you are a household worker or a farm worker.

Stock appreciation rights. Do not include a stock appreciation right granted by your employer in income until you exercise (use) the right. When you use the right, you are entitled to a cash payment equal to the fair market value of the corporation's stock on the date of use minus the fair market value on the date the right was granted. You include the cash payment in your income in the year you use the right.

Fringe Benefits

Fringe benefits received in connection with the performance of your services are included in your income as compensation unless you pay fair market value for them or they are specifically excluded by law. Abstaining from the performance of services (for example, under a covenant not to compete) is treated as the performance of services for purposes of these rules.

Accounting period. You must use the same accounting period your employer uses to report your taxable noncash fringe benefits. Your employer has the option to report taxable noncash fringe benefits by using either of the following rules.

- The general rule: benefits are reported for a full calendar year (January 1 – December 31).
- The special accounting period rule: benefits provided during the last 2 months of the calendar year (or any shorter period) are treated as paid during the following calendar year. For example, each year your employer reports the value of benefits provided during the last 2 months of the prior year and the first 10 months of the current year.

Your employer does not have to use the same accounting period for each fringe benefit, but

must use the same period for all employees who receive a particular benefit.

You must use the same accounting period that you use to report the benefit to claim an employee business deduction (for use of a car, for example).

Form W-2. Your employer reports your taxable fringe benefits in box 1 (Wages, tips, other compensation) of Form W-2. The total value of your fringe benefits may also be noted in box 12. The value of your fringe benefits may be added to your other compensation on one Form W-2, or you may receive a separate Form W-2 showing just the value of your fringe benefits in box 1 with a notation in box 12.

Accident or Health Plan

Generally, the value of accident or health plan coverage provided to you by your employer is not included in your income. Benefits you receive from the plan may be taxable, as explained later under *Sickness and Injury Benefits*.

Long-term care coverage. Contributions by your employer to provide coverage for long-term care services are generally not included in your income. However, contributions made through a flexible spending or similar arrangement (such as a cafeteria plan) must be included in your income. This amount will be reported as wages in box 1 of your Form W-2.

Contributions you make to the plan are discussed in Publication 502, Medical and Dental Expenses.

Archer MSA contributions. Contributions by your employer to your Archer MSA generally are not included in your income. Their total will be reported in box 12 of Form W-2 with code R. You must report this amount on Form 8853, Archer MSAs and Long-Term Care Insurance Contracts. File the form with your return.

If your employer does not make contributions to your MSA, you can make your own contributions to your MSA. These contributions are discussed in Publication 969, Health Savings Accounts and Other Tax-Favored Health Plans. Also, see Form 8853.

Health flexible spending arrangement (health FSA). If your employer provides a health FSA that qualifies as an accident or health plan, the amount of your salary reduction, and reimbursements of your medical care expenses and those of your spouse and dependents, are generally not included in your income.

Health reimbursement arrangement (HRA). If your employer provides an HRA that qualifies as an accident or health plan, coverage and reimbursements of your medical care expenses and those of your spouse and dependents are generally not included in your income.

See also Reimbursement for medical care under Other Sickness and Injury Benefits, later.

Adoption Assistance

You may be able to exclude from your income amounts paid or expenses incurred by your employer for qualified adoption expenses in connection with your adoption of an eligible child.

See Publication 968, Tax Benefits for Adoption, for more information.

Adoption benefits are reported by your employer in box 12 of Form W-2 with code T. They are also included as social security and Medicare wages in boxes 3 and 5. However, they are not included as wages in box 1. To determine the taxable and nontaxable amounts, you must complete Part III of Form 8839, Qualified Adoption Expenses. File the form with your return.

De Minimis (Minimal) Benefits

If your employer provides you with a product or service and the cost of it is so small that it would be unreasonable for the employer to account for it, the value is not included in your income. Generally, the value of benefits such as discounts at company cafeterias, cab fares home when working overtime, and company picnics are not included in your income.

Holiday gifts. If your employer gives you a turkey, ham, or other item of nominal value at Christmas or other holidays, do not include the value of the gift in your income. However, if your employer gives you cash, a gift certificate, or a similar item that you can easily exchange for cash, you include the value of that gift as extra salary or wages regardless of the amount involved.

Educational Assistance

You can exclude from your income up to \$5,250 of qualified employer-provided educational assistance. The exclusion applies to undergraduate and graduate-level courses. For more information, see Publication 970, Tax Benefits for Education.

Employer-Provided Vehicles

If your employer provides a car (or other highway motor vehicle) to you, your personal use of the car is usually a taxable noncash fringe benefit

Your employer must determine the actual value of this fringe benefit to include in your income.



Certain employer-provided transportation can be excluded from gross income. See the discussion on

Transportation, later.

Group-Term Life Insurance

Generally, the cost of up to \$50,000 of group-term life insurance coverage provided to

you by your employer (or former employer) is not included in your income. However, you must include in income the cost of employer-provided insurance that is more than the cost of \$50,000 of coverage.

If your employer provided more than \$50,000 of coverage, the amount included in your income is reported as part of your wages in box 1 of your Form W-2. It is also shown separately in box 12 with code C.

Group-term life insurance. This insurance is term life insurance protection (insurance for a fixed period of time) that:

- · Provides a general death benefit,
- Is provided to a group of employees,
- Is provided under a policy carried by the employer, and
- Provides an amount of insurance to each employee based on a formula that prevents individual selection.

Permanent benefits. If your group-term life insurance policy includes permanent benefits, such as a paid-up or cash surrender value, you must include in your income, as wages, the cost of the permanent benefits minus the amount you pay for them. Your employer should be able to tell you the amount to include in your income.

Accidental death benefits. Insurance that provides accidental or other death benefits but does not provide general death benefits (travel insurance, for example) is not group-term life insurance.

Former employer. If your former employer provides more than \$50,000 of group-term life insurance coverage during the year, the amount included in your income is reported as wages in box 1 of Form W-2. Also, it is shown separately in box 12 with code C. Box 12 also will show the amount of uncollected social security and Medicare taxes on the excess coverage, with codes M and N. You must pay these taxes with your income tax return. Include them in your total tax on line 62, Form 1040, and enter "UT" and the amount of the taxes on the dotted line next to line 62.

Two or more employers. Your exclusion for employer-provided group-term life insurance coverage cannot exceed the cost of \$50,000 of coverage, whether the insurance is provided by a single employer or multiple employers. If two or more employers provide insurance coverage

that totals more than \$50,000, the amounts reported as wages on your Forms W-2 will not be correct. You must figure how much to include in your income. Reduce the amount you figure by any amount reported with code C in box 12 of your Forms W-2, add the result to the wages reported in box 1, and report the total on your return

Figuring the taxable cost. Use the following worksheet to figure the amount to include in your income.

Worksheet 6-1. Figuring the Cost of Group-Term Life Insurance To Include in Income

from your employers	Enter the total amount of your insurance coverage	
2. Limit on exclusion for employer-provided group-term life insurance coverage	,	1
employer-provided group-term life insurance coverage		
group-term life insurance coverage		
coverage	. , .	
3. Subtract line 2 from line 1 3. 4. Divide line 3 by \$1,000. Figure to the nearest tenth 5. Go to Table 6-1. Using your age on the last day of the tax year, find your age group in the left column, and enter the cost from the column on the right for your age group 5. 6. Multiply line 4 by line 5 6. 7. Enter the number of full months of coverage at this cost		2 50 000
4. Divide line 3 by \$1,000. Figure to the nearest tenth 5. Go to Table 6-1. Using your age on the last day of the tax year, find your age group in the left column, and enter the cost from the column on the right for your age group 5. 6. Multiply line 4 by line 5 6. 7. Enter the number of full months of coverage at this cost 7. 8. Multiply line 6 by line 7 8. 9. Enter the premiums you paid per month 9. 10. Enter the number of months you paid the premiums 10. 11. Multiply line 9 by line 10 11. 12. Subtract line 11 from line 8. Include this amount in your		
Figure to the nearest tenth 5. Go to Table 6-1. Using your age on the last day of the tax year, find your age group in the left column, and enter the cost from the column on the right for your age group		ა
5. Go to Table 6-1. Using your age on the last day of the tax year, find your age group in the left column, and enter the cost from the column on the right for your age group 5. 6. Multiply line 4 by line 5 6. 7. Enter the number of full months of coverage at this cost		
age on the last day of the tax year, find your age group in the left column, and enter the cost from the column on the right for your age group 5. 6. Multiply line 4 by line 5 6. 7. Enter the number of full months of coverage at this cost		4
year, find your age group in the left column, and enter the cost from the column on the right for your age group 5. 6. Multiply line 4 by line 5 6. 7. Enter the number of full months of coverage at this cost		
the left column, and enter the cost from the column on the right for your age group 5. 6. Multiply line 4 by line 5 6. 7. Enter the number of full months of coverage at this cost		
cost from the column on the right for your age group 5		
right for your age group 5		
6. Multiply line 4 by line 5 6. 7. Enter the number of full months of coverage at this cost		-
7. Enter the number of full months of coverage at this cost		
months of coverage at this cost		6
cost		
 8. Multiply line 6 by line 7 8 9. Enter the premiums you paid per month 9 10. Enter the number of months you paid the premiums 10 11. Multiply line 9 by line 10 11 12. Subtract line 11 from line 8. Include this amount in your 		_
 9. Enter the premiums you paid per month 9 10. Enter the number of months you paid the premiums 10 11. Multiply line 9 by line 10 11 12. Subtract line 11 from line 8. Include this amount in your 		
you paid per month 9 10. Enter the number of months you paid the premiums 10 11. Multiply line 9 by line 10 11 12. Subtract line 11 from line 8. Include this amount in your		8
 10. Enter the number of months you paid the premiums 10 11. Multiply line 9 by line 10 11 12. Subtract line 11 from line 8. Include this amount in your 		
of months you paid the premiums 10 11. Multiply line 9 by line 10 11 12. Subtract line 11 from line 8. Include this amount in your	you paid per month 9	
the premiums 1011. Multiply line 9 by line 10 1112. Subtract line 11 from line 8. Include this amount in your	10. Enter the number	
11. Multiply line 9 by line 10 11.12. Subtract line 11 from line 8.Include this amount in your	, ,	
12. Subtract line 11 from line 8. Include this amount in your		
12. Subtract line 11 from line 8. Include this amount in your	11. Multiply line 9 by line 10	11
•		
income as wages 12	Include this amount in your	
	income as wages	12

Example. You are 51 years old and work for employers A and B. Both employers provide group-term life insurance coverage for you for the entire year. Your coverage is \$35,000 with employer A and \$45,000 with employer B. You pay premiums of \$4.15 a month under the employer B group plan. You figure the amount to include in your income as follows.

Worksheet 6-1. Figuring the Cost of Group-Term Life Insurance to Include in Income—Illustrated

1. Enter the total amount of your insurance coverage from your employers 2. Limit on exclusion for employer-provided	1. <u>80,000</u>
group-term life insurance coverage	2. <u>50,000</u> 3. <u>30,000</u>
4. Divide line 3 by \$1,000. Figure to the nearest tenth 5. Go to Table 6-1. Using your	4. <u>30.0</u>
age on the last day of the tax year, find your age group in the left column, and enter the cost from the column on the right for your age group	5 . 23
6. Multiply line 4 by line 5 7. Enter the number of full months of coverage at this cost.	6. <u>6.90</u>
8. Multiply line 6 by line 7 9. Enter the premiums you paid per month 9. 4.15	8. 82.80
10. Enter the number of months you paid the premiums 10. 12	
11. Multiply line 9 by line 1012. Subtract line 11 from line 8.Include this amount in your income as wages	

Table 6-1. Cost of \$1,000 of Group-Term Life Insurance for One Month

Age	Cost
Under 25	\$.05
25 through 29	.06
30 through 34	.08
35 through 39	.09
40 through 44	.10
45 through 49	.15
50 through 54	.23
55 through 59	.43
60 through 64	.66
65 through 69	1.27
70 and older	2.06

Entire cost excluded. You are not taxed on the cost of group-term life insurance if any of the following circumstances apply.

- You are permanently and totally disabled and have ended your employment.
- 2. Your employer is the beneficiary of the policy for the entire period the insurance is in force during the tax year.
- 3. A charitable organization (defined in chapter 26) to which contributions are deductible is the only beneficiary of the policy for the entire period the insurance is in force during the tax year. (You are not entitled to a deduction for a charitable contribution for naming a charitable organization as the beneficiary of your policy.)
- 4. The plan existed on January 1, 1984, and:

- You retired before January 2, 1984, and were covered by the plan when you retired, or
- b. You reached age 55 before January 2, 1984, and were employed by the employer or its predecessor in 1983.

Entire cost taxed. You are taxed on the entire cost of group-term life insurance if either of the following circumstances apply.

- The insurance is provided by your employer through a qualified employees' trust, such as a pension trust or a qualified annuity plan.
- You are a key employee and your employer's plan discriminates in favor of key employees.

Retirement Planning Services

If your employer has a qualified retirement plan, qualified retirement planning services provided to you (and your spouse) by your employer are not included in your income. Qualified services include retirement planning advice, information about your employer's retirement plan, and information about how the plan may fit into your cannot exclude the value of any tax preparation, accounting, legal, or brokerage services provided by your employer.

Transportation

If your employer provides you with a qualified transportation fringe benefit, it can be excluded from your income, up to certain limits. A qualified transportation fringe benefit is:

- Transportation in a commuter highway vehicle (such as a van) between your home and work place,
- A transit pass, or
- · Qualified parking.

Cash reimbursement by your employer for these expenses under a bona fide reimbursement arrangement is also excludable. However, cash reimbursement for a transit pass is excludable only if a voucher or similar item that can be exchanged only for a transit pass is not readily available for direct distribution to you.

Exclusion limit. The exclusion for commuter highway vehicle transportation and transit pass fringe benefits cannot be more than a total of \$100 a month.

The exclusion for the qualified parking fringe benefit cannot be more than \$195 a month.

If the benefits have a value that is more than these limits, the excess must be included in your income.

Commuter highway vehicle. This is a highway vehicle that seats at least six adults (not including the driver). At least 80% of the vehicle's mileage must reasonably be expected to be:

• For transporting employees between their homes and work place, and

 On trips during which employees occupy at least half of the vehicle's adult seating capacity (not including the driver).

Transit pass. This is any pass, token, farecard, voucher, or similar item entitling a person to ride mass transit (whether public or private) free or at a reduced rate or to ride in a commuter highway vehicle operated by a person in the business of transporting persons for compensation.

Qualified parking. This is parking provided to an employee at or near the employer's place of business. It also includes parking provided on or near a location from which the employee commutes to work by mass transit, in a commuter highway vehicle, or by carpool. It does not include parking at or near the employee's home.

Retirement Plan Contributions

Your employer's contributions to a qualified retirement plan for you are not included in income at the time contributed. (Your employer can tell you whether your retirement plan is qualified.) However, the cost of life insurance coverage included in the plan may have to be included. See *Group-Term Life Insurance*, earlier, under *Fringe Benefits*.

If your employer pays into a nonqualified plan for you, you generally must include the contributions in your income as wages for the tax year in which the contributions are made. However, if your interest in the plan is not transferable or is subject to a substantial risk of forfeiture (you have a good chance of losing it) at the time of the contribution, you do not have to include the value of your interest in your income until it is transferable or is no longer subject to a substantial risk of forfeiture.

Elective deferrals. If you are covered by certain kinds of retirement plans, you can choose to have part of your compensation contributed by your employer to a retirement fund, rather than have it paid to you. The amount you set aside (called an elective deferral) is treated as an employer contribution to a qualified plan. It is not included in wages subject to income tax at the time contributed. However, it is included in wages subject to social security and Medicare taxes.

Elective deferrals include elective contributions to the following retirement plans.

- 1. Cash or deferred arrangements (section 401(k) plans).
- 2. The Thrift Savings Plan for federal employ-
- 3. Salary reduction simplified employee pension plans (SARSEP).
- 4. Savings incentive match plans for employees (SIMPLE plans).
- 5. Tax-sheltered annuity plans (403(b) plans).
- 6. Section 501(c)(18)(D) plans.
- 7. Section 457 plans.

Overall limit on deferrals. For 2004, you generally should not have deferred more than a total of \$13,000 of contributions to the plans

listed in (1) through (6) above. You should not have deferred more than the lesser of your includible compensation or \$13,000 of contributions to the plan listed in (7) above (section 457 plan).

Excess deferrals. Your employer or plan administrator should apply the proper annual limit when figuring your plan contributions. However, you are responsible for monitoring the total you defer to ensure that the deferrals are not more than the overall limit.

If you set aside more than the limit, the excess generally must be included in your income for that year. See Publication 525 for a discussion of the tax treatment of excess deferrals.

Catch-up contributions. You may be allowed catch-up contributions (additional elective deferral) if you are age 50 or older by the end of your tax year.

Stock Options

If you receive a nonstatutory option to buy or sell stock or other property as payment for your services, you usually will have income when you receive the option, when you exercise the option (use it to buy or sell the stock or other property), or when you sell or otherwise dispose of the option. However, if your option is a statutory stock option, you will not have any income until you sell or exchange your stock. Your employer can tell you which kind of option you hold. For details, get Publication 525.

Restricted Property

Generally, if you receive property for your services, you must include its fair market value in your income in the year you receive the property. However, if you receive stock or other property that has certain restrictions that affect its value, you do not include the value of the property in your income until it has substantially vested. (You can choose to include the value of the property in your income in the year it is transferred to you.) For details, see *Restricted Property* in Publication 525.

Dividends received on restricted stock. Dividends you receive on restricted stock are treated as compensation and not as dividend income. Your employer should include these payments on your Form W-2.

Stock you chose to include in income. Dividends you receive on restricted stock you chose to include in your income in the year transferred are treated the same as any other dividends. Report them on your return as dividends. For a discussion of dividends, see chapter 9.

For information on how to treat dividends reported on both your Form W-2 and Form 1099-DIV, see *Dividends received on restricted stock* in Publication 525.

Special Rules for Certain Employees

This section deals with special rules for people in certain types of employment: members of the

clergy, members of religious orders, people working for foreign employers, military personnel, and volunteers.

Clergy

If you are a member of the clergy, you must include in your income offerings and fees you receive for marriages, baptisms, funerals, masses, etc., in addition to your salary. If the offering is made to the religious institution, it is not taxable to you.

If you are a member of a religious organization and you give your outside earnings to the organization, you still must include the earnings in your income. However, you may be entitled to a charitable contribution deduction for the amount paid to the organization. See chapter 26.

Housing. Special rules for housing apply to members of the clergy. Under these rules, you do not include in your income the rental value of a home (including utilities) or a designated housing allowance provided to you as part of your pay. However, the exclusion cannot be more than the reasonable pay for your service. If you pay for the utilities, you can exclude any allowance designated for utility cost, up to your actual cost. The home or allowance must be provided as compensation for your services as an ordained, licensed, or commissioned minister. However, you must include the rental value of the home or the housing allowance as earnings from self-employment on Schedule SE (Form 1040) if you are subject to the self-employment tax. For more information, see Publication 517, Social Security and Other Information for Members of the Clergy and Religious Workers.

Pension. A pension or retirement pay for a member of the clergy is usually treated as any other pension or annuity. It must be reported on lines 16a and 16b of Form 1040 or on lines 12a and 12b of Form 1040A.

Members of Religious Orders

If you are a member of a religious order who has taken a vow of poverty, how you treat earnings that you renounce and turn over to the order depends on whether your services are performed for the order.

Services performed for the order. If you are performing the services as an agent of the order in the exercise of duties required by the order, do not include in your income the amounts turned over to the order.

If your order directs you to perform services for another agency of the supervising church or an associated institution, you are considered to be performing the services as an agent of the order. Any wages you earn as an agent of an order that you turn over to the order are not included in your income.

Example. You are a member of a church order and have taken a vow of poverty. You renounce any claims to your earnings and turn over to the order any salaries or wages you earn. You are a registered nurse, so your order assigns you to work in a hospital that is an associated institution of the church. However,

you remain under the general direction and control of the order. You are considered to be an agent of the order and any wages you earn at the hospital that you turn over to your order are not included in your income.

Services performed outside the order. If you are directed to work outside the order, your services are not an exercise of duties required by the order unless they meet both of the following requirements.

- They are the kind of services that are ordinarily the duties of members of the order.
- They are part of the duties that you must exercise for, or on behalf of, the religious order as its agent.

If you are an employee of a third party, the services you perform for the third party will not be considered directed or required of you by the order. Amounts you receive for these services are included in your income, even if you have taken a vow of poverty.

Example. Mark Brown is a member of a religious order and has taken a vow of poverty. He renounces all claims to his earnings and turns over his earnings to the order.

Mark is a schoolteacher. He was instructed by the superiors of the order to get a job with a private tax-exempt school. Mark became an employee of the school, and, at his request, the school made the salary payments directly to the order.

Because Mark is an employee of the school, he is performing services for the school rather than as an agent of the order. The wages Mark earns working for the school are included in his income.

Foreign Employer

Special rules apply if you work for a foreign employer.

U.S. citizen. If you are a U.S. citizen who works in the United States for a foreign government, an international organization, a foreign embassy, or any foreign employer, you must include your salary in your income.

Social security and Medicare taxes. You are exempt from social security and Medicare employee taxes if you are employed in the United States by an international organization or a foreign government. However, you must pay self-employment tax on your earnings from services performed in the United States, even though you are not self-employed. This rule also applies if you are an employee of a qualifying wholly owned instrumentality of a foreign government.

Employees of international organizations or foreign governments. Your compensation for official services to an international organization is exempt from federal income tax if you are not a citizen of the United States or you are a citizen of the Philippines (whether or not you are a citizen of the United States).

Your compensation for official services to a foreign government is exempt from federal income tax if all of the following are true.

 You are not a citizen of the United States or you are a citizen of the Philippines

- (whether or not you are a citizen of the United States).
- Your work is like the work done by employees of the United States in foreign countries.
- The foreign government gives an equal exemption to employees of the United States in its country.

Waiver of alien status. If you are an alien who works for a foreign government or international organization and you file a waiver under section 247(b) of the Immigration and Nationality Act to keep your immigrant status, different rules may apply. See *Foreign Employer* in Publication 525

Employment abroad. For information on income earned abroad, see Publication 54.

Military

Payments you receive as a member of a military service generally are taxed as wages except for retirement pay, which is taxed as a pension. Allowances generally are not taxed. For more information on the tax treatment of military allowances and benefits, see Publication 3, Armed Forces' Tax Guide.

Military retirement pay. If your retirement pay is based on age or length of service, it is taxable and must be included in your income as a pension on lines 16a and 16b of Form 1040 or on lines 12a and 12b of Form 1040A. Do not include in your income the amount of any reduction in retirement or retainer pay to provide a survivor annuity for your spouse or children under the Retired Serviceman's Family Protection Plan or the Survivor Benefit Plan.

For more information on survivor annuities, see chapter 11.

Disability. If you are retired on disability, see *Military and Government Disability Pensions* under *Sickness and Injury Benefits*, later.

Veterans' benefits. Do not include in your income any veterans' benefits paid under any law, regulation, or administrative practice administered by the Department of Veterans Affairs (VA). The following amounts paid to veterans or their families are not taxable.

- Education, training, and subsistence allowances.
- Disability compensation and pension payments for disabilities paid either to veterans or their families.
- Grants for homes designed for wheelchair living.
- Grants for motor vehicles for veterans who lost their sight or the use of their limbs.
- Veterans' insurance proceeds and dividends paid either to veterans or their beneficiaries, including the proceeds of a veteran's endowment policy paid before death.
- Interest on insurance dividends you leave on deposit with the VA.
- Benefits under a dependent-care assistance program.

 The death gratuity paid to a survivor of a member of the Armed Forces who died after September 10, 2001.

Rehabilitative program payments. VA payments to hospital patients and resident veterans for their services under the VA's therapeutic or rehabilitative programs are not treated as nontaxable veterans' benefits. Report these payments as income on line 21 of Form 1040.

Volunteers

The tax treatment of amounts you receive as a volunteer worker for the Peace Corps or similar agency is covered in the following discussions.

Peace Corps. Living allowances you receive as a Peace Corps volunteer or volunteer leader for housing, utilities, household supplies, food, and clothing are exempt from tax.

Taxable allowances. The following allowances must be included in your income and reported as wages.

- Allowances paid to your spouse and minor children while you are a volunteer leader training in the United States.
- Living allowances designated by the Director of the Peace Corps as basic compensation. These are allowances for personal items such as domestic help, laundry and clothing maintenance, entertainment and recreation, transportation, and other miscellaneous expenses.
- · Leave allowances.
- Readjustment allowances or termination payments. These are considered received by you when credited to your account.

Example. Gary Carpenter, a Peace Corps volunteer, gets \$175 a month as a readjustment allowance during his period of service, to be paid to him in a lump sum at the end of his tour of duty. Although the allowance is not available to him until the end of his service, Gary must include it in his income on a monthly basis as it is credited to his account.

Volunteers in Service to America (VISTA). If you are a VISTA volunteer, you must include meal and lodging allowances paid to you in your income as wages.

National Senior Services Corps programs. Do not include in your income amounts you receive for supportive services or reimbursements for out-of-pocket expenses from the following programs.

- Retired Senior Volunteer Program (RSVP).
- Foster Grandparent Program.
- Senior Companion Program.

Service Corps of Retired Executives (SCORE). If you receive amounts for supportive services or reimbursements for out-of-pocket expenses from SCORE, do not include these amounts in income.

Volunteer tax counseling. Do not include in your income any reimbursements you receive

for transportation, meals, and other expenses you have in training for, or actually providing, volunteer federal income tax counseling for the elderly (TCE).

You can deduct as a charitable contribution your unreimbursed out-of-pocket expenses in taking part in the volunteer income tax assistance (VITA) program. See chapter 26.

Sickness and Injury Benefits

This section discusses sickness and injury benefits including disability pensions, long-term care insurance contracts, workers' compensation, and other benefits.

Disability Pensions

Generally, if you retire on disability, you must report your pension or annuity as income.



There is a tax credit for people who are permanently and totally disabled. For information on this credit and the defi-

nition of permanent and total disability, see chapter 35.

For information on disability payments from a governmental program provided as a substitute for unemployment compensation, see chapter 13.

Disability income. Generally, you must report as income any amount you receive for personal injury or sickness through an accident or health plan that is paid for by your employer. If both you and your employer pay for the plan, only the amount you receive that is due to your employer's payments is reported as income. However, certain payments may not be taxable to you. Your employer should be able to give you specific details about your pension plan and tell you the amount you paid for your disability pension. In addition to disability pensions and annuities, you may be receiving other payments for sickness and injury.



Do not report as income any amounts paid to reimburse you for medical expenses you incurred after the plan was

established.

Cost paid by you. If you pay the entire cost of a health or accident insurance plan, do not include any amounts you receive from the plan for personal injury or sickness as income on your tax return. If your plan reimbursed you for medical expenses you deducted in an earlier year, you may have to include some, or all, of the reimbursement in your income. See *Reimbursement in a later year* in chapter 23.

Cafeteria plans. Generally, if you are covered by an accident or health insurance plan through a cafeteria plan, and the amount of the insurance premiums was not included in your income, you are not considered to have paid the premiums and you must include any benefits you receive in your income. If the amount of the premiums was included in your income, you are considered to have paid the premiums, and any benefits you receive are not taxable.

Retirement and profit-sharing plans. If you receive payments from a retirement or profit-sharing plan that does not provide for disability retirement, do not treat the payments as a disability pension. The payments must be reported as a pension or annuity. For more information on pensions, see chapter 11.

Accrued leave payment. If you retire on disability, any lump-sum payment you receive for accrued annual leave is a salary payment. The payment is not a disability payment. Include it in your income in the tax year you receive it.

How to report. If you retired on disability, you must include in income any disability pension you receive under a plan that is paid for by your employer. You must report your taxable disability payments as wages on line 7 of Form 1040 or Form 1040A, until you reach minimum retirement age. Minimum retirement age generally is the age at which you can first receive a pension or annuity if you are not disabled.

Beginning on the day after you reach minimum retirement age, payments you receive are taxable as a pension or annuity. Report the payments on lines 16a and 16b of Form 1040 or on lines 12a and 12b of Form 1040A. The rules for reporting pensions are explained in *How To Report* in chapter 11.

Military and Government Disability Pensions

Certain military and government disability pensions are not taxable.

Service-connected disability. You may be able to exclude from income amounts you receive as a pension, annuity, or similar allowance for personal injury or sickness resulting from active service in one of the following government services.

- The armed forces of any country.
- The National Oceanic and Atmospheric Administration.
- The Public Health Service.
- The Foreign Service.

Conditions for exclusion. Do not include the disability payments in your income if any of the following conditions apply.

- 1. You were entitled to receive a disability payment before September 25, 1975.
- You were a member of a listed government service or its reserve component, or were under a binding written commitment to become a member, on September 24, 1975.
- You receive the disability payments for a combat-related injury. This is a personal injury or sickness that:
 - a. Results directly from armed conflict,
 - b. Takes place while you are engaged in extra-hazardous service,
 - Takes place under conditions simulating war, including training exercises such as maneuvers, or
 - d. Is caused by an instrumentality of war.

4. You would be entitled to receive disability compensation from the Department of Veterans Affairs (VA) if you filed an application for it. Your exclusion under this condition is equal to the amount you would be entitled to receive from the VA.

Pension based on years of service. If you receive a disability pension based on years of service, you generally must include it in your income. However, if the pension qualifies for the exclusion for a service-connected disability (discussed earlier), do not include in income the part of your pension that you would have received if the pension had been based on a percentage of disability. You must include the rest of your pension in your income.

Retroactive VA determination. If you retire from the armed services based on years of service and are later given a retroactive service-connected disability rating by the VA, your retirement pay for the retroactive period is excluded from income up to the amount of VA disability benefits you would have been entitled to receive. You can claim a refund of any tax paid on the excludable amount (subject to the statute of limitations) by filing an amended return on Form 1040X for each previous year during the retroactive period.

If you receive a lump-sum disability severance payment and are later awarded VA disability benefits, exclude 100% of the severance benefit from your income. However, you must include in your income any lump-sum readjustment or other nondisability severance payment you received on release from active duty, even if you are later given a retroactive disability rating by the VA.

Terrorist attack or military action. Do not include in your income disability payments you receive for injuries resulting directly from a terrorist or military action.

Long-Term Care Insurance Contracts

Long-term care insurance contracts are generally treated as accident and health insurance contracts. Amounts you receive from them (other than policyholder dividends or premium refunds) generally are excludable from income as amounts received for personal injury or sickness. To claim an exclusion for payments made on a *per diem* or other periodic basis under a long-term care insurance contract, you must file Form 8853 with your return.

A long-term care insurance contract is an insurance contract that only provides coverage for qualified long-term care services. The contract must:

- Be guaranteed renewable,
- Not provide for a cash surrender value or other money that can be paid, assigned, pledged, or borrowed,
- Provide that refunds, other than refunds on the death of the insured or complete surrender or cancellation of the contract, and dividends under the contract may be used only to reduce future premiums or increase future benefits, and

 Generally not pay or reimburse expenses incurred for services or items that would be reimbursed under Medicare, except where Medicare is a secondary payer or the contract makes per diem or other periodic payments without regard to expenses.

Qualified long-term care services. Qualified long-term care services are:

- Necessary diagnostic, preventive, therapeutic, curing, treating, mitigating, and rehabilitative services, and maintenance and personal care services, and
- Required by a chronically ill individual and provided pursuant to a plan of care as prescribed by a licensed health care practitioner.

Chronically ill individual. A chronically ill individual is one who has been certified by a licensed health care practitioner within the previous 12 months as one of the following.

- An individual who, for at least 90 days, is unable to perform at least two activities of daily living without substantial assistance due to loss of functional capacity. Activities of daily living are eating, toileting, transferring, bathing, dressing, and continence.
- An individual who requires substantial supervision to be protected from threats to health and safety due to severe cognitive impairment.

Limit on exclusion. You can generally exclude from gross income up to \$230 a day for 2004. See *Limit on exclusion*, under *Long-Term Care Insurance Contracts*, under *Sickness and Injury Benefits* in Publication 525 for more information.

Workers' Compensation

Amounts you receive as workers' compensation for an occupational sickness or injury are fully exempt from tax if they are paid under a workers' compensation act or a statute in the nature of a workers' compensation act. The exemption also applies to your survivors. The exemption, however, does not apply to retirement plan benefits you receive based on your age, length of service, or prior contributions to the plan, even if you retired because of an occupational sickness or injury.



If part of your workers' compensation reduces your social security or equivalent railroad retirement benefits

received, that part is considered social security (or equivalent railroad retirement) benefits and may be taxable. For more information, see Publication 915, Social Security and Equivalent Railroad Retirement Benefits.

Return to work. If you return to work after qualifying for workers' compensation, salary payments you receive for performing light duties are taxable as wages.

Other Sickness and Injury Benefits

In addition to disability pensions and annuities, you may receive other payments for sickness or injury.

Railroad sick pay. Payments you receive as sick pay under the Railroad Unemployment Insurance Act are taxable and you must include them in your income. However, do not include them in your income if they are for an on-the-job injury.

If you received income because of a disability, see *Disability Pensions*, earlier.

Federal Employees' Compensation Act (FECA). Payments received under this Act for personal injury or sickness, including payments to beneficiaries in case of death, are not taxable. However, you are taxed on amounts you receive under this Act as continuation of pay for up to 45 days while a claim is being decided. Report this income on line 7 of Form 1040 or Form 1040A or on line 1 of Form 1040EZ. Also, pay for sick leave while a claim is being processed is taxable and must be included in your income as wages.



If part of the payments you receive under FECA reduces your social security or equivalent railroad retirement

benefits received, that part is considered social security (or equivalent railroad retirement) benefits and may be taxable. For a discussion of the taxability of these benefits, see Social security and equivalent railroad retirement benefits under Other Income, in Publication 525.

You can deduct the amount you spend to buy back sick leave for an earlier year to be eligible for nontaxable FECA benefits for that period. It is a miscellaneous deduction subject to the 2% limit on Schedule A (Form 1040). If you buy back sick leave in the same year you used it, the amount reduces your taxable sick leave pay. Do not deduct it separately.

Other compensation. Many other amounts you receive as compensation for sickness or injury are not taxable. These include the following amounts.

 Compensatory damages you receive for physical injury or physical sickness, whether paid in a lump sum or in periodic payments.

- Benefits you receive under an accident or health insurance policy on which either you paid the premiums or your employer paid the premiums but you had to include them in your income.
- Disability benefits you receive for loss of income or earning capacity as a result of injuries under a no-fault car insurance policy.
- Compensation you receive for permanent loss or loss of use of a part or function of your body, or for your permanent disfigurement. This compensation must be based only on the injury and not on the period of your absence from work. These benefits are not taxable even if your employer pays for the accident and health plan that provides these benefits.

Reimbursement for medical care. A reimbursement for medical care is generally not taxable. However, it may reduce your medical expense deduction. For more information, see chapter 23.

7.

Tip Income

Introduction

This chapter is for employees who receive tips from customers.

All tips you receive are income and are subject to federal income tax. You must include in gross income all tips you receive directly from customers, tips from charge customers that are paid to you by your employer, and your share of any tips you receive under a tip-splitting or tip-pooling arrangement.

The value of noncash tips, such as tickets, passes, or other items of value are also income and subject to tax.

Reporting your tip income correctly is not difficult. You must do three things.

- 1. Keep a daily tip record.
- 2. Report tips to your employer.
- Report all your tips on your income tax return.

This chapter will show you how to do these three things and what to do on your tax return if you have not done the first two. This chapter will also show you how to treat allocated tips.

Useful Items

You may want to see:

Publication

- □ 531 Reporting Tip Income
- ☐ 1244 Employee's Daily Record of Tips and Report to Employer

Form (and Instructions)

- □ 4137 Social Security and Medicare Tax on Unreported Tip Income
- □ 4070 Employee's Report of Tips to Employer

Keeping a Daily Tip Record

Why keep a daily tip record? You must keep a daily tip record so you can:

- Report your tips accurately to your employer,
- Report your tips accurately on your tax return, and
- Prove your tip income if your return is ever questioned.

How to keep a daily tip record. There are two ways to keep a daily tip record. You can either:

- Write information about your tips in a tip diary, or
- Keep copies of documents that show your tips, such as restaurant bills and credit card charge slips.

You should keep your daily tip record with your personal records. You must keep your records for as long as they are important for administration of the federal tax law. For information on how long to keep records, see Publication 552, Recordkeeping for Individuals.

If you keep a tip diary, you can use Form 4070A, Employee's Daily Record of Tips. To get Form 4070A, ask the Internal Revenue Service (IRS) or your employer for Publication 1244. Publication 1244 includes a year's supply of Form 4070A. Each day, write in the information asked for on the form.

If you do not use Form 4070A, start your records by writing your name, your employer's name, and the name of the business if it is different from your employer's name. Then, each workday, write the date and the following information.

- Cash tips you get directly from customers or from other employees.
- Tips from credit card charge customers that your employer pays you.
- The value of any noncash tips you get, such as tickets, passes, or other items of value.
- The amount of tips you paid out to other employees through tip pools or tip splitting, or other arrangements, and the names of the employees to whom you paid the tips.



Do not write in your tip diary the amount of any service charge that your employer adds to a customer's bill and

then pays to you and treats as wages. This is part of your wages, not a tip.

Electronic tip record. You may use an electronic system provided by your employer to record your daily tips. You must receive and keep a paper copy of this record.

Reporting Tips to Your Employer

Why report tips to your employer? You must report tips to your employer so that:

- Your employer can withhold federal income tax and social security and Medicare taxes or railroad retirement tax,
- Your employer can report the correct amount of your earnings to the Social Security Administration or Railroad Retirement Board (which affects your benefits when you retire or if you become disabled, or your family's benefits if you die), and
- You can avoid the penalty for not reporting tips to your employer (explained later).

What tips to report. Report to your employer only cash, check, debit or credit card tips you receive.

If your total tips for any one month from any one job are less than \$20, do not report the tips for that month to that employer.

Do not report the value of any noncash tips, such as tickets or passes, to your employer. You do not pay social security and Medicare taxes or railroad retirement tax on these tips.

How to report. If your employer does not give you any other way to report tips, you can use Form 4070. Fill in the information asked for on the form, sign and date the form, and give it to your employer. To get a year's supply of the form, ask the IRS or your employer for Publication 1244.

If you do not use Form 4070, give your employer a statement with the following information.

- Your name, address, and social security number.
- Your employer's name, address, and business name (if it is different from the employer's name).
- The month (or the dates of any shorter period) in which you received tips.
- The total tips required to be reported for that period.

You must sign and date the statement. You should keep a copy with your personal records.

Your employer may require you to report your tips more than once a month. However, the statement cannot cover a period of more than one calendar month.

Electronic tip statement. Your employer can have you furnish your tip statements electronically

When to report. Give your report for each month to your employer by the 10th of the next month. If the 10th falls on a Saturday, Sunday, or legal holiday, give your employer the report by the next day that is not a Saturday, Sunday, or legal holiday.

Example 1. You must report your tips received in May 2005 by June 10, 2005.

Example 2. You must report your tips received in June 2005 by July 11, 2005. July 10th is on a Sunday, and the 11th is the next day that is not a Saturday, Sunday, or legal holiday.

Final report. If your employment ends during the month, you can report your tips when your employment ends.

Penalty for not reporting tips. If you do not report tips to your employer as required, you may be subject to a penalty equal to 50% of the social security and Medicare taxes or railroad retirement tax you owe on the unreported tips. (For information about these taxes, see Reporting social security and Medicare taxes on tips not reported to your employer under Reporting Tips on Your Tax Return, later.) The penalty amount is in addition to the taxes you owe.

You can avoid this penalty if you can show reasonable cause for not reporting the tips to your employer. To do so, attach a statement to

your return explaining why you did not report them.

Giving your employer money for taxes. Your regular pay may not be enough for your employer to withhold all the taxes you owe on your regular pay plus your reported tips. If this happens, you can give your employer money until the close of the calendar year to pay the rest of the taxes.

If you do not give your employer enough money, your employer will apply your regular pay and any money you give to the taxes in the following order.

- 1. All taxes on your regular pay.
- Social security and Medicare taxes or railroad retirement tax on your reported tips.
- 3. Federal, state, and local income taxes on your reported tips.

Any taxes that remain unpaid can be collected by your employer from your next paycheck. If withholding taxes remain uncollected at the end of the year, you may be subject to a penalty for underpayment of estimated taxes. See Publication 505, Tax Withholding and Estimated Tax, for more information.



Uncollected taxes. You must report on your tax return any social security and Medicare taxes or railroad retire-

ment tax that remained uncollected at the end of 2004. See Reporting uncollected social security and Medicare taxes on tips under Reporting Tips on Your Tax Return, later. These uncollected taxes will be shown in box 12 of your 2004 Form W-2 (codes A and B).

Tip Rate Determination and Education Program

Your employer may participate in the Tip Rate Determination and Education Program. The program was developed to help employees and employers understand and meet their tip reporting responsibilities.

There are two agreements under the program: the Tip Rate Determination Agreement (TRDA) and the Tip Reporting Alternative Commitment (TRAC). In addition, employers in the food and beverage industry may be able to get approval of an employer-designed EmTRAC program. For information on the EmTRAC program, see Notice 2001-1 in Internal Revenue Bulletin No. 2001-2 (or Cumulative Bulletin 2001-1).

If you are employed in the gaming industry, your employer may have a Gaming Industry Tip Compliance Agreement Program. See Revenue Procedure 2003-35 in Internal Revenue Bulletin No. 2003-20.

Your employer can provide you with a copy of the agreement. If you want to learn more about these agreements, contact the local IRS tip coordinator. A list of tip coordinators is available at www.irs.gov.

Reporting Tips on Your Tax Return

How to report tips. Report your tips with your wages on line 1, Form 1040EZ, or line 7, Form 1040A or Form 1040.

What tips to report. You must report all tips you received in 2004, including both cash tips and noncash tips, on your tax return. Any tips you reported to your employer for 2004 are included in the wages shown in box 1 of your Form W-2. Add to the amount in box 1 only the tips you did not report to your employer.



If you received \$20 or more in cash and charge tips in a month and did not report all of those tips to your em-

ployer, see Reporting social security and Medicare taxes on tips not reported to your employer, later.



If you did not keep a daily tip record as required and an amount is shown in box 8 of your Form W-2, see Allocated

Tips, later.

If you kept a daily tip record and reported tips to your employer as required under the rules explained earlier, add the following tips to the amount in box 1 of your Form W-2.

- Cash and charge tips you received that totaled less than \$20 for any month.
- The value of noncash tips, such as tickets, passes, or other items of value.

Example. John Allen began working at the Diamond Restaurant (his only employer in 2004) on June 30 and received \$10,000 in wages during the year. John kept a daily tip record showing that his tips for June were \$18 and his tips for the rest of the year totaled \$7,000. He was not required to report his June tips to his employer, but he reported all of the rest of his tips to his employer as required.

John's Form W-2 from Diamond Restaurant shows \$17,000 (\$10,000 wages plus \$7,000 reported tips) in box 1. He adds the \$18 unreported tips to that amount and reports \$17,018 as wages on his tax return.

Reporting social security and Medicare taxes on tips not reported to your employer. If you received \$20 or more in cash and charge tips in a month from any one job and did not report all of those tips to your employer, you must report the social security and Medicare taxes on the unreported tips as additional tax on your return. To report these taxes, you must file a return even if you would not otherwise have to file. You must use Form 1040. (You cannot file Form 1040EZ or Form 1040A.)

Use Form 4137 to figure these taxes. Enter the tax on line 58, Form 1040, and attach Form 4137 to your return.



If you are subject to the Railroad Retirement Tax Act, you cannot use Form 4137 to pay railroad retirement tax on

unreported tips. To get railroad retirement credit, you must report tips to your employer.

Reporting uncollected social security and Medicare taxes on tips. If your employer could not collect all the social security and Medicare taxes or railroad retirement tax you owe on tips reported for 2004, the uncollected taxes will be shown in box 12 of your Form W-2 (codes A and B). You must report these amounts as additional tax on your return. You may have uncollected taxes if your regular pay was not enough for your employer to withhold all the taxes you owe and you did not give your employer enough money to pay the rest of the taxes.

To report these uncollected taxes, you must file a return even if you would not otherwise have

to file. You must use Form 1040. (You cannot file Form 1040EZ or Form 1040A.) Include the taxes in your total tax amount on line 62, and write "UT" and the total of the uncollected taxes on the dotted line next to line 62.

Allocated Tips

If your employer allocated tips to you, they are shown separately in box 8 of your Form W-2. They are not included in box 1 with your wages and reported tips. If box 8 is blank, this discussion does not apply to you.

What are allocated tips? These are tips that your employer assigned to you in addition to the tips you reported to your employer for the year. Your employer will have done this only if:

- You worked in a restaurant, cocktail lounge, or similar business that must allocate tips to employees, and
- The tips you reported to your employer were less than your share of 8% of food and drink sales.

How were your allocated tips figured? The tips allocated to you are your share of an amount figured by subtracting the reported tips of all employees from 8% (or an approved lower rate) of food and drink sales (other than carryout sales and sales with a service charge of 10% or more). Your share of that amount was figured using either a method provided by an employer-employee agreement or a method provided by IRS regulations based on employees' sales or hours worked. For information about the exact allocation method used, ask your employer.

Must you report your allocated tips on your return? You must report allocated tips on your tax return unless either of the following exceptions applies.

- You kept a daily tip record, or other evidence that is as credible and as reliable as a daily tip record, as required under rules explained earlier.
- Your tip record is incomplete, but it shows that your actual tips were more than the tips you reported to your employer plus the allocated tips.

If either exception applies, report your actual tips on your return. Do not report the allocated tips. See *What tips to report* under *Reporting Tips on Your Tax Return*, earlier.

How to report allocated tips. If you must report allocated tips on your return, add the amount in box 8 of your Form W-2 to the amount in box 1. Report the total as wages on line 7 of Form 1040. (You cannot file Form 1040EZ or Form 1040A.)

Because social security and Medicare taxes were not withheld from the allocated tips, you must report those taxes as additional tax on your return. Complete Form 4137, and include the allocated tips on line 1 of the form. See Reporting social security and Medicare taxes on tips not reported to your employer under Reporting Tips on Your Tax Return, earlier.

8.

Interest Income

Reminder

Foreign-source income. If you are a U.S. citizen with interest income from sources outside the United States (foreign income), you must report that income on your tax return unless it is exempt by U.S. law. This is true whether you reside inside or outside the United States and whether or not you receive a Form 1099 from the foreign payer.

Introduction

This chapter discusses:

- · Different types of interest income,
- What interest is taxable and what interest is nontaxable.
- When to report interest income, and
- How to report interest income on your tax return.

In general, any interest that you receive or that is credited to your account and can be withdrawn is taxable income. Exceptions to this rule are discussed later in this chapter.

You may be able to deduct expenses you have in earning this income on Schedule A (Form 1040) if you itemize your deductions. See chapter 30.

Useful Items

You may want to see:

Publication

- □ 537 Installment Sales
- ☐ **550** Investment Income and Expenses
- ☐ 1212 List of Original Issue Discount Instruments

Form (and Instructions)

- □ Schedule B (Form 1040) Interest and Ordinary Dividends
- □ Schedule 1 (Form 1040A) Interest and Ordinary Dividends for Form 1040A Filers
- □ 3115 Application for Change in Accounting Method
- □ 8815 Exclusion of Interest From Series EE and I U.S. Savings Bonds Issued After 1989
- □ 8818 Optional Form To Record Redemption of Series EE and I U.S. Savings Bonds Issued After 1989

General Information

A few items of general interest are covered here.



Recordkeeping. You should keep a list showing sources and amounts of interest received during the year. Also,

keep the forms you receive that show your interest income (Forms 1099-INT, for example) as an important part of your records.

Tax on investment income of a child under age 14. Part of a child's 2004 investment income may be taxed at the parent's tax rate. This may happen if all the following are true.

- The child was under age 14 at the end of 2004. A child born on January 1, 1991, is considered to be age 14 at the end of 2004.
- 2. The child had more than \$1,600 of investment income (such as taxable interest and dividends) and has to file a tax return.
- 3. Either parent was alive at the end of 2004.

If all these statements are true, Form 8615, Tax for Children Under Age 14 Who Have Investment Income of More Than \$1,600, must be completed and attached to the child's tax return. If any of these statements is not true, Form 8615 is not required and the child's income is taxed at his or her own tax rate.

However, the parent can choose to include the child's interest and dividends on the parent's return if certain requirements are met. Use Form 8814, Parents' Election To Report Child's Interest and Dividends, for this purpose.

For more information about the tax on investment income of children and the parents' election, see chapter 33.

Beneficiary of an estate or trust. Interest you receive as a beneficiary of an estate or trust is generally taxable income. You should receive a Schedule K-1 (Form 1041), Beneficiary's Share of Income, Deductions, Credits, etc., from the fiduciary. Your copy of Schedule K-1 and its instructions will tell you where to report the income on your Form 1040.

Social security number (SSN). You must give your name and SSN to any person required by federal tax law to make a return, statement, or other document that relates to you. This includes payers of interest.

SSN for joint account. If the funds in a joint account belong to one person, list that person's name first on the account and give that person's SSN to the payer. (For information on who owns the funds in a joint account, see *Joint accounts*, later.) If the joint account contains combined funds, give the SSN of the person whose name is listed first on the account.

These rules apply both to joint ownership by a married couple and to joint ownership by other individuals. For example, if you open a joint savings account with your child using funds belonging to the child, list the child's name first on the account and give the child's SSN.

Custodian account for your child. If your child is the actual owner of an account that is recorded in your name as custodian for the child, give the child's SSN to the payer. For example, you must give your child's SSN to the payer of

interest on an account owned by your child, even though the interest is paid to you as custodian.

Penalty for failure to supply SSN. If you do not give your SSN to the payer of interest, you may have to pay a penalty. See *Failure to supply social security number* under *Penalties* in chapter 1. Backup withholding also may apply.

Backup withholding. Your interest income is generally not subject to regular withholding. However, it may be subject to backup withholding to ensure that income tax is collected on the income. Under backup withholding, the payer of interest must withhold, as income tax, a percentage of the amount you are paid. For 2005, the percentage is 28%.

Backup withholding may also be required if the Internal Revenue Service (IRS) has determined that you underreported your interest or dividend income. For more information, see Backup Withholding in chapter 5.

Reporting backup withholding. If backup withholding is deducted from your interest income, the payer must give you a Form 1099-INT for the year that indicates the amount withheld. The Form 1099-INT will show any backup withholding as "Federal income tax withheld."

Joint accounts. If two or more persons hold property (such as a savings account or bond) as joint tenants, tenants by the entirety, or tenants in common, each person's share of any interest from the property is determined by local law.

Income from property given to a child. Property you give as a parent to your child under the Model Gifts of Securities to Minors Act, the Uniform Gifts to Minors Act, or any similar law, becomes the child's property.

Income from the property is taxable to the child, except that any part used to satisfy a legal obligation to support the child is taxable to the parent or guardian having that legal obligation.

Savings account with parent as trustee. Interest income from a savings account opened for a child who is a minor, but placed in the name and subject to the order of the parents as trustees, is taxable to the child if, under the law of the state in which the child resides, both of the following are true.

- The savings account legally belongs to the child.
- 2. The parents are not legally permitted to use any of the funds to support the child.

Form 1099-INT. Interest income is generally reported to you on Form 1099-INT, or a similar statement, by banks, savings and loans, and other payers of interest. This form shows you the interest you received during the year. Keep this form for your records. You do not have to attach it to your tax return.

Report on your tax return the total amount of interest income that you receive for the tax year.

Interest not reported on Form 1099-INT. Even if you do not receive Form 1099-INT, you must still report all of your taxable interest income. For example, you may receive distributive shares of interest from partnerships or subchapter S corporations. This interest is reported to you on Schedule K-1 (Form 1065) and Schedule K-1 (Form 1120S).

Nominees. Generally, if someone receives interest as a nominee for you, that person will give you a Form 1099-INT showing the interest received on your behalf.

If you receive a Form 1099-INT that includes amounts belonging to another person, see the discussion on nominee distributions under *How To Report Interest Income* in chapter 1 of Publication 550, or see the Schedule 1 (Form 1040A) or Schedule B (Form 1040) instructions.

Incorrect amount. If you receive a Form 1099-INT that shows an incorrect amount (or other incorrect information), you should ask the issuer for a corrected form. The new Form 1099-INT you receive will be marked "Corrected."

Form 1099-OID. Reportable interest income may also be shown on Form 1099-OID, Original Issue Discount. For more information about amounts shown on this form, see *Original Issue Discount (OID)*, later in this chapter.

Exempt-interest dividends. Exempt-interest dividends you receive from a regulated investment company (mutual fund) are not included in your taxable income. (However, see *Information-reporting requirement*, next.) You will receive a notice from the mutual fund telling you the amount of the exempt-interest dividends that you received. Exempt-interest dividends are not shown on Form 1099-DIV or Form 1099-INT.

Information-reporting requirement. Although exempt-interest dividends are not taxable, you must show them on your tax return if you have to file. This is an information-reporting requirement and does not change the exempt-interest dividends into taxable income.

Note. Exempt-interest dividends paid from specified private activity bonds may be subject to the alternative minimum tax. See *Alternative Minimum Tax* in chapter 32 for more information. Chapter 1 of Publication 550 contains a discussion on private activity bonds, under *State or Local Government Obligations*.

Interest on VA dividends. Interest on insurance dividends that you leave on deposit with the Department of Veterans Affairs (VA) is not taxable. This includes interest paid on dividends on converted United States Government Life Insurance and on National Service Life Insurance policies.

Individual retirement arrangements (IRAs). Interest on a Roth IRA generally is not taxable. Interest on a traditional IRA is tax deferred. You generally do not include it in your income until you make withdrawals from the IRA. See chapter 18.

Taxable Interest

Taxable interest includes interest you receive from bank accounts, loans you make to others, and other sources. The following are some other sources of taxable interest.

Dividends that are actually interest. Certain distributions commonly called dividends are actually interest. You must report as interest

so-called "dividends" on deposits or on share accounts in:

- · Cooperative banks,
- · Credit unions,
- · Domestic building and loan associations,
- · Domestic savings and loan associations,
- Federal savings and loan associations, and
- Mutual savings banks.

Money market funds. Generally, amounts you receive from money market funds should be reported as dividends, not as interest.

Money market certificates, savings certificates, and other deferred interest accounts. If you open any of these accounts, interest may be paid at fixed intervals of 1 year or less during the term of the account. You generally must include this interest in your income when you actually receive it or are entitled to receive it without paying a substantial penalty. The same is true for accounts that mature in 1 year or less and pay interest in a single payment at maturity. If interest is deferred for more than 1 year, see Original Issue Discount (OID), later.

Interest subject to penalty for early with-drawal. If you withdraw funds from a deferred interest account before maturity, you may have to pay a penalty. You must report the total amount of interest paid or credited to your account during the year, without subtracting the penalty. See Penalty on early withdrawal of savings in chapter 1 of Publication 550, for more information on how to report the interest and deduct the penalty.

Money borrowed to invest in money market certificate. The interest you pay on money borrowed from a bank or savings institution to meet the minimum deposit required for a money market certificate from the institution and the interest you earn on the certificate are two separate items. You must report the total interest you earn on the certificate in your income. If you itemize deductions, you can deduct the interest you pay as investment interest, up to the amount of your net investment income. See Interest Expenses in chapter 3 of Publication 550.

Example. You deposited \$5,000 with a bank and borrowed \$5,000 from the bank to make up the \$10,000 minimum deposit required to buy a 6-month money market certificate. The certificate earned \$575 at maturity in 2004, but you received only \$265, which represented the \$575 you earned minus \$310 interest charged on your \$5,000 loan. The bank gives you a Form 1099-INT for 2004 showing the \$575 interest you earned. The bank also gives you a statement showing that you paid \$310 interest for 2004. You must include the \$575 in your income. If you itemize your deductions on Schedule A (Form 1040), you can deduct \$310, subject to the net investment income limit.

Gift for opening account. If you receive noncash gifts or services for making deposits or for opening an account in a savings institution, you may have to report the value as interest.

For deposits of less than \$5,000, gifts or services valued at more than \$10 must be re-

ported as interest. For deposits of \$5,000 or more, gifts or services valued at more than \$20 must be reported as interest. The value is determined by the cost to the financial institution.

Example. You open a savings account at your local bank and deposit \$800. The account earns \$20 interest. You also receive a \$15 calculator. If no other interest is credited to your account during the year, the Form 1099-INT you receive will show \$35 interest for the year. You must report \$35 interest income on your tax return.

Interest on insurance dividends. Interest on insurance dividends left on deposit with an insurance company that can be withdrawn annually is taxable to you in the year it is credited to your account. However, if you can withdraw it only on the anniversary date of the policy (or other specified date), the interest is taxable in the year that date occurs.

Prepaid insurance premiums. Any increase in the value of prepaid insurance premiums, advance premiums, or premium deposit funds is interest if it is applied to the payment of premiums due on insurance policies or made available for you to withdraw.

U.S. obligations. Interest on U.S. obligations, such as U.S. Treasury bills, notes, and bonds, issued by any agency or instrumentality of the United States is taxable for federal income tax purposes.

Interest on tax refunds. Interest you receive on tax refunds is taxable income.

Interest on condemnation award. If the condemning authority pays you interest to compensate you for a delay in payment of an award, the interest is taxable.

Installment sale payments. If a contract for the sale or exchange of property provides for deferred payments, it also usually provides for interest payable with the deferred payments. That interest is taxable when you receive it. If little or no interest is provided for in a deferred payment contract, part of each payment may be treated as interest. See *Unstated Interest and Original Issue Discount* in Publication 537, Installment Sales.

Interest on annuity contract. Accumulated interest on an annuity contract you sell before its maturity date is taxable.

Usurious interest. Usurious interest is interest charged at an illegal rate. This is taxable as interest unless state law automatically changes it to a payment on the principal.

Interest income on frozen deposits. Exclude from your gross income interest on frozen deposits. A deposit is frozen if, at the end of the year, you cannot withdraw any part of the deposit because:

- The financial institution is bankrupt or insolvent, or
- The state where the institution is located has placed limits on withdrawals because other financial institutions in the state are bankrupt or insolvent.

The amount of interest you must exclude is the interest that was credited on the frozen deposits minus the sum of:

- 1. The net amount you withdrew from these deposits during the year, and
- 2. The amount you could have withdrawn as of the end of the year (not reduced by any penalty for premature withdrawals of a time deposit).

If you receive a Form 1099-INT for interest income on deposits that were frozen at the end of 2004, see Frozen deposits under How To Report Interest Income in chapter 1 of Publication 550, for information about reporting this interest income exclusion on your tax return.

The interest you exclude is treated as credited to your account in the following year. You must include it in income when you can withdraw it.

Example. \$100 of interest was credited on your frozen deposit during the year. You withdrew \$80 but could not withdraw any more as of the end of the year. You must include \$80 in your income and exclude \$20 from your income for the year. You must include the \$20 in your income for the year you can withdraw it.

Bonds traded flat. If you buy a bond at a discount when interest has been defaulted or when the interest has accrued but has not been paid, the transaction is described as trading a bond flat. The defaulted or unpaid interest is not income and is not taxable as interest if paid later. When you receive a payment of that interest, it is a return of capital that reduces the remaining cost basis of your bond. Interest that accrues after the date of purchase, however, is taxable interest income for the year it is received or accrued. See Bonds Sold Between Interest Dates, later, for more information.

Below-market loans. In general, a below-market loan is a loan on which no interest is charged or on which interest is charged at a rate below the applicable federal rate. See Below-Market Loans in chapter 1 of Publication 550 for more information.

U.S. Savings Bonds

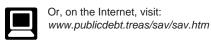
This section provides tax information on U.S. savings bonds. It explains how to report the interest income on these bonds and how to treat transfers of these bonds.



For other information on U.S. savings bonds, write to:

For series EE and I: Bureau of the Public Debt Accrual Services Division P.O. Box 1328 Parkersburg, WV 26106-1328

For series HH/H: Bureau of the Public Debt Current Income Services Division HH/H Assistance Branch P.O. Box 2186 Parkersburg, WV 26106-2186



Accrual method taxpayers. If you use an accrual method of accounting, you must report interest on U.S. savings bonds each year as it accrues. You cannot postpone reporting interest until you receive it or until the bonds mature. Accrual methods of accounting are explained in chapter 1 under Accounting Methods.

Cash method taxpayers. If you use the cash method of accounting, as most individual taxpayers do, you generally report the interest on U.S. savings bonds when you receive it. The cash method of accounting is explained in chapter 1 under Accounting Methods.

Series HH Bonds. These bonds were issued at face value. Interest is paid twice a year by direct deposit to your bank account. If you are a cash method taxpayer, you must report interest on these bonds as income in the year you re-

Series HH Bonds were first offered in 1980; they were last offered in August 2004. Before 1980, series H bonds were issued. Series H bonds are treated the same as series HH bonds. If you are a cash method taxpayer, you must report the interest when you receive it.

Series H bonds have a maturity period of 30 years. Series HH bonds mature in 20 years.

Series EE and series I bonds. Interest on these bonds is payable when you redeem the bonds. The difference between the purchase price and the redemption value is taxable inter-

Series EE bonds. Series EE bonds were first offered in July 1980. They have a maturity period of 30 years.

Before July 1980, series E bonds were issued. The original 10-year maturity period of series E bonds has been extended to 40 years for bonds issued before December 1965 and 30 years for bonds issued after November 1965. Series EE and series E bonds are issued at a discount. The face value is payable to you at maturity.

Series I bonds. Series I bonds were first offered in 1998. These are inflation-indexed bonds issued at their face amount with a maturity period of 30 years. The face value plus all accrued interest is payable to you at maturity.

Reporting options for cash method taxpayers. If you use the cash method of reporting income, you can report the interest on series EE, series E, and series I bonds in either of the following ways.

1. Method 1. Postpone reporting the interest until the earlier of the year you cash or dispose of the bonds or the year they mature. (However, see Savings bonds traded,

Note. Series E bonds issued in 1964 and 1974 matured in 2004. If you have used method 1, you generally must report the interest on these bonds on your 2004 re-

2. Method 2. Choose to report the increase in redemption value as interest each year. You must use the same method for all series EE, series E, and series I bonds you own. If you do not choose method 2 by reporting the increase in redemption value as interest each year, you must use method 1.



If you plan to cash your bonds in the same year that you will pay for higher education expenses, you may want to

use method 1 because you may be able to exclude the interest from your income. To learn how, see Education Savings Bond Program,

Change from method 1. If you want to change your method of reporting the interest from method 1 to method 2, you can do so without permission from the IRS. In the year of change you must report all interest accrued to date and not previously reported for all your

Once you choose to report the interest each year, you must continue to do so for all series EE, series E, and series I bonds you own and for any you get later, unless you request permission to change, as explained next.

Change from method 2. To change from method 2 to method 1, you must request permission from the IRS. Permission for the change is automatically granted if you send the IRS a statement that meets all the following requirements.

- 1. You have typed or printed at the top as follows: "Change in Method of Accounting Under Section 6.01 of the Appendix of Rev. Proc. 2002-9 (or later update)."
- 2. It includes your name and social security number under the label in (1).
- 3. It identifies the savings bonds for which you are requesting this change.
- 4. It includes your agreement to:
 - a. Report all interest on any bonds acquired during or after the year of change when the interest is realized upon disposition, redemption, or final maturity, whichever is earliest, and
 - b. Report all interest on the bonds acquired before the year of change when the interest is realized upon disposition, redemption, or final maturity, whichever is earliest, with the exception of the interest reported in prior tax years.
- 5. It includes your signature.

You must attach this statement to your tax return for the year of change, which you must file by the due date (including extensions).

You can have an automatic extension of 6 months from the due date of your return for the year of change (excluding extensions) to file the statement with an amended return. At the top of the statement, enter "Filed pursuant to section 301.9100-2." To get this extension, you must have filed your original return for the year of change by the due date (including extensions).



By the date you file the original statement with your return, you must also send a copy to the address below.

Table 8-1. Who Pays the Tax on U.S. Savings Bond Interest

IF	THEN the interest must be reported by
you buy a bond in your name and the name of another person as co-owners, using only your own funds	you.
you buy a bond in the name of another person, who is the sole owner of the bond	the person for whom you bought the bond.
you and another person buy a bond as co-owners, each contributing part of the purchase price	both you and the other co-owner, in proportion to the amount each paid for the bond.
you and your spouse, who live in a community property state, buy a bond that is community property	you and your spouse. if you file separate returns, both you and your spouse generally report one-half of the interest.

Internal Revenue Service Attention: CC:IT&A (Automatic Rulings Branch) P.O. Box 7604 Benjamin Franklin Station Washington, DC 20044

If you use a private delivery service, send the copy to the address below.

Internal Revenue Service Attention: CC:IT&A (Automatic Rulings Branch), 1111 Constitution Avenue, NW Room 4516 Washington, DC 20224

Instead of filing this statement, you can request permission to change from method 2 to method 1 by filing Form 3115. In that case, follow the form instructions for an automatic change. No user fee is required.

Co-owners. If a U.S. savings bond is issued in the names of co-owners, such as you and your child or you and your spouse, interest on the bond is generally taxable to the co-owner who bought the bond.

One co-owner's funds used. If you used your funds to buy the bond, you must pay the tax on the interest. This is true even if you let the other co-owner redeem the bond and keep all the proceeds. Under these circumstances, since the other co-owner will receive a Form 1099-INT at the time of redemption, the other co-owner must provide you with another Form 1099-INT showing the amount of interest from the bond that is taxable to you. The co-owner who redeemed the bond is a "nominee." See Nominee distributions under How To Report Interest Income in chapter 1 of Publication 550 for more information about how a person who is a nominee reports interest income belonging to another person.

Both co-owners' funds used. If you and the other co-owner each contribute part of the bond's purchase price, the interest is generally taxable to each of you, in proportion to the amount each of you paid.

Community property. If you and your spouse live in a community property state and hold bonds as community property, one-half of the interest is considered received by each of you. If you file separate returns, each of you generally must report one-half of the bond interest. For more information about community

property, see Publication 555, Community Property.

Table 8-1. These rules are also shown in Table 8-1.

Ownership transferred. If you bought series E, series EE, or series I bonds entirely with your own funds and had them reissued in your co-owner's name or beneficiary's name alone, you must include in your gross income for the year of reissue all interest that you earned on these bonds and have not previously reported. But, if the bonds were reissued in your name alone, you do not have to report the interest accrued at that time.

This same rule applies when bonds (other than bonds held as community property) are transferred between spouses incident to divorce.

Purchased jointly. If you and a co-owner each contributed funds to buy series E, series EE, or series I bonds jointly and later have the bonds reissued in the co-owner's name alone, you must include in your gross income for the year of reissue your share of all the interest earned on the bonds that you have not previously reported. The former co-owner does not have to include in gross income at the time of reissue his or her share of the interest earned that was not reported before the transfer. This interest, however, as well as all interest earned after the reissue, is income to the former co-owner.

This income-reporting rule also applies when the bonds are reissued in the name of your former co-owner and a new co-owner. But the new co-owner will report only his or her share of the interest earned after the transfer.

If bonds that you and a co-owner bought jointly are reissued to each of you separately in the same proportion as your contribution to the purchase price, neither you nor your co-owner has to report at that time the interest earned before the bonds were reissued.

Example 1. You and your spouse each spent an equal amount to buy a \$1,000 series EE savings bond. The bond was issued to you and your spouse as co-owners. You both postpone reporting interest on the bond. You later have the bond reissued as two \$500 bonds, one in your name and one in your spouse's name. At that time neither you nor your spouse has to report the interest earned to the date of reissue.

Example 2. You bought a \$1,000 series EE savings bond entirely with your own funds. The bond was issued to you and your spouse as co-owners. You both postpone reporting interest on the bond. You later have the bond reissued as two \$500 bonds, one in your name and one in your spouse's name. You must report half the interest earned to the date of reissue.

Transfer to a trust. If you own series E, series EE, or series I bonds and transfer them to a trust, giving up all rights of ownership, you must include in your income for that year the interest earned to the date of transfer if you have not already reported it. However, if you are considered the owner of the trust and if the increase in value both before and after the transfer continues to be taxable to you, you can continue to defer reporting the interest earned each year. You must include the total interest in your income in the year you cash or dispose of the bonds or the year the bonds finally mature, whichever is earlier.

The same rules apply to previously unreported interest on series EE or series E bonds if the transfer to a trust consisted of series HH or series H bonds you acquired in a trade for the series EE or series E bonds. See *Savings bonds traded*. later.

Decedents. The manner of reporting interest income on series E, series EE, or series I bonds, after the death of the owner, depends on the accounting and income-reporting method previously used by the decedent. This is explained in chapter 1 of Publication 550.

Savings bonds traded. If you postponed reporting the interest on your series EE or series E bonds, you did not recognize taxable income when you traded the bonds for series HH or series H bonds, unless you received cash in the trade. (You cannot trade series I bonds for series HH bonds. After August 31, 2004, you cannot trade any other series of bonds for series HH bonds.) Any cash you received is income up to the amount of the interest earned on the bonds traded. When your series HH or series H bonds mature, or if you dispose of them before maturity, you report as interest the difference between their redemption value and your cost. Your cost is the sum of the amount you paid for the traded series EE or series E bonds plus any amount you had to pay at the time of the trade.

Example. You own series EE bonds with accrued interest of \$523 and a redemption value of \$2,723 and have postponed reporting the interest. In 2004, you traded the bonds for \$2,500 in series HH bonds and \$223 in cash. You must report the \$223 as taxable income in 2004, the year of the trade.

Choice to report interest in year of trade. You can choose to treat all of the previously unreported accrued interest on the series EE or series E bonds traded for series HH bonds as income in the year of the trade. If you make this choice, it is treated as a change from method 1. See Change from method 1 under Series EE and series I bonds, earlier.

Form 1099-INT for U.S. savings bonds interest. When you cash a bond, the bank or other payer that redeems it must give you a Form 1099-INT if the interest part of the payment you receive is \$10 or more. Box 3 of your Form

1099-INT should show the interest as the difference between the amount you received and the amount paid for the bond. However, your Form 1099-INT may show more interest than you have to include on your income tax return. For example, this may happen if any of the following are true.

- You chose to report the increase in the redemption value of the bond each year.
 The interest shown on your Form 1099-INT will not be reduced by amounts previously included in income.
- You received the bond from a decedent.
 The interest shown on your Form
 1099-INT will not be reduced by any interest reported by the decedent before death, or on the decedent's final return, or by the estate on the estate's income tax return.
- Ownership of the bond was transferred.
 The interest shown on your Form
 1099-INT will not be reduced by interest that accrued before the transfer.
- You were named as a co-owner and the other co-owner contributed funds to buy the bond. The interest shown on your Form 1099-INT will not be reduced by the amount you received as nominee for the other co-owner. (See Co-owners, earlier in this chapter, for more information about the reporting requirements.)
- You received the bond in a taxable distribution from a retirement or profit-sharing plan. The interest shown on your Form 1099-INT will not be reduced by the interest portion of the amount taxable as a distribution from the plan and not taxable as interest. (This amount is generally shown on Form 1099-R, Distributions From Pensions, Annuities, Retirement or Profit-Sharing Plans, IRAs, Insurance Contracts, etc., for the year of distribution.)

For more information on including the correct amount of interest on your return, see *How To Report Interest Income*, later. Publication 550 includes examples showing how to report these amounts.



Interest on U.S. savings bonds is exempt from state and local taxes. The Form 1099-INT you receive will indi-

cate the amount that is for U.S. savings bond interest in box 3. Do not include this amount on your state or local income tax return.

Education Savings Bond Program

You may be able to exclude from income all or part of the interest you receive on the redemption of qualified U.S. savings bonds during the year if you pay qualified higher educational expenses during the same year. This exclusion is known as the Education Savings Bond Program.

You do not qualify for this exclusion if your filing status is married filing separately.

Form 8815. Use Form 8815 to figure your exclusion. Attach the form to your Form 1040 or Form 1040A.

Qualified U.S. savings bonds. A qualified U.S. savings bond is a series EE bond issued

after 1989 or a series I bond. The bond must be issued either in your name (sole owner) or in your and your spouse's names (co-owners). You must be at least 24 years old before the bond's issue date.



The issue date of a bond may be earlier than the date the bond is purchased because the issue date assigned to a

bond is the first day of the month in which it is purchased.

Beneficiary. You can designate any individual (including a child) as a beneficiary of the bond.

Verification by IRS. If you claim the exclusion, the IRS will check it by using bond redemption information from the Department of the Treasury.

Qualified expenses. Qualified higher educational expenses are tuition and fees required for you, your spouse, or your dependent (for whom you can claim an exemption) to attend an eligible educational institution.

Qualified expenses include any contribution you make to a qualified tuition program or to a Coverdell education savings account.

Qualified expenses do not include expenses for room and board or for courses involving sports, games, or hobbies that are not part of a degree or certificate granting program.

Eligible educational institutions. These institutions include most public, private, and nonprofit universities, colleges and vocational schools that are accredited and are eligible to participate in student aid programs run by the Department of Education.

Reduction for certain benefits. You must reduce your qualified higher educational expenses by certain tax-free benefits the student may have received. These benefits include:

- Scholarships that are exempt from tax (see chapter 13 for information on tax-free scholarships), and
- Any other nontaxable payments (other than gifts, bequests, or inheritances) received for educational expenses, such as:
 - a. Veterans' educational assistance benefits.
 - Benefits under a qualified tuition program, or
 - c. Certain employer-provided educational assistance benefits.

Effect of other education benefits. Do not include in your qualified expenses any expenses that were:

- Covered by nontaxable educational benefits paid directly to, or by, the educational institution,
- Used to figure an education credit on Form 8863,
- Used to figure the nontaxable amount of a distribution from a Coverdell ESA, or
- Used to figure the nontaxable amount of a distribution from a qualified tuition program.

Amount excludable. If the total proceeds (interest and principal) from the qualified U.S. savings bonds you redeem during the year are not more than your adjusted qualified higher educational expenses for the year, you may be able to exclude all of the interest. If the proceeds are more than the expenses, you may be able to exclude only part of the interest.

To determine the excludable amount, multiply the interest part of the proceeds by a fraction. The numerator (top part) of the fraction is the qualified higher educational expenses you paid during the year. The denominator (bottom part) of the fraction is the total proceeds you received during the year.

Example. In February 2004, Mark and Joan, a married couple, cashed a qualified series EE U.S. savings bond they bought in April 1996. They received proceeds of \$6,892, representing principal of \$5,000 and interest of \$1,892. In 2004, they paid \$4,000 of their daughter's college tuition. They are not claiming an education credit for that amount, and their daughter does not have any tax-free educational assistance. They can exclude \$1,098 (\$1,892 × (\$4,000 ÷ \$6,892)) of interest in 2004. They must pay tax on the remaining \$794 (\$1,892 – \$1,098) interest.

Modified adjusted gross income limit. The interest exclusion is limited if your modified adjusted gross income (modified AGI) is:

- \$59,850 to \$74,850 for taxpayers filing single or head of household, and
- \$89,750 to \$119,750 for married taxpayers filing jointly or for a qualifying widow(er) with dependent child.

You do not qualify for the interest exclusion if your modified AGI is equal to or more than the upper limit for your filing status.

Modified AGI, for purposes of this exclusion, is adjusted gross income (line 21 of Form 1040A or line 36 of Form 1040) figured before the interest exclusion, and modified by adding back any:

- 1. Foreign earned income exclusion,
- 2. Foreign housing exclusion and deduction,
- Exclusion of income for bona fide residents of American Samoa,
- 4. Exclusion for income from Puerto Rico,
- Exclusion for adoption benefits received under an employer's adoption assistance program,
- 6. Deduction for tuition and fees, and
- 7. Deduction for student loan interest.

Use the worksheet in the instructions for line 9, Form 8815, to figure your modified AGI. If you claim any of the exclusion or deduction items listed above (except items 6 and 7), add the amount of the exclusion or deduction (except any deduction for tuition and fees or student loan interest) to the amount on line 5 of the worksheet, and enter the total on Form 8815, line 9, as your modified AGI.

If you have investment interest expense incurred to earn royalties and other investment income, see *Education Savings Bond Program* in chapter 1 of Publication 550.



Recordkeeping. If you claim the interest exclusion, you must keep a written record of the qualified U.S. savings

bonds you redeem. Your record must include the serial number, issue date, face value, and total redemption proceeds (principal and interest) of each bond. You can use Form 8818, Optional Form To Record Redemption of Series EE and I U.S. Savings Bonds Issued After 1989, to record this information. You should also keep bills, receipts, canceled checks, or other documentation that shows you paid qualified higher educational expenses during the year.

U.S. Treasury Bills, Notes, and Bonds

Treasury bills, notes, and bonds are direct debts (obligations) of the U.S. Government.

Taxation of interest. Interest income from Treasury bills, notes, and bonds is subject to federal income tax, but is exempt from all state and local income taxes. You should receive Form 1099-INT showing the amount of interest (in box 3) that was paid to you for the year.

Payments of principal and interest generally will be credited to your designated checking or savings account by direct deposit through the TREASURY DIRECT system.

Treasury bills. These bills generally have a 4-week, 13-week, or 26-week maturity period. They are issued at a discount in the amount of \$1,000 and multiples of \$1,000. The difference between the discounted price you pay for the bills and the face value you receive at maturity is interest income. Generally, you report this interest income when the bill is paid at maturity.

Treasury notes and bonds. Treasury notes have maturity periods of more than 1 year, ranging up to 10 years. Maturity periods for Treasury bonds are longer than 10 years. Both notes and bonds generally pay interest every 6 months. Generally, you report this interest for the year paid. For more information, see *U.S. Treasury Bills, Notes, and Bonds* in chapter 1 of Publication 550.



For other information on Treasury notes or bonds, write to:

Treasury Direct Attn: Customer Information P.O. Box 9150 Minneapolis, MN 55480-9150



Or, on the Internet, visit: www. publicdebt.treas.gov

For information on series EE, series I, and series HH savings bonds, see *U.S. Savings Bonds*, later.

Treasury inflation-indexed securities. These securities pay interest twice a year at a fixed rate, based on a principal amount that is adjusted to take into account inflation and deflation. For the tax treatment of these securities, see Inflation-Indexed Debt Instruments under Original Issue discount (OID), in Publication 550.

Bonds Sold Between Interest Dates

If you sell a bond between interest payment dates, part of the sales price represents interest accrued to the date of sale. You must report that part of the sales price as interest income for the year of sale.

If you buy a bond between interest payment dates, part of the purchase price represents interest accrued before the date of purchase. When that interest is paid to you, treat it as a return of your capital investment, rather than interest income, by reducing your basis in the bond. See *Accrued interest on bonds* under *How To Report Interest Income* in chapter 1 of Publication 550 for information on reporting the payment.

Insurance

Life insurance proceeds paid to you as beneficiary of the insured person are usually not taxable. But if you receive the proceeds in installments, you must usually report a part of each installment payment as interest income.

For more information about insurance proceeds received in installments, see Publication 525, Taxable and Nontaxable Income.

Annuity. If you buy an annuity with life insurance proceeds, the annuity payments you receive are taxed as pension and annuity income from a nonqualified plan, not as interest income. See chapter 11 for information on pension and annuity income from nonqualified plans.

Original Issue Discount (OID)

Original issue discount (OID) is a form of interest. You generally include OID in your income as it accrues over the term of the debt instrument, whether or not you receive any payments from the issuer.

A debt instrument generally has OID when the instrument is issued for a price that is less than its stated redemption price at maturity. OID is the difference between the stated redemption price at maturity and the issue price.

All instruments that pay no interest before maturity are presumed to be issued at a discount. Zero coupon bonds are one example of these instruments.

The OID accrual rules generally do not apply to short-term obligations (those with a fixed maturity date of 1 year or less from date of issue). See *Discount on Short-Term Obligations* in chapter 1 of Publication 550.

De minimis OID. You can treat the discount as zero if it is less than one-fourth of 1% (.0025) of the stated redemption price at maturity multiplied by the number of full years from the date of original issue to maturity. This small discount is known as "de minimis" OID.

Example 1. You bought a 10-year bond with a stated redemption price at maturity of \$1,000, issued at \$980 with OID of \$20. One-fourth of 1% of \$1,000 (stated redemption price) times 10 (the number of full years from the date of original issue to maturity) equals \$25. Because the \$20 discount is less than \$25, the OID is treated as

zero. (If you hold the bond at maturity, you will recognize \$20 (\$1,000 – \$980) of capital gain.)

Example 2. The facts are the same as in Example 1, except that the bond was issued at \$950. The OID is \$50. Because the \$50 discount is more than the \$25 figured in Example 1, you must include the OID in income as it accrues over the term of the bond.

Debt instrument bought after original issue. If you buy a debt instrument with de minimis OID at a premium, the discount is not includible in income. If you buy a debt instrument with de minimis OID at a discount, the discount is reported under the market discount rules. See Market Discount Bonds in chapter 1 of Publication 550.

Exceptions to reporting OID. The OID rules discussed in this chapter do not apply to the following debt instruments.

- Tax-exempt obligations. (However, see Stripped tax-exempt obligations under Stripped Bonds and Coupons in chapter 1 of Publication 550).
- 2. U.S. savings bonds.
- Short-term debt instruments (those with a fixed maturity date of not more than 1 year from the date of issue).
- 4. Obligations issued by an individual before March 2, 1984.
- 5. Loans between individuals, if all the following are true.
 - a. The lender is not in the business of lending money.
 - The amount of the loan, plus the amount of any outstanding prior loans between the same individuals, is \$10,000 or less.
 - c. Avoiding any federal tax is not one of the principal purposes of the loan.

Form 1099-OID. The issuer of the debt instrument (or your broker, if you held the instrument through a broker) should give you Form 1099-OID, Original Issue Discount, or a similar statement, if the total OID for the calendar year is \$10 or more. Form 1099-OID will show, in box 1, the amount of OID for the part of the year that you held the bond. It also will show, in box 2, the stated interest that you must include in your income. A copy of Form 1099-OID will be sent to the IRS. Do not file your copy with your return. Keep it for your records.

In most cases, you must report the entire amount in boxes 1 and 2 of Form 1099-OID as interest income. But see *Refiguring OID* shown on Form 1099-OID, later in this discussion, for more information.

Nominee. If someone else is the holder of record (the registered owner) of an OID instrument that belongs to you and receives a Form 1099-OID on your behalf, that person must give you a Form 1099-OID.

Refiguring OID shown on Form 1099-OID. You must refigure the OID shown in box 1 of Form 1099-OID if either of the following apply.

- You bought the debt instrument after its original issue and paid a premium or an acquisition premium.
- The debt instrument is a stripped bond or a stripped coupon (including certain zero coupon instruments).

For information about figuring the correct amount of OID to include in your income, see *Figuring OID on Long-Term Debt Instruments* in Publication 1212.

Form 1099-OID not received. If you had OID for the year but did not receive a Form 1099-OID, see Publication 1212, which lists total OID on certain debt instruments and has information that will help you figure OID. If your debt instrument is not listed in Publication 1212, consult the issuer for further information about the accrued OID for the year.

Refiguring periodic interest shown on Form 1099-OID. If you disposed of a debt instrument or acquired it from another holder during the year, see *Bonds Sold Between Interest Dates*, earlier, for information about the treatment of periodic interest that may be shown in box 2 of Form 1099-OID for that instrument.

Certificates of deposit (CDs). If you buy a CD with a maturity of more than 1 year, you must include in income each year a part of the total interest due and report it in the same manner as other OID.

This also applies to similar deposit arrangements with banks, building and loan associations, etc., including:

- · Time deposits,
- Bonus plans,
- · Savings certificates,
- Deferred income certificates,
- · Bonus savings certificates, and
- · Growth savings certificates.

Bearer CDs. CDs issued after 1982 generally must be in registered form. Bearer CDs are CDs that are not in registered form. They are not issued in the depositor's name and are transferable from one individual to another.

Banks must provide the IRS and the person redeeming a bearer CD with a Form 1099-INT.

More information. See chapter 1 of Publication 550 for more information about OID and related topics, such as market discount bonds.

State or Local Government Obligations

Interest on a bond used to finance government operations generally is not taxable if the bond is issued by a state, the District of Columbia, a possession of the United States, or any of their political subdivisions.

Bonds issued after 1982 by an Indian tribal government are treated as issued by a state. Interest on these bonds is generally tax exempt if the bonds are part of an issue of which substantially all of the proceeds are to be used in the exercise of any essential government function.

Interest on arbitrage bonds issued by state or local governments after October 9, 1969, is taxable

Interest on a private activity bond that is not a qualified bond is taxable. For more information on whether such interest is taxable or tax exempt, see *State or Local Government Obligations* in chapter 1 of Publication 550.

Information reporting requirement. If you must file a tax return, you are required to show any tax-exempt interest you received on your return. This is an information-reporting requirement only. It does not change tax-exempt interest to taxable interest.

When To Report Interest Income

When to report your interest income depends on whether you use the cash method or an accrual method to report income.

Cash method. Most individual taxpayers use the cash method. If you use this method, you generally report your interest income in the year in which you actually or constructively receive it. However, there are special rules for reporting the discount on certain debt instruments. See *U.S. Savings Bonds* and *Original Issue Discount*, earlier.

Example. On September 1, 2002, you loaned another individual \$2,000 at 12%, compounded annually. You are not in the business of lending money. The note stated that principal and interest would be due on August 31, 2004. In 2004, you received \$2,508.80 (\$2,000 principal and \$508.80 interest). If you use the cash method, you must include in income on your 2004 return the \$508.80 interest you received in that year.

Constructive receipt. You constructively receive income when it is credited to your account or made available to you. You do not need to have physical possession of it. For example, you are considered to receive interest, dividends, or other earnings on any deposit or account in a bank, savings and loan, or similar financial institution, or interest on life insurance policy dividends left to accumulate, when they are credited to your account and subject to your withdrawal. This is true even if they are not yet entered in your passbook.

You constructively receive income on the deposit or account even if you must:

- Make withdrawals in multiples of even amounts,
- Give a notice to withdraw before making the withdrawal,
- Withdraw all or part of the account to withdraw the earnings, or
- Pay a penalty on early withdrawals, unless the interest you are to receive on an early withdrawal or redemption is substantially less than the interest payable at maturity.

Accrual method. If you use an accrual method, you report your interest income when

you earn it, whether or not you have received it. Interest is earned over the term of the debt instrument.

Example. If, in the previous example, you use an accrual method, you must include the interest in your income as you earn it. You would report the interest as follows: 2002, \$80; 2003, \$249.60; and 2004, \$179.20.

Coupon bonds. Interest on coupon bonds is taxable in the year the coupon becomes due and payable. It does not matter when you mail the coupon for payment.

How To Report Interest Income

Generally, you report all of your taxable interest income on Form 1040, line 8a; Form 1040A, line 8a; or Form 1040EZ, line 2.

You cannot use Form 1040EZ if your interest income is more than \$1,500. Instead, you must use Form 1040A or Form 1040.

Form 1040A. You must complete Schedule 1 (Form 1040A), Part I, if you file Form 1040A and any of the following are true.

- Your taxable interest income is more than \$1,500.
- You are claiming the interest exclusion under the Education Savings Bond Program (discussed earlier).
- You received interest from a seller-financed mortgage, and the buyer used the property as a home.
- You received a Form 1099-INT for tax-exempt interest.
- You received a Form 1099-INT for U.S. savings bond interest that includes amounts you reported before 2004.
- You received, as a nominee, interest that actually belongs to someone else.
- You received a Form 1099-INT for interest on frozen deposits.

List each payer's name and the amount of interest income received from each payer on line 1. If you received a Form 1099-INT or Form 1099-OID from a brokerage firm, list the brokerage firm as the payer.

You cannot use Form 1040A if you must use Form 1040, as described next.

Form 1040. You must use Form 1040 instead of Form 1040A or Form 1040EZ if:

- You forfeited interest income because of the early withdrawal of a time deposit,
- You received or paid accrued interest on securities transferred between interest payment dates,
- You had a financial account in a foreign country, unless the combined value of all foreign accounts was \$10,000 or less during all of 2004 or the accounts were with certain U.S. military banking facilities,

- You acquired taxable bonds after 1987 and choose to reduce interest income from the bonds by any amortizable bond premium (see Bond Premium Amortization in chapter 3 of Publication 550), or
- You are reporting OID in an amount more or less than the amount shown on Form 1099-OID.
- You received tax-exempt interest from private activity bonds issued after August 7, 1986

Schedule B. You must complete Schedule B (Form 1040), Part I, if you file Form 1040 and any of the following apply.

- Your taxable interest income is more than \$1,500.
- You are claiming the interest exclusion under the Education Savings Bond Program (discussed earlier).
- You had a foreign account.
- You received interest from a seller-financed mortgage, and the buyer used the property as a home.
- You received a Form 1099-INT for tax-exempt interest.
- You received a Form 1099-INT for U.S. savings bond interest that includes amounts you reported before 2004.
- You received, as a nominee, interest that actually belongs to someone else.
- You received a Form 1099-INT for interest on frozen deposits.

- You received a Form 1099-INT for interest on a bond that you bought between interest payment dates.
- Statement (4) or (5) in the preceding list is true

On Part I, line 1, list each payer's name and the amount received from each. If you received a Form 1099-INT or Form 1099-OID from a brokerage firm, list the brokerage firm as the payer.

Form 1099-INT. Your taxable interest income, except for interest from U.S. savings bonds and Treasury obligations, is shown in box 1 of Form 1099-INT. Add this amount to any other taxable interest income you received. You must report all of your taxable interest income even if you do not receive a Form 1099-INT.

If you forfeited interest income because of the early withdrawal of a time deposit, the deductible amount will be shown on Form 1099-INT in box 2. See *Penalty on early withdrawal of savings* in chapter 1 of Publication 550.

Box 3 of Form 1099-INT shows the amount of interest income you received from U.S. savings bonds, Treasury bills, Treasury notes, and Treasury bonds. Add the amount shown in box 3 to any other taxable interest income you received, unless part of the amount in box 3 was previously included in interest income. If part of the amount shown in box 3 was previously included in your interest income, see *U.S. savings bond interest previously reported*, later.

Box 4 of Form 1099-INT (federal income tax withheld) will contain an amount if you were

subject to backup withholding. Report the amount from box 4 on Form 1040EZ, line 7, on Form 1040A, line 39, or on Form 1040, line 63 (federal income tax withheld).

Box 5 of Form 1099-INT shows investment expenses you may be able to deduct as an itemized deduction. See chapter 3 of Publication 550 for more information about investment expenses.

U.S. savings bond interest previously reported. If you received a Form 1099-INT for U.S. savings bond interest, the form may show interest you do not have to report. See Form 1099-INT for U.S. savings bonds interest, earlier, under U.S. Savings Bonds.

On Schedule B (Form 1040), Part I, line 1, or on Schedule 1 (Form 1040A), Part I, line 1, report all the interest shown on your Form 1099-INT. Then follow these steps.

- 1. Several lines above line 2, enter a subtotal of all interest listed on line 1.
- Below the subtotal enter "U.S. Savings Bond Interest Previously Reported" and enter amounts previously reported or interest accrued before you received the bond.
- 3. Subtract these amounts from the subtotal and enter the result on line 2.

More information. For more information about how to report interest income, see chapter 1 of Publication 550 or the instructions for the form you must file.

9.

Dividends and Other Corporate Distributions

Reminder

Foreign income. If you are a U.S. citizen with dividend income from sources outside the United States (foreign income), you must report that income on your tax return unless it is exempt by U.S. law. This is true whether you reside inside or outside the United States and whether or not you receive a Form 1099 from the foreign payer.

Introduction

This chapter discusses the tax treatment of:

- · Ordinary dividends,
- · Capital gain distributions,
- · Nondividend distributions, and
- Other distributions you may receive from a corporation or a mutual fund.

This chapter also explains how to report dividend income on your tax return.

Dividends are distributions of money, stock, or other property paid to you by a corporation. You also may receive dividends through a partnership, an estate, a trust, or an association that is taxed as a corporation. However, some amounts you receive that are called dividends are actually interest income. (See *Dividends that are actually interest under Taxable Interest* in chapter 8.)

Most distributions are paid in cash (or check). However, distributions can consist of more stock, stock rights, other property, or services.

Useful Items

You may want to see:

Publication

- □ 514 Foreign Tax Credit for Individuals
- □ 550 Investment Income and Expenses
- ☐ **564** Mutual Fund Distributions

Form (and Instructions)

- □ Schedule B (Form 1040) Interest and Ordinary Dividends
- □ Schedule 1 (Form 1040A) Interest and Ordinary Dividends for Form 1040A Filers

General Information

This section discusses general rules for dividend income.

Tax on investment income of a child under age 14. Part of a child's 2004 investment income may be taxed at the parent's tax rate. This may happen if all of the following are true.

- The child was under age 14 at the end of 2004. A child born on January 1, 1991, is considered to be age 14 at the end of 2004.
- The child had more than \$1,600 of investment income (such as taxable interest and dividends) and has to file a tax return.
- 3. At least one of the child's parents was alive at the end of 2004.

If all of these statements are true, Form 8615, Tax for Children Under Age 14 With Investment Income of More Than \$1,600, must be completed and attached to the child's tax return. If any of these statements is not true, Form 8615 is not required and the child's income is taxed at his or her own tax rate.

However, the parent can choose to include the child's interest and dividends on the parent's return if certain requirements are met. Use Form 8814, Parents' Election To Report Child's Interest and Dividends, for this purpose.

For more information about the tax on investment income of children and the parents' election, see chapter 33.

Beneficiary of an estate or trust. Dividends and other distributions you receive as a beneficiary of an estate or trust are generally taxable income. You should receive a Schedule K-1 (Form 1041), Beneficiary's Share of Income, Deductions, Credits, etc., from the fiduciary. Your copy of Schedule K-1 and its instructions will tell you where to report the income on your Form 1040.

Social security number (SSN). You must give your name and SSN (or individual taxpayer identification number (ITIN)) to any person required by federal tax law to make a return, statement, or other document that relates to you. This includes payers of dividends. If you do not give your SSN or ITIN to the payer of dividends, you may have to pay a penalty.

For more information on SSNs and ITINs, see *Social security number (SSN)* in chapter 8.

Backup withholding. Your dividend income is generally not subject to regular withholding. However, it may be subject to backup withholding to ensure that income tax is collected on the income. Under backup withholding, the payer of dividends must withhold, as income tax, a percentage of the amount you are paid. For 2005, this percentage is 28%.

Backup withholding may also be required if the Internal Revenue Service (IRS) has determined that you underreported your interest or dividend income. For more information, see Backup Withholding in chapter 5.

Stock certificate in two or more names. If two or more persons hold stock as joint tenants, tenants by the entirety, or tenants in common, each person may receive a share of any dividends from the stock. Each person's share is determined by local law.

Form 1099-DIV. Most corporations use Form 1099-DIV, Dividends and Distributions, to show you the distributions you received from them during the year. Keep this form with your records. You do not have to attach it to your tax return.

Dividends not reported on Form 1099-DIV. Even if you do not receive Form 1099-DIV, you must still report all of your taxable dividend income. For example, you may receive distributive shares of dividends from partnerships or subchapter S corporations. These dividends are reported to you on Schedule K-1 (Form 1065) and Schedule K-1 (Form 1120S).

Reporting tax withheld. If tax is withheld from your dividend income, the payer must give you a Form 1099-DIV that indicates the amount withheld

Nominees. If someone receives distributions as a nominee for you, that person will give you a Form 1099-DIV, which will show distributions received on your behalf.

Form 1099-MISC. Certain substitute payments in lieu of dividends or tax-exempt interest that are received by a broker on your behalf must be reported to you on Form 1099-MISC, Miscellaneous Income, or a similar statement. See *Reporting Substitute Payments* under *Short Sales* in chapter 4 of Publication 550 for more information about reporting these payments.

Incorrect amount shown on a Form 1099. If you receive a Form 1099 that shows an incorrect amount (or other incorrect information), you should ask the issuer for a corrected form. The new Form 1099 you receive will be marked "Corrected."

Dividends on stock sold. If stock is sold, exchanged, or otherwise disposed of after a dividend is declared, but before it is paid, the owner of record (usually the payee shown on the dividend check) must include the dividend in income.

Dividends received in January. If a regulated investment company (mutual fund) or real estate investment trust (REIT) declares a dividend (including any exempt-interest dividend or capital gain distribution) in October, November, or December payable to shareholders of record on a date in one of those months but actually pays the dividend during January of the next calendar year, you are considered to have received the dividend on December 31. You report the dividend in the year it was declared.

Ordinary Dividends

Ordinary (taxable) dividends are the most common type of distribution from a corporation. They are paid out of the earnings and profits of a corporation and are ordinary income to you. This means they are not capital gains. You can assume that any dividend you receive on common or preferred stock is an ordinary dividend unless the paying corporation tells you otherwise. Ordinary dividends will be shown in box 1a of the Form 1099-DIV you receive.

Qualified Dividends

Qualified dividends are the ordinary dividends that are subject to the same 5% or 15% maximum tax rate that applies to net capital gain. They should be shown in box 1b of Form 1099-DIV you receive.

Qualified dividends are subject to the 15% rate if the regular tax rate that would apply is 25% or higher. If the regular tax rate that would apply is lower than 25%, qualified dividends are subject to the 5% rate.

To qualify for the 5% or 15% maximum rate, all of the following requirements must be met.

- The dividends must have been paid by a U.S. corporation or a qualified foreign corporation. (See Qualified foreign corporation later.)
- 2. The dividends are not of the type listed later under *Dividends that are not qualified dividends*
- 3. You meet the holding period (discussed next).

Holding period. You must have held the stock for more than 60 days during the 121-day period that begins 60 days before the ex-dividend date. The ex-dividend date is the first date following the declaration of a dividend on which the buyer of a stock will not receive the next dividend payment. Instead, the seller will get the dividend.

When counting the number of days you held the stock, include the day you disposed the stock, but not the day you acquired it. See the examples later.

Exception for preferred stock. In the case of preferred stock, you must have held the stock more than 90 days during the 181-day period that begins 90 days before the ex-dividend date if the dividends are attributable to periods totaling more than 366 days. If the preferred dividends are attributable to periods totaling less than 367 days, the holding period in the previous paragraph applies.

Example 1. You bought 5,000 shares of XYZ Corp. common stock on July 1, 2004. XYZ Corp. paid a cash dividend of 10 cents per share. The ex-dividend date was July 9, 2004. Your Form 1099-DIV from XYZ Corp. shows \$500 in box 1a (ordinary dividends) and in box 1b (qualified dividends). However, you sold the 5,000 shares on August 4, 2004. You held your shares of XYZ Corp. for only 34 days of the 121-day period (from July 2, 2004, through August 4, 2004). The 121-day period began on May 10, 2004 (60 days before the ex-dividend date), and ended on September 7, 2004. You have no qualified dividends from XYZ Corp. because you did not hold the XYZ stock for more than 60 days.

Example 2. Assume the same facts as in Example 1 except that you bought the stock on July 8, 2004 (the day before the ex-dividend date), and you sold the stock on September 9, 2004. You held the stock for 63 days (from July 9, 2004, through September 9, 2004). The \$500 of qualified dividends shown in box 1b of your Form 1099-DIV are all qualified dividends because you held the stock for 61 days of the

121-day period (from July 9, 2004, through September 7, 2004).

Example 3. You bought 10,000 shares of ABC Mutual Fund common stock on July 1, 2004. ABC Mutual Fund paid a cash dividend of 10 cents a share. The ex-dividend date was July 9, 2004. The ABC Mutual Fund advises you that the portion of the dividend eligible to be treated as qualified dividends equals 2 cents per share. Your Form 1099-DIV from ABC Mutual Fund shows total ordinary dividends of \$1,000 and qualified dividends of \$200. However, you sold the 10,000 shares on August 4, 2004. You have no qualified dividends from ABC Mutual Fund because you did not hold the ABC Mutual Fund stock for more than 60 days.

Holding period reduced where risk of loss is diminished. When determining whether you met the minimum holding period discussed earlier, you cannot count any day during which you meet any of the following conditions.

- You had an option to sell, were under a contractual obligation to sell, or had made (and not closed) a short sale of substantially identical stock or securities.
- You were grantor (writer) of an option to buy substantially identical stock or securities
- Your risk of loss is diminished by holding one or more other positions in substantially similar or related property.

For information about how to apply condition (3), see Regulations section 1.246-5.

Qualified foreign corporation. A foreign corporation is a qualified foreign corporation if it meets any of the following conditions.

- The corporation is incorporated in a U.S. possession.
- 2. The corporation is eligible for the benefits of a comprehensive income tax treaty with the United States that the Treasury Department determines is satisfactory for this purpose and that includes an exchange of information program. For a list of those treaties, see *Table 9-1*.
- The corporation does not meet (1) or (2) above, but the stock for which the dividend is paid is readily tradable on an established securities market in the United States. See Readily tradable stock, later.

Exception. A corporation is not a qualified foreign corporation if it is a foreign personal holding company, foreign investment company, or a passive foreign investment company during its tax year in which the dividends are paid or during its previous tax year.

Readily tradable stock. Any stock (such as common, ordinary stock, or preferred stock) or an American depositary receipt in respect of that stock, is considered to satisfy requirement (3) if it is listed on one of the following securities markets: the New York Stock Exchange, the NASDAQ Stock Market, the American Stock Exchange, the Boston Stock Exchange, the Cincinnati Stock Exchange, the Chicago Stock Exchange, the Philadelphia Stock Exchange, or the Pacific Exchange.

Dividends that are not qualified dividends. The following dividends are not qualified dividends. They are not qualified dividends even if they are shown in box 1b of Form 1099-DIV.

- · Capital gain distributions.
- Dividends paid on deposits with mutual savings banks, cooperative banks, credit unions, U.S. building and loan associations, U.S. savings and loan associations, federal savings and loan associations, and similar financial institutions. (Report these amounts as interest income.)
- Dividends from a corporation that is a tax-exempt organization or farmer's cooperative during the corporation's tax year in which the dividends were paid or during the corporation's previous tax year.
- Dividends paid by a corporation on employer securities which are held on the date of record by an employee stock ownership plan (ESOP) maintained by that corporation.
- Dividends on any share of stock to the extent that you are obligated (whether under a short sale or otherwise) to make related payments for positions in substantially similar or related property.
- Payments in lieu of dividends, but only if you know or have reason to know that the payments are not qualified dividends.
- Payments shown in Form 1099-DIV, box 1b, from a foreign corporation to the extent you know or have reason to know the payments are not qualified dividends.

Table 9-1. Income Tax Treaties

Income tax treaties that the United States has with the following countries satisfy requirement (2) under *Qualified foreign corporation*.

Australia	Ireland	Romania
Austria	Israel	Russian
Belgium	Italy	Federation
Canada	Jamaica	Slovak
China	Japan	Republic
Cyprus	Kazakhstan	Slovenia
Czech	Korea	South Africa
Republic	Latvia	Spain
Denmark	Lithuania	Sweden
Egypt	Luxembourg	Switzerland
Estonia	Mexico	Thailand
Finland	Morocco	Trinidad and
France	Netherlands	Tobago
Germany	New Zealand	Tunisia
Greece	Norway	Turkey
Hungary	Pakistan	Ukraine
Iceland	Philippines	United
India	Poland	Kingdom
Indonesia	Portugal	Venezuela

Dividends Used to Buy More Stock

The corporation in which you own stock may have a *dividend reinvestment plan*. This plan

lets you choose to use your dividends to buy (through an agent) more shares of stock in the corporation instead of receiving the dividends in cash. If you are a member of this type of plan and you use your dividends to buy more stock at a price equal to its fair market value, you still must report the dividends as income.

If you are a member of a dividend reinvestment plan that lets you buy more stock at a price less than its fair market value, you must report as dividend income the fair market value of the additional stock on the dividend payment date.

You also must report as dividend income any service charge subtracted from your cash dividends before the dividends are used to buy the additional stock. But you may be able to deduct the service charge. See chapter 30 for more information about deducting expenses of producing income.

In some dividend reinvestment plans, you can invest more cash to buy shares of stock at a price less than fair market value. If you choose to do this, you must report as dividend income the difference between the cash you invest and the fair market value of the stock you buy. When figuring this amount, use the fair market value of the stock on the dividend payment date.

Money Market Funds

Report amounts you receive from money market funds as dividend income. Money market funds are a type of mutual fund and should not be confused with bank money market accounts that pay interest.

Capital Gain Distributions

Capital gain distributions (also called capital gain dividends) are paid to you or credited to your account by regulated investment companies (commonly called mutual funds) and real estate investment trusts (REITs). They will be shown in box 2a of the Form 1099-DIV you receive from the mutual fund or REIT.

Report capital gain distributions as long-term capital gains regardless of how long you owned your shares in the mutual fund or REIT.

Undistributed capital gains of mutual funds and REITs. Some mutual funds and REITs keep their long-term capital gains and pay tax on them. You must treat your share of these gains as distributions, even though you did not actually receive them. However, they are not included on Form 1099-DIV. Instead, they are reported to you on Form 2439, Notice to Shareholder of Undistributed Long-Term Capital Gains.

Report undistributed capital gains shown in box 1a of Form 2439 as long-term capital gains on Schedule D (Form 1040), column (f), line 11. The tax paid on these gains by the mutual fund or REIT is shown in box 2 of Form 2439. You take credit for this tax by including it on Form 1040, line 69, and checking box a on that line. Attach Copy B of Form 2439 to your return, and keep Copy C for your records.

Basis adjustment. Increase your basis in your mutual fund, or your interest in a REIT, by the difference between the gain you report and the credit you claim for the tax paid.

Additional information. For more information on the treatment of distributions from mutual funds, see Publication 564.

Nondividend Distributions

A nondividend distribution is a distribution that is not paid out of the earnings and profits of a corporation. You should receive a Form 1099-DIV or other statement from the corporation showing the nondividend distribution. On Form 1099-DIV, a nondividend distribution will be shown in box 3. If you do not receive such a statement, you report the distribution as an ordinary dividend.

Basis adjustment. A nondividend distribution reduces the basis of your stock. It is not taxed until your basis in the stock is fully recovered. This nontaxable portion is also called a return of capital. It is a return of your investment in the stock of the company. If you buy stock in a corporation in different lots at different times, and you cannot definitely identify the shares subject to the nondividend distribution, reduce the basis of your earliest purchases first.

When the basis of your stock has been reduced to zero, report any additional nondividend distribution that you receive as a capital gain. Whether you report it as a long-term or short-term capital gain depends on how long you have held the stock. See *Holding Period* in chapter 15.

Example. You bought stock in 1992 for \$100. In 1995, you received a nondividend distribution of \$80. You did not include this amount in your income, but you reduced the basis of your stock to \$20. You received a nondividend distribution of \$30 in 2004. The first \$20 of this amount reduced your basis to zero. You report the other \$10 as a long-term capital gain for 2004. You must report as a long-term capital gain any nondividend distribution you receive on this stock in later years.

Liquidating Distributions

Liquidating distributions, sometimes called liquidating dividends, are distributions you receive during a partial or complete liquidation of a corporation. These distributions are, at least in part, one form of a return of capital. They may be paid in one or more installments. You will receive a Form 1099-DIV from the corporation showing you the amount of the liquidating distribution in box 8 or 9.

For more information on liquidating distributions, see chapter 1 of Publication 550.

Distributions of Stock and Stock Rights

Distributions by a corporation of its own stock are commonly known as stock dividends. Stock rights (also known as "stock options") are distributions by a corporation of rights to acquire the corporation's stock. Generally, stock dividends and stock rights are not taxable to you, and you do not report them on your return.

Taxable stock dividends and stock rights. Distributions of stock dividends and stock rights are taxable to you if any of the following apply.

- You or any other shareholder has the choice to receive cash or other property instead of stock or stock rights.
- The distribution gives cash or other property to some shareholders and an increase in the percentage interest in the corporation's assets or earnings and profits to other shareholders.
- 3. The distribution is in convertible preferred stock and has the same result as in (2).
- The distribution gives preferred stock to some common stock shareholders and common stock to other common stock shareholders.
- 5. The distribution is on preferred stock. (The distribution, however, is not taxable if it is an increase in the conversion ratio of convertible preferred stock made solely to take into account a stock dividend, stock split, or similar event that would otherwise result in reducing the conversion right.)

The term "stock" includes rights to acquire stock, and the term "shareholder" includes a holder of rights or of convertible securities.

If you receive taxable stock dividends or stock rights, include their fair market value at the time of the distribution in your income.

Preferred stock redeemable at a premium. If you hold preferred stock having a redemption price higher than its issue price, the difference (the redemption premium) generally is taxable as a constructive distribution of additional stock on the preferred stock. For more information, see chapter 1 of Publication 550.

Basis. Your basis in stock or stock rights received in a taxable distribution is their fair market value when distributed. If you receive stock or stock rights that are not taxable to you, see *Stocks and Bonds* under *Basis of Investment Property* in chapter 4 of Publication 550 for information on how to figure their basis.

Fractional shares. You may not own enough stock in a corporation to receive a full share of stock if the corporation declares a stock dividend. However, with the approval of the shareholders, the corporation may set up a plan in which fractional shares are not issued, but instead are sold, and the cash proceeds are given to the shareholders. Any cash you receive for fractional shares under such a plan is treated as an amount realized on the sale of the fractional shares. You must determine your gain or loss and report it as a capital gain or loss on Schedule D (Form 1040). Your gain or loss is the difference between the cash you receive and the basis of the fractional shares sold.

Example. You own one share of common stock that you bought on January 3, 1996, for \$100. The corporation declared a common stock dividend of 5% on June 30, 2004. The fair market value of the stock at the time the stock dividend was declared was \$200. You were paid \$10 for the fractional-share stock dividend under a plan described in the above paragraph. You figure your gain or loss as follows:

Fair market value of old stock	\$200.00
Fair market value of stock dividend (cash received)	+10.00
stock dividend	\$210.00
Basis (cost) of old stock after the stock dividend ((\$200 ÷ \$210) × \$100)	\$95.24

Basis (cost) of stock dividend ((\$10 ÷	
\$210) × \$100)	+ 4.76
Total	\$100.00
Cash received	\$10.00
Basis (cost) of stock dividend	- 4.76
Gain	\$5.24

Because you had held the share of stock for more than 1 year at the time the stock dividend was declared, your gain on the stock dividend is a long-term capital gain.

Scrip dividends. A corporation that declares a stock dividend may issue you a scrip certificate that entitles you to a fractional share. The certificate is generally nontaxable when you receive it. If you choose to have the corporation sell the certificate for you and give you the proceeds, your gain or loss is the difference between the proceeds and the portion of your basis in the corporation's stock that is allocated to the certificate.

However, if you receive a scrip certificate that you can choose to redeem for cash instead of stock, the certificate is taxable when you receive it. You must include its fair market value in income on the date you receive it.

Other Distributions

You may receive any of the following distributions during the year.

Exempt-interest dividends. Exempt-interest dividends you receive from a regulated investment company (mutual fund) are not included in your taxable income. You will receive a notice from the mutual fund telling you the amount of the exempt-interest dividends you received. Exempt-interest dividends are not shown on Form 1099-DIV or Form 1099-INT.

Information reporting requirement. Although exempt-interest dividends are not taxable, you must show them on your tax return if you have to file a return. This is an information reporting requirement and does not change the exempt-interest dividends to taxable income.

Alternative minimum tax treatment. Exempt-interest dividends paid from specified private activity bonds may be subject to the alternative minimum tax. See Alternative Minimum Tax in chapter 32 for more information.

Dividends on insurance policies. Insurance policy dividends that the insurer keeps and uses to pay your premiums are not taxable. However, you must report as taxable interest income the interest that is paid or credited on dividends left with the insurance company.

If dividends on an insurance contract (other than a modified endowment contract) are distributed to you, they are a partial return of the premiums you paid. Do not include them in your gross income until they are more than the total of all net premiums you paid for the contract. Report any taxable distributions on insurance policies on Form 1040, line 16b, or Form 1040A, line 12b.

Dividends on veterans' insurance. Dividends you receive on veterans' insurance policies are not taxable. In addition, interest on dividends left with the Department of Veterans Affairs is not taxable.

Patronage dividends. Generally, patronage dividends you receive in money from a cooperative organization are included in your income.

Do not include in your income patronage dividends you receive on:

- 1. Property bought for your personal use, or
- Capital assets or depreciable property bought for use in your business. But you must reduce the basis (cost) of the items bought. If the dividend is more than the adjusted basis of the assets, you must report the excess as income.

These rules are the same whether the cooperative paying the dividend is a taxable or tax-exempt cooperative.

Alaska Permanent Fund dividends. Do not report these amounts as dividends. Instead, report these amounts on Form 1040, line 21, Form 1040A, line 13, or Form 1040EZ, line 3.

How To Report Dividend Income

Generally, you can use either Form 1040 or Form 1040A to report your dividend income. Report the total of your ordinary dividends on line 9a of Form 1040 or Form 1040A. Report qualified dividends on line 9b of that form.

If you receive capital gain distributions, you may be able to use Form 1040A or you may have to use Form 1040. See *Capital gain distributions only* in chapter 17. If you receive nondividend distributions required to be reported as capital gains, you must use Form 1040. You cannot use Form 1040EZ if you receive any dividend income.

Form 1099-DIV. If you owned stock on which you received \$10 or more in dividends and other distributions, you should receive a Form 1099-DIV. Even if you do not receive Form 1099-DIV, you must report all of your taxable dividend income.

See Form 1099-DIV for more information on how to report dividend income.

Form 1040A. You must complete Schedule 1 (Form 1040A), Part II, and attach it to your Form 1040A. if:

- 1. Your ordinary dividends (Form 1099-DIV, box 1a) are more than \$1,500, or
- You received, as a nominee, ordinary dividends that actually belong to someone else.

List on line 5 each payer's name and the amount of ordinary dividends you received. If you received a Form 1099-DIV from a brokerage firm, list the brokerage firm as the payer.

Enter on line 6 the total of the amounts listed on line 5. Also enter this total on Form 1040A, line 9a.

Form 1040. You must fill in Schedule B, Part II, and attach it to your Form 1040, if:

- 1. Your ordinary dividends (box 1a of Form 1099-DIV) are more than \$1,500, or
- You received, as a nominee, ordinary dividends that actually belong to someone else.

If your ordinary dividends are more than \$1,500, you must also complete Schedule B, Part III.

List on Schedule B, Part II, line 5, each payer's name and the amount of ordinary dividends you received. If your securities are held by a brokerage firm (in "street name"), list the name of the brokerage firm that is shown on Form 1099-DIV as the payer. If your stock is held by a nominee who is the owner of record, and the nominee credited or paid you dividends on the stock, show the name of the nominee and the dividends you received or for which you were credited.

Enter on line 6 the total of the amounts listed on line 5. Also enter this total on Form 1040, line 9a.

Qualified dividends. Report qualified dividends (Form 1099-DIV, box 1b) on line 9b of Form 1040 or Form 1040A. Do not include any of the following on line 9b.

- Qualified dividends you received as a nominee. See Nominees under How to Report Dividend Income in chapter 1 of Publication 550.
- Dividends on stock for which you did not meet the holding period. See Holding period earlier under Qualified Dividends.
- Dividends on any share of stock to the extent that you are obligated (whether under a short sale or otherwise) to make related payments for positions in substantially similar or related property.
- Payments in lieu of dividends, but only if you know or have reason to know that the payments are not qualified dividends.
- Payments shown in Form 1099-DIV, box 1b, from a foreign corporation to the extent you know or have reason to know the payments are not qualified dividends.

If you have qualified dividends, you must figure your tax by completing the Qualified Dividends and Capital Gain Tax Worksheet in the Form 1040 or 1040A instructions or the Schedule D Tax Worksheet in the Schedule D instructions, whichever applies. Enter qualified dividends on line 2 of the worksheet.

Investment interest deducted. If you claim a deduction for investment interest, you may have to reduce the amount of your qualified dividends that are eligible for the 5% or 15% tax rate. Reduce it by the amount of qualified dividends you choose to include in investment income when figuring the limit on your investment interest deduction. This is done on the Qualified Dividends and Capital Gain Tax Worksheet or the Schedule D Tax Worksheet. For more information about the limit on investment interest, see Interest Expenses in chapter 25.

Expenses related to dividend income. You may be able to deduct expenses related to dividend income if you itemize your deductions on Schedule A (Form 1040). See chapter 30 for general information about deducting expenses of producing income.

More information. For more information about how to report dividend income, see chapter 1 of Publication 550 or the instructions for the form you must file.

Rental Income and Expenses

Introduction

This chapter discusses rental income and expenses. It covers the following topics.

- · Rental income.
- · Rental expenses.
- Personal use of dwelling unit (including vacation home).
- · Depreciation.
- · Limits on rental losses.
- How to report your rental income and expenses.

If you sell or otherwise dispose of your rental property, see Publication 544, Sales and Other Dispositions of Assets.

If you have a loss from damage to, or theft of, rental property, see Publication 547, Casualties, Disasters, and Thefts.

If you rent a condominium or a cooperative apartment, some special rules apply to you even though you receive the same tax treatment as other owners of rental property. See Publication 527, Residential Rental Property, for more information.

Useful Items

You may want to see:

Publication

□ 527 Residential Rental Property

□ 534 Depreciating Property Placed in Service Before 1987

□ 535 **Business Expenses**

Passive Activity and At-Risk Rules **□** 925

□ 946 How To Depreciate Property

Form (and Instructions)

☐ 4562 Depreciation and Amortization

☐ 6251 Alternative Minimum Tax— Individuals

□ 8582 Passive Activity Loss Limitations

□ Schedule E (Form 1040) Supplemental Income and Loss

Rental Income

You generally must include in your gross income all amounts you receive as rent. Rental income is any payment you receive for the use or occupation of property. In addition to amounts you

receive as normal rent payments, there are other amounts that may be rental income.

When to report. If you are a cash basis taxpayer, report rental income on your return for the year you actually or constructively receive it. You are a cash basis taxpayer if you report income in the year you receive it, regardless of when it was earned. You constructively receive income when it is made available to you, for example, by being credited to your bank account.

For more information about when you constructively receive income, see Accounting Methods in chapter 1.

Advance rent. Advance rent is any amount you receive before the period that it covers. Include advance rent in your rental income in the year you receive it regardless of the period covered or the method of accounting you use.

Example. You sign a 10-year lease to rent your property. In the first year, you receive \$5,000 for the first year's rent and \$5,000 as rent for the last year of the lease. You must include \$10,000 in your income in the first year.

Security deposits. Do not include a security deposit in your income when you receive it if you plan to return it to your tenant at the end of the lease. But if you keep part or all of the security deposit during any year because your tenant does not live up to the terms of the lease, include the amount you keep in your income for that

If an amount called a security deposit is to be used as a final payment of rent, it is advance rent. Include it in your income when you receive

Payment for canceling a lease. If your tenant pays you to cancel a lease, the amount you receive is rent. Include the payment in your income in the year you receive it regardless of your method of accounting.

Expenses paid by tenant. If your tenant pays any of your expenses, the payments are rental income. You must include them in your income. You can deduct the expenses if they are deductible rental expenses. See Rental Expenses, later, for more information.

Property or services. If you receive property or services, instead of money, as rent, include the fair market value of the property or services in your rental income.

If the services are provided at an agreed upon or specified price, that price is the fair market value unless there is evidence to the

Rental of property also used as a home. If you rent property that you also use as your home and you rent it fewer than 15 days during the tax year, do not include the rent you receive in your income and do not deduct rental expenses. However, you can deduct on Schedule A (Form 1040) the interest, taxes, and casualty and theft losses that are allowed for nonrental property. See Personal Use of Dwelling Unit (Including Vacation Home), later.

Part interest. If you own a part interest in rental property, you must report your part of the rental income from the property.

Rental Expenses

This part discusses repairs and certain other expenses of renting property that you ordinarily can deduct from your rental income. It includes information on the expenses you can deduct if you rent part of your property, or if you change your property to rental use. Depreciation, which you can also deduct from your rental income, is discussed later.

When to deduct. You generally deduct your rental expenses in the year you pay them.

Vacant rental property. If you hold property for rental purposes, you may be able to deduct your ordinary and necessary expenses (including depreciation) for managing, conserving, or maintaining the property while the property is vacant. However, you cannot deduct any loss of rental income for the period the property is va-

Pre-rental expenses. You can deduct your ordinary and necessary expenses for managing. conserving, or maintaining rental property from the time you make it available for rent.

Depreciation. You can begin to depreciate rental property when it is ready and available for rent. See Placed-in-Service Date under Depreciation, later.

Expenses for rental property sold. If you sell property you held for rental purposes, you can deduct the ordinary and necessary expenses for managing, conserving, or maintaining the property until it is sold.

Personal use of rental property. If you sometimes use your rental property for personal purposes, you must divide your expenses between rental and personal use. Also, your rental expense deductions may be limited. See Personal Use of Dwelling Unit (Including Vacation Home), later.

Part interest. If you own a part interest in rental property, you can deduct your part of the expenses that you paid.

Repairs and Improvements

You can deduct the cost of repairs to your rental property. You cannot deduct the cost of improvements. You recover the cost of improvements by taking depreciation (explained later).



property.

Separate the costs of repairs and improvements, and keep accurate records. You will need to know the cost of improvements when you sell or depreciate your

Repairs. A repair keeps your property in good operating condition. It does not materially add to the value of your property or substantially prolong its life. Repainting your property inside or out, fixing gutters or floors, fixing leaks, plastering, and replacing broken windows are examples of repairs.

If you make repairs as part of an extensive remodeling or restoration of your property, the whole job is an improvement.

Improvements. An improvement adds to the value of property, prolongs its useful life, or adapts it to new uses. Improvements include the following items.

- Putting a recreation room in an unfinished basement.
- Paneling a den.
- · Adding a bathroom or bedroom.
- Putting decorative grillwork on a balcony.
- · Putting up a fence.
- · Putting in new plumbing or wiring.
- · Putting in new cabinets.
- Putting on a new roof.
- · Paving a driveway.

If you make an improvement to property, the cost of the improvement must be capitalized. The capitalized cost can generally be depreciated as if the improvement were separate property.

Other Expenses

Other expenses you can deduct from your rental income include advertising, cleaning and maintenance services, utilities, fire and liability insurance, taxes, interest, commissions for the collection of rent, ordinary and necessary travel and transportation, and other expenses, discussed next.

Rental payments for property. You can deduct the rent you pay for property that you use for rental purposes. If you buy a leasehold for rental purposes, you can deduct an equal part of the cost each year over the term of the lease.

Rental of equipment. You can deduct the rent you pay for equipment that you use for rental purposes. However, in some cases, lease contracts are actually purchase contracts. If so, you cannot deduct these payments. You can recover the cost of purchased equipment through depreciation.

Insurance premiums paid in advance. If you pay an insurance premium for more than one year in advance, each year you can deduct the part of the premium payment that will apply to that year. You cannot deduct the total premium in the year you pay it.

Local benefit taxes. Generally, you cannot deduct charges for local benefits that increase the value of your property, such as charges for putting in streets, sidewalks, or water and sewer systems. These charges are nondepreciable capital expenditures. You must add them to the basis of your property. You can deduct local benefit taxes if they are for maintaining, repairing, or paying interest charges for the benefits.

Travel expenses. You can deduct the ordinary and necessary expenses of traveling away from home if the primary purpose of the trip was to collect rental income or to manage, conserve, or maintain your rental property. You must properly allocate your expenses between rental and nonrental activities. For information on travel expenses, see chapter 28.



To deduct travel expenses, you must keep records that follow the rules in chapter 28.

Local transportation expenses. You can deduct your ordinary and necessary local transportation expenses if you incur them to collect rental income or to manage, conserve, or maintain your rental property.

Generally, if you use your personal car, pickup truck, or light van for rental activities, you can deduct the expenses using one of two methods: actual expenses or the standard mileage rate. For 2004, the standard mileage rate for all business miles is 37½ cents a mile. For more information, see chapter 28.



To deduct car expenses under either method, you must keep records that follow the rules in chapter 28. In addi-

tion, you must complete Form 4562, Part V, and attach it to your tax return.

Tax return preparation. You can deduct, as a rental expense, the part of the tax return preparation fees you paid to prepare of Schedule E (Form 1040), Part 1. You can also deduct, as a rental expense, any expense you paid to resolve a tax underpayment related to your rental activities. On your 2004 Schedule E, you can deduct fees paid in 2004 to prepare your 2003 Schedule E. Part I.

Not Rented for Profit

If you do not rent your property to make a profit, you can deduct your rental expenses only up to the amount of your rental income. You cannot carry forward to the next year any rental expenses that are more than your rental income for the year. For more information about the rules for an activity not engaged in for profit, see chapter 1 of Publication 535.

Where to report. Report your not-for-profit rental income on Form 1040, line 21. You can include your mortgage interest (if you use the property as your main home or second home), real estate taxes, and casualty losses on the appropriate lines of Form 1040, Schedule A, Itemized Deductions, if you itemize your deductions.

Claim your other rental expenses, subject to the rules explained in chapter 1 of Publication 535, as miscellaneous itemized deductions on Form 1040, Schedule A, line 22. You can deduct these expenses only if they, together with certain other miscellaneous itemized deductions, total more than 2% of your adjusted gross income

Property Changed to Rental Use

If you change your home or other property, (or a part of it), to rental use at any time other than at the beginning of your tax year, you must divide yearly expenses, such as taxes and insurance, between rental use and personal use.

You can deduct as rental expenses only the part of the expense that is for the part of the year the property was used or held for rental purposes.

For depreciation purposes, treat the property as being placed in service on the conversion date

You cannot deduct depreciation or insurance for the part of the year the property was held for personal use. However, you can include the home mortgage interest and real estate tax expenses for the part of the year the property was held for personal use as an itemized deduction on Schedule A (Form 1040).

Example. Your tax year is the calendar year. You moved from your home in May and started renting it on June 1. You can deduct as rental expenses seven-twelfths of your yearly expenses, such as taxes and insurance.

Starting with June, you can deduct as rental expenses the amounts you pay for items generally billed monthly, such as utilities.

Renting Part of Property

If you rent part of your property, you must divide certain expenses between the part of the property used for rental purposes and the part of the property used for personal purposes, as though you actually had two separate pieces of property.

You can deduct the expenses related to the part of the property used for rental purposes, such as home mortgage interest and real estate taxes, as rental expenses on Schedule E (Form 1040). You can also deduct as a rental expense a part of other expenses that normally are non-deductible personal expenses, such as expenses for electricity or painting the outside of your house.

You can deduct the expenses for the part of the property used for personal purposes, subject to certain limitations, only if you itemize your deductions on Schedule A (Form 1040).

You cannot deduct any part of the cost of the first phone line even if your tenants have unlimited use of it.

You do not have to divide the expenses that belong only to the rental part of your property. For example, if you paint a room that you rent, or if you pay premiums for liability insurance in connection with renting a room in your home, your entire cost is a rental expense. If you install a second phone line strictly for your tenants' use, all of the cost of the second line is deductible as a rental expense. You can deduct depreciation, discussed later, on the part of the property used for rental purposes as well as on the furniture and equipment you use for rental purposes.

How to divide expenses. If an expense is for both rental use and personal use, such as mortgage interest or heat for the entire house, you must divide the expense between the rental use and the personal use. You can use any reasonable method for dividing the expense. It may be reasonable to divide the cost of some items (for example, water) based on the number of people using them. However, the two most common methods for dividing an expense are one based on the number of rooms in your home and one based on the square footage of your home.

Personal Use of Dwelling Unit (Including Vacation Home)

If you have any personal use of a dwelling unit (including a vacation home) that you rent, you must divide your expenses between rental use and personal use. See Figuring Days of Personal Use and How To Divide Expenses, later.

If you used your dwelling unit for personal purposes, it may be considered a "dwelling unit used as a home." If it is, you cannot deduct rental expenses that are more than your rental income for the unit. See *Dwelling Unit Used as Home* and *How To Figure Rental Income and Deductions*, later. If your dwelling unit is not considered a dwelling unit used as a home, you can deduct rental expenses that are more than rental income for the unit subject to certain limits. See *Limits on Rental Losses*, later.

Exception for minimal rental use. If you use the dwelling unit as a home and you rent it fewer than 15 days during the year, do not include any of the rent in your income and do not deduct any of the rental expenses. See *Dwelling Unit Used as Home*, later.

Dwelling unit. A dwelling unit includes a house, apartment, condominium, mobile home, boat, vacation home, or similar property. A dwelling unit has basic living accommodations, such as sleeping space, a toilet, and cooking facilities. A dwelling unit does not include property used solely as a hotel, motel, inn, or similar establishment.

Property is used solely as a hotel, motel, inn, or similar establishment if it is regularly available for occupancy by paying customers and is not used by an owner as a home during the year.

Example. You rent a room in your home that is always available for short-term occupancy by paying customers. You do not use the room yourself, and you allow only paying customers to use the room. The room is used solely as a hotel, motel, inn, or similar establishment and is not a dwelling unit.

Dwelling Unit Used as Home

The tax treatment of rental income and expenses for a dwelling unit that you also use for personal purposes depends on whether you use it as a home. (See *How To Figure Rental Income and Deductions*, later.)

You use a dwelling unit as a home during the tax year if you use it for personal purposes more than the greater of:

- 1. 14 days, or
- 2. 10% of the total days it is rented to others at a fair rental price.

See Figuring Days of Personal Use, later.

If a dwelling unit is used for personal purposes on a day it is rented at a fair rental price, do not count that day as a day of rental use in

applying (2) above. Instead, count it as a day of personal use in applying both (1) and (2) above. This rule does not apply when dividing expenses between rental and personal use.

Fair rental price. A fair rental price for your property generally is an amount that a person who is not related to you would be willing to pay. The rent you charge is not a fair rental price if it is substantially less than the rents charged for other properties that are similar to your property.

Examples

The following examples show how to determine whether you used your rental property as a home.

Example 1. You converted the basement of your home into an apartment with a bedroom, a bathroom, and a small kitchen. You rented the basement apartment at a fair rental price to college students during the regular school year. You rented to them on a 9-month lease (273 days). You figured 10% of the total days rented to others at a fair rental price is 27 days.

During June (30 days), your brother stayed with you and lived in the basement apartment rent free.

Your basement apartment was used as a home because you used it for personal purposes for 30 days. Rent-free use by your brother is considered personal use. Your personal use (30 days) is more than the greater of 14 days or 10% of the total days it was rented (27 days).

Example 2. You rented the guest bedroom in your home at a fair rental price during the local college's homecoming, commencement, and football weekends (a total of 27 days). Your sister-in-law stayed in the room, rent free, for the last 3 weeks (21 days) in July. You figured 10% of the total days rented to others at a fair rental price is 3 days.

The room was used as a home because you used it for personal purposes for 21 days. That is more than the greater of 14 days or 10% of the 27 days it was rented (3 days).

Example 3. You own a condominium apartment in a resort area. You rented it at a fair rental price for a total of 170 days during the year. For 12 of those days, the tenant was not able to use the apartment and allowed you to use it even though you did not refund any of the rent. Your family actually used the apartment for 10 of those days. Therefore, the apartment is treated as having been rented for 160 (170 – 10) days. You figure 10% of the total days rented to others at a fair rental price is 16 days. Your family also used the apartment for 7 other days during the year

You used the apartment as a home because you used it for personal purposes for 17 days. That is more than the greater of 14 days or 10% of the 160 days it was rented (16 days).

Use As Main Home Before or After Renting

For purposes of determining whether a dwelling unit was used as a home, you may not have to count days you used the property as your main home before or after renting it or offering it for rent as days of personal use if:

- You rented or tried to rent the property for 12 or more consecutive months.
- You rented or tried to rent the property for a period of less than 12 consecutive months and the period ended because you sold or exchanged the property.

This special rule does not apply when dividing expenses between rental and personal use.

Figuring Days of Personal Use

A day of personal use of a dwelling unit is any day that the unit is used by any of the following persons.

- You or any other person who has an interest in it, unless you rent it to another owner as his or her main home under a shared equity financing agreement (defined later).
- A member of your family or a member of the family of any other person who has an interest in it, unless the family member uses the dwelling unit as his or her main home and pays a fair rental price. Family includes only brothers and sisters, half-brothers and half-sisters, spouses, ancestors (parents, grandparents, etc.) and lineal descendants (children, grandchildren, etc.).
- 3. Anyone under an arrangement that lets you use some other dwelling unit.
- 4. Anyone at less than a fair rental price.

Main home. If the other person or member of the family in (1) or (2) above has more than one home, his or her main home is ordinarily the one he or she lived in most of the time.

Shared equity financing agreement. This is an agreement under which two or more persons acquire undivided interests for more than 50 years in an entire dwelling unit, including the land, and one or more of the co-owners is entitled to occupy the unit as his or her main home upon payment of rent to the other co-owner or owners.

Donation of use of property. You use a dwelling unit for personal purposes if:

- You donate the use of the unit to a charitable organization,
- The organization sells the use of the unit at a fund-raising event, and
- The "purchaser" uses the unit.

Examples

The following examples show how to determine days of personal use.

Example 1. You and your neighbor are co-owners of a condominium at the beach. You rent the unit to vacationers whenever possible. The unit is not used as a main home by anyone. Your neighbor uses the unit for 2 weeks every year.

Because your neighbor has an interest in the unit, both of you are considered to have used the unit for personal purposes during those 2 weeks.

Example 2. You and your neighbors are co-owners of a house under a shared equity financing agreement. Your neighbors live in the house and pay you a fair rental price.

Even though your neighbors have an interest in the house, the days your neighbors live there are not counted as days of personal use by you. This is because your neighbors rent the house as their main home under a shared equity financing agreement.

Example 3. You own a rental property that you rent to your son. Your son has no interest in this property. He uses it as his main home. He pays you a fair rental price for the property.

Your son's use of the property is not personal use by you because your son is using it as his main home, he has no interest in the property, and he is paying you a fair rental price.

Example 4. You rent your beach house to Joshua. Joshua rents his house in the mountains to you. You each pay a fair rental price.

You are using your house for personal purposes on the days that Joshua uses it because your house is used by Joshua under an arrangement that allows you to use his house.

Days Used for Repairs and Maintenance

Any day that you spend working substantially full time repairing and maintaining your property is not counted as a day of personal use. Do not count such a day as a day of personal use even if family members use the property for recreational purposes on the same day.

How To Divide Expenses

If you use a dwelling unit for both rental and personal purposes, divide your expenses between the rental use and the personal use based on the number of days used for each purpose. You can deduct expenses for the rental use of the unit under the rules explained in *How To Figure Rental Income and Deductions*, later.

When dividing your expenses follow these rules.

- Any day that the unit is rented at a fair rental price is a day of rental use even if you used the unit for personal purposes that day. This rule does not apply when determining whether you used the unit as a home.
- Any day that the unit is available for rent but not actually rented is not a day of rental use.

Example. Your beach cottage was available for rent from June 1 through August 31 (92 days). Your family uses the cottage during the last 2 weeks in May (14 days). You were unable to find a renter for the first week in August (7 days). The person who rented the cottage for July allowed you to use it over a weekend (2 days) without any reduction in or refund of rent.

The cottage was not used at all before May 17 or after August 31.

You figure the part of the cottage expenses to treat as rental expenses as follows.

- The cottage was used for rental a total of 85 days (92 – 7). The days it was available for rent but not rented (7 days) are not days of rental use. The July weekend (2 days) you used it is rental use because you received a fair rental price for the weekend.
- You used the cottage for personal purposes for 14 days (the last 2 weeks in May).
- The total use of the cottage was 99 days (14 days personal use + 85 days rental use).
- 4. Your rental expenses are 85/99 (86%) of the cottage expenses.

When determining whether you used the cottage as a home, the July weekend (2 days) you used it is personal use even though you received a fair rental price for the weekend. Therefore, you had 16 days of personal use and 83 days of rental use for this purpose. Because you used the cottage for personal purposes more than 14 days and more than 10% of the days of rental use (8 days), you used it as a home. If you have a net loss, you may not be able to deduct all of the rental expenses. See *Property Used as a Home* in the following discussion.

How To Figure Rental Income and Deductions

How you figure your rental income and deductions depends on whether you used the dwelling unit as a home (see *Dwelling Unit Used as Home*, earlier) and, if you used it as a home, how many days the property was rented at a fair rental price.

Property Not Used as a Home

If you do not use a dwelling unit as a home, report all the rental income and deduct all the rental expenses. See *How To Report Rental Income and Expenses*, later.

Your deductible rental expenses can be more than your gross rental income. However, see *Limits on Rental Losses*, later.

Property Used as a Home

If you use a dwelling unit as a home during the year (see *Dwelling Unit Used as Home*, earlier), how you figure your rental income and deductions depends on how many days the unit was rented at a fair rental price.

Rented fewer than 15 days. If you use a dwelling unit as a home and you rent it fewer than 15 days during the year, do not include any rental income in your income. Also, you cannot deduct any expenses as rental expenses.

Rented 15 days or more. If you use a dwelling unit as a home and rent it 15 days or more during the year, you include all your rental income in your income. See *How To Report*

Rental Income and Expenses, later. If you had a net profit from the rental property for the year (that is, if your rental income is more than the total of your rental expenses, including depreciation), deduct all of your rental expenses. However, if you had a net loss, your deduction for certain rental expenses is limited.

Use Worksheet 10-1 to figure your deductible expenses.

Depreciation

You recover your cost in income producing property through yearly tax deductions. You do this by depreciating the property; that is, by deducting some of your cost on your tax return each year.

Three basic factors determine how much depreciation you can deduct. They are: (1) your basis in the property, (2) the recovery period for the property, and (3) the depreciation method used. You cannot simply deduct your mortgage or principal payments, or the cost of furniture, fixtures and equipment, as an expense.

You can deduct depreciation only on the part of your property used for rental purposes. Depreciation reduces your basis for figuring gain or loss on a later sale or exchange.

You may have to use Form 4562 to figure and report your depreciation. See *How To Report Rental Income and Expenses*, later.

Claiming the correct amount of depreciation. You should claim the correct amount of depreci-

You should claim the correct amount of depreciation each tax year. Even if you did not claim depreciation that you were entitled to deduct, you must still reduce your basis in the property by the full amount of depreciation that you could have deducted. If you did not deduct the correct amount of depreciation for property in any year, you may be able to make a correction for that year by filing Form 1040X, Amended U.S Individual Income Tax Return. If you are not allowed to make the correction on an amended return, you can change your accounting method to claim the correct amount of depreciation. See Claiming the correct amount of depreciation in Publication 527 for more information.

Changing your accounting method to deduct unclaimed depreciation. To change your accounting method, you must file Form 3115, Application for Change in Accounting Method, to get the consent of the IRS. In some instances, you can receive automatic consent. For more information, see chapter 1 of Publication 946.

Land. You can never depreciate the cost of land because land does not wear out, become obsolete, or get used up. The costs of clearing, grading, planting, and landscaping are usually all part of the cost of land and cannot be depreciated.

Depreciation Methods

There are three ways to figure depreciation. The depreciation method you use depends on the type of property and when it was placed in service. For property used in rental activities you use one of the following.

Worksneet 10-1. Worksneet for Figuring the Limit on Rental Deductions for a Dwelling Unit Used as a Home
Use this worksheet only if you answer "yes" to all of the following questions. Did you use the dwelling unit as a home this year? (See Dwelling Unit Used as Home.) Did you rent the dwelling unit 15 days or more this year? Is the total of your rental expenses and depreciation more than your rental income?
1. Enter rents received
2.a. Enter the rental portion of deductible home mortgage interest (see instructions)
b. Enter the rental portion of real estate taxes
d. Enter direct rental expenses (see instructions)
e. Fully deductible rental expenses. Add lines 2a–2d
3. Subtract line 2e from line 1. If zero or less, enter zero
 4.a. Enter the rental portion of expenses directly related to operating or maintaining the dwelling unit (such as repairs, insurance, and utilities)
5. Subtract line 4d from line 3. If zero or less, enter zero
6.a. Enter the rental portion of excess casualty and theft losses (see instructions)
7.a. Operating expenses to be carried over to next year. Subtract line 4d from line 4c
from line 6c
Worksheet Instructions Follow these instructions for the worksheet of your adjusted gross income figured on a loan that did not benefit the dwelling above If you were unable to deduct all your without your rental income and expenses.

expenses last year because of the rental income limit, add these unused amounts to your expenses for this year.

Line 2a. Figure the mortgage interest on the dwelling unit that you could deduct on Schedule A (Form 1040) if you had not rented the unit. Do not include interest on a loan that did not benefit the dwelling unit. For example, do not include interest on a home equity loan used to pay off credit cards or other personal loans, buy a car, or pay college tuition. Include interest on a loan used to buy, build, or improve the dwelling unit, or to refinance such a loan. Enter the rental portion of this interest on line 2a of the worksheet.

Line 2c. Figure the casualty and theft losses related to the dwelling unit that you could deduct on Schedule A (Form 1040) if you had not rented the dwelling unit. To do this, complete Form 4684, Casualties and Thefts, Section A, treating the losses as personal losses. On Form 4684, line 17, enter 10%

from the dwelling unit. Enter the rental portion of the result from Form 4684, line 18, on line 2c of this worksheet. Note. Do not file this Form 4684 or use it to figure your personal losses on Schedule A. Instead. figure the personal portion on a separate Form 4684.

Line 2d. Enter the total of your rental expenses that are directly related only to the rental activity. These include interest on loans used for rental activities other than to buy, build, or improve the dwelling unit. Also include rental agency fees, advertising, office supplies, and depreciation on office equipment used in your rental activity.

Line 4b. On line 2a, you entered the rental portion of the mortgage interest you could deduct on Schedule A if you had not rented the dwelling unit. Enter on line 4b of this worksheet the rental portion of the mortgage interest you could not deduct on Schedule A because it is more than the limit on home mortgage interest. Do not include interest

Line 6a. To find the rental portion of excess casualty and theft losses, use the Form 4684 you prepared for line 2c of this worksheet.

- A. Enter the amount from Form 4684, line 10
- B. Enter the rental portion of A.
- C. Enter the amount from line 2c of this worksheet
- D. Subtract C from B. Enter the result here and on line 6a of this worksheet.

Allocating the limited deduction. If you cannot deduct all of the amount on line 4c or 6c this year, you can allocate the allowable deduction in any way you wish among the expenses included on line 4c or 6c. Enter the amount you allocate to each expense on the appropriate line of Schedule E, Part I.

- MACRS (Modified Accelerated Cost Recovery System) for property placed in service after 1986.
- · ACRS (Accelerated Cost Recovery System) for property placed in service after 1980 but before 1987.
- Useful lives and either straight line or an accelerated method of depreciation, such as the declining balance method, for property placed in service before 1981.



This chapter discusses MACRS only. If you need more information about depreciating property placed in service before 1987, see Publication 534.

If you placed property in service before 2004, continue to use the same method of figuring depreciation that you used in the past.

Section 179 election. You cannot claim the section 179 deduction for property held to produce rental income. See chapter 2 of Publication 946.

No deduction greater than basis. The total of all your yearly depreciation deductions cannot be more than the cost or other basis of the property. For this purpose, your yearly depreciation deductions include any depreciation that you were allowed to claim, even if you did not

Cooperative apartments. If you are a tenant-stockholder in a cooperative housing corporation and rent your cooperative apartment to others, you can deduct depreciation for your stock in the corporation. Your depreciation deduction is your share of the corporation's depreciation. See Cooperative apartments in Publication 527 for information on how to figure your depreciation deduction.

Table 10-1. MACRS Recovery Periods for Property Used in Rental Activities

	MACRS Reco	overy Period	
Type of Property	General Depreciation System	Alternative Depreciation System	
Computers and their peripheral equipment	5 years	5 years	
Copiers Automobiles Light trucks Appliances, such as: Stoves	5 years	6 years 5 years 5 years	
Refrigerators	5 years	9 years 9 years 9 years	
Office furniture and equipment, such as: Desks Files	•	10 years	
Roads	15 years 15 years	20 years 20 years 20 years	
Residential rental property (buildings or structures) and structural components such as furnaces, water pipes, venting, etc.,	27.5 years	40 years	
Additions and improvements, such as a new roof	The same recovery period as that of the property to which the addition or improvement is made, determined as if the property were placed in service at the same time as the addition or improvement.		

Special Depreciation Allowance

You can claim a special depreciation allowance (in addition to your regular MACRS depreciation deduction) for qualified property you placed in service in 2004. The allowance is 50% of the property's depreciable basis. You figure the special depreciation allowance before you figure your regular MACRS deduction.

Electing to claim a lower or no special depreciation allowance. You can elect, for any class of property, to deduct the 30% (instead of 50%) special allowance for all property in such class placed in service during the tax year. Or, you can elect not to deduct any special allowance for all property in such class placed in service during the tax year.

Qualified property. To qualify for the special depreciation allowance, your property must meet the following requirements.

- It must be new property that is depreciated under MACRS with a recovery period of 20 years or less.
- 2. It must meet the following tests.
 - a. Acquisition date test.
 - b. Placed-in-service date test.

c. Original use test.

Acquisition date test. Generally, you must have acquired the property after September 10, 2001 (after May 5, 2003, to be eligible for the 50% special depreciation allowance).

Placed-in-service date test. Generally, the property must be placed in service for use in your trade or business or for the production of income after September 10, 2001 (after May 5, 2003, to be eligible for the 50% special depreciation allowance), and before January 1, 2005.

Original use test. The original use of the property must have begun with you after September 10, 2001 (after May 5, 2003, to be eligible for the 50% special depreciation allowance). "Original use" means the first use to which the property is put, whether or not by you.

Example. Dave bought and placed in service a new refrigerator (\$700) for one of his residential rental properties in 2004. Dave notes that the refrigerator has a 5-year recovery period (see Table 10-1). Dave's refrigerator is qualifying property and he claims the 50% special depreciation allowance.

Dave determines the total depreciable basis of the property to be \$700. Next, he multiplies this amount by 50% to figure his special depreciation allowance deduction of \$350 (\$700 \times

50%). This leaves an adjusted basis of \$350 (\$700 - \$350), which he will use to figure his MACRS deduction.

For more information, see *Special Depreciation Allowance* in Publication 946.

MACRS

Most business and investment property placed in service after 1986 is depreciated using MACRS.

MACRS consists of two systems that determine how you depreciate your property—the General Depreciation System (GDS) and the Alternative Depreciation System (ADS). GDS is used to figure your depreciation deduction for property used in most rental activities, unless you elect ADS.

To figure your MACRS deduction, you need to know the following information about your property:

- Its recovery period,
- · Its placed-in-service date, and
- Its depreciable basis.

Personal home changed to rental use. You must use MACRS to figure the depreciation on property you used as your home and changed to rental property in 2004.

Excluded property. You cannot use MACRS for certain personal property placed in service in your rental property in 2004 if it had been previously placed in service before MACRS became effective.

In addition, you may elect to exclude certain property from the application of MACRS. See Publication 946 for more information.

Recovery Periods Under GDS

Each item of property that can be depreciated is assigned to a property class. The recovery period of the property depends on the class the property is in. Under GDS, the recovery period of an asset is generally the same as its property class. The property classes under GDS are:

- · 3-year property,
- 5-year property,
- 7-year property,
- 10-year property,
- 15-year property,20-year property,
- Nonresidential real property, and
- · Residential rental property.

Recovery periods for property used in rental activities are shown in Table 10-1.

The class to which property is assigned is determined by its class life. Class lives and recovery periods for most assets are listed in *Appendix B* in Publication 946.

Additions or improvements to property. Treat depreciable additions or improvements you make to any property as separate property items for depreciation purposes. The recovery

Table 10-2-A. MACRS 5-Year property

	Half-year convention	Mid-quarter convention				
Year		1		Fourth quarter		
1	20.00%	35.00%	25.00%	15.00%	5.00%	
2	32.00	26.00	30.00	34.00	38.00	
3	19.20	15.60	18.00	20.40	22.80	
4	11.52	11.01	11.37	12.24	13.68	
5	11.52	11.01	11.37	11.30	10.94	
6	5.76	1.38	4.26	7.06	9.58	

Table 10-2-B. MACRS 7-Year property

	Half-year convention	Mid-quarter convention				
Year	Year Find qua		Second quarter	Third quarter	Fourth quarter	
1 2 3 4 5	14.29% 24.49 17.49 12.49 8.93 8.92	25.00% 21.43 15.31 10.93 8.75 8.74	17.85% 23.47 16.76 11.97 8.87 8.87	10.71% 25.51 18.22 13.02 9.30 8.85	3.57% 27.55 19.68 14.06 10.04 8.73	

Table 10-2-C. MACRS 15-Year property

	Half-year convention	Mid-quarter convention					
Year		First quarter	Second quarter	Third quarter	Forth quarter		
1	5.00%	8.75%	6.25%	3.75%	1.25%		
2	9.50	9.13	9.38	9.63	9.88		
3	8.55	8.21	8.44	8.66	8.89		
4	7.70	7.39	7.59	7.80	8.00		
5	6.93	6.65	6.83	7.02	7.20		
6	6.23	5.99	6.15	6.31	6.48		

Table 10-2-D. Residential Rental Property (27.5-year)

	Use the row for the month of the taxable year placed in service.					
	Year 1 Year 2 Year 3 Year 4 Year 5 Year					
Jan.	3.485%	3.636%	3.636%	3.636%	3.636%	3.636%
Feb.	3.182	3.636	3.636	3.636	3.636	3.636
Mar.	2.879	3.636	3.636	3.636	3.636	3.636
Apr.	2.576	3.636	3.636	3.636	3.636	3.636
Jun. Jul. Aug. Sept. Oct.	2.273	3.636	3.636	3.636	3.636	3.636
	1.970	3.636	3.636	3.636	3.636	3.636
	1.667	3.636	3.636	3.636	3.636	3.636
	1.364	3.636	3.636	3.636	3.636	3.636
	1.061	3.636	3.636	3.636	3.636	3.636
	0.758	3.636	3.636	3.636	3.636	3.636
Nov.	0.456	3.636	3.636	3.636	3.636	3.636
Dec.	0.152	3.636	3.636	3.636	3.636	3.636

period for an addition or improvement to property begins on the later of:

- The date the addition or improvement is placed in service, or
- The date the property to which the addition or improvement was made is placed in service.

The property class and recovery period of the addition or improvement is the one that would apply to the original property if it were placed in

service at the same time as the addition or improvement.

Example. You own a residential rental house that you have been renting since 1986 and that you are depreciating under ACRS. You put an addition onto the house and you placed it in service in 2004. You must use MACRS for the addition. Under GDS, the addition is depreciated as residential rental property over 27.5 years.

Placed-in-Service Date

You can begin to depreciate property when you place it in service in your trade or business or for the production of income. Property is considered placed in service in a rental activity when it is ready and available for a specific use in that activity.

Depreciable Basis

To deduct the proper amount of depreciation each year, you must first determine your basis in the property you intend to depreciate. The basis used for figuring depreciation is your original basis in the property increased by any additions or improvements made to the property. Your original basis is usually your cost. However, if you acquire the property in some other way, such as by inheriting it, getting it as a gift, or building it yourself, you may have to figure your original basis in another way. Other adjustments could also affect your basis. See chapter 14.

Conventions

Under MACRS, conventions establish when the recovery period begins and ends. The convention you use determines the number of months for which you can claim depreciation in the year you place property in service and in the year you dispose of the property.

Mid-month convention. A mid-month convention is used for all residential rental property and nonresidential real property. Under this convention, you treat all property placed in service, or disposed of, during any month as placed in service, or disposed of, at the midpoint of that month

Mid-quarter convention. A mid-quarter convention must be used if the mid-month convention does not apply and the total depreciable basis of MACRS property you placed in service in the last 3 months of a tax year (excluding nonresidential real property, residential rental property, and property placed in service and disposed of in the same year) is more than 40% of the total basis of all such property you place in service during the tax year.

Half-year convention. The half-year convention is used if neither the mid-quarter convention nor the mid-month convention applies. Under this convention, you treat all property placed in service, or disposed of, during a tax year as placed in service, or disposed of, at the midpoint of that tax year.

If this convention applies, you deduct a half-year of depreciation for the first year and the last year that you depreciate the property. You deduct a full year of depreciation for any other year during the recovery period.

Under this convention, you treat all property placed in service, or disposed of, during any quarter of a tax year as placed in service, or disposed of, at the midpoint of the quarter.

Example. During the tax year, Jordan Gregory purchased the following items to use in his rental property. He elects not to claim the special depreciation allowance, discussed earlier.

- A dishwasher for \$400, that he placed in service in January.
- Used furniture for \$100, that he placed in service in September.
- A refrigerator for \$500, that he placed in service in October.

Jordan uses the calendar year as his tax year. The total basis of all property placed in service in that year is \$1,000. The \$500 basis of the refrigerator placed in service during the last 3 months of his tax year exceeds \$400 (40% \times \$1,000). Jordan must use the mid-quarter convention instead of the half-year convention for all three items

MACRS Depreciation Under GDS

You can figure your MACRS depreciation deduction under GDS in one of two ways. The deduction is substantially the same both ways. (The difference, if any, is slight.) You can either:

- Use the percentage from the optional MACRS tables, see Table 10-2, or
- Actually figure the deduction using the depreciation method and convention that apply over the recovery period of the property.

Publication 946 discusses computing depreciation using the proper method and convention.

Using the Optional Tables

You can use the tables in Table 10-2 to compute annual depreciation under MACRS. The tables show the percentages for the first 6 years. The percentages in Tables 10-2-A, 10-2-B, and 10-2-C make the change from declining balance to straight line in the year that straight line will yield a larger deduction. See *Appendix A* of Publication 946 for complete tables.

If you elect to use the straight line method for 5-, 7-, or 15-year property, or the 150% declining balance method for 5- or 7-year property, use the tables in *Appendix A* of Publication 946.



Figure any special depreciation allowance on qualified property before using Table 10-2-A, 10-2-B, or 10-2-C, or the

5-, 7-, or 15-year property tables in Appendix A of Publication 946.

How to use the tables. The following section explains how to use the optional tables.

Figure the depreciation deduction by multiplying your unadjusted basis in the property by the percentage shown in the appropriate table. Your unadjusted basis is your depreciable basis without reduction for MACRS depreciation previously claimed.

Once you begin using an optional table to figure depreciation, you must continue to use it for the entire recovery period unless there is an adjustment to the basis of your property for a reason other than:

- 1. Depreciation allowed or allowable, or
- 2. An addition or improvement that is depreciated as a separate item of property.

If there is an adjustment for a reason other than (1) or (2) (for example, because of a deductible casualty loss), you can no longer use the table. For the year of the adjustment and for the remaining recovery period, figure depreciation using the property's adjusted basis at the end of

the year and the appropriate depreciation method, as explained in *MACRS Depreciation Under GDS* in Publication 527.

Tables 10-2-A, 10-2-B, and 10-2-C. The percentages in these tables take into account the half-year and mid-quarter conventions. Use Table 10-2-A for 5-year property, Table 10-2-B for 7-year property, and Table 10-2-C for 15-year property. Use the percentage in the second column (half-year convention) unless you must use the mid-quarter convention (explained earlier). If you must use the mid-quarter convention, use the column that corresponds to the calendar year quarter in which you placed the property in service.

Example 1. You purchased a stove and refrigerator and placed them in service in June. Your basis in the stove is \$600 and your basis in the refrigerator is \$1,000. After figuring the 50% special depreciation allowance your basis in the stove is \$300 and your basis in the refrigerator is \$500. Both are 5-year property. Using the half-year convention column in Table 10-2-A, you find the depreciation percentage for year 1 is 20%. For that year, your depreciation deduction is \$60 (\$300 \times .20) for the stove and \$100 (\$500 \times .20) for the refrigerator.

For year 2, you find your depreciation percentage is 32%. That year's depreciation deduction will be \$96 (\$300 \times .32) for the stove and \$160 (\$500 \times .32) for the refrigerator.

Example 2. Assume the same facts as in Example 1, except you buy the refrigerator in October instead of June. You must use the mid-quarter convention to figure depreciation on the stove and refrigerator. The refrigerator was placed in service in the last 3 months of the tax year and its basis (\$1,000) is more than 40% of the total basis of all property placed in service during the year ($$1,600 \times .40 = 640).

Because you placed the refrigerator in service in October, you use the fourth quarter column of Table 10-2-A and find that the depreciation percentage for year 1 is 5%. Your depreciation deduction for the refrigerator (after figuring the special depreciation allowance) is \$25 (\$500 \times .05).

Because you placed the stove in service in June, you use the second quarter column of Table 10-2-A and find that the depreciation percentage for year 1 is 25%. For that year, your depreciation deduction for the stove (after figuring the special depreciation allowance) is \$75 ($$300 \times .25$).

Table 10-2-D. Use this table for residential rental property. Find the row for the month that you placed the property in service. Use the percentages listed for that month to figure your depreciation deduction. The mid-month convention is taken into account in the percentages shown in the table.

Example. You purchased a single family rental house and placed it in service in February. Your basis in the house is \$160,000. Using Table 10-2-D, you find that the percentage for property placed in service in February of year 1 is 3.182%. That year's depreciation deduction is \$5,091 (\$160,000 \times .03182).

MACRS Depreciation Under ADS

If you choose, you can use the ADS method for most property. Under ADS, you use the straight line method of depreciation.

Table 10-1 shows the recovery periods for property used in rental activities that you depreciate under ADS. See *Appendix B* in Publication 946 for other property. If your property is not listed, it is considered to have no class life. Under ADS, personal property with no class life is depreciated using a recovery period of 12 years.

Use the mid-month convention for residential rental property and nonresidential real property. For all other property, use the half-year or mid-quarter convention.

Election. For property placed in service during 2004, you choose to use ADS by entering the depreciation on Form 4562, Part III, line 20.

The election of ADS for one item in a class of property generally applies to all property in that class that is placed in service during the tax year of the election. However, the election applies on a property-by-property basis for residential rental property and nonresidential real property.

Once you choose to use ADS, you cannot change your election.

Other Rules About Depreciable Property

In addition to the rules about what methods you can use, there are other rules you should be aware of with respect to depreciable property.

Gain from disposition. If you dispose of depreciable property at a gain, you may have to report, as ordinary income, all or part of the gain. See Publication 544, Sales and Other Dispositions of Assets.

Alternative minimum tax. If you use accelerated depreciation, you may have to file Form 6251. Accelerated depreciation can be determined under MACRS, ACRS, and any other method that allows you to deduct more depreciation than you could deduct using a straight line method.

Limits on Rental Losses

Rental real estate activities are generally considered passive activities, and the amount of loss you can deduct is limited. Generally, you cannot deduct losses from rental real estate activities unless you have income from other passive activities. However, you may be able to deduct rental losses without regard to whether you have income from other passive activities if you "materially" or "actively" participated in your rental activity. See *Passive Activity Limits*, later.

Losses from passive activities are first subject to the at-risk rules. At-risk rules limit the amount of deductible losses from holding most real property placed in service after 1986.

Exception. If your rental losses are less than \$25,000 and you actively participated in the rental activity, the passive activity limits probably do not apply to you. See *Losses From Rental Real Estate Activities*, later.

Property used as a home. If you used the rental property as a home during the year, the passive activity rules do not apply to that home. Instead, you must follow the rules explained earlier under *Personal Use of Dwelling Unit (Including Vacation Home.)*

At-Risk Rules

The at-risk rules place a limit on the amount you can deduct as losses from activities often described as tax shelters. Losses from holding real property (other than mineral property) placed in service before 1987 are not subject to the at-risk rules.

Generally, any loss from an activity subject to the at-risk rules is allowed only to the extent of the total amount you have at risk in the activity at the end of the tax year. You are considered at risk in an activity to the extent of cash and the adjusted basis of other property you contributed to the activity and certain amounts borrowed for use in the activity. See Publication 925 for more information.

Passive Activity Limits

In general, all rental activities (except those meeting the exception for real estate professionals, below) are passive activities. For this purpose, a rental activity is an activity from which you receive income mainly for the use of tangible property, rather than for services.

Limits on passive activity deductions and credits. Deductions for losses from passive activities are limited. You generally cannot offset income, other than passive income, with losses from passive activities. Nor can you offset taxes on income, other than passive income, with credits resulting from passive activities. Any excess loss or credit is carried forward to the next tax year.

For a detailed discussion of these rules, see Publication 925.

You may have to complete Form 8582 to figure the amount of any passive activity loss for the current tax year for all activities and the amount of the passive activity loss allowed on your tax return.

Exception for real estate professionals. Rental activities in which you materially participated during the year are not passive activities if, for that year, you were a real estate professional because you met the requirements. For a detailed discussion of the requirements, see Publication 527. For a detailed discussion of material participation, see Publication 925.

Losses From Rental Real Estate Activities

If you or your spouse actively participated in a passive rental real estate activity, you can deduct up to \$25,000 of loss from the activity from your nonpassive income. This special allowance is an exception to the general rule disallowing losses in excess of income from passive activities. Similarly, you can offset credits from the activity against the tax on up to \$25,000 of nonpassive income after taking into account any losses allowed under this exception.

If you are married, filing a separate return, and lived apart from your spouse for the entire tax year, your special allowance cannot be more than \$12,500. If you lived with your spouse at any time during the year and are filing a separate return, you cannot use the special allowance to reduce your nonpassive income or tax on nonpassive income.

The maximum amount of the special allowance is reduced if your modified adjusted gross income is more than \$100,000 (\$50,000 if married filing separately).

Active participation. You actively participated in a rental real estate activity if you (and your spouse) owned at least 10% of the rental property and you made management decisions in a significant and *bona fide* sense. Management decisions include approving new tenants, deciding on rental terms, approving expenditures, and similar decisions.

More information. See Publication 925 for more information on the passive loss limits, including information on the treatment of unused disallowed passive losses and credits and the treatment of gains and losses realized on the disposition of a passive activity.

How To Report Rental Income and Expenses

If you rent buildings, rooms, or apartments, and provide only heat and light, trash collection, etc., you normally report your rental income and expenses on Form 1040, Schedule E, Part I. However, do not use that schedule to report a not-for-profit activity. See *Not Rented for Profit*, earlier.

If you provide significant services that are primarily for your tenant's convenience, such as regular cleaning, changing linen, or maid service, you report your rental income and expenses on Schedule C (Form 1040), Profit or Loss From Business or Schedule C-EZ, Net Profit From Business (Sole Proprietorship). Significant services do not include the furnishing of heat and light, cleaning of public areas, trash collection, etc. For information, see Publication 334, Tax Guide for Small Business (For Individuals Who Use Schedule C or C-EZ). You also may have to pay self-employment tax on your rental income. See Publication 533, Self-Employment Tax.

Form 1098. If you paid \$600 or more of mortgage interest on your rental property to any one person, you should receive a Form 1098, Mortgage Interest Statement, or similar statement showing the interest you paid for the year. If you and at least one other person (other than your spouse if you file a joint return) were liable for, and paid interest on the mortgage, and the other person received the Form 1098, report your share of the interest on Form 1040, Schedule E, line 13. Attach a statement to your return showing the name and address of the other person. In the left margin of Schedule E (Form 1040), next to line 13, enter "See attached."

Schedule E (Form 1040)

Use Form 1040, Schedule E, Part I, to report your rental income and expenses. List your total income, expenses, and depreciation for each rental property. Be sure to answer the question on line 2.

If you have more than three rental or royalty properties, complete and attach as many Schedules E as are needed to list the properties. Complete lines 1 and 2 for each property. However, fill in the "Totals" column on only one Schedule E. The figures in the "Totals" column on that Schedule E should be the combined totals of all Schedules E.

Schedule E, page 2, is used to report income or loss from partnerships, S corporations, estates, trusts, and real estate mortgage investment conduits. If you need to use Schedule E, page 2, use page 2 of the same Schedule E you used to enter the combined totals in Part I.

On Schedule E, page 1, line 20, enter the depreciation you are claiming. You must complete and attach Form 4562 for rental activities only if you are claiming:

- Depreciation on property placed in service during 2004,
- Depreciation on listed property (such as a car), regardless of when it was placed in service, or
- Any car expenses reported on a form other than Schedule C or C-EZ (Form 1040) or Form 2106 or Form 2106-EZ.

Otherwise, figure your depreciation on your own worksheet. You do not have to attach these computations to your return.

Example. On January 1, Justin Cole bought a townhouse and placed it in service as residential rental property. He receives \$1,100 a month rental income. His rental expenses for the year are as follows:

Fire insurance (1-year policy) \$ 2	
Mortgage interest 5,0	000
Fee paid to real estate company for	
collecting monthly rent	572
General repairs	175
Real estate taxes imposed and paid 8	300

Justin's basis for depreciation of the townhouse is \$150,000. He is using MACRS with a 27.5-year recovery period. On April 1, Justin bought a new refrigerator for the rental property at a cost of \$725. He uses the MACRS method with a 5-year recovery period. The refrigerator qualifies for the special depreciation allowance which he figures first.

Justin uses the percentage for January in Table 10-2-D to figure his depreciation deduction for the townhouse. He uses the percentage under "Half-year convention" in Table 10-2-A to figure his depreciation deduction for the refrigerator. He must report the depreciation on Form 4562

Justin figures his net rental income or loss for the townhouse as follows:

Total rental income received (\$1,100 × 12)	\$13,200
Fire insurance (1-year policy) 200 Mortgage interest 5,000 Rent collection fee 572 General repairs 175	
Real estate taxes 800 Total expenses Balance	6,747 \$6,453
Minus Depreciation: Townhouse $(\$150,000 \times 3.485\%)$ 5,228	
Refrigerator – special allowance (\$725 × 50%)	
Refrigerator (\$725 - \$363 (special allowance) × 20%) 72 Total depreciation	5,663
Net rental income for townhouse	\$ 790

11.

Retirement Plans, Pensions, and Annuities

Introduction

This chapter discusses the tax treatment of distributions you receive from:

- An employee pension or annuity from a qualified plan,
- · A disability retirement, and
- A purchased commercial annuity.

What is not covered in this chapter. The following topics are not discussed in this chapter.

The General Rule. This is the method generally used to determine the tax treatment of pension and annuity income from nonqualified plans (including commercial annuities). If your annuity starting date is after November 18, 1996, you generally cannot use the General Rule for a qualified plan. For more information about the General Rule, see Publication 939.

Civil service retirement benefits. If you are retired from the federal government (either regular or disability retirement), see Publication 721, Tax Guide to U.S. Civil Service Retirement Benefits. Publication 721 also covers the information that you need if you are the survivor or beneficiary of a federal employee or retiree who died

Individual retirement arrangements (IRAs). Information on the tax treatment of amounts you receive from an IRA is in chapter 18.

Useful Items

You may want to see:

Publication

- ☐ 575 Pension and Annuity Income
- ☐ 721 Tax Guide to U.S. Civil Service Retirement Benefits
- ☐ 939 General Rule for Pensions and Annuities

Form (and Instructions)

- □ W-4P Withholding Certificate for Pension or Annuity Payments
- □ 1099-R Distributions From Pensions, Annuities, Retirement or Profit-Sharing Plans, IRAs, Insurance Contracts, etc.
- ☐ 4972 Tax on Lump-Sum Distributions
- ☐ **5329** Additional Taxes on Qualified Plans (Including IRAs) and Other Tax-Favored Accounts

Employee Pensions and Annuities

Generally, if you did not pay any part of the cost of your employee pension or annuity and your employer did not withhold part of the cost from your pay while you worked, the amounts you receive each year are fully taxable. You must report them on your income tax return.

Partly taxable payments. If you paid part of the cost of your annuity, you are not taxed on the part of the annuity you receive that represents a return of your cost. The rest of the amount you receive is taxable. Your annuity starting date (defined later) determines which method you must or may use.

If you contributed to your pension or annuity plan, you figure the tax-free and the taxable parts of your annuity payments under either the Simplified Method or the General Rule. If your annuity starting date is after November 18, 1996, and your payments are from a qualified plan, you must use the Simplified Method. Generally, you must use the General Rule only for nonqualified plans.

If your annuity is paid under a qualified plan and your annuity starting date is after July 1, 1986 and before November 19, 1996, you could have chosen to use either the General Rule or the Simplified Method.

More than one program. If you receive benefits from more than one program under a single trust or plan of your employer, such as a pension plan and a profit-sharing plan, you may have to figure the taxable part of each separately. For example, benefits from one of your programs could be fully taxable, while the benefits from your other program could be taxable under the General Rule or the Simplified Method. Your former employer or the plan administrator should be able to tell you if you have more than one pension or annuity contract.

Railroad retirement benefits. Part of the railroad retirement benefits you receive is treated for tax purposes like social security benefits, and part is treated like an employee pension. For information about railroad retirement benefits treated as social security benefits, see Publication 915, Social Security and Equivalent Railroad Retirement Benefits. For information about railroad retirement benefits treated as an employee pension, see *Railroad Retirement* in Publication 575.

Credit for the elderly or the disabled. If you receive a pension or annuity, you may be able to take the credit for the elderly or the disabled. See chapter 35.

Withholding and estimated tax. The payer of your pension, profit-sharing, stock bonus, annuity, or deferred compensation plan will withhold income tax on the taxable parts of amounts paid to you. You can choose not to have tax withheld except for amounts paid to you that are eligible rollover distributions. See *Eligible rollover distributions* under *Rollovers*, later. You make this choice by filing Form W-4P.

For payments other than eligible rollover distributions, you can tell the payer how to withhold by filing Form W-4P. If an eligible rollover distribution is paid directly to you, 20% will generally

be withheld. There is no withholding on a direct rollover of an eligible rollover distribution. See *Direct rollover option* under *Rollovers*, later. If you choose not to have tax withheld or you do not have enough tax withheld, you may have to pay estimated tax.

For more information, see *Pensions and Annuities* under *Withholding* in chapter 5.

Loans. If you borrow money from your qualified pension or annuity plan, tax-sheltered annuity program, government plan, or contract purchased under any of these plans, you may have to treat the loan as a nonperiodic distribution unless certain exceptions apply. This means that you must include in income all or part of the amount borrowed. Even if you do not have to treat the loan as a nonperiodic distribution, you may not be able to deduct the interest on the loan in some situations. For details, see Loans Treated as Distributions in Publication 575. For information on the deductibility of interest, see chapter 25.

Qualified plans for self-employed individuals. Qualified plans set up by self-employed individuals are sometimes called Keogh or H.R. 10 plans. Qualified plans can be set up by sole proprietors, partnerships (but not a partner), and corporations. They can cover self-employed persons, such as the sole proprietor or partners, as well as regular (common-law) employees.

Distributions from a qualified plan are usually fully taxable because most recipients have no cost basis. If you have an investment (cost) in the plan, however, your pension or annuity payments from a qualified plan are taxed under the Simplified Method. For more information about qualified plans, see Publication 560, Retirement Plans for Small Business.

Section 457 deferred compensation plans. If you work for a state or local government or for a tax-exempt organization, you may be able to participate in a section 457 deferred compensation plan. If your plan is an eligible plan, you are not taxed currently on pay that is deferred under the plan or on any earnings from the plan's investment of the deferred pay. You are taxed on amounts deferred in an eligible state or local government plan only when they are distributed from the plan. You are taxed on amounts deferred in an eligible tax-exempt organization plan when they are distributed or otherwise made available to you.

This chapter covers the tax treatment of benefits under eligible section 457 plans, but it does not cover the treatment of deferrals. For information on deferrals under section 457 plans, see *Retirement Plan Contributions* under *Employee Compensation* in Publication 525.

For general information on these deferred compensation plans, see Section 457 Deferred Compensation Plans in Publication 575.

Cost (Investment in the Contract)

Before you can figure how much, if any, of a distribution from your pension or annuity plan is taxable, you must determine your cost (your investment in the contract) in the pension or annuity. Your total cost in the plan includes everything that you paid. It also includes amounts

Worksheet 11-A. Simplified Method Worksheet for Bill Smith

1. Enter the total pension or annuity payments received this year. Also, add this amount to the total for Form 1040, line 16a, or Form 1040A, line 12a						
2. Enter your cost in the plan (contract) at the annuity starting date	Also, add this amount to th	e total for Form 1040,	line 16	a, or Form	4	14.400
annuity starting date					1	14,400
Note: If your annuity starting date was before this year and you completed this worksheet last year, skip line 3 and enter the amount from line 4 of last year's worksheet on line 4 below. Otherwise, go to line 3. 3. Enter the appropriate number from Table 1 below. But if your annuity starting date was after 1997 and the payments are for your life and that of your beneficiary, enter the appropriate number from Table 2 below 3. 310 4. Divide line 2 by the number on line 3 4. 100 5. Multiply line 4 by the number of months for which this year's payments were made. If your annuity starting date was before 1987, enter this amount on line 8 below and skip lines 6, 7, 10, and 11. Otherwise, go to line 6 5. 1,200 6. Enter any amounts previously recovered tax free in years after 1986 60-7. Subtract line 6 from line 2 7. 31,000 8. Enter the smaller of line 5 or line 7 8. 1,200 9. Taxable amount for year. Subtract line 8 from line 1. Enter the result, but not less than zero. Also, add this amount to the total for Form 1040, line 16b, or Form 1040A, line 12b 9. 13,200 Note: If your Form 1099-R shows a larger taxable amount, use the amount on line 9 instead. 10. Add lines 6 and 8 10. 1,200 11. Balance of cost to be recovered. Subtract line 10 from line 2 11. 29,800 TABLE 1 FOR LINE 3 ABOVE AND your annuity starting date was 10. 1,200 16-65			2	31,000		
## this year and you completed this worksheet last year, skip line 3 and enter the amount from line 4 of last year's worksheet on line 4 below. Otherwise, go to line 3 3. Enter the appropriate number from Table 1 below. But if your annuity starting date was after 1997 and the payments are for your life and that of your beneficiary, enter the appropriate number from Table 2 below 3. 310 4. Divide line 2 by the number on line 3 4. 100 5. Multiply line 4 by the number of months for which this year's payments were made. If your annuity starting date was before 1987, enter this amount on line 8 below and skip lines 6, 7, 10, and 11. Otherwise, go to line 6 5. 1,200 6. Enter any amounts previously recovered tax free in years after 1986 6. 0-0-7. Subtract line 6 from line 2 7. 31,000 8. Enter the smaller of line 5 or line 7 8. 1,200 9. Taxable amount for year. Subtract line 8 from line 1. Enter the result, but not less than zero. Also, add this amount to the total for Form 1040, line 16b, or Form 1040A, line 12b 9. 13,200 Note: If your Form 1099-R shows a larger taxable amount, use the amount on line 9 instead. 10. Add lines 6 and 8 10. 1,200 11. Balance of cost to be recovered. Subtract line 10 from line 2 11. 29,800 TABLE 1 FOR LINE 3 ABOVE AND your annuity starting date was 1996, enter on line 3 1906, enter on line 3 10 10 10 10 10 10 10 10 10 10 10 10 10	, ,		۷	31,000		
last year, skip line 3 and enter the amount from line 4 of last year's worksheet on line 4 below. Otherwise, go to line 3.	this year and you complet	and this workshoot				
Inine 4 of last year's worksheet on line 4 below. Otherwise, go to line 3.						
3. Enter the appropriate number from Table 1 below. But if your annuity starting date was after 1997 and the payments are for your life and that of your beneficiary, enter the appropriate number from Table 2 below. 3. 310 4. Divide line 2 by the number on line 3						
3. Enter the appropriate number from Table 1 below. But if your annuity starting date was after 1997 and the payments are for your life and that of your beneficiary, enter the appropriate number from Table 2 below 3. 310 4. Divide line 2 by the number on line 3 4. 100 5. Multiply line 4 by the number of months for which this year's payments were made. If your annuity starting date was before 1987, enter this amount on line 8 below and skip lines 6, 7, 10, and 11. Otherwise, go to line 6 5. 1,200 6. Enter any amounts previously recovered tax free in years after 1986 7. 31,000 8. Enter the smaller of line 5 or line 7 8. 1,200 9. Taxable amount for year. Subtract line 8 from line 1. Enter the result, but not less than zero. Also, add this amount to the total for Form 1040, line 16b, or Form 1040A, line 12b. 9. 13,200 Note: If your Form 1099-R shows a larger taxable amount, use the amount on line 9 instead. 10. Add lines 6 and 8 10. 1,200 11. Balance of cost to be recovered. Subtract line 10 from line 2 11. 29,800 TABLE 1 FOR LINE 3 ABOVE AND your annuity starting date was—before November 19, 1996, enter on line 3 1906, ente		oot on mio 1 bolow.				
below. But if your annuity starting date was after 1997 and the payments are for your life and that of your beneficiary, enter the appropriate number from Table 2 below	1	her from Table 1				
after 1997 and the payments are for your life and that of your beneficiary, enter the appropriate number from Table 2 below 3. 310 4. Divide line 2 by the number on line 3 4. 100 5. Multiply line 4 by the number of months for which this year's payments were made. If your annuity starting date was before 1987, enter this amount on line 8 below and skip lines 6, 7, 10, and 11. Otherwise, go to line 6 5. 1,200 6. Enter any amounts previously recovered tax free in years after 1986 6. 0. 0. 7. Subtract line 6 from line 2 7. 31,000 8. Enter the smaller of line 5 or line 7 8. 1,200 9. Taxable amount for year. Subtract line 8 from line 1. Enter the result, but not less than zero. Also, add this amount to the total for Form 1040, line 16b, or Form 1040A, line 12b. 9. 13,200 Note: If your Form 1099-R shows a larger taxable amount, use the amount on line 9 instead. 9. 12,200 Note: If your Form 1099-R shows a larger taxable amount, use the amount on line 9 instead. 10. 1,200 11. Balance of cost to be recovered. Subtract line 10 from line 2 11. 29,800 TABLE 1 FOR LINE 3 ABOVE AND your annuity starting date was— For under 300 360 56 or under 300 360 56 -60 260 310 61-65 240 260 66-70 170 210 <th></th> <th></th> <th></th> <th></th> <th></th> <th></th>						
and that of your beneficiary, enter the appropriate number from Table 2 below	after 1997 and the paymen	nts are for your life				
4. Divide line 2 by the number on line 3						
4. Divide line 2 by the number on line 3			3.	310		
which this year's payments were made. If your annuity starting date was before 1987, enter this amount on line 8 below and skip lines 6, 7, 10, and 11. Otherwise, go to line 6	4. Divide line 2 by the numbe	r on line 3				
annuity starting date was <i>before</i> 1987, enter this amount on line 8 below and skip lines 6, 7, 10, and 11. Otherwise, go to line 6 5 1,200 6. Enter any amounts previously recovered tax free in years after 1986	5. Multiply line 4 by the numb	er of months for				
this amount on line 8 below and skip lines 6, 7, 10, and 11. Otherwise, go to line 6 5						
10, and 11. Otherwise, go to line 6						
6. Enter any amounts previously recovered tax free in years after 1986 . 6. 7. Subtract line 6 from line 2 . 7. 31,000 8. Enter the smaller of line 5 or line 7 . 8. 1,200 9. Taxable amount for year. Subtract line 8 from line 1. Enter the result, but not less than zero. Also, add this amount to the total for Form 1040, line 16b, or Form 1040A, line 12b. 9. 13,200 Note: If your Form 1099-R shows a larger taxable amount, use the amount on line 9 instead. 10. Add lines 6 and 8 . 10. 1,200 11. Balance of cost to be recovered. Subtract line 10 from line 2 . 11. 29,800 15 the age at annuity starting date was 1996, enter on line 3 1906 (66-70) 170 210 210 71 or older 120 160 TABLE 2 FOR LINE 3 ABOVE IF the combined ages at annuity starting date was 170 210 160 TABLE 2 FOR LINE 3 ABOVE IF the combined ages at annuity starting date were 110 or under 120 160						
free in years after 1986 . 6.			5	1,200		
7. Subtract line 6 from line 2						
7. Subtract line 6 from line 2	1		6	-0-		
9. Taxable amount for year. Subtract line 8 from line 1. Enter the result, but not less than zero. Also, add this amount to the total for Form 1040, line 16b, or Form 1040A, line 12b			7	31,000		
result, but not less than zero. Also, add this amount to the total for Form 1040, line 16b, or Form 1040A, line 12b					8	1,200
Form 1040, line 16b, or Form 1040A, line 12b						
Note: If your Form 1099-R shows a larger taxable amount, use the amount on line 9 instead.					_	
## amount on line 9 instead. 10. Add lines 6 and 8					9	13,200
10. Add lines 6 and 8 10. 1,200 TABLE 1 FOR LINE 3 ABOVE		snows a larger taxab	ie amol	int, use the		
11. Balance of cost to be recovered. Subtract line 10 from line 2 11. 29,800 TABLE 1 FOR LINE 3 ABOVE AND your annuity starting date was— IF the age at annuity starting date was before November 19, 1996, enter on line 3 1996, enter on line 3 55 or under 300 360 360 360 360 360 360 360 370 360 360 370 360 360 370 360 370 360 370 370 370 370 370 370 370 370 370 37					10	1200
TABLE 1 FOR LINE 3 ABOVE	11 Ralance of cost to be rec	overed Subtract line	10 from	lino 2	10	29.800
F the age at annuity starting date was 1996, enter on line 3 19	Tr. Balance of cost to be rec	Overed. Subtract line	10 11011	1 11116 2	'''-	23,000
IF the age at annuity starting date was before November 19, 1996, enter on line 3 after November 18, 1996, enter on line 3 55 or under 300 360 56-60 260 310 61-65 240 260 66-70 170 210 71 or older 120 160 TABLE 2 FOR LINE 3 ABOVE IF the combined ages at annuity starting date were 110 or under 410 111-120 360 121-130 310 131-140 260		TABLE 1 FOR LINE 3	ABOVE			
IF the age at annuity starting date was before November 19, 1996, enter on line 3 after November 18, 1996, enter on line 3 55 or under 300 360 56-60 260 310 61-65 240 260 66-70 170 210 71 or older 120 160 TABLE 2 FOR LINE 3 ABOVE IF the combined ages at annuity starting date were THEN enter on line 3 110 or under 410 111-120 360 121-130 310 131-140 260		AND your a	nnuity	starting date	was—	
starting date was 1996, enter on line 3 1996, enter on line 3 55 or under 300 360 56-60 260 310 61-65 240 260 66-70 170 210 71 or older 120 160 THEN enter on line 3 on line 3 110 or under 111-120 360 121-130 131-140 260	IF the age at annuity	_	-	_		
56-60 260 310 61-65 240 260 66-70 170 210 71 or older 120 160 TABLE 2 FOR LINE 3 ABOVE IF the combined ages at annuity starting date were THEN enter on line 3 110 or under 410 111-120 360 121-130 310 131-140 260		1996, enter on line	3	<u>1996, e</u>	nter on l	line 3
61-65 240 260 66-70 170 210 71 or older 120 160 TABLE 2 FOR LINE 3 ABOVE IF the combined ages at annuity starting date were 110 or under 111-120 360 121-130 310 131-140 260	55 or under	300			360	
66-70 170 210 71 or older 120 160 TABLE 2 FOR LINE 3 ABOVE IF the combined ages at annuity starting date were 110 or under 111-120 360 121-130 310 131-140 260		260			310	
TABLE 2 FOR LINE 3 ABOVE IF the combined ages at annuity starting date were THEN enter on line 3 110 or under 410 111-120 360 121-130 310 131-140 260	* * * * * * * * * * * * * * * * * * *	240			260	
TABLE 2 FOR LINE 3 ABOVE IF the combined ages at annuity starting date were 110 or under 111–120 121–130 131–140 THEN enter on line 3 410 360 310 260						
IF the combined ages at annuity starting date were on line 3 110 or under 410 111–120 360 121–130 310 131–140 260	71 or older	120			160	
IF the combined ages at annuity starting date were on line 3 110 or under 410 111–120 360 121–130 310 131–140 260		TARLE 2 FOR LINE 3	A ROVE			
at annuity starting THEN enter on line 3 date were on line 3 110 or under 410 111-120 360 121-130 310 131-140 260	i	IADEL 2 I ON LINE 3	YDO A E			
date were on line 3 110 or under 410 111-120 360 121-130 310 131-140 260				TI	HEN ente	er
110 or under 410 111-120 360 121-130 310 131-140 260	, ,					
121–130 131–140 310 260				_		_
121–130 131–140 310 260						
	1				310	
141 or older 210	131-140				260	
	141 or older				210	

your employer paid that were taxable to you when paid. Cost does not include any amounts you deducted or excluded from income.

From this total cost paid or considered paid by you, subtract any refunds of premiums, rebates, dividends, unrepaid loans, or other tax-free amounts you received by the later of the annuity starting date or the date on which you received your first payment.

Your annuity starting date is the later of the first day of the first period for which you received a payment, or the date the plan's obligations became fixed.

Your employer or the organization that pays you the benefits (plan administrator) should show your cost in box 5 of your Form 1099-R.

Foreign employment contributions. If you worked in a foreign country and contributions were made to your retirement plan, special rules apply in determining your cost. See Publication 575

Simplified Method

Under the Simplified Method, you figure the tax-free part of each monthly annuity payment by dividing your cost by the total number of expected monthly payments. For an annuity that is payable for the lives of the annuitants, this number is based on the annuitants' ages on the annuity starting date and is determined from a table. For any other annuity, this number is the

number of monthly annuity payments under the contract.

Who must use the Simplified Method. You must use the Simplified Method if your annuity starting date is after November 18, 1996, and you receive pension or annuity payments from a qualified plan or annuity, unless you were at least 75 years old and entitled to annuity payments from a qualified plan that are guaranteed for 5 years or more.

Who must use the General Rule. You must use the General Rule if you receive pension or annuity payments from:

- A nonqualified plan (such as a private annuity, a purchased commercial annuity, or a nonqualified employee plan), or
- A qualified plan if you are age 75 or older on your annuity starting date and your annuity payments are guaranteed for at least 5 years.

Annuity starting before November 19, 1996. If your annuity starting date is after July 1, 1986, and before November 19, 1996, you had to use the General Rule for either circumstance described above. You also had to use it for any fixed-period annuity. If you did not have to use the General Rule, you could have chosen to use it. If your annuity starting date is before July 2, 1986, you had to use the General Rule unless you could use the Three-Year Rule.

If you had to use the General Rule (or chose to use it), you must continue to use it each year that you recover your cost.

Who cannot use the General Rule. You cannot use the General Rule if you receive your pension or annuity from a qualified plan and none of the circumstances described in the preceding discussions apply to you. See Who must use the Simplified Method, earlier.

More information. For complete information on using the General Rule, including the actuarial tables you need, see Publication 939.

Guaranteed payments. Your annuity contract provides guaranteed payments if a minimum number of payments or a minimum amount (for example, the amount of your investment) is payable even if you and any survivor annuitant do not live to receive the minimum. If the minimum amount is less than the total amount of the payments you are to receive, barring death, during the first 5 years after payments begin (figured by ignoring any payment increases), you are entitled to less than 5 years of guaranteed payments.

Exclusion limit. Your annuity starting date determines the total amount that you can exclude from your taxable income over the years.

Exclusion limited to cost. If your annuity starting date is after 1986, the total amount of annuity income that you can exclude over the years as a recovery of the cost cannot exceed your total cost. Any unrecovered cost at your (or the last annuitant's) death is allowed as a miscellaneous itemized deduction on the final return of the decedent. This deduction is not subject to the 2%-of-adjusted-gross-income limit.

Exclusion not limited to cost. If your annuity starting date is before 1987, you can continue to take your monthly exclusion for as long

as you receive your annuity. If you chose a joint and survivor annuity, your survivor can continue to take the survivor's exclusion figured as of the annuity starting date. The total exclusion may be more than your cost.

How to use the Simplified Method. Complete the Simplified Method Worksheet in Publication 575 to figure your taxable annuity for 2004. If the annuity is payable only over your life, use your age at the annuity starting date to determine the total number of expected monthly payments for your annuity. For annuity starting dates beginning in 1998, if your annuity is payable over your life and the lives of other individuals, use the combined ages of you and the youngest survivor annuitant at the annuity starting date. However, if your annuity starting date began before January 1, 1998, the total number of monthly annuity payments expected to be received is based on the primary annuitant's age at the annuity starting date.



Be sure to keep a copy of the completed worksheet; it will help you figure your taxable annuity in later years.

Example. Bill Smith, age 65, began receiving retirement benefits in 2004, under a joint and survivor annuity. Bill's annuity starting date is January 1, 2004. The benefits are to be paid for the joint lives of Bill and his wife Kathy, age 65. Bill had contributed \$31,000 to a qualified plan and had received no distributions before the annuity starting date. Bill is to receive a retirement benefit of \$1,200 a month, and Kathy is to receive a monthly survivor benefit of \$600 upon Bill's death.

Bill must use the Simplified Method to figure his taxable annuity because his payments are from a qualified plan and he is under age 75. Because his annuity is payable over the lives of more than one annuitant, he uses his and Kathy's combined ages and Table 2 at the bottom of the worksheet in completing line 3 of the worksheet. His completed worksheet is shown in Worksheet 11-A.

Bill's tax-free monthly amount is \$100 ($$31,000 \div 310$ as shown on line 4 of the work-sheet). Upon Bill's death, if Bill has not recovered the full \$31,000 investment, Kathy will also exclude \$100 from her \$600 monthly payment. The full amount of any annuity payments received after 310 payments are paid must be included in gross income.

If Bill and Kathy die before 310 payments are made, a miscellaneous itemized deduction will be allowed for the unrecovered cost on the final income tax return of the last to die. This deduction is not subject to the 2%-of-adjusted gross-income limit.



Had Bill's retirement annuity payments been from a nonqualified plan, he would have used the General Rule. He

uses the Simplified Method Worksheet because his annuity payments are from a qualified plan.

Survivors

If you receive a survivor annuity because of the death of a retiree who had reported the annuity under the Three-Year Rule, include the total received in income.

If the retiree was reporting the annuity payments under the General Rule, you must apply the same exclusion percentage to your initial survivor annuity payment called for in the contract. The resulting tax-free amount will then remain fixed. Any increases in the survivor annuity are fully taxable.

If the retiree was reporting the annuity payments under the Simplified Method, the part of each payment that is tax free is the same as the tax-free amount figured by the retiree at the annuity starting date. See *Simplified Method*, earlier.

In any case, if the annuity starting date is after 1986, the total exclusion over the years cannot be more than the cost.

If you are the survivor of an employee, or former employee, who died before becoming entitled to any annuity payments, you must figure the taxable and tax-free parts of your annuity payments using the method that applies as if you were the employee.

Estate tax. If your annuity was a joint and survivor annuity that was included in the decedent's estate, an estate tax may have been paid on it. You can deduct, as a miscellaneous itemized deduction, the part of the total estate tax that was based on the annuity. This deduction is not subject to the 2%-of-adjusted gross-income limit. The deceased annuitan must have died after the annuity starting date. (For details, see section 1.691(d)-1 of the regulations.) This amount cannot be deducted in one year. It must be deducted in equal amounts over your remaining life expectancy.

How To Report

If you file Form 1040, report your total annuity on line 16a and the taxable part on line 16b. If your pension or annuity is fully taxable, enter it on line 16b; do not make an entry on line 16a.

If you file Form 1040Å, report your total annuity on line 12a and the taxable part on line 12b. If your pension or annuity is fully taxable, enter it on line 12b; do not make an entry on line 12a.

More than one annuity. If you receive more than one annuity and at least one of them is not fully taxable, enter the total amount received from all annuities on Form 1040, line 16a or Form 1040A, line 12a, and enter the taxable part on Form 1040, line 16b, or Form 1040A, line 12b. If all the annuities you receive are fully taxable, enter the total of all of them on Form 1040, line 16b, or Form 1040A, line 12b.

Joint return. If you file a joint return and you and your spouse each receive one or more pensions or annuities, report the total of the pensions and annuities on Form 1040, line 16a, or Form 1040A, line 12a, and report the taxable part on Form 1040, line 16b, or Form 1040A, line 12b

Lump-Sum Distributions

A lump-sum distribution is the distribution or payment in 1 tax year of a plan participant's entire balance from all of the employer's qualified plans of one kind (for example, pension, profit-sharing, or stock bonus plans). A distribution from a nonqualified plan (such as a privately

purchased commercial annuity or a section 457 deferred compensation plan of a state or local government or tax-exempt organization) cannot qualify as a lump-sum distribution.

The participant's entire balance from a plan does not include certain forfeited amounts. It also does not include any deductible voluntary employee contributions allowed by the plan after 1981 and before 1987. For more information about distributions that do not qualify as lump-sum distributions, see *Distributions that do not qualify under Lump-Sum Distributions* in Publication 575.

If you receive a lump-sum distribution from a qualified employee plan or qualified employee annuity and the plan participant was born before January 2, 1936, you may be able to elect optional methods of figuring the tax on the distribution. The part from active participation in the plan before 1974 may qualify as capital gain subject to a 20% tax rate. The part from participation after 1973 (and any part from participation before 1974 that you do not report as capital gain) is ordinary income. You may be able to use the 10-year tax option, discussed later, to figure tax on the ordinary income part.

Use Form 4972 to figure the separate tax on a lump-sum distribution using the optional methods. The tax figured on Form 4972 is added to the regular tax figured on your other income. This may result in a smaller tax than you would pay by including the taxable amount of the distribution as ordinary income in figuring your regular tax

How to treat the distribution. If you receive a lump-sum distribution, you may have the following options for how you treat the taxable part.

- Report the part of the distribution from participation before 1974 as a capital gain (if you qualify) and the part from participation after 1973 as ordinary income.
- Report the part of the distribution from participation before 1974 as a capital gain (if you qualify) and use the 10-year tax option to figure the tax on the part from participation after 1973 (if you qualify).
- Use the 10-year tax option to figure the tax on the total taxable amount (if you qualify).
- Roll over all or part of the distribution. See Rollovers, later. No tax is currently due on the part rolled over. Report any part not rolled over as ordinary income.
- Report the entire taxable part of the distribution as ordinary income on your tax return.

The first three options are explained in the following discussions.

Electing optional lump-sum treatment. You can choose to use the 10-year tax option or capital gain treatment only once after 1986 for any plan participant. If you make this choice, you cannot use either of these optional treatments for any future distributions for the participant.

Taxable and tax-free parts of the distribution. The taxable part of a lump-sum distribution is the employer's contributions and income earned on your account. You may recover your cost in the lump sum and any net unrealized appreciation (NUA) in employer securities tax free.

Cost. In general, your cost is the total of:

- The plan participant's nondeductible contributions to the plan,
- The plan participant's taxable costs of any life insurance contract distributed,
- Any employer contributions that were taxable to the plan participant, and
- Repayments of any loans that were taxable to the plan participant.

You must reduce this cost by amounts previously distributed tax free.

Net unrealized appreciation (NUA). The NUA in employer securities (box 6 of Form 1099-R) received as part of a lump-sum distribution is generally tax free until you sell or exchange the securities. (For more information, see *Distributions of employer securities* under *Taxation of Nonperiodic Payments* in Publication 575.)

Capital Gain Treatment

Capital gain treatment applies only to the taxable part of a lump-sum distribution resulting from participation in the plan before 1974. The amount treated as capital gain is taxed at a 20% rate. You can elect this treatment only once for any plan participant, and only if the plan participant was born before January 2, 1936.

Complete Part II of Form 4972 to choose the 20% capital gain election. For more information, see *Capital Gain Treatment* under *Lump-Sum Distributions* in Publication 575.

10-Year Tax Option

The 10-year tax option is a special formula used to figure a separate tax on the ordinary income part of a lump-sum distribution. You pay the tax only once, for the year in which you receive the distribution, not over the next 10 years. You can elect this treatment only once for any plan participant, and only if the plan participant was born before January 2, 1936.

The ordinary income part of the distribution is the amount shown in box 2a of the Form 1099-R given to you by the payer, minus the amount, if any, shown in box 3. You also can treat the capital gain part of the distribution (box 3 of Form 1099-R) as ordinary income for the 10-year tax option if you do not choose capital gain treatment for that part.

Complete Part III of Form 4972 to choose the 10-year tax option. You must use the special tax rates shown in the instructions for Part III to figure the tax. Publication 575 illustrates how to complete Form 4972 to figure the separate tax.

Rollovers

If you withdraw cash or other assets from a qualified retirement plan in an eligible rollover distribution, you can defer tax on the distribution by rolling it over to another qualified retirement plan or a traditional IRA.

For this purpose, the following plans are qualified retirement plans.

- A qualified employee plan.
- A qualified employee annuity.

- A tax-sheltered annuity plan (403(b) plan).
- An eligible state or local government section 457 deferred compensation plan.

You generally must complete the rollover by the 60th day following the day on which you receive the distribution from your employer's plan. (This 60-day period is extended for the period during which the distribution is in a frozen deposit in a financial institution.) For all rollovers to an IRA, you must irrevocably elect rollover treatment by written notice to the trustee or issuer of the IRA.



The IRS may waive the 60-day requirement where the failure to do so would be against equity or good conscience,

such as in the event of a casualty, disaster, or other event beyond your reasonable control.

Eligible rollover distributions. Generally, an eligible rollover distribution is any distribution of all or the balance to your credit in a qualified retirement plan. For information about exceptions to eligible rollover distributions, see Publication 575.

Rollover of nontaxable amounts. You may be able to roll over the nontaxable part of a distribution (such as your after-tax contributions) made to another qualified retirement plan or traditional IRA. The transfer must be made either through a direct rollover to a qualified plan that separately accounts for the taxable and nontaxable parts of the rollover or through a rollover to a traditional IRA.

If you roll over only part of a distribution that includes both taxable and nontaxable amounts, the amount you roll over is treated as coming first from the taxable part of the distribution.

Hardship distributions. Hardship distributions are no longer treated as eligible rollover distributions.

Direct rollover option. You can choose to have any part or all of an eligible rollover distribution paid directly to another qualified plan (if permitted) or to a traditional IRA. If you decide on a rollover, it is generally to your advantage to choose this direct rollover option. Under this option, the plan administrator would not withhold tax from any part of the distribution that is directly paid to the other plan.

Withholding tax. If you choose to have all or any part of the distribution paid to you, it is taxable in the year distributed unless you roll it over to another qualified plan or to a traditional IRA within 60 days. The plan administrator must withhold income tax of 20% from the amount of the distribution paid to you. (See *Pensions and Annuities* under *Withholding* in chapter 5.)



If you decide to roll over an amount equal to the distribution before withholding, your contribution to the new

plan or IRA must include other money (for example, from savings or amounts borrowed) to replace the amount withheld.

The administrator must give you a written explanation of your distribution options within a reasonable period of time before making an eligible rollover distribution.

Rollover by surviving spouse. You may be able to roll over tax free all or part of a distribution from a qualified retirement plan you receive

as the surviving spouse of a deceased employee. The rollover rules apply to you as if you were the employee. You can roll over a distribution into a qualified retirement plan or a traditional IRA.

A beneficiary other than the employee's surviving spouse cannot roll over a distribution.

Alternate payee under qualified domestic relations order. You may be able to roll over all or any part of a distribution from a qualified retirement plan that you receive under a qualified domestic relations order (QDRO). If you receive the distribution as an employee's spouse or former spouse (not as a nonspousal beneficiary), the rollover rules apply to you as if you were the employee. You can roll over the distribution from the plan into a traditional IRA or to another eligible retirement plan. See Publication 575 for more information on benefits received under a QDRO.

Retirement bonds. If you redeem a retirement bond purchased under a qualified bond purchase plan, you can defer the tax on the amount received that exceeds your basis by rolling it over to an IRA or qualified employer plan as discussed in Publication 590. For more information on the rules for rolling over distributions, see Publication 575.

Special Additional Taxes

To discourage the use of pension funds for purposes other than normal retirement, the law imposes additional taxes on early distributions of those funds and on failures to withdraw the funds timely. Ordinarily, you will not be subject to these taxes if you roll over all early distributions you receive, as explained earlier, and begin drawing out the funds at a normal retirement age, in reasonable amounts over your life expectancy. These special additional taxes are the taxes on:

- Early distributions, and
- Excess accumulation (not receiving minimum distributions).

These taxes are discussed in the following sections

If you must pay either of these taxes, report them on Form 5329. However, you do not have to file Form 5329 if you owe only the tax on early distributions and your Form 1099-R correctly shows a "1" in box 7. Instead, enter 10% of the taxable part of the distribution on Form 1040, line 59 and write "No" under the heading "Other Taxes" to the left of line 59.

Even if you do not owe any of these taxes, you may have to complete Form 5329 and attach it to your Form 1040. This applies if you meet an exception to the tax on early distributions but box 7 of your Form 1099-R does not indicate an exception.

Tax on Early Distributions

Most distributions (both periodic and nonperiodic) from qualified retirement plans and non-qualified annuity contracts made to you before you reach age 59½ are subject to an additional tax of 10%. This tax applies to the part of the

distribution that you must include in gross income.

For this purpose, a qualified retirement plan is:

- A qualified employee plan,
- A qualified employee annuity plan,
- · A tax-sheltered annuity plan, or
- A state or local government section 457 deferred compensation plan (to the extent that any distribution is attributable to amounts the plan received in a direct transfer or rollover from one of the other plans listed here).

5% rate on certain early distributions from deferred annuity contracts. If an early withdrawal from a deferred annuity is otherwise subject to the 10% additional tax, a 5% rate may apply instead. A 5% rate applies to distributions under a written election providing a specific schedule for the distribution of your interest in the contract if, as of March 1, 1986, you had begun receiving payments under the election. On line 4 of Form 5329, multiply by 5% instead of 10%. Attach an explanation to your return.

Exceptions to tax. Certain early distributions are excepted from the early distribution tax. If the payer knows that an exception applies to your early distribution, distribution code "2," "3," or "4" should be shown in box 7 of your Form 1099-R and you do not have to report the distribution on Form 5329. If an exception applies but distribution code "1" (early distribution, no known exception) is shown in box 7, you must file Form 5329. Enter the taxable amount of the distribution shown in box 2a of your Form 1099-R on line 1 of Form 5329. On line 2, enter the amount that can be excluded and the exception number shown in the Form 5329 instructions.



If distribution code "1" is incorrectly shown on your Form 1099-R for a distribution received when you were age

59½ or older, include that distribution on Form 5329. Enter exception number "11" on line 2.

General exceptions. The tax does not apply to distributions that are:

- Made as part of a series of substantially equal periodic payments (made at least annually) for your life (or life expectancy) or the joint lives (or joint life expectancies) of you and your designated beneficiary (if from a qualified retirement plan, the payments must begin after your separation from service),
- Made because you are totally and permanently disabled, or
- Made on or after the death of the plan participant or contract holder.

Additional exceptions for qualified retirement plans. The tax does not apply to distributions that are:

 From a qualified retirement plan (other than an IRA) after your separation from service in or after the year you reached age 55,

- From a qualified retirement plan (other than an IRA) to an alternate payee under a qualified domestic relations order,
- From a qualified retirement plan to the extent you have deductible medical expenses (medical expenses that exceed 7.5% of your adjusted gross income), whether or not you itemize your deductions for the year,
- From an employer plan under a written election that provides a specific schedule for distribution of your entire interest if, as of March 1, 1986, you had separated from service and had begun receiving payments under the election,
- From an employee stock ownership plan for dividends on employer securities held by the plan, or
- From a qualified retirement plan due to an IRS levy of the plan.

Additional exceptions for nonqualified annuity contracts. The tax does not apply to distributions that are:

- From a deferred annuity contract to the extent allocable to investment in the contract before August 14, 1982,
- From a deferred annuity contract under a qualified personal injury settlement,
- From a deferred annuity contract purchased by your employer upon termination of a qualified employee plan or qualified employee annuity plan and held by your employer until your separation from service. or
- From an immediate annuity contract (a single premium contract providing substantially equal annuity payments that start within one year from the date of purchase and are paid at least annually).

Tax on Excess Accumulation

To make sure that most of your retirement benefits are paid to you during your lifetime, rather than to your beneficiaries after your death, the payments that you receive from qualified retirement plans must begin no later than on your required beginning date (defined next). The payments each year cannot be less than the required minimum distribution.

Required beginning date. Unless the rule for 5% owners applies, you must begin to receive distributions from your qualified retirement plan by April 1 of the year that follows the later of:

- The calendar year in which you reach age 70½, or
- The calendar year in which you retire from employment with the employer maintaining the plan.

However, your plan may require you to begin to receive distributions by April 1 of the year that follows the year in which you reach age 70½, even if you have not retired.

For this purpose, a qualified retirement plan includes a:

1. Qualified employee plan,

- 2. Qualified employee annuity plan,
- Section 457 deferred compensation plan, or
- Tax-sheltered annuity plan (for benefits accruing after 1986).

Age 70½. You reach age 70½ on the date that is 6 calendar months after the date of your 70th birthday.

For example, if you are retired and your 70th birthday was on June 30, 2004, you were age $70\frac{1}{2}$ on December 30, 2004. If your 70th birthday was on July 1, 2004, you reached age $70\frac{1}{2}$ on January 1, 2005.

5% owners. If you are a 5% owner of the company maintaining your qualified retirement plan, you must begin to receive distributions by April 1 of the calendar year that follows the year in which you reach age 70½, regardless of when you retire.

Required distributions. By the required beginning date, as explained earlier, you must either:

- Receive your entire interest in the plan (for a tax-sheltered annuity, your entire benefit accruing after 1986), or
- Begin receiving periodic distributions in annual amounts calculated to distribute your entire interest (for a tax-sheltered annuity, your entire benefit accruing after 1986) over your life or life expectancy or over the joint lives or joint life expectancies of you and a designated beneficiary (or over a shorter period).

Additional information. For more information on this rule, see *Tax on Excess Accumulation* in Publication 575.

Required distributions not made. If the actual distributions to you in any year are less than the required minimum distribution, you are subject to an additional excise tax. The tax equals 50% of the part of the required minimum distribution that was not distributed. You can get this excise tax waived if you establish that the shortfall in distributions was due to reasonable error and that you are taking reasonable steps to remedy the shortfall.

State insurer delinquency proceedings. You might not receive the minimum distribution because of state insurer delinquency proceedings for an insurance company. If your payments are reduced below the minimum due to these proceedings, you should contact your plan administrator. Under certain conditions, you will not have to pay the excise tax.

Form 5329. You must file a Form 5329 if you owe a tax because you did not receive a minimum required distribution from your qualified retirement plan.

Disability Pensions

If you retired on disability, you generally must include in income any disability pension you receive under a plan that is paid for by your employer. You must report your taxable disability payments as wages on line 7 of Form 1040 or

Form 1040A until you reach minimum retirement age. Minimum retirement age generally is the age at which you can first receive a pension or annuity if you are not disabled.



You may be entitled to a tax credit if you were permanently and totally disabled when you retired. For informa-

tion on this credit, see chapter 35.

Beginning on the day after you reach minimum retirement age, payments you receive are taxable as a pension or annuity. Report the payments on Form 1040, lines 16a and 16b or on Form 1040A, lines 12a and 12b.



Disability payments for injuries incurred as a direct result of a terrorist attack directed against the United

States (or its allies) are not included in income.

For more information about payments to survivors of terrorist attacks, see Publication 3920, Tax Relief for Victims of Terrorist Attacks.

For more information on how to report disability pensions, including military and certain government disability pensions, see chapter 6.

Purchased Annuities

If you receive pension or annuity payments from a privately purchased annuity contract from a commercial organization, such as an insurance company, you generally must use the General Rule to figure the tax-free part of each annuity

payment. For more information about the General Rule, get Publication 939. Also, see Variable Annuities in Publication 575 for the special provisions that apply to these annuity contracts.

Sale of annuity. Gain on the exchange of an annuity contract is ordinary income to the extent that the gain is due to interest accumulated on the contract and the exchange is for a life insurance or endowment contract. You do not recognize gain or loss on an exchange of an annuity contract solely for another annuity contract if the insured or annuitant remains the same. See Transfers of Annuity Contracts in Publication 575 for more information about exchanges of annuity contracts.

12.

Social Security and Equivalent Railroad Retirement Benefits

Introduction

This chapter explains the federal income tax rules for social security benefits and equivalent tier 1 railroad retirement benefits. It explains:

- How to figure whether your benefits are taxable,
- How to use the social security benefits worksheet (with examples),
- How to report your taxable benefits, and
- How to treat repayments that are more than the benefits you received during the year.

Social security benefits include monthly survivor and disability benefits. They do not include supplemental security income (SSI) payments, which are not taxable.

Equivalent tier 1 railroad retirement benefits are the part of tier 1 benefits that a railroad employee or beneficiary would have been entitled to receive under the social security system. They are commonly called the social security equivalent benefit (SSEB) portion of tier 1 benefits.

If you received these benefits during 2004, you should have received a Form SSA-1099, Social Security Benefit Statement, or Form RRB-1099, Payments by the Railroad Retirement Board, (Form SSA-1042S, Social Security Benefit Statement, or Form RRB-1042S Statement for Nonresident Alien Recipients of: Payments by the Railroad Retirement Board, if you are a nonresident alien). These forms show the amounts received and repaid, and taxes withheld for the year. You may receive more than one of these forms for the same year. You should add the amounts shown on all forms you receive for the year to determine the "total" amounts received and repaid, and taxes withheld for that year. See the Appendix at the end of Publication 915 for more information.

Note. When the term "benefits" is used in this chapter, it applies to both social security benefits and the SSEB portion of tier 1 railroad retirement benefits.

What is not covered in this chapter. This chapter does not cover the tax rules for the following railroad retirement benefits:

 Non-social security equivalent benefit (NSSEB) portion of tier 1 benefits,

- · Tier 2 benefits,
- · Vested dual benefits, and
- Supplemental annuity benefits.

For information on these benefits, see Publication 575, Pension and Annuity Income.

This chapter also does not cover the tax rules for foreign social security benefits. These benefits are taxable as annuities, unless they are exempt from U.S. tax or treated as a U.S. social security benefit under a tax treaty.

Useful Items

You may want to see:

Publication

- ☐ 575 Pension and Annuity Income
- ☐ 590 Individual Retirement Arrangements (IRAs)
- 915 Social Security and Equivalent Railroad Retirement Benefits

Forms (and Instructions)

- □ 1040-ES Estimated Tax for Individuals
- □ W-4V Voluntary Withholding Request

Are Any of Your Benefits Taxable?

To find out whether any of your benefits may be taxable, compare the base amount for your filing status with the total of:

- 1. One-half of your benefits, plus
- 2. All your other income, including tax-exempt interest.

When making this comparison, do not reduce your other income by any exclusions for:

- Interest from qualified U.S. savings bonds,
- Employer-provided adoption benefits,
- Foreign earned income or foreign housing, or
- Income earned by bona fide residents of American Samoa or Puerto Rico.

Figuring total income. To figure the total of one-half of your benefits plus your other income, use the worksheet later in this discussion. If the total is more than your base amount, part of your benefits may be taxable.

If you are married and file a joint return for 2004, you and your spouse must combine your incomes and your benefits to figure whether any of your combined benefits are taxable. Even if your spouse did not receive any benefits, you must add your spouse's income to yours to figure whether any of your benefits are taxable.



If the only income you received during 2004 was your social security or the SSEB portion of tier 1 railroad retire-

ment benefits, your benefits generally are not taxable and you probably do not have to file a return. If you have income in addition to your benefits, you may have to file a return even if none of your benefits are taxable.

Base amount. Your base amount is:

- \$25,000 if you are single, head of household, or qualifying widow(er),
- \$25,000 if you are married filing separately and lived apart from your spouse for all of 2004.
- \$32,000 if you are married filing jointly, or
- \$-0- if you are married filing separately and lived with your spouse at any time during 2004.



Worksheet. You can use the following worksheet to figure the amount of income to compare with your base This is a quick way to check whether

amount. This is a quick way to check whether some of your benefits may be taxable.

A.	Write in the amount from box 5 of
	all your Forms SSA-1099 and
	RRB-1099. Include the full amount
	of any lump-sum benefit payments
	received in 2004, for 2004 and
	earlier years. (If you received more
	than one form, combine the
	amounts from box 5 and write in
	the total.)

Note. If the amount on line A is zero or less, stop here; none of your benefits are taxable this year.

	line A	В.	
Э.	Add your taxable pensions, wages,		
	interest, dividends, and other		

D.	Write in any tax-exempt interest
	income (such as interest on
	municipal bonds) plus any
	exclusions from income (listed
	earlier)

taxable income and write in the

B. Enter one-half of the amount on

E.	Add lines B, C, and D and write in	
	the total	F

Note. Compare the amount on line E to your base amount for your filing status. If the amount on line E equals or is less than the base amount for your filing status, none of your benefits are taxable this year. If the amount on line E is more than your base amount, some of your benefits may be taxable. You then need to complete Worksheet 1 in Publication 915 (or the Social Security Benefits Worksheet in your tax form instruction booklet).

Example. You and your spouse (both over 65) are filing a joint return for 2004, and you both received social security benefits during the year. In January 2005, you received a Form SSA-1099 showing net benefits of \$7,500 in box 5. Your spouse received a Form SSA-1099 showing net benefits of \$3,500 in box 5. You also received a taxable pension of \$19,000 and interest income of \$500. You did not have any tax-exempt interest income. Your benefits are not taxable for 2004 because your income, as figured in the following worksheet, is not more than your base amount (\$32,000) for married filing jointly.

Even though none of your benefits are taxable, you must file a return for 2004 because your taxable gross income (\$19,500) exceeds

the minimum filing requirement amount for your filing status.

A. Write in the amount from **box 5** of all your Forms SSA-1099 and RRB-1099. Include the full amount of any lump-sum benefit payments received in 2004, for 2004 and earlier years. (If you received more than one form, combine the amounts from box 5 and write in the total.) A. \$ 11,000

Note. If the amount on line A is zero or less, stop here; none of your benefits are taxable this year.

- D. Write in any tax-exempt interest income (such as interest on municipal bonds) plus any exclusions from income (listed earlier). D.
- E. Add lines B, C, and D and write in the total E. \$25,000

Note. Compare the amount on line E to your base amount for your filing status. If the amount on line E equals or is less than the base amount for your filing status, none of your benefits are taxable this year. If the amount on line E is more than your base amount, some of your benefits may be taxable. You then need to complete Worksheet 1 in Publication 915 (or the Social Security Benefits Worksheet in your tax form instruction booklet).

Who is taxed. The person who has the legal right to receive the benefits must determine whether the benefits are taxable. For example, if you and your child receive benefits, but the check for your child is made out in your name, you must use only your part of the benefits to see whether any benefits are taxable to you. One-half of the part that belongs to your child must be added to your child's other income to see whether any of those benefits are taxable to your child.

Repayment of benefits. Any repayment of benefits you made during 2004 must be subtracted from the gross benefits you received in 2004. It does not matter whether the repayment was for a benefit you received in 2004 or in an earlier year. If you repaid more than the gross benefits you received in 2004, see *Repayments More Than Gross Benefits*, later.

Your gross benefits are shown in box 3 of Form SSA-1099 or RRB-1099. Your repayments are shown in box 4. The amount in box 5 shows your net benefits for 2004 (box 3 minus box 4). Use the amount in box 5 to figure whether any of your benefits are taxable.

Tax withholding and estimated tax. You can choose to have federal income tax withheld from your social security benefits and/or the SSEB portion of your tier 1 railroad retirement benefits. If you choose to do this, you must complete a Form W-4V. You can choose withholding at 7%, 10%, 15%, or 25% of your total benefit payment.

If you do not choose to have income tax withheld, you may have to request additional withholding from other income or pay estimated

tax during the year. For details, get Publication 505, Tax Withholding and Estimated Tax, or the instructions for Form 1040-ES.

How To Report Your Benefits

If part of your benefits are taxable, you must use Form 1040 or Form 1040A. You cannot use Form 1040EZ.

Reporting on Form 1040. Report your net benefits (the amount in box 5 of your Form SSA-1099 or Form RRB-1099) on line 20a and the taxable part on line 20b. If you are married filing separately and you lived apart from your spouse for all of 2004, also enter "D" to the right of the word "benefits" on line 20a.

Reporting on Form 1040A. Report your net benefits (the amount in box 5 of your Form SSA-1099 or Form RRB-1099) on line 14a and the taxable part on line 14b. If you are married filing separately and you lived apart from your spouse for all of 2004, also enter "D" to the right of the word "benefits" on line 14a.

Benefits not taxable. If none of your benefits are taxable, do not report any of them on your tax return. But if you are married filing separately and you lived apart from your spouse for all of 2004, make the following entries. On Form 1040, enter "D" to the right of the word "benefits" on line 20a and "-0-" on line 20b. On Form 1040A, enter "D" to the right of the word "benefits" on line 14a and "-0-" on line 14b.

How Much Is Taxable?

If part of your benefits are taxable, how much is taxable depends on the total amount of your benefits and other income. Generally, the higher that total amount, the greater the taxable part of your benefits.

Maximum taxable part. Generally, up to 50% of your benefits will be taxable. However, up to 85% of your benefits can be taxable if either of the following situations applies to you.

- 1. The total of one-half of your benefits and all your other income is more than \$34,000 (\$44,000 if you are married filing jointly).
- 2. You are married filing separately and lived with your spouse at any time during 2004.

Which worksheet to use. A worksheet to figure your taxable benefits is in the instructions for your Form 1040 or Form 1040A. You can use either that worksheet or Worksheet 1 in Publication 915, unless any of the following situations applies to you.

 You contributed to a traditional individual retirement arrangement (IRA) and you or your spouse is covered by a retirement plan at work. In this situation, you must use the special worksheets in Appendix B of Publication 590 to figure both your IRA deduction and your taxable benefits.

- Situation (1) does not apply and you take an exclusion for interest from qualified U.S. savings bonds (Form 8815), for adoption benefits (Form 8839), for foreign earned income or housing (Form 2555 or Form 2555-EZ), or for income earned by bona fide residents of American Samoa (Form 4563) or Puerto Rico. In this situation, you must use Worksheet 1 in Publication 915 to figure your taxable benefits.
- You received a lump-sum payment for an earlier year. In this situation, also complete Worksheet 2 or 3 and Worksheet 4 in Publication 915. See Lump-sum election.

Lump-sum election. You must include the taxable part of a lump-sum (retroactive) payment of benefits received in 2004 in your 2004 income, even if the payment includes benefits for an earlier year.



This type of lump-sum benefit payment should not be confused with the lump-sum death benefit that both the

SSA and RRB pay to many of their beneficiaries. No part of the lump-sum death benefit is subject to tax.

Generally, you use your 2004 income to figure the taxable part of the total benefits received in 2004. However, you may be able to figure the taxable part of a lump-sum payment for an earlier year separately, using your income for the earlier year. You can elect this method if it lowers your taxable benefits.

Making the election. If you received a lump-sum benefit payment in 2004 that includes benefits for one or more earlier years, follow the instructions in Publication 915 under *Lump-Sum Election* to see whether making the election will lower your taxable benefits. That discussion also explains how to make the election.



Because the earlier year's taxable benefits are included in your 2004 income, no adjustment is made to the earlier

year's return. Do not file an amended return for the earlier year.

Examples

The following are a few examples you can use as a guide to figure the taxable part of your benefits.

Example 1. George White is single and files Form 1040 for 2004. He received the following income in 2004:

Fully taxable pension	\$18,600
Wages from part-time job	9,400
Taxable interest income	990
Total	\$28,990

George also received social security benefits during 2004. The Form SSA-1099 he received in January 2005 shows \$5,980 in box 5. To figure his taxable benefits, George completes the worksheet shown here.

Worksheet 1. Figuring Your Taxable Benefits

your Forms SSA-1099 and RRB-1099 . . . \$5,980

1. Enter the total amount from box 5 of ALL

Note. If line 1 is zero or less, stop here; none of your benefits are taxable. Otherwise, go to line 2.
 Enter one-half of line 1
Form 1040A: Lines 7, 8a, 8b, 9a, 10, 11b, 12b, and 13
 30), Foreign earned income or housing (Form 2555, lines 43 and 48, or Form 2555-EZ, line 18), and Certain income of bona fide residents of American Samoa (Form 4563, line 15) or Puerto Rico Form 1040A filers: Enter the total of
any exclusions for qualified U.S. savings bond interest (Form 8815, line 14) or for adoption benefits (Form 8839, line 30)
6. Form 1040 filers: Enter the amount from Form 1040, line 35, minus any amounts on Form 1040, lines 26 and 27 Form 1040A filers: Enter the amount from Form 1040A, line 20, minus any amounts on Form 1040A, lines 18 and 19.
 7. Is the amount on line 6 less than the amount on line 5? No. Stop None of your benefits are taxable. Yes. Subtract line 6 from line 5 31,980
8. If you are: Married filing jointly, enter \$32,000 Single, head of household, qualifying widow(er), or married filing separately and you lived apart from your spouse for all of 2004, enter \$25,000
line 7 by 85% (.85) and enter the result on line 16. Then go to line 17. 9. Is the amount on line 8 less than the amount on line 7?
No. None of your benefits are taxable. Do not enter any amounts on Form 1040, line 20a or 20b, or on Form 1040A, line 14a or 14b. But if you are married filing separately and you lived apart from your spouse for all of 2004, enter -0- on Form 1040, line 20b, or on Form 1040A, line 14b.
Yes. Subtract line 8 from line 7
11. Subtract line 10 from line 9. If zero or less, enter -0
13. Enter one-half of line 12 3,490 14. Enter the smaller of line 2 or line 13 2,990 15. Multiply line 11 by 85% (.85). If line 11 is zero, enter -0- -0- 16. Add lines 14 and 15 2,990 17. Multiply line 1 by 85% (.85) 5,083

18.Taxable benefits. Enter the smaller of	
line 16 or line 17	\$2,990
 Enter the amount from line 1 above 	
on Form 1040, line 20a or on	
Form 1040A, line 14a.	
 Enter the amount from line 18 above 	
on Form 1040, line 20b or on	
Form 1040A, line 14b.	

The amount on line 18 of George's worksheet shows that \$2,990 of his social security benefits is taxable. On line 20a of his Form 1040, George enters his net benefits of \$5,980. On line 20b, he enters his taxable part of \$2,990.

Example 2. Ray and Alice Hopkins file a joint return on Form 1040A for 2004. Ray is retired and received a fully taxable pension of \$15,500. He also received social security benefits, and his Form SSA-1099 for 2004 shows net benefits of \$5,600 in box 5. Alice worked during the year and had wages of \$14,000. She made a deductible payment to her IRA account of \$1,000. Ray and Alice have two savings accounts with a total of \$250 in interest income. They complete Worksheet 1 and find that none of Ray's social security benefits are taxable. They leave lines 14a and 14b of their Form 1040A blank.

Worksheet 1. Figuring Your Taxable Benefits

	your Forms SSA-1099 and RRB-1099	\$5,600
No	te. If line 1 is zero or less, stop here; none	
of y	our benefits are taxable. Otherwise, go to	
line	⊋2.	
2.	Enter one-half of line 1	2,800
3.	Enter the total of the amounts from:	
	Form 1040: Lines 7, 8a, 8b, 9a, 10-14,	
	15b, 16b, 17-19, and 21.	
	Form 1040A: Lines 7, 8a, 8b, 9a, 10,	
	11b, 12b, and 13	29,750
4.	Form 1040 filers: Enter the total of any	
	exclusions/adjustments for:	
	 Qualified U.S. savings bond 	
	interest (Form 8815, line 14),	
	 Adoption benefits (Form 8839, line 	
	30),	
	Foreign earned income or housing	
	(Form 2555, lines 43 and 48, or	
	Form 2555-EZ, line 18), and	
	 Certain income of bona fide 	
	residents of American	
	Samoa (Form 4563, line 15)	
	or Puerto Rico	
	Form 1040A filers: Enter the total of	
	any exclusion for qualified U.S. savings	
	bond interest (Form 8815, line 14) or for	
	adoption benefits (Form 8839, line 30).	0-
	Add lines 2, 3, and 4	32,550
6.	Form 1040 filers: Enter the amount from	
	Form 1040, line 35, minus any amounts on	
	Form 1040, lines 26 and 27	
	Form 1040A filers: Enter the amount from	
	Form 1040A, line 20, minus any amounts	4 000
_	on Form 1040A, lines 18 and 19	1,000
7.	Is the amount on line 6 less than the	
	amount on line 5?	
	No. None of your benefits are taxable.	
	Yes. Subtract line 6 from line 5	31.550
8.		
	Married filing jointly, enter \$32,000	
	Single, head of household, qualifying	
	widow(er), or married filing separately	
	and you lived apart from your spouse	
	for all of 2004, enter \$25,000	32,000

Note: If you are married filing separately and you lived with your spouse at any time in 2004, skip lines 8 through 15; multiply line 7 by 85% (.85) and enter the result on line 16. Then go to line 17.

9. Is the amount on line 8 less than the amount on line 7?

No. STOP None of your benefits are taxable. Do not enter any amounts on Form 1040, line 20a or 20b, or on Form 1040A, line 14a or 14b. But if you are married filing separately and you lived apart from your spouse for all of 2004, enter -0- on Form 1040, line 20b, or on Form 1040A, line 14b.

Yes. Subtract line 8 from line 7

10. Enter \$12,000 if married filing jointly; \$9,000 if single, head of household, qualifying widow(er), or married filing separately and you lived apart from your spouse for all of 2004

- **12.** Enter the **smaller** of line 9 or line 10 **13.** Enter one-half of line 12
- **14.** Enter the **smaller** of line 2 or line 13 **15.** Multiply line 11 by 85% (.85). If line 11 is
- **18. Taxable benefits.** Enter the **smaller** of line 16 or line 17
- Enter the amount from line 1 above on Form 1040, line 20a or on Form 1040A, line 14a.
- Enter the amount from line 18 above on Form 1040, line 20b or on Form 1040A, line 14b.

Example 3. Joe and Betty Johnson file a joint return on Form 1040 for 2004. Joe is a retired railroad worker and in 2004 received the social security equivalent benefit (SSEB) portion of tier 1 railroad retirement benefits. Joe's Form RRB-1099 shows \$10,000 in box 5. Betty is a retired government worker and receives a fully taxable pension of \$38,000. They had \$2,300 in interest income plus interest of \$200 on a qualified U.S. savings bond. The savings bond interest qualified for the exclusion. Thus, they have a total income of \$40,300 (\$38,000 + \$2,300). They figure their taxable benefits by completing Worksheet 1.

Worksheet 1. Figuring Your Taxable Benefits

Enter the total amount from box 5 of ALL your Forms SSA-1099 and RRB-1099	\$10,000
Note. If line 1 is zero or less, stop here; none	
of your benefits are taxable. Otherwise, go to	
line 2.	
2. Enter one-half of line 1	5,000
3. Enter the total of the amounts from:	
Form 1040: Lines 7, 8a, 8b, 9a, 10-14,	
15b, 16b, 17-19, and 21.	
Form 1040A: Lines 7, 8a, 8b, 9a, 10,	
11b, 12b, and 13	40,300
4. Form 1040 filers: Enter the total of any	
exclusions/adjustments for:	
 Qualified U.S. savings bond 	
interest (Form 8815, line 14),	
 Adoption benefits (Form 8839, line 	
30),	
 Foreign earned income or housing 	
(Form 2555, lines 43 and 48, or	
Form 2555-EZ, line 18), and	
 Certain income of bona fide 	
residents of American	
Compo (Form 4EG2 line 1E)	

or Puerto Rico

	Form 1040A filers: Enter the total of	
	any exclusion for qualified U.S. savings	
	bond interest (Form 8815, line 14) or	
	for adoption benefits (Form 8839, line	
	30)	200
5.	Add lines 2, 3, and 4	45,500
6.		
	Form 1040, line 35, minus any amounts	
	on Form 1040, lines 26 and 27	
	Form 1040A filers: Enter the amount	
	from Form 1040A, line 20, minus any	
	amounts on Form 1040A, lines 18 and	0
7	19	-0-
7.	amount on line 5?	
	No. STOP None of your benefits are taxable.	
	Yes. Subtract line 6 from line 5	45,500
8.	. If you are:	
	 Married filing jointly, enter \$32,000 	
	• Single, head of household, qualifying	
	widow(er), or married filing	
	separately and you lived apart from	
	your spouse for all of 2004, enter	
	1	32,000
	Note: If you are married filing separately	
	and you lived with your spouse at any	
	time in 2004, skip lines 8 through 15;	
	multiply line 7 by 85% (.85) and enter the	
	result on line 16. Then go to line 17	
9.	Is the amount on line 8 less than the	
	amount on line 7?	
	No. Stop None of your benefits are	
	taxable. Do not enter any amounts on	
	Form 1040, line 20a or 20b, or on Form	
	1040A, line 14a or 14b. But if you are	
	married filing separately and you lived	
	apart from your spouse for all of 2004,	
	enter -0- on Form 1040, line 20b, or on	
	Form 1040A, line 14b.	
		13,500
10.	Enter \$12,000 if married filing jointly;	
	\$9,000 if single, head of household,	
	qualifying widow(er), or married filing	
	separately and you lived apart from your	12.000
11	spouse for all of 2004	12,000
11.	Subtract line 10 from line 9. If zero or less, enter -0	1,500
12	Enter the smaller of line 9 or line 10	12,000
	Enter one-half of line 12	6,000
	Enter the smaller of line 2 or line 13	5,000
	Multiply line 11 by 85% (.85). If line 11 is	3,000
13.	zoro ontor O	1,275
16	Add lines 14 and 15	6,275
	Multiply line 1 by 85% (.85)	8,500
	Taxable benefits. Enter the smaller of	
	line 16 or line 17	\$6,275
	Enter the amount from line 1 above	
	on Form 1040, line 20a or on	
	Form 1040A, line 14a.	
	• Enter the amount from line 18 above	
	on Form 1040, line 20b or on	
	Form 1040A line 14h	

More than 50% of Joe's net benefits are taxable because the income on line 7 of the worksheet (\$45,500) is more than \$44,000. Joe and

Form 1040A, line 14b.

Betty enter \$10,000 on line 20a, Form 1040, and \$6,275 on line 20b, Form 1040.

Deductions Related to Your Benefits

You may be entitled to deduct certain amounts related to the benefits you receive.

Disability payments. You may have received disability payments from your employer or an insurance company that you included as income on your tax return in an earlier year. If you received a lump-sum payment from SSA or RRB, and you had to repay the employer or insurance company for the disability payments, you can take an itemized deduction for the part of the payments you included in gross income in the earlier year. If the amount you repay is more than \$3,000, you may be able to claim a tax credit instead. Claim the deduction or credit in the same way explained under *Repayments More Than Gross Benefits*, later.

Legal expenses. You can usually deduct legal expenses that you pay or incur to produce or collect taxable income or in connection with the determination, collection, or refund of any tax.

Legal expenses for collecting the taxable part of your benefits are deductible as a miscellaneous itemized deduction on line 22, Schedule A (Form 1040).

Repayments More Than Gross Benefits

In some situations, your Form SSA-1099 or Form RRB-1099 will show that the total benefits you repaid (box 4) are more than the gross benefits (box 3) you received. If this occurred, your net benefits in box 5 will be a negative figure (a figure in parentheses) and none of your benefits will be taxable. If you receive more than one form, a negative figure in box 5 of one form is used to offset a positive figure in box 5 of another form for that same year.

If you have any questions about this negative figure, contact your local SSA office or your local RRB field office.

Joint return. If you and your spouse file a joint return, and your Form SSA-1099 or RRB-1099 has a negative figure in box 5, but your spouse's does not, subtract the amount in box 5 of your form from the amount in box 5 of your spouse's form. You do this to get your net benefits when figuring if your combined benefits are taxable.

Example. John and Mary file a joint return for 2004. John received Form SSA-1099 showing \$3,000 in box 5. Mary also received Form SSA-1099 and the amount in box 5 was (\$500). John and Mary will use \$2,500 (\$3,000 minus \$500) as the amount of their net benefits when figuring if any of their combined benefits are taxable.

Repayment of benefits received in an earlier year. If the total amount shown in box 5 of all of your Forms SSA-1099 and RRB-1099 is a negative figure, you can take an itemized deduction for the part of this negative figure that represents benefits you included in gross income in an earlier year.

Deduction \$3,000 or less. If this deduction is \$3,000 or less, it is subject to the 2%-of-adjusted-gross-income limit that applies to certain miscellaneous itemized deductions. Claim it on Schedule A (Form 1040), line 22.

Deduction more than \$3,000. If this deduction is more than \$3,000, you should figure your tax two ways:

- Figure your tax for 2004 with the itemized deduction included on Schedule A line 27.
- 2. Figure your tax for 2004 in the following steps.
 - a. Figure the tax without the itemized deduction included on Schedule A line 27.
 - b. For each year after 1983 for which part of the negative figure represents a repayment of benefits, refigure your taxable benefits as if your total benefits for the year were reduced by that part of the negative figure. Then refigure the tax for that year.
 - Subtract the total of the refigured tax amounts in (b) from the total of your actual tax amounts.
 - d. Subtract the result in (c) from the result in (a).

Compare the tax figured in methods (1) and (2). Your tax for 2004 is the smaller of the two amounts. If method (1) results in less tax, take the itemized deduction on line 27, Schedule A (Form 1040). If method (2) results in less tax, claim a credit for the amount from step 2(c) above on line 69 of Form 1040 and write "I.R.C. 1341" in the margin to the left of line 69. If both methods produce the same tax, deduct the repayment on Schedule A (Form 1040), line 27.

13.

Other Income

What's New

Education loan repayment assistance. Beginning in 2004, education loan repayments made under the National Health Service Corps Loan Repayment Program (NHSC Loan Repayment Program) or a state education loan repayment program eligible for funds under the Public Health Service Act are not taxable if you agree to provide primary health services in health professional shortage areas. For more information, see Publication 970.

Unlawful discrimination claims. You may be able to take a deduction for attorney fees and court costs paid after October 22, 2004, for actions settled or decided after that date involving a claim of unlawful discrimination, a claim against the United States Government, or a claim made under section 1862(b)(3)(A) of the Social Security Act, but only up to the amount included in gross income for the tax year from such claim. For more information, see Publication 525.

Health savings accounts (HSAs). Beginning in 2004, you may be able to make tax-deductible contributions to a health savings account to pay qualified medical expenses. Amounts from HSAs used for qualified medical expenses are not includible in gross income. Amounts from HSAs not used for qualified medical expenses are includible in income. HSAs are discussed in Publication 969, Health Savings Accounts and Other Tax-Favored Health Plans.

Smallpox vaccine injuries. If you are an eligible individual who receives benefits under the Smallpox Emergency Personnel Protection Act of 2003 for a covered injury resulting from a covered countermeasure, you can exclude the payment from your income (to the extent it is not allowed as a medical and dental expense deduction on Schedule A (Form 1040)). Eligible individuals include health care workers, emergency personnel, and first responders in a smallpox emergency, who have received a smallpox vaccination.

Introduction

This chapter discusses many kinds of income and explains whether they are taxable or non-taxable.

- Income that is taxable must be reported on your tax return and is subject to tax.
- Income that is nontaxable may have to be shown on your tax return but is not taxable.

This chapter begins with discussions of the following income items.

- Bartering.
- · Canceled debts.
- Life insurance proceeds.
- · Partnership income.
- S Corporation income.
- Recoveries (including state income tax refunds).
- · Rents from personal property.
- Repayments.
- · Royalties.
- Unemployment benefits.
- Welfare and other public assistance benefits.

These discussions are followed by brief discussions of many income items arranged in alphabetical order.

You must include on your return all income you receive in the form of money, property, and services unless the tax law states that you do not include them. Some items, however, are only partly excluded from income.

Useful Items

You may want to see:

Publication

- ☐ 525 Taxable and Nontaxable Income
- ☐ 544 Sales and Other Dispositions of Assets
- □ 550 Investment Income and Expenses

Bartering

Bartering is an exchange of property or services. You must include in your income, at the time received, the fair market value of property or services you receive in bartering. If you exchange services with another person and you both have agreed ahead of time as to the value of the services, that value will be accepted as fair market value unless the value can be shown to be otherwise.

Generally, you report this income on Schedule C, Profit or Loss From Business, or Schedule C-EZ, Net Profit From Business (Form 1040). However, if the barter involves an exchange of something other than services, such as in *Example 3* below, you may have to use another form or schedule instead.

Example 1. You are a self-employed attorney who performs legal services for a client, a small corporation. The corporation gives you shares of its stock as payment for your services. You must include the fair market value of the shares in your income on Schedule C or Schedule C-EZ (Form 1040) in the year you receive them.

Example 2. You are self-employed and a member of a barter club. The club uses "credit units" as a means of exchange. It adds credit units to your account for goods or services you

provide to members, which you can use to purchase goods and services offered by other members of the barter club. The club subtracts credit units from your account when you receive goods or services from other members. You must include in your income the value of the credit units that are added to your account, even though you may not actually receive goods or services from other members until a later tax year.

Example 3. You own a small apartment building. In return for 6 months rent-free use of an apartment, an artist gives you a work of art she created. You must report as rental income on Schedule E, Supplemental Income and Loss (Form 1040), the fair market value of the artwork, and the artist must report as income on Schedule C or Schedule C-EZ (Form 1040) the fair rental value of the apartment.

Form 1099-B from barter exchange. If you exchanged property or services through a barter exchange, Form 1099-B, Proceeds From Broker and Barter Exchange Transactions, or a similar statement from the barter exchange should be sent to you by January 31, 2005. It should show the value of cash, property, services, credits, or scrip you received from exchanges during 2004. The IRS will also receive a copy of Form 1099-B.

Canceled Debts

Generally, if a debt you owe is canceled or forgiven, other than as a gift or bequest, you must include the canceled amount in your income. You have no income from the canceled debt if it is intended as a gift to you. A debt includes any indebtedness for which you are liable or which attaches to property you hold.

If the debt is a nonbusiness debt, report the canceled amount on Form 1040, line 21. If it is a business debt, report the amount on Schedule C or Schedule C-EZ (Form 1040) (or on Schedule F, Profit or Loss From Farming (Form 1040), if the debt is farm debt and you are a farmer).

Form 1099-C. If a Federal Government agency, financial institution, or credit union cancels or forgives a debt you owe of \$600 or more, you will receive a Form 1099-C, Cancellation of Debt. The amount of the canceled debt is shown in box 2.

Interest included in canceled debt. If any interest is forgiven and included in the amount of canceled debt in box 2, the amount of interest will also be shown in box 3. Whether or not you must include the interest portion of the canceled debt in your income depends on whether the interest would be deductible if you paid it. See Deductible debt, under Exceptions, later.

If the interest would not be deductible (such as interest on a personal loan), include in your income the amount from Form 1099-C, box 2. If the interest would be deductible (such as on a business loan), include in your income the net amount of the canceled debt (the amount shown in box 2 less the interest amount shown in box 3).

Discounted mortgage loan. If your financial institution offers a discount for the early payment of your mortgage loan, the amount of the dis-

count is canceled debt. You must include the canceled amount in your income.

Mortgage relief upon sale or other disposition. If you are personally liable for a mortgage (recourse debt), and you are relieved of the mortgage when you dispose of the property, you may realize gain or loss up to the fair market value of the property. To the extent the mortgage discharge exceeds the fair market value of the property, it is income from discharge of indebtedness unless it qualifies for exclusion under *Excluded debt*, later. Report any income from discharge of indebtedness on nonbusiness debt that does not qualify for exclusion as other income on Form 1040, line 21.

If you are not personally liable for a mortgage (nonrecourse debt), and you are relieved of the mortgage when you dispose of the property (such as through foreclosure or repossession), that relief is included in the amount you realize. You may have a taxable gain if the amount you realize exceeds your adjusted basis in the property. Report any gain on nonbusiness property as a capital gain.

See Foreclosures and Repossessions in Publication 544 for more information.

Stockholder debt. If you are a stockholder in a corporation and the corporation cancels or forgives your debt to it, the canceled debt is a constructive distribution that is generally dividend income to you. For more information, see Publication 542, Corporations.

If you are a stockholder in a corporation and you cancel a debt owed to you by the corporation, you generally do not realize income. This is because the canceled debt is considered as a contribution to the capital of the corporation equal to the amount of debt principal that you canceled.

Exceptions

There are several exceptions to the inclusion of canceled debt in income. These are explained next.

Student loans. Certain student loans contain a provision that all or part of the debt incurred to attend the qualified educational institution will be canceled if you work for a certain period of time in certain professions for any of a broad class of employers.

You do not have income if your student loan is canceled after you agreed to this provision and then performed the services required. To qualify, the loan must have been made by:

- The Federal Government, a state or local government, or an instrumentality, agency, or subdivision thereof,
- A tax-exempt public benefit corporation that has assumed control of a state, county, or municipal hospital, and whose employees are considered public employees under state law, or
- 3. An educational institution:
 - Under an agreement with an entity described in (1) or (2) that provided the funds to the institution to make the loan, or
 - b. As part of a program of the institution designed to encourage students to

serve in occupations or areas with unmet needs and under which the services provided are for or under the direction of a governmental unit or a tax-exempt section 501(c)(3) organization.

Section 501(c)(3) organizations are defined in Publication 525.

A loan to refinance a qualified student loan will also qualify if it was made by an educational institution or a tax-exempt 501(a) organization under its program designed as described in (3)(b) above.

Deductible debt. You do not have income from the cancellation of a debt if your payment of the debt would be deductible. This exception applies only if you use the cash method of accounting. For more information, see chapter 5 of Publication 334, Tax Guide for Small Business.

Price reduced after purchase. Generally, if the seller reduces the amount of debt you owe for property you purchased, you do not have income from the reduction. The reduction of the debt is treated as a purchase price adjustment and reduces your basis in the property.

Excluded debt. Do not include a canceled debt in your gross income in the following situations.

- The debt is canceled in a bankruptcy case under title 11 of the U.S. Code. See Publication 908, Bankruptcy Tax Guide.
- The debt is canceled when you are insolvent. However, you cannot exclude any amount of canceled debt that is more than the amount by which you are insolvent.
 See Publication 908.
- The debt is qualified farm debt and is canceled by a qualified person. See chapter 4 of Publication 225, Farmer's Tax Guide.
- The debt is qualified real property business debt. See chapter 5 of Publication 334.
- The cancellation is intended as a gift.

Education Loan Repayment Assistance

Beginning in 2004, education loan repayments made to you by the National Health Service Corps Loan Repayment Program (NHSC Loan Repayment Program) or a state education loan repayment program eligible for funds under the Public Health Service Act are not taxable if you agree to provide primary health services in health professional shortage areas. For more information, see Publication 970.

Life Insurance Proceeds

Life insurance proceeds paid to you because of the death of the insured person are not taxable

unless the policy was turned over to you for a price. This is true even if the proceeds were paid under an accident or health insurance policy or an endowment contract.

Proceeds not received in installments. If death benefits are paid to you in a lump sum or other than at regular intervals, include in your income only the benefits that are more than the amount payable to you at the time of the insured person's death. If the benefit payable at death is not specified, you include in your income the benefit payments that are more than the present value of the payments at the time of death.

Proceeds received in installments. If you receive life insurance proceeds in installments, you can exclude part of each installment from your income.

To determine the excluded part, divide the amount held by the insurance company (generally the total lump sum payable at the death of the insured person) by the number of installments to be paid. Include anything over this excluded part in your income as interest.

Surviving spouse. If your spouse died before October 23, 1986, and insurance proceeds paid to you because of the death of your spouse are received in installments, you can exclude up to \$1,000 a year of the interest included in the installments. If you remarry, you can continue to take the exclusion.

More information. For more information, see *Life Insurance Proceeds* in Publication 525.

Surrender of policy for cash. If you surrender a life insurance policy for cash, you must include in income any proceeds that are more than the cost of the life insurance policy. In general, your cost (or investment in the contract) is the total of premiums that you paid for the life insurance policy, less any refunded premiums, rebates, dividends, or unrepaid loans that were not included in your income.

You should receive a Form 1099-R showing the total proceeds and the taxable part. Report these amounts on lines 16a and 16b of Form 1040 or lines 12a and 12b of Form 1040A.

Endowment Contract Proceeds

An endowment contract is a policy under which you are paid a specified amount of money on a certain date unless you die before that date, in which case, the money is paid to your designated beneficiary. Endowment proceeds paid in a lump sum to you at maturity are taxable only if the proceeds are more than the cost of the policy. To determine your cost, subtract any amount that you previously received under the contract and excluded from your income from the total premiums (or other consideration) paid for the contract. Include the part of the lump sum payment that is more than your cost in your income.

Public Safety Officer Killed in the Line of Duty

If you are a survivor of a public safety officer who was killed in the line of duty, you may be able to

exclude from income certain amounts you receive.

For this purpose, the term public safety officer includes law enforcement officers, firefighters, chaplains, and rescue squad and ambulance crew members. See Publication 559 for more information.

Accelerated Death Benefits

Certain amounts paid as accelerated death benefits under a life insurance contract or viatical settlement before the insured's death are excluded from income if the insured is terminally or chronically ill.

Viatical settlement. This is the sale or assignment of any part of the death benefit under a life insurance contract to a viatical settlement provider. A viatical settlement provider is a person who regularly engages in the business of buying or taking assignment of life insurance contracts on the lives of insured individuals who are terminally or chronically ill and who meets the requirements of section 101(g)(2)(B) of the Internal Revenue Code.

Exclusion for terminal illness. Accelerated death benefits are fully excludable if the insured is a terminally ill individual. This is a person who has been certified by a physician as having an illness or physical condition that can reasonably be expected to result in death within 24 months from the date of the certification.

Exclusion for chronic illness. If the insured is a chronically ill individual who is not terminally ill, accelerated death benefits paid on the basis of costs incurred for qualified long-term care services are fully excludable. Accelerated death benefits paid on a *per diem* or other periodic basis are excludable up to a limit. This limit applies to the total of the accelerated death benefits and any periodic payments received from long-term care insurance contracts. For information on the limit and the definitions of chronically ill individual and long-term care insurance contracts, see *Long-Term Care Insurance Contracts* under *Sickness and Injury Benefits* in chapter 6.

Exception. The exclusion does not apply to any amount paid to a person (other than the insured) who has an insurable interest in the life of the insured because the insured:

- Is a director, officer, or employee of the person, or
- Has a financial interest in the person's business.

Form 8853. To claim an exclusion for accelerated death benefits made on a *per diem* or other periodic basis, you must file Form 8853, Archer MSAs and Long-term Care Insurance Contracts, with your return. You do not have to file Form 8853 to exclude accelerated death benefits paid on the basis of actual expenses incurred.

Partnership Income

A partnership generally is not a taxable entity. The income, gains, losses, deductions, and credits of a partnership are passed through to the partners based on each partner's distributive share of these items.

Schedule K-1 (Form 1065). Although a partnership generally pays no tax, it must file an information return on Form 1065, U.S. Return of Partnership Income, and send Schedule K-1 (Form 1065) to each partner. In addition, the partnership will send each partner a copy of the Partner's Instructions for Schedule K-1 (Form 1065) to help each partner report his or her share of the partnership's income, deductions, credits, and tax preference items.



Keep Schedule K-1 (Form 1065) for your records. Do not attach it to your Form 1040.

For more information on partnerships, see Publication 541, Partnerships.

S Corporation Income

In general, an S corporation does not pay tax on its income. Instead, the income, losses, deductions, and credits of the corporation are passed through to the shareholders based on each shareholder's *pro rata* share.

Schedule K-1 (Form 1120S). An S corporation must file a return on Form 1120S, U.S. Income Tax Return for an S Corporation, and send Schedule K-1 (Form 1120S) to each shareholder. In addition, the S corporation will send each shareholder a copy of the Shareholder's Instructions for Schedule K-1 (Form 1120S) to help each shareholder report his or her share of the S corporation's income, losses, credits, and deductions.



Keep Schedule K-1 (Form 1120S) for your records. Do not attach it to your Form 1040.

For more information on S corporations and their shareholders, see the instructions for Form 1120S.

Recoveries

A recovery is a return of an amount you deducted or took a credit for in an earlier year. The most common recoveries are refunds, reimbursements, and rebates of deductions itemized on Schedule A (Form 1040). You may also have recoveries of non-itemized deductions (such as payments on previously deducted bad debts) and recoveries of items for which you previously claimed a tax credit.

Tax benefit rule. You must include a recovery in your income in the year you receive it up to the amount by which the deduction or credit you took for the recovered amount reduced your tax in the earlier year. For this purpose, any increase to an amount carried over to the current year that resulted from the deduction or credit is

considered to have reduced your tax in the earlier year. For more information, see Publication 525

Federal income tax refund. Refunds of federal income taxes are not included in your income because they are never allowed as a deduction from income.

State income tax refund. If you received a state or local income tax refund (or credit or offset) in 2004, you generally must include it in income if you deducted the tax in an earlier year. The payer should send Form 1099-G, Certain Government Payments, to you by January 31, 2005. The IRS will also receive a copy of the Form 1099-G. Use the State and Local Income Tax Refund Worksheet in the 2004 Form 1040 Instructions for line 10 to figure the amount (if any) to include in your income.

Mortgage interest refund. If you received a refund or credit in 2004 of mortgage interest paid in an earlier year, the amount should be shown on your Form 1098, box 3, Mortgage Interest Statement. Do not subtract the refund amount from the interest you paid in 2004. You may have to include it in your income under the rules explained in the following discussions.

Interest on recovery. Interest on any of the amounts you recover must be reported as interest income in the year received. For example, report any interest you received on state or local income tax refunds on Form 1040, line 8a.

Recovery and expense in same year. If the refund or other recovery and the expense occur in the same year, the recovery reduces the deduction or credit and is not reported as income.

Recovery for 2 or more years. If you receive a refund or other recovery that is for amounts you paid in 2 or more separate years, you must allocate, on a *pro rata* basis, the recovered amount between the years in which you paid it. This allocation is necessary to determine the amount of recovery from any earlier years and to determine the amount, if any, of your allowable deduction for this item for the current year. For information on how to compute the allocation, see *Recoveries* in Publication 525.

Itemized Deduction Recoveries

If you recover any amount that you deducted in an earlier year on Schedule A (Form 1040), you generally must include the full amount of the recovery in your income in the year you receive it.

Where to report. Enter your state or local income tax refund on Form 1040, line 10, and the total of all other recoveries as other income on Form 1040, line 21. You cannot use Form 1040A or Form 1040EZ.

Standard deduction limit. You generally are allowed to claim the standard deduction if you do not itemize your deductions. Only your itemized deductions that are more than your standard deduction are subject to the recovery rule (unless you are required to itemize your deductions). If your total deductions on the earlier year return were not more than your income for that year, include in your income this year the lesser of:

- Your recoveries, or
- The amount by which your itemized deductions exceeded the standard deduction.

Example. For 2003, you filed a joint return. Your taxable income was \$60,000 and you were not entitled to any tax credits. Your standard deduction was \$9,500, and you had itemized deductions of \$11,000. In 2004, you received the following recoveries for amounts deducted on your 2003 return:

Medical expenses	\$200
State and local income tax refund	400
Refund of mortgage interest	325
Total recoveries	\$925

None of the recoveries were more than the deductions taken for 2003.

Your total recoveries are less than the amount by which your itemized deductions exceeded the standard deduction (\$11,000 - 9,500 = \$1,500), so you must include your total recoveries in your income for 2004. Report the state and local income tax refund of \$400 on Form 1040, line 10, and the balance of your recoveries, \$525, on Form 1040, line 21.

Standard deduction for earlier years. To determine if amounts recovered in 2004 must be included in your income, you must know the standard deduction for your filing status for the year the deduction was claimed. Standard deduction amounts for 2003, 2002, and 2001 are in Publication 525.

Example. You filed a joint return for 2003 with taxable income of \$45,000. Your itemized deductions were \$10,350. The standard deduction that you could have claimed was \$9,500. In 2004 you recovered \$2,400 of your 2003 itemized deductions. None of the recoveries were more than the actual deductions for 2003. Include \$850 of the recoveries in your 2004 income. This is the smaller of your recoveries (\$2,400) or the amount by which your itemized deductions were more than the standard deduction (\$10,350 – 9,500 = \$850).

Recovery limited to deduction. You do not include in your income any amount of your recovery that is more than the amount you deducted in the earlier year. The amount you include in your income is limited to the smaller of:

- The amount deducted on Schedule A (Form 1040), or
- The amount recovered.

Example. During 2003 you paid \$1,700 for medical expenses. From this amount you subtracted \$1,500, which was 7.5% of your adjusted gross income. Your actual medical expense deduction was \$200. In 2004, you received a \$500 reimbursement from your medical insurance for your 2003 expenses. The only amount of the \$500 reimbursement that must be included in your income for 2004 is \$200—the amount actually deducted.

Other recoveries. See *Recoveries* in Publication 525 if:

- You have recoveries of items other than itemized deductions, or
- You received a recovery for an item for which you claimed a tax credit (other than investment credit or foreign tax credit) in a prior year.

Rents from Personal Property

If you rent out personal property, such as equipment or vehicles, how you report your income and expenses is generally determined by:

- Whether or not the rental activity is a business, and
- Whether or not the rental activity is conducted for profit.

Generally, if your primary purpose is income or profit and you are involved in the rental activity with continuity and regularity, your rental activity is a business. See Publication 535 for details on deducting expenses for both business and not-for-profit activities.

Reporting business income and expenses.

If you are in the business of renting personal property, report your income and expenses on Schedule C or Schedule C-EZ (Form 1040). The form instructions have information on how to complete them.

Reporting nonbusiness income. If you are not in the business of renting personal property, report your rental income on Form 1040, line 21. List the type and amount of the income on the dotted line next to line 21.

Reporting nonbusiness expenses. If you rent personal property for profit, include your rental expenses in the total amount you enter on Form 1040, line 35. Also enter the amount and "PPR" on the dotted line next to line 35.

If you do not rent personal property for profit, your deductions are limited and you cannot report a loss to offset other income. See *Activity not for profit*, under *Other Income*, later.

Repayments

If you had to repay an amount that you included in your income in an earlier year, you may be able to deduct the amount repaid from your income for the year in which you repaid it. Or, if the amount you repaid is more than \$3,000, you may be able to take a credit against your tax for the year in which you repaid it. Generally, you can claim a deduction or credit only if the repayment qualifies as an expense or loss incurred in your trade or business or in a for-profit transaction.

Type of deduction. The type of deduction you are allowed in the year of repayment depends on the type of income you included in the earlier year. You generally deduct the repayment on the same form or schedule on which you previously reported it as income. For example, if you

reported it as self-employment income, deduct it as a business expense on Schedule C or Schedule C-EZ (Form 1040) or Schedule F (Form 1040). If you reported it as a capital gain, deduct it as a capital loss on Schedule D (Form 1040). If you reported it as wages, unemployment compensation, or other nonbusiness income, deduct it as a miscellaneous itemized deduction on Schedule A (Form 1040).

Repayment of \$3,000 or less. If the amount you repaid was \$3,000 or less, deduct it from your income in the year you repaid it. If you must deduct it as a miscellaneous itemized deduction, enter it on Schedule A (Form 1040), line 22.

Repayment over \$3,000. If the amount you repaid was more than \$3,000, you can deduct the repayment (see *Type of deduction*, earlier). However, you can instead choose to take a tax credit for the year of repayment if you included the income under a claim of right. This means that at the time you included the income, it appeared that you had an unrestricted right to it. If you qualify for this choice, figure your tax under both methods and compare the results. Use the method (deduction or credit) that results in less tax.

Method 1. Figure your tax for 2004 claiming a deduction for the repaid amount. If you must deduct it as a miscellaneous itemized deduction, enter it on Schedule A (Form 1040), line 27.

Method 2. Figure your tax for 2004 claiming a credit for the repaid amount. Follow these steps.

- 1. Figure your tax for 2004 without deducting the repaid amount.
- Refigure your tax from the earlier year without including in income the amount you repaid in 2004.
- 3. Subtract the tax in (2) from the tax shown on your return for the earlier year. This is the credit.
- Subtract the answer in (3) from the tax for 2004 figured without the deduction (Step 1).

If method 1 results in less tax, deduct the amount repaid. If method 2 results in less tax, claim a credit for the amount repaid on Form 1040, line 69, and enter "I.R.C. 1341" next to line 69.

An example of this computation can be found in Publication 525.

Repaid social security benefits. If you repaid social security benefits, see *Repayment of benefits* in chapter 12.

Royalties

Royalties from copyrights, patents, and oil, gas, and mineral properties are taxable as ordinary income.

You generally report royalties on Schedule E (Form 1040), Part I. However, if you hold an operating oil, gas, or mineral interest or are in business as a self-employed writer, inventor, artist, etc., report your income and expenses on Schedule C or Schedule C-EZ (Form 1040).

Copyrights and patents. Royalties from copyrights on literary, musical, or artistic works, and similar property, or from patents on inventions, are amounts paid to you for the right to use your work over a specified period of time. Royalties generally are based on the number of units sold, such as the number of books, tickets to a performance, or machines sold.

Oil, gas, and minerals. Royalty income from oil, gas, and mineral properties is the amount you receive when natural resources are extracted from your property. The royalties are based on units, such as barrels, tons, etc., and are paid to you by a person or company who leases the property from you.

Depletion. If you are the owner of an economic interest in mineral deposits or oil and gas wells, you can recover your investment through the depletion allowance. For information on this subject, see chapter 10 of Publication 535, Business Expenses.

Coal and iron ore. Under certain circumstances, you can treat amounts you receive from the disposal of coal and iron ore as payments from the sale of a capital asset, rather than as royalty income. For information about gain or loss from the sale of coal and iron ore, see Publication 544.

Sale of property interest. If you sell your complete interest in oil, gas, or mineral rights, the amount you receive is considered payment for the sale of section 1231 property, not royalty income. Under certain circumstances, the sale is subject to capital gain or loss treatment on Schedule D (Form 1040). For more information on selling section 1231 property, see chapter 3 of Publication 544.

If you retain a royalty, an overriding royalty, or a net profit interest in a mineral property for the life of the property, you have made a lease or a sublease, and any cash you receive for the assignment of other interests in the property is ordinary income subject to a depletion allowance.

Part of future production sold. If you own mineral property but sell part of the future production, you generally treat the money you receive from the buyer at the time of the sale as a loan from the buyer. Do not include it in your income or take depletion based on it.

When production begins, you include all the proceeds in your income, deduct all the production expenses, and deduct depletion from that amount to arrive at your taxable income from the property.

Unemployment Benefits

The tax treatment of unemployment benefits you receive depends on the type of program paying the benefits.

Unemployment compensation. You must include in your income all unemployment compensation you receive. You should receive a Form 1099-G, Certain Government Payments, showing the amount paid to you. Generally, you enter unemployment compensation on line 19 of Form

1040, line 13 of Form 1040A, or line 3 of Form 1040EZ.

Types of unemployment compensation. Unemployment compensation generally includes any amount received under an unemployment compensation law of the United States or of a state. It includes the following benefits.

- Benefits paid by a state or the District of Columbia from the Federal Unemployment Trust Fund.
- State unemployment insurance benefits.
- Railroad unemployment compensation benefits.
- Disability payments from a government program paid as a substitute for unemployment compensation. (Amounts received as workers' compensation for injuries or illness are not unemployment compensation. See chapter 6 for more information.)
- Trade readjustment allowances under the Trade Act of 1974.
- Unemployment assistance under the Disaster Relief and Emergency Assistance Act

Governmental program. If you contribute to a governmental unemployment compensation program and your contributions are not deductible, amounts you receive under the program are not included as unemployment compensation until you recover your contributions.

Repayment of unemployment compensation. If you repaid in 2004 unemployment compensation you received in 2004, subtract the amount you repaid from the total amount you received and enter the difference on line 19 of Form 1040, line 13 of Form 1040A, or line 3 of Form 1040EZ. On the dotted line next to your entry enter "Repaid" and the amount you repaid. If you repaid unemployment compensation in 2004 that you included in income in an earlier year, you can deduct the amount repaid on Schedule A (Form 1040), line 22, if you itemize deductions. If the amount is more than \$3,000, see Repayments, earlier.

Tax withholding. You can choose to have federal income tax withheld from your unemployment compensation. To make this choice, complete Form W-4V, Voluntary Withholding Request, and give it to the paying office. Tax will be withheld at 10% of your payment.



If you do not choose to have tax withheld from your unemployment compensation, you may be liable for

estimated tax. For more information on estimated tax, see chapter 5.

Supplemental unemployment benefits. Benefits received from an employer-financed fund (to which the employees did not contribute) are not unemployment compensation. They are taxable as wages and are subject to withholding for income tax. They may be subject to social security and Medicare taxes. For more information, see Supplemental Unemployment Benefits in section 5 of Publication 15-A, Employer's Supplemental Tax Guide. Report these pay-

ments on line 7 of Form 1040 or Form 1040A or on line 1 of Form 1040EZ.

Repayment of benefits. You may have to repay some of your supplemental unemployment benefits to qualify for trade readjustment allowances under the Trade Act of 1974. If you repay supplemental unemployment benefits in the same year you receive them, reduce the total benefits by the amount you repay. If you repay the benefits in a later year, you must include the full amount of the benefits received in your income for the year you received them.

Deduct the repayment in the later year as an adjustment to gross income on Form 1040. (You cannot use Form 1040A or Form 1040EZ.) Include the repayment on Form 1040, line 35, and enter "Sub-Pay TRA" and the amount on the dotted line next to line 35. If the amount you repay in a later year is more than \$3,000, you may be able to take a credit against your tax for the later year instead of deducting the amount repaid. For more information on this, see *Repayments*, earlier.

Private unemployment fund. Unemployment benefit payments from a private (nonunion) fund to which you voluntarily contribute are taxable only if the amounts you receive are more than your total payments into the fund. Report the taxable amount on Form 1040, line 21.

Payments by a union. Benefits paid to you as an unemployed member of a union from regular union dues are included in your gross income on Form 1040, line 21. However, if the unemployment benefits are paid from a special fund to which you contributed, your payments to the fund are not deductible, and the benefit payments are includible in your income only to the extent they are more than your contributions.

Guaranteed annual wage. Payments you receive from your employer during periods of unemployment, under a union agreement that guarantees you full pay during the year, are taxable as wages. Include them on line 7 of Form 1040 or Form 1040A or on line 1 of Form 1040EZ.

State employees. Payments similar to a state's unemployment compensation may be made by the state to its employees who are not covered by the state's unemployment compensation law. Although the payments are fully taxable, do not report them as unemployment compensation. Report these payments on Form 1040. Jine 21.

Welfare and Other Public Assistance Benefits

Do not include in your income governmental benefit payments from a public welfare fund based upon need, such as payments due to blindness. Payments from a state fund for the victims of crime should not be included in the victims' incomes if they are in the nature of welfare payments. Do not deduct medical expenses that are reimbursed by such a fund. You must include in your income any welfare pay-

ments that are compensation for services or that are obtained fraudulently.

Persons with disabilities. If you have a disability, you must include in income compensation you receive for services you perform unless the compensation is otherwise excluded. However, you do not include in income the value of goods, services, and cash that you receive, not in return for your services, but for your training and rehabilitation because you have a disability. Excludable amounts include payments for transportation and attendant care, such as interpreter services for the deaf, reader services for the blind, and services to help mentally retarded persons do their work.

Disaster relief grants. Do not include post-disaster grants received under the Disaster Relief and Emergency Assistance Act in your income if the grant payments are made to help you meet necessary expenses or serious needs for medical, dental, housing, personal property, transportation, or funeral expenses. Do not deduct casualty losses or medical expenses that are specifically reimbursed by these disaster relief grants. Unemployment assistance payments under the Act are taxable unemployment compensation under Unemployment Benefits, earlier.

Disaster relief payments. You can exclude from income any amount you receive that is a qualified disaster relief payment. A qualified disaster relief payment is an amount paid to you:

- To reimburse or pay reasonable and necessary personal, family, living, or funeral expenses that result from a qualified disaster.
- To reimburse or pay reasonable and necessary expenses incurred for the repair or rehabilitation of your home or repair or replacement of its contents to the extent it is due to a qualified disaster,
- By a person engaged in the furnishing or sale of transportation as a common carrier because of the death or personal physical injuries incurred as a result of a qualified disaster, or
- By a federal, state, or local government, or agency, or instrumentality in connection with a qualified disaster in order to promote the general welfare.

You can only exclude this amount to the extent any expense it pays for is not paid for by insurance or otherwise. The exclusion does not apply if you were a participant or conspirator in a terrorist action or his or her representative.

A qualified disaster is:

- A disaster which results from a terrorist or military action.
- A Presidentially declared disaster.
- A disaster which results from an accident involving a common carrier, or from any other event, which is determined to be catastrophic by the Secretary of the Treasury or his or her delegate.

For amounts paid under item (4), a disaster is qualified if it is determined by an applicable federal, state, or local authority to warrant assis-

tance from the federal, state, or local government, agency, or instrumentality.

Mortgage assistance payments. Payments made under section 235 of the National Housing Act for mortgage assistance are not included in the homeowner's income. Interest paid for the homeowner under the mortgage assistance program cannot be deducted.

Medicare. Medicare benefits received under title XVIII of the Social Security Act are not includible in the gross income of the individuals for whom they are paid. This includes basic (part A (Hospital Insurance Benefits for the Aged)) and supplementary (part B (Supplementary Medical Insurance Benefits for the Aged)).

Old-age, survivors, and disability insurance benefits (OASDI). OASDI payments under section 202 of title II of the Social Security Act are not includible in the gross income of the individuals for whom they are paid. This applies to old-age insurance benefits, and insurance benefits for wives, husbands, children, widows, widowers, mothers and fathers, and parents, as well as the lump-sum death payment.

Payments to reduce cost of winter energy. Payments made by a state to qualified people to reduce their cost of winter energy use are not taxable.

Nutrition Program for the Elderly. Food benefits you receive under the Nutrition Program for the Elderly are not taxable. If you prepare and serve free meals for the program, include in your income as wages the cash pay you receive, even if you are also eligible for food benefits.

Other Income

The following brief discussions are arranged in alphabetical order. Income items that are discussed in greater detail in another publication include a reference to that publication.

Activity not for profit. You must include on your return income from an activity from which you do not expect to make a profit. An example of this type of activity is a hobby or a farm you operate mostly for recreation and pleasure. Enter this income on Form 1040, line 21. Deductions for expenses related to the activity are limited. They cannot total more than the income you report and can be taken only if you itemize deductions on Schedule A (Form 1040). See Not-for-Profit Activities in chapter 1 of Publication 535 for information on whether an activity is considered carried on for a profit.

Alaska Permanent Fund dividend. If you received a payment from Alaska's mineral income fund (Alaska Permanent Fund dividend), report it as income on line 21 of Form 1040, line 13 of Form 1040A, or line 3 of Form 1040EZ. The state of Alaska sends each recipient a document that shows the amount of the payment with the check. The amount is also reported to IRS.

Alimony. Include in your income on Form 1040, line 11, any alimony payments you receive. Amounts you receive for child support are not income to you. Alimony and child support payments are discussed in chapter 20.

Bribes. If you receive a bribe, include it in your income.

Campaign contributions. These contributions are not income to a candidate unless they are diverted to his or her personal use. To be exempt from tax, the contributions must be spent for campaign purposes or kept in a fund for use in future campaigns. However, interest earned on bank deposits, dividends received on contributed securities, and net gains realized on sales of contributed securities are taxable and must be reported on Form 1120-POL, U.S. Income Tax Return for Certain Political Organizations. Excess campaign funds transferred to an office account must be included in the officeholder's income on Form 1040, line 21, in the year transferred.

Cash rebates. A cash rebate you receive from a dealer or manufacturer of an item you buy is not income, but you must reduce your basis by the amount of the rebate.

Example. You buy a new car for \$9,000 cash and receive a \$400 rebate check from the manufacturer. The \$400 is not income to you. Your basis in the car is \$8,600. This is your basis on which you figure gain or loss if you sell the car, and depreciation if you use it for business.

Casualty insurance and other reimbursements. You generally should not report these reimbursements on your return. See Publication 547, Casualties, Disasters, and Thefts, for more information.

Child support payments. You should not report these payments on your return. See Publication 504, Divorced or Separated Individuals, for more information.

Court awards and damages. To determine if settlement amounts you receive by compromise or judgment must be included in your income, you must consider the item that the settlement replaces. Include the following as ordinary income.

- 1. Interest on any award.
- 2. Compensation for lost wages or lost profits in most cases.
- Punitive damages. It does not matter if they relate to a physical injury or physical sickness.
- 4. Amounts received in settlement of pension rights (if you did not contribute to the plan).
- 5. Damages for:
 - a. Patent or copyright infringement,
 - b. Breach of contract, or
 - c. Interference with business operations.
- Back pay and damages for emotional distress received to satisfy a claim under Title VII of the Civil Rights Act of 1964.

Do not include in your income compensatory damages for personal physical injury or physical sickness (whether received in a lump sum or installments).

Emotional distress. Emotional distress itself is not a physical injury or physical sickness, but damages you receive for emotional distress due to a physical injury or sickness are treated

as received for the physical injury or sickness. Do not include them in your income.

If the emotional distress is due to a personal injury that is not due to a physical injury or sickness (for example, employment discrimination or injury to reputation), you must include the damages in your income, except for any damages you receive for medical care due to that emotional distress. Emotional distress includes physical symptoms that result from emotional distress, such as headaches, insomnia, and stomach disorders

Unlawful discrimination claims. You may be able to take a deduction for attorney fees and court costs paid after October 22, 2004, for actions settled or decided after that date involving a claim of unlawful discrimination, a claim against the United States Government, or a claim made under section 1862(b)(3)(A) of the Social Security Act, but only up to the amount included in gross income for the tax year from such claim. For more information, see Publication 525.

Credit card insurance. Generally, if you receive benefits under a credit card disability or unemployment insurance plan, the benefits are taxable to you. These plans make the minimum monthly payment on your credit card account if you cannot make the payment due to injury, illness, disability, or unemployment. Report on Form 1040, line 21, the amount of benefits you received during the year that is more than the amount of the premiums you paid during the year.

Employment agency fees. If you get a job through an employment agency, and the fee is paid by your employer, the fee is not includible in your income if you are not liable for it. However, if you pay it and your employer reimburses you for it, it is includible in your income.

Energy conservation subsidies. You can exclude from gross income any subsidy provided, either directly or indirectly, by public utilities for the purchase or installation of an energy conservation measure for a dwelling unit.

Energy conservation measure. This includes installations or modifications that are primarily designed to reduce consumption of electricity or natural gas, or improve the management of energy demand.

Dwelling unit. This includes a house, apartment, condominium, mobile home, boat, or similar property. If a building or structure contains both dwelling and other units, any subsidy must be properly allocated.

Estate and trust income. An estate or trust, unlike a partnership, may have to pay federal income tax. If you are a beneficiary of an estate or trust, you may be taxed on your share of its income distributed or required to be distributed to you. However, there is never a double tax. Estates and trusts file their returns on Form 1041, U.S. Income Tax Return for Estates and Trusts, and your share of the income is reported to you on Schedule K-1 (Form 1041).

Current income required to be distributed. If you are the beneficiary of an estate or trust that must distribute all of its current income, you must report your share of the distributable net income, whether or not you actually received it.

Current income not required to be distributed. If you are the beneficiary of an estate or trust and the fiduciary has the choice of whether to distribute all or part of the current income, you must report:

- All income that is required to be distributed to you, whether or not it is actually distributed. plus
- All other amounts actually paid or credited to you,

up to the amount of your share of distributable net income.

How to report. Treat each item of income the same way that the estate or trust would treat it. For example, if a trust's dividend income is distributed to you, you report the distribution as dividend income on your return. The same rule applies to distributions of tax-exempt interest and capital gains.

The fiduciary of the estate or trust must tell you the type of items making up your share of the estate or trust income and any credits you are allowed on your individual income tax return.

Losses. Losses of estates and trusts generally are not deductible by the beneficiaries.

Grantor trust. Income earned by a grantor trust is taxable to the grantor, not the beneficiary, if the grantor keeps certain control over the trust. (The grantor is the one who transferred property to the trust.) This rule applies if the property (or income from the property) put into the trust will or may revert (be returned) to the grantor or the grantor's spouse.

Generally, a trust is a grantor trust if the grantor has a reversionary interest valued (at the date of transfer) at more than 5% of the value of the transferred property.

Expenses paid by another. If your personal expenses are paid for by another person, such as a corporation, the payment may be taxable to you depending upon your relationship with that person and the nature of the payment. But if the payment makes up for a loss caused by that person, and only restores you to the position you were in before the loss, the payment is not includible in your income.

Fees for services. Include all fees for your services in your income. Examples of these fees are amounts you receive for services you perform as:

- A corporate director,
- An executor, administrator, or personal representative of an estate,
- · A notary public, or
- An election precinct official.

Nonemployee compensation. If you are not an employee and the fees for your services from the same payer total \$600 or more for the year, you may receive a Form 1099-MISC. You may need to report your fees as self-employment income. See *Self-Employed Persons*, in chapter 1, for a discussion of when you are considered self-employed.

Corporate director. Corporate director fees are self-employment income. Report these payments on Schedule C or Schedule C-EZ (Form 1040).

Executor, administrator, or personal representative of an estate. All personal representatives must include in their gross income fees paid to them from an estate. If you are not in the trade or business of being an executor (for instance, you are the executor of a friend's or relative's estate), report these fees on Form 1040, line 21. If you are in the trade or business of being an executor, report these fees as self-employment income on Schedule C or Schedule C-EZ (Form 1040). The fee is not includible in income if it is waived.

Notary public. Report payments for these services on Schedule C or Schedule C-EZ (Form 1040). These payments are not subject to self-employment tax. (See the separate instructions for Schedule SE (Form 1040) for details.)

Election precinct official. You should receive a Form W-2 showing payments for services performed as an election official or election worker. Report these payments on line 7 of Form 1040 or Form 1040A or on line 1 of Form 1040EZ.

Foster-care providers. Payments you receive from a state, political subdivision, or a qualified foster care placement agency for providing care to qualified foster individuals in your home generally are not included in your income. However, you must include in your income payments received for the care of more than 5 individuals age 19 or older and certain difficulty-of-care payments.

A qualified foster individual is a person who:

- 1. Is living in a foster family home, and
- 2. Was placed there by:
 - a. An agency of a state or one of its political subdivisions, or
 - b. A qualified foster care placement agency.

Difficulty-of-care payments. These are additional payments that are designated by the payer as compensation for providing the additional care that is required for physically, mentally, or emotionally handicapped qualified foster individuals. A state must determine that the additional compensation is needed, and the care for which the payments are made must be provided in your home.

You must include in your income difficulty-of-care payments received for more than:

- 10 qualified foster individuals under age 19, or
- 5 qualified foster individuals age 19 or older.

Maintaining space in home. If you are paid to maintain space in your home for emergency foster care, you must include the payment in your income.

Reporting taxable payments. If you receive payments that you must include in your income, you are in business as a foster-care provider and you are self-employed. Report the payments on Schedule C or Schedule C-EZ (Form 1040). See Publication 587, Business Use of Your Home (Including Use by Daycare

Providers), to help you determine the amount you can deduct for the use of your home.

Found property. If you find and keep property that does not belong to you that has been lost or abandoned (treasure-trove), it is taxable to you at its fair market value in the first year it is your undisputed possession.

Free tour. If you received a free tour from a travel agency for organizing a group of tourists, you must include its value in your income. Report the fair market value of the tour on Form 1040, line 21, if you are not in the trade or business of organizing tours. You cannot deduct your expenses in serving as the voluntary leader of the group at the group's request. If you organize tours as a trade or business, report the tour's value on Schedule C or Schedule C-EZ (Form 1040).

Gambling winnings. You must include your gambling winnings in income on Form 1040, line 21. If you itemize your deductions on Schedule A (Form 1040), you can deduct gambling losses you had during the year, but only up to the amount of your winnings. See chapter 30 for information on recordkeeping.

Lotteries and raffles. Winnings from lotteries and raffles are gambling winnings. In addition to cash winnings, you must include in your income the fair market value of bonds, cars, houses, and other noncash prizes.



If you win a state lottery prize payable in installments, see Publication 525 for more information.

Form W-2G. You may have received a Form W-2G, Certain Gambling Winnings, showing the amount of your gambling winnings and any tax taken out of them. Include the amount from box 1 on Form 1040, line 21. Include the amount shown in box 2 on Form 1040, line 63, as federal income tax withheld.

Gifts and inheritances. Generally, property you receive as a gift, bequest, or inheritance is not included in your income. However, if property you receive this way later produces income such as interest, dividends, or rents, that income is taxable to you. If property is given to a trust and the income from it is paid, credited, or distributed to you, that income is also taxable to you. If the gift, bequest, or inheritance is the income from the property, that income is taxable to you.

Inherited pension or IRA. If you inherited a pension or an individual retirement arrangement (IRA), you may have to include part of the inherited amount in your income. See chapter 11 if you inherited a pension. See chapter 18 if you inherited an IRA.

Hobby losses. Losses from a hobby are not deductible from other income. A hobby is an activity from which you do not expect to make a profit. See *Activity not for profit*, earlier.



If you collect stamps, coins, or other items as a hobby for recreation and pleasure, and you sell any of the items,

your gain is taxable as a capital gain. (See chapter 17.) However, if you sell items from your collection at a loss, you cannot deduct the loss. Holocaust victims restitution. Restitution payments you receive as a Holocaust victim (or the heir of a Holocaust victim) and interest earned on the payments, including interest earned on amounts held in certain escrow accounts or funds, are not taxable. You also do not include them in any computations in which you would ordinarily add excludable income to your adjusted gross income, such as the computation to determine the taxable part of social security benefits. If the payments are made in property, your basis in the property is its fair market value when you receive it.

Excludable restitution payments are payments or distributions made by any country or any other entity because of persecution of an individual on the basis of race, religion, physical or mental disability, or sexual orientation by Nazi Germany, any other Axis regime, or any other Nazi-controlled or Nazi-allied country, whether the payments are made under a law or as a result of a legal action. They include compensation or reparation for property losses resulting from Nazi persecution, including proceeds under insurance policies issued before and during World War II by European insurance companies.

Illegal income. Illegal income, such as money from dealing illegal drugs, must be included in your income on Form 1040, line 21, or on Schedule C or Schedule C-EZ (Form 1040) if from your self-employment activity.

Indian fishing rights. If you are a member of a qualified Indian tribe that has fishing rights secured by treaty, executive order, or an Act of Congress as of March 17, 1988, do not include in your income amounts you receive from activities related to those fishing rights. The income is not subject to income tax, self-employment tax, or employment taxes.

Interest on frozen deposits. In general, you exclude from your income the amount of interest earned on a frozen deposit. See *Interest income on frozen deposits* in chapter 8.

Interest on qualified savings bonds. You may be able to exclude from income the interest from qualified U.S. savings bonds you redeem if you pay qualified higher educational expenses in the same year. For more information on this exclusion, see *Education Savings Bond Program* under *U.S. Savings Bonds* in chapter 8.

Job interview expenses. If a prospective employer asks you to appear for an interview and either pays you an allowance or reimburses you for your transportation and other travel expenses, the amount you receive is generally not taxable. You include in income only the amount you receive that is more than your actual expenses.

Jury duty. Jury duty pay you receive must be included in your income on Form 1040, line 21. If you must give the pay to your employer because your employer continues to pay your salary while you serve on the jury, you can deduct the amount turned over to your employer as an adjustment to your income. Include the amount you repay your employer on Form 1040, line 35. Enter "Jury Pay" and the amount on the dotted line next to line 35.

Kickbacks. You must include kickbacks, side commissions, push money, or similar payments

you receive in your income on Form 1040, line 21, or on Schedule C or Schedule C-EZ (Form 1040), if from your self-employment activity.

Example. You sell cars and help arrange car insurance for buyers. Insurance brokers pay back part of their commissions to you for referring customers to them. You must include the kickbacks in your income.

Medical savings accounts (MSAs). You generally do not include in income amounts you withdraw from your Archer MSA or Medicare Advantage MSA if you use the money to pay for qualified medical expenses. Generally, qualified medical expenses are those you can deduct on Schedule A (Form 1040), Itemized Deductions. For more information about qualified medical expenses, see chapter 23. For more information about Archer MSAs or Medicare Advantage MSAs, see Publication 969, Health Savings Accounts and Other Tax-Favored Health Plans.

Prizes and awards. If you win a prize in a lucky number drawing, television or radio quiz program, beauty contest, or other event, you must include it in your income. For example, if you win a \$50 prize in a photography contest, you must report this income on Form 1040, line 21. If you refuse to accept a prize, do not include its value in your income.

Prizes and awards in goods or services must be included in your income at their fair market value.

Employee awards or bonuses. Cash awards or bonuses given to you by your employer for good work or suggestions generally must be included in your income as wages. However, certain noncash employee achievement awards can be excluded from income. See Bonuses and awards in chapter 6.

Pulitzer, Nobel, and similar prizes. If you were awarded a prize in recognition of accomplishments in religious, charitable, scientific, artistic, educational, literary, or civic fields, you generally must include the value of the prize in your income. However, you do not include this prize in your income if you meet all of the following requirements.

- You were selected without any action on your part to enter the contest or proceeding.
- You are not required to perform substantial future services as a condition to receiving the prize or award.
- The prize or award is transferred by the payer directly to a governmental unit or tax-exempt charitable organization as designated by you.

See Publication 525 for more information about the conditions that apply to the transfer.

Qualified tuition programs (QTPs). A qualified tuition program (also known as a 529 program) is a program set up to allow you to either prepay, or contribute to an account established for paying, a student's qualified higher education expenses at an eligible educational institution. A program can be established and maintained by a state, an agency or instrumentality of a state, or an eligible educational institution.

The part of a distribution representing the amount paid or contributed to a QTP is not

included in income. This is a return of the investment in the program.

The beneficiary generally does not include in income any earnings distributed from a QTP established and maintained by a state (or an agency or instrumentality of the state) if the total distribution is less than or equal to adjusted qualified higher education expenses. See Publication 970, Tax Benefits for Education, for more information.

Railroad retirement annuities. The following types of payments are treated as pension or annuity income and are taxable under the rules explained in chapter 12.

- Tier 1 railroad retirement benefits that are more than the social security equivalent benefit.
- Tier 2 benefits.
- · Vested dual benefits.

Rewards. If you receive a reward for providing information, include it in your income.

Sale of home. You may be able to exclude from income all or part of any gain from the sale or exchange of a personal residence. See chapter 16.

Sale of personal items. If you sold an item you owned for personal use, such as a car, refrigerator, furniture, stereo, jewelry, or silverware, your gain is taxable as a capital gain. Report it on Schedule D (Form 1040). You cannot deduct a loss.

However, if you sold an item you held for investment, such as gold or silver bullion, coins, or gems, any gain is taxable as a capital gain and any loss is deductible as a capital loss.

Example. You sold a painting on an online auction website for \$100. You bought the paint-

ing for \$20 at a garage sale years ago. Report your gain as a capital gain on Schedule D (Form 1040).

Scholarships and fellowships. A candidate for a degree can exclude amounts received as a qualified scholarship or fellowship. A qualified scholarship or fellowship is any amount you receive that is for:

- Tuition and fees to enroll at or attend an educational institution, or
- Fees, books, supplies, and equipment required for courses at the educational institution.

Amounts used for room and board do not qualify for the exclusion. See Publication 970 for more information on qualified scholarships and fellowship grants.

Payment for services. Generally, you must include in income the part of any scholarship or fellowship that represents payment for past, present, or future teaching, research, or other services. This applies even if all candidates for a degree must perform the services to receive the degree.

For information about the rules that apply to a tax-free qualified tuition reduction provided to employees and their families by an educational institution, see Publication 970.

VA payments. Allowances paid by the Department of Veterans Affairs are not included in your income. These allowances are not considered scholarship or fellowship grants.

Prizes. Scholarship prizes won in a contest are not scholarships or fellowships if you do not have to use the prizes for educational purposes. You must include these amounts in your income on Form 1040, line 21, whether or not you use the amounts for educational purposes.

Stolen property. If you steal property, you must report its fair market value in your income in the year you steal it unless in the same year, you return it to its rightful owner.

Transporting school children. Do not include in your income a school board mileage allowance for taking children to and from school if you are not in the business of taking children to school. You cannot deduct expenses for providing this transportation.

Union benefits and dues. Amounts deducted from your pay for union dues, assessments, contributions, or other payments to a union cannot be excluded from your income.

You may be able to deduct some of these payments as a miscellaneous deduction subject to the 2% limit if they are related to your job and if you itemize deductions on Schedule A (Form 1040). For more information, see *Union Dues and Expenses* in chapter 30.

Strike and lockout benefits. Benefits paid to you by a union as strike or lockout benefits, including both cash and the fair market value of other property, are usually included in your income as compensation. You can exclude these benefits from your income only when the facts clearly show that the union intended them as gifts to you.

Utility rebates. If you are a customer of an electric utility company and you participate in the utility's energy conservation program, you may receive on your monthly electric bill either:

- A reduction in the purchase price of electricity furnished to you (rate reduction), or
- A nonrefundable credit against the purchase price of the electricity.

The amount of the rate reduction or nonrefundable credit is not included in your income.

Gains and Losses

The four chapters in this part discuss investment gains and losses, including how to figure your basis in property. A gain from selling or trading stocks, bonds, or other investment property may be taxed or it may be tax free, at least in part. A loss may or may not be deductible. These chapters also discuss gains from selling property you personally use — including the special rules for selling your home. Nonbusiness casualty and theft losses are discussed in chapter 27 in Part Five.

14.

Basis of Property

Introduction

This chapter discusses how to figure your basis in property. It is divided into the following sections.

- · Cost basis.
- · Adjusted basis.
- Basis other than cost.

Your basis is the amount of your investment in property for tax purposes. Use the basis to figure gain or loss on the sale, exchange, or other disposition of property. Also use it to figure deductions for depreciation, amortization, depletion, and casualty losses.

If you use property for both business or investment purposes and for personal purposes, you must allocate the basis based on the use. Only the basis allocated to the business or investment use of the property can be depreciated.

Your original basis in property is adjusted (increased or decreased) by certain events. If you make improvements to the property, increase your basis. If you take deductions for depreciation or casualty losses, reduce your basis.



Keep accurate records of all items that affect your basis. For more information on keeping records, see chapter 1.

Useful Items

You may want to see:

Publication

- ☐ 15-B Employer's Tax Guide to Fringe Benefits
- □ 525 Taxable and Nontaxable Income
- ☐ 535 Business Expenses
- □ 537 Installment Sales

- Sales and Other Dispositions of Assets
- ☐ 550 Investment Income and Expenses
- ☐ 551 Basis of Assets
- ☐ 564 Mutual Fund Distributions
- □ 946 How To Depreciate Property

Cost Basis

The basis of property you buy is usually its cost. The cost is the amount you pay in cash, debt obligations, other property, or services. Your cost also includes amounts you pay for the following items.

- · Sales tax.
- · Freight.
- Installation and testing.
- Excise taxes.
- Legal and accounting fees (when they must be capitalized).
- Revenue stamps.
- · Recording fees.
- Real estate taxes (if you assume liability for the seller).

In addition, the basis of real estate and business assets may include other items.

Loans with low or no interest. If you buy property on a time-payment plan that charges little or no interest, the basis of your property is your stated purchase price minus any amount considered to be unstated interest. You generally have unstated interest if your interest rate is less than the applicable federal rate.

For more information, see *Unstated Interest* and *Original Issue Discount* (*OID*) in Publication 537.

Real Property

Real property, also called real estate, is land and generally anything built on, growing on, or attached to land.

If you buy real property, certain fees and other expenses you pay are part of your cost basis in the property.

Lump sum purchase. If you buy buildings and the land on which they stand for a lump sum, allocate the cost basis among the land and

the buildings so you can figure the basis for depreciation on the buildings. Land is not depreciable. Allocate the cost basis according to the respective fair market values (FMVs) of the land and buildings at the time of purchase. Figure the basis of each asset by multiplying the lump sum by a fraction. The numerator is the FMV of that asset and the denominator is the FMV of the whole property at the time of purchase.



If you are not certain of the FMVs of the land and buildings, you can allocate the basis according to their assessed

values for real estate tax purposes.

Fair market value (FMV). FMV is the price at which the property would change hands between a willing buyer and a willing seller, neither having to buy or sell, and both having reasonable knowledge of all the necessary facts. Sales of similar property on or about the same date may be helpful in figuring the FMV of the property.

Assumption of mortgage. If you buy property and assume (or buy the property subject to) an existing mortgage on the property, your basis includes the amount you pay for the property plus the amount to be paid on the mortgage.

Settlement costs. Your basis includes the settlement fees and closing costs you paid for buying the property. (A fee for buying property is a cost that must be paid even if you buy the property for cash.) Do not include fees and costs for getting a loan on the property in your basis.

The following are some of the settlement fees or closing costs you can include in the basis of your property.

- Abstract fees (abstract of title fees).
- · Charges for installing utility services.
- Legal fees (including fees for the title search and preparation of the sales contract and deed).
- Recording fees.
- Survey fees.
- Transfer taxes.
- Owner's title insurance.
- Any amounts the seller owes that you agree to pay, such as back taxes or interest, recording or mortgage fees, charges for improvements or repairs, and sales commissions.

Settlement costs do not include amounts placed in escrow for the future payment of items such as taxes and insurance.

The following are some of the settlement fees and closing costs you cannot include in the basis of property.

- · Casualty insurance premiums.
- Rent for occupancy of the property before closing.
- Charges for utilities or other services related to occupancy of the property before closing.
- Charges connected with getting a loan, such as points (discount points, loan origination fees), mortgage insurance premiums, loan assumption fees, cost of a credit report, and fees for an appraisal required by a lender.
- Fees for refinancing a mortgage.

Real estate taxes. If you pay real estate taxes the seller owed on real property you bought, and the seller did not reimburse you, treat those taxes as part of your basis. You cannot deduct them as an expense.

If you reimburse the seller for taxes the seller paid for you, you can usually deduct that amount as an expense in the year of purchase. Do not include that amount in the basis of your property. If you did not reimburse the seller, you must reduce your basis by the amount of those taxes.

Points. If you pay points to get a loan (including a mortgage, second mortgage, line of credit, or a home equity loan), do not add the points to the basis of the related property. Generally, you deduct the points over the term of the loan. For more information on how to deduct points, see *Points* in chapter 25.

Points on home mortgage. Special rules may apply to points you and the seller pay when you get a mortgage to buy your main home. If certain requirements are met, you can deduct the points in full for the year in which they are paid. Reduce the basis of your home by any seller-paid points. For more information, see *Points* in chapter 25.

Adjusted Basis

Before figuring gain or loss on a sale, exchange, or other disposition of property or figuring allowable depreciation, depletion, or amortization, you must usually make certain adjustments (increases and decreases) to the basis of the property. The result of these adjustments to the basis is the adjusted basis.

Examples of items that increase or reduce basis are shown in Table 14-1. The following discussions provide information about many of these items.

Increases to Basis

Increase the basis of any property by all items properly added to a capital account. These include the cost of any improvements having a useful life of more than 1 year. Other items added to the basis of property include the cost of extending utility service lines to the property and legal fees, such as the cost of defending and

Table 14-1. Examples of Adjustments to Basis

Increases to Basis

- Capital improvements:

 Putting an addition on your home
 Replacing an entire roof
 Paving your driveway
 Installing central air conditioning
 Rewiring your home
- Assessments for local improvements: Water connections
 Sidewalks

Roads

- Casualty losses:
 Restoring damaged property
- Legal fees:
 Cost of defending and perfecting a title
 Fees for getting a reduction of an assessment
- Zoning costs

Decreases to Basis

- Exclusion from income of subsidies for energy conservation measures
- Casualty or theft loss deductions and insurance reimbursements
- Credit for qualified electric vehicles
- Postponed gain from the sale of a home
- Deduction for clean-fuel vehicles and clean-fuel vehicle refueling property
- Depreciation and section 179 deduction
- Nontaxable corporate distributions
- Certain canceled debt excluded from income
- Easements
- Adoption tax benefits

perfecting title and the fees for getting a reduction of an assessment levied against property.

Improvements. Add to your basis in property the cost of improvements if they increase the value of the property, lengthen its life, or adapt it to a different use. For example, improvements include putting a recreation room in your unfinished basement, adding another bathroom or bedroom, putting up a fence, putting in new plumbing or wiring, installing a new roof, or paving your driveway.

Assessments for local improvements. Add to the basis of property assessments for improvements such as streets and sidewalks if they increase the value of the property assessed. Do not deduct them as taxes. However, you can deduct as taxes assessments for maintenance or repairs, or for meeting interest charges related to the improvements.

Example. Your city changes the street in front of your store into an enclosed pedestrian mall and assesses you and other affected property owners for the cost of the conversion. Add the assessment to your property's basis. In this example, the assessment is a depreciable asset

Decreases to Basis

Decrease the basis of any property by all items that represent a return of capital for the period during which you held the property. These include the items discussed below.

Casualty and theft losses. If you have a casualty or theft loss, decrease the basis in your property by any insurance proceeds or other

reimbursement and by any deductible loss not covered by insurance.

You must increase your basis in the property by the amount you spend on repairs that substantially prolong the life of the property, increase its value, or adapt it to a different use. To make this determination, compare the repaired property to the property before the casualty.

For more information on casualty and theft losses, see chapter 27.

Depreciation and section 179 deduction. Decrease the basis of your qualifying business property by any section 179 deduction you take and the depreciation you deducted, or could have deducted (including any special depreciation allowance), on your tax returns under the method of depreciation you selected.

For more information about depreciation and the section 179 deduction, see Publication 946.

Example. You owned a duplex used as rental property that cost you \$40,000, of which \$35,000 was allocated to the building and \$5,000 to the land. You added an improvement to the duplex that cost \$10,000. In February last year, the duplex was damaged by fire. Up to that time, you had been allowed depreciation of \$23,000. You sold some salvaged material for \$1,300 and collected \$19,700 from your insurance company. You deducted a casualty loss of \$1,000 on your income tax return for last year. You spent \$19,000 of the insurance proceeds for restoration of the duplex, which was completed this year. You must use the duplex's adjusted basis after the restoration to determine depreciation for the rest of the property's recovery period. Figure the adjusted basis of the duplex as follows:

Original cost of duplex	\$35,000 10,000
Total cost of duplex	\$45,000
Minus: Depreciation	23,000
Adjusted basis before casualty	\$22,000
Minus: Insurance	
proceeds \$19,700	
Deducted casualty	
loss 1,000	
Salvage proceeds1,300	22,000
Adjusted basis after casualty	\$-0-
Add: Cost of restoring duplex	19,000
Adjusted basis after restoration	\$19,000

Your basis in the land is its original cost of \$5,000.

Easements. The amount you receive for granting an easement is generally considered to be proceeds from the sale of an interest in real property. It reduces the basis of the affected part of the property. If the amount received is more than the basis of the part of the property affected by the easement, reduce your basis in that part to zero and treat the excess as a recognized gain.

If the gain is on a capital asset, see chapter 17 for information about how to report it. If the gain is on property used in a trade or business, see Publication 544 for information about how to report it.

Credit for qualified electric vehicles. If you claim the credit for a qualified electric vehicle, you must reduce your basis in that vehicle by the maximum credit allowable even if the credit allowed is less than that maximum amount. For information on this credit, see chapter 12 in Publication 535.

Deduction for clean-fuel vehicle and refueling property. If you take the deduction for clean-fuel vehicles or clean-fuel vehicle refueling property, decrease the basis of the property by the amount deducted. For more information about these deductions, see chapter 12 in Publication 535.

Exclusion of subsidies for energy conservation measures. You can exclude from gross income any subsidy you received from a public utility company for the purchase or installation of an energy conservation measure for a dwelling unit. Reduce the basis of the property for which you received the subsidy by the excluded amount. For more information about this subsidy, see chapter 13.

Postponed gain from sale of home. If you postponed gain from the sale of your main home under rules in effect before May 7, 1997, you must reduce the basis of the home you acquired as a replacement by the amount of the postponed gain. For more information on the rules for the sale of a home, see chapter 16.

Basis Other Than Cost

There are many times when you cannot use cost as basis. In these cases, the fair market value or the adjusted basis of the property can be used. Fair market value (FMV) and adjusted basis were discussed earlier.

Property Received for Services

If you receive property for your services, include its FMV in income. The amount you include in income becomes your basis. If the services were performed for a price agreed on beforehand, it will be accepted as the FMV of the property if there is no evidence to the contrary.

Restricted property. If you receive property for your services and the property is subject to certain restrictions, your basis in the property is its FMV when it becomes substantially vested. However, this rule does not apply if you make an election to include in income the FMV of the property at the time it is transferred to you, less any amount you paid for it. Property is substantially vested when it is transferable or when it is not subject to a substantial risk of forfeiture (you do not have a good chance of losing it). For more information, see Restricted Property in Publication 525.

Bargain purchases. A bargain purchase is a purchase of an item for less than its FMV. If, as compensation for services, you buy goods or other property at less than FMV, include the difference between the purchase price and the property's FMV in your income. Your basis in the property is its FMV (your purchase price plus the amount you include in income).

If the difference between your purchase price and the FMV is a qualified employee discount, do not include the difference in income. However, your basis in the property is still its FMV. See *Employee Discounts* in Publication 15-B.

Taxable Exchanges

A taxable exchange is one in which the gain is taxable or the loss is deductible. A taxable gain or deductible loss also is known as a recognized gain or loss. If you receive property in exchange for other property in a taxable exchange, the basis of the property you receive is usually its FMV at the time of the exchange.

Involuntary Conversions

If you receive replacement property as a result of an involuntary conversion, such as a casualty, theft, or condemnation, figure the basis of the replacement property using the basis of the converted property.

Similar or related property. If you receive replacement property similar or related in service or use to the converted property, the replacement property's basis is the same as the converted property's basis on the date of the conversion, with the following adjustments.

- 1. Decrease the basis by the following.
 - a. Any loss you recognize on the involuntary conversion.
 - b. Any money you receive that you do not spend on similar property.
- 2. Increase the basis by the following.
 - a. Any gain you recognize on the involuntary conversion.

b. Any cost of acquiring the replacement property.

Money or property not similar or related. If you receive money or property not similar or related in service or use to the converted property, and you buy replacement property similar or related in service or use to the converted property, the basis of the replacement property is its cost decreased by the gain not recognized on the conversion.

Example. The state condemned your property. The adjusted basis of the property was \$26,000 and the state paid you \$31,000 for it. You realized a gain of \$5,000 (\$31,000 – \$26,000). You bought replacement property similar in use to the converted property for \$29,000. You recognize a gain of \$2,000 (\$31,000 – \$29,000), the unspent part of the payment from the state. Your unrecognized gain is \$3,000, the difference between the \$5,000 realized gain and the \$2,000 recognized gain. The basis of the replacement property is figured as follows:

Cost of replacement property \$29,000

Minus: Gain not recognized 3,000

Basis of replacement property . . . \$26,000

Allocating the basis. If you buy more than one piece of replacement property, allocate your basis among the properties based on their respective costs.

Basis for depreciation. Special rules apply in determining and depreciating the basis of MACRS property acquired in an involuntary conversion. For information, see *What Is the Basis of Your Depreciable Property?* in chapter 1 of Publication 946.

Nontaxable Exchanges

A nontaxable exchange is an exchange in which you are not taxed on any gain and you cannot deduct any loss. If you receive property in a nontaxable exchange, its basis is generally the same as the basis of the property you transferred. See *Nontaxable Trades* in chapter 15.

Like-Kind Exchanges

The exchange of property for the same kind of property is the most common type of nontaxable exchange. To qualify as a like-kind exchange, the property traded and the property received must be both of the following.

- Qualifying property.
- Like-kind property.

The basis of the property you receive is generally the same as the adjusted basis of the property you gave up. If you trade property in a like-kind exchange and also pay money, the basis of the property received is the adjusted basis of the property you gave up increased by the money you paid.

Basis for depreciation. Special rules apply in determining and depreciating the basis of MACRS property acquired in a like-kind exchange. For information, see *What Is the Basis*

of Your Depreciable Property? in chapter 1 of Publication 946.

Qualifying property. In a like-kind exchange, you must hold for investment or for productive use in your trade or business both the property you give up and the property you receive.

Like-kind property. There must be an exchange of like-kind property. Like-kind properties are properties of the same nature or character, even if they differ in grade or quality. The exchange of real estate for real estate and personal property for similar personal property are exchanges of like-kind property.

Example. You trade in an old truck used in your business with an adjusted basis of \$1,700 for a new one costing \$6,800. The dealer allows you \$2,000 on the old truck, and you pay \$4,800. This is a like-kind exchange. The basis of the new truck is \$6,500 (the adjusted basis of the old one, \$1,700, plus the amount you paid, \$4,800).

If you sell your old truck to a third party for \$2,000 instead of trading it in and then buy a new one from the dealer, you have a taxable gain of \$300 on the sale (the \$2,000 sale price minus the \$1,700 adjusted basis). The basis of the new truck is the price you pay the dealer.

Partially nontaxable exchanges. A partially nontaxable exchange is an exchange in which you receive unlike property or money in addition to like-kind property. The basis of the property you receive is the same as the adjusted basis of the property you gave up, with the following adjustments.

- 1. Decrease the basis by the following amounts.
 - a. Any money you receive.
 - Any loss you recognize on the exchange.
- Increase the basis by the following amounts.
 - a. Any additional costs you incur.
 - b. Any gain you recognize on the exchange.

If the other party to the exchange assumes your liabilities, treat the debt assumption as money you received in the exchange.

Allocation of basis. If you receive like-kind and unlike properties in the exchange, allocate the basis first to the unlike property, other than money, up to its FMV on the date of the exchange. The rest is the basis of the like-kind property.

More information. See *Like-Kind Exchanges* in chapter 1 of Publication 544 for more information.

Property Transferred From a Spouse

The basis of property transferred to you or transferred in trust for your benefit by your spouse is the same as your spouse's adjusted basis. The same rule applies to a transfer by your former spouse that is incident to divorce. However, for property transferred in trust, adjust your basis

for any gain recognized by your spouse or former spouse if the liabilities assumed, plus the liabilities to which the property is subject, are more than the adjusted basis of the property transferred.

If the property transferred to you is a series E, series EE, or series I U.S. savings bond, the transferor must include in income the interest accrued to the date of transfer. Your basis in the bond immediately after the transfer is equal to the transferor's basis increased by the interest income includible in the transferor's income. For more information on these bonds, see chapter 8.

At the time of the transfer, the transferor must give you the records needed to determine the adjusted basis and holding period of the property as of the date of the transfer.

For more information about the transfer of property from a spouse, see chapter 15.

Property Received as a Gift

To figure the basis of property you receive as a gift, you must know its adjusted basis to the donor just before it was given to you, its FMV at the time it was given to you, and any gift tax paid on it.

FMV less than donor's adjusted basis. If the FMV of the property at the time of the gift is less than the donor's adjusted basis, your basis depends on whether you have a gain or a loss when you dispose of the property. Your basis for figuring gain is the same as the donor's adjusted basis plus or minus any required adjustments to basis while you held the property. Your basis for figuring loss is its FMV when you received the gift plus or minus any required adjustments to basis while you held the property. See *Adjusted Basis*, earlier.

Example. You received an acre of land as a gift. At the time of the gift, the land had an FMV of \$8,000. The donor's adjusted basis was \$10,000. After you received the property, no events occurred to increase or decrease your basis. If you later sell the property for \$12,000, you will have a \$2,000 gain because you must use the donor's adjusted basis at the time of the gift (\$10,000) as your basis to figure gain. If you sell the property for \$7,000, you will have a \$1,000 loss because you must use the FMV at the time of the gift (\$8,000) as your basis to figure loss.

If the sales price is between \$8,000 and \$10,000, you have neither gain nor loss.

Business property. If you hold the gift as business property, your basis for figuring any depreciation, depletion, or amortization deductions is the same as the donor's adjusted basis plus or minus any required adjustments to basis while you hold the property.

FMV equal to or greater than donor's adjusted basis. If the FMV of the property is equal to or greater than the donor's adjusted basis, your basis is the donor's adjusted basis at the time you received the gift. Increase your basis by all or part of any gift tax paid, depending on the date of the gift, explained later.

Also, for figuring gain or loss from a sale or other disposition or for figuring depreciation, de-

pletion, or amortization deductions on business property, you must increase or decrease your basis (the donor's adjusted basis) by any required adjustments to basis while you held the property. See *Adjusted Basis*, earlier.

Gift received before 1977. If you received a gift before 1977, increase your basis in the gift (the donor's adjusted basis) by any gift tax paid on it. However, do not increase your basis above the FMV of the gift at the time it was given to you.

Gift received after 1976. If you received a gift after 1976, increase your basis in the gift (the donor's adjusted basis) by the part of the gift tax paid on it that is due to the net increase in value of the gift. Figure the increase by multiplying the gift tax paid by a fraction. The numerator of the fraction is the net increase in value of the gift and the denominator is the amount of the gift.

The net increase in value of the gift is the FMV of the gift minus the donor's adjusted basis. The amount of the gift is its value for gift tax purposes after reduction by any annual exclusion and marital or charitable deduction that applies to the gift. For information on the gift tax, see Publication 950, Introduction to Estate and Gift Taxes.

Example. In 2004, you received a gift of property from your mother that had an FMV of \$50,000. Her adjusted basis was \$20,000. The amount of the gift for gift tax purposes was \$39,000 (\$50,000 minus the \$11,000 annual exclusion). She paid a gift tax of \$9,000 on the property. Your basis is \$26,930, figured as follows:

Fair market value	-20,000
Gift tax paid	\$9,000 ×.77 \$6,930
mother	

Inherited Property

Your basis in property you inherit from a decedent is generally one of the following.

- The FMV of the property at the date of the decedent's death.
- The FMV on the alternate valuation date if the personal representative for the estate elects to use alternate valuation.
- The value under the special-use valuation method for real property used in farming or a closely held business if elected for estate tax purposes.
- The decedent's adjusted basis in land to the extent of the value excluded from the decedent's taxable estate as a qualified conservation easement.

If a federal estate tax return does not have to be filed, your basis in the inherited property is its appraised value at the date of death for state inheritance or transmission taxes. For more information, see the instructions to Form 706, United States Estate (and Generation-Skipping Transfer) Tax Return.

Property Changed to Business or Rental Use

If you hold property for personal use and then change it to business use or use it to produce rent, you can begin to depreciate the property at the time of the change. To do so, you must figure its basis for depreciation. An example of changing property held for personal use to business or rental use would be renting out your former personal residence.

Basis for depreciation. The basis for depreciation is the lesser of the following amounts.

- The FMV of the property on the date of the change.
- Your adjusted basis on the date of the change.

Example. Several years ago, you paid \$160,000 to have your house built on a lot that cost \$25,000. You paid \$20,000 for permanent improvements to the house and claimed a \$2,000 casualty loss deduction for damage to the house before changing the property to rental use last year. Because land is not depreciable, you include only the cost of the house when figuring the basis for depreciation.

Your adjusted basis in the house when you changed its use was \$178,000 (\$160,000 + \$20,000 - \$2,000). On the same date, your property had an FMV of \$180,000, of which \$15,000 was for the land and \$165,000 was for the house. The basis for figuring depreciation on the house is its FMV on the date of the change (\$165,000) because it is less than your adjusted basis (\$178,000).

Sale of property. If you later sell or dispose of property changed to business or rental use, the basis you use will depend on whether you are figuring gain or loss.

Gain. The basis for figuring a gain is your adjusted basis in the property when you sell the property.

Example. Assume the same facts as in the previous example except that you sell the prop-

erty at a gain after being allowed depreciation deductions of \$37,500. Your adjusted basis for figuring gain is \$165,500 (\$178,000 + \$25,000 (land) – \$37,500).

Loss. Figure the basis for a loss starting with the smaller of your adjusted basis or the FMV of the property at the time of the change to business or rental use. Then make adjustments (increases and decreases) for the period after the change in the property's use, as discussed earlier under *Adjusted Basis*.

Example. Assume the same facts as in the previous example, except that you sell the property at a loss after being allowed depreciation deductions of \$37,500. In this case, you would start with the FMV on the date of the change to rental use (\$180,000), because it is less than the adjusted basis of \$203,000 (\$178,000 + \$25,000 (land)) on that date. Reduce that amount (\$180,000) by the depreciation deductions (\$37,500). The basis for loss is \$142,500 (\$180,000 - \$37,500).

Stocks and Bonds

The basis of stocks or bonds you buy generally is the purchase price plus any costs of purchase, such as commissions and recording or transfer fees. If you get stocks or bonds other than by purchase, your basis is usually determined by the FMV or the previous owner's adjusted basis, as discussed earlier.

You must adjust the basis of stocks for certain events that occur after purchase. For example, if you receive additional stock from nontaxable stock dividends or stock splits, reduce your basis for each share of stock by dividing the adjusted basis of the old stock by the number of shares of old and new stock. This rule applies only when the additional stock received is identical to the stock held. Also reduce your basis when you receive nontaxable distributions. They are a return of capital.

Example. In 2002 you bought 100 shares of XYZ stock for \$1,000 or \$10 a share. In 2003 you bought 100 shares of XYZ stock for \$1,600 or \$16 a share. In 2004 XYZ declared a 2-for-1 stock split. You now have 200 shares of stock with a basis of \$5 a share and 200 shares with a basis of \$8 a share.

Other basis. There are other ways to figure the basis of stocks or bonds depending on how you acquired them. For detailed information, see *Stocks and Bonds* under *Basis of Investment Property* in chapter 4 of Publication 550.

Identifying stocks or bonds sold. If you can adequately identify the shares of stock or the bonds you sold, their basis is the cost or other basis of the particular shares of stocks or bonds. If you buy and sell securities at various times in varying quantities and you cannot adequately identify the shares you sell, the basis of the securities you sell is the basis of the securities you acquired first. For more information about identifying securities you sell, see Stocks and Bonds under Basis of Investment Property in chapter 4 of Publication 550.

Mutual fund shares. If you sell mutual fund shares you acquired at various times and prices and left on deposit in an account kept by a custodian or agent, you can elect to use an average basis. For more information, see *Average Basis* in Publication 564.

Bond premium. If you buy a taxable bond at a premium and elect to amortize the premium, reduce the basis of the bond by the amortized premium you deduct each year. See *Bond Premium Amortization* in chapter 3 of Publication 550 for more information. Although you cannot deduct the premium on a tax-exempt bond, you must amortize the premium each year and reduce your basis in the bond by the amortized amount.

Original issue discount (OID) on debt instruments. You must increase your basis in an OID debt instrument by the OID you include in income for that instrument. See *Original Issue Discount (OID)* in chapter 8.

Tax-exempt obligations. OID on tax-exempt obligations is generally not taxable. However, when you dispose of a tax-exempt obligation issued after September 3, 1982, and acquired after March 1, 1984, you must accrue OID on the obligation to determine its adjusted basis. The accrued OID is added to the basis of the obligation to determine your gain or loss. See chapter 4 of Publication 550.

15.

Sale of Property

Reminder

Foreign income. If you are a U.S. citizen who sells property located outside the United States, you must report all gains and losses from the sale of that property on your tax return unless it is exempt by U.S. law. This is true whether you reside inside or outside the United States and whether or not you receive a Form 1099 from the payer.

Introduction

This chapter discusses the tax consequences of selling or trading investment property. It explains:

- What a sale or trade is,
- · Figuring gain or loss,
- Nontaxable trades,
- · Related party transactions,
- · Capital gains or losses,
- · Capital assets and noncapital assets,
- Holding period, and
- Rollover of gain from publicly traded securities.

Other property transactions. Certain transfers of property are not discussed here. They are discussed in other IRS publications. These include:

Installment sales, covered in Publication 537, Installment Sales,

Transfers of property at death, covered in Publication 559, Survivors, Executors, and Administrators.

Transactions involving business property, covered in Publication 544, Sales and Other Dispositions of Assets,

Dispositions of an interest in a passive activity, covered in Publication 925, Passive Activity and At-Risk Rules, and

Sales of a main home, covered in chapter 16.

Publication 550, Investment Income and Expenses (Including Capital Gains and Losses), provides more detailed discussion about sales and trades of investment property. Publication 550 includes information about the rules covering nonbusiness bad debts, straddles, section 1256 contracts, puts and calls, commodity futures, short sales, and wash sales. It also discusses investment-related expenses.

Useful Items

You may want to see:

Publication

□ 550 Investment Income and Expenses

☐ 564 Mutual Fund Distributions

Form (and Instructions)

□ Schedule D (Form 1040) Capital Gains and Losses

□ 8824 Like-Kind Exchanges

Sales and Trades

If you sold property such as stocks, bonds, or certain commodities through a broker during the year, you should receive, for each sale, a Form 1099-B, Proceeds From Broker and Barter Exchange Transactions, or an equivalent statement from the broker. You should receive the statement by January 31 of the next year. It will show the gross proceeds from the sale. The IRS will also get a copy of Form 1099-B from the broker.

Use Form 1099-B (or an equivalent statement received from your broker) to complete Schedule D (Form 1040).

What Is a Sale or Trade?

This section explains what is a sale or trade. It also explains certain transactions and events that are treated as sales or trades.

A sale is generally a transfer of property for money or a mortgage, note, or other promise to pay money.

A trade is a transfer of property for other property or services and may be taxed in the same way as a sale.

Sale and purchase. Ordinarily, a transaction is not a trade when you voluntarily sell property for cash and immediately buy similar property to replace it. The sale and purchase are two separate transactions. But see *Like-kind exchanges* under *Nontaxable Trades*, later.

Redemption of stock. A redemption of stock is treated as a sale or trade and is subject to the capital gain or loss provisions unless the redemption is a dividend or other distribution on stock.

Dividend versus sale or trade. Whether a redemption is treated as a sale, trade, dividend, or other distribution depends on the circumstances in each case. Both direct and indirect ownership of stock will be considered. The redemption is treated as a sale or trade of stock if:

- 1. The redemption is not essentially equivalent to a dividend (see chapter 9),
- 2. There is a substantially disproportionate redemption of stock,
- There is a complete redemption of all the stock of the corporation owned by the shareholder, or
- 4. The redemption is a distribution in partial liquidation of a corporation.

Redemption or retirement of bonds. A redemption or retirement of bonds or notes at their maturity is generally treated as a sale or trade.

Surrender of stock. A surrender of stock by a dominant shareholder who retains control of the corporation is treated as a contribution to capital rather than as an immediate loss deductible from taxable income. The surrendering shareholder must reallocate his or her basis in the surrendered shares to the shares he or she retains

Worthless securities. Stocks, stock rights, and bonds (other than those held for sale by a securities dealer) that became worthless during the tax year are treated as though they were sold on the last day of the tax year. This affects whether your capital loss is long-term or short-term. See *Holding Period*, later.

If you are a cash basis taxpayer and make payments on a negotiable promissory note that you issued for stock that became worthless, you can deduct these payments as losses in the years you actually make the payments. Do not deduct them in the year the stock became worthless.

How to report loss. Report worthless securities on Schedule D (Form 1040), line 1 or line 8, whichever applies. In columns (c) and (d), enter "Worthless." Enter the amount of your loss in parentheses in column (f).

Filing a claim for refund. If you do not claim a loss for a worthless security on your original return for the year it becomes worthless, you can file a claim for a credit or refund due to the loss. You must use Form 1040X, Amended U.S. Individual Income Tax Return, to amend your return for the year the security became worthless. You must file it within 7 years from the date your original return for that year had to be filed, or 2 years from the date you paid the tax, whichever is later. For more information about filing a claim, see Amended Returns and Claims for Refund in chapter 1.

How To Figure Gain or Loss

You figure gain or loss on a sale or trade of property by comparing the amount you realize with the adjusted basis of the property.

Gain. If the amount you realize from a sale or trade is more than the adjusted basis of the property you transfer, the difference is a gain.

Loss. If the adjusted basis of the property you transfer is more than the amount you realize, the difference is a loss.

Adjusted basis. The adjusted basis of property is your original cost or other original basis properly adjusted (increased or decreased) for certain items. See chapter 14 for more information about determining the adjusted basis of property.

Amount realized. The amount you realize from a sale or trade of property is everything you receive for the property. This includes the money you receive plus the fair market value of any property or services you receive. If you received a note or other debt instrument for the property, see *How To Figure Gain or Loss* in

chapter 4 of Publication 550 to figure the amount realized.

If you finance the buyer's purchase of your property and the debt instrument does not provide for adequate stated interest, the unstated interest that you must report as ordinary income will reduce the amount realized from the sale. For more information, see Publication 537.

Fair market value. Fair market value is the price at which the property would change hands between a buyer and a seller, neither being forced to buy or sell and both having reasonable knowledge of all the relevant facts.

Example. You trade A Company stock with an adjusted basis of \$7,000 for B Company stock with a fair market value of \$10,000, which is your amount realized. Your gain is \$3,000 (\$10,000 - \$7,000).

Debt paid off. A debt against the property, or against you, that is paid off as a part of the transaction, or that is assumed by the buyer, must be included in the amount realized. This is true even if neither you nor the buyer is personally liable for the debt. For example, if you sell or trade property that is subject to a nonrecourse loan, the amount you realize generally includes the full amount of the note assumed by the buyer even if the amount of the note is more than the fair market value of the property.

Example. You sell stock that you had pledged as security for a bank loan of \$8,000. Your basis in the stock is \$6,000. The buyer pays off your bank loan and pays you \$20,000 in cash. The amount realized is \$28,000 (\$20,000 + \$8,000). Your gain is \$22,000 (\$28,000 - \$6,000).

Payment of cash. If you trade property and cash for other property, the amount you realize is the fair market value of the property you receive. Determine your gain or loss by subtracting the cash you pay plus the adjusted basis of the property you trade in from the amount you realize. If the result is a positive number, it is a gain. If the result is a negative number, it is a loss.

No gain or loss. You may have to use a basis for figuring gain that is different from the basis used for figuring loss. In this case, you may have neither a gain nor a loss. See *Basis Other Than Cost* in chapter 14.

Nontaxable Trades

This section discusses trades that generally do not result in a taxable gain or deductible loss. For more information on nontaxable trades, see chapter 1 of Publication 544.

Like-kind exchanges. If you trade business or investment property for other business or investment property of a like kind, you do not pay tax on any gain or deduct any loss until you sell or dispose of the property you receive. To be nontaxable, a trade must meet all six of the following conditions.

 The property must be business or investment property. You must hold both the property you trade and the property you receive for productive use in your trade or business or for investment. Neither prop-

- erty may be property used for personal purposes, such as your home or family car
- The property must not be held primarily for sale. The property you trade and the property you receive must not be property you sell to customers, such as merchandise.
- 3. The property must not be stocks, bonds, notes, choses in action, certificates of trust or beneficial interest, or other securities or evidences of indebtedness or interest, including partnership interests. However, you can have a nontaxable trade of corporate stocks under a different rule, as discussed later.
- 4. There must be a trade of like property. The trade of real estate for real estate, or personal property for similar personal property is a trade of like property. The trade of an apartment house for a store building, or a panel truck for a pickup truck, is a trade of like property. The trade of a piece of machinery for a store building is not a trade of like property. Real property located in the United States and real property located outside the United States are not like property. Also, personal property used predominantly within the United States and personal property used predominantly outside the United States are not like property.
- The property to be received must be identified in writing within 45 days after the date you transfer the property given up in the trade.
- 6. The property to be received must be received by the earlier of:
 - a. The 180th day after the date on which you transfer the property given up in the trade, or
 - The due date, including extensions, for your tax return for the year in which the transfer of the property given up occurs.

If you trade property with a related party in a like-kind exchange, a special rule may apply. See *Related Party Transactions*, later in this chapter. Also, see chapter 1 of Publication 544 for more information on exchanges of business property and special rules for exchanges using qualified intermediaries or involving multiple properties.

Partly nontaxable exchange. If you receive money or unlike property in addition to like property, and the above six conditions are met, you have a partly nontaxable trade. You are taxed on any gain you realize, but only up to the amount of the money and the fair market value of the unlike property you receive. You cannot deduct a loss.

Like property and unlike property transferred. If you give up unlike property in addition to the like property, you must recognize gain or loss on the unlike property you give up. The gain or loss is the difference between the adjusted basis of the unlike property and its fair market value.

Like property and money transferred. If conditions (1) - (6) are met, you have a nontax-

able trade even if you pay money in addition to the like property.

Basis of property received. To figure the basis of the property received, see *Nontaxable Exchanges* in chapter 14.

How to report. You must report the trade of like property on Form 8824. If you figure a recognized gain or loss on Form 8824, report it on Schedule D (Form 1040) or on Form 4797, Sales of Business Property, whichever applies.

For information on using Form 4797, see chapter 4 of Publication 544.

Corporate stocks. The following trades of corporate stocks generally do not result in a taxable gain or a deductible loss.

Corporate reorganizations. In some instances, a company will give you common stock for preferred stock, preferred stock for common stock, or stock in one corporation for stock in another corporation. If this is a result of a merger, recapitalization, transfer to a controlled corporation, bankruptcy, corporate division, corporate acquisition, or other corporate reorganization, you do not recognize gain or loss.

Stock for stock of the same corporation. You can exchange common stock for common stock or preferred stock for preferred stock in the same corporation without having a recognized gain or loss. This is true for a trade between two stockholders as well as a trade between a stockholder and the corporation.

Convertible stocks and bonds. You generally will not have a recognized gain or loss if you convert bonds into stock or preferred stock into common stock of the same corporation according to a conversion privilege in the terms of the bond or the preferred stock certificate.

Property for stock of a controlled corporation. If you transfer property to a corporation solely in exchange for stock in that corporation, and immediately after the trade you are in control of the corporation, you ordinarily will not recognize a gain or loss. This rule applies both to individuals and to groups who transfer property to a corporation. It does not apply if the corporation is an investment company.

For this purpose, to be in control of a corporation, you or your group of transferors must own, immediately after the exchange, at least 80% of the total combined voting power of all classes of stock entitled to vote and at least 80% of the outstanding shares of each class of nonvoting stock of the corporation.

If this provision applies to you, you must attach to your return a complete statement of all facts pertinent to the exchange.

Additional information. For more information on trades of stock, see *Nontaxable Trades* in chapter 4 of Publication 550.

Insurance policies and annuities. You will not have a recognized gain or loss if the insured or annuitant is the same under both contracts and you trade:

- A life insurance contract for another life insurance contract or for an endowment or annuity contract,
- 2. An endowment contract for an annuity contract or for another endowment contract

that provides for regular payments beginning at a date not later than the beginning date under the old contract, or

3. An annuity contract for another annuity contract.

You also may not have to recognize gain or loss on an exchange of a portion of an annuity contract for another annuity contract. See Revenue Ruling 2003-76 and Notice 2003-51.

Exchanges of contracts not included in this list, such as an annuity contract for an endowment contract, or an annuity or endowment contract for a life insurance contract, are taxable.

Demutualization of life insurance companies. If you received stock in exchange for your equity interest as a policyholder or an annuitant, you generally will not have a recognized gain or loss. See *Demutualization of Life Insurance Companies* in Publication 550.

U.S. Treasury notes or bonds. You can trade certain issues of U.S. Treasury obligations for other issues designated by the Secretary of the Treasury, with no gain or loss recognized on the trade.

Transfers Between Spouses

Generally, no gain or loss is recognized on a transfer of property from an individual to (or in trust for the benefit of) a spouse, or if incident to a divorce, a former spouse. This nonrecognition rule does not apply in the following situations.

- The recipient spouse or former spouse is a nonresident alien.
- Property is transferred in trust. Gain must be recognized to the extent the amount of the liabilities assumed by the trust, plus any liabilities on the property, exceed the adjusted basis of the property.

For other situations, see Publication 550.

Any transfer of property to a spouse or former spouse on which gain or loss is not recognized is treated by the recipient as a gift and is not considered a sale or exchange. The recipient's basis in the property will be the same as the adjusted basis of the giver immediately before the transfer. This carryover basis rule applies whether the adjusted basis of the transferred property is less than, equal to, or greater than either its fair market value at the time of transfer or any consideration paid by the recipient. This rule applies for purposes of determining loss as well as gain. Any gain recognized on a transfer in trust increases the basis.

A transfer of property is incident to a divorce if the transfer occurs within 1 year after the date on which the marriage ends, or if the transfer is related to the ending of the marriage.

Related Party Transactions

Special rules apply to the sale or trade of property between related parties.

Gain on sale or trade of depreciable property. Your gain from the sale or trade of property to a related party may be ordinary income, rather than capital gain, if the property can be depreciated by the party receiving it. See

chapter 3 of Publication 544 for more information.

Like-kind exchanges. Generally, if you trade business or investment property for other business or investment property of a like kind, no gain or loss is recognized. See *Like-kind exchanges* earlier under *Nontaxable Trades*.

This rule also applies to trades of property between related parties, defined next under Losses on sales or trades of property. However, if either you or the related party disposes of the like property within 2 years after the trade, you both must report any gain or loss not recognized on the original trade on your return filed for the year in which the later disposition occurs.

Losses on sales or trades of property. You cannot deduct a loss on the sale or trade of property, other than a distribution in complete liquidation of a corporation, if the transaction is directly or indirectly between you and the following related parties.

- Members of your family. This includes only your brothers and sisters, half-brothers and half-sisters, spouse, ancestors (parents, grandparents, etc.), and lineal descendants (children, grandchildren, etc.).
- A partnership in which you directly or indirectly own more than 50% of the capital interest or the profits interest.
- A corporation in which you directly or indirectly own more than 50% in value of the outstanding stock. (See Constructive ownership of stock, later.)
- 4. A tax-exempt charitable or educational organization that is directly or indirectly controlled, in any manner or by any method, by you or by a member of your family, whether or not this control is legally enforceable.

In addition, a loss on the sale or trade of property is not deductible if the transaction is directly or indirectly between the following related parties.

- 1. A grantor and fiduciary, or the fiduciary and beneficiary, of any trust.
- Fiduciaries of two different trusts, or the fiduciary and beneficiary of two different trusts, if the same person is the grantor of both trusts.
- A trust fiduciary and a corporation of which more than 50% in value of the outstanding stock is directly or indirectly owned by or for the trust, or by or for the grantor of the trust
- 4. A corporation and a partnership if the same persons own more than 50% in value of the outstanding stock of the corporation and more than 50% of the capital interest, or the profits interest, in the partnership.
- 5. Two S corporations if the same persons own more than 50% in value of the outstanding stock of each corporation.
- Two corporations, one of which is an S corporation, if the same persons own more than 50% in value of the outstanding stock of each corporation.

- An executor and a beneficiary of an estate (except in the case of a sale or trade to satisfy a pecuniary bequest).
- Two corporations that are members of the same controlled group. (Under certain conditions, however, these losses are not disallowed but must be deferred.)
- Two partnerships if the same persons own, directly or indirectly, more than 50% of the capital interests or the profit interests in both partnerships.

Multiple property sales or trades. If you sell or trade to a related party a number of blocks of stock or pieces of property in a lump sum, you must figure the gain or loss separately for each block of stock or piece of property. The gain on each item may be taxable. However, you cannot deduct the loss on any item. Also, you cannot reduce gains from the sales of any of these items by losses on the sales of any of the other items.

Indirect transactions. You cannot deduct your loss on the sale of stock through your broker if, under a prearranged plan, a related party buys the same stock you had owned. This does not apply to a trade between related parties through an exchange that is purely coincidental and is not prearranged.

Constructive ownership of stock. In determining whether a person directly or indirectly owns any of the outstanding stock of a corporation, the following rules apply.

- **Rule 1.** Stock directly or indirectly owned by or for a corporation, partnership, estate, or trust is considered owned proportionately by or for its shareholders, partners, or beneficiaries.
- **Rule 2.** An individual is considered to own the stock that is directly or indirectly owned by or for his or her family. Family includes only brothers and sisters, half-brothers and half-sisters, spouse, ancestors, and lineal descendants.
- **Rule 3.** An individual owning, other than by applying rule 2, any stock in a corporation is considered to own the stock that is directly or indirectly owned by or for his or her partner.
- **Rule 4.** When applying rule 1, 2, or 3, stock constructively owned by a person under rule 1 is treated as actually owned by that person. But stock constructively owned by an individual under rule 2 or rule 3 is not treated as owned by that individual for again applying either rule 2 or rule 3 to make another person the constructive owner of the stock.

Property received from a related party. If you sell or trade at a gain property that you acquired from a related party, you recognize the gain only to the extent it is more than the loss previously disallowed to the related party. This rule applies only if you are the original transferee and you acquired the property by purchase or exchange. This rule does not apply if the related party's loss was disallowed because of the wash sale rules described in chapter 4 of Publication 550 under *Wash sales*.

If you sell or trade at a loss property that you acquired from a related party, you cannot recognize the loss that was not allowed to the related party.

Example 1. Your brother sells you stock for \$7,600. His cost basis is \$10,000. Your brother cannot deduct the loss of \$2,400. Later, you sell the same stock to an unrelated party for \$10,500, realizing a gain of \$2,900. Your reportable gain is \$500 — the \$2,900 gain minus the \$2,400 loss not allowed to your brother.

Example 2. If, in Example 1, you sold the stock for \$6,900 instead of \$10,500, your recognized loss is only \$700 (your \$7,600 basis minus \$6,900). You cannot deduct the loss that was not allowed to your brother.

Capital Gains and Losses

This section discusses the tax treatment of gains and losses from different types of investment transactions.

Character of gain or loss. You need to classify your gains and losses as either ordinary or capital gains or losses. You then need to classify your capital gains and losses as either short term or long term. If you have long-term gains and losses, you must identify your 28% rate gains and losses. If you have a net capital gain, you must also identify any unrecaptured section 1250 gain.

The correct classification and identification helps you figure the limit on capital losses and the correct tax on capital gains. Reporting capital gains and losses is explained in chapter 17.

Capital or Ordinary Gain or Loss

If you have a taxable gain or a deductible loss from a transaction, it may be either a capital gain or loss or an ordinary gain or loss, depending on the circumstances. Generally, a sale or trade of a capital asset (defined next) results in a capital gain or loss. A sale or trade of a noncapital asset generally results in ordinary gain or loss. Depending on the circumstances, a gain or loss on a sale or trade of property used in a trade or ordinary, as explained in Publication 544. In some situations, part of your gain or loss may be a capital gain or loss and part may be an ordinary gain or loss.

Capital Assets and Noncapital Assets

For the most part, everything you own and use for personal purposes, pleasure, or investment is a capital asset. Some examples are:

- Stocks or bonds held in your personal account,
- A house owned and used by you and your family.
- Household furnishings,
- · A car used for pleasure or commuting,
- Coin or stamp collections,
- Gems and jewelry, and

Gold, silver, or any other metal.

Any property you own is a capital asset, except the following noncapital assets.

- Property held mainly for sale to customers or property that will physically become a part of the merchandise that is for sale to customers.
- Depreciable property used in your trade or business, even if fully depreciated.
- 3. Real property used in your trade or business
- A copyright, a literary, musical, or artistic composition, a letter or memorandum, or similar property:
 - a. Created by your personal efforts,
 - Prepared or produced for you (in the case of a letter, memorandum, or similar property), or
 - Acquired under circumstances (for example, by gift) entitling you to the basis
 of the person who created the property
 or for whom it was prepared or produced.
- Accounts or notes receivable acquired in the ordinary course of a trade or business for services rendered or from the sale of property described in (1).
- 6. U.S. Government publications that you received from the government for free or for less than the normal sales price, or that you acquired under circumstances entitling you to the basis of someone who received the publications for free or for less than the normal sales price.
- Certain commodities derivative financial instruments held by commodities derivatives dealers
- Hedging transactions, but only if the transaction is clearly identified as a hedging transaction before the close of the day on which it was acquired, originated, or entered into.
- Supplies of a type you regularly use or consume in the ordinary course of your trade or business.

Investment Property

Investment property is a capital asset. Any gain or loss from its sale or trade is generally a capital gain or loss.

Gold, silver, stamps, coins, gems, etc. These are capital assets except when they are held for sale by a dealer. Any gain or loss you have from their sale or trade generally is a capital gain or loss.

Stocks, stock rights, and bonds. All of these (including stock received as a dividend) are capital assets except when held for sale by a securities dealer. However, if you own small business stock, see Losses on Section 1244 (Small Business) Stock and Losses on Small Business Investment Company Stock in chapter 4 of Publication 550.

Personal use property. Property held for personal use only, rather than for investment, is a capital asset, and you must report a gain from its sale as a capital gain. However, you cannot deduct a loss from selling personal use property.

Discounted Debt Instruments

Treat your gain or loss on the sale, redemption, or retirement of a bond or other debt instrument originally issued at a discount or bought at a discount as capital gain or loss, except as explained in the following discussions.

Short-term government obligations. Treat gains on short-term federal, state, or local government obligations (other than tax-exempt obligations) as ordinary income up to your ratable share of the acquisition discount. This treatment applies to obligations that have a fixed maturity date not more than 1 year from the date of issue. Acquisition discount is the stated redemption price at maturity minus your basis in the obligation.

However, do not treat these gains as income to the extent you previously included the discount in income. See *Discount on Short-Term Obligations* in chapter 1 of Publication 550.

Short-term nongovernment obligations. Treat gains on short-term nongovernment obligations as ordinary income up to your ratable share of original issue discount (OID). This treatment applies to obligations that have a fixed maturity date of not more than 1 year from the date of issue.

However, to the extent you previously included the discount in income, you do not have to include it in income again. See *Discount on Short-Term Obligations* in chapter 1 of Publication 550.

Tax-exempt state and local government bonds. If these bonds were originally issued at a discount before September 4, 1982, or you acquired them before March 2, 1984, treat your part of the OID as tax-exempt interest. To figure your gain or loss on the sale or trade of these bonds, reduce the amount realized by your part of the OID.

If the bonds were issued after September 3, 1982, and acquired after March 1, 1984, increase the adjusted basis by your part of the OID to figure gain or loss. For more information on the basis of these bonds, see *Discounted Debt Instruments* in chapter 4 of Publication 550.

Any gain from market discount is usually taxable on disposition or redemption of tax-exempt bonds. If you bought the bonds before May 1, 1993, the gain from market discount is capital gain. If you bought the bonds after April 30, 1993, the gain is ordinary income.

You figure the market discount by subtracting the price you paid for the bond from the sum of the original issue price of the bond and the amount of accumulated OID from the date of issue that represented interest to any earlier holders. For more information, see *Market Discount Bonds* in chapter 1 of Publication 550.

A loss on the sale or other disposition of a tax-exempt state or local government bond is deductible as a capital loss.

Redeemed before maturity. If a state or local bond that was issued before June 9, 1980,

is redeemed before it matures, the OID is not taxable to you.

If a state or local bond issued after June 8, 1980, is redeemed before it matures, the part of the OID that is earned while you hold the bond is not taxable to you. However, you must report the unearned part of the OID as a capital gain.

Example. On July 1, 1993, the date of issue, you bought a 20-year, 6% municipal bond for \$800. The face amount of the bond was \$1,000. The \$200 discount was OID. At the time the bond was issued, the issuer had no intention of redeeming it before it matured. The bond was callable at its face amount beginning 10 years after the issue date.

The issuer redeemed the bond at the end of 11 years (July 1, 2004) for its face amount of \$1,000 plus accrued annual interest of \$60. The OID earned during the time you held the bond, \$73, is not taxable. The \$60 accrued annual interest also is not taxable. However, you must report the unearned part of the OID (\$127) as a capital gain.

Long-term debt instruments issued after 1954 and before May 28, 1969 (or before July 2, 1982, if a government instrument). If you sell, trade, or redeem for a gain one of these debt instruments, the part of your gain that is not more than your ratable share of the OID at the time of the sale or redemption is ordinary income. The rest of the gain is capital gain. If, however, there was an intention to call the debt instrument before maturity, all of your gain that is not more than the entire OID is treated as ordinary income at the time of the sale. This treatment of taxable gain also applies to corporate instruments issued after May 27, 1969, under a written commitment that was binding on May 27, 1969, and at all times thereafter.

Long-term debt instruments issued after May 27, 1969 (or after July 1, 1982, if a government instrument). If you hold one of these debt instruments, you must include a part of the OID in your gross income each year that you own the instrument. Your basis in that debt instrument is increased by the amount of OID that you have included in your gross income. See Original Issue Discount (OID) in chapter 8 for information about the OID that you must report on your tax return.

If you sell or trade the debt instrument before maturity, your gain is a capital gain. However, if at the time the instrument was originally issued there was an intention to call it before its maturity, your gain generally is ordinary income to the extent of the entire OID reduced by any amounts of OID previously includible in your income. In this case, the rest of the gain is a capital gain.

Market discount bonds. If the debt instrument has market discount and you chose to include the discount in income as it accrued, increase your basis in the debt instrument by the accrued discount to figure capital gain or loss on its disposition. If you did not choose to include the discount in income as it accrued, you must report gain as ordinary interest income up to the instrument's accrued market discount. The rest of the gain is capital gain. See Market Discount Bonds in chapter 1 of Publication 550.

A different rule applies to market discount bonds issued before July 19, 1984, and purchased by you before May 1, 1993. See *Market*

discount bonds under Discounted Debt Instruments in chapter 4 of Publication 550.

Retirement of debt instrument. Any amount that you receive on the retirement of a debt instrument is treated in the same way as if you had sold or traded that instrument.

Notes of individuals. If you hold an obligation of an individual that was issued with OID after March 1, 1984, you generally must include the OID in your income currently, and your gain or loss on its sale or retirement is generally capital gain or loss. An exception to this treatment applies if the obligation is a loan between individuals and all of the following requirements are met.

- The lender is not in the business of lending money.
- The amount of the loan, plus the amount of any outstanding prior loans, is \$10,000 or less.
- 3. Avoiding federal tax is not one of the principal purposes of the loan.

If the exception applies, or the obligation was issued before March 2, 1984, you do not include the OID in your income currently. When you sell or redeem the obligation, the part of your gain that is not more than your accrued share of the OID at that time is ordinary income. The rest of the gain, if any, is capital gain. Any loss on the sale or redemption is capital loss.

Deposit in Insolvent or Bankrupt Financial Institution

If you lose money you have on deposit in a qualified financial institution that becomes insolvent or bankrupt, you may be able to deduct your loss in one of three ways.

- 1. Ordinary loss,
- 2. Casualty loss, or
- Nonbusiness bad debt (short-term capital loss).

Ordinary loss or casualty loss. If you can reasonably estimate your loss, you can choose to treat the estimated loss as either an ordinary loss or a casualty loss in the current year. Either way, you claim the loss as an itemized deduction.

If you claim an ordinary loss, report it as a miscellaneous itemized deduction on Schedule A (Form 1040), line 22. The maximum amount you can claim is \$20,000 (\$10,000 if you are married filing separately) reduced by any expected state insurance proceeds. Your loss is subject to the 2%-of-adjusted-gross-income limit. You cannot choose to claim an ordinary loss if any part of the deposit is federally insured.

If you claim a casualty loss, attach Form 4684, Casualties and Thefts, to your return. Each loss must be reduced by \$100. Your total casualty losses for the year are reduced by 10% of your adjusted gross income.

You cannot choose either of these methods if:

- You own at least 1% of the financial institution.
- 2. You are an officer of the institution, or

You are related to such an owner or officer. You are related if you and the owner or officer are "related parties," as defined earlier under Related Party Transactions, or if you are the aunt, uncle, nephew, or niece of the owner or officer.

If the actual loss that is finally determined is more than the amount you deducted as an estimated loss, you can claim the excess loss as a bad debt. If the actual loss is less than the amount deducted as an estimated loss, you that include in income (in the final determination year) the excess loss claimed. See *Recoveries* in Publication 525, Taxable and Nontaxable Income.

Nonbusiness bad debt. If you choose to treat the loss as a bad debt, see *How to report bad debts*, later.

Sale of Annuity

The part of any gain on the sale of an annuity contract before its maturity date that is based on interest accumulated on the contract is ordinary income.

Losses on Section 1244 (Small Business) Stock

You can deduct as an ordinary loss, rather than as a capital loss, your loss on the sale, trade, or worthlessness of section 1244 stock. Report the loss on Form 4797, line 10.

Any gain on this stock is capital gain and is reported on Schedule D (Form 1040) if the stock is a capital asset in your hands. See *Losses on Section 1244 (Small Business) Stock* in chapter 4 of Publication 550.

Losses on Small Business Investment Company Stock

See Losses on Small Business Investment Company Stock in chapter 4 of Publication 550.

Holding Period

If you sold or traded investment property, you must determine your holding period for the property. Your holding period determines whether any capital gain or loss was a short-term or long-term capital gain or loss.

Long term or short term. If you hold investment property more than 1 year, any capital gain or loss is a long-term capital gain or loss. If you hold the property 1 year or less, any capital gain or loss is a short-term capital gain or loss.

To determine how long you held the investment property, begin counting on the date after the day you acquired the property. The day you disposed of the property is part of your holding period

Example. If you bought investment property on February 5, 2003, and sold it on February 5, 2004, your holding period is not more than 1 year and you have a short-term capital gain or loss. If you sold it on February 6, 2004, your holding period is more than 1 year and you will have a long-term capital gain or loss.

Securities traded on established market. For securities traded on an established securities market, your holding period begins the day after the trade date you bought the securities, and ends on the trade date you sold them.



Do not confuse the trade date with the settlement date, which is the date by which the stock must be delivered and

payment must be made.

Example. You are a cash method, calendar year taxpayer. You sold stock at a gain on December 29, 2004. According to the rules of the stock exchange, the sale was closed by delivery of the stock 3 trading days after the sale, on January 3, 2005. You received payment of the sales price on that same day. Report your gain on your 2004 return, even though you received the payment in 2005. The gain is long term or short term depending on whether you held the stock more than 1 year. Your holding period ended on December 29. If you had sold the stock at a loss, you would also report it on your 2004 return.

Automatic investment service. In determining your holding period for shares bought by the bank or other agent, full shares are considered bought first and any fractional shares are considered bought last. Your holding period starts on the day after the bank's purchase date. If a share was bought over more than one purchase date, your holding period for that share is a split holding period. A part of the share is considered to have been bought on each date that stock was bought by the bank with the proceeds of available funds.

Nontaxable trades. If you acquire investment property in a trade for other investment property and your basis for the new property is determined, in whole or in part, by your basis in the old property, your holding period for the new property begins on the day following the date you acquired the old property.

Property received as a gift. If you receive a gift of property and your basis is determined by the donor's adjusted basis, your holding period is considered to have started on the same day the donor's holding period started.

If your basis is determined by the fair market value of the property, your holding period starts on the day after the date of the gift.

Inherited property. If you inherit investment property, your capital gain or loss on any later disposition of that property is treated as a long-term capital gain or loss. This is true regardless of how long you actually held the property.

Real property bought. To figure how long you have held real property bought under an unconditional contract, begin counting on the day after you received title to it or on the day after you took possession of it and assumed the burdens and privileges of ownership, whichever happened first. However, taking delivery or possession of real property under an option agreement is not enough to start the holding period. The holding period cannot start until there is an actual contract of sale. The holding period of the seller cannot end before that time.

Stock dividends. The holding period for stock you received as a taxable stock dividend begins on the date of distribution.

The holding period for new stock you received as a nontaxable stock dividend begins on the same day as the holding period of the old stock. This rule also applies to stock acquired in a "spin-off," which is a distribution of stock or securities in a controlled corporation.

Nontaxable stock rights. Your holding period for nontaxable stock rights begins on the same day as the holding period of the underlying stock. The holding period for stock acquired through the exercise of stock rights begins on the date the right was exercised.

Nonbusiness Bad Debts

If someone owes you money that you cannot collect, you have a bad debt. You may be able to deduct the amount owed to you when you figure your tax for the year the debt becomes worthless.

Bad debts that did not come from operating your trade or business are nonbusiness bad debts and are deductible as short-term capital losses. To be deductible, nonbusiness bad debts must be totally worthless. You cannot deduct a partly worthless nonbusiness debt.

Genuine debt required. A debt must be genuine for you to deduct a loss. A debt is genuine if it arises from a debtor-creditor relationship based on a valid and enforceable obligation to repay a fixed or determinable sum of money.

Basis in bad debt required. To deduct a bad debt, you must have a basis in it — that is, you must have already included the amount in your income or loaned out your cash. For example, you cannot claim a bad debt deduction for court-ordered child support not paid to you by your former spouse. If you are a cash method taxpayer (as most individuals are), you generally cannot take a bad debt deduction for unpaid salaries, wages, rents, fees, interest, dividends, and similar items.

How to report bad debts. Deduct nonbusiness bad debts as short-term capital losses on Schedule D (Form 1040).

On Schedule D, Part I, line 1, enter the name of the debtor and "statement attached" in column (a). Enter the amount of the bad debt in parentheses in column (f). Use a separate line for each bad debt.

For each bad debt, attach a statement to your return that contains:

- 1. A description of the debt, including the amount, and the date it became due,
- The name of the debtor, and any business or family relationship between you and the debtor.
- 3. The efforts you made to collect the debt, and
- 4. Why you decided the debt was worthless. For example, you could show that the borrower has declared bankruptcy, or that legal action to collect would probably not result in payment of any part of the debt.

Filing a claim for refund. If you do not deduct a bad debt on your original return for the year it becomes worthless, you can file a claim for a credit or refund due to the bad debt. To do this, use Form 1040X to amend your return for the year the debt became worthless. You must file it within 7 years from the date your original return for that year had to be filed, or 2 years

from the date you paid the tax, whichever is later. For more information about filing a claim, see *Amended Returns and Claims for Refund* in chapter 1.

Additional information. For more information, see *Nonbusiness Bad Debts* in Publication 550. For information on business bad debts, see chapter 11 of Publication 535, Business Expenses.

Rollover of Gain From Publicly Traded Securities

You may qualify for a tax-free rollover of certain gains from the sale of publicly traded securities. This means that if you buy certain replacement property and make the choice described in this section, you postpone part or all of your gain.

You postpone the gain by adjusting the basis of the replacement property as described in *Basis of replacement property*, later. This postpones your gain until the year you dispose of the replacement property.

You qualify to make this choice if you meet all the following tests.

- You sell publicly traded securities at a gain. Publicly traded securities are securities traded on an established securities market.
- 2. Your gain from the sale is a capital gain.
- During the 60-day period beginning on the date of the sale, you buy replacement property. This replacement property must be either common stock or a partnership interest in a specialized small business investment company (SSBIC). This is any partnership or corporation licensed by the Small Business Administration under section 301(d) of the Small Business Investment Act of 1958, as in effect on May 13, 1993.

Amount of gain recognized. If you make the choice described in this section, you must recognize gain only up to the following amount.

- 1. The amount realized on the sale, minus
- The cost of any common stock or partnership interest in an SSBIC that you bought during the 60-day period beginning on the date of sale (and did not previously take into account on an earlier sale of publicly traded securities).

If this amount is less than the amount of your gain, you can postpone the rest of your gain, subject to the limit described next. If this amount is equal to or more than the amount of your gain, you must recognize the full amount of your gain.

Limit on gain postponed. The amount of gain you can postpone each year is limited to the smaller of:

- 1. \$50,000 (\$25,000 if you are married and file a separate return), or
- \$500,000 (\$250,000 if you are married and file a separate return), minus the amount of gain you postponed for all earlier years.

Basis of replacement property. You must subtract the amount of postponed gain from the basis of your replacement property.

How to report and postpone gain. See chapter 4 of Publication 550 for details on how to report and postpone the gain.

16.

Selling Your Home

What's New

Home acquired in like-kind exchange. You cannot exclude from income a gain from selling your main home after October 22, 2004, if you acquired the home in a like-kind exchange and sold it during the 5-year period beginning with the date you acquired the home. For more information, see *Special Situations*, later.

Reminders

Change of address. If you change your mailing address, be sure to notify the IRS using Form 8822, Change of Address. Mail it to the Internal Revenue Service Center for your old address. (Addresses for the Service Centers are on the back of the form.)

Home sold with undeducted points. If you have not deducted all the points you paid to secure a mortgage on your old home, you may be able to deduct the remaining points in the year of the sale. See *Mortgage ending early* under *Points* in chapter 25.

Introduction

This chapter explains the tax rules that apply when you sell your main home. Generally, your main home is the one in which you live most of the time.

If you sold your main home in 2004, you may be able to exclude from income any gain up to a limit of \$250,000 (\$500,000 on a joint return in most cases). See *Excluding the Gain*, later. If you can exclude all of the gain, you do not need to report the sale on your tax return.

If you have gain that cannot be excluded, it is taxable. Report it on Schedule D (Form 1040). You may also have to include Form 4797, Sales of Business Property. See *Reporting the Sale*, later.

If you have a loss on the sale, you cannot deduct it on your return.

The main topics in this chapter are:

- · Figuring gain or loss,
- Basis,
- Excluding the gain,
- · Ownership and use tests, and
- Reporting the sale.

Other topics include:

- Business use or rental of home, and
- · Recapturing a federal mortgage subsidy.

Useful Items

You may want to see:

Publication

□ 523 Selling Your Home

□ 530 Tax Information for First-Time Homeowners

Form (and Instructions)

- Schedule D (Form 1040) Capital Gains and Losses
- □ 8822 Change of Address
- 8828 Recapture of Federal Mortgage Subsidy

Main Home

This section explains the term "main home." Usually, the home you live in most of the time is your main home and can be a:

- House,
- · Houseboat.
- · Mobile home,
- · Cooperative apartment, or
- Condominium.

To exclude gain under the rules of this chapter, you generally must have owned and lived in the property as your main home for at least 2 years during the 5-year period ending on the date of sale.

Land. If you sell the land on which your main home is located, but not the house itself, you cannot exclude any gain you have from the sale of the land.

Example. On March 4, 2004, you sell the land on which your main home is located. You buy another piece of land and move your house to it. This sale is not considered a sale of your main home, and you cannot exclude any gain on the sale of the land.

More than one home. If you have more than one home, you can exclude gain only from the sale of your main home. You must include in income the gain from the sale of any other home. If you have two homes and live in both of them, your main home is ordinarily the one you live in most of the time.

Example 1. You own and live in a house in the city. You also own a beach house, which you use during summer months. The house in the city is your main home.

Example 2. You own a house, but you live in another house that you rent. The rented house is your main home.

Property used partly as your main home. If you use only part of the property as your main home, the rules discussed in this chapter apply only to the gain or loss on the sale of that part of the property. For details, see *Business Use or Rental of Home*, later.

Figuring Gain or Loss

To figure the gain or loss on the sale of your main home, you must know the selling price, the amount realized, and the adjusted basis. Subtract the adjusted basis from the amount realized to get your gain or loss.

Selling price

Selling expenses

Amount realized

Amount realized

– Adjusted basis

Gain or loss

Selling Price

The selling price is the total amount you receive for your home. It includes money, all notes, mortgages, or other debts assumed by the buyer as part of the sale, and the fair market value of any other property or any services you receive.

Payment by employer. You may have to sell your home because of a job transfer. If your employer pays you for a loss on the sale or for your selling expenses, do not include the payment as part of the selling price. Your employer will include it as wages in box 1 of your Form W-2 and you will include it in your gross income as wages on line 7 of Form 1040.

Option to buy. If you grant an option to buy your home and the option is exercised, add the amount you receive for the option to the selling price of your home. If the option is not exercised, you must report the amount as ordinary income in the year the option expires. Report this amount on line 21 of Form 1040.

Form 1099-S. If you received Form 1099-S, Proceeds From Real Estate Transactions, box 2 (gross proceeds) should show the total amount you received for your home.

However, box 2 will not include the fair market value of any property other than cash or notes, or any services, you received or will receive. Instead, box 4 will be checked to indicate your receipt (or expected receipt) of these items.

If you can exclude the entire gain, the person responsible for closing the sale generally will not have to report it on Form 1099-S. If you do not receive Form 1099-S, use sale documents and other records to figure the total amount you received for your home.

Amount Realized

The amount realized is the selling price minus selling expenses.

Selling expenses. Selling expenses include:

- · Commissions,
- Advertising fees,
- Legal fees, and
- Loan charges paid by the seller, such as loan placement fees or "points."

Adjusted Basis

While you owned your home, you may have made adjustments (increases or decreases) to the basis. This adjusted basis must be determined before you can figure gain or loss on the sale of your home. For information on how to figure your home's adjusted basis, see *Determining Basis*, later.

Amount of Gain or Loss

To figure the amount of gain or loss, compare the amount realized to the adjusted basis.

Gain on sale. If the amount realized is more than the adjusted basis, the difference is a gain and, except for any part you can exclude, generally is taxable.

Loss on sale. If the amount realized is less than the adjusted basis, the difference is a loss. A loss on the sale of your main home cannot be deducted.

Jointly owned home. If you and your spouse sell your jointly owned home and file a joint return, you figure your gain or loss as one tax-payer.

Separate returns. If you file separate returns, each of you must figure your own gain or loss according to your ownership interest in the home. Your ownership interest is determined by state law.

Joint owners not married. If you and a joint owner other than your spouse sell your jointly owned home, each of you must figure your own gain or loss according to your ownership interest in the home. Each of you applies the rules discussed in this chapter on an individual basis.

Other Dispositions

The following rules apply to foreclosures and repossessions, abandonments, trades, and transfers to a spouse.

Foreclosure or repossession. If your home was foreclosed on or repossessed, you have a sale.

You figure the gain or loss from the sale in generally the same way as gain or loss from any sale. But the amount of your gain or loss depends, in part, on whether you were personally liable for repaying the debt secured by the home. See Publication 523 for more information.

Form 1099-A and Form 1099-C. Generally, you will receive Form 1099-A, Acquisition or Abandonment of Secured Property, from your lender. This form will have the information you need to determine the amount of your gain or loss and any ordinary income from cancellation of debt. If your debt is canceled, you may receive Form 1099-C, Cancellation of Debt.

Abandonment. If you abandon your home, you may have ordinary income. If the abandoned home secures a debt for which you are personally liable and the debt is canceled, you have ordinary income equal to the amount of the canceled debt. See Publication 523 for more information.

Trading homes. If you trade your old home for another home, treat the trade as a sale and a purchase.

Example. You owned and lived in a home that had an adjusted basis of \$41,000. A real estate dealer accepted your old home as a trade-in and allowed you \$50,000 toward a new home priced at \$80,000. This is treated as a sale of your old home for \$50,000 with a gain of \$9,000 (\$50,000 – \$41,000).

If the dealer had allowed you \$27,000 and assumed your unpaid mortgage of \$23,000 on your old home, your sales price would still be \$50,000 (the \$27,000 trade-in allowed plus the \$23,000 mortgage assumed).

Transfer to spouse. If you transfer your home to your spouse, or to your former spouse incident to your divorce, you generally have no gain or loss. This is true even if you receive cash or other consideration for the home. Therefore, the rules in this chapter do not apply.

More information. If you need more information, see *Transfer to spouse* in Publication 523 and *Property Settlements* in Publication 504, Divorced or Separated Individuals.

Determining Basis

You need to know your basis in your home to determine any gain or loss when you sell it. Your basis in your home is determined by how you got the home. Your basis is its cost if you bought it or built it. If you got it in some other way (inheritance, gift, etc.), its basis is either its fair market value when you got it or the adjusted basis of the person you got it from.

While you owned your home, you may have made adjustments (increases or decreases) to your home's basis. The result of these adjustments is your home's adjusted basis, which is used to figure gain or loss on the sale of your home. See *Adjusted Basis*, later.

You can find more information on basis and adjusted basis in chapter 14 of this publication and in Publication 523.

Cost As Basis

The cost of property is the amount you pay for it in cash, debt obligations, other property, or services.

Purchase. If you buy your home, your basis is its cost to you. This includes the purchase price and certain settlement or closing costs. Generally, your purchase price includes your down payment and any debt, such as a first or second mortgage or notes you gave the seller in payment for the home. If you build, or contract to build, a new home, your purchase price can include costs of construction, as discussed in Publication 523.

Settlement fees or closing costs. When you bought your home, you may have paid settlement fees or closing costs in addition to the contract price of the property. You can include in your basis some of the settlement fees and closing costs you paid for buying the home. You cannot include in your basis the fees and costs for getting a mortgage loan. A fee paid for buying

the home is any fee you would have had to pay even if you paid cash for the home.

Chapter 14 lists some of the settlement fees and closing costs that you can include in the basis of property, including your home. It also lists some settlement costs that cannot be included in basis.

Also see Publication 523 for additional items and a discussion of basis other than cost.

Adjusted Basis

Adjusted basis is your basis increased or decreased by certain amounts.

Increases to basis. These include any:

- Additions and other improvements that have a useful life of more than 1 year,
- Special assessments for local improvements, and
- Amounts you spent after a casualty to restore damaged property.

Decreases to basis. These include any:

- 1. Gain you postponed from the sale of a previous home before May 7, 1997,
- 2. Deductible casualty losses,
- 3. Insurance payments you received or expect to receive for casualty losses,
- 4. Payments you received for granting an easement or right-of-way,
- Depreciation allowed or allowable if you used your home for business or rental purposes,
- Residential energy credit (generally allowed from 1977 through 1987) claimed for the cost of energy improvements that you added to the basis of your home,
- 7. Adoption credit you claimed for improvements added to the basis of your home,
- Nontaxable payments from an adoption assistance program of your employer that you used for improvements you added to the basis of your home,
- First-time homebuyer credit (allowed to certain first-time buyers of a home in the District of Columbia), and
- 10. Energy conservation subsidy excluded from your gross income because you received it (directly or indirectly) from a public utility after 1992 to buy or install any energy conservation measure. An energy conservation measure is an installation or modification that is primarily designed either to reduce consumption of electricity or natural gas or to improve the management of energy demand for a home.

Improvements. These add to the value of your home, prolong its useful life, or adapt it to new uses. You add the cost of additions and other improvements to the basis of your property.

Examples. Putting a recreation room or another bathroom in your unfinished basement, putting up a new fence, putting in new plumbing

or wiring, putting on a new roof, or paving your unpaved driveway are improvements. An addition to your house, such as a new deck, a sunroom, or a garage, is also an improvement.

Repairs. These maintain your home in good condition but do not add to its value or prolong its life. You do not add their cost to the basis of your property.

Examples. Repainting your house inside or outside, fixing your gutters or floors, repairing leaks or plastering, and replacing broken window panes are examples of repairs.



Recordkeeping. You should keep records to prove your home's adjusted basis. Ordinarily, you must keep rec-

ords for 3 years after the due date for filing your return for the tax year in which you sold your home. But if you sold a home before May 7, 1997, and postponed tax on any gain, the basis of that home affects the basis of the new home you bought. Keep records proving the basis of both homes as long as they are needed for tax purposes.

The records you should keep include:

- Proof of the home's purchase price and purchase expenses,
- Receipts and other records for all improvements, additions, and other items that affect the home's adjusted basis,
- Any worksheets you used to figure the adjusted basis of the home you sold, the gain or loss on the sale, the exclusion, and the taxable gain,
- Any Form 2119, Sale of Your Home, that you filed to postpone gain from the sale of a previous home before May 7, 1997, and
- Any worksheets you used to prepare Form 2119, such as the Adjusted Basis of Home Sold Worksheet or the Capital Improvements Worksheet from the Form 2119 instructions.

Excluding the Gain

You may qualify to exclude from your income all or part of any gain from the sale of your main home. This means that, if you qualify, you will not have to pay tax on the gain up to the limit described under *Maximum Exclusion*, next. To qualify, you must meet the ownership and use tests described later.

You can choose not to take the exclusion by including the gain from the sale in your gross income on your tax return for the year of the sale

Maximum Exclusion

You can exclude up to \$250,000 of the gain on the sale of your main home if all of the following are true.

- 1. You meet the ownership test.
- 2. You meet the use test.

3. During the 2-year period ending on the date of the sale, you did not exclude gain from the sale of another home.

You can exclude up to \$500,000 of the gain on the sale of your main home if all of the following are true.

- You are married and file a joint return for the year.
- Either you or your spouse meets the ownership test.
- Both you and your spouse meet the use test.
- During the 2-year period ending on the date of the sale, neither you nor your spouse excluded gain from the sale of another home.

Ownership and Use Tests

To claim the exclusion, you must meet the ownership and use tests. This means that during the **5-year period** ending on the date of the sale, you must have:

- 1. Owned the home for at least 2 years (the ownership test), and
- 2. Lived in the home as your main home for at least 2 years (the use test).

Exception. If you owned and lived in the property as your main home for less than 2 years, you can still claim an exclusion in some cases. The maximum amount you can claim will be reduced. See *Reduced Maximum Exclusion*, later

Example 1—home owned and occupied for 3 years. Amanda bought and moved into her main home in September 2001. She sold the home at a gain on September 15, 2004. During the 5-year period ending on the date of sale (September 16, 1999 — September 15, 2004), she owned and lived in the home for 3 years. She meets the ownership and use tests.

Example 2—met ownership test but not use test. Dan bought a home in 1998. After living in it for 6 months, he moved out. He never lived in the home again and sold it at a gain on June 28, 2004. He owned the home during the entire 5-year period ending on the date of sale (June 29, 1999 – June 28, 2004). However, he did not live in it for the required 2 years. He meets the ownership test but not the use test. He cannot exclude any part of his gain on the sale, unless he qualified for a reduced maximum exclusion (explained later).

Period of Ownership and Use

The required 2 years of ownership and use during the 5-year period ending on the date of the sale do not have to be continuous.

You meet the tests if you can show that you owned and lived in the property as your main home for either 24 full months or 730 days (365 \times 2) during the 5-year period ending on the date of sale.

Temporary absence. Short temporary absences for vacations or other seasonal absences, even if you rent out the property during the absences, are counted as periods of use.

Example. Professor Paul Beard, who is single, bought and moved into a house on August 28, 2001. He lived in it as his main home continuously until January 5, 2003, when he went abroad for a 1-year sabbatical leave. During part of the period of leave, the house was unoccupied, and during the rest of the period, he rented it. On January 6, 2004, he sold the house at a gain.

Because his leave was not a short temporary absence, he cannot include the period of leave to meet the 2-year use test. He cannot exclude any part of his gain, unless he qualifies for a reduced maximum exclusion (explained later). Even if he does qualify for a reduced maximum exclusion, he cannot exclude the part of the gain equal to the depreciation he claimed while renting the house. See *Depreciation after May 6*, 1997. later.

Ownership and use tests met at different times. You can meet the ownership and use tests during different 2-year periods. However, you must meet both tests during the 5-year period ending on the date of the sale.

Example. In 1995, Helen Jones lived in a rented apartment. The apartment building was later changed to a condominium, and she bought her apartment on December 3, 2001. In 2002, Helen became ill and on April 14 of that year she moved to her daughter's home. On July 12, 2004, while still living in her daughter's home, she sold her apartment.

Helen can exclude gain on the sale of her apartment because she met the ownership and use tests. Her 5-year period is from July 13, 1999, to July 12, 2004, the date she sold the apartment. She owned her apartment from December 3, 2001, to July 12, 2004 (more than 2 years). She lived in the apartment from July 13, 1999 (the beginning of the 5-year period), to April 14, 2002 (more than 2 years).

Cooperative apartment. If you sold stock in a cooperative housing corporation, the ownership and use tests are met if, during the 5-year period ending on the date of sale, you:

- 1. Owned the stock for at least 2 years, and
- Lived in the house or apartment that the stock entitles you to occupy as your main home for at least 2 years.

Members of the uniformed services or Foreign Service. You can choose to have the 5-year test period for ownership and use suspended during any period you or your spouse serve on "qualified official extended duty" as a member of the uniformed services or Foreign Service of the United States. This means that you may be able to meet the 2-year use test even if, because of your service, you did not actually live in your home for at least the required 2 years during the 5-year period ending on the date of sale.

If this helps you qualify to exclude gain, you can choose to have the 5-year test period suspended by filing a return for the year of sale that does not include the gain.

Example. David bought and moved into a home in 1996. He lived in it as his main home for 2½ years. For the next 6 years, he did not live in it because he was on qualified official extended duty with the Army. He then sold the home at a gain in 2004. To meet the use test, David chooses to suspend the 5-year test period for the 6 years he was on qualifying official extended duty. This means he can disregard those 6 years. Therefore, David's 5-year test period consists of the 5 years before he went on qualifying official extended duty. He meets the ownership and use tests because he owned and lived in the home for 2½ years during this test period.

Period of suspension. The period of suspension cannot last more than 10 years. You cannot suspend the 5-year period for more than one property at a time. You can revoke your choice to suspend the 5-year period at any time.

For more information about the suspension of the 5-year test period, see *Members of the uniformed services or Foreign Service* in Publication 523.

Exception for individuals with a disability. There is an exception to the use test if during the 5-year period before the sale of your home:

- You become physically or mentally unable to care for yourself, and
- 2. You owned and lived in your home as your main home for a total of at least 1 year.

Under this exception, you are considered to live in your home during any time that you own the home and live in a facility (including a nursing home) that is licensed by a state or political subdivision to care for persons in your condition.

If you meet this exception to the use test, you still have to meet the 2-out-of-5-year ownership test to claim the exclusion.

Previous home destroyed or condemned. For the ownership and use tests, you add the time you owned and lived in a previous home that was destroyed or condemned to the time you owned and lived in the home on which you wish to exclude gain. This rule applies if any part of the basis of the home you sold depended on the basis of the destroyed or condemned home. Otherwise, you must have owned and lived in the same home for 2 of the 5 years before the sale to qualify for the exclusion.

Married Persons

If you and your spouse file a joint return for the year of sale, you can exclude gain if either spouse meets the ownership and use tests. (But see *Maximum Exclusion*, earlier.)

Example 1 – one spouse sells a home. Emily sells her home in June 2004. She marries Jamie later in the year. She meets the ownership and use tests, but Jamie does not. She can exclude up to \$250,000 of gain on a separate or joint return for 2004.

Example 2 – each spouse sells a home. The facts are the same as in *Example 1* except that Jamie also sells a home in 2004. He meets the ownership and use tests on his home. Emily and Jamie can each exclude up to \$250,000 of gain.

Death of spouse before sale. If your spouse died and you did not remarry before the date of sale, you are considered to have owned and lived in the property as your main home during any period of time when your spouse owned and lived in it as a main home.

Home transferred from spouse. If your home was transferred to you by your spouse (or former spouse if the transfer was incident to divorce), you are considered to have owned it during any period of time when your spouse owned it.

Use of home after divorce. You are considered to have used property as your main home during any period when:

- 1. You owned it, and
- Your spouse or former spouse is allowed to live in it under a divorce or separation instrument and uses it as his or her main home.

Reduced Maximum Exclusion

You can claim an exclusion, but the maximum amount of gain you can exclude will be reduced, if either of the following is true.

- You did not meet the ownership and use tests, but the reason you sold the home was:
 - a. A change in place of employment,
 - b. Health, or
 - c. Unforeseen circumstances (as defined later).
- Your exclusion would have been disallowed because of the rule described in
 More Than One Home Sold During 2-Year
 Period, later, except that the reason you
 sold the home was:
 - a. A change in place of employment,
 - b. Health, or
 - c. Unforeseen circumstances (as defined next).

Use *Worksheet 3* in Publication 523 to figure your reduced maximum exclusion.

Unforeseen circumstances. The sale of your main home is because of an unforeseen circumstance if your primary reason for the sale is the occurrence of an event that you could not reasonably have anticipated before buying and occupying your main home. For more information on unforeseen circumstances, see Publication 523.

More Than One Home Sold During 2-Year Period

You cannot exclude gain on the sale of your home if, during the 2-year period ending on the date of the sale, you sold another home at a gain and excluded all or part of that gain. If you cannot exclude the gain, you must include it in your income.

Exception. You still can claim an exclusion, but the maximum amount of gain you can exclude will be reduced, if the reason you sold the home was:

- 1. A change in place of employment,
- 2. Health, or
- 3. Unforeseen circumstances (as defined earlier).

For more information about this exception, see More Than One Home Sold During 2-Year Period in Publication 523.

Business Use or Rental of Home

You may be able to exclude your gain from the sale of a home that you have used for business or to produce rental income. But you must meet the ownership and use tests.

Example 1. On May 29, 1998, Amy bought a house. She moved in on that date and lived in it until May 31, 2000, when she moved out of the house and put it up for rent. The house was rented from June 1, 2000, to March 31, 2002. Amy moved back into the house on April 1, 2002, and lived there until she sold it on January 30, 2004. During the 5-year period ending on the date of the sale (January 31, 1999 – January 30, 2004), Amy owned and lived in the house for more than 2 years as shown in the table below.

Five Year Period	Used as Home	Used as Rental
1/31/99 – 5/31/00	16 months	
6/1/00 - 3/31/02		22 months
4/1/02 - 1/30/04	22 months 38 months	22 months

Amy can exclude gain up to \$250,000. But she cannot exclude the part of the gain equal to the depreciation she claimed for renting the house, as explained after *Example 2*.

Example 2. William owned and used a house as his main home from 1998 through 2001. On January 1, 2002, he moved to another state. He rented his house from that date until April 30, 2004, when he sold it. During the 5-year period ending on the date of sale (May 1, 1999 – April 30, 2004), William owned and lived in the house for 32 months (more than 2 years). He must report the sale on Form 4797. He can exclude gain up to \$250,000. However, he cannot exclude the part of the gain equal to the depreciation he claimed for renting the house, as explained next.

Depreciation after May 6, 1997. If you were entitled to take depreciation deductions because you used your home for business purposes or as rental property, you cannot exclude the part of your gain equal to any depreciation allowed as a deduction for periods after May 6, 1997. If you can show by adequate records or other evidence that the depreciation deduction

allowed was less than the amount allowable, the amount you cannot exclude is the amount allowed.

Property used partly for business or rental. If you used property partly as a home and partly for business or to produce income, see Publication 523.

Reporting the Sale

Do not report the 2004 sale of your main home on your tax return unless:

- You have a gain and you do not qualify to exclude all of it, or
- You have a gain and you choose not to exclude it.

If you have any taxable gain on the sale of your main home that cannot be excluded, report the entire gain realized on Schedule D (Form 1040). Report it in column (f) of line 1 or line 8 of Schedule D, depending on how long you owned the home. If you qualify for an exclusion, show it on the line directly below the line on which you report the gain. Write "Section 121 exclusion" in column (a) of that line and show the amount of the exclusion in column (f) as a loss (in parentheses).

If you used the home for business or to produce rental income, you may have to use Form 4797 to report the sale of the business or rental part (or the sale of the entire property if used entirely for business or rental in that year). See *Business Use or Rental of Home* in Publication 523.

Installment sale. Some sales are made under arrangements that provide for part or all of the selling price to be paid in a later year. These sales are called "installment sales." If you finance the buyer's purchase of your home yourself, instead of having the buyer get a loan or mortgage from a bank, you probably have an installment sale. You may be able to report the part of the gain you cannot exclude on the installment basis.

Use Form 6252, Installment Sale Income, to report the sale. Enter your exclusion on line 15 of Form 6252.

Seller-financed mortgage. If you sell your home and hold a note, mortgage, or other financial agreement, the payments you receive generally consist of both interest and principal. You must report the interest you receive as part of each payment separately as interest income. If the buyer of your home uses the property as a main or second home, you must also report the name, address, and social security number (SSN) of the buyer on line 1 of either Schedule B (Form 1040) or Schedule 1 (Form 1040A). The buyer must give you his or her SSN and you must give the buyer your SSN. Failure to meet these requirements may result in a \$50 penalty for each failure. If you or the buyer does not have and is not eligible to get an SSN, see Social Security Number in chapter 1.

More information. For more information on installment sales, see Publication 537, Installment Sales.

Special Situations

The situations that follow may affect your exclusion.

Home acquired in like-kind exchange. You cannot claim the exclusion if:

- You acquired your home in a like-kind exchange (also known as a section 1031 exchange), and
- 2. You sold the home:
 - a. After October 22, 2004, and
 - b. During the 5-year period beginning with the date you acquired the home.

To defer gain from a like-kind exchange, you must have exchanged business or investment property for business or investment property of a like kind. For more information about like-kind exchanges, see Publication 544.

Expatriates. You cannot claim the exclusion if the expatriation tax applies to you. The expatriation tax applies to U.S. citizens who have renounced their citizenship (and long-term residents who have ended their residency) if one of their principal purposes was to avoid U.S. taxes. For more information about the expatriation tax, see chapter 4 of Publication 519, U.S. Tax Guide for Aliens.

Home destroyed or condemned. If your home was destroyed or condemned, any gain (for example, because of insurance proceeds you received) qualifies for the exclusion.

Any part of the gain that cannot be excluded (because it is more than the limit) may be post-poned under the rules explained in:

- Publication 547, Casualties, Disasters, and Thefts, in the case of a home that was destroyed, or
- Chapter 1 of Publication 544, Sales and Other Dispositions of Assets, in the case of a home that was condemned.

Sale of remainder interest. Subject to the other rules in this chapter, you can choose to exclude gain from the sale of a remainder interest in your home. If you make this choice, you cannot choose to exclude gain from your sale of any other interest in the home that you sell separately.

Exception for sales to related persons. You cannot exclude gain from the sale of a remainder interest in your home to a related person. Related persons include your brothers and sisters, half-brothers and half-sisters, spouse, ancestors (parents, grandparents, etc.), and lineal descendants (children, grandchildren, etc.). Related persons also include certain corporations, partnerships, trusts, and exempt organizations.

Recapturing (Paying Back) a Federal Mortgage Subsidy

If you financed your home under a federally subsidized program (loans from tax-exempt qualified mortgage bonds or loans with mortgage credit certificates), you may have to recapture (pay back) all or part of the benefit you received from that program when you sell or otherwise dispose of your home. You recapture the benefit by increasing your federal income tax for the year of the sale. You may have to pay this recapture tax even if you can exclude your gain from income under the rules discussed earlier; that exclusion does not affect the recapture tax.

Loans subject to recapture rules. The recapture applies to loans that:

- Came from the proceeds of qualified mortgage bonds, or
- Were based on mortgage credit certificates.

The recapture also applies to assumptions of these loans.

When the recapture applies. The recapture of the federal mortgage subsidy applies only if you meet both of the following conditions.

- You sell or otherwise dispose of your home:
 - a. At a gain, and
 - b. During the first 9 years after the date you closed your mortgage loan.
- Your income for the year of disposition is more than that year's adjusted qualifying income for your family size for that year (related to the income requirements a person must meet to qualify for the federally subsidized program).

When recapture does not apply. The recapture does not apply if any of the following situations apply to you:

- Your mortgage loan was a qualified home improvement loan of not more than \$15,000.
- The home is disposed of as a result of your death,
- You dispose of the home more than 9 years after the date you closed your mortgage loan,
- You transfer the home to your spouse, or to your former spouse incident to a divorce, where no gain is included in your income,
- You dispose of the home at a loss,
- Your home is destroyed by a casualty, and you repair it or replace it on its original site within 2 years after the end of the tax year when the destruction happened, or
- You refinance your mortgage loan (unless you later meet all of the conditions listed previously under When the recapture applies).

Notice of amounts. At or near the time of settlement of your mortgage loan, you should receive a notice that provides the federally subsidized amount and other information you will need to figure your recapture tax.

How to figure and report the recapture. The recapture tax is figured on Form 8828, Recapture of Federal Mortgage Subsidy. If you sell your home and your mortgage is subject to recapture rules, you must file Form 8828 even if you do not owe a recapture tax. Attach Form 8828 to your Form 1040. For more information, see Form 8828 and its instructions.

17.

Reporting Gains and Losses

Introduction

This chapter discusses how to report capital gains and losses from sales, exchanges, and other dispositions of investment property on Schedule D of Form 1040. The discussion includes:

- How to report short-term gains and losses,
- · How to report long-term gains and losses,
- · How to figure capital loss carryovers,
- How to figure your tax on a net capital gain, and
- An illustrated example of how to complete Schedule D.

If you sell or otherwise dispose of property used in a trade or business or for the production of income, see Publication 544, Sales and Other Dispositions of Assets, before completing Schedule D.

Useful Items

You may want to see:

Publication

- □ 537 Installment Sales
- □ **544** Sales and Other Dispositions of Assets
- ☐ 550 Investment Income and Expenses

Form (and Instructions)

- □ Schedule D (Form 1040) Capital Gains and Losses
- ☐ 4797 Sales of Business Property
- ☐ 6252 Installment Sale Income
- ☐ 8582 Passive Activity Loss Limitations

Reporting Capital Gains and Losses

Report capital gains and losses on Schedule D (Form 1040). Enter your sales and trades of stocks, bonds, etc., and real estate (if required to be reported and not reported on another form or schedule) on line 1 of Part I or line 8 of Part II, as appropriate. Include all these transactions even if you did not receive a Form 1099-B, Proceeds From Broker and Barter Exchange Transactions, or Form 1099-S, Proceeds From Real Estate Transactions (or substitute statement). You can use Schedule D-1 as a continuation schedule to report more transactions.

Installment sales. You cannot use the installment method to report a gain from the sale of stock or securities traded on an established securities market. You must report the entire gain

in the year of sale (the year in which the trade date occurs).

Passive activity gains and losses. If you have gains or losses from a passive activity, you may also have to report them on Form 8582. In some cases, the loss may be limited under the passive activity rules. Refer to Form 8582 and its separate instructions for more information about reporting capital gains and losses from a passive activity.

Form 1099-B transactions. If you sold property, such as stocks, bonds, or certain commodities, through a broker, you should receive Form 1099-B or equivalent statement from the broker. Use the Form 1099-B or the equivalent statement to complete Schedule D.

Report the gross proceeds shown in box 2 of Form 1099-B as the gross sales price in column (d) of either line 1 or line 8 of Schedule D, whichever applies. However, if the broker advises you, in box 2 of Form 1099-B, that gross proceeds (gross sales price) less commissions and option premiums were reported to the IRS, enter that net sales price in column (d) of either line 1 or line 8 of Schedule D, whichever applies.

If the net amount is entered in column (d), do not include the commissions and option premiums in column (e).

Form 1099-S transactions. If you sold or traded reportable real estate, you generally should receive from the real estate reporting person a Form 1099-S showing the gross proceeds.

"Reportable real estate" is defined as any present or future ownership interest in any of the following:

- 1. Improved or unimproved land, including air space,
- Inherently permanent structures, including any residential, commercial, or industrial building,
- A condominium unit and its accessory fixtures and common elements, including land, and
- Stock in a cooperative housing corporation (as defined in section 216 of the Internal Revenue Code).

A "real estate reporting person" could include the buyer's attorney, your attorney, the title or escrow company, a mortgage lender, your broker, the buyer's broker, or the person acquiring the biggest interest in the property.

Your Form 1099-S will show the gross proceeds from the sale or exchange in box 2. Follow the instructions for Schedule D to report these transactions and include them on line 1 or 8 as appropriate.

Reconciling Forms 1099 with Schedule D. Add the following amounts reported to you for 2004 on Forms 1099-B and 1099-S (or on substitute statements):

- 1. Proceeds from transactions involving stocks, bonds, and other securities, and
- Gross proceeds from real estate transactions (other than the sale of your main home if you had no taxable gain) not reported on another form or schedule.

If this total is more than the total of lines 3 and 10 of Schedule D, attach a statement to your return explaining the difference.

Nominees. If you receive gross proceeds as a nominee (that is, the gross proceeds are in your name but actually belong to someone else), report on Schedule D, lines 3 and 10, only the

proceeds that belong to you. Then add the following amounts reported to you for 2004 on Forms 1099-B and 1099-S (or substitute statements) that you are not reporting on another form or schedule included with your return:

- 1. Proceeds from transactions involving stocks, bonds, and other securities, and
- Gross proceeds from real estate transactions (other than the sale of your main home if you are not required to report it).

If the total of (1) and (2) is more than the total of lines 3 and 10, attach a statement to your return explaining the reason for the difference.

File Form 1099-B or Form 1099-S with the IRS. If you received gross proceeds as a nominee in 2004, you must file a Form 1099-B or Form 1099-S for those proceeds with the IRS. Send the Form 1099-B or Form 1099-S with a Form 1096, Annual Summary and Transmittal of U.S. Information Returns, to your Internal Revenue Service Center by February 28, 2005 (March 31, 2005, if you file Form 1099-B or Form 1099-S electronically). Give the actual owner of the proceeds Copy B of the Form 1099-B or Form 1099-S by January 31, 2005. On Form 1099-B, you should be listed as the "Filer." The other owner should be listed as the "Recipient." On Form 1099-S, you should be listed as the "Filer." The other owner should be listed as the "Transferor." You do not, however, have to file a Form 1099-B or Form 1099-S to show proceeds for your spouse. For more information about the reporting requirements and the penalties for failure to file (or furnish) certain information returns, see the General Instructions for Forms 1099, 1098, 5498, and W-2G.

Sale of property bought at various times. If you sell a block of stock or other property that you bought at various times, report the short-term gain or loss from the sale on one line in Part I of Schedule D and the long-term gain or loss on one line in Part II. Write "Various" in column (b) for the "Date acquired." See Comprehensive Example later in this chapter.

Sale expenses. Add to your cost or other basis any expense of sale such as brokers' fees, commissions, state and local transfer taxes, and option premiums. Enter this adjusted amount in column (e) of either Part I or Part II of Schedule D, whichever applies, unless you reported the net sales price amount in column (d).

For more information about adjustments to basis, see chapter 14.

Short-term gains and losses. Capital gain or loss on the sale or trade of investment property held 1 year or less is a short-term capital gain or loss. You report it in Part I of Schedule D. If the amount you report in column (f) is a loss, show it in parentheses.

You combine your share of short-term capital gains or losses from partnerships, S corporations, and fiduciaries, and any short-term capital loss carryover, with your other short-term capital gains and losses to figure your net short-term capital gain or loss on line 7 of Schedule D.

Long-term gains and losses. A capital gain or loss on the sale or trade of investment property held more than 1 year is a long-term capital gain or loss. You report it in Part II of Schedule D. If the amount you report in column (f) is a loss, show it in parentheses.

You also report the following in Part II of Schedule D:

 Undistributed long-term capital gains from a regulated investment company (mutual

Table 17-1. What Is Your Maximum Capital Gain Rate?

IF your net capital gain is from	THEN your maximum capital gain rate is
Collectibles gain	28%
Gain on qualified small business stock equal to the section 1202 exclusion	28%
Unrecaptured section 1250 gain	25%
Other gain, ¹ and the regular tax rate that would apply is 25% or higher	15%
Other gain, ¹ and the regular tax rate that would apply is lower than 25%	5%

¹ Other gain means any gain that is not collectibles gain, gain on qualified small business stock, or unrecaptured section 1250 gain.

fund) or real estate investment trust (REIT),

- 2. Your share of long-term capital gains or losses from partnerships, S corporations, and fiduciaries.
- 3. All capital gain distributions from mutual funds and REITs not reported directly on line 10 of Form 1040A or line 13 of Form
- 4. Long-term capital loss carryovers.

The result after combining these items with your other long-term capital gains and losses is your net long-term capital gain or loss (line 15 of Schedule D).

Capital gain distributions only. You do not have to file Schedule D if both of the following are true.

- 1. The only amounts you would have to report on Schedule D are capital gain distributions from box 2 of Form 1099-DIV (or substitute statement).
- 2. You do not have an amount in box 2b, 2c, or 2d of any Form 1099-DIV (or substitute statement).

If both of the above statements are true, report your capital gain distributions directly on line 13 of Form 1040 and check the box on line 13. Also, use the Qualified Dividends and Capital Gain Tax Worksheet in the Form 1040 instructions to figure your tax.

You can report your capital gain distributions on line 10 of Form 1040A, instead of on Form 1040, if both of the following are true.

- 1. None of the Forms 1099-DIV (or substitute statements) you received have an amount in box 2b, 2c, or 2d.
- 2. You do not have to file Form 1040 for any other capital gains or losses.

Total net gain or loss. To figure your total net gain or loss, combine your net short-term capital gain or loss (line 7) with your net long-term capital gain or loss (line 15). Enter the result on Schedule D Part III, line 16. If your losses are more than your gains, see Capital Losses, next. If both lines 15 and 16 are gains and line 42 of Form 1040 is more than zero, see Capital Gain Tax Rates, later.

Capital Losses

If your capital losses are more than your capital gains, you can claim a capital loss deduction. Report the deduction on line 13 of Form 1040, enclosed in parentheses.

Limit on deduction. Your allowable capital loss deduction, figured on Schedule D, is the lesser of:

- 1. \$3,000 (\$1,500 if you are married and file a separate return), or
- 2. Your total net loss as shown on line 16 of

You can use your total net loss to reduce your income dollar for dollar, up to the \$3,000

Capital loss carryover. If you have a total net loss on line 16 of Schedule D that is more than the yearly limit on capital loss deductions, you can carry over the unused part to the next year and treat it as if you had incurred it in that next year. If part of the loss is still unused, you can carry it over to later years until it is completely used up.

When you figure the amount of any capital loss carryover to the next year, you must take the current year's allowable deduction into account, whether or not you claimed it.

When you carry over a loss, it remains long term or short term. A long-term capital loss you carry over to the next tax year will reduce that year's long-term capital gains before it reduces that year's short-term capital gains.

Figuring your carryover. The amount of your capital loss carryover is the amount of your total net loss that is more than the lesser of:

- 1. Your allowable capital loss deduction for the year, or
- 2. Your taxable income increased by your allowable capital loss deduction for the year and your deduction for personal exemptions.

If your deductions are more than your gross income for the tax year, use your negative taxable income in computing the amount in item (2).

Complete the Capital Loss Carryover Worksheet in Publication 550 to determine the part of your capital loss for 2004 that you can carry over to 2005.

Example. Bob and Gloria sold securities in 2004. The sales resulted in a capital loss of \$7,000. They had no other capital transactions. Their taxable income was \$26,000. On their joint 2004 return, they can deduct \$3,000. The unused part of the loss, \$4,000 (\$7,000 - \$3,000), can be carried over to 2005.

If their capital loss had been \$2,000, their capital loss deduction would have been \$2,000. They would have no carryover.

Use short-term losses first. When you figure your capital loss carryover, use your short-term capital losses first, even if you incurred them after a long-term capital loss. If you have not reached the limit on the capital loss deduction after using the short-term capital loss, use the long-term capital losses until you reach

Decedent's capital loss. A capital loss sustained by a decedent during his or her last tax year (or carried over to that year from an earlier year) can be deducted only on the final income tax return filed for the decedent. The capital loss limits discussed earlier still apply in this situation. The decedent's estate cannot deduct any of the loss or carry it over to following

Joint and separate returns. If you and your spouse once filed separate returns and are now filing a joint return, combine your separate capital loss carryovers. However, if you and your spouse once filed a joint return and are now filing separate returns, any capital loss carryover from the joint return can be deducted only on the return of the person who actually had the loss.

Capital Gain Tax Rates

The tax rates that apply to a net capital gain are generally lower than the tax rates that apply to other income. These lower rates are called the maximum capital gain rates.

The term "net capital gain" means the amount by which your net long-term capital gain for the year is more than your net short-term capital loss.

For 2004, the maximum capital gain rates are 5%, 15%, 25%, or 28%. See Table 17-1 for details.



If you figure your tax using the maximum capital gain rates and the regular tax computation results in a lower tax, the regular tax computation applies.

Example. All of your net capital gain is from selling collectibles, so the capital gain rate would be 28%. Because you are single and your taxable income is \$25,000, none of your taxable income will be taxed above the 15% rate. The 28% rate does not apply.

Investment interest deducted. If you claim a deduction for investment interest, you may have to reduce the amount of your net capital gain that is eligible for the capital gain tax rates. Reduce it by the amount of the net capital gain you choose to include in investment income when figuring the limit on your investment interest deduction. This is done on the Schedule D Tax Worksheet or the Qualified Dividends and Capital Gain Tax Worksheet. For more information about the limit on investment interest, see chapter 3 of Publication 550.

Collectibles gain or loss. This is gain or loss from the sale or trade of a work of art, rug, antique, metal (such as gold, silver, and platinum bullion), gem, stamp, coin, or alcoholic beverage held more than 1 year.

Gain on qualified small business stock. If you realized a gain from qualified small business stock that you held more than 5 years, you generally can exclude one-half of your gain from income. The taxable part of your gain equal to your section 1202 exclusion is a 28% rate gain. See *Gains on Qualified Small Business Stock* in chapter 4 of Publication 550.

Unrecaptured section 1250 gain. Generally, this is any part of your capital gain from selling section 1250 property (real property) that is due to depreciation (but not more than your net section 1231 gain), reduced by any net loss in the 28% group. Use the Unrecaptured Section 1250 Gain Worksheet in the Schedule D instructions to figure your unrecaptured section 1250 gain. For more information about section 1250 property and section 1231 gain, see chapter 3 of Publication 544.

Tax computation using maximum capital gains rates. Use the Qualified Dividends and Capital Gain Tax Worksheet or the Schedule D Tax Worksheet (whichever applies) to figure your tax if you have qualified dividends or net capital gain. You have net capital gain if Schedule D, lines 15 and 16, are both gains.

Schedule D Tax Worksheet. You must use the Schedule D Tax Worksheet in the Schedule D instructions to figure your tax if:

- · You have to file Schedule D, and
- Schedule D, line 18 (28% rate gain) or line 19 (unrecaptured section 1250 gain), is more than zero.

See Comprehensive Example, later, for an example of how to figure your tax using the Schedule D Tax Worksheet.

Qualified Dividends and Capital Gain Tax Worksheet. If you do not have to use the Schedule D Tax Worksheet (as explained above) and any of the following apply, use the Qualified Dividends and Capital Gain Tax Worksheet in the instructions for Form 1040 or Form 1040A (whichever you file) to figure your tax.

- You received qualified dividends. (See Qualified Dividends in chapter 9.)
- You do not have to file Schedule D and you received capital gain distributions.

(See Capital gain distributions only earlier.)

 Schedule D, lines 15 and 16, are both more than zero.

Comprehensive Example

Emily Jones is single and, in addition to wages from her job, she has income from stocks and other securities. For the 2004 tax year, she had the following capital gains and losses, which she reports on Schedule D. All the Forms 1099 she received showed net sales prices. Her filled-in Schedule D is shown in this chapter.

Capital gains and losses — Schedule D. Emily sold stock in two different companies that she held for less than a year. In June, she sold 100 shares of Trucking Co. stock that she had bought in February. She had an adjusted basis of \$650 in the stock and sold it for \$900, for a gain of \$250. In July, she sold 25 shares of Computer Co. stock that she bought in June. She had an adjusted basis in the stock of \$2,500 and she sold it for \$2,000, for a loss of \$500. She reports these short-term transactions on line 1 in Part I of Schedule D.

Emily had three other stock sales that she reports as long-term transactions on line 8 in Part II of Schedule D. In February, she sold 60 shares of Car Co. for \$2,100. She had inherited the Car Co. stock from her father. Its fair market value at the time of his death was \$2,500, which became her basis. Her loss on the sale is \$400. Because she had inherited the stock, her loss is a long-term loss, regardless of how long she and her father actually held the stock. She enters the loss in column (f) of line 8.

In June, she sold 500 shares of Furniture Co. stock for \$14,000. She had bought 100 of those shares in 1993, for \$1,000. She had bought 100 more shares in 1995 for \$2,200, and an additional 300 shares in 1998 for \$1,500. Her total basis in the stock is \$4,700. She has a \$9,300 (\$14,000 - \$4,700) gain on this sale, which she enters in column (f) of line 8.

In December, she sold 20 shares of Toy Co. for \$4,100. This was qualified small business

stock that she had bought in September 1999. Her basis is \$1,100, so she has a \$3,000 gain which she enters in column (f) of line 8. Because she held the stock more than 5 years, she has a \$1,500 section 1202 exclusion. She claims the exclusion on the line below by entering \$1,500 as a loss in column (f). She also enters the exclusion as a positive amount on line 2 of the 28% Rate Gain Worksheet.

She received a Form 1099-B (not shown) from her broker for each of these transactions.

Reconciliation of Forms 1099-B. Emily makes sure that the total of the amounts reported in column (d) of lines 3 and 10 of Schedule D is not less than the total of the amounts shown on the Forms 1099-B she received from her broker. For 2004, the total is \$23,100.

Capital loss carryover from 2003. Emily has a capital loss carryover to 2004 of \$800, of which \$300 is short-term capital loss, and \$500 is long-term capital loss. She enters these amounts on lines 6 and 14 of Schedule D. She also enters the \$500 long-term capital loss carryover on line 5 of the 28% Rate Gain Worksheet. Her filled-in 28% Rate Gain Worksheet is shown below.

She kept the completed Capital Loss Carryover Worksheet (not illustrated) in her 2003 edition of Publication 550, so she could properly report her loss carryover for the 2004 tax year without refiguring it.

Tax computation. Because Emily has gains on both lines 15 and 16 of Schedule D, she checks the "Yes" box on line 17 and goes to line 18. On line 18 she enters \$450 from line 7 of the 28% Rate Gain Worksheet. Because line 18 is greater than zero, she checks the "No" box on line 20 and uses the Schedule D Tax Worksheet to figure her tax.

After entering the gain from line 16 on line 13 of her Form 1040, she completes the rest of Form 1040 through line 42. She enters the amount from that line, \$30,000, on line 1 of the Schedule D Tax Worksheet. After filling out the rest of that worksheet, she figures her tax is \$3,352. This is less than the \$4,244 tax she would have figured without the capital gain tax rates.

28% Rate Gain Worksheet for Emily Jones—Line 18

1.	Enter the total of all collectibles gain or (loss) from items you reported on line 8, column (f), of Schedules D and D-1	1.		0
2.	Enter as a positive number the amount of any section 1202 exclusion you reported on line 8, column (f), of Schedules D and D-1	2.		1,500
3.	Enter the total of all collectibles gain or (loss) from Form 4684, line 4 (but only if Form 4684, line 15, is more than zero); Form 6252; Form 6781, Part II; and Form 8824	3.		
4.	 Enter the total of any collectibles gain reported to you on: Form 1099-DIV, box 2d; Form 2439, box 1d; and Schedule K-1 from a partnership, S corporation, estate, or trust. 	4.		-
5.	Enter your long-term capital loss carryovers from Schedule D, line 14, and Schedule K-1 (Form 1041), line 13c	5.	(500)
6.	If Schedule D, line 7, is a (loss), enter that (loss) here. Otherwise, enter -0	6.	(550)
7.	Combine lines 1 through 6. If zero or less, enter -0 If more than zero, also enter this amount on Schedule D, line 18	7.		450

Schedule D Tax Worksheet

Complete this worksheet only if line 18 or line 19 of Schedule D is more than zero. Otherwise, complete the Qualified Dividends and Capital Gain Tax Worksheet on page 34 of the Instructions for Form 1040 to figure your tax. Exception: Do not use the Qualified Dividends and Capital Gain Tax Worksheet or this worksheet to figure your tax if: Line 15 or line 16 of Schedule D is zero or less and you have no qualified dividends on Form 1040, line 9b, or • Form 1040, line 42, is zero or less. Instead, see the instructions for Form 1040, line 43. 30,000 2. Enter your qualified dividends from Form 1040, line 9b 2. 3. Enter the amount from Form 4952, line 4g . . 3. **4.** Enter the amount from Form 4952, line 4e* 5. Subtract line 4 from line 3. If zero or less, enter -0- 6 Enter the **smaller** of line 15 or line 16 of Schedule D 9,350 9,350 9,350 450 450 8,900 21,100 15. Enter the smaller of: • The amount on line 1 or • \$29,050 if single or married filing separately; 29,050 \$58,100 if married filing jointly or qualifying widow(er); or \$38,900 if head of household **16.** Enter the **smaller** of line 14 or line 15 21,100 17. Subtract line 10 from line 1. If zero or less, enter -0- 17. 20,650 21,100 If lines 15 and 16 are the same, skip lines 19 and 20 and go to line 21. Otherwise, go to line 19. 7.950 398 If lines 1 and 15 are the same, skip lines 21 through 33 and go to line 34. Otherwise, go to line 21. 8.900 7.950 950 143 If Schedule D, line 19, is zero or blank, skip lines 25 through 30 and go to line 31. Otherwise, go to line 25. If Schedule D, line 18, is zero or blank, skip lines 31 through 33 and go to line 34. Otherwise, go to line 31. 0 34. Figure the tax on the amount on line 18. Use the Tax Table or Tax Computation Worksheet, whichever applies 2,811 3,352 36. Figure the tax on the amount on line 1. Use the Tax Table or Tax Computation Worksheet, whichever applies 36. 4,244 37. Tax on all taxable income (including capital gains and qualified dividends). Enter the smaller of line 35 or line 3,352 *If applicable, enter instead the smaller amount you entered on the dotted line next to line 4e of Form 4952.

SCHEDULE D (Form 1040)

Department of the Treasury Internal Revenue Service (99)

Name(s) shown on Form 1040

Capital Gains and Losses

► Attach to Form 1040. ► See Instructions for Schedule D (Form 1040).

▶ Use Schedule D-1 to list additional transactions for lines 1 and 8.

OMB No. 1545-0074

2004

Attachment

Sequence No. 12

Emily Jones Your social security number

Part I Short-Term Capital Gains and Losses—Assets Held One Year or Less (b) Date (d) Sales price (see page D-6 of (e) Cost or other basis (see page D-6 of (a) Description of property (c) Date sold (f) Gain or (loss) àcquired (Example: 100 sh. XYZ Co.) (Mo., day, yr.) Subtract (e) from (d) (Mo., day, yr.) the instructions) the instructions) 100 sh 6-12-04 900 650 250 Trucking Co. 2-12-04 25 sh 6-29-04 2,000 2,500 500 Computer Co. 7-30-04 Enter your short-term totals, if any, from Schedule D-1, Total short-term sales price amounts. Add lines 1 and 2 in 2,900 **1** column (d) Short-term gain from Form 6252 and short-term gain or (loss) from Forms 4684, 6781, and 8824 4 Net short-term gain or (loss) from partnerships, S corporations, estates, and trusts from 5 Short-term capital loss carryover. Enter the amount, if any, from line 8 of your Capital Loss 300 6 550 7 Net short-term capital gain or (loss). Combine lines 1 through 6 in column (f). 7 Part II Long-Term Capital Gains and Losses—Assets Held More Than One Year (d) Sales price (see page D-6 of (e) Cost or other basis (see page D-6 of the instructions) (b) Date (a) Description of property (c) Date sold (f) Gain or (loss) acquired (Mo., day, yr.) (Example: 100 sh. XYZ Co.) (Mo., day, yr.) Subtract (e) from (d) the instructions) 8 60 sh INHERITED 2-3-04 2,100 2,500 400 Car Co. 500 sh VARIOUS 6-29-04 14,000 9,300 4,700 Furniture Co. 20 sh 9-28-99 12-15-04 4,100 1,100 3,000 Toy Co. Section 1202 1,500 exclusion Enter your long-term totals, if any, from Schedule D-1, 9 10 **Total long-term sales price amounts.** Add lines 8 and 9 in 20.200 10 11 Gain from Form 4797, Part I; long-term gain from Forms 2439 and 6252; and long-term gain or 11 Net long-term gain or (loss) from partnerships, S corporations, estates, and trusts from 12 13 13 Capital gain distributions. See page D-1 of the instructions Long-term capital loss carryover. Enter the amount, if any, from line 13 of your Capital Loss 500 14 Net long-term capital gain or (loss). Combine lines 8 through 14 in column (f). Then go to 9.900 Part III on the back

Schedule D (Form 1040) 2004 Page 2

Part III Summary

16	Combine lines 7 and 15 and enter the result. If line 16 is a loss, skip lines 17 through 20, and go to line 21. If a gain, enter the gain on Form 1040, line 13, and then go to line 17 below	16	9,350	
17	Are lines 15 and 16 both gains? ✓ Yes. Go to line 18. ✓ No. Skip lines 18 through 21, and go to line 22.			
18	Enter the amount, if any, from line 7 of the 28% Rate Gain Worksheet on page D-7 of the instructions	18	450	
19	Enter the amount, if any, from line 18 of the Unrecaptured Section 1250 Gain Worksheet on page D-8 of the instructions	19		
20	Are lines 18 and 19 both zero or blank? ☐ Yes. Complete Form 1040 through line 42, and then complete the Qualified Dividends and Capital Gain Tax Worksheet on page 34 of the Instructions for Form 1040. Do not complete lines 21 and 22 below. ☐ No. Complete Form 1040 through line 42, and then complete the Schedule D Tax Worksheet on page D-9 of the instructions. Do not complete lines 21 and 22 below.			
21	If line 16 is a loss, enter here and on Form 1040, line 13, the smaller of: • The loss on line 16 or • (\$3,000), or if married filing separately, (\$1,500)	21	()
	Note. When figuring which amount is smaller, treat both amounts as positive numbers.			
22	Do you have qualified dividends on Form 1040, line 9b? ☐ Yes. Complete Form 1040 through line 42, and then complete the Qualified Dividends and Capital Gain Tax Worksheet on page 34 of the Instructions for Form 1040. ☐ No. Complete the rest of Form 1040.			

Schedule D (Form 1040) 2004

Part Four.

Adjustments to Income

The four chapters in this part discuss six of the adjustments to income that you can deduct in figuring your adjusted gross income. These chapters cover:

- Contributions you make to traditional individual retirement arrangements (IRAs) chapter 18,
- Moving expenses you pay chapter 19,
- Alimony you pay chapter 20, and
- Educator expenses, student loan interest, and tuition and fees you pay chapter 21.

Other adjustments to income are discussed in other parts of this publication. For details, see Table V below.

Table V. Other Adjustments to Income

Use this table to find information about other adjustments to income not covered in this part of the publication.

IF you are looking for more information about the deduction for	THEN see
Certain business expenses of reservists, performing artists, and fee-basis officials	Chapter 28.
Contributions to a health savings account	Publication 969, Health Savings Accounts and Other Tax-Favored Health Plans.
One-half of self-employment tax	Chapter 24.
Self-employed health insurance	Chapter 23.
Payments to self-employed SEP, SIMPLE, and qualified plans	Publication 560, Retirement Plans for Small Business.
Penalty on the early withdrawal of savings	Chapter 8.
Contributions to an Archer MSA	Chapter 23.
Reforestation amortization or expense	Chapter 9 of Publication 535, Business Expenses.
Contributions to Internal Revenue Code section 501(c)(18)(D) pension plans	Publication 525, Taxable and Nontaxable Income.
Expenses from the rental of personal property	Chapter 13.
Certain required repayments of supplemental unemployment benefits (sub-pay)	Chapter 13.
Foreign housing costs	Chapter 4 of Publication 54, Tax Guide for U.S. Citizens and Resident Aliens Abroad.
Deduction for clean-fuel vehicle	Chapter 12 of Publication 535, Business Expenses.
Jury duty pay given to your employer	Chapter 13.
Contributions by certain chaplains to Internal Revenue Code section 403(b) plans	Publication 517, Social Security and Other Information for Members of the Clergy and Religious Workers.
Attorney fees and certain costs for actions involving certain unlawful discrimination claims	Publication 525.

18.

Individual Retirement Arrangements (IRAs)

What's New for 2004

Modified AGI limit for traditional IRA contributions increased. For 2004, if you are covered by a retirement plan at work, your deduction for contributions to a traditional IRA is reduced (phased out) if your modified adjusted gross income (AGI) is:

- More than \$65,000 but less than \$75,000 for a married couple filing a joint return or a qualifying widow(er),
- More than \$45,000 but less than \$55,000 for a single individual or head of household, or
- Less than \$10,000 for a married individual filing a separate return.

For all filing statuses other than married filing separately, the upper and lower limits of the phaseout range increased by \$5,000. See *How Much Can You Deduct?* under *Traditional IRAs*, later.

New method for figuring net income on returned or recharacterized IRA contributions.

There is a new method for figuring the net income on IRA contributions made after 2003 that are returned to you or recharacterized. For more information, see *How Do You Recharacterize a Contribution* or *Contributions Returned Before the Due Date* in chapter 1 of Publication 590.

What's New for 2005

Traditional IRA contribution and deduction limit. The contribution limit to your traditional IRA for 2005 will be increased to the smaller of the following amounts:

- \$4,000, or
- Your taxable compensation for the year.

If you reach age 50 before 2006, the most that can be contributed to your traditional IRA for 2005 will be the smaller of the following amounts:

- \$4,500, or
- Your taxable compensation for the year.

Roth IRA contribution limit. If contributions on your behalf are made only to Roth IRAs, your

contribution limit for 2005 will generally be the lesser of:

- \$4.000. or
- · Your taxable compensation for the year.

If you are 50 or older in 2005 and contributions on your behalf are made only to Roth IRAs, your contribution limit for 2005 will generally be the lesser of:

- \$4,500, or
- Your taxable compensation for the year.

However, if your modified AGI is above a certain amount, your contribution limit may be reduced.

Modified AGI limit for traditional IRA contributions increased. For 2005, if you are covered by a retirement plan at work, your deduction for contributions to a traditional IRA will be reduced (phased out) if your modified adjusted gross income (AGI) is:

- More than \$70,000 but less than \$80,000 for a married couple filing a joint return or a qualifying widow(er),
- More than \$50,000 but less than \$60,000 for a single individual or head of household, or
- Less than \$10,000 for a married individual filing a separate return.

For all filing statuses other than married filing separately, the upper and lower limits of the phaseout range will increase by \$5,000.

Reminders

Statement of required minimum distribution.

If a minimum distribution is required from your IRA, the trustee, custodian, or issuer that held the IRA at the end of the preceding year must either report the amount of the required minimum distribution to you, or offer to calculate it for you. The report or offer must include the date by which the amount must be distributed. The report is due January 31 of the year in which the minimum distribution is required. It can be provided with the year-end fair market value statement that you normally get each year. No report is required for IRAs of owners who have died.

IRA interest. Although interest earned from your IRA is generally not taxed in the year earned, it is not tax-exempt interest. Do not report this interest on your tax return as tax-exempt interest.

Form 8606. If you make nondeductible contributions to a traditional IRA and you do not file Form 8606, Nondeductible IRAs, with your tax return, you may have to pay a \$50 penalty.

Roth IRA. You cannot claim a deduction for any contributions to a Roth IRA. But, if you satisfy the requirements, all earnings are tax free and neither your nondeductible contributions nor any earnings on them are taxable when you withdraw them. See *Roth IRAs*, later.

Introduction

An individual retirement arrangement (IRA) is a personal savings plan that gives you tax advantages for setting aside money for your retirement

This chapter discusses:

- The rules for a traditional IRA (any IRA that is not a Roth or SIMPLE IRA), and
- The Roth IRA, which features nondeductible contributions and tax-free distributions.

Simplified Employee Pensions (SEPs) and Savings Incentive Match Plans for Employees (SIMPLEs) are not discussed in this chapter. For more information on these plans and employees' SEP-IRAs and SIMPLE IRAs that are part of these plans, see Publications 560 and 590.

Useful Items

You may want to see:

Publication

- ☐ 560 Retirement Plans for Small Business
- ☐ **590** Individual Retirement Arrangements (IRAs)

Form (and Instructions)

- 5329 Additional Taxes on Qualified Plans (including IRAs) and Other Tax-Favored Accounts
- □ 8606 Nondeductible IRAs

Traditional IRAs

In this chapter the original IRA (sometimes called an ordinary or regular IRA) is referred to as a "traditional IRA." Two advantages of a traditional IRA are:

- You may be able to deduct some or all of your contributions to it, depending on your circumstances, and,
- Generally, amounts in your IRA, including earnings and gains, are not taxed until they are distributed.

What Is a Traditional IRA?

A traditional IRA is any IRA that is not a Roth IRA or a SIMPLE IRA.

Who Can Set Up a Traditional IRA?

You can set up and make contributions to a traditional IRA if:

- You (or, if you file a joint return, your spouse) received taxable compensation during the year, and
- You were not age 70½ by the end of the year.

What is compensation? Generally, compensation is what you earn from working. Compensation includes wages, salaries, tips, professional fees, bonuses, and other amounts you receive for providing personal services. The IRS treats as compensation any amount properly shown in box 1 (Wages, tips, other compensation) of Form W-2, Wage and Tax Statement, provided that amount is reduced by any amount properly shown in box 11 (Nonqualified plans).

Scholarship and fellowship payments are compensation for this purpose only if shown in box 1 of Form W-2.

Compensation also includes commissions and taxable alimony and separate maintenance payments.

Self-employment income. If you are self-employed (a sole proprietor or a partner), compensation is the net earnings from your trade or business (provided your personal services are a material income-producing factor) reduced by the total of:

- The deduction for contributions made on your behalf to retirement plans, and
- The deduction allowed for one-half of your self-employment taxes.

Compensation includes earnings from self-employment even if they are not subject to self-employment tax because of your religious beliefs. See Publication 533, Self-Employment Tax, for more information.

What is not compensation? Compensation does not include any of the following items.

- Earnings and profits from property, such as rental income, interest income, and dividend income.
- Pension or annuity income.
- Deferred compensation received (compensation payments postponed from a past year).
- Income from a partnership for which you do not provide services that are a material income-producing factor.
- Any amounts you exclude from income, such as foreign earned income and housing costs.

When and How Can a Traditional IRA Be Set Up?

You can set up a traditional IRA at any time. However, the time for making contributions for any year is limited. See *When Can Contributions Be Made*, later.

You can set up different kinds of IRAs with a variety of organizations. You can set up an IRA at a bank or other financial institution or with a mutual fund or life insurance company. You can also set up an IRA through your stockbroker. Any IRA must meet Internal Revenue Code requirements.

Kinds of traditional IRAs. Your traditional IRA can be an individual retirement account or annuity. It can be part of either a simplified employee pension (SEP) or an employer or employee association trust account.

How Much Can Be Contributed?

There are limits and other rules that affect the amount that can be contributed and the amount you can deduct. These limits and other rules are explained below.

Community property laws. Except as discussed later under *Spousal IRA limit*, each spouse figures his or her limit separately, using his or her own compensation. This is the rule even in states with community property laws.

Brokers' commissions. Brokers' commissions paid in connection with your traditional IRA are subject to the contribution limit.

Trustees' fees. Trustees' administrative fees are not subject to the contribution limit.



Contributions to your traditional IRAs reduce your limit for contributions to Roth IRAs. (See Roth IRAs, later.)

General limit. The most that can be contributed to your traditional IRA is the smaller of the following amounts.

- \$3,000 (\$3,500 if you are 50 or older in 2004). For 2005, this amount increases to \$4,000 (\$4,500 if 50 or older in 2005).
- Your taxable compensation (defined earlier) for the year.

This is the most that can be contributed regardless of whether the contributions are to one or more traditional IRAs or whether all or part of the contributions are nondeductible. (See *Nondeductible Contributions*, later.)

Example 1. Betty, who is 34 years old and single, earned \$24,000 in 2004. Her IRA contributions for 2004 are limited to \$3,000.

Example 2. John, an unmarried college student working part time, earned \$1,500 in 2004. His IRA contributions for 2004 are limited to \$1,500, the amount of his compensation.

Spousal IRA limit. If you file a joint return and your taxable compensation is less than that of your spouse, the most that can be contributed for the year to your IRA is the smaller of the following amounts.

- 1. \$3,000 (\$3,500 if you are 50 or older in 2004). For 2005, this amount increases to \$4,000 (\$4,500 if 50 or older in 2005).
- The total compensation includible in the gross income of both you and your spouse for the year, reduced by the following two amounts.
 - a. Your spouse's IRA contribution for the year to a traditional IRA.
 - b. Any contribution for the year to a Roth IRA on behalf of your spouse.

This means that the total combined contributions that can be made for the year to your IRA and your spouse's IRA can be as much as \$6,000 (\$6,500 if only one of you is 50 or older, or \$7,000 if both of you are 50 or older). For 2005, combined total contributions can be as much as \$8,000 (\$8,500 if only one of you is

50 or older or \$9,000 if both of you are 50 or older.

When Can Contributions Be Made?

As soon as you set up your traditional IRA, contributions can be made to it through your chosen sponsor (trustee or other administrator). Contributions to a traditional IRA must be in the form of money (cash, check, or money order). Property cannot be contributed.

Contributions must be made by due date. Contributions can be made to your traditional IRA for a year at any time during the year or by the due date for filing your return for that year, not including extensions. For most people, this means that contributions for 2004 must be made by April 15, 2005, and contributions for 2005 must be made by April 17, 2006.

Age 701/2 rule. Contributions cannot be made to your traditional IRA for the year in which you reach age 701/2 or for any later year.

You attain age 70½ on the date that is six calendar months after the 70th anniversary of your birth. If you were born on June 30, 1934, the 70th anniversary of your birth is June 30, 2004, and you attained age 70½ on December 30, 2004. If you were born on July 1, 1934, the 70th anniversary of your birth was July 1, 2004, and you attained age 70½ on January 1, 2005.

Designating year for which contribution is made. If an amount is contributed to your traditional IRA between January 1 and April 15, you should tell the sponsor which year (the current year or the previous year) the contribution is for. If you do not tell the sponsor which year it is for, the sponsor can assume, and report to the IRS, that the contribution is for the current year (the year the sponsor received it).

Filing before a contribution is made. You can file your return claiming a traditional IRA contribution before the contribution is actually made. However, the contribution must be made by the due date of your return, not including extensions.

Contributions not required. You do not have to contribute to your traditional IRA for every tax year, even if you can.

How Much Can You Deduct?

Generally, you can deduct the lesser of:

- The contributions to your traditional IRA for the year, or
- The general limit (or the spousal IRA limit, if it applies).

However, if you or your spouse was covered by an employer retirement plan, you may not be able to deduct this amount. See *Limit If Covered* by *Employer Plan*, later.



You may be eligible to claim a credit for contributions to your traditional IRA. For more information see chapter 39.

Trustees' fees. Trustees' administrative fees that are billed separately and paid in connection

Table 18-1. Effect of Modified AGI¹ on Deduction if You Are Covered by Retirement Plan at Work

If you are covered by a retirement plan at work, use this table to determine if your modified AGI affects the amount of your deduction.

IF your filing status is	AND your modified AGI is	THEN you can take
single	\$45,000 or less	a full deduction.
or	more than \$45,000 but less than \$55,000	a partial deduction.
head of household	\$55,000 or more	no deduction.
married filing jointly	\$65,000 or less	a full deduction.
or	more than \$65,000 but less than \$75,000	a partial deduction.
qualifying widow(er)	\$75,000 or more	no deduction.
married filing	less than \$10,000	a partial deduction.
separately ²	\$10,000 or more	no deduction.

¹Modified AGI (adjusted gross income). See Modified adjusted gross income (AGI).

with your traditional IRA are not deductible as IRA contributions. However, they may be deductible as a miscellaneous itemized deduction on Schedule A (Form 1040). See chapter 30.

Brokers' commissions. Brokers' commissions are part of your IRA contribution and, as such, are deductible subject to the limits.

Full deduction. If neither you nor your spouse was covered for any part of the year by an employer retirement plan, you can take a deduction for total contributions to one or more traditional IRAs of up to the lesser of the following amounts

- \$3,000 (\$3,500 if you are 50 or older in 2004). For 2005, this amount increases to \$4,000 (\$4,500 if you are 50 or older in 2005).
- 100% of your compensation.

This limit is reduced by any contributions made to a 501(c)(18) plan on your behalf.

Spousal IRA. In the case of a married couple with unequal compensation who file a joint return, the deduction for contributions to the traditional IRA of the spouse with less compensation is limited to the lesser of the following amounts.

- \$3,000 (\$3,500 if you are 50 or older in 2004). For 2005, this amount increases to \$4,000 (\$4,500 if you are 50 or older in 2005).
- The total compensation includible in the gross income of both spouses for the year reduced by the following three amounts.
 - a. The IRA deduction for the year of the spouse with the greater compensation.

- Any designated nondeductible contribution for the year made on behalf of the spouse with the greater compensation.
- c. Any contributions for the year to a Roth IRA on behalf of the spouse with the greater compensation.

This limit is reduced by any contributions to a 501(c)(18) plan on behalf of the spouse with less compensation.

Note. If you were divorced or legally separated (and did not remarry) before the end of the year, you cannot deduct any contributions to your spouse's IRA. After a divorce or legal separation, you can deduct only contributions to your own IRA. Your deductions are subject to the rules for single individuals.

Covered by an employer retirement plan. If you or your spouse was covered by an employer retirement plan at any time during the year for which contributions were made, your deduction may be further limited. This is discussed later under *Limit If Covered by Employer Plan*. Limits on the amount you can deduct do not affect the amount that can be contributed. See *Nondeductible Contributions*, later.

Are You Covered by an Employer Plan?

The Form W-2 you receive from your employer has a box used to indicate whether you were covered for the year. The "Retirement plan" box should be checked if you were covered.

Reservists and volunteer firefighters should also see *Situations in Which You Are Not Covered*, later.

If you are not certain whether you were covered by your employer's retirement plan, you should ask your employer.

Federal judges. For purposes of the IRA deduction, federal judges are covered by an employer retirement plan.

For Which Year(s) Are You Covered?

Special rules apply to determine the tax years for which you are covered by an employer plan. These rules differ depending on whether the plan is a defined contribution plan or a defined benefit plan.

Tax year. Your tax year is the annual accounting period you use to keep records and report income and expenses on your income tax return. For almost all people, the tax year is the calendar year.

Defined contribution plan. Generally, you are covered by a defined contribution plan for a tax year if amounts are contributed or allocated to your account for the plan year that ends with or within that tax year.

A defined contribution plan is a plan that provides for a separate account for each person covered by the plan. Types of defined contribution plans include profit-sharing plans, stock bonus plans, and money purchase pension plans.

Defined benefit plan. If you are eligible to participate in your employer's defined benefit

Table 18-2. Effect of Modified AGI¹ on Deduction if You Are NOT Covered by Retirement Plan at Work

If you are not covered by a retirement plan at work, use this table to determine if your modified AGI affects the amount of your deduction.

IF your filing status is	AND your modified AGI is	THEN you can take
single, head of household, or qualifying widow(er)	any amount	a full deduction.
married filing jointly or separately with a spouse who is not covered by a plan at work	any amount	a full deduction.
married filing jointly with a	\$150,000 or less	a full deduction.
spouse who <i>is</i> covered by a plan at work	more than \$150,000 but less than \$160,000	a partial deduction.
	\$160,000 or more	no deduction.
married filing separately with a	less than \$10,000	a partial deduction.
spouse who <i>is</i> covered by a plan at work ²	\$10,000 or more	no deduction.

¹Modified AGI (adjusted gross income). See Modified adjusted gross income (AGI).

²If you did not live with your spouse at any time during the year, your filing status is considered Single for this purpose (therefore, your IRA deduction is determined under the "Single" column).

²You are entitled to the full deduction if you did not live with your spouse at any time during the year.

plan for the plan year that ends within your tax year, you are covered by the plan. This rule applies even if you:

- · Declined to participate in the plan,
- Did not make a required contribution, or
- Did not perform the minimum service required to accrue a benefit for the year.

A defined benefit plan is any plan that is not a defined contribution plan. Defined benefit plans include pension plans and annuity plans.

No vested interest. If you accrue a benefit for a plan year, you are covered by that plan even if you have no vested interest in (legal right to) the account or the accrual.

Situations in Which You Are Not Covered

Unless you are covered under another employer plan, you are not covered by an employer plan if you are in one of the situations described below.

Social security or railroad retirement. Coverage under social security or railroad retirement is not coverage under an employer retirement plan.

Benefits from a previous employer's plan. If you receive retirement benefits from a previous employer's plan, you are not covered by that plan.

Reservists. If the only reason you participate in a plan is because you are a member of a reserve unit of the armed forces, you may not be covered by the plan. You are not covered by the plan if both of the following conditions are met.

- 1. The plan you participate in is established for its employees by:
 - a. The United States.
 - b. A state or political subdivision of a state, or

- c. An instrumentality of either (a) or (b) above.
- 2. You did not serve more than 90 days on active duty during the year (not counting duty for training).

Volunteer firefighters. If the only reason you participate in a plan is because you are a volunteer firefighter, you may not be covered by the plan. You are not covered by the plan if both of the following conditions are met.

- 1. The plan you participate in is established for its employees by:
 - a. The United States.
 - b. A state or political subdivision of a state, or
 - c. An instrumentality of either (a) or (b) above.
- 2. Your accrued retirement benefits at the beginning of the year will not provide more than \$1,800 per year at retirement.

Limit If Covered by Employer Plan

If either you or your spouse was covered by an employer retirement plan, you may be entitled to only a partial (reduced) deduction or no deduction at all, depending on your income and your filing status.

Your deduction begins to decrease (phase out) when your income rises above a certain amount and is eliminated altogether when it reaches a higher amount. These amounts vary depending on your filing status.

To determine if your deduction is subject to phaseout, you must determine your modified adjusted gross income (AGI) and your filing status. See Filing status and Modified adjusted gross income (AGI), later. Then use Table 18-1 or 18-2 to determine if the phaseout applies

Social security recipients. Instead of using Table 18-1 or 18-2, use the worksheets in Appendix B of Publication 590 if, for the year, all of the following apply.

- You received social security benefits.
- You received taxable compensation.
- · Contributions were made to your traditional IRA.
- · You or your spouse was covered by an employer retirement plan.

Use those worksheets to figure your IRA deduction, your nondeductible contribution, and the taxable portion, if any, of your social security benefits.

Deduction phaseout. If you were covered by an employer retirement plan and you did not receive any social security retirement benefits, your IRA deduction may be reduced or eliminated depending on your filing status and modified AGI as shown in Table 18-1.



For 2005, if you are covered by a retirement plan at work, your IRA deduction will not be reduced (phased out) unless vour modified AGI is:

 More than \$50,000 but less than \$60,000 for a single individual (or head of house-

- More than \$70,000 but less than \$80,000 for a married couple filing a joint return (or a qualifying widow(er)), or
- Less than \$10,000 for a married individual filing a separate return.

For all filing statuses other than married filing separately, the upper and lower limits of the phaseout range for 2005 will increase by \$5,000 from the limits for 2004.

If your spouse is covered. If you are not covered by an employer retirement plan, but your spouse is, and you did not receive any social security benefits, your IRA deduction may be reduced or eliminated entirely depending on your filing status and modified AGI as shown in Table 18-2.

Filing status. Your filing status depends primarily on your marital status. For this purpose, you need to know if your filing status is single or head of household, married filing jointly or qualifying widow(er), or married filing separately. If you need more information on filing status, see chapter 2.

Lived apart from spouse. If you did not live with your spouse at any time during the year and you file a separate return, your filing status, for this purpose, is single.

Modified adjusted gross income (AGI). How you figure your modified AGI depends on whether you are filing Form 1040 or Form 1040A. If you made contributions to your IRA for 2004 and received a distribution from your IRA in 2004, see Publication 590.



Do not assume that your modified AGI is the same as your compensation. Your modified AGI may include income

in addition to your compensation (discussed earlier), such as interest, dividends, and income from IRA distributions.

Worksheet 18-1. Figuring Your Modified AGI

Use this worksheet to figure your modified adjusted gross income for traditional IRA purposes.

1.	Enter your adjusted gross income (AGI) shown on line 22, Form 1040A, or line 37, Form 1040 figured without taking into account line 17, Form 1040A, or line 25, Form 1040	1.	
2.	Enter any Student loan interest deduction from line 18, Form 1040A, or line 26, Form 1040	2.	
3.	Enter any <i>Tuition and fees deduction</i> from line 19, Form 1040A, or line 27, Form 1040	3.	
4.	Enter any Foreign earned income and/or housing exclusion from line 18, Form 2555-EZ, or line 43, Form 2555	4.	
5.	Enter any Foreign housing deduction from line 48, Form 2555	5.	
6.	Enter any Excluded qualified savings bond interest shown on line 3, Schedule 1, Form 1040A, or line 3, Schedule B, Form 1040 (from line 14, Form 8815)	6.	
7.	Enter any Exclusion of employer-provided adoption benefits shown on line 30, Form 8839	7.	
8.	Add lines 1 through 7. This is your Modified AGI for traditional IRA purposes	8.	

Form 1040. If you file Form 1040, refigure the amount on page 1 "adjusted gross income" line without taking into account any of the following amounts.

- IRA deduction.
- · Student loan interest deduction.
- · Tuition and fees deduction.
- Foreign earned income exclusion.
- Foreign housing exclusion or deduction.
- Exclusion of qualified savings bond interest shown on Form 8815, Exclusion of Interest From Series EE and I U.S. Savings Bonds Issued After 1989 (For Filers With Qualified Higher Education Expenses).
- Exclusion of employer-provided adoption benefits shown on Form 8839, Qualified Adoption Expenses.

This is your modified AGI.

Form 1040A. If you file Form 1040A, refigure the amount on page 1 "adjusted gross income" line without taking into account any of the following amounts.

- IRA deduction.
- Student loan interest deduction.
- Tuition and fees deduction.
- Exclusion of qualified savings bond interest shown on Form 8815.
- Exclusion of employer-provided adoption benefits shown on Form 8839.

This is your modified AGI.

Both contributions for 2004 and distributions in 2004. If all three of the following apply, any IRA distributions you received in 2004 may be partly tax free and partly taxable.

- You received distributions in 2004 from one or more traditional IRAs.
- You made contributions to a traditional IRA for 2004.
- Some of those contributions may be nondeductible contributions depending on whether your IRA deduction for 2004 is reduced.

If this is your situation, you must figure the taxable part of the traditional IRA distribution before you can figure your modified AGI. To do this, you can use Worksheet 1-5, Figuring the Taxable Part of Your IRA Distribution, in Publication 590.

If at least one of the above does not apply, figure your modified AGI using Worksheet 18-1 in this chapter.

How to figure your reduced IRA deduction. You can figure your reduced IRA deduction for either Form 1040 or Form 1040A by using the worksheets in chapter 1 of Publication 590. Also, the instructions for Form 1040 and Form 1040A include similar worksheets that you may be able to use instead.

Reporting Deductible Contributions

If you file Form 1040, enter your IRA deduction on line 25 of that form. If you file Form 1040A,

enter your IRA deduction on line 17. You cannot deduct IRA contributions on Form 1040EZ.

Nondeductible Contributions

Although your deduction for IRA contributions may be reduced or eliminated, contributions can be made to your IRA up to the general limit or, if it applies, the spousal IRA limit. The difference between your total permitted contributions and your IRA deduction, if any, is your nondeductible contribution.

Example. Mike is 28 years old and single. In 2004, he was covered by a retirement plan at work. His salary was \$52,312. His modified AGI was \$60,000. Mike made a \$3,000 IRA contribution for 2004. Because he was covered by a retirement plan and his modified AGI was over \$55,000, he cannot deduct his \$3,000 IRA contribution. He must designate this contribution as a nondeductible contribution by reporting it on Form 8606, as explained next.

Form 8606. To designate contributions as nondeductible, you must file Form 8606.

You do not have to designate a contribution as nondeductible until you file your tax return. When you file, you can even designate otherwise deductible contributions as nondeductible.

You must file Form 8606 to report nondeductible contributions even if you do not have to file a tax return for the year.

Failure to report nondeductible contributions. If you do not report nondeductible contributions, all of the contributions to your traditional IRA will be treated as deductible. All distributions from your IRA will be taxed unless you can show, with satisfactory evidence, that nondeductible contributions were made.

Penalty for overstatement. If you overstate the amount of nondeductible contributions on your Form 8606 for any tax year, you must pay a penalty of \$100 for each overstatement, unless it was due to reasonable cause.

Penalty for failure to file Form 8606. You will have to pay a \$50 penalty if you do not file a required Form 8606, unless you can prove that the failure was due to reasonable cause.

Tax on earnings on nondeductible contributions. As long as contributions are within the contribution limits, none of the earnings or gains on contributions (deductible or nondeductible) will be taxed until they are distributed. See When Can You Withdraw or Use IRA Assets, later.

Cost basis. You will have a cost basis in your traditional IRA if you made any nondeductible contributions. Your cost basis is the sum of the nondeductible contributions to your IRA minus any withdrawals or distributions of nondeductible contributions.

Inherited IRAs

If you inherit a traditional IRA, you are called a beneficiary. A beneficiary can be any person or entity the owner chooses to receive the benefits of the IRA after he or she dies. Beneficiaries of a

traditional IRA must include in their gross income any taxable distributions they receive.

Inherited from spouse. If you inherit a traditional IRA from your spouse, you generally have the following three choices.

- 1. Treat it as your own by designating yourself as the account owner.
- Treat it as your own by rolling it over into your traditional IRA, or to the extent it is taxable, into a:
 - a. Qualified employer plan,
 - b. Qualified employee annuity plan (section 403(a) plan),
 - c. Tax-sheltered annuity plan (section 403(b) plan), or
 - d. Deferred compensation plan of a state or local government (section 457 plan).
- 3. Treat yourself as the beneficiary rather than treating the IRA as your own.

Treating it as your own. You will be considered to have chosen to treat the IRA as your own if:

- Contributions (including rollover contributions) are made to the inherited IRA, or
- You do not take the required minimum distribution for a year as a beneficiary of the

 IDA

You will only be considered to have chosen to treat the IRA as your own if:

- You are the sole beneficiary of the IRA, and
- You have an unlimited right to withdraw amounts from it.

However, if you receive a distribution from your deceased spouse's IRA, you can roll that distribution over into your own IRA within the 60-day time limit, as long as the distribution is not a required distribution, even if you are not the sole beneficiary of your deceased spouse's IRA

Inherited from someone other than spouse. If you inherit a traditional IRA from anyone other than your deceased spouse, you cannot treat the inherited IRA as your own. This means that you cannot make any contributions to the IRA. It also means you cannot roll over any amounts into or out of the inherited IRA. However, you can make a trustee-to-trustee transfer as long as the IRA into which amounts are being moved is set up and maintained in the name of the deceased IRA owner for the benefit of you as beneficiary.

For more information, see the discussion of inherited IRAs under *Rollover From One IRA Into Another*, later.

Can You Move Retirement Plan Assets?

You can transfer, tax free, assets (money or property) from other retirement plans (including traditional IRAs) to a traditional IRA. You can make the following kinds of transfers.

- Transfers from one trustee to another.
- Rollovers.
- Transfers incident to a divorce.

Transfers to Roth IRAs. Under certain conditions, you can move assets from a traditional IRA to a Roth IRA. See *Can You Move Amounts Into a Roth IRA* under *Roth IRAs*, later.

Trustee-to-Trustee Transfer

A transfer of funds in your traditional IRA from one trustee directly to another, either at your request or at the trustee's request, is not a rollover. Because there is no distribution to you, the transfer is tax free. Because it is not a rollover, it is not affected by the 1-year waiting period required between rollovers, discussed later under *Rollover From One IRA Into Another*. For information about direct transfers to IRAs from retirement plans other than IRAs, see Publication 590.

Rollovers

Generally, a rollover is a tax-free distribution to you of cash or other assets from one retirement plan that you contribute (roll over) to another retirement plan. The contribution to the second retirement plan is called a "rollover contribution."

Note. An amount rolled over tax free from one retirement plan to another is generally includible in income when it is distributed from the second plan.

Kinds of rollovers to a traditional IRA. You can roll over amounts from the following plans into a traditional IRA:

- · A traditional IRA,
- An employer's qualified retirement plan for its employees,
- A deferred compensation plan of a state or local government (section 457 plan), or
- A tax-sheltered annuity plan (section 403(b) plan).

Treatment of rollovers. You cannot deduct a rollover contribution, but you must report the rollover distribution on your tax return as discussed later under *Reporting rollovers from IRAs* and under *Reporting rollovers from employer plans*.

Kinds of rollovers from a traditional IRA. You may be able to roll over, tax free, a distribution from your traditional IRA into a qualified plan. These plans include the federal Thrift Savings Fund (for federal employees), deferred compensation plans of state or local governments (section 457 plans), and tax-shellered annuity plans (section 403(b) plans). The part of the distribution that you can roll over is the part that would otherwise be taxable (includible in your income). Qualified plans may, but are not required to, accept such rollovers.

Time limit for making a rollover contribution. You generally must make the rollover contribution by the 60th day after the day you receive the

distribution from your traditional IRA or your employer's plan.

The IRS may waive the 60-day requirement where the failure to do so would be against equity or good conscience, such as in the event of a casualty, disaster, or other event beyond your reasonable control. For more information, see Publication 590.

Extension of rollover period. If an amount distributed to you from a traditional IRA or a qualified employer retirement plan is a frozen deposit at any time during the 60-day period allowed for a rollover, special rules extend the rollover period. For more information, see Publication 590.

More information. For more information on rollovers, see Publication 590.

Rollover From One IRA Into Another

You can withdraw, tax free, all or part of the assets from one traditional IRA if you reinvest them within 60 days in the same or another traditional IRA. Because this is a rollover, you cannot deduct the amount that you reinvest in an IRA

Waiting period between rollovers. Generally, if you make a tax-free rollover of any part of a distribution from a traditional IRA, you cannot, within a 1-year period, make a tax-free rollover of any later distribution from that same IRA. You also cannot make a tax-free rollover of any amount distributed, within the same 1-year period, from the IRA into which you made the tax-free rollover.

The 1-year period begins on the date you receive the IRA distribution, not on the date you roll it over into an IRA.

Example. You have two traditional IRAs, IRA-1 and IRA-2. You make a tax-free rollover of a distribution from IRA-1 into a new traditional IRA (IRA-3). You cannot, within 1 year of the distribution from IRA-1, make a tax-free rollover of any distribution from either IRA-1 or IRA-3 into another traditional IRA.

However, the rollover from IRA-1 into IRA-3 does not prevent you from making a tax-free rollover from IRA-2 into any other traditional IRA. This is because you have not, within the last year, rolled over, tax free, any distribution from IRA-2 or made a tax-free rollover into IRA-2.

Exception. There is an exception to the rule that amounts rolled over tax free into an IRA cannot be rolled over tax free again within the 1-year period beginning on the date of the original distribution. The exception applies to a distribution which meets all three of the following requirements.

- It is made from a failed financial institution by the Federal Deposit Insurance Corporation (FDIC) as receiver for the institution.
- 2. It was not initiated by either the custodial institution or the depositor.
- 3. It was made because:
 - The custodial institution is insolvent, and

b. The receiver is unable to find a buyer for the institution.

Partial rollovers. If you withdraw assets from a traditional IRA, you can roll over part of the withdrawal tax free and keep the rest of it. The amount you keep will generally be taxable (except for the part that is a return of nondeductible contributions). The amount you keep may be subject to the 10% additional tax on early distributions, discussed later under *What Acts Result in Penalties or Additional Taxes*.

Required distributions. Amounts that must be distributed during a particular year under the required distribution rules (discussed later) are not eligible for rollover treatment.

Inherited IRAs. If you inherit a traditional IRA from your spouse, you generally can roll it over, or you can choose to make the inherited IRA your own. See *Treating it as your own*, earlier.

Not inherited from spouse. If you inherit a traditional IRA from someone other than your spouse, you cannot roll it over or allow it to receive a rollover contribution. You must withdraw the IRA assets within a certain period. For more information, see Publication 590.

Reporting rollovers from IRAs. Report any rollover from one traditional IRA to the same or another traditional IRA on lines 15a and 15b, Form 1040 or lines 11a and 11b, Form 1040A.

Enter the total amount of the distribution on Form 1040, line 15a, or Form 1040A, line 11a. If the total amount on Form 1040, line 15a, or Form 1040A, line 11a, was rolled over, enter zero on Form 1040, line 15b, or Form 1040A, line 11b. If the total distribution was not rolled over, enter the taxable portion of the part that was not rolled over on Form 1040, line 15b, or Form 1040A, line 11b. Put "Rollover" next to Form 1040, line 15b, or Form 1040A, line 11b. See the forms instructions.

If you rolled over the distribution in 2005 or from an IRA into a qualified plan (other than an IRA), attach a statement explaining what you did

Rollover From Employer's Plan Into an IRA

You can roll over into a traditional IRA all or part of an eligible rollover distribution you receive from your (or your deceased spouse's):

- Employer's qualified pension, profit-sharing or stock bonus plan,
- Annuity plan,
- Tax-sheltered annuity plan (section 403(b) plan), or
- Governmental deferred compensation plan (section 457 plan).

A qualified plan is one that meets the requirements of the Internal Revenue Code.

Eligible rollover distribution. Generally, an eligible rollover distribution is any distribution of all or part of the balance to your credit in a qualified retirement plan except the following.

- A required minimum distribution (explained later under When Must You Withdraw IRA Assets? (Required Minimum Distributions).
- 2. Hardship distributions.
- Any of a series of substantially equal periodic distributions paid at least once a year over:
 - a. Your lifetime or life expectancy,
 - b. The lifetimes or life expectancies of you and your beneficiary, or
 - c. A period of 10 years or more.
- Corrective distributions of excess contributions or excess deferrals, and any income allocable to the excess, or of excess annual additions and any allocable gains.
- A loan treated as a distribution because it does not satisfy certain requirements either when made or later (such as upon default), unless the participant's accrued benefits are reduced (offset) to repay the loan.
- 6. Dividends on employer securities.
- 7. The cost of life insurance coverage.
- 8. Generally, a distribution to the plan participant's beneficiary.

Reporting rollovers from employer plans. Enter the total distribution (before income tax or other deductions were withheld) on Form 1040, line 16a or Form 1040A, line 12a. This amount should be shown in box 1 of Form 1099-R. From this amount, subtract any contributions (usually shown in box 5 of Form 1099-R) that were taxable to you when made. From that result, subtract the amount that was rolled over either directly or within 60 days of receiving the distribution. Enter the remaining amount, even if zero, on Form 1040, line 16b, or Form 1040A, line 12b. Also, enter "Rollover" next to Form 1040, line 16b, or Form 1040A, line 12b.

Converting From Any Traditional IRA to a Roth IRA

You can convert amounts from a traditional IRA into a Roth IRA if, for the tax year you make the withdrawal from the traditional IRA, both of the following requirements are met.

- Your modified AGI (explained later under Roth IRAs) is not more than \$100,000.
- You are not a married individual filing a separate return.

Note. If you did not live with your spouse at any time during the year and you file a separate return, your filing status, for this purpose, is single.

Required distributions. You cannot convert amounts that must be distributed from your traditional IRA for a particular year (including the calendar year in which you reach age 70½) under the required distribution rules (discussed later).

Inherited IRAs. If you inherited a traditional IRA from someone other than your spouse, you cannot convert it to a Roth IRA.

Income. You must include in your gross income distributions from a traditional IRA that you would have to include in income if you had not converted them into a Roth IRA. You do not include in gross income any part of a distribution from a traditional IRA that is a return of your basis, as discussed later.

If you must include any amount in your gross income, you may have to increase your withholding or make estimated tax payments. See chapter 5.

Recharacterizations

You may be able to treat a contribution made to one type of IRA as having been made to a different type of IRA. This is called recharacterizing the contribution. More detailed information is in Publication 590.

No deduction allowed. You cannot deduct the contribution to the first IRA. Any net income you transfer with the recharacterized contribution is treated as earned in the second IRA.

How to recharacterize a contribution. To recharacterize a contribution, you generally must have the contribution transferred from the first IRA (the one to which it was made) to the second IRA in a trustee-to-trustee transfer. If the transfer is made by the due date (including extensions) for your tax return for the year during which the contribution was made, you can elect to treat the contribution as having been originally made to the second IRA instead of to the first IRA. If you recharacterize your contribution, you must do all three of the following.

- Include in the transfer any net income allocable to the contribution. If there was a loss, the net income you must transfer may be a negative amount.
- Report the recharacterization on your tax return for the year during which the contribution was made.
- Treat the contribution as having been made to the second IRA on the date that it was actually made to the first IRA.

Required notifications. To recharacterize a contribution, you must notify both the trustee of the first IRA (the one to which the contribution was actually made) and the trustee of the second IRA (the one to which the contribution is being moved) that you have elected to treat the contribution as having been made to the second IRA rather than the first. You must make the notifications by the date of the transfer. Only one notification is required if both IRAs are maintained by the same trustee. The notification(s) must include all of the following information.

- The type and amount of the contribution to the first IRA that is to be recharacterized.
- The date on which the contribution was made to the first IRA and the year for which it was made.
- A direction to the trustee of the first IRA to transfer in a trustee-to-trustee transfer the amount of the contribution and any net

income (or loss) allocable to the contribution to the trustee of the second IRA. If both IRAs involved in the trustee-to-trustee transfer are maintained by the same trustee, you need only direct that trustee to transfer the contribution.

- The name of the trustee of the first IRA and the name of the trustee of the second IRA.
- Any additional information needed to make the transfer.

Reporting a recharacterization. If you elect to recharacterize a contribution to one IRA as a contribution to another IRA, you must report the recharacterization on your tax return as directed by Form 8606 and its instructions. You must treat the contribution as having been made to the second IRA.

Transfers Incident to Divorce

If an interest in a traditional IRA is transferred from your spouse or former spouse to you by a divorce or separate maintenance decree or a written document related to such a decree, the interest in the IRA, starting from the date of the transfer, is treated as your IRA. The transfer is tax free. For detailed information, see Publication 590.

When Can You Withdraw or Use IRA Assets?

There are rules limiting use of your IRA assets and distributions from it. Violation of the rules generally results in additional taxes in the year of violation. See *What Acts Result in Penalties or Additional Taxes*. later.

Contributions returned before the due date of return. If you made IRA contributions in 2004, you can withdraw them tax free by the due date of your return. If you have an extension of time to file your return, you can withdraw them tax free by the extended due date. You can do this if, for each contribution you withdraw, both of the following conditions apply.

- You did not take a deduction for the contribution.
- You withdraw any interest or other income earned on the contribution. You can take into account any loss on the contribution while it was in the IRA when calculating the amount that must be withdrawn. If there was a loss, the net income earned on the contribution may be a negative amount.

Note. To calculate the amount you must withdraw, see Publication 590.



Generally, except for any part of a withdrawal that is a return of nondeductible contributions (basis), any withdrawal of

your contributions after the due date (or extended due date) of your return will be treated as a taxable distribution. Excess contributions can also be recovered tax free as discussed under What Acts Result in Penalties or Additional Taxes, *later*.

Earnings includible in income. You must include in income any earnings on the contributions you withdraw. Include the earnings in income for the year in which you made the contributions, not in the year in which you withdraw them.

Early distributions tax. The 10% additional tax on distributions made before you reach age 59½ does not apply to these tax-free withdrawals of your contributions. However, the distribution of interest or other income must be reported on Form 5329 and, unless the distribution qualifies as an exception to the age 59½ rule, it will be subject to this tax.

When Must You Withdraw IRA Assets? (Required Minimum Distributions)

You cannot keep funds in your traditional IRA indefinitely. Eventually they must be distributed. If there are no distributions, or if the distributions are not large enough, you may have to pay a 50% excise tax on the amount not distributed as required. See *Excess Accumulations (Insufficient Distributions)*, later. The requirements for distributing IRA funds differ depending on whether you are the IRA owner or the beneficiary of a decedent's IRA.

Required minimum distribution. The amount that must be distributed each year is referred to as the required minimum distribution.

Required distributions not eligible for rollover. Amounts that must be distributed (required minimum distributions) during a particular year are not eligible for rollover treatment.

IRA owners. If you are the owner of a traditional IRA, you must start receiving distributions from your IRA by April 1 of the year following the year in which you reach age 70½. April 1 of the year following the year in which you reach age 70½ is referred to as the required beginning date.

Distributions by the required beginning date. You must receive at least a minimum amount for each year starting with the year you reach age 70½ (your 70½ year). If you do not (or did not) receive that minimum amount in your 70½ year, then you must receive distributions for your 70½ year by April 1 of the next year.

If an IRA owner dies after reaching age 70½, but before April 1 of the next year, no minimum distribution is required because death occurred before the required beginning date.



Even if you begin receiving distributions before you attain age 70½, you must begin calculating and receiving

required minimum distributions by your required beginning date.

Distributions after the required beginning date. The required minimum distribution for any year after the year you reach 70½ must be made by December 31 of that later year.

Beneficiaries. If you are the beneficiary of a decedent's traditional IRA, the requirements for distributions from that IRA generally depend on

whether the IRA owner died before or after the required beginning date for distributions.

More information. For more information, including how to figure your minimum required distribution each year and how to figure your required distribution if you are a beneficiary of a decedent's IRA, see Publication 590.

Are Distributions Taxable?

In general, distributions from a traditional IRA are taxable in the year you receive them.

Exceptions. Exceptions to distributions from traditional IRAs being taxable in the year you receive them are:

- Rollovers,
- Tax-free withdrawals of contributions, discussed earlier, and
- The return of nondeductible contributions, discussed later under Distributions Fully or Partly Taxable.



Although a conversion of a traditional IRA is considered a rollover for Roth IRA purposes, it is not an exception to

the rule that distributions from a traditional IRA are taxable in the year you receive them. Conversion distributions are includible in your gross income subject to this rule and the special rules for conversions explained in Publication 590.

Ordinary income. Distributions from traditional IRAs that you include in income are taxed as ordinary income.

No special treatment. In figuring your tax, you cannot use the 10-year tax option or capital gain treatment that applies to lump-sum distributions from qualified employer plans.

Distributions Fully or Partly Taxable

Distributions from your traditional IRA may be fully or partly taxable, depending on whether your IRA includes any nondeductible contributions

Fully taxable. If only deductible contributions were made to your traditional IRA (or IRAs, if you have more than one), you have no basis in your IRA. Because you have no basis in your IRA, any distributions are fully taxable when received. See *Reporting taxable distributions on your return*, later.

Partly taxable. If you made nondeductible contributions to any of your traditional IRAs, you have a cost basis (investment in the contract) equal to the amount of those contributions. These nondeductible contributions are not taxed when they are distributed to you. They are a return of your investment in your IRA.

Only the part of the distribution that represents nondeductible contributions (your cost basis) is tax free. If nondeductible contributions have been made, distributions consist partly of nondeductible contributions (basis) and partly of deductible contributions, earnings, and gains (if there are any). Until all of your basis has been

distributed, each distribution is partly nontaxable and partly taxable.

Form 8606. You must complete Form 8606 and attach it to your return if you receive a distribution from a traditional IRA and have ever made nondeductible contributions to any of your traditional IRAs. Using the form, you will figure the nontaxable distributions for 2004 and your total IRA basis for 2004 and earlier years.

Note. If you are required to file Form 8606, but you are not required to file an income tax return, you still must file Form 8606. Send it to the IRS at the time and place you would otherwise file an income tax return.

Distributions reported on Form 1099-R. If you receive a distribution from your traditional IRA, you will receive Form 1099-R, Distributions From Pensions, Annuities, Retirement or Profit-Sharing Plans, IRAs, Insurance Contracts, etc., or a similar statement. IRA distributions are shown in boxes 1 and 2a of Form 1099-R. A number or letter code in box 7 tells you what type of distribution you received from your IRA.

Withholding. Federal income tax is withheld from distributions from traditional IRAs unless you choose not to have tax withheld. See chapter 5.

IRA distributions delivered outside the United States. In general, if you are a U.S. citizen or resident alien and your home address is outside the United States or its possessions, you cannot choose exemption from withholding on distributions from your traditional IRA.

Reporting taxable distributions on your return. Report fully taxable distributions, including early distributions on Form 1040, line 15b, or Form 1040A, line 11b (no entry is required on Form 1040, line 15a, or Form 1040A, line 11a). If only part of the distribution is taxable, enter the total amount on Form 1040, line 15a, or Form 1040A, line 11a, and the taxable part on Form 1040, line 15b, or Form 1040A, line 11b. You cannot report distributions on Form 1040EZ.

What Acts Result in Penalties or Additional Taxes?

The tax advantages of using traditional IRAs for retirement savings can be offset by additional taxes and penalties if you do not follow the rules.

There are additions to the regular tax for using your IRA funds in prohibited transactions. There are also additional taxes for the following activities.

- · Investing in collectibles.
- Making excess contributions.
- Taking early distributions.
- Allowing excess amounts to accumulate (failing to take required distributions).

There are penalties for overstating the amount of nondeductible contributions and for failure to file a Form 8606, if required.

Prohibited Transactions

Generally, a prohibited transaction is any improper use of your traditional IRA by you, your beneficiary, or any disqualified person.

Disqualified persons include your fiduciary and members of your family (spouse, ancestor, lineal descendent, and any spouse of a lineal descendent).

The following are examples of prohibited transactions with a traditional IRA.

- Borrowing money from it.
- Selling property to it.
- Receiving unreasonable compensation for managing it.
- · Using it as security for a loan.
- Buying property for personal use (present or future) with IRA funds.

Effect on an IRA account. Generally, if you or your beneficiary engages in a prohibited transaction in connection with your traditional IRA account at any time during the year, the account stops being an IRA as of the first day of that year.

Effect on you or your beneficiary. If your account stops being an IRA because you or your beneficiary engaged in a prohibited transaction, the account is treated as distributing all its assets to you at their fair market values on the first day of the year. If the total of those values is more than your basis in the IRA, you will have a taxable gain that is includible in your income. For information on figuring your gain and reporting it in income, see *Are Distributions Taxable*, earlier. The distribution may be subject to additional taxes or penalties.

Taxes on prohibited transactions. If someone other than the owner or beneficiary of a traditional IRA engages in a prohibited transaction, that person may be liable for certain taxes. In general, there is a 15% tax on the amount of the prohibited transaction and a 100% additional tax if the transaction is not corrected.

More information. For more information on prohibited transactions, see Publication 590.

Investment in Collectibles

If your traditional IRA invests in collectibles, the amount invested is considered distributed to you in the year invested. You may have to pay the 10% additional tax on early distributions, discussed later.

Collectibles. These include:

- Art works.
- Rugs,
- Antiques,
- Metals,
- Gems,
- Stamps,
- Coins,
- Alcoholic beverages, and
- Certain other tangible personal property.

Exception. Your IRA can invest in one, one-half, one-quarter, or one-tenth ounce U.S. gold coins, or one-ounce silver coins minted by the Treasury Department. It can also invest in certain platinum coins and certain gold, silver, palladium, and platinum bullion.

Excess Contributions

Generally, an excess contribution is the amount contributed to your traditional IRA(s) for the year that is more than the smaller of the following amounts.

- The maximum deductible amount for the year. For 2004, this is \$3,000 (\$3,500 if 50 or older).
- Your taxable compensation for the year.

Tax on excess contributions. In general, if the excess contributions for a year are not withdrawn by the date your return for the year is due (including extensions), you are subject to a 6% tax. You must pay the 6% tax each year on excess amounts that remain in your traditional IRA at the end of your tax year. The tax cannot be more than 6% of the value of your IRA as of the end of your tax year.

Excess contributions withdrawn by due dateof return. You will not have to pay the 6% tax if
you withdraw an excess contribution made during a tax year and you also withdraw interest or
other income earned on the excess contribution.
You must complete your withdrawal by the date
your tax return for that year is due, including
extensions.

How to treat withdrawn contributions. Do not include in your gross income an excess contribution that you withdraw from your traditional IRA before your tax return is due if both the following conditions are met.

- No deduction was allowed for the excess contribution.
- You withdraw the interest or other income earned on the excess contribution.

You can take into account any loss on the contribution while it was in the IRA when calculating the amount that must be withdrawn. If there was a loss, the net income earned on the contribution may be a negative amount.

How to treat withdrawn interest or other income. You must include in your gross income the interest or other income that was earned on the excess contribution. Report it on your return for the year in which the excess contribution was made. Your withdrawal of interest or other income may be subject to an additional 10% tax on early distributions, discussed later.

Excess contributions withdrawn after due date of return. In general, you must include all distributions (withdrawals) from your traditional IRA in your gross income. However, if the following conditions are met, you can withdraw excess contributions from your IRA and not include the amount withdrawn in your gross income.

 Total contributions (other than rollover contributions) for 2003 to your IRA were

- not more than \$3,000 (\$3,500 if 50 or older).
- You did not take a deduction for the excess contribution being withdrawn.

The withdrawal can take place at any time, even after the due date, including extensions, for filing your tax return for the year.

Excess contribution deducted in an earlier year. If you deducted an excess contribution in an earlier year for which the total contributions were not more than the maximum deductible amount for that year (\$2,000 for 2001 and earlier years, \$3,000 for 2002 and 2003 (\$3,500 for 2002 and 2003 if 50 or older)), you can still remove the excess from your traditional IRA and not include it in your gross income. To do this, file Form 1040X, Amended U.S. Individual Income Tax Return, for that year and do not deduct the excess contribution on the amended return. Generally, you can file an amended return within 3 years after you filed your return, or 2 years from the time the tax was paid, whichever is later.

Excess due to incorrect rollover information.

If an excess contribution in your traditional IRA is the result of a rollover and the excess occurred because the information the plan was required to give you was incorrect, you can withdraw the excess contribution. The limits mentioned above are increased by the amount of the excess that is due to the incorrect information. You will have to amend your return for the year in which the excess occurred to correct the reporting of the rollover amounts in that year. Do not include in your gross income the part of the excess contribution caused by the incorrect information.

Early Distributions

You must include early distributions of taxable amounts from your traditional IRA in your gross income. Early distributions are also subject to an additional 10% tax. See the discussion of Form 5329 under *Reporting Additional Taxes*, later, to figure and report the tax.

Early distributions defined. Early distributions generally are amounts distributed from your traditional IRA account or annuity before you are age 59½.

Age 59½ rule. Generally, if you are under age 59½, you must pay a 10% additional tax on the distribution of any assets (money or other property) from your traditional IRA. Distributions before you are age 59½ are called early distributions.

The 10% additional tax applies to the part of the distribution that you have to include in gross income. It is in addition to any regular income tax on that amount.

Exceptions. There are several exceptions to the age 59½ rule. Even if you receive a distribution before you are age 59½, you may not have to pay the 10% additional tax if you are in one of the following situations.

- You have unreimbursed medical expenses that are more than 7.5% of your adjusted gross income.
- The distributions are not more than the cost of your medical insurance.

- · You are disabled.
- You are the beneficiary of a deceased IRA
- You are receiving distributions in the form of an annuity.
- The distributions are not more than your qualified higher education expenses.
- You use the distributions to buy, build, or rebuild a first home.
- The distribution is due to an IRS levy of the qualified plan.

Most of these exceptions are explained in Publication 590.

Note. Distributions that are timely and properly rolled over, as discussed earlier, are not subject to either regular income tax or the 10% additional tax. Certain withdrawals of excess contributions after the due date of your return are also tax free and therefore not subject to the 10% additional tax. (See Excess contributions withdrawn after due date of return, earlier.) This also applies to transfers incident to divorce, as discussed earlier.

Additional 10% tax. The additional tax on early distributions is 10% of the amount of the early distribution that you must include in your gross income. This tax is in addition to any regular income tax resulting from including the distribution in income.

Nondeductible contributions. The tax on early distributions does not apply to the part of a distribution that represents a return of your nondeductible contributions (basis).

More information. For more information on early distributions, see Publication 590.

Excess Accumulations (Insufficient Distributions)

You cannot keep amounts in your traditional IRA indefinitely. Generally, you must begin receiving distributions by April 1 of the year following the year in which you reach age 701/2. The required minimum distribution for any year after the year in which you reach age 701/2 must be made by December 31 of that later year.

Tax on excess. If distributions are less than the required minimum distribution for the year, you may have to pay a 50% excise tax for that year on the amount not distributed as required.

Request to excuse the tax. If the excess accumulation is due to reasonable error, and you have taken, or are taking, steps to remedy the insufficient distribution, you can request that the tax be excused.

If you believe you qualify for this relief, do the following.

- File Form 5329 with your Form 1040.
- · Pay any tax you owe on excess accumulations.
- · Attach a letter of explanation.

If the IRS approves your request, it will refund the excess accumulations tax you paid.

Exemption from tax. If you are unable to take required distributions because you have a traditional IRA invested in a contract issued by an insurance company that is in state insurer delinquency proceedings, the 50% excise tax does not apply if the conditions and requirements of Revenue Procedure 92-10 are satisfied.

More information. For more information on excess accumulations, see Publication 590.

Reporting Additional Taxes

Generally, you must use Form 5329 to report the tax on excess contributions, early distributions, and excess accumulations. If you must file Form 5329, you cannot use Form 1040A or Form 1040EZ.

Filing a tax return. If you must file an individual income tax return, complete Form 5329 and attach it to your Form 1040. Enter the total amount of additional taxes due on Form 1040, line 59.

Not filing a tax return. If you do not have to file a tax return but do have to pay one of the additional taxes mentioned earlier, file the completed Form 5329 with the IRS at the time and place you would have filed your Form 1040. Be sure to include your address on page 1 and your signature and date on page 2. Enclose, but do not attach, a check or money order payable to the United States Treasury for the tax you owe, as shown on Form 5329. Enter your social security number and "2004 Form 5329" on your check or money order.

Form 5329 not required. You do not have to use Form 5329 if either of the following situations exist.

Distribution code 1 (early distribution) is correctly shown in box 7 of all Forms 1099-R. If you do not owe any other additional tax on a distribution, multiply the taxable part of the early distribution by 10% and enter the result on Form 1040, line 59. Put "No" to the left of line 59 to indicate that you do not have to file Form 5329.

Modified Adjusted Gross Income for Roth IRA Worksheet 18-2. **Purposes**



Use this worksheet to figure your modified adjusted gross income for Roth IRA purposes.

1.	Enter your adjusted gross income (Form 1040, line 37, or Form 1040A, line 22)	. 1.	
2.	Enter any income resulting from the conversion of an IRA (other than a Roth IRA) to a Roth IRA	. 2.	
3.	Subtract line 2 from line 1	. 3.	
4.	Enter any traditional IRA deduction (Form 1040, line 25, or Form 1040A, line 17)	. 4.	
5.	Enter any student loan interest deduction (Form 1040, line 26, or Form 1040A, line 18)	. 5.	
6.	Enter any tuition and fees deduction (Form 1040, line 27, or Form 1040A, line 19)	. 6.	
7.	Enter any foreign earned income and/or housing exclusion (Form 2555, line 43, or Form 2555-EZ, line 18)	. 7.	
8.	Enter any foreign housing deduction (Form 2555, line 48)	. 8.	
9.	Enter any exclusion of bond interest (Form 8815, line 14)	. 9.	
10.	Enter any exclusion of employer-provided adoption benefits (Form 8839, line 30)	. 10.	
11.	Add the amounts on lines 3 through 10	. 11.	
12.	 Enter: \$160,000 if married filing jointly or qualifying widow(er) \$10,000 if married filing separately and you lived with your spouse at any time during the year \$110,000 for all others 	12.	
	Next. Is the amount on line 11 more than the amount on line		

12?

Yes. See the Note below.

The amount on line 11 is your modified AGI for Roth IRA

Note. If the amount on line 11 is more than the amount on line 12 and you have other income or loss items, such as social security income or passive activity losses, that are subject to AGI-based phaseouts, you can refigure your AGI solely for the purpose of figuring your modified AGI for Roth IRA purposes. Refigure your AGI without taking into account any income from conversions. (If you receive social security benefits, use Worksheet 1 in Appendix B of Publication 590 to refigure your AGI.) Then go to list item (2) under Modified AGI or line 4 above in Worksheet 18-2 to refigure your modified AGI. If you do not have other income or loss items subject to AGI-based phaseouts, your modified AGI for Roth IRA purposes is the amount on line 11.

However, if you also owe any other additional tax on a distribution, do not enter this 10% additional tax directly on your Form 1040. You must file Form 5329 to report your additional taxes.

You rolled over a distribution from a qualified retirement plan.

Roth IRAs

Regardless of your age, you may be able to establish and make nondeductible contributions to a retirement plan called a Roth IRA.

Contributions not reported. You do not report Roth IRA contributions on your return.

What Is a Roth IRA?

A Roth IRA is an individual retirement plan that, except as explained in this chapter, is subject to the rules that apply to a traditional IRA (defined earlier). It can be either an account or an annuity. Individual retirement accounts and annuities are described in Publication 590.

To be a Roth IRA, the account or annuity must be designated as a Roth IRA when it is set up. A deemed IRA can be a Roth IRA, but neither a SEP-IRA nor a SIMPLE IRA can be designated as a Roth IRA.

Unlike a traditional IRA, you cannot deduct contributions to a Roth IRA. But, if you satisfy the requirements, qualified distributions (discussed later) are tax free. Contributions can be made to your Roth IRA after you reach age 70½ and you can leave amounts in your Roth IRA as long as you live.

When Can a Roth IRA Be Set Up?

You can set up a Roth IRA at any time. However, the time for making contributions for any year is limited. See *When Can You Make Contributions*, later under *Can You Contribute to a Roth IRA*.

Can You Contribute to a Roth IRA?

Generally, you can contribute to a Roth IRA if you have taxable compensation (defined later) and your modified AGI (defined later) is less than:

- \$160,000 for married filing jointly or qualifying widow(er),
- \$10,000 for married filing separately and you lived with your spouse at any time during the year, or
- \$110,000 for single, head of household, or married filing separately and you did not live with your spouse at any time during the year.



You may be eligible to claim a credit for contributions to your Roth IRA. For more information, see chapter 39.

Table 18-3. Effect of Modified AGI on Roth IRA Contribution

This table shows whether your contribution to a Roth IRA is affected by the amount of your modified adjusted gross income (modified AGI).

IF you have taxable compensation and your filing status is	AND your modified AGI is	THEN
married filing jointly, or qualifying widow(er)	less than \$150,000	you can contribute up to \$3,000 (\$3,500 if age 50 or older in 2004). For 2005, this amount is \$4,000 (\$4,500 if 50 or older in 2005).
	at least \$150,000 but less than \$160,000	the amount you can contribute is reduced as explained under Contribution limit reduced in Publication 590.
	\$160,000 or more	you cannot contribute to a Roth IRA.
married filing separately and you lived with your spouse at any time during the year	zero (-0-)	you can contribute up to \$3,000 (\$3,500 if age 50 or older in 2004). For 2005, this amount is \$4,000 (\$4,500 if 50 or older in 2005).
	more than zero (-0-) but less than \$10,000	the amount you can contribute is reduced as explained under Contribution limit reduced in Publication 590.
	\$10,000 or more	you cannot contribute to a Roth IRA.
single, head of household, or married filing separately and you did not live with	less than \$95,000	you can contribute up to \$3,000 (\$3,500 if age 50 or older in 2004). For 2005, this amount is \$4,000 (\$4,500 if 50 or older in 2005).
your spouse at any time during the year	at least \$95,000 but less than \$110,000	the amount you can contribute is reduced as explained under Contribution limit reduced in Publication 590.
	\$110,000 or more	you cannot contribute to a Roth IRA.

Is there an age limit for contributions? Contributions can be made to your Roth IRA regardless of your age.

Can you contribute to a Roth IRA for your spouse? You can contribute to a Roth IRA for your spouse provided the contributions satisfy the spousal IRA limit (discussed in *How Much Can Be Contributed* under *Traditional IRAs*), you file jointly, and your modified AGI is less than \$160,000.

Compensation. Compensation includes wages, salaries, tips, professional fees, bonuses, and other amounts received for providing personal services. It also includes commissions, self-employment income, and taxable alimony and separate maintenance payments.

Modified AGI. Your modified AGI for Roth IRA purposes is your adjusted gross income (AGI) as shown on your return modified as follows.

- Subtract conversion income. This is any income resulting from the conversion of an IRA (other than a Roth IRA) to a Roth IRA.
- Add the following deductions and exclusions:
 - a. Traditional IRA deduction.
 - b. Student loan interest deduction,
 - c. Tuition and fees deduction,
 - d. Foreign earned income exclusion,

- e. Foreign housing exclusion or deduction,
- f. Exclusion of qualified savings bond interest shown on Form 8815, and
- g. Exclusion of employer-provided adoption benefits shown on Form 8839.

You can use Worksheet 18-2 to figure your modified AGI.

How Much Can Be Contributed?

The contribution limit for Roth IRAs depends on whether contributions are made only to Roth IRAs or to both traditional IRAs and Roth IRAs.

Roth IRAs only. If contributions are made only to Roth IRAs, your contribution limit generally is the lesser of the following amounts.

- \$3,000 (\$3,500 if you are 50 or older in 2004). For 2005, this amount increases to \$4,000 (\$4,500 if 50 or older in 2005).
- · Your taxable compensation.

However, If your modified AGI is above a certain amount, your contribution limit may be reduced, as explained later under *Contribution limit reduced*.

Roth IRAs and traditional IRAs. If contributions are made to both Roth IRAs and traditional IRAs established for your benefit, your contribution limit for Roth IRAs generally is the same as

your limit would be if contributions were made only to Roth IRAs, but then reduced by all contributions (other than employer contributions under a SEP or SIMPLE IRA plan) for the year to all IRAs other than Roth IRAs.

This means that your contribution limit is the lesser of the following amounts.

- \$3,000 (\$3,500 if you are 50 or older in 2004). For 2005, \$4,000 (\$4,500 if 50 or older in 2005) minus all contributions (other than employer contributions under a SEP or SIMPLE IRA plan) for the year to all IRAs other than Roth IRAs.
- Your taxable compensation minus all contributions (other than employer contributions under a SEP or SIMPLE IRA plan) for the year to all IRAs other than Roth IRAs.

However, if your modified AGI is above a certain amount, your contribution limit may be reduced, as explained later under *Contribution limit reduced*.

Contribution limit reduced. If your modified AGI is above a certain amount, your contribution limit is gradually reduced. Use Table 18-3 to determine if this reduction applies to you.

Figuring the reduction. If the amount you can contribute to your Roth IRA is reduced, see Publication 590 for how to figure the reduction.

When Can You Make Contributions?

You can make contributions to a Roth IRA for a year at any time during the year or by the due date of your return for that year (not including extensions).



You can make contributions for 2004 by the due date (not including extensions) for filing your 2004 tax return.

This means that most people can make contributions for 2004 by April 15, 2005.

What If You Contribute Too Much?

A 6% excise tax applies to any excess contribution to a Roth IRA.

Excess contributions. These are the contributions to your Roth IRAs for a year that equal the total of:

- Amounts contributed for the tax year to your Roth IRAs (other than amounts properly and timely rolled over from a Roth IRA or properly converted from a traditional IRA, as described later) that are more than your contribution limit for the year, plus
- 2. Any excess contributions for the preceding year, reduced by the total of:
 - a. Any distributions out of your Roth IRAs for the year, plus
 - Your contribution limit for the year minus your contributions to all your IRAs for the year.

Withdrawal of excess contributions. For purposes of determining excess contributions,

any contribution that is withdrawn on or before the due date (including extensions) for filing your tax return for the year is treated as an amount not contributed. This treatment applies only if any earnings on the contributions are also withdrawn. The earnings are considered to have been earned and received in the year the excess contribution was made.

Applying excess contributions. If contributions to your Roth IRA for a year were more than the limit, you can apply the excess contribution in one year to a later year if the contributions for that later year are less than the maximum allowed for that year.

Can You Move Amounts Into a Roth IRA?

You may be able to convert amounts from either a traditional, SEP, or SIMPLE IRA into a Roth IRA. You may be able to recharacterize contributions made to one IRA as having been made directly to a different IRA. You can roll amounts over from one Roth IRA to another Roth IRA.

Conversions

You can convert a traditional IRA or a SIMPLE IRA to a Roth IRA. The conversion is treated as a rollover, regardless of the conversion method used. Most of the rules for rollovers, described earlier under *Rollover From One IRA Into Another* under *Traditional IRAs*, apply to these rollovers. However, the 1-year waiting period does not apply.

Conversion methods. You can convert amounts from a traditional IRA to a Roth IRA in any of the following ways.

- Rollover. You can receive a distribution from a traditional IRA and roll it over (contribute it) to a Roth IRA within 60 days after the distribution.
- Trustee-to-trustee transfer. You can direct the trustee of the traditional IRA to transfer an amount from the traditional IRA to the trustee of the Roth IRA.
- Same trustee transfer. If the trustee of the traditional IRA also maintains the Roth IRA, you can direct the trustee to transfer an amount from the traditional IRA to the Roth IRA.

Same trustee. Conversions made with the same trustee can be made by redesignating the traditional IRA as a Roth IRA, rather than opening a new account or issuing a new contract.

Converting from a SIMPLE IRA. Generally, you can convert an amount in your SIMPLE IRA to a Roth IRA under the same rules explained earlier under Converting From Any Traditional IRA to a Roth IRA.

However, you cannot convert any amount distributed from the SIMPLE IRA during the 2-year period beginning on the date you first participated in any SIMPLE IRA plan maintained by your employer.

More information. For more detailed information on conversions, see Publication 590.

Failed Conversions

If, when you converted amounts from a traditional IRA or SIMPLE IRA into a Roth IRA, you expected to have modified AGI of less than \$100,000 and a filing status other than married filing separately, but your expectations did not come true, you have made a failed conversion.

Results of failed conversions. If the converted amount (contribution) is not recharacterized (explained earlier), the contribution will be treated as a regular contribution to the Roth IRA and subject to the following tax consequences.

- A 6% excise tax per year will apply to any excess contribution not withdrawn from the Roth IRA.
- The distributions from the traditional IRA must be included in your gross income.
- The 10% additional tax on early distributions may apply to any distribution.

How to avoid. You must move the amount converted (including all earnings from the date of conversion) into a traditional IRA by the due date (including extensions) for your tax return for the year during which you made the conversion to the Roth IRA. You do not have to include this distribution (withdrawal) in income. See Recharacterizations, earlier, for more information

Rollover From a Roth IRA

You can withdraw, tax free, all or part of the assets from one Roth IRA if you contribute them within 60 days to another Roth IRA. Most of the rules for rollovers, explained earlier under *Rollover From One IRA Into Another* under *Traditional IRAs*, apply to these rollovers.

Are Distributions Taxable?

You do not include in your gross income qualified distributions or distributions that are a return of your regular contributions from your Roth IRA(s). You also do not include distributions from your Roth IRA that you roll over tax free into another Roth IRA. You may have to include part of other distributions in your income. See *Ordering rules for distributions*, later.

What are qualified distributions? A qualified distribution is any payment or distribution from your Roth IRA that meets the following requirements.

- It is made after the 5-year period beginning with the first taxable year for which a contribution was made to a Roth IRA set up for your benefit, and
- 2. The payment or distribution is:
 - a. Made on or after the date you reach age 59½,
 - b. Made because you are disabled,
 - c. Made to a beneficiary or to your estate after your death, or
 - d. To pay up to \$10,000 (lifetime limit) of certain qualified first-time homebuyer amounts. See Publication 590 for more information.

Additional tax on distributions of conversion contributions within 5-year period. If, within the 5-year period starting with the first day of your tax year in which you convert an amount from a traditional IRA to a Roth IRA, you take a distribution from a Roth IRA, you may have to pay the 10% additional tax on early distributions. You generally must pay the 10% additional tax on any amount attributable to the part of the amount converted (the conversion contribution) that you had to include in income. A separate 5-year period applies to each conversion. See Ordering rules for distributions, later, to determine the amount, if any, of the distribution that is attributable to the part of the conversion contribution that you had to include in income.

Additional tax on other early distributions. Unless an exception applies, the taxable part of other distributions from your Roth IRA(s) that are not qualified distributions is subject to the 10% additional tax on early distributions. See Publication 590 for more information.

Ordering rules for distributions. If you receive a distribution from your Roth IRA that is not a qualified distribution, part of it may be taxable. There is a set order in which contributions (including conversion contributions) and earnings are considered to be distributed from your Roth IRA. Regular contributions are distrib-

uted first. See Publication 590 for more information

Must you withdraw or use Roth IRA assets? You are not required to take distributions from your Roth IRA at any age. The minimum distribution rules that apply to traditional IRAs do not apply to Roth IRAs while the owner is alive. However, after the death of a Roth IRA owner, certain of the minimum distribution rules that apply to traditional IRAs also apply to Roth IRAs.

More information. For more detailed information on Roth IRAs, see Publication 590.

19.

Moving **Expenses**

What's New

Standard mileage rate. The standard mileage rate for moving expenses has been increased from 12 cents a mile in 2003 to 14 cents a mile in 2004. See *Travel by car* under *Deductible Moving Expenses*.

Reminder

Change of address. If you change your mailing address, be sure to notify the IRS using Form 8822, Change of Address. Mail it to the Internal Revenue Service Center for your old address. Addresses for the Service Centers are on the back of the form.

Introduction

This chapter explains the deduction of certain expenses of moving to a new home because you changed job locations or started a new job. It includes the following topics.

- Who can deduct moving expenses.
- · What moving expenses are deductible.
- · What moving expenses are not deductible.
- How a reimbursement affects your moving expense deduction.
- How and when to report moving expenses.
- Special rules for members of the Armed Forces.

You may be able to deduct moving expenses whether you are self-employed or an employee. Your expenses generally must be related to starting work at your new job location. However, certain retirees and survivors may qualify to claim the deduction even though they are not starting work at a new job location. See *Who Can Deduct Moving Expenses*.

Moves to locations outside the United States. This chapter does not discuss moves outside the United States. If you are a United States citizen or resident alien who moved outside the United States or its possessions because of your job or business, see Publication 521, Moving Expenses, for special rules that apply to your move.

Useful Items

You may want to see:

Publication

☐ 521 Moving Expenses

Form (and Instructions)

- □ 3903 Moving Expenses
- 8822 Change of Address

Who Can Deduct Moving Expenses

You can deduct your moving expenses if you meet all three of the following requirements.

- Your move is closely related to the start of work.
- 2. You meet the distance test.
- 3. You meet the time test.

After you have read these rules, you may want to use *Figure 19-B* to help you decide if you can deduct your moving expenses.

Different rules may apply if you are a member of the Armed Forces or a retiree or survivor moving to the United States. These rules are discussed later in this chapter.

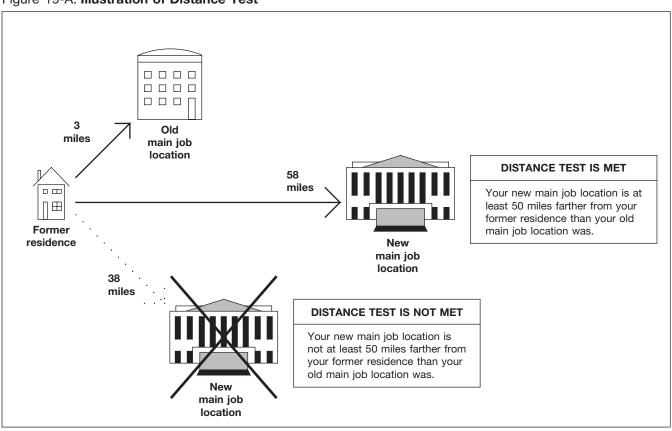
Related to Start of Work

Your move must be closely related, both in time and in place, to the start of work at your new job location.

Closely related in time. You can generally consider moving expenses incurred within 1 year from the date you first reported to work at the new location as closely related in time to the start of work. It is not necessary that you arrange to work before moving to a new location, as long as you actually do go to work.

If you do not move within 1 year of the date you begin work, you ordinarily cannot deduct the expenses unless you can show that circumstances existed that prevented the move within that time.





Example. Your family moved more than a year after you started work at a new location. You delayed the move for 18 months to allow your child to complete high school. You can deduct your moving expenses.

Closely related in place. You can generally consider your move closely related in place to the start of work if the distance from your new home to the new job location is not more than the distance from your former home to the new job location. If your move does not meet this requirement, you may still be able to deduct moving expenses if you can show that:

- You are required to live at your new home as a condition of your employment, or
- You will spend less time or money commuting from your new home to your new job location.

Home defined. Your home means your main home (residence). It can be a house, apartment, condominium, houseboat, house trailer, or similar dwelling. It does not include other homes owned or kept up by you or members of your family. It also does not include a seasonal home, such as a summer beach cottage. Your former home means your home before you left for your new job location. Your new home means your home within the area of your new job location.

Retirees or survivors. You may be able to deduct the expenses of moving to the United States or its possessions even though the move is not related to the start of work at a new job location. You must have worked outside the United States or be a survivor of someone who did. See Retirees or Survivors Who Move to the United States, later.

Distance Test

Your move will meet the distance test if your new main job location is at least 50 miles farther from your former home than your old main job location was from your former home. For example, if your old main job location was 3 miles from your former home, your new main job location must be at least 53 miles from that former home. You can use *Worksheet 19-1* to see if you meet this test.

The distance between a job location and your home is the shortest of the more commonly traveled routes between them. The distance test considers only the location of your former home. It does not take into account the location of your new home. See *Figure 19-A*.

Example. You moved to a new home less than 50 miles from your former home because you changed main job locations. Your old main job location was 3 miles from your former home. Your new main job location is 60 miles from that home. Because your new main job location is 57 miles farther from your former home than the distance from your former home to your old main job location, you meet the distance test.

First job or return to full-time work. If you go to work full time for the first time, your place of work must be at least 50 miles from your former home to meet the distance test.

If you go back to full-time work after a substantial period of part-time work or unemployment, your place of work must also be at least 50 miles from your former home.

Armed Forces. If you are in the Armed Forces and you moved because of a permanent change

of station, you do not have to meet the distance test. See *Members of the Armed Forces*, later.

Main job location. Your main job location is usually the place where you spend most of your working time. If there is no one place where you spend most of your working time, your main job location is the place where your work is centered, such as where you report for work or are otherwise required to "base" your work.

Union members. If you work for several employers on a short-term basis and you get work under a union hall system (such as a construction or building trades worker), your main job location is the union hall.

More than one job. If you have more than one job at any time, your main job location depends on the facts in each case. The more important factors to be considered are:

- The total time you spend at each place,
- The amount of work you do at each place, and
- · How much money you earn at each place.

Time Test

To deduct your moving expenses, you also must meet one of the following two time tests.

- 1. The time test for employees.
- 2. The time test for self-employed persons.

Both of these tests are explained below. See *Table 19-1* for a summary of these tests.

Time Test for Employees

If you are an employee, you must work full time for at least 39 weeks during the first 12 months (39-week test) after you arrive in the general area of your new job location. Full-time employment depends on what is usual for your type of work in your area.

For purposes of this test, the following four rules apply.

- You count only your full-time work as an employee, not any work you do as a self-employed person.
- 2. You do not have to work for the same employer for all 39 weeks.

- 3. You do not have to work 39 weeks in a
- You must work full time within the same general commuting area for all 39 weeks.

Temporary absence from work. You are considered to have worked full time during any week you are temporarily absent from work because of illness, strikes, lockouts, layoffs, natural disasters, or similar causes. You are also considered to have worked full time during any week you are absent from work for leave or vacation provided for in your work contract or agreement.

Seasonal work. If your work is seasonal, you are considered to be working full time during the off-season only if your work contract or agreement covers an off-season period of less than 6 months. For example, a school teacher on a 12-month contract who teaches on a full-time basis for more than 6 months is considered to have worked full time for the entire 12 months.

Time Test for Self-Employed Persons

If you are self-employed, you must work full time for at least 39 weeks during the first 12 months and for a total of at least 78 weeks during the first 24 months (78-week test) after you arrive in the general area of your new job location.

For purposes of the time test for self-employed persons, the following three rules apply.

- You count any full-time work you do either as an employee or as a self-employed person
- You do not have to work for the same employer or be self-employed in the same trade or business for the 78 weeks.
- 3. You must work within the same general commuting area for all 78 weeks.

Self-employment. You are self-employed if you work as the sole owner of an unincorporated business or as a partner in a partnership carrying on a business. You are not considered self-employed if you are semiretired, are a part-time student, or work only a few hours each week.

Full-time work. You can count only those weeks during which you work full time as a week of work. Whether you work full time during any

Table 19-1. Satisfying the Time Test for Employees and Self-Employed Persons

IF you are	THEN you satisfy the time test by meeting the
an employee	39-week test for employees.
both self-employed and an employee, but unable to satisfy the 39-week test for employees	78-week test for self-employed persons.
both self-employed and an employee at the same time	78-week test for a self-employed person or the 39-week test for an employee. Your principal place of work determines which test applies.
self-employed	78-week test for self-employed persons.

	Note. Members of the armed forces may not have to meet this test. See <i>Members of the Armed Forces</i> .		
1.	Enter the number of miles from your old home to your new workplace	1.	miles
2.	Enter the number of miles from your old home to your old workplace	2.	miles
3.	Subtract line 2 from line 1. If zero of less, enter -0	3.	miles
4.	Is line 3 at least 50 miles?		
	☐ Yes. You meet this test.		
	☐ No. You do not meet this test. You cannot deduct your moving expenses.		

week depends on what is usual for your type of work in your area.

If you were both an employee and self-employed, see *Table 19-1* for the requirements.

Joint Return

If you are married and file a joint return and both you and your spouse work full time, either of you can satisfy the full-time work test. However, you cannot add the weeks your spouse worked to the weeks you worked to satisfy that test.

Time test not yet met. You can deduct your moving expenses on your 2004 tax return even though you have not yet met the time test by the date your 2004 return is due. You can do this if you expect to meet the 39-week test in 2005, or the 78-week test in 2005 or 2006. If you deduct moving expenses but do not meet the time test in 2005, or 2006, you must either:

- Report your moving expense deduction as other income on your Form 1040 for the year you cannot meet the test, or
- 2. Amend your 2004 return.

If you do not deduct your moving expenses on your 2004 return and you later meet the time test, you can file an amended return for 2004 to take the deduction.

Exceptions to the Time Test

You do not have to meet the time test if one of the following applies.

- You are in the Armed Forces and you moved because of a permanent change of station. See Members of the Armed Forces, later.
- Your main job location was outside the United States and you moved to the United States because you retired. See Retirees or Survivors Who Move to the United States. later.
- You are the survivor of a person whose main job location at the time of death was outside the United States. See Retirees or Survivors Who Move to the United States, later.
- 4. Your job at the new location ends because of death or disability.
- You are transferred for your employer's benefit or laid off for a reason other than willful misconduct. For this exception, you must have obtained full-time employment and you must have expected to meet the test at the time you started the job.

Members of the Armed Forces

If you are a member of the Armed Forces on active duty and you move because of a permanent change of station, you do not have to meet the distance and time tests, discussed earlier. You can deduct your unreimbursed moving expenses.

A permanent change of station includes:

- A move from your home to your first post of active duty,
- A move from one permanent post of duty to another, and
- A move from your last post of duty to your home or to a nearer point in the United States. The move must occur within 1 year of ending your active duty or within the period allowed under the Joint Travel Regulations.

Spouse and dependents. If a member of the Armed Forces dies, is imprisoned, or deserts, a permanent change of station for the spouse or dependent includes a move to:

- The place of enlistment,
- The member's, spouse's, or dependent's home of record, or
- A nearer point in the United States.

If the military moves you and your spouse and dependents to or from separate locations, the moves are treated as a single move to your new main job location.

More information. For more information on moving expenses for members of the Armed Forces, and instructions for completing Form 3903, see *Members of the Armed Forces* in Publication 521.

Retirees or Survivors Who Move to the United States

If you are a retiree who was working abroad or a survivor of a decedent who was working abroad and you move to the United States or one of its possessions, you do not have to meet the time test, discussed earlier. However, you must meet the requirements discussed below under Retirees who were working abroad or Survivors of decedents who were working abroad.



If you are living in the United States, retire, and then move and remain retired, you cannot claim a moving ex-

pense deduction for that move.

United States defined. For this section of this chapter, the term "United States" includes the possessions of the United States.

Retirees who were working abroad. You can deduct moving expenses for a move to a new home in the United States when you permanently retire. However, both your former main job location and your former home must have been outside the United States.

Permanently retired. You are considered permanently retired when you cease gainful full-time employment or self-employment. If, at the time you retire, you intend your retirement to be permanent, you will be considered retired though you later return to work. Your intention to retire permanently may be determined by:

- 1. Your age and health,
- 2. The customary retirement age for people who do similar work,
- 3. Whether you receive retirement payments from a pension or retirement fund, and
- 4. The length of time before you return to full-time work.

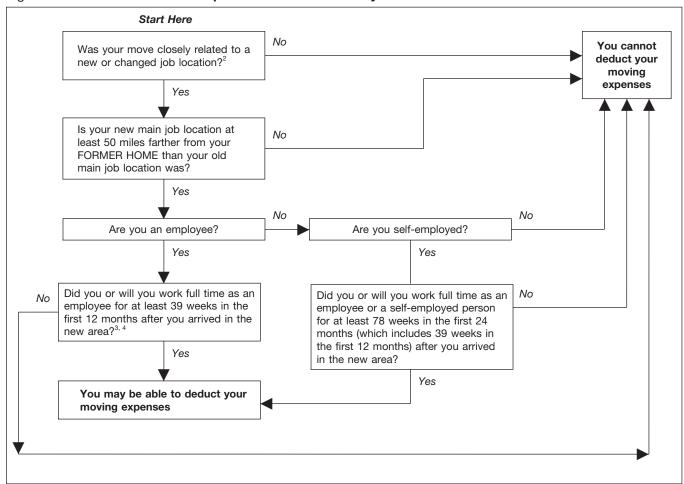
Survivors of decedents who were working abroad. If you are the spouse or the dependent of a person whose main job location at the time of death was outside the United States, you can deduct moving expenses if the following five requirements are met.

- 1. The move is to a home in the United States.
- The move begins within 6 months after the decedent's death. (When a move begins is described later.)
- The move is from the decedent's former home.
- 4. The decedent's former home was outside the United States.
- 5. The decedent's former home was also your home.

When a move begins. A move begins when one of the following events occurs.

- You contract for your household goods and personal effects to be moved to your home in the United States, but only if the move is completed within a reasonable time.
- Your household goods and personal effects are packed and on the way to your home in the United States.
- 3. You leave your former home to travel to your new home in the United States.

Figure 19-B. Can You Deduct Expenses for a Non-Military Move Within the United States?1



¹Members of the Armed Forces for special rules that apply to them.

Deductible Moving Expenses

If you meet the requirements discussed earlier under *Who Can Deduct Moving Expenses*, you can deduct the reasonable expenses of:

- Moving your household goods and personal effects (including in-transit or foreign-move storage expenses), and
- 2. Traveling (including lodging but not meals) to your new home.



You cannot deduct any expenses for meals.

Reasonable expenses. You can deduct only those expenses that are reasonable for the circumstances of your move. For example, the cost of traveling from your former home to your new one should be by the shortest, most direct route available by conventional transportation. If, during your trip to your new home, you stop over, or make side trips for sightseeing, the

additional expenses for your stopover or side trips are not deductible as moving expenses.

Travel by car. If you use your car to take yourself, members of your household, or your personal effects to your new home, you can figure your expenses by deducting either:

- Your actual expenses, such as gas and oil for your car, if you keep an accurate record of each expense, or
- The standard mileage rate of 14 cents a mile.

Whether you use actual expenses or the standard mileage rate to figure your expenses, you can deduct parking fees and tolls you paid in moving. You cannot deduct any part of general repairs, general maintenance, insurance, or depreciation for your car.

Member of household. You can deduct moving expenses you pay for yourself and members of your household. A member of your household is anyone who has both your former and new home as his or her home. It does not include a tenant or employee, unless that person is your dependent.

Location of move. There are different rules for moving within or to the United States than for

moving outside the United States. This chapter only discusses moves within or to the United States. The rules for moves outside the United States can be found in Publication 521.

Household Goods and Personal Effects

You can deduct the cost of packing, crating, and transporting your household goods and personal effects and those of the members of your household from your former home to your new home.

If you use your own car to move your things, see *Travel by car*, earlier.

You can deduct any costs of connecting or disconnecting utilities required because you are moving your household goods, appliances, or personal effects.

You can deduct the cost of shipping your car and household pets to your new home.

You can deduct the cost of moving your household goods and personal effects from a place other than your former home. Your deduction is limited to the amount it would have cost to move them from your former home.

²Your move must be closely related to the start of work at your new job location. See Related to Start of Work.

³ If you deduct expenses and do not meet this test later, you must either file an amendment tax return or report your moving expense deduction as other income. See *Time test not yet met*.

⁴ If you become self-employed during the first 12 months, answer YES if your time as a full-time employee added to your time as a self-employed person equals or will equal at least 78 weeks in the first 24 months (including 39 weeks in the first twelve months) after you arrived in the new area.



You cannot deduct the cost of moving furniture you buy on the way to your new home.

Storage expenses. You can include the cost of storing and insuring household goods and personal effects within any period of 30 consecutive days after the day your things are moved from your former home and before they are delivered to your new home.

Travel Expenses

You can deduct the cost of transportation and lodging for yourself and members of your household while traveling from your former home to your new home. This includes expenses for the day you arrive.

You can include any lodging expenses you had in the area of your former home within one day after you could no longer live in your former home because your furniture had been moved.

You can deduct expenses for only one trip to your new home for yourself and members of your household. However, all of you do not have to travel together or at the same time. If you use your own car, see *Travel by car*, earlier.

Nondeductible Expenses

You cannot deduct the following items as moving expenses.

- Any part of the purchase price of your new home.
- · Car tags.
- Driver's license.
- Expenses of buying or selling a home.
- Expenses of getting or breaking a lease.
- Home improvements to help sell your home.
- Loss on the sale of your home.
- Losses from disposing of memberships in clubs.
- Meal expenses.
- · Mortgage penalties.
- Pre-move househunting expenses.
- Real estate taxes.
- · Refitting of carpets and draperies.

- Security deposits (including any given up due to the move).
- Storage charges except those incurred in transit and for foreign moves.
- · Temporary living expenses.

No double deduction. You cannot take a moving expense deduction and a business expense deduction for the same expenses. You must decide if your expenses are deductible as moving expenses or as business expenses. For example, expenses you have for travel, meals, and lodging while temporarily working at a place away from your regular place of work may be deductible as business expenses if you are considered away from home on business. Generally, your work at a single location is considered temporary if it is realistically expected to last (and does in fact last) for 1 year or less. See Temporary Assignment or Job in chapter 28 for information on deducting your expenses.

How and When To Report

This section explains how and when to report your moving expenses and any reimbursements or allowances you received for your move.

Form 3903. Use Form 3903 to figure your moving expense deduction.

Where to deduct. Deduct your moving expenses on line 29 of Form 1040. The amount of moving expenses you can deduct is shown on line 5 of Form 3903.



You cannot deduct moving expenses on Form 1040EZ or Form 1040A.

Reimbursements. If you receive a reimbursement for your moving expenses, how you report this amount and your expenses depends on whether the reimbursement is paid to you under an accountable plan or a nonaccountable plan.

For more information on reimbursements, see Publication 521.

When To Deduct Expenses

You may have a choice of when to deduct your moving expenses and report any reimbursement.

Expenses not reimbursed. If you were not reimbursed, deduct your allowable moving expenses either in the year you incurred them or in the year you paid them.

Example. In December 2003, your employer transferred you to another city in the United States, where you still work. You are single and were not reimbursed for your moving expenses. In 2003, you paid for moving your furniture and you deducted these expenses on your 2003 tax return. In January 2004, you paid for travel to the new city. You can deduct these additional expenses on your 2004 tax return.

Expenses reimbursed. If you are reimbursed for your expenses, you may be able to deduct your expenses either in the year you incurred them or in the year you paid them. If you use the cash method of accounting, you can choose to deduct the expenses in the year you are reimbursed even though you paid the expenses in a different year.

If you are reimbursed for your expenses in a year after you paid the expenses, you may want to delay taking the deduction until the year you receive the reimbursement. If you do not choose to delay your deduction until the year you are reimbursed and you deduct moving expenses that will be reimbursed, you must include the reimbursement in your income.

Choosing when to deduct. If you use the cash method of accounting, which is used by most individuals, you can choose to deduct moving expenses in the year your employer reimburses you if:

- 1. You paid the expenses in a year before the year of reimbursement, or
- You paid the expenses in the year immediately after the year of reimbursement but by the due date, including extensions, for filing your return for the reimbursement year.

How to make the choice. You choose to deduct moving expenses in the year you received reimbursement by taking the deduction on your return, or amended return, for that year.



You cannot deduct any moving expenses for which you received a reimbursement that was not included in

your income. (Reimbursements are discussed in Publication 521.)

20.

Alimony

Introduction

This chapter discusses the rules that apply if you pay or receive alimony. It covers the following topics:

- What payments are alimony,
- What payments are not alimony, such as child support,
- · How to deduct alimony you paid,
- How to report alimony income you received, and
- Whether you must recapture the tax benefits of alimony. Recapture means adding back in your income all or part of a deduction you took in a prior year.

Alimony is a payment to or for a spouse or former spouse under a divorce or separation instrument. It does not include voluntary payments that are not made under a divorce or separation instrument.

Alimony is deductible by the payer and must be included in the spouse's or former spouse's income. Although this chapter is generally written for the payer of the alimony, the recipient can use the information to determine whether an amount received is alimony.

To be alimony, a payment must meet certain requirements. Different requirements apply to payments under instruments executed after 1984 and to payments under instruments executed before 1985. This chapter discusses the rules for payments under instruments executed after 1984. For the rules for payments under pre-1985 instruments, see Publication 504, Divorced or Separated Individuals.



This is the last year the information on pre-1985 instruments will be included in Publication 504. If you will need this

information in future years, you should get and keep a copy of this year's Publication 504.

Use Table 20-1 in this chapter as a guide to determine whether certain payments are considered alimony.

Definitions. The following definitions apply throughout this chapter.

Spouse or former spouse. Unless otherwise stated in the following discussions about alimony, the term "spouse" includes former spouse.

Divorce or separation instrument. The term "divorce or separation instrument" means:

- A decree of divorce or separate maintenance or a written instrument incident to that decree,
- 2. A written separation agreement, or
- A decree or any type of court order requiring a spouse to make payments for the support or maintenance of the other

spouse. This includes a temporary decree, an interlocutory (not final) decree, and a decree of alimony *pendente lite* (while awaiting action on the final decree or agreement).

Useful Items

You may want to see:

Publication

□ 504 Divorced or Separated Individuals

General Rules

The following rules apply to alimony regardless of when the divorce or separation instrument was executed.

Payments not alimony. Not all payments under a divorce or separation instrument are alimony. Alimony does not include any of the following.

- 1. Child support.
- 2. Noncash property settlements.
- Payments that are your spouse's part of community income. (See Community Property in Publication 504.)
- 4. Payments to keep up the payer's property.
- 5. Use of property.

Payments to a third party. Cash payments (including checks and money orders) to a third party on behalf of your spouse under the terms of your divorce or separation instrument may be alimony if they otherwise qualify. These include payments for your spouse's medical expenses, housing costs (rent, utilities, etc.), taxes, tuition, etc. The payments are treated as received by your spouse and then paid to the third party.

Life insurance premiums. Alimony includes premiums you must pay under your divorce or separation instrument for insurance on your life to the extent your spouse owns the policy.

Payments for jointly-owned home. If your divorce or separation instrument states that you must pay expenses for a home owned by you and your spouse or former spouse, some of your payments may be alimony.

Mortgage payments. If you must pay all the mortgage payments (principal and interest) on a jointly-owned home, and they otherwise qualify, you can deduct one-half of the total payments as alimony. If you itemize deductions and the home is a qualified home, you can claim half of the interest in figuring your deductible interest. Your spouse must report one-half of the payments as alimony received. If your spouse itemizes deductions and the home is a qualified home, he or she can claim one-half of the interest on the mortgage in figuring deductible interest.

Taxes and insurance. If you must pay all the real estate taxes or insurance on a home held as tenants in common, you can deduct one-half of these payments as alimony. Your spouse must report one-half of these payments as alimony received. If you and your spouse

itemize deductions, you can each claim one-half of the real estate taxes and none of the home insurance

If your home is held as tenants by the entirety or joint tenants, none of your payments for taxes or insurance are alimony. But if you itemize deductions, you can claim all of the real estate taxes and none of the home insurance.

Other payments to a third party. If you made other third-party payments, see Publication 504 to see whether any part of the payments qualifies as alimony.

Instruments Executed After 1984

The following rules for alimony apply to payments under divorce or separation instruments executed after 1984.

Exception for instruments executed before 1985. There are two situations where the rules for instruments executed after 1984 apply to instruments executed before 1985.

- A divorce or separation instrument executed before 1985 and then modified after 1984 to specify that the after-1984 rules will apply.
- A temporary divorce or separation instrument executed before 1985 and incorporated into, or adopted by, a final decree executed after 1984 that:
 - a. Changes the amount or period of payment, or
 - b. Adds or deletes any contingency or condition.

For the rules for alimony payments under pre-1985 instruments not meeting these exceptions, see *Instruments Executed Before 1985* in Publication 504.

Example 1. In November 1984, you and your former spouse executed a written separation agreement. In February 1985, a decree of divorce was substituted for the written separation agreement. The decree of divorce did not change the terms for the alimony you pay your former spouse. The decree of divorce is treated as executed before 1985. Alimony payments under this decree are not subject to the rules for payments under instruments executed after 1984.

Example 2. Assume the same facts as in Example 1 except that the decree of divorce changed the amount of the alimony. In this example, the decree of divorce is not treated as executed before 1985. The alimony payments are subject to the rules for payments under instruments executed after 1984.

Alimony requirements. A payment to or for a spouse under a divorce or separation instrument is alimony if the spouses do not file a joint return with each other and all the following requirements are met.

1. The payment is in cash.

Table 20-1. Alimony Requirements (Instruments Executed After 1984)

Payments ARE alimony if <u>all</u> of the following are true:

Payments are required by a divorce or separation instrument.

Payer and recipient spouse do not file a joint return.

Payment is in cash (including checks or money orders).

Payment is not designated in the instrument as not alimony.

Spouses legally separated under a decree of divorce or separate maintenance are not members of the same household.

Payments are not required after death of the recipient spouse.

Payment is not treated as child support.

These payments are deductible by the payer and includible in income by the recipient.

Payments are NOT alimony if <u>any</u> of the following are true:

Payments are not required by a divorce or separation instrument.

Payer and recipient spouse file a joint return.

Payment is:

- Not in cash,
- A noncash property settlement,
- Spouse's part of community income, or
- To keep up the payer's property.

Payment is designated in the instrument as not alimony.

Spouses legally separated under a decree of divorce or separate maintenance are members of the same household.

Payments are required after death of the recipient spouse.

Payment is treated as child support.

These payments are neither deductible by the payer nor includible in income by the recipient.

- 2. The instrument does not designate the payment as not alimony.
- The spouses are not members of the same household at the time the payments are made. This requirement applies only if the spouses are legally separated under a decree of divorce or separate maintenance.
- There is no liability to make any payment (in cash or property) after the death of the recipient spouse.
- 5. The payment is not treated as child support.

Each of these requirements is discussed next.

Payments must be in cash. Only cash payments, including checks and money orders, qualify as alimony. The following do not qualify as alimony.

- Transfers of services or property (including a debt instrument of a third party or an annuity contract).
- Execution of a debt instrument by the payer.
- The use of property.

Payments to a third party. Cash payments to a third party under the terms of your divorce or separation instrument can qualify as a cash payment to your spouse. See *Payments to a third party* under *General Rules*, earlier.

Also, cash payments made to a third party at the written request of your spouse qualify as alimony if all the following requirements are met.

- 1. The payments are in lieu of payments of alimony directly to your spouse.
- The written request states that both spouses intend the payments to be treated as alimony.

You receive the written request from your spouse before you file your return for the year you made the payments.

Payments designated as not alimony. You and your spouse can designate that otherwise qualifying payments are not alimony. You do this by including a provision in your divorce or separation instrument that states the payments are not deductible as alimony by you and are excludable from your spouse's income. For this purpose, any instrument (written statement) signed by both of you that makes this designation and that refers to a previous written separation agreement is treated as a written separation agreement. If you are subject to temporary support orders, the designation must be made in the original or a later temporary support order.

Your spouse can exclude the payments from income only if he or she attaches a copy of the instrument designating them as not alimony to his or her return. The copy must be attached each year the designation applies.

Spouses cannot be members of the same household. Payments to your spouse while you are members of the same household are not alimony if you are legally separated under a decree of divorce or separate maintenance. A home you formerly shared is considered one household, even if you physically separate yourselves in the home.

You are not treated as members of the same household if one of you is preparing to leave the household and does leave no later than 1 month after the date of the payment.

Exception. If you are not legally separated under a decree of divorce or separate maintenance, a payment under a written separation agreement, support decree, or other court order may qualify as alimony even if you are members of the same household when the payment is made.

Liability for payments after death of recipient spouse. If you must continue to make payments for any period after your spouse's death, the part of the payment that would continue is not alimony whether made before or after the death. If all of the payment would continue, then none of the payments made before or after the death are alimony.

The divorce or separation instrument does not have to expressly state that the payments cease upon the death of your spouse if, for example, the liability for continued payments would end under state law.

Example. You must pay your former spouse \$10,000 in cash each year for 10 years. Your divorce decree states that the payments will end upon your former spouse's death. You must also pay your former spouse or your former spouse's estate \$20,000 in cash each year for 10 years. The death of your spouse would not terminate these payments under state law.

The \$10,000 annual payments are alimony. But because the \$20,000 annual payments will not end upon your former spouse's death, they are not alimony.

Substitute payments. If you must make any payments in cash or property after your spouse's death as a substitute for continuing otherwise qualifying payments, the otherwise qualifying payments are not alimony. To the extent that your payments begin, accelerate, or increase because of the death of your spouse, otherwise qualifying payments you made may be treated as payments that were not alimony. Whether or not such payments will be treated as not alimony depends on all the facts and circumstances.

Example 1. Under your divorce decree, you must pay your former spouse \$30,000 annually. The payments will stop at the end of 6 years or upon your former spouse's death, if earlier.

Your former spouse has custody of your minor children. The decree provides that if any child is still a minor at your spouse's death, you must pay \$10,000 annually to a trust until the youngest child reaches the age of majority. The trust income and corpus (principal) are to be used for your children's benefit.

These facts indicate that the payments to be made after your former spouse's death are a substitute for \$10,000 of the \$30,000 annual payments. \$10,000 of each of the \$30,000 annual payments is not alimony.

Example 2. Under your divorce decree, you must pay your former spouse \$30,000 annually. The payments will stop at the end of 15 years or upon your former spouse's death, if earlier. The decree provides that if your former spouse dies before the end of the 15-year period, you must pay the estate the difference between \$450,000 (\$30,000 \times 15) and the total amount paid up to that time. For example, if your spouse dies at the end of the tenth year, you must pay the estate \$150,000 (\$450,000 -\$300,000).

These facts indicate that the lump-sum payment to be made after your former spouse's death is a substitute for the full amount of the \$30,000 annual payments. None of the annual payments are alimony. The result would be the same if the payment required at death were to

be discounted by an appropriate interest factor to account for the prepayment.

Child support. A payment that is specifically designated as child support or treated as specifically designated as child support under your divorce or separation instrument is not alimony. The designated amount or part may vary from time to time. Child support payments are neither deductible by the payer nor taxable to the recipient

Specifically designated as child support. A payment will be treated as specifically designated as child support to the extent that the payment is reduced either:

- On the happening of a contingency relating to your child, or
- 2. At a time that can be clearly associated with the contingency.

A payment may be treated as specifically designated as child support even if other separate payments are specifically designated as child support.

Contingency relating to your child. A contingency relates to your child if it depends on any event relating to that child. It does not matter whether the event is certain or likely to occur. Events relating to your child include the child's:

- · Becoming employed,
- · Dying,
- Leaving the household,
- · Leaving school,
- · Marrying, or
- Reaching a specified age or income level.

Clearly associated with a contingency. Payments are presumed to be reduced at a time clearly associated with the happening of a contingency relating to your child only in the following situations.

- The payments are to be reduced not more than 6 months before or after the date the child will reach 18, 21, or local age of maiority.
- The payments are to be reduced on two or more occasions that occur not more than 1 year before or after a different one of your children reaches a certain age from 18 to 24. This certain age must be the same for each child, but need not be a whole number of years.

In all other situations, reductions in payments are not treated as clearly associated with the happening of a contingency relating to your child

Either you or the IRS can overcome the presumption in the two situations above. This is done by showing that the time at which the payments are to be reduced was determined independently of any contingencies relating to your children. For example, if you can show that the period of alimony payments is customary in the local jurisdiction, such as a period equal to one-half of the duration of the marriage, you can treat the amount as alimony.

How To Deduct Alimony Paid

You can deduct alimony you paid, whether or not you itemize deductions on your return. You must file Form 1040. You cannot use Form 1040A or Form 1040F7.

Enter the amount of alimony you paid on Form 1040, line 34a. In the space provided on line 34b, enter your spouse's social security number.

If you paid alimony to more than one person, enter the social security number of one of the recipients. Show the social security number and amount paid to each other recipient on an attached statement. Enter your total payments on line 34a.



If you do not provide your spouse's social security number, you may have to pay a \$50 penalty and your deduc-

tion may be disallowed.

How To Report Alimony Received

Report alimony you received on Form 1040, line 11. You cannot use Form 1040A or Form 1040EZ.



You must give the person who paid the alimony your social security number. If you do not, you may have to pay a \$50

Recapture Rule

If your alimony payments decrease or terminate during the first 3 calendar years, you may be subject to the recapture rule. If you are subject to this rule, you have to include in income in the third year part of the alimony payments you previously deducted. Your spouse can deduct in the third year part of the alimony payments he or she previously included in income.

The 3-year period starts with the first calendar year you make a payment qualifying as alimony under a decree of divorce or separate maintenance or a written separation agreement. Do not include any time in which payments were being made under temporary support orders. The second and third years are the next 2 calendar years, whether or not payments are made during those years.

The reasons for a reduction or termination of alimony payments that can require a recapture include:

- A change in your divorce or separation instrument,
- A failure to make timely payments,
- A reduction in your ability to provide support, or
- A reduction in your spouse's support needs.

When to apply the recapture rule. You are subject to the recapture rule in the third year if the alimony you pay in the third year decreases by more than \$15,000 from the second year or the alimony you pay in the second and third years decreases significantly from the alimony you pay in the first year.

When you figure a decrease in alimony, do not include the following amounts.

- Payments made under a temporary support order.
- Payments required over a period of at least 3 calendar years of a fixed part of your income from a business or property, or from compensation for employment or self-employment.
- Payments that decrease because of the death of either spouse or the remarriage of the spouse receiving the payments.

Figuring the recapture. You can use Worksheet A in Publication 504 to figure recaptured alimony.

Including the recapture in income. If you must include a recapture amount in income, show it on Form 1040, line 11 ("Alimony received"). Cross out "received" and enter "recapture." On the dotted line next to the amount, enter your spouse's last name and social security number.

Deducting the recapture. If you can deduct a recapture amount, show it on Form 1040, line 34a ("Alimony paid"). Cross out "paid" and enter "recapture." In the space provided, enter your spouse's social security number.

Education-Related **Adjustments**

What's New

Educator expenses. The provision for educator expenses was to have expired at the end of 2003, but the Working Families Tax Relief Act of 2004 extended this provision until the end of 2005. You can deduct up to \$250 of qualified expenses as an adjustment to gross income in 2004 and 2005. See Educator Expenses for more information.

Student loan interest deduction. Final regulations, issued May 7, 2004, made the following changes to the rules for deducting student loan interest. These changes apply to interest due and paid on qualified student loans after December 31, 1997.

Longer period allowed for loan disbursement. The 60-day safe harbor for disbursing loan proceeds used to pay qualified education expenses has been increased to 90 days before and 90 days after the academic period to which the expenses relate. See Reasonable period of time for more information.

Interest paid by a third party may be deductible. The person legally obligated to make interest payments on a student loan may be able to deduct interest payments on that loan made by someone else (third party). For more information, see Expenses paid by others.



If you are affected by either of these changes, you may want to file Form 1040X, Amended U.S. Individual In-

come Tax Return, to correct a return you have already filed. Generally, you must file your claim for a refund within 3 years after the date you filed your original return or within 2 years after the date you paid the tax, whichever is later.

Maximum tuition and fees deduction increases to \$4,000. Beginning in 2004, the amount of qualified education expenses you can take into account in figuring your tuition and fees deduction increases from \$3,000 to \$4,000 if your modified adjusted gross income (MAGI) is not more than \$65,000 (\$130,000 if you are married filing jointly). If your MAGI is larger than \$65,000 (\$130,000), but is not more than \$80,000 (\$160,000 if you are married filing jointly), your maximum tuition and fees deduction is \$2,000. No tuition and fees deduction is allowed if your MAGI is larger than \$80,000 (\$160.000).

Introduction

This chapter discusses the education-related adjustments you can deduct in figuring your adjusted gross income.

This chapter covers:

- Educator expenses,
- · Student loan interest deduction, and
- The tuition and fees deduction.

Useful Items

You may want to see:

Publication

□ 970 Tax Benefits for Education

Educator Expenses

If you were an eligible educator in 2004, you can deduct up to \$250 of qualified expenses you paid in 2004. If you and your spouse are filing jointly and both of you were eligible educators, the maximum deduction is \$500. However, neither spouse can deduct more than \$250 of his or her qualified expenses.

Eligible educator. An eligible educator is a kindergarten through grade 12 teacher, instructor, counselor, principal, or aide in a school for at least 900 hours during a school year.

Qualified expenses. Qualified expenses include ordinary and necessary expenses paid in connection with books, supplies, equipment (including computer equipment, software, and services), and other materials used in the classroom. An ordinary expense is one that is common and accepted in your educational field. A necessary expense is one that is helpful and appropriate for your profession as an educator. An expense does not have to be required to be considered necessary.

Qualified expenses do not include expenses for home schooling or for nonathletic supplies for courses in health or physical education.

You must reduce your qualified expenses by the following amounts.

- Tax-free interest on U.S. series EE and I savings bonds (Form 8815). See Figuring the Tax-Free Amount in chapter 10 of Publication 970.
- Tax-free portion of a distribution from a qualified tuition program (QTP). See Figuring the Taxable Portion of a Distribution in chapter 8 of Publication 970.
- Tax-free portion of a distribution from a Coverdell education savings account (ESA). See Figuring the Taxable Portion of a Distribution in chapter 7 of Publication
- Any reimbursements you received for these expenses that were not reported to you in box 1 of your Form W-2.

How the deduction is claimed. To claim the deduction, enter the allowable amount on line 23 of Form 1040, or line 16 of Form 1040A.

Student Loan Interest **Deduction**

Generally, personal interest you pay, other than certain mortgage interest, is not deductible on your tax return. However, if your modified adjusted gross income (MAGI) is less than \$65,000 (\$130,000 if filing a joint return) there is a special deduction allowed for paying interest on a student loan (also known as an education loan) used for higher education. For most taxpayers, MAGI is the adjusted gross income as figured on their federal income tax return before subtracting any deduction for student loan interest. This deduction can reduce the amount of your income subject to tax by up to \$2,500 in 2004. Table 21-1 summarizes the features of the student loan interest deduction.

Table 21-1. Student Loan Interest **Deduction at a Glance**

Do not rely on this table alone. Refer to the text for more details.

Feature	Description	
Maximum benefit	You can decrease your income subject to tax by up to \$2,500.	
Loan qualifications	Your student loan must have been taken out solely to pay qualified education expenses, and cannot be from a related person or made under a qualified employer plan.	
Student qualifications	The student must be	
Time limit on deduction	You can deduct interest paid during the remaining period of your student loan.	
Phaseout	The amount of your deduction depends on your income level.	

Student Loan Interest **Defined**

Student loan interest is interest you paid during the year on a qualified student loan. It includes both required and voluntary interest payments.

Qualified Student Loan

This is a loan you took out solely to pay qualified education expenses (defined later) that were:

• For you, your spouse, or a person who was your dependent (defined in chapter 3) when you took out the loan,

- Paid or incurred within a reasonable period of time before or after you took out the loan, and
- For education provided during an academic period for an eligible student.

Loans from the following sources are not qualified student loans.

- · A related person.
- · A qualified employer plan.

Reasonable period of time. Qualified education expenses are treated as paid or incurred within a reasonable period of time before or after you take out the loan if they are paid with the proceeds of student loans that are part of a federal postsecondary education loan program.

Even if not paid with the proceeds of that type of loan, the expenses are treated as paid or incurred within a reasonable period of time if both of the following requirements are met.

- The expenses relate to a specific academic period, and
- The loan proceeds are disbursed within a period that begins 90 days before the start of that academic period and ends 90 days after the end of that academic period.

If neither of the above situations applies, the reasonable period of time usually is determined based on all the relevant facts and circumstances.

Academic period. An academic period includes a semester, trimester, quarter, or other period of study (such as a summer school session) as reasonably determined by an educational institution. In the case of an educational institution that uses credit hours or clock hours and does not have academic terms, each payment period can be treated as an academic period.

Eligible student. This is a student who was enrolled at least half-time in a program leading to a degree, certificate, or other recognized educational credential.

Enrolled at least half-time. A student was enrolled at least half-time if the student was taking at least half the normal full-time work load for his or her course of study.

The standard for what is half of the normal full-time work load is determined by each eligible educational institution. However, the standard may not be lower than any of those established by the Department of Education under the Higher Education Act of 1965.

Loan from a related person. You cannot deduct interest on a loan you get from a related person. Related persons include:

- · Your spouse,
- Your brothers and sisters,
- · Your half brothers and half sisters,
- Your ancestors (parents, grandparents, etc.),
- Your lineal descendants (children, grandchildren, etc.), and
- Certain corporations, partnerships, trusts, and exempt organizations.

Loan from a qualified employer plan. You cannot deduct interest on a loan made under a qualified employer plan or under a contract purchased under such a plan.

Qualified Education Expenses

Generally, for purposes of the student loan interest deduction, these expenses are the total costs of attending an eligible educational institution, including graduate school. They include amounts paid for the following items.

- · Tuition and fees.
- Room and board.
- Books, supplies, and equipment.
- Other necessary expenses (such as transportation).

The cost of room and board qualifies only to the extent that it is not more than the greater of the following amounts.

- The allowance for room and board, as determined by the eligible educational institution, that was included in the cost of attendance (for federal financial aid purposes) for a particular academic period and living arrangement of the student.
- The actual amount charged if the student is residing in housing owned or operated by the eligible educational institution.

Eligible educational institution. An eligible educational institution is any college, university, vocational school, or other postsecondary educational institution eligible to participate in a student aid program administered by the Department of Education. It includes virtually all accredited, public, nonprofit, and proprietary (privately owned profit-making) postsecondary institutions.

Certain educational institutions located outside the United States also participate in the U.S. Department of Education's Federal Student Aid (FSA) programs. See chapter 4 of Publication 970 for more information.

For purposes of the student loan interest deduction, an eligible educational institution also includes an institution conducting an internship or residency program leading to a degree or certificate from an institution of higher education, a hospital, or a health care facility that offers postgraduate training.

An educational institution must meet the above criteria only during the academic period(s) for which the student loan was incurred. The deductibility of interest on the loan is not affected by the institution's subsequent loss of eligibility.



The educational institution should be able to tell you if it is an eligible educational institution.

Adjustments to qualified education expenses. You must reduce your qualified education expenses by certain tax-free items (such as the tax-free part of scholarships and fellowships). See chapter 4 of Publication 970 for details.

Include As Interest

In addition to simple interest on the loan, certain loan origination fees, capitalized interest, interest on revolving lines of credit, and interest on refinanced student loans can be student loan interest if all other requirements are met.

Loan origination fee. This is a one-time fee charged by the lender for the use of money, which is treated as interest accrued over the life of the loan. This payment cannot be for property or services provided by the lender, such as commitment fees or processing costs.

Capitalized interest. This is unpaid interest on a student loan that is added by the lender to the outstanding principal balance of the loan.

Interest on revolving lines of credit. This interest, which includes interest on credit card debt, is student loan interest if the borrower uses the line of credit (credit card) only to pay qualified education expenses. See *Qualified Education Expenses*, earlier.

Interest on refinanced student loans. This includes interest on both:

- Consolidated loans—loans used to refinance more than one student loan of the same borrower, and
- Collapsed loans—two or more loans of the same borrower that are treated by both the lender and the borrower as one loan.



If you refinance a qualified student loan for more than your original loan and you use the additional amount for any

purpose other than qualified education expenses, you cannot deduct any interest paid on the refinanced loan.

Voluntary interest payments. These are payments made on a qualified student loan during a period when interest payments are not required, such as when the borrower has been granted a deferment or the loan has not yet entered repayment status.

Do Not Include As Interest

You cannot claim a student loan interest deduction for:

- Interest you paid on a loan if under the terms of the loan, you are not legally obligated to make interest payments.
- Loan origination fees that are payments for property or services provided by the lender, such as commitment fees or processing costs.

Can You Claim the Deduction

Generally, you can claim the deduction if all four of the following requirements are met.

- Your filing status is any filing status except married filing separately.
- No one else is claiming an exemption for you on his or her tax return.

- · Your modified adjusted gross income (MAGI) is less than \$65,000 (\$130,000 if you file a joint return). For details on figuring your MAGI, see chapter 4 of Publication 970.
- You paid interest on a qualified student loan.

Expenses paid by others. If you are the person legally obligated to make interest payments and someone else makes a payment of interest on your behalf, you are treated as receiving the payments from the other person and, in turn, paying the interest. See chapter 4 of Publication 970 for more information.

No Double Benefit Allowed

You cannot deduct as interest on a student loan any amount you can deduct under any other provision of the tax law (for example, home mortgage interest).

Who Can Claim a **Dependent's Expenses**

You can deduct interest paid on a student loan for your dependent only if you:

- · Are legally obligated to make the interest payments.
- Actually made the payments during the tax vear, and
- Claim an exemption for your dependent on your tax return.

You are not considered to have made student loan interest payments actually made by your dependent, regardless of whether your dependent is legally liable for the loan.

How Much Can You Deduct

Your student loan interest deduction for 2004 is generally the smaller of:

- \$2,500, or
- The interest you paid in 2004.

The amount determined above is phased out (gradually reduced) if your MAGI is between \$50,000 and \$65,000 (\$100,000 and \$130,000 if you file a joint return). You cannot take a student loan interest deduction if your MAGI is \$65,000 or more (\$130,000 or more if you file a joint return). For details on figuring your MAGI, see chapter 4 of Publication 970.

How Do You Figure the **Deduction**

Generally, you figure the deduction using the Student Loan Interest Deduction Worksheet in the Form 1040 or Form 1040A instructions. However, if you are filing Form 2555, 2555-EZ, or 4563, or you are excluding income from sources within Puerto Rico, you must complete Worksheet 4-1 in chapter 4 of Publication 970.

To help you figure your student loan interest deduction, you should receive Form 1098-E, Student Loan Interest Statement. Generally, an institution (such as a bank or governmental agency) that received interest payments of \$600 or more during 2004 on one or more qualified student loans must send Form 1098-E (or acceptable substitute) to each borrower by January 31, 2005.

For qualified student loans taken out before September 1, 2004, the institution is required to include on Form 1098-E only payments of stated interest. Other interest payments, such as certain loan origination fees and capitalized interest, may not appear on the form you receive. However, if you pay qualifying interest that is not included on Form 1098-E, you can also deduct those amounts. For information on allocating payments between interest and principal, see chapter 4 of Publication 970.

To claim the deduction, enter the allowable amount on line 26 (Form 1040), or line 18 (Form 1040A).

Tuition and Fees Deduction

You may be able to deduct qualified education expenses paid during the year for yourself, your spouse, or a dependent. You cannot claim this deduction if your filing status is married filing separately or if another person can claim an exemption for you as a dependent on his or her tax return. The qualified expenses must be for higher education, as explained later under What Expenses Qualify.

The tuition and fees deduction can reduce your income subject to tax by up to \$4,000. It is available through 2005.

Table 21-2 summarizes the features of the tuition and fees deduction.



You may be able to take a credit for your education expenses instead of a deduction. You can choose the one

that will give you the lower tax. See chapter 37 for details about the credit.

Can You Claim the **Deduction**

The following rules will help you determine if you can claim the tuition and fees deduction.

Who Can Claim the Deduction

Generally, you can claim the tuition and fees deduction if all three of the following requirements are met.

- 1. You paid qualified education expenses of higher education.
- 2. You paid the education expenses for an eligible student.
- 3. The eligible student is yourself, your spouse, or a dependent for whom you claim an exemption (defined in chapter 3) on your tax return.

Qualified education expenses are defined in the next column under What Expenses Qualify. Eligible students are defined later under Who Is an Eligible Student.

Who Cannot Take the Deduction

You cannot take the tuition and fees deduction if any of the following apply.

- Your filing status is married filing separately.
- Another person can claim an exemption for you as a dependent on his or her tax return. You cannot take the deduction even if the other person does not actually claim that exemption.
- Your modified adjusted gross income (MAGI) is more than \$80,000 (\$160,000 if filing a joint return).
- You were a nonresident alien for any part of the year and did not elect to be treated as a resident alien for tax purposes. More information on nonresident aliens can be found in Publication 519, U.S. Tax Guide for Aliens.
- You or anyone else claims a Hope or lifetime learning credit in 2004 with respect to expenses of the student for whom the qualified education expenses were paid.

Table 21-2. Tuition and Fees **Deduction at a Glance**

Do not rely on this table alone. Refer to the text for more details.

Question	Answer
What is the maximum benefit?	You can decrease your income subject to tax by up to \$4,000.
Where is the deduction taken?	As an adjustment to income on Form 1040, line 23, or 1040A, line 16.
For whom must the expenses be paid?	A student enrolled in an eligible educational institution who is either: • you, • your spouse, or • your dependent for whom you claim an exemption.
What tuition and fees are deductible?	Tuition and fees required for enrollment or attendance at an eligible postsecondary educational institution, but not including personal, living, or family expenses, such as room and board.

What Expenses Qualify

The tuition and fees deduction is based on qualified education expenses you pay for yourself, your spouse, or a dependent for whom you claim an exemption on your tax return. Generally, the deduction is allowed for qualified education expenses paid in 2004 in connection with enrollment at an institution of higher education during 2004 or for an academic period (defined earlier

under Student Loan Interest Deduction) beginning in 2004 or in the first 3 months of 2005.

Payments with borrowed funds. You can claim a tuition and fees deduction for qualified education expenses paid with the proceeds of a loan. You use the expenses to figure the deduction for the year in which the expenses are paid, not the year in which the loan is repaid. Treat loan payments sent directly to the educational institution as paid on the date the institution credits the student's account.

Student withdraws from class(es). You can claim a tuition and fees deduction for qualified education expenses not refunded when a student withdraws.

Qualified Education Expenses

For purposes of the tuition and fees deduction, qualified education expenses are tuition and certain related expenses required for enrollment or attendance at an eligible educational institution.

Eligible educational institution. An eligible educational institution is any college, university, vocational school, or other postsecondary educational institution eligible to participate in a student aid program administered by the Department of Education. It includes virtually all accredited, public, nonprofit, and proprietary (privately owned profit-making) postsecondary institutions. The educational institution should be able to tell you if it is an eligible educational institution.

Certain educational institutions located outside the United States also participate in the U.S. Department of Education's Federal Student Aid (FSA) programs. See chapter 6 of Publication 970 for more information.

Related expenses. Student-activity fees and fees for course-related books, supplies, and equipment are included in qualified education expenses only if the fees and expenses must be paid to the institution as a condition of enrollment or attendance.

No Double Benefit Allowed

You cannot do any of the following.

- Deduct qualified education expenses you deduct under any other provision of the law, for example, as a business expense,
- Deduct qualified education expenses for a student on your income tax return if you or anyone else claims a Hope or lifetime learning credit for that same student in the same year,
- Deduct qualified education expenses that have been used to figure the tax-free portion of a distribution from a Coverdell education savings account (ESA) or a qualified tuition program (QTP). For a QTP, this applies only to the amount of tax-free earnings that were distributed, not to the recovery of contributions to the program. See Figuring the Taxable Portion of a Distribution in chapter 7 (Coverdell ESA) and in chapter 8 (QTP) of Publication 970.

- Deduct qualified education expenses that have been paid with tax-free interest on U.S. savings bonds (Form 8815). See Figuring the Tax-Free Amount in chapter 10 of Publication 970.
- Deduct qualified education expenses that have been paid with tax-free scholarship, grant, or employer-provided educational assistance. See the following section on Adjustments to qualified education expenses.

Adjustments to qualified education expenses. If you paid qualified education expenses with certain tax-free funds, you cannot claim a deduction for those amounts. You must reduce the qualified expenses by the amount of any tax-free educational assistance and refunds you received.

Tax-free educational assistance. This includes:

- Tax-free part of scholarships and fellowships (see chapter 1 of Publication 970),
- Pell grants (see chapter 1 of Publication 970),
- Employer-provided educational assistance (see chapter 11 of Publication 970),
- Veterans' educational assistance (see chapter 1 of Publication 970), and
- Any other nontaxable (tax-free) payments (other than gifts or inheritances) received as educational assistance.

Refunds. Qualified education expenses do not include expenses for which you, or someone else who paid qualified education expenses on behalf of a student, receive a refund. (For information on expenses paid by a dependent student or third party, see *Who Can Claim a Dependent's Expenses*, later.)

If a refund of expenses paid in 2004 is received before you file your tax return for 2004, simply reduce the amount of the expenses paid by the amount of the refund received. If the refund is received after you file your 2004 tax return, see *When Must the Deduction Be Repaid (Recaptured)*, in chapter 6 of Publication 970.

You are considered to receive a refund of expenses when an eligible educational institution refunds loan proceeds to the lender on behalf of the borrower. Follow the above instructions according to when you are considered to receive the refund.

Amounts that do not reduce qualified education expenses. Do not reduce qualified education expenses by amounts paid with funds the student receives as:

- Payment for services, such as wages,
- · A loan,
- A gift,
- An inheritance, or
- A withdrawal from the student's personal savings.

Do not reduce the qualified education expenses by any scholarship or fellowship reported as income on the student's tax return in the following situations.

- The use of the money is restricted to costs of attendance (such as room and board) other than qualified education expenses.
- The use of the money is not restricted and is used to pay education expenses that are not qualified (such as room and board).

Expenses That Do Not Qualify

Qualified education expenses do not include amounts paid for:

- Insurance,
- Medical expenses (including student health fees),
- · Room and board,
- Transportation, or
- Similar personal, living, or family expenses.

This is true even if the amount must be paid to the institution as a condition of enrollment or attendance.

Sports, games, hobbies, and noncredit courses. Qualified education expenses generally do not include expenses that relate to any course of instruction or other education that involves sports, games or hobbies, or any noncredit course. However, if the course of instruction or other education is part of the student's degree program, these expenses can qualify.

Comprehensive or bundled fees. Some eligible educational institutions combine all of their fees for an academic period into one amount. If you do not receive or do not have access to an allocation showing how much you paid for qualified education expenses and how much you paid for personal expenses, such as those listed above, contact the institution. The institution is required to make this allocation and provide you with the amount you paid (or were billed) for qualified education expenses on Form 1098-T, Tuition Statement. See *How Do You Figure the Deduction*, later, for more information about Form 1098-T.

Who Is an Eligible Student

For purposes of the tuition and fees deduction, an eligible student is a student who is enrolled in one or more courses at an eligible educational institution. The student must have either a high school diploma or a General Educational Development (GED) credential.

Who Can Claim a Dependent's Expenses

Generally, to claim the tuition and fees deduction for qualified education expenses for a dependent, you must:

- Have paid the expenses, and
- Claim an exemption for the student as a dependent.

Table 21-3 summarizes who can claim the deduction.

Table 21-3. Who Can Claim a Dependent's Expenses?

Do not rely on this table alone. See Who Can Claim a Dependent's Expenses in chapter 6 of Publication 970.

6 of Publication 970.				
IF your dependent is an eligible student and you	AND	THEN		
claim an exemption for your dependent	you paid all qualified education expenses for your dependent	only you can deduct the qualified education expenses that you paid. Your dependent cannot take a deduction.		
claim an exemption for your dependent	your dependent paid all qualified education expenses	no one is allowed to take a deduction.		
do not claim an exemption for your dependent, but are eligible to	you paid all qualified education expenses	no one is allowed to take a deduction.		
do not claim an exemption for your dependent, but are eligible to	your dependent paid all qualified education expenses	no one is allowed to take a deduction.		
are not eligible to claim an exemption for your dependent	you paid all qualified education expenses	only your dependent can deduct the amount you paid. The amount you paid is treated as a gift to your dependent.		
are not eligible to claim an exemption for your dependent	your dependent paid all qualified education expenses	only your dependent can take a deduction.		

How Much Can You Deduct

The maximum tuition and fees deduction in 2004 is \$4,000, \$2,000, or \$0, depending on the amount of your modified adjusted gross income (MAGI). For details on figuring your MAGI, see chapter 6 of Publication 970.

How Do You Figure the Deduction

Generally, you figure the deduction using the Tuition and Fees Deduction Worksheet in the Form 1040 or Form 1040A instructions. How-

ever, if you are filing Form 2555, Form 2555-EZ, or Form 4563, or if you exclude income from sources within Puerto Rico, you must complete the worksheet in chapter 6 of Publication 970.

To help you figure your tuition and fees deduction, you should receive Form 1098-T, Tuition Statement. Generally, an eligible educational institution (such as a college or university) must send Form 1098-T (or acceptable substitute) to each enrolled student by January 31, 2005.

To claim the deduction, enter the allowable amount on Form 1040, line 27, or Form 1040A,

Part Five.

Standard Deduction and Itemized Deductions

After you have figured your adjusted gross income, you are ready to subtract the deductions used to figure taxable income. You can subtract either the standard deduction or itemized deductions. Itemized deductions are deductions for certain expenses that are listed on Schedule A (Form 1040). The ten chapters in this part discuss the standard deduction, each itemized deduction, and the limit on some of your itemized deductions if your adjusted gross income exceeds certain amounts. See chapter 22 for the factors to consider when deciding whether to subtract the standard deduction or itemized deductions. Figure 2, Finding Schedule A Information in Publication 17, below, shows you where the items found on Schedule A are discussed in this publication.

SCHEDULES AAB Form 1040			Figure 2—Finding Schedule A Information Questions about what to put on a line? Help is on the			
Secondaries	SCHEDULE	S A8			\vdash	OMB No. 1545-0074
Medical and Caution. Do not include expenses reimbursed or paid by others. 1 153 Medical and dental expenses (see page A-2) 1 153 Multiply line 2 by 7.5% (175). 3 Multiply line 3 line 2 by 7.5% (175). 3 Multiply line 3 line 2 by 1.5% (175). 4 Multiply line 3 line 2 by 1.5% (175). 4 Multiply line 3 line 2 by 1.5% (175). 4 Multiply line 2 by 1.5% (175). 5 Multiply line 2 by 2 by 1.5% (175). 5 Multiply line 2 by 2 by 1.5% (175). 5 Multiply line 2 by 2 by 1.5% (175). 5 Multiply line 2 by 2 by 1.5% (175). 5 Multiply line 2 by 2 by 1.5% (175). 5 Multiply line 2 by 2 by 1.5% (175). 5 Multiply line 2 by 2 by 1.5% (175). 5 Multiply line 2 by 2 by 1.5% (175). 5 Multiply line 2 by 2 by 1.5% (175). 5 Multiply line 2 by 2 by 1.5% (175). 5 Multiply line 2 by 2 by 1.5% (175). 5 Multiply line 2 by 2 by 1.5% (175). 5 Multiply line 2 by 2 by 1.5% (175). 5 Multiply line 1 by 1.5% amount 1 by 1.5% amount 1 by 1.5% amount 1			(Schedule B is on back)			<u> </u>
Medical and hedical and dental expenses reimbursed or paid by others. I Medical and dental expenses (see page A-2)	Department of the Ti nternal Revenue Ser	reasury rvice	(99) ► Attach to Form 1040. ► See Instructions for Sch	edules A and B (Form 1040)).	Sequence No. 07
Debatal and dental expenses (see page A-2)	Name(s) shown or	n Form	1040		You	r social security numb
Dental 2	Medical			(450)		
Expenses 3				1 (153)		
Subtract line 3 from line 1. If line 3 is more than line 1, enter -0				3		
See	Expenses				4	
See Bage A-2 6 Real estate taxes (see page A-2 7 6 6 6 6 6 6 6 6 6		5		5 (159)		
Real estate taxes (see page A-3). 6 (160 7 (162) 8 (161) 7 Personal property taxes 7 Personal page A-4 Personal and show that person's name, identifying no., and address 11 (167						
7 Personal property taxes 7 162 8 Other taxes. List type and amount ▶		6		6 (160)		
Interest You Paid Home mortgage interest and points reported to you on Form 1098 10 1632 11 11 167 12 165 12 165 13 169 14 167 165 165 170		7		7 (162)		
More mortgage interest and points reported to you on Form 1098 10 (163)		8	Other taxes. List type and amount ▶	0 (484)		
Interest You Paid 11 Home mortgage interest and points reported to you on Form 1098 10 (163) Home mortgage interest not reported to you on Form 1098. If paid to the person from whom you bought the home, see page A-4 and show that person's name, identifying no., and address ▶ Note		9	Add lines 5 through 8	8 (161)	a	
You Paid See Dage A-3 See Dage A-4 And show that person's name, identifying no., and address Defended to the person from whom you bought the home, see page A-4 And show that person's name, identifying no., and address Defended to the person from whom you bought the home, see page A-4 And show that person's name, identifying no., and address Defended to the person from whom you bought the home, see page A-4 The person of the page A-5 The page A-4 The page A-5 The page A-4 The page A-4 The page A-5 The page A-4 The page A-5 The person and the page A-5 The pag	Interest			10 (163)		
to the person from whom you bought the home, see page A-4 and show that person's name, identifying no., and address ▶ Note. Personal interest is not deductible. 12 Points not reported to you on Form 1098. See page A-4 for special rules investment interest. Attach Form 4952 if required. (See page A-4). Add lines 10 through 13						
Note Personal interest is not to provide to you on Form 1098. See page A-4 for special rules 12 165 12 165 12 165 12 165 12 165 13 169 14 14 167 15 15 16 16 16 16 16 16			to the person from whom you bought the home, see page A-4			
Note Personal 12 Points not reported to you on Form 1098. See page A-4 for special rules for	page A-3.)					
Personal interest is not reported to you on Form 1098. See page A-4 for special rules 13 Investment interest. Attach Form 4952 if required. (See page A-4). 14 Add lines 10 through 13	Note			11 (167)		
13	Personal interest is	12	Points not reported to you on Form 1098. See page A-4			
Add lines 10 through 13		13	Investment interest. Attach Form 4952 if required. (See			
Charity If you made a plenefit for it, see page A-4. You must attach Form 8283 if over \$500 Carryover from prior year Add lines 15 through 17 Casualty and Theft Losses 19 Casualty or theft loss(es). Attach Form 4684. (See page A-5.) 19 Casualty or theft loss(es). Attach Form 2106 or 2106-EZ of required. (See page A-6.) Miscellaneous Deductions 21 Tax preparation fees. 22 Other expenses—investment, safe deposit box, etc. List type and amount 13 Casualty or theft loss(es). Attach Form 2106 or 2106-EZ of the required. (See page A-6.) Miscellaneous Deductions 21 Tax preparation fees. 22 Other expenses—investment, safe deposit box, etc. List type and amount 23 Add lines 20 through 22 24 Enter amount from Form 1040, line 37 Casualty or theft loss(es). Attach Form 2106 or 2106-EZ of the page A-6.) Casualty or theft loss(es). Attach Form 2106 or 2106-EZ of the page A-6.) Miscellaneous Deductions 25 Carryover from prior year Add lines 20 through 22 26 Cother expenses—investment, safe deposit box, etc. List type and amount 27 Casualty or theft loss(es). Attach Form 4684. (See page A-5.) 19 17 18 18 17 17 17 17 17 17 17		14			14	
see page A-4. You must attach Form 8283 if over \$500		15		15 (170)		
17 176 18 18 18 19 18 18 19 19		16		40 (476)		
See page A-4. 18 Add lines 15 through 17 18 Casualty and Theft Losses 19 Casualty or theft loss(es). Attach Form 4684. (See page A-5.) 19 178		17				
Casualty and Theft Losses 19 Casualty or theft loss(es). Attach Form 4684. (See page A-5.) 19 178	see page A-4.				18	
Unreimbursed employee expenses—job travel, union dues, job education, etc. Attach Form 2106 or 2106-EZ if required. (See page A-6.) ► Miscellaneous Deductions 21		19	Casualty or theft loss(es) Attach Form 4684 (See page A	N-5)		(178)
and Miost Other if required. (See page A-6.) ▶ See 22					13	
Miscellaneous Deductions 20 (184) 21 Tax preparation fees. 21 (209) (See page A-5.) 22 Other expenses—investment, safe deposit box, etc. List type and amount ▶ 22 (209) 23 Add lines 20 through 22 23 (209) 24 Enter amount from Form 1040, line 37 (24) 25 Multiply line 24 by 2% (02) 25 (02) 26 Subtract line 25 from line 23. If line 25 is more than line 23, enter -0- 26 (01) Other Plant of the color of the colo	and Most		dues, job education, etc. Attach Form 2106 or 2106-EZ			
Deductions 20 (184) 21 Tax preparation fees. 21 (209) (See page A-5.) 22 Other expenses—investment, safe deposit box, etc. List type and amount ▶ 22 (209) 23 Add lines 20 through 22 23 (209) 24 Enter amount from Form 1040, line 37 (24) 25 Multiply line 24 by 2% (02) 25 Subtract line 25 from line 23. If line 25 is more than line 23, enter -0- 26 Other—from list on page A-6. List type and amount ▶ Miscellaneous Deductions 28 Is Form 1040, line 37, over \$142,700 (over \$71,350 if married filing separately)? 27 (21) Total 28 Is Form 1040, line 37, over \$142,700 (over \$71,350 if married filing separately)? 28 Itemized Deductions for limited. Add the amounts in the far right column for lines 4 through 27. Also, enter this amount on Form 1040, line 39. 28 (21)						
(See page A-5.) 22 Other expenses—investment, safe deposit box, etc. List type and amount ▶				20 184		
type and amount 22		21	Tax preparation fees	21 (209)		
22 209 23 Add lines 20 through 22 24 Enter amount from Form 1040, line 37 24		22				
Add lines 20 through 22	page A-5.)			22 (209)		
24 Enter amount from Form 1040, line 37 24		23				
25 Multiply line 24 by 2% (.02)						
Other 27 Miscellaneous Deductions 27 Total 28 Is Form 1040, line 37, over \$142,700 (over \$71,350 if married filing separately)? Itemized Deductions No. Your deduction is not limited. Add the amounts in the far right column for lines 4 through 27. Also, enter this amount on Form 1040, line 39.		25	Multiply line 24 by 2% (.02)			
Miscellaneous Deductions 27 21 Total 28 Is Form 1040, line 37, over \$142,700 (over \$71,350 if married filing separately)? Itemized Deductions No. Your deduction is not limited. Add the amounts in the far right column for lines 4 through 27. Also, enter this amount on Form 1040, line 39.	Other				26	
Total 28 Is Form 1040, line 37, over \$142,700 (over \$71,350 if married filing separately)? Itemized Deductions No. Your deduction is not limited. Add the amounts in the far right column for lines 4 through 27. Also, enter this amount on Form 1040, line 39.	Miscellaneous		Other—from list on page A-6. List type and amount		27	(210)
Itemized Deductions No. Your deduction is not limited. Add the amounts in the far right column for lines 4 through 27. Also, enter this amount on Form 1040, line 39.		28	Is Form 1040 line 37 over \$142 700 (over \$71 350 if may	rried filing separately)?		(2.0)
Deductions for lines 4 through 27. Also, enter this amount on Form 1040, line 39.		20		١.		
					28	(215)
Tes. Four deduction may be inflined. See page A-6 for the amount to enter.			☐ Yes. Your deduction may be limited. See page A-6 for the			
For Paperwork Reduction Act Notice, see Form 1040 instructions. Cat. No. 11330X Schedule A (Form 1040)	For Danasus-l	, Dod.	uction Act Notice see Form 1040 instructions	rt No. 11220V	Chod	ule A (Form 1040) 0

22.

Standard **Deduction**

What's New

Increase in standard deduction. The standard deduction for most taxpayers who do not itemize deductions on Schedule A of Form 1040 is higher in 2004 than it was in 2003. The amount depends on your filing status. There are tables at the end of this chapter to help you figure your standard deduction for 2004.

Introduction

This chapter discusses:

- How to figure the amount of your standard deduction,
- The standard deduction for dependents, and
- · Who should itemize deductions.

Most taxpayers have a choice of either taking a standard deduction or itemizing their deductions. The standard deduction is a dollar amount that reduces the amount of income on which you are taxed.

The standard deduction is a benefit that eliminates the need for many taxpayers to itemize actual deductions, such as medical expenses, charitable contributions, and taxes, on Schedule A of Form 1040. The standard deduction is higher for taxpayers who are 65 or older or blind. If you have a choice, you should use the method that gives you the lower tax.



You benefit from the standard deduction if your standard deduction is more than the total of your allowable item-

ized deductions.

Persons not eligible for the standard deduction. Your standard deduction is zero and you should itemize any deductions you have if:

- You are married and filing a separate return, and your spouse itemizes deductions.
- You are filing a tax return for a short tax year because of a change in your annual accounting period, or
- You are a nonresident or dual-status alien during the year. You are considered a dual-status alien if you were both a nonresident and resident alien during the year.

Note. If you are a nonresident alien who is married to a U.S. citizen or resident at the end of the year, you can choose to be treated as a U.S. resident. (See Publication 519, U.S. Tax Guide for Aliens.) If you

make this choice, you can take the standard deduction.



If an exemption for you can be claimed on another person's return (such as your parents' return), your standard

deduction may be limited. See Standard Deduction for Dependents, later.

Standard Deduction Amount

The standard deduction amount depends on your filing status, whether you are 65 or older or blind, and whether an exemption can be claimed for you by another taxpayer. Generally, the standard deduction amounts are adjusted each year for inflation. The standard deduction amounts for most taxpayers for 2004 are shown in Table

Decedent's final return. The amount of the standard deduction for a decedent's final tax return is the same as it would have been had the decedent continued to live. However, if the decedent was not 65 or older at the time of death, the higher standard deduction for age cannot be claimed.

Higher Standard Deduction for Age (65 or Older)

If you do not itemize deductions, you are entitled to a higher standard deduction if you are age 65 or older at the end of the year. You are considered 65 on the day before your 65th birthday. Therefore, you can take a higher standard deduction for 2004 if you were born before January 2 1940

Use Table 22-2 to figure the standard deduction amount.

Higher Standard Deduction for Blindness

If you are blind on the last day of the year and you do not itemize deductions, you are entitled to a higher standard deduction as shown in Table 22-2. You qualify for this benefit if you are totally or partly blind.

Partly blind. If you are partly blind, you must get a certified statement from an eye doctor or registered optometrist that:

- You cannot see better than 20/200 in the better eye with glasses or contact lenses, or
- Your field of vision is not more than 20 degrees.

If your eye condition will never improve beyond these limits, the statement should include this fact. You must keep the statement in your records

If your vision can be corrected beyond these limits only by contact lenses that you can wear only briefly because of pain, infection, or ulcers, you can take the higher standard deduction for blindness if you otherwise qualify.

Spouse 65 or Older or Blind

You can take the higher standard deduction if your spouse is age 65 or older or blind and:

- You file a joint return, or
- You file a separate return and can claim an exemption for your spouse because your spouse had no gross income and an exemption for your spouse could not be claimed by another taxpayer.



You cannot claim the higher standard deduction for an individual other than yourself and your spouse.

Examples

The following examples illustrate how to determine your standard deduction using Tables 22-1 and 22-2.

Example 1. Larry, 46, and Donna, 33, are filing a joint return for 2004. Neither is blind. They decide not to itemize their deductions. They use Table 22-1. Their standard deduction is \$9,700.

Example 2. Assume the same facts as in Example 1, except that Larry is blind at the end of 2004. Larry and Donna use Table 22-2. Their standard deduction is \$10,650.

Example 3. Bill, 72, and Terry, 66, are filing a joint return for 2004. Neither is blind. They decide not to itemize their deductions. They use Table 22-2. Their standard deduction is \$11,600.

Standard Deduction for Dependents

The standard deduction for an individual for whom an exemption can be claimed on another person's tax return is generally limited to the greater of:

- \$800, or
- The individual's earned income for the year plus \$250 (but not more than the regular standard deduction amount, generally \$4,850).

However, if the individual is 65 or older or blind, the standard deduction may be higher.

If an exemption for you (or your spouse if you are filing jointly) can be claimed on someone else's return, use Table 22-3 to determine your standard deduction.

Earned income defined. Earned income is salaries, wages, tips, professional fees, and other amounts received as pay for work you actually perform.

For purposes of the standard deduction, earned income also includes any part of a schol-

arship or fellowship grant that you must include in your gross income. See *Scholarship and Fellowship Grants* in chapter 1 of Publication 970 for more information on what qualifies as a scholarship or fellowship grant.

Example 1. Michael is single. His parents claim an exemption for him on their 2004 tax return. He has interest income of \$780 and wages of \$150. He has no itemized deductions. Michael uses Table 22-3 to find his standard deduction. He enters \$150 (his earned income) on line 1, \$400 (\$150 plus \$250) on line 3, \$800 (the larger of \$400 and \$800) on line 5, and \$4,850 on line 6. The amount of his standard deduction, on line 7a, is \$800 (the smaller of \$800 and \$4,850).

Example 2. Joe, a 22-year-old full-time college student, is claimed on his parents' 2004 tax return. Joe is married and files a separate return. His wife does not itemize deductions on her separate return.

Joe has \$1,500 in interest income and wages of \$3,800. He has no itemized deductions. Joe finds his standard deduction by using Table 22-3. He enters his earned income, \$3,800, on line 1. He adds lines 1 and 2 and enters \$4,050 on line 3. On line 5 he enters \$4,050, the larger of lines 3 and 4. Since Joe is married filing a separate return, he enters \$4,850 on line 6. On line 7a he enters \$4,050 as his standard deduction because it is smaller than \$4,850, the amount on line 6.

Example 3. Amy, who is single, is claimed on her parents' 2004 tax return. She is 18 years old and blind. She has interest income of \$1,300 and wages of \$2,900. She has no itemized deductions. Amy uses Table 22-3 to find her standard deduction. She enters her wages of \$2,900

on line 1. She adds lines 1 and 2 and enters \$3,150 on line 3. On line 5 she enters \$3,150, the larger of lines 3 and 4. Since she is single, Amy enters \$4,850 on line 6. She enters \$3,150 on line 7a. This is the smaller of the amounts on lines 5 and 6. Because she checked one box in the top part of the worksheet, she enters \$1,200 on line 7b. She then adds the amounts on lines 7a and 7b and enters her standard deduction of \$4,350 on line 7c.

Who Should Itemize

You should itemize deductions if your total deductions are more than the standard deduction amount. Also, you should itemize if you do not qualify for the standard deduction, as discussed earlier under *Persons not eligible for the standard deduction*.

You should first figure your itemized deductions and compare that amount to your standard deduction to make sure you are using the method that gives you the greater benefit.



You may be subject to a limit on some of your itemized deductions if your adjusted gross income (AGI) is more than

\$142,700 (\$71,350 if you are married filing separately). See chapter 31 and the instructions for Schedule A (Form 1040), line 28, for more information on figuring the correct amount of your itemized deductions.

When to itemize. You may benefit from itemizing your deductions on Schedule A (Form 1040) if you:

 Do not qualify for the standard deduction, or the amount you can claim is limited,

- Had large uninsured medical and dental expenses during the year,
- Paid interest and taxes on your home,
- Had large unreimbursed employee business expenses or other miscellaneous deductions.
- Had large uninsured casualty or theft losses.
- Made large contributions to qualified charities, or
- Have total itemized deductions that are more than the standard deduction to which you otherwise are entitled.

These deductions are explained in chapters 23-30.

If you decide to itemize your deductions, complete Schedule A and attach it to your Form 1040. Enter the amount from Schedule A, line 28, on Form 1040, line 39.

Electing to itemize for state tax or other purposes. Even if your itemized deductions are less than the amount of your standard deduction, you can elect to itemize deductions on your federal return rather than take the standard deduction. You may want to do this, for example, if the tax benefit of being able to itemize your deductions on your state tax return is greater than the tax benefit you lose on your federal return by not taking the standard deduction. To make this election, you must enter "IE" (itemized elected) on the dotted line next to line 39 (Form 1040).

Table 22-1. Standard Deduction Chart for Most People*

If Your Filing Status is	Your Standard Deduction is
Single or Married filing separate return	\$4,850
Married filing joint return or Qualifying widow(er) with dependent child	9,700
Head of household	7,150

^{*}Do not use this chart if you were 65 or older or blind, or if someone else can claim an exemption for you (or your spouse if married filing jointly). Use Table 22-2 or 22-3 instead.

Table 22-2. Standard Deduction Chart for People Age 65 or Older or Blind*

Check the correct number of boxes below. Then go to the chart.				
You	65 or older \square	Blind \square		
Your spouse, if claiming spouse's exemption	65 or older □	Blind 🗆		
Total number of boxes	you checked 🗀			
IF your filing status is	AND the number in the box above is	THEN your standard deduction is		
Single	1	\$6,050		
	2	7,250		
Married filing joint	1	10,650		
return or Qualifying	2	11,600		
widow(er) with	3	12,550		
dependent child	4	13,500		
Married filing	1	5,800		
separate return	2	6,750		
	3	7,700		
	4	8,650		
Head of household	1	8,350		
	2	9,550		

^{*}If someone else can claim an exemption for you (or your spouse if married filing jointly), use Table 22-3, instead.

Changing your mind. If you do not itemize your deductions and later find that you should have itemized — or if you itemize your deductions and later find you should not have — you can change your return by filing Form 1040X, Amended U.S. Individual Income Tax Return. See Amended Returns and Claims for Refund in chapter 1 for more information on amended returns.

CAUTION

If you are married filling a separate return and your spouse itemizes deductions, or if you are a dual-status alien, you cannot take the standard deduction even if you were 65 or older or blind.

Table 22-3. Standard Deduction Worksheet for Dependents*

If you were 65 or older or blind, check the correct number of boxes below. Then go to the worksheet.				
You	65 or older \Box	Blind		
spou	spouse, if claiming 65 or older se's exemption	Blind		
Total	number of boxes you checked			
1.	Enter your earned income (defined below). If none, enter $-0-$.	1		
2.	Additional amount	2	\$250	
3.	Add lines 1 and 2.	3		
4.	Minimum amount.	4	\$800	
5.	Enter the larger of line 3 or line 4.	5		
6.	Enter the amount shown below for your filing status. Single or Married filing separately— \$4,850	6		
•	Married filing jointly or Qualifying widow(er) with dependent child—\$9,700			
•	Head of household—\$7,150			
7. St	andard deduction.			
a.	Enter the smaller of line 5 or line 6. If under 65 and not blind, stop here. This is your standard deduction. Otherwise, go on to line 7b.	7a		
b.	If 65 or older or blind, multiply \$1,200 (\$950 if married or qualifying widow(er) with dependent child) by the number in the box above.	7b		
c.	Add lines 7a and 7b. This is your standard deduction for 2004.	7c		

Earned income includes wages, salaries, tips, professional fees, and other compensation received for personal services you performed. It also includes any amount received as a scholarship that you must include in your income.

Married persons who filed separate returns. You can change methods of taking deductions only if you and your spouse both make the same changes. Both of you must file a consent to assessment for any additional tax either one may owe as a result of the change.

You and your spouse can use the method that gives you the lower total tax, even though

one of you may pay more tax than you would have paid by using the other method. You both must use the same method of claiming deductions. If one itemizes deductions, the other should itemize because he or she will not qualify for the standard deduction. (See *Persons not eligible for the standard deduction*, earlier.)

^{*}Use this worksheet only if someone else can claim an exemption for you (or your spouse if married filing jointly).

23.

Medical and **Dental Expenses**

What's New

Standard mileage rate. The standard mileage rate allowed for out-of-pocket expenses for a car when you use it for medical reasons is 14 cents a mile for 2004. See *Transportation* under *What Expenses Are Includible*.

Health Savings Accounts (HSAs). Beginning in 2004, you may be able to make tax-deductible contributions to a health savings account to pay qualified medical expenses. Health savings accounts are discussed in Publication 969, Health Savings Accounts and Other Tax-Favored Health Plans.

Reminders

Health coverage tax credit. There is a credit for health insurance premiums paid by certain workers who are displaced by foreign trade or who are receiving a pension from the Pension Benefit Guaranty Corporation. For more information, see *Health Coverage Tax Credit* in chapter 39.

Introduction

This chapter will help you determine:

- What medical expenses are,
- What expenses you can include this year,
- How much of the expenses you can deduct,
- Whose medical expenses you can include,
- What medical expenses are includible,
- · How you treat reimbursements,
- How to report the deduction on your tax return,
- How to report impairment-related work expenses, and
- How to report health insurance costs if you are self-employed.

Useful Items

You may want to see:

Publications

- ☐ 502 Medical and Dental Expenses
- ☐ 969 Health Savings Accounts and Other Tax-Favored Health Plans

Form (and Instructions)

☐ Schedule A (Form 1040) Itemized Deductions

What Are Medical Expenses?

Medical expenses are the costs of diagnosis, cure, mitigation, treatment, or prevention of disease, and the costs for treatments affecting any part or function of the body. They include the costs of equipment, supplies, and diagnostic devices needed for these purposes.

Medical care expenses must be primarily to alleviate or prevent a physical or mental defect or illness. Medical expenses include dental expenses. Do not include expenses that are merely beneficial to general health, such as vitamins or a vacation.

Medical expenses include the premiums you pay for insurance that covers the expenses of medical care, and the amounts you pay for transportation to get medical care. Medical expenses also include amounts paid for qualified long-term care services and limited amounts paid for any qualified long-term care insurance contract.

What Expenses Can You Include This Year?

You can include only the medical and dental expenses you paid this year, regardless of when the services were provided. If you pay medical expenses by check, the day you mail or deliver the check generally is the date of payment. If you use a "pay-by-phone" or "online" account to pay your medical expenses, the date reported on the statement of the financial institution showing when payment was made is the date of payment. If you use a credit card, include medical expenses you charge to your credit card in the year the charge is made, not when you actually pay the amount charged.

Separate returns. If you and your spouse live in a noncommunity property state and file separate returns, each of you can include only the medical expenses each actually paid. Any medical expenses paid out of a joint checking account in which you and your spouse have the same interest are considered to have been paid equally by each of you, unless you can show otherwise.

Community property states. If you and your spouse live in a community property state and file separate returns, any medical expenses paid out of community funds are divided equally. Each of you should include half the expenses. If medical expenses are paid out of the separate funds of one spouse, only the spouse who paid the medical expenses can include them. If you live in a community property state, are married, and file a separate return, see Publication 555, Community Property.

How Much of the Expenses Can You Deduct?

You can deduct only the amount of your medical and dental expenses that is more than 7.5% of your adjusted gross income (Form 1040, line 36).

In this chapter, the term "7.5% limit" is used to refer to 7.5% of your adjusted gross income. The phrase "subject to the 7.5% limit" is also used. This phrase means that you must subtract 7.5% (.075) of your adjusted gross income from your medical expenses to figure your medical expense deduction.

Example. Your adjusted gross income is \$40,000, 7.5% of which is \$3,000. You paid medical expenses of \$2,500. You cannot deduct any of your medical expenses because they are not more than 7.5% of your adjusted gross income.

Whose Medical Expenses Can You Include?

You can generally include medical expenses you pay for yourself as well as those you pay for someone who was your spouse or your dependent either when the services were provided or when you paid for them. There are different rules for decedents and for individuals who are the subject of multiple support agreements.

Spouse. You can include medical expenses you paid for your spouse. To include these expenses, you must have been married either at the time your spouse received the medical services or at the time you paid the medical expenses.

Example 1. Mary received medical treatment before she married Bill. Bill paid for the treatment after they married. Bill can include these expenses in figuring his medical expense deduction even if Bill and Mary file separate returns.

If Mary had paid the expenses, Bill could not include Mary's expenses in his separate return. Mary would include the amounts she paid during the year in her separate return. If they filed a joint return, the medical expenses both paid during the year would be used to figure their medical expense deduction.

Example 2. This year, John paid medical expenses for his wife Louise, who died last year. John married Belle this year and they file a joint return. Because John was married to Louise when she received the medical services, he can include those expenses in figuring his medical deduction for this year.

Dependent. You can include medical expenses you paid for your dependent. For you to include these expenses, the person must have been your dependent either at the time the medi-

cal services were provided or at the time you paid the expenses. A person generally qualifies as your dependent for purposes of the medical expense deduction if all three of the following requirements are met.

- 1. That person lived with you for the entire year as a member of your household or is:
 - Your child, grandchild, great grandchild, etc. (a legally adopted child is considered your child).
 - b. Your stepchild.
 - c. Your brother, sister, half brother, half sister, stepbrother, or stepsister.
 - d. Your parent, grandparent, or other direct ancestor, but not foster parent.
 - e. Your stepfather or stepmother.
 - A brother or sister of your father or mother.
 - g. A son or daughter of your brother or sister.

- h. Your father-in-law, mother-in-law, son-in-law, daughter-in-law, brother-in-law, or sister-in-law.
- That person was a U.S. citizen or resident, or a resident of Canada or Mexico, for some part of the calendar year in which your tax year began.
- 3. You provided over half of that person's total support for the calendar year.

You can include the medical expenses of any person who is your dependent even if you cannot claim an exemption for him or her on your return.

Example. In 2003 your son was your dependent. In 2004 he no longer qualified as your dependent. However, you paid \$800 in 2004 for medical services provided to your son in 2003 when he was your dependent. You can include the \$800 in your medical expenses for 2004. You cannot include this amount in your 2003 medical expenses.

Adopted child. You can include medical expenses that you paid for a child before adoption, if the child qualified as your dependent when the medical services were provided or when the expenses were paid.

If you pay back an adoption agency or other persons for medical expenses they paid under an agreement with you, you are treated as having paid those expenses provided you clearly substantiate that the payment is directly attributable to the medical care of the child.

But if you pay the agency or other person for medical care that was provided and paid for before adoption negotiations began, you cannot include them as medical expenses.



You cannot include:

You may be able to take a credit or exclusion for other expenses related to adoption. See Publication 968, Tax

Benefits for Adoption, for more information.

Child of divorced or separated parents. For purposes of the medical and dental expenses deduction, a child of divorced or separated parents can be treated as a dependent of both parents. Each parent can include the medical expenses he or she pays for the child, even if the

Table 23-1. Medical and Dental Expenses Checklist

You can include:

- Bandages
- Birth control pills prescribed by your doctor
- Capital expenses for equipment or improvements to your home needed for medical care (see Publication 502)
- Certain fertility enhancement procedures (see Publication 502)
- Certain weight-loss expenses for obesity
- Diagnostic devices
- Expenses of an organ donor
- Eye surgery—to promote the correct function of the eye
- Guide dogs or other animals aiding the blind, deaf, and disabled
- Hospital services fees (lab work, therapy, nursing services, surgery, etc.)
- Lead-based paint removal (see Publication 502)
- Legal abortion
- Legal operation to prevent having children such as a vasectomy
- Long-term care contracts, qualified (see Publication 502)
- Meals and lodging provided by a hospital during medical treatment

- Medical and hospital insurance premiums
- Medical services fees (from doctors, dentists, surgeons, specialists, and other medical practitioners)
- Oxygen equipment and oxygen
- Part of life-care fee paid to retirement home designated for medical care
- Prescription medicines (prescribed by a doctor) and insulin
- Psychiatric and psychological treatment
- Social Security tax, Medicare tax, FUTA, and state employment tax for worker providing medical care (see Wages for nursing services, below)
- Special items (artificial limbs, false teeth, eye-glasses, contact lenses, hearing aids, crutches, wheelchair, etc.)
- Special education for mentally or physically disabled persons (see Publication 502)
- Stop-smoking programs
- Transportation for needed medical care
- Treatment at a drug or alcohol center (includes meals and lodging provided by the center)
- Wages for nursing services (see Publication 502)

- · Baby sitting and childcare
- Bottled water
- Contributions to Archer MSAs (see Publication 969)
- Diaper service
- Expenses for your general health (even if following your doctor's advice) such as—
 - —Health club dues
- Household help (even if recommended by a doctor)

 Social activities, such as dancing or swimming lessons

 Trip for general health improvement
- Flexible spending account reimbursements for medical expenses (if contributions were on a pre-tax basis) (see Publication 502)
- Funeral, burial, or cremation expenses
- Health savings account payments for medical expenses (see Publication 502)
- Illegal operation or treatment
- Life insurance or income protection policies, or policies providing payment for loss of life, limb, sight, etc.
- Maternity clothes

- Medical insurance included in a car insurance policy covering all persons injured in or by your car
- Medicine you buy without a prescription
- Nursing care for a healthy baby
- Prescription drugs you brought in (or ordered shipped) from another country, in most cases (see Publication 502)
- Nutritional supplements, vitamins, herbal supplements, "natural medicines," etc., unless recommended by a medical practitioner as a treatment for a specific medical condition diagnosed by a physician
- Surgery for purely cosmetic reasons (see Publication 502)
- Toothpaste, toiletries, cosmetics, etc.
- Teeth whitening
- Weight-loss expenses not for the treatment of obesity or other disease

other parent claims the child's dependency exemption, if:

- 1. The child is in the custody of one or both parents for more than half the year,
- The child receives over half of his or her support during the year from his or her parents, and
- 3. The child's parents:
 - Are divorced or legally separated under a decree of divorce or separate maintenance.
 - b. Are separated under a written separation agreement, or
 - c. Live apart at all times during the last 6 months of the year.

This does not apply if the child's exemption is being claimed under a multiple support agreement

Support claimed under a multiple support agreement. If you are considered to have provided more than half of a person's support under a multiple support agreement, you can include medical expenses you pay for that person, even if you cannot claim an exemption for that person. A multiple support agreement is used when two or more people provide more than half of a person's support, but no one alone provides more than half.

For rules regarding what expenses you can include this year, see *What Expenses Can You Include This Year*, earlier.

Any medical expenses paid by others who joined you in the agreement cannot be included as medical expenses by anyone. However, you can include the entire unreimbursed amount you paid for medical expenses.

Example. You and your three brothers each provide one-fourth of your mother's total support. Under a multiple support agreement, you treat your mother as your dependent. You paid all of her medical expenses. Your brothers repaid you for three-fourths of these expenses. In figuring your medical expense deduction, you can include only one-fourth of your mother's medical expenses. Your brothers cannot include any part of the expenses. However, if you and your brothers share the nonmedical support items and you separately pay all of your mother's medical expenses, you can include the amount you paid for her medical expenses in your medical expenses.

Decedent

Medical expenses paid before death by the decedent are included in figuring any deduction for medical and dental expenses on the decedent's final income tax return. This includes expenses for the decedent's spouse and dependents as well as for the decedent.

The survivor or personal representative of a decedent can choose to treat certain expenses paid by the decedent's estate for the decedent's medical care as paid by the decedent at the time the medical services were provided. The expenses must be paid within the 1-year period beginning with the day after the date of death. If you are the survivor or personal representative

making this choice, you must attach a statement to the decedent's Form 1040 (or the decedent's amended return, Form 1040X) saying that the expenses have not been and will not be claimed on the estate tax return.



Qualified medical expenses paid before death by the decedent are not deductible if paid with a tax-free distri-

bution from any Archer MSA or health savings account.

Amended returns and claims for refund are discussed in chapter 1.

What if you pay medical expenses of a deceased spouse or dependent? If you paid medical expenses for your deceased spouse or dependent, include them as medical expenses on your Form 1040 in the year paid, whether they are paid before or after the decedent's death. The expenses can be included if the person was your spouse or dependent either at the time the medical services were provided or at the time you paid the expenses.

What Medical Expenses Are Includible?

Use Table 23-1 in this chapter as a guide to determine which medical and dental expenses you can include on Schedule A (Form 1040). See Publication 502 for information about other expenses you can include.

Insurance Premiums

You can include in medical expenses insurance premiums you pay for policies that cover medical care. Policies can provide payment for:

- Hospitalization, surgical fees, X-rays, etc.,
- · Prescription drugs,
- Replacement of lost or damaged contact lenses,
- Membership in an association that gives cooperative or so-called "free-choice" medical service, or group hospitalization and clinical care, or
- Qualified long-term care insurance contracts (subject to additional limitations).
 See Qualified Long-term Care Insurance Contracts in Publication 502.

If you have a policy that provides more than one kind of payment, you can include the premiums for the medical care part of the policy if the charge for the medical part is reasonable. The cost of the medical part must be separately stated in the insurance contract or given to you in a separate statement.

Note. When figuring the amount of insurance premiums you can deduct on Schedule A, do not include any health coverage tax credit advance payments shown in box 1 of Form 1099-H. Also, if you are claiming the health coverage tax credit, subtract the amount shown on line 4 of Form 8885 (reduced by any advance

payments shown on line 6 of that form) from the total insurance premiums you paid.

Employer-sponsored health insurance plan. Do not include in your medical and dental expenses on Schedule A (Form 1040) any insurance premiums paid by an employer-sponsored health insurance plan unless the premiums are included in box 1 of your Form W-2. Also, do not include on Schedule A (Form 1040) any other medical and dental expenses paid by the plan unless the amount paid is included in box 1 of your Form W-2.

Example. You are a federal employee participating in the Federal Employee Health Benefits (FEHB) program. Your share of the FEHB premium is paid with pre-tax dollars. Because you are an employee whose insurance premiums are paid with money that is never included in your gross income, you cannot deduct the premiums paid with that money.

Long-term care services. Contributions made by your employer to provide coverage for qualified long-term care services under a flexible spending or similar arrangement must be included in your income. This amount will be reported as wages in box 1 of your Form W-2.

Health reimbursement arrangement (HRA). If you have medical expenses that are reimbursed by a health reimbursement arrangement, you cannot include those expenses in your medical expenses. This is because an HRA is funded solely by the employer.

Medicare A. If you are covered under social security (or if you are a government employee who paid Medicare tax), you are enrolled in Medicare A. The payroll tax paid for Medicare A is not a medical expense. If you are not covered under social security (or were not a government employee who paid Medicare tax), you can voluntarily enroll in Medicare A. In this situation you can include the premiums paid for Medicare A as a medical expense.

Medicare B. Medicare B is a supplemental medical insurance. Premiums you pay for Medicare B are a medical expense. If you applied for it at age 65 or after you became disabled, you can include in medical expenses the monthly premiums you paid. If you were over age 65 or disabled when you first enrolled, check the information you received from the Social Security Administration to find out your premium.

Prepaid insurance premiums. Premiums you pay before you are age 65 for insurance for medical care for yourself, your spouse, or your dependents after you reach age 65 are medical care expenses in the year paid if they are:

- Payable in equal yearly installments, or more often, and
- Payable for at least 10 years, or until you reach age 65 (but not for less than 5 years).

Unused sick leave used to pay premiums. You must include in gross income cash payments you receive at the time of retirement for unused sick leave. You also must include in gross income the value of unused sick leave that, at your option, your employer applies to the cost of your continuing participation in your

employer's health plan after you retire. You can include this cost of continuing participation in the health plan as a medical expense.

If you participate in a health plan where your employer automatically applies the value of unused sick leave to the cost of your continuing participation in the health plan (and you do not have the option to receive cash), do not include the value of the unused sick leave in gross income. You cannot include this cost of continuing participation in that health plan as a medical expense.

Meals and Lodging

You can include in medical expenses the cost of meals and lodging at a hospital or similar institution if a principal reason for being there is to get medical care. See *Nursing home*, later.

You may be able to include in medical expenses the cost of lodging not provided in a hospital or similar institution. You can include the cost of such lodging while away from home if all of the following requirements are met.

- The lodging is primarily for and essential to medical care.
- The medical care is provided by a doctor in a licensed hospital or in a medical care facility related to, or the equivalent of, a licensed hospital.
- The lodging is not lavish or extravagant under the circumstances.
- There is no significant element of personal pleasure, recreation, or vacation in the travel away from home.

The amount you include in medical expenses for lodging cannot be more than \$50 for each night for each person. You can include lodging for a person traveling with the person receiving the medical care. For example, if a parent is traveling with a sick child, up to \$100 per night can be included as a medical expense for lodging. Meals are not included.

Nursing home. You can include in medical expenses the cost of medical care in a nursing home, home for the aged, or similar institution, for yourself, your spouse, or your dependents. This includes the cost of meals and lodging in the home if a principal reason for being there is to get medical care.

Do not include the cost of meals and lodging if the reason for being in the home is personal. You can, however, include in medical expenses the part of the cost that is for medical or nursing

Transportation

You can include in medical expenses amounts paid for transportation primarily for, and essential to, medical care.

You can include:

- Bus, taxi, train, or plane fares, or ambulance service,
- Transportation expenses of a parent who must go with a child who needs medical care.

- Transportation expenses of a nurse or other person who can give injections, medications, or other treatment required by a patient who is traveling to get medical care and is unable to travel alone, and
- Transportation expenses for regular visits to see a mentally ill dependent, if these visits are recommended as a part of treatment

Car expenses. You can include out-of-pocket expenses, such as the cost of gas and oil, when you use your car for medical reasons. You cannot include depreciation, insurance, general repair, or maintenance expenses.

If you do not want to use your actual expenses, for 2004 you can use a standard rate of 14 cents a mile for use of a car for medical reasons.

You can also include parking fees and tolls. You can add these fees and tolls to your medical expenses whether you use actual expenses or use the standard mileage rate.

Example. Bill Jones drove 2,800 miles for medical reasons during the year. He spent \$200 for gas, \$5 for oil, and \$50 for tolls and parking. He wants to figure the amount he can include in medical expenses both ways to see which gives him the greater deduction.

He figures the actual expenses first. He adds the \$200 for gas, the \$5 for oil, and the \$50 for tolls and parking for a total of \$255.

He then figures the standard mileage amount. He multiplies the 2,800 miles by 14 cents a mile for a total of \$392. He then adds the \$50 tolls and parking for a total of \$442.

Bill includes the \$442 of car expenses with his other medical expenses for the year because the \$442 is more than the \$255 he figured using actual expenses.

Transportation expenses you cannot include. You cannot include in medical expenses the cost of transportation expenses in the following situations.

- Going to and from work, even if your condition requires an unusual means of transportation.
- Travel for purely personal reasons to another city for an operation or other medical care.
- Travel that is merely for the general improvement of one's health.

Disabled Dependent Care Expenses

Some disabled dependent care expenses may qualify as either:

- Medical expenses or
- Work-related expenses for purposes of taking a credit for dependent care. (See chapter 34.)

You can choose to apply them either way as long as you do not use the same expenses to claim both a credit and a medical expense deduction.

How Do You Treat Reimbursements?

You can include in medical expenses only those amounts paid during the taxable year for which you received no insurance or other reimbursement

Insurance Reimbursement

You must reduce your total medical expenses for the year by all reimbursements for medical expenses that you receive from insurance or other sources during the year. This includes payments from Medicare.

Even if a policy provides reimbursement for only certain specific medical expenses, you must use amounts you receive from that policy to reduce your total medical expenses, including those it does not provide reimbursement for.

Example. You have insurance policies which cover your hospital and doctors' bills but not your nursing bills. The insurance you receive for the hospital and doctors' bills is more than their charges. In figuring your medical deduction, you must reduce the total amount you spent for medical care by the total amount of insurance you received even if the policies do not cover some of your medical expenses.

Health reimbursement arrangement (HRA).

A health reimbursement arrangement is an employer-funded plan that reimburses employees for medical care expenses and allows unused amounts to be carried forward. An HRA is funded solely by the employer and the reimbursements for medical expenses, up to a maximum dollar amount for a coverage period, are not included in your income.

Other reimbursements. Generally, you do not reduce medical expenses by payments you receive for:

- Permanent loss or loss of use of a member or function of the body (loss of limb, sight, hearing, etc.) or disfigurement to the extent the payment is based on the nature of the injury without regard to the amount of time lost from work, or
- · Loss of earnings.

You must, however, reduce your medical expenses by any part of these payments that is designated for medical costs. See *How Do You Figure and Report the Deduction on Your Tax Return*, later.

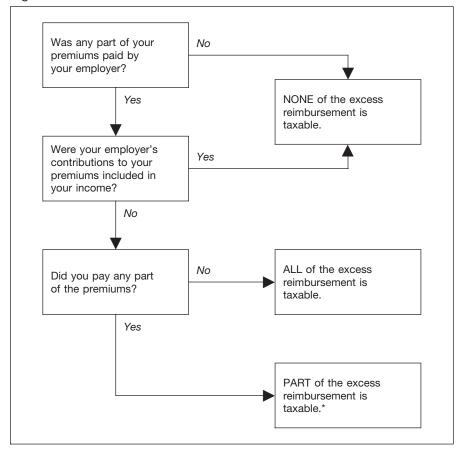
For how to treat damages received for personal injury or sickness, see *Damages For Personal Injuries*, later.

You do not have a medical deduction if you are reimbursed for all of your medical expenses for the year.

Excess reimbursement. If you are reimbursed more than your medical expenses, you may have to include the excess in income. You may want to use Figure 23-A to help you decide if any of your reimbursement is taxable.

Premiums paid by you. If you pay the entire premium for your medical insurance or all of the costs of a plan similar to medical insurance,

Figure 23-A. Is Your Excess Medical Reimbursement Taxable?



*See Premiums paid by you and your employer in this chapter.

you generally do not include an excess reimbursement in your gross income.

Premiums paid by you and your employer. If both you and your employer contribute to your medical insurance plan and your employer's contributions are not included in your gross income, you must include in your gross income the part of your excess reimbursement that is from your employer's contribution.

See Publication 502 to figure the amount of the excess reimbursement you must include in gross income.

Reimbursement in a later year. If you are reimbursed in a later year for medical expenses you deducted in an earlier year, you must report the reimbursement as income up to the amount you previously deducted as medical expenses.

However, do not report as income the reimbursement you received up to the amount of your medical deductions that did not reduce your tax for the earlier year. For more information about the recovery of an amount that you claimed as an itemized deduction in an earlier year, see *Itemized Deduction Recoveries* in chapter 13.

Medical expenses not deducted. If you did not deduct a medical expense in the year you paid it because your medical expenses were not more than 7.5% of your adjusted gross income, or because you did not itemize deductions, do not include the reimbursement up to the amount of the expense in income. However, if the reimbursement is more than the expense, see *Excess reimbursement*, earlier.

Example. Last year, you had medical expenses of \$500. You cannot deduct the \$500 because it is less than 7.5% of your adjusted gross income. If, in a later year, you are reimbursed for any of the \$500 in medical expenses, you do not include that amount in your gross income

Damages for Personal Injuries

If you receive an amount in settlement of a personal injury suit, part of that award may be for medical expenses that you deducted in an earlier year. If it is, you must include that part in your income in the year you receive it to the extent it reduced your taxable income in the earlier year. See *Reimbursement in a Later Year*, discussed earlier.

Future medical expenses. If you receive an amount in settlement of a damage suit for personal injuries, part of that award may be for future medical expenses. If it is, you must reduce any future medical expenses for these injuries until the amount you received has been completely used.

How Do You Figure and Report the Deduction on Your Tax Return?

Once you have determined which medical care expenses you can include, you figure and report the deduction on your tax return.

What Tax Form Do You Use?

You figure your medical expense deduction on lines 1–4 of Schedule A, Form 1040. You cannot claim medical expenses on Form 1040A or Form 1040EZ. If you need more information on itemized deductions or you are not sure if you can itemize, see chapters 22 and 31.

Enter the amount you paid for medical and dental expenses on line 1, Schedule A (Form 1040). This should be your expenses that were not reimbursed by insurance or any other sources.

You can deduct only the amount of your medical and dental expenses that is more than 7.5% of your adjusted gross income shown on line 36, Form 1040. For an example, see the partial Schedule A.

Impairment-Related Work Expenses (Business or Medical)

If you are disabled, you can take a business deduction for expenses that are necessary for you to be able to work. If you take a business deduction for these impairment-related work expenses, they are not subject to the 7.5% limit that applies to medical expenses.

You are disabled if you have:

- A physical or mental disability (for example, blindness or deafness) that functionally limits your being employed, or
- A physical or mental impairment (for example, a sight or hearing impairment) that substantially limits one or more of your major life activities, such as performing manual tasks, walking, speaking, breathing, learning, or working.

Impairment-related expenses defined. Impairment-related expenses are those ordinary and necessary business expenses that are:

- Necessary for you to do your work satisfactorily,
- For goods and services not required or used, other than incidentally, in your personal activities, and
- Not specifically covered under other income tax laws.

SCHEDULES A&B

(Form 1040)

Department of the Treasury Internal Revenue Service (99)

Schedule A—Itemized Deductions

(Schedule B is on back)

► Attach to Form 1040. ► See Instructions for Schedules A and B (Form 1040).

OMB No. 1545-0074

Attachment Sequence No. **07**

Name(s) shown on Form 1040 Your social security number Bill and Helen Jones 000: 00:0000 **Caution.** Do not include expenses reimbursed or paid by others. Medical 1 3,434 and Medical and dental expenses (see page A-2) Enter amount from Form 1040, line 37 2 **Dental** 2 2.475 **Expenses** 3 3 Multiply line 2 by 7.5% (.075) 959 Subtract line 3 from line 1. If line 3 is more than line 1, enter -0-4

Where to report. If you are self-employed, deduct the business expenses on the appropriate form (Schedule C, C-EZ, E, or F) used to report your business income and expenses.

If you are an employee, complete Form 2106, Employee Business Expenses, or Form 2106-EZ, Unreimbursed Employee Business Expenses. Enter on line 27, Schedule A (Form 1040) that part of the amount on line 10 of Form 2106, or line 6 of Form 2106-EZ, that is related to your impairment. Enter the amount that is unrelated to your impairment on line 20, Schedule A (Form 1040). Your impairment-related work expenses are not subject to the 2%-of-adjusted-gross-income limit that applies to other employee business expenses.

Example. You are blind. You must use a reader to do your work. You use the reader both during your regular working hours at your place of work and outside your regular working hours away from your place of work. The reader's services are only for your work. You can deduct your expenses for the reader as business expenses.

Health Insurance Costs for Self-Employed Persons

If you were self-employed and had a net profit for the year, were a general partner (or a limited

partner receiving guaranteed payments), or received wages from an S corporation in which you were a more than 2% shareholder (who is treated as a partner), you may be able to deduct, as an adjustment to income, up to 100% of the amount paid for medical and qualified long-term care insurance on behalf of yourself, your spouse, and dependents.

The insurance plan must be established under your trade or business, and you cannot take this deduction to the extent that the amount of the deduction is more than your earned income from that trade or business.

You cannot take this deduction for any month in which you were eligible to participate in any subsidized health plan maintained by your employer or your spouse's employer. This rule is applied separately to plans that provide long-term care insurance and plans that do not provide long-term care insurance.

If you qualify to take the deduction, use the Self-Employed Health Insurance Deduction Worksheet in the Form 1040 instructions to figure the amount you can deduct. But, if any of the following applies, do not use the worksheet.

- You had more than one source of income subject to self-employment tax.
- You file Form 2555, Foreign Earned Income, or Form 2555-EZ, Foreign Earned Income Exclusion.

 You are using amounts paid for qualified long-term care insurance to figure the deduction.

If you cannot use the worksheet in the Form 1040 instructions, use the worksheet in Publication 535, Business Expenses, to figure your deduction.

Note. When figuring the amount you may deduct for insurance premiums, do not include any advance payments shown in box 1 of Form 1099-H, Health Coverage Tax Credit (HCTC) Advance Payments. Also, if you are claiming the health coverage tax credit, subtract the amount shown on line 4 of Form 8885 (reduced by any advance payments shown on line 6 of that form) from the total insurance premiums you paid.

Where to report. You take this deduction on Form 1040, line 31. If you itemize your deductions and do not claim 100% of your self-employed health insurance on line 31, include any remaining premiums with all other medical care expenses on Schedule A (Form 1040), subject to the 7.5% limit. See chapter 7 of Publication 535, Business Expenses, for more information.

24.

Taxes

What's New

General sales tax deduction. You can elect to deduct state and local general sales taxes instead of state and local income taxes as an itemized deduction on Schedule A (Form 1040).

Reminder

Limit on itemized deductions. If your adjusted gross income is more than \$142,700 (\$71,350 if you are married filing separately), the overall amount of your itemized deductions may be limited. See chapter 31 for more information about this limit.

Introduction

This chapter discusses which taxes you can deduct if you itemize deductions on Schedule A (Form 1040). It also explains which taxes you can deduct on other schedules or forms and which taxes you cannot deduct.

This chapter covers:

- Income taxes (state, local, and foreign),
- General sales taxes (state and local),
- Real estate taxes (state, local, and foreign),
- Personal property taxes (state and local), and
- Taxes and fees you cannot deduct.

Use Table 24-1 as a guide to determine which taxes you can deduct.

At the end of the chapter is a section that explains which form you use to deduct the different types of taxes.

Business taxes. You can deduct certain taxes only if they are ordinary and necessary expenses of your trade or business or of producing income. For information on these taxes, see Publication 535, Business Expenses.

State or local taxes. These are taxes imposed by the 50 states, U.S. possessions, or any of their political subdivisions (such as a county or city), or by the District of Columbia.

Indian tribal government. An Indian tribal government that is recognized by the Secretary of the Treasury as performing substantial government functions will be treated as a state for this purpose. Income taxes, real estate taxes, and personal property taxes imposed by that Indian tribal government (or by any of its subdivisions that are treated as political subdivisions of a state) are deductible.

Foreign taxes. These are taxes imposed by a foreign country or any of its political subdivisions.

Useful Items

You may want to see:

Publication

- □ 514 Foreign Tax Credit for Individuals
- ☐ 530 Tax Information for First-Time Homeowners

Form (and Instructions)

- □ Schedule A (Form 1040) Itemized

 Deductions
- □ Schedule E (Form 1040) Supplemental Income and Loss
- ☐ Form 1116 Foreign Tax Credit

Tests To Deduct Any Tax

The following two tests must be met for any tax to be deductible by you.

- The tax must be imposed on you.
- The tax must be paid during your tax year.

The tax must be imposed on you. Generally, you can deduct only taxes that are imposed on you.

Generally, you can deduct property taxes only if you are the property owner. If your spouse owns property and pays real estate taxes on it, the taxes are deductible on your spouse's separate return or on your joint return.

The tax must be paid during your tax year. If you are a cash basis taxpayer, you can deduct only those taxes actually paid during your tax year. If you pay your taxes by check, the day you mail or deliver the check is the date of payment, provided the check is honored by the financial institution. If you use a pay-by-phone account, the date reported on the statement of the financial institution showing when payment was made is the date of payment. If you contest a tax liability and are a cash basis taxpayer, you can deduct the tax only in the year it is actually paid.

If you use an accrual method of accounting, see Publication 538, Accounting Periods and Methods, for more information.

Income Taxes

This section discusses the deductibility of state and local income taxes (including employee contributions to state benefit funds) and foreign income taxes.

State and Local Income Taxes

You can deduct state and local income taxes. You can elect to deduct state and local general

sales taxes instead of state and local income taxes.

Exception. You cannot deduct state and local income taxes you pay on income that is exempt from federal income tax, unless the exempt income is interest income. For example, you cannot deduct the part of a state's income tax that is on a cost-of-living allowance that is exempt from federal income tax.

What To Deduct

Your deduction may be for withheld taxes, estimated tax payments, or other tax payments as follows.

Withheld taxes. You can deduct state and local income taxes withheld from your salary in the year they are withheld. For 2004, these taxes will be shown in boxes 17 and 19 of your Form W-2. You may also have state or local income tax withheld on Form W-2G (box 14), Form 1099-MISC (box 16), or Form 1099-R (boxes 10 and 13).

Estimated tax payments. You can deduct estimated tax payments you made during the year to a state or local government. However, you must have a reasonable basis for making the estimated tax payments. Any estimated state or local tax payments you make that are not reasonably determined in good faith at the time of payment are not deductible. For example, you made an estimated state income tax payment. However, the estimate of your state tax liability shows that you will get a refund of the full amount of your estimated payment. You had no reasonable basis to believe you had any additional liability for state income taxes and you cannot deduct the estimated tax payment.

Refund applied to taxes. You can deduct any part of a refund of prior-year state or local income taxes that you chose to have credited to your 2004 estimated state or local income taxes.

Do not reduce your deduction by either of the following items.

- Any state or local income tax refund (or credit) you expect to receive for 2004.
- Any refund of (or credit for) prior year state and local income taxes you actually received in 2004.

However, part or all of this refund (or credit) may be taxable. See *Refund (or credit) of state or local income taxes*. later.

Separate federal returns. If you and your spouse file separate state, local, and federal income tax returns, you each can deduct on your federal return only the amount of your own state and local income tax.

Joint state and local returns. If you and your spouse file joint state and local returns and separate federal returns, each of you can deduct on your separate federal return part of the state and local income taxes. You can deduct only the amount of the total taxes that is proportionate to your gross income compared to the combined gross income of you and your spouse. However, you cannot deduct more than the amount you actually paid during the year. You can avoid this calculation if you and your spouse are jointly and individually liable for the full amount of the state and local income taxes. If so, you and your spouse can deduct on your separate federal returns the amount you each actually paid.

Joint federal return. If you file a joint federal return, you can deduct the total of the state and local income taxes both of you paid.

Contributions to state benefit funds. As an employee, you can deduct mandatory contributions to state benefit funds that provide protection against loss of wages. Mandatory payments made to the following state benefit funds are deductible as state income taxes on Schedule A (Form 1040), line 5.

- California Nonoccupational Disability Benefit Fund.
- New Jersey Nonoccupational Disability Benefit Fund.
- New Jersey Unemployment Compensation Fund.
- New York Nonoccupational Disability Benefit Fund.
- Rhode Island Temporary Disability Benefit Fund.
- Washington State Supplemental Worker's Compensation Fund.
- West Virginia Unemployment Compensation Fund.



Employee contributions to private or voluntary disability plans are not deductible.

Refund (or credit) of state or local income taxes. If you receive a refund of (or credit for) state or local income taxes in a year after the year in which you paid them, you may have to include the refund in income on Form 1040, line 10, in the year you receive it. This includes refunds resulting from taxes that were overwithheld, applied from a prior year return, not figured correctly, or figured again because of an amended return. If you did not itemize your deductions in the previous year, do not include the refund in income. If you deducted the taxes in the previous year, include all or part of the refund on Form 1040, line 10, in the year you receive the refund. For a discussion of how much to include, see Recoveries in chapter 13.

Foreign Income Taxes

Generally, you can take either a deduction or a credit for income taxes imposed on you by a foreign country or a U.S. possession. However, you cannot take a deduction or credit for foreign income taxes paid on income that is exempt from U.S. tax under the foreign earned income exclusion or the foreign housing exclusion. For information on these exclusions, see Publication 54, Tax Guide for U.S. Citizens and Resident Aliens Abroad. For information on the foreign tax credit, see Publication 514.

General Sales Taxes

You can elect to deduct state and local general sales taxes, instead of state and local income taxes, as an itemized deduction on Schedule A (Form 1040). You can deduct either your actual expenses or an amount figured using the Optional State Sales Tax Tables in Publication 600. If you use the Optional State Sales Tax Tables, you may be able to add to the table amount any state and local general sales tax you paid on motor vehicles, boats, and other items specified

in Publication 600. See the Instructions for Schedule A (Form 1040) for details.

Real Estate Taxes

Deductible real estate taxes are any state, local, or foreign taxes on real property levied for the general public welfare. You can deduct these taxes only if they are based on the assessed value of the real property and charged uniformly against all property under the jurisdiction of the taxing authority.

Deductible real estate taxes generally do not include taxes charged for local benefits and improvements that increase the value of the property. They also do not include itemized charges for services (such as trash collection) to specific property or people, even if the charge is paid to the taxing authority. For more information about taxes and charges that are not deductible, see Real Estate-Related Items You Cannot Deduct, later.

Tenant-shareholders in a cooperative housing corporation. Generally, you can deduct your share of the real estate taxes the corporation paid or incurred on the property. The corporation should provide you with a statement showing your share of the taxes. For more information, see *Special Rules for Cooperatives* in Publication 530.

Buyers and sellers of real estate. If you bought or sold real estate during the year, the real estate taxes must be divided between the buyer and the seller.

The buyer and the seller must divide the real estate taxes according to the number of days in the real property tax year (the period to which the tax imposed relates) that each owned the property. The seller is treated as paying the taxes up to, but not including, the date of sale. The buyer is treated as paying the taxes beginning with the date of sale. This applies regardless of the lien dates under local law. Generally, this information is included on the settlement statement provided at the closing.

If you (the seller) cannot deduct taxes until they are paid because you use the cash method of accounting, and the buyer of your property is personally liable for the tax, you are considered to have paid your part of the tax at the time of the sale. This lets you deduct the part of the tax to the date of sale even though you did not actually pay it. However, you must also include the amount of that tax in the selling price of the property. The buyer must include the same amount in his or her cost of the property.

You figure your deduction for taxes on each property bought or sold during the real property tax year as follows.

Worksheet 24-1.



1.	the real property tax year	
2.	Enter the number of days in the real property tax year that you owned the property	
3.	Divide line 2 by 366 (for regular years, divide line 2 by 365)	
4.	Multiply line 1 by line 3. This is your deduction. Enter it on Schedule A (Form 1040), line 6	

Fatanda a tatal made actata tacca fa

Note. Repeat steps 1 through 4 for each property you bought or sold during the real property tax year.

Real estate taxes for prior years. Do not divide delinquent taxes between the buyer and seller if the taxes are for any real property tax year before the one in which the property is sold. Even if the buyer agrees to pay the delinquent taxes, the buyer cannot deduct them. The buyer must add them to the cost of the property. The seller can deduct these taxes paid by the buyer. However, the seller must include them in the selling price.

Examples. The following examples illustrate how real estate taxes are divided between buyer and seller.

Example 1. Dennis and Beth White's real property tax year for both their old home and their new home is the calendar year, with payment due August 1. The tax on their old home, sold on May 7, was \$620. The tax on their new home, bought on May 3, was \$732. Dennis and Beth are considered to have paid a proportionate share of the real estate taxes on the old home even though they did not actually pay them to the taxing authority. On the other hand, they can claim only a proportionate share of the taxes they paid on their new property even though they paid the entire amount.

Dennis and Beth owned their old home during the real property tax year for 127 days (January 1 to May 6, the day before the sale). They figure their deduction for taxes on their old home as follows.

Taxes On Old Home

1.	Enter the total real estate taxes for the real property tax year	\$620
2.	Enter the number of days in the real property tax year that you owned the property	127
3.	Divide line 2 by 366 (for regular years, divide line 2 by 365)	.347
4.	Multiply line 1 by line 3. This is your deduction. Enter it on Schedule A (Form 1040), line 6	<u>\$215</u>

Since the buyers of their old home paid all of the taxes, Dennis and Beth also include the \$215 in the selling price of the old home. (The buyers add the \$215 to their cost of the home.)

Dennis and Beth owned their new home during the real property tax year for 243 days (May 3 to December 31, including their date of purchase). They figure their deduction for taxes on their new home as follows.

Taxes On New Home

1.	Enter the total real estate taxes for the real property tax year	\$732
2.	Enter the number of days in the real property tax year that you owned the property	243
3.	Divide line 2 by 366 (for regular years, divide line 2 by 365)	.664
4.	Multiply line 1 by line 3. This is your deduction. Enter it on Schedule A (Form 1040), line 6	\$486

Since Dennis and Beth paid all of the taxes on the new home, they add \$246 (\$732 paid less \$486 deduction) to their cost of the new home. (The sellers add this \$246 to their selling price and deduct the \$246 as a real estate tax.)

Dennis and Beth's real estate tax deduction for their old and new homes is the sum of \$215 and \$486, or \$701. They will enter this amount on Schedule A (Form 1040), line 6.

Table 24-1. Which Taxes Can You Deduct?

	You Can Deduct	You Cannot Deduct
Income Taxes	State and local income taxes. Foreign income taxes. Employee contributions to state funds listed under Contributions to state benefit funds. One-half of self-employment tax paid.	Federal income taxes. Employee contributions to private or voluntary disability plans. State and local general sales taxes (if you choose to deduct state and local income taxes).
General Sales Taxes	State and local general sales taxes.	State and local income taxes (if you choose to deduct state and local general sales taxes).
Real Estate Taxes	State and local real estate taxes. Foreign real estate taxes. Tenant's share of real estate taxes paid by cooperative housing corporation.	Taxes for local benefits (with exceptions). Trash and garbage pickup fees (with exceptions). Rent increase due to higher real estate taxes. Homeowners association charges.
Personal Property Taxes	State and local personal property taxes.	Import duties.
Other Taxes	Taxes that are expenses of your trade or business or of producing income. Taxes on property producing rent or royalty income. Occupational taxes. See chapter 30.	State and local sales and use taxes. Federal excise taxes, such as telephone taxes (see <i>Taxes and Fees You Cannot Deduct</i>). Per capita taxes.
Fees and Charges	Fees and charges that are expenses of your trade or business or of producing income.	Fees and charges that are not expenses of your trade or business or of producing income, such as fees for driver's licenses, car inspections, parking, or charges for water bills (see <i>Taxes and Fees You Cannot Deduct</i>). Fines and penalties.

Example 2. George and Helen Brown bought a new home on May 3, 2004. Their real property tax year for the new home is the calendar year. Real estate taxes for 2003 were assessed in their state on January 1, 2004. The taxes became due on May 31, 2004, and October 31, 2004.

The Browns agreed to pay all taxes due after the date of purchase. Real estate taxes for 2003 were \$680. They paid \$340 on May 31, 2004, and \$340 on October 31, 2004. These taxes were for the 2003 real property tax year. The Browns cannot deduct them since they did not own the property until 2004. Instead, they must add \$680 to the cost of their new home.

In January 2005, the Browns receive their 2004 property tax statement for \$752, which they will pay in 2005. The Browns owned their new home during the 2004 real property tax year for 243 days (May 3 to December 31). They will figure their 2005 deduction for taxes as follows.

1.	Enter the total real estate taxes for the real property tax year	\$752
2.	Enter the number of days in the real property tax year that you owned the property	243
3.	Divide line 2 by 366 (for regular years, divide line 2 by 365)	.664
4.	Multiply line 1 by line 3. This is	

The remaining \$253 (\$752 paid less \$499 deduction) of taxes paid in 2005, along with the \$680 paid in 2004, is added to the cost of their new home.

\$499

your deduction. Claim it on

Schedule A (Form 1040), line 6

Because the taxes up to the date of sale are considered paid by the seller on the date of sale, the seller is entitled to a 2004 tax deduction of \$933. This is the sum of the \$680 for 2003 and the \$253 for the 123 days the seller owned the home in 2004. The seller must also include the \$933 in the selling price when he or she figures

the gain or loss on the sale. The seller should contact the Browns in January 2005 to find out how much real estate tax is due for 2004.

Form 1099-S. For certain sales or exchanges of real estate, the person responsible for closing the sale (generally the settlement agent) prepares Form 1099-S, Proceeds From Real Estate Transactions, to report certain information to the IRS and to the seller of the property. Box 2 of the form is for the gross proceeds of the sale and should include the portion of the seller's real estate tax liability that the buyer will pay after the date of sale. The buyer includes these taxes in the cost basis of the property, and the seller both deducts this amount as a tax paid and includes it in the sales price of the property.

For a real estate transaction that involves a home, any real estate tax the seller paid in advance but that is the liability of the buyer appears on Form 1099-S, box 5. The buyer deducts this amount as a real estate tax, and the seller reduces his or her real estate tax deduction (or includes it in income) by the same amount. See *Refund (or rebate)*, later.

Taxes placed in escrow. If your monthly mortgage payment includes an amount placed in escrow (put in the care of a third party) for real estate taxes, you may not be able to deduct the total amount placed in escrow. You can deduct only the real estate tax that the third party actually paid to the taxing authority. If the third party does not notify you of the amount of real estate tax that was paid for you, contact the third party or the taxing authority to find the proper amount to show on your return.

Tenants by the entirety. If you and your spouse held property as tenants by the entirety and you file separate federal returns, each of you can deduct only the taxes each of you paid on the property.

Divorced individuals. If your divorce or separation agreement states that you must pay the

real estate taxes for a home owned by you and your spouse, part of your payments may be deductible as alimony and part as real estate taxes. See *Taxes and insurance* in chapter 20 for more information.

Minister's and military personnel housing allowances. If you are a minister or a member of the uniformed services and receive a housing allowance that you can exclude from income, you still can deduct all of the real estate taxes you pay on your home.

Refund (or rebate). If you receive a refund or rebate in 2004 of real estate taxes you paid in 2004, you must reduce your deduction by the amount refunded to you. If you receive a refund or rebate in 2004 of real estate taxes you deducted in an earlier year, you generally must include the refund or rebate in income in the year you receive it. However, you only need to include the amount of the deduction that reduced your tax in the earlier year. For more information, see *Recoveries* in chapter 13.



If you did not itemize deductions in the year you paid the tax, do not report the refund as income.

Real Estate-Related Items You Cannot Deduct

Payments for the following items generally are not deductible as real estate taxes.

- Taxes for local benefits.
- Itemized charges for services (such as trash and garbage pickup fees).
- Transfer taxes (or stamp taxes).
- Rent increases due to higher real estate taxes
- · Homeowners' association charges.

Taxes for local benefits. Deductible real estate taxes generally do not include taxes charged for local benefits and improvements tending to increase the value of your property. These include assessments for streets, sidewalks, water mains, sewer lines, public parking facilities, and similar improvements. You should increase the basis of your property by the amount of the assessment.

Local benefit taxes are deductible only if they are for maintenance, repair, or interest charges related to those benefits. If only a part of the taxes is for maintenance, repair, or interest, you must be able to show the amount of that part to claim the deduction. If you cannot determine what part of the tax is for maintenance, repair, or interest, none of it is deductible.

Taxes for local benefits may be included in your real estate tax bill. If your taxing authority (or mortgage lender) does not furnish you a copy of your real estate tax bill, ask for it. You should use the rules above to determine if the local benefit tax is deductible.

Itemized charges for services. An itemized charge for services to specific property or people is not a tax, even if the charge is paid to the taxing authority. For example, you cannot deduct the charge as a real estate tax if it is:

- A unit fee for the delivery of a service (such as a \$5 fee charged for every 1,000 gallons of water you use),
- A periodic charge for a residential service (such as a \$20 per month or \$240 annual fee charged to each homeowner for trash collection), or
- A flat fee charged for a single service provided by your government (such as a \$30 charge for mowing your lawn because it was allowed to grow higher than permitted under your local ordinance).



You must look at your real estate tax bill to determine if any nondeductible itemized charges, such as those just

listed, are included in the bill. If your taxing authority (or mortgage lender) does not furnish you a copy of your real estate tax bill, ask for it.

Exception. Service charges used to maintain or improve services (such as trash collection or police and fire protection) are deductible as real estate taxes if:

- The fees or charges are imposed at a like rate against all property in the taxing jurisdiction,
- The funds collected are not earmarked; instead, they are commingled with general revenue funds, and
- Funds used to maintain or improve services are not limited to or determined by the amount of these fees or charges collected.

Transfer taxes (or stamp taxes). Transfer taxes and similar taxes and charges on the sale of a personal home are not deductible. If they are paid by the seller, they are expenses of the sale and reduce the amount realized on the sale. If paid by the buyer, they are included in the cost basis of the property.

Rent increase due to higher real estate taxes. If your landlord increases your rent in the form of

a tax surcharge because of increased real estate taxes, you cannot deduct the increase as taxes.

Homeowners' association charges. These charges are not deductible because they are imposed by the homeowners' association, rather than the state or local government.

Personal Property Taxes

Personal property tax is deductible if it is a state or local tax that is:

- · Charged on personal property,
- Based only on the value of the personal property, and
- Charged on a yearly basis, even if it is collected more or less than once a year.

A tax that meets the above requirements can be considered charged on personal property even if it is for the exercise of a privilege. For example, a yearly tax based on value qualifies as a personal property tax even if it is called a registration fee and is for the privilege of registering motor vehicles or using them on the highways.

If the tax is partly based on value and partly based on other criteria, it may qualify in part.

Example. Your state charges a yearly motor vehicle registration tax of 1% of value plus 50 cents per hundredweight. You paid \$32 based on the value (\$1,500) and weight (3,400 lbs.) of your car. You can deduct \$15 (1% \times \$1,500) as a personal property tax because it is based on the value. The remaining \$17 (\$.50 \times 34), based on the weight, is not deductible.

Taxes and Fees You Cannot Deduct

Many federal, state, and local government taxes are not deductible because they do not fall within the categories discussed earlier. Other taxes and fees, such as federal income taxes, are not deductible because the tax law specifically prohibits a deduction for them. See Table 24-1.

Taxes and fees that are generally not deductible include the following items.

- Estate, inheritance, legacy, or succession taxes. However, you can deduct the estate tax attributable to income in respect of a decedent if you, as a beneficiary, must include that income in your gross income. In that case, deduct the estate tax as a miscellaneous deduction that is not subject to the 2%-of-adjusted-gross-income limit. For more information, see chapter 4.
- Federal income taxes. This includes taxes withheld from your pay.

- Fines. You cannot deduct penalties for violation of any law, including forfeiture of related collateral deposits.
- · Gift taxes.
- License fees. You cannot deduct license fees for personal purposes (such as marriage, driver's, and dog license fees).
- Per capita taxes. You cannot deduct state or local per capita taxes.
- Social security. This includes social security, Medicare, or railroad retirement taxes withheld from your pay.
- Social security and other employment taxes for household workers. However, the social security and other employment taxes you pay on the wages of a household worker may qualify as medical or child care expenses. For more information, see chapters 23 and 34.

Many taxes and fees other than those listed above are also nondeductible, unless they are ordinary and necessary expenses of a business or income producing activity. For other nondeductible items, see *Real Estate-Related Items You Cannot Deduct*, earlier.

Where To Deduct

You deduct taxes on the following schedules.

State and local income taxes. These taxes are deducted on Schedule A (Form 1040), line 5, even if your only source of income is from business, rents, or royalties. You must check box a on line 5. If you deduct these taxes, you cannot elect to deduct general sales taxes.

General sales tax deduction. These taxes are deducted on Schedule A (Form 1040), line 5. If you elect to deduct these taxes, you cannot deduct state and local income taxes. You must check box b on line 5.

Foreign income taxes. Generally, income taxes you pay to a foreign country or U.S. possession can be claimed as an itemized deduction on Schedule A (Form 1040), line 8, or as a credit against your U.S. income tax on Form 1040, line 50. To claim the credit, you may have to complete and attach Form 1116. For more information, see chapter 39, the Form 1040 instructions, or Publication 514.

Real estate taxes and personal property taxes. These taxes are deducted on Schedule A (Form 1040), lines 6 and 7, unless they are paid on property used in your business in which case they are deducted on Schedule C or Schedule F (Form 1040). Taxes on property that produces rent or royalty income are deducted on Schedule E (Form 1040).

Self-employment tax. Deduct one-half of your self-employment tax on Form 1040, line 30.

Other taxes. All other deductible taxes are deducted on Schedule A (Form 1040), line 8.

25.

Interest Expense

Reminders

Personal interest. Personal interest is not deductible. Examples of personal interest include interest on a loan to purchase an automobile for personal use and credit card and installment interest incurred for personal expenses.

But you may be able to deduct interest you pay on a qualified student loan. For details, see Publication 970, Tax Benefits for Education.

Limit on itemized deductions. If your adjusted gross income is more than \$142,700 (\$71,350 if you are married filing separately), the overall amount of your itemized deductions may be limited. See chapter 31 for more information about this limit.

Introduction

This chapter discusses interest. Interest is the amount you pay for the use of borrowed money.

The types of interest you can deduct as itemized deductions on Schedule A (Form 1040) are:

- Home mortgage interest, including certain points, and
- Investment interest.

This chapter explains these deductions. It also explains where to deduct other types of interest and lists some types of interest you cannot deduct.

Use Table 25-1 to find out where to get more information on various types of interest, including investment interest.

Useful Items

You may want to see:

Publication

□ 936 Home Mortgage Interest Deduction

Home Mortgage Interest

Generally, home mortgage interest is any interest you pay on a loan secured by your home (main home or a second home). The loan may be a mortgage to buy your home, a second mortgage, a line of credit, or a home equity loan.

You can deduct home mortgage interest only if you meet all the following conditions.

You must file Form 1040 and itemize deductions on Schedule A (Form 1040).

- You must be legally liable for the loan.
 You cannot deduct payments you make for someone else if you are not legally liable to make them. Both you and the lender must intend that the loan be repaid. In addition, there must be a true debtor-creditor relationship between you and the lender.
- The mortgage must be a secured debt on a qualified home. (Generally, your mortgage is a secured debt if you put your home up as collateral to protect the interests of the lender. The term "qualified home" means your main home or second home. For details, see Publication 936.)

Amount Deductible

In most cases, you will be able to deduct all of your home mortgage interest. Whether you can deduct all of it depends on the date you took out the mortgage, the amount of the mortgage, and your use of its proceeds.

Fully deductible interest. If all of your mortgages fit into one or more of the following three categories at all times during the year, you can deduct all of the interest on those mortgages. (If any one mortgage fits into more than one category, add the debt that fits in each category to your other debt in the same category.)

The three categories are:

- 1. Mortgages you took out on or before October 13, 1987 (called grandfathered debt).
- Mortgages you took out after October 13, 1987, to buy, build, or improve your home (called home acquisition debt), but only if throughout 2004 these mortgages plus any grandfathered debt totaled \$1 million or less (\$500,000 or less if married filing separately).
- Mortgages you took out after October 13, 1987, other than to buy, build, or improve your home (called home equity debt), but only if throughout 2004 these mortgages totaled \$100,000 or less (\$50,000 or less if married filing separately) and totaled no more than the fair market value of your home reduced by (1) and (2).

The dollar limits for the second and third categories apply to the combined mortgages on your main home and second home.

See *Part II* of Publication 936 for more detailed definitions of grandfathered, home acquisition, and home equity debt.

You can use Figure 25-A to check whether your home mortgage interest is fully deductible.

Limits on deduction. You cannot fully deduct interest on a mortgage that does not fit into any of the three categories listed above. If this applies to you, see *Part II* of Publication 936 to figure the amount of interest you can deduct.

Special Situations

This section describes certain items that can be included as home mortgage interest and others that cannot. It also describes certain special situations that may affect your deduction.

Late payment charge on mortgage payment. You can deduct as home mortgage interest a late payment charge if it was not for a specific service performed in connection with your mortgage loan.

Mortgage prepayment penalty. If you pay off your home mortgage early, you may have to pay a penalty. You can deduct that penalty as home mortgage interest provided the penalty is not for a specific service performed or cost incurred in connection with your mortgage loan.

Sale of home. If you sell your home, you can deduct your home mortgage interest (subject to any limits that apply) paid up to, but not including, the date of sale.

Example. John and Peggy Harris sold their home on May 7. Through April 30, they made home mortgage interest payments of \$1,220. The settlement sheet for the sale of the home showed \$50 interest for the 6-day period in May up to, but not including, the date of sale. Their mortgage interest deduction is \$1,270 (\$1,220 + \$50)

Prepaid interest. If you pay interest in advance for a period that goes beyond the end of the tax year, you must spread this interest over the tax years to which it applies. You can deduct in each year only the interest that qualifies as home mortgage interest for that year. However, see *Points*, later.

Mortgage interest credit. You may be able to claim a mortgage interest credit if you were issued a mortgage credit certificate (MCC) by a state or local government. Figure the credit on Form 8396, Mortgage Interest Credit. If you take this credit, you must reduce your mortgage interest deduction by the amount of the credit.

For more information on the credit, see chapter 39

Ministers' and military housing allowance. If you are a minister or a member of the uniformed services and receive a housing allowance that is not taxable, you can still deduct your home mortgage interest.

Mortgage assistance payments. If you qualify for mortgage assistance payments for lower-income families under section 235 of the National Housing Act, part or all of the interest on your mortgage may be paid for you. You cannot deduct the interest that is paid for you.

No other effect on taxes. Do not include these mortgage assistance payments in your income. Also, do not use these payments to reduce other deductions, such as real estate taxes.

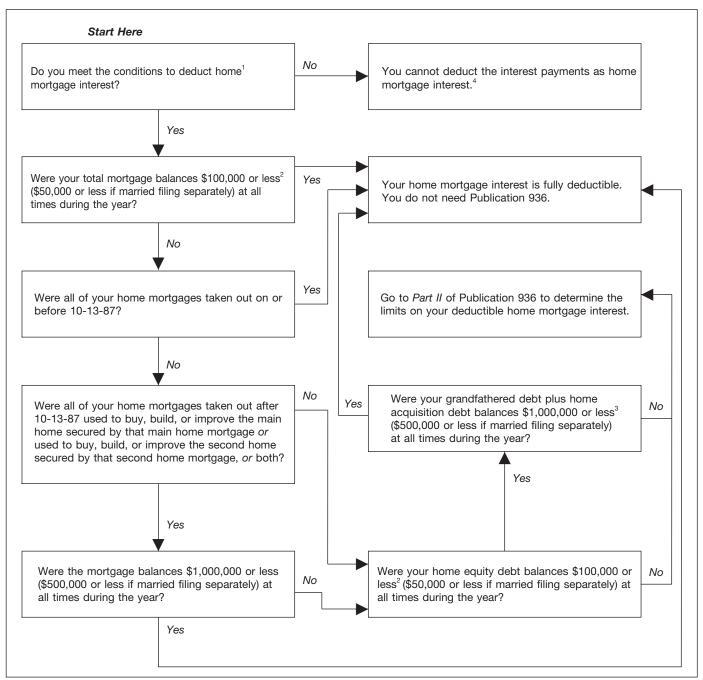
Divorced or separated individuals. If a divorce or separation agreement requires you or your spouse or former spouse to pay home mortgage interest on a home owned by both of you, the payment of interest may be alimony. See the discussion of *Payments for jointly-owned home* in chapter 20.

Redeemable ground rent. If you make annual or periodic rental payments on a redeemable ground rent, you can deduct them as mortgage interest.

Payments made to end the lease and to buy the lessor's entire interest in the land are not

Figure 25-A. Is My Home Mortgage Interest Fully Deductible?

(Instructions: Include balances of ALL mortgages secured by your main home and second home.



¹You must itemize deductions on Schedule A (Form 1040) and be legally liable for the loan. The loan must be a secured debt on a qualified home. See *Home Mortgage Interest*.

²If all mortgages on your main or second home exceed the home's fair market value, a lower limit may apply. See *Home equity debt limit* under *Home Equity Debt* in *Part II* of Publication 936.

³Amounts over the \$1,000,000 limit (\$500,000 if married filing separately) qualify as home equity debt if they are not more than the total home equity debt limit. See Publication 936 for more information about grandfathered debt, home acquisition debt, and home equity debt.

⁴See Table 25-1 for where to deduct other types of interest payments.

ground rents. You cannot deduct them. For more information, see Publication 936.

Nonredeemable ground rent. Payments on a nonredeemable ground rent are not mortgage interest. You can deduct them as rent if they are a business expense or if they are for rental property.

Rental payments. If you live in a house before final settlement on the purchase, any payments you make for that period are rent and not interest. This is true even if the settlement papers call them interest. You cannot deduct these payments as home mortgage interest.

Mortgage proceeds invested in tax-exempt securities. You cannot deduct the home mortgage interest on grandfathered debt or home equity debt if you used the proceeds of the mortgage to buy securities or certificates that produce tax-free income. "Grandfathered debt" and "home equity debt" are defined earlier under Amount Deductible.

Refunds of interest. If you receive a refund of interest in the same tax year you paid it, you must reduce your interest expense by the amount refunded to you. If you receive a refund of interest you deducted in an earlier year, you generally must include the refund in income in the year you receive it. However, you need to include it only up to the amount of the deduction that reduced your tax in the earlier year. This is true whether the interest overcharge was refunded to you or was used to reduce the outstanding principal on your mortgage.

If you received a refund of interest you overpaid in an earlier year, you generally will receive a Form 1098, Mortgage Interest Statement, showing the refund in box 3. For information about Form 1098, see *Mortgage Interest Statement*, later.

For more information on how to treat refunds of interest deducted in earlier years, see *Recoveries* in chapter 13.

Points

The term "points" is used to describe certain charges paid, or treated as paid, by a borrower to obtain a home mortgage. Points may also be called loan origination fees, maximum loan charges, loan discount, or discount points.

A borrower is treated as paying any points that a home seller pays for the borrower's mortgage. See *Points paid by the seller*, later.

General rule. You generally cannot deduct the full amount of points in the year paid. Because they are prepaid interest, you generally deduct them ratably over the life (term) of the mortgage. However, see *Deduction allowed in year paid*, and *Home improvement loan*.

Deduction allowed in year paid. You can fully deduct points in the year paid if you meet all the following tests. (You can use Figure 25-B as a quick guide to see whether your points are fully deductible in the year paid.)

- Your loan is secured by your main home. (Your main home is the one you live in most of the time.)
- Paying points is an established business practice in the area where the loan was made.

- 3. The points paid were not more than the points generally charged in that area.
- 4. You use the cash method of accounting. This means you report income in the year you receive it and deduct expenses in the year you pay them. (If you want more information about this method, see Accounting Methods in chapter 1.)
- The points were not paid in place of amounts that ordinarily are stated separately on the settlement statement, such as appraisal fees, inspection fees, title fees, attorney fees, and property taxes.
- 6. The funds you provided at or before closing, plus any points the seller paid, were at least as much as the points charged. The funds you provided do not have to have been applied to the points. They can include a down payment, an escrow deposit, earnest money, and other funds you paid at or before closing for any purpose. You cannot have borrowed these funds from your lender or mortgage broker.
- 7. You use your loan to buy or build your main home.
- The points were computed as a percentage of the principal amount of the mortgage.
- The amount is clearly shown on the settlement statement (such as the Uniform Settlement Statement, Form HUD-1) as points charged for the mortgage. The points may be shown as paid from either your funds or the seller's.

Note. If you meet all of these tests, you can choose to either fully deduct the points in the year paid, or deduct them over the life of the

Home improvement loan. You can also fully deduct in the year paid points paid on a loan to improve your main home, if tests (1) through (6) are met.



Second home. You cannot fully deduct in the year paid points you pay on loans secured by your second home.

You can deduct these points only over the life of the loan.

Refinancing. Generally, points you pay to refinance a mortgage are not deductible in full in the year you pay them. This is true even if the new mortgage is secured by your main home.

However, if you use part of the refinanced mortgage proceeds to improve your main home and you meet the first six tests listed under *Deduction allowed in year paid*, earlier, you can fully deduct the part of the points related to the improvement in the year you paid them with your own funds. You can deduct the rest of the points over the life of the loan.

Example 1. In 1992, Bill Fields got a mortgage to buy a home. In 2004, Bill refinanced that mortgage with a 15-year \$100,000 mortgage loan. The mortgage is secured by his home. To get the new loan, he had to pay three points (\$3,000). Two points (\$2,000) were for prepaid interest, and one point (\$1,000) was charged for services, in place of amounts that ordinarily are

stated separately on the settlement statement. Bill paid the points out of his private funds, rather than out of the proceeds of the new loan. The payment of points is an established practice in the area, and the points charged are not more than the amount generally charged there. Bill's first payment on the new loan was due July 1. He made six payments on the loan in 2004 and is a cash basis taxpayer.

Bill used the funds from the new mortgage to repay his existing mortgage. Although the new mortgage loan was for Bill's continued ownership of his main home, it was not for the purchase or improvement of that home. He cannot deduct all of the points in 2004. He can deduct two points (\$2,000) ratably over the life of the loan. He deducts \$67 [(\$2,000 \div 180 months) \times 6 payments] of the points in 2004. The other point (\$1,000) was a fee for services and is not deductible.

Example 2. The facts are the same as in Example 1, except that Bill used \$25,000 of the loan proceeds to improve his home and \$75,000 to repay his existing mortgage. Bill deducts 25% (\$25,000 \div \$100,000) of the points (\$2,000) in 2004. His deduction is \$500 (\$2,000 \times 25%).

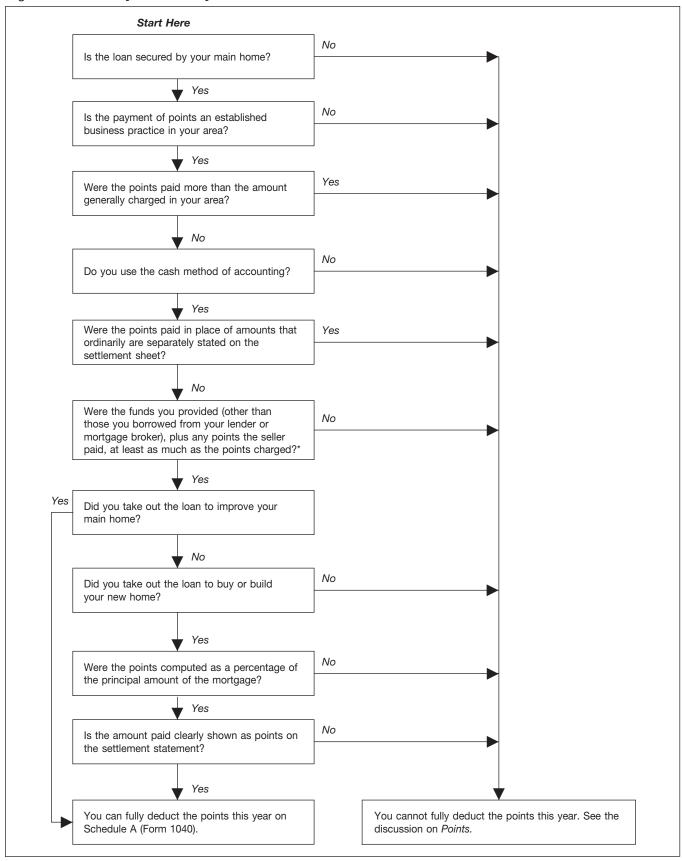
Bill also deducts the ratable part of the remaining \$1,500 (\$2,000 - \$500) that must be spread over the life of the loan. This is $$50 ($1,500 \div 180 \text{ months}) \times 6 \text{ payments}]$ in 2004. The total amount Bill deducts in 2004 is \$550 (\$500 + \$50).

Deduction allowed ratably. If you do not meet the tests above under *Deduction allowed in year paid*, the loan is not a home improvement loan, or you choose not to deduct your points in full in the year paid, you can deduct the points ratably (equally) over the life of the loan if you meet all the following tests.

- You use the cash method of accounting.
 This means you report income in the year you receive it and deduct expenses in the year you pay them. Most individuals use this method.
- Your loan is secured by a home. (The home does not need to be your main home.)
- 3. Your loan period is not more than 30 years.
- If your loan period is more than 10 years, the terms of your loan are same as other loans offered in your area for the same or longer period.
- Either your loan amount is \$250,000 or less, or the number of points is not more than:
 - a. 4, if your loan period is 15 years or less, or
 - b. 6, if your loan period is more than 15 years.

Original issue discount. If you do not qualify to either deduct the points in the year paid or deduct them ratably over the life of the loan, or if you choose not to use either of these methods, the points reduce the issue price of the loan. This reduction results in original issue discount, which is discussed in chapter 5 of Publication 535.

Figure 25-B. Are My Points Fully Deductible This Year?



^{*}The funds you provided do not have to have been applied to the points. They can include a down payment, an escrow deposit, earnest money, and other funds you paid at or before closing for any purpose.

Amounts charged for services. Amounts charged by the lender for specific services connected to the loan are not interest. Examples of these charges are:

- · Appraisal fees,
- · Notary fees,
- Preparation costs for the mortgage note or deed of trust,
- Mortgage insurance premiums, and
- · VA funding fees.

You cannot deduct these amounts as points either in the year paid or over the life of the mortgage. For information about the tax treatment of these amounts and other settlement fees and closing costs, get Publication 530, Tax Information for First-Time Homeowners.

Points paid by the seller. The term "points" includes loan placement fees that the seller pays to the lender to arrange financing for the buyer.

Treatment by seller. The seller cannot deduct these fees as interest. But they are a selling expense that reduces the amount realized by the seller. See chapter 16 for information on the sale of your home.

Treatment by buyer. The buyer reduces the basis of the home by the amount of the seller-paid points and treats the points as if he or she had paid them. If all the tests under *Deduction allowed in year paid*, earlier, are met, the buyer can deduct the points in the year paid. If any of those tests is not met, the buyer deducts the points over the life of the loan.

For information about basis, see chapter 14.

Funds provided are less than points. If you meet all the tests in *Deduction allowed in year paid*, earlier, except that the funds you provided were less than the points charged to you (test 6), you can deduct the points in the year paid, up to the amount of funds you provided. In addition, you can deduct any points paid by the seller.

Example 1. When you took out a \$100,000 mortgage loan to buy your home in December, you were charged one point (\$1,000). You meet all the tests for deducting points in the year paid, except the only funds you provided were a \$750 down payment. Of the \$1,000 charged for points, you can deduct \$750 in the year paid. You spread the remaining \$250 over the life of the mortgage.

Example 2. The facts are the same as in Example 1, except that the person who sold you your home also paid one point (\$1,000) to help you get your mortgage. In the year paid, you can deduct \$1,750 (\$750 of the amount you were charged plus the \$1,000 paid by the seller). You spread the remaining \$250 over the life of the mortgage. You must reduce the basis of your home by the \$1,000 paid by the seller.

Excess points. If you meet all the tests in *Deduction allowed in year paid*, earlier, except that the points paid were more than are generally paid in your area (test 3), you deduct in the year paid only the points that are generally charged. You must spread any additional points over the life of the mortgage.

Mortgage ending early. If you spread your deduction for points over the life of the mortgage, you can deduct any remaining balance in the year the mortgage ends. However, if you refinance the mortgage with the same lender, you cannot deduct any remaining balance of spread points. Instead, deduct the remaining balance over the term of the new loan.

A mortgage may end early due to a prepayment, refinancing, foreclosure, or similar event.

Example. Dan paid \$3,000 in points in 1994 that he had to spread out over the 15-year life of the mortgage. He had deducted \$2,000 of these points through 2003.

Dan prepaid his mortgage in full in 2004. He can deduct the remaining \$1,000 of points in 2004.

Limits on deduction. You cannot fully deduct points on a mortgage unless the mortgage fits into one of the categories listed earlier under *Fully deductible interest*. See Publication 936 for details.

Mortgage Interest Statement

If you paid \$600 or more of mortgage interest (including certain points) during the year on any one mortgage, you generally will receive a Form 1098, Mortgage Interest Statement, or a similar statement from the mortgage holder. You will receive the statement if you pay interest to a person (including a financial institution or a cooperative housing corporation) in the course of that person's trade or business. A governmental unit is a person for purposes of furnishing the statement.

The statement for each year should be sent to you by January 31 of the following year. A copy of this form will also be sent to the IRS.

The statement will show the total interest you paid during the year. If you purchased a main home during the year, it will also show the deductible points paid during the year, including seller-paid points. However, it should not show any interest that was paid for you by a government agency.

As a general rule, Form 1098 will include only points that you can fully deduct in the year paid. However, certain points not included on Form 1098 also may be deductible, either in the year paid or over the life of the loan. See *Points*, earlier, to determine whether you can deduct points not shown on Form 1098.

Prepaid interest on Form 1098. If you prepaid interest in 2004 that accrued in full by January 15, 2005, this prepaid interest may be included in box 1 of Form 1098. However, you cannot deduct the prepaid amount for January 2005 in 2004. (See *Prepaid interest*, earlier.) You will have to figure the interest that accrued for 2005 and subtract it from the amount in box 1. You will include the interest for January 2005 with the other interest you pay for 2005. See *How To Report*, later.

Refunded interest. If you received a refund of mortgage interest you overpaid in an earlier year, you generally will receive a Form 1098 showing the refund in box 3. See *Refunds of interest*, earlier.

Investment Interest

This section discusses the interest expenses you may be able to deduct as an investor.

If you borrow money to buy property you hold for investment, the interest you pay is investment interest. You can deduct investment interest subject to the limit discussed later. However, you cannot deduct interest you incurred to produce tax-exempt income. Nor can you deduct interest expenses on straddles.

Investment interest does not include any qualified home mortgage interest or any interest taken into account in computing income or loss from a passive activity.

Investment Property

Property held for investment includes property that produces interest, dividends, annuities, or royalties not derived in the ordinary course of a trade or business. It also includes property that produces gain or loss (not derived in the ordinary course of a trade or business) from the sale or trade of property producing these types of income or held for investment (other than an interest in a passive activity). Investment property also includes an interest in a trade or business activity in which you did not materially participate (other than a passive activity).

Partners, shareholders, and beneficiaries. To determine your investment interest, combine your share of investment interest from a partnership, S corporation, estate, or trust with your other investment interest.

Allocation of Interest Expense

If you borrow money for business or personal purposes as well as for investment, you must allocate the debt among those purposes. Only the interest expense on the part of the debt used for investment purposes is treated as investment interest. The allocation is not affected by the use of property that secures the debt.

Limit on Deduction

Generally, your deduction for investment interest expense is limited to the amount of your net investment income.

You can carry over the amount of investment interest that you could not deduct because of this limit to the next tax year. The interest carried over is treated as investment interest paid or accrued in that next year.

You can carry over disallowed investment interest to the next tax year even if it is more than your taxable income in the year the interest was paid or accrued.

Net Investment Income

Determine the amount of your net investment income by subtracting your investment expenses (other than interest expense) from your investment income.

Investment income. This generally includes your gross income from property held for invest-

ment (such as interest, dividends, annuities, and royalties). Investment income does not include Alaska Permanent Fund dividends. It also does not include qualified dividends or capital gain distributions unless you choose to include them.

Choosing to include qualified dividends. Investment income generally does not include qualified dividends (discussed in chapter 9). However, you can choose to include all or part of your qualified dividends in investment income.

You make this choice by completing Form 4952, line 4g, according to its instructions.

If you choose to include any amount of your qualified dividends in investment income, you must reduce your qualified dividends that are eligible for the lower capital gains tax rates by the same amount.

Choosing to include net capital gain. Investment income generally does not include net capital gain from disposing of investment property (including capital gain distributions from mutual funds). However, you can choose to include all or part of your net capital gain in investment income.

You make this choice by completing Form 4952, line 4g, according to its instructions.

If you choose to include any amount of your net capital gain in investment income, you must reduce your net capital gain that is eligible for the lower capital gains tax rates by the same amount.



Before making either choice, consider the overall effect on your tax liability. Compare your tax if you make one or both of these choices with your tax if you do not.

Investment income of child reported on parent's return. Investment income includes the part of your child's interest and dividend income that you choose to report on your return. If the child does not have qualified dividends, Alaska Permanent Fund dividends, or capital gain distributions, this is the amount on line 6 of Form 8814, Parents' Election To Report Child's Interest and Dividends.

Child's qualified dividends. If part of the amount you report is your child's qualified dividends, that part (which is reported on line 9b of Form 1040 or Form 1040A) generally does not count as investment income. However, you can choose to include all or part of it in investment income, as explained under Choosing to include qualified dividends, earlier.

Your investment income also includes the amount on Form 8814, line 6, (or, if applicable, the amount figured next under Child's Alaska Permanent Fund dividends).

Child's Alaska Permanent Fund dividends. If part of the amount you report is your child's Alaska Permanent Fund dividends, that part does not count as investment income. To figure the amount of your child's income that you can consider your investment income, start with the amount on Form 8814, line 6. Multiply that amount by a percentage that is equal to the Alaska Permanent Fund dividends divided by the total amount of interest and dividend income on Form 8814, lines 1a and 2. Subtract the result from the amount on Form 8814, line 6.

Child's capital gain distributions. If part of the amount you report is your child's capital gain distributions, that part (which is reported on

Schedule D, line 13 or Form 1040, line 13) generally does not count as investment income. However, you can choose to include all or part of it in investment income, as explained in Choosing to include net capital gain, earlier.

Your investment income also includes the amount on Form 8814, line 6, (or, if applicable, the amount figured under Child's Alaska Permanent Fund dividends, earlier).

Investment expenses. Investment expenses include all income-producing expenses (other than interest expense) relating to investment property that are allowable deductions after applying the 2% limit that applies to miscellaneous itemized deductions. Use the smaller of:

- 1. The investment expenses included on Schedule A (Form 1040), line 22, or
- 2. The amount on Schedule A, line 26.

Losses from passive activities. Income or expenses that you used in computing income or loss from a passive activity are not included in determining your investment income or investment expenses (including investment interest expense). See Publication 925, Passive Activity and At-Risk Rules, for information about passive activities.

Form 4952

Use Form 4952, Investment Interest Expense Deduction, to figure your deduction for investment interest.

Exception to use of Form 4952. You do not have to complete Form 4952 or attach it to your return if you meet all of the following tests.

- Your investment interest expense is not more than your investment income from interest and ordinary dividends minus any qualified dividends.
- · You have no other deductible investment expenses.
- You have no disallowed investment interest expense from 2003.

If you meet all of these tests, you can deduct all of your investment interest.

More Information

For more information on investment interest, see Investment Expenses in chapter 3 of Publication 550.

Items You Cannot Deduct

Some interest payments are not deductible. Certain expenses similar to interest also are not deductible. Nondeductible expenses include the following items.

- Personal interest (discussed later).
- Service charges (however, see Other Expenses in chapter 30).
- · Annual fees for credit cards.

- Loan fees.
- · Credit investigation fees.
- FHA mortgage insurance premiums and VA funding fees.
- · Interest to purchase or carry tax-exempt securities.

Penalties. You cannot deduct fines and penalties paid to a government for violations of law, regardless of their nature.

Personal Interest

Personal interest is not deductible. Personal interest is any interest that is not home mortgage interest, investment interest, business interest, or other deductible interest. It includes the following items.

- Interest on car loans (unless you use the car for business).
- Interest on federal, state, or local income tax.
- · Finance charges on credit cards, retail installment contracts, and revolving charge accounts incurred for personal expenses.
- Late payment charges by a public utility.



You may be able to deduct interest you pay on a qualified student loan. For details, see Publication 970.

Allocation of Interest

If you use the proceeds of a loan for more than one purpose (for example, personal and business), you must allocate the interest on the loan to each use. However, you do not have to allocate home mortgage interest if it is fully deductible, regardless of how the funds are used.

You allocate interest (other than fully deductible home mortgage interest) on a loan in the same way as the loan itself is allocated. You do this by tracing disbursements of the debt proceeds to specific uses. For details on how to do this, see chapter 5 of Publication 535.

How To Report

You must file Form 1040 to deduct any home mortgage interest expense on your tax return. Where you deduct your interest expense generally depends on how you use the loan proceeds. See Table 25-1 for a summary of where to deduct your interest expense.

Home mortgage interest and points. Deduct the home mortgage interest and points reported to you on Form 1098 on Schedule A (Form 1040), line 10. If you paid more deductible interest to the financial institution than the amount shown on Form 1098, show the larger deductible amount on line 10. Attach a statement explaining the difference and print "See attached" next to line 10.

Deduct home mortgage interest that was not reported to you on Form 1098 on Schedule A (Form 1040), line 11. If you paid home mortgage interest to the person from whom you bought your home, show that person's name, address, and taxpayer identification number (TIN) on the dotted lines next to line 11. The seller must give you this number and you must give the seller your TIN. A Form W-9 can be used for this purpose. Failure to meet any of these requirements may result in a \$50 penalty for each failure. The TIN can be either a social security number, an individual taxpayer identification number (issued by the Internal Revenue Service), or an employer identification number. See

Social Security Number in chapter 1 for more information about TINs.

If you can take a deduction for points that were not reported to you on Form 1098, deduct those points on Schedule A (Form 1040), line 12.

More than one borrower. If you and at least one other person (other than your spouse if you file a joint return) were liable for and paid interest on a mortgage that was for your home, and the other person received a Form 1098 showing the interest that was paid during the year, attach a statement to your return explaining this. Show

Table 25-1. Where To Deduct Your Interest Expense

IF you have	THEN deduct it on	AND for more information go to
Deductible student loan interest	Form 1040, line 26 or Form 1040A, line 18	Publication 970
Deductible home mortgage interest and points reported on Form 1098	Schedule A (Form 1040), line 10	Publication 936
Deductible home mortgage interest <i>not</i> reported on Form 1098	Schedule A (Form 1040), line 11	Publication 936
Deductible points <i>not</i> reported on Form 1098	Schedule A (Form 1040), line 12	Publication 936
Deductible investment interest (other than interest incurred to produce rents or royalties)	Schedule A (Form 1040), line 13	Publication 550
Deductible business interest (non-farm)	Schedule C or C-EZ (Form 1040)	Publication 535
Deductible farm business interest	Schedule F (Form 1040)	Publications 225 and 535
Deductible interest incurred to produce rents or royalties	Schedule E (Form 1040)	Publications 527 and 535
Personal interest	Not Deductible	

how much of the interest each of you paid, and give the name and address of the person who received the form. Deduct your share of the interest on Schedule A (Form 1040), line 11, and print "See attached" next to the line.

If you are the payer of record on a mortgage on which there are other borrowers entitled to a deduction for the interest shown on the Form 1098 you received, deduct only your share of the interest on Schedule A (Form 1040), line 10. You should let each of the other borrowers know what his or her share is.

Mortgage proceeds used for business or investment. If your home mortgage interest deduction is limited but all or part of the mortgage proceeds were used for business, investment, or other deductible activities, see Table 25-1. It shows where to deduct the part of your excess interest that is for those activities.

Investment interest. Deduct investment interest, subject to certain limits discussed in Publication 550, on Schedule A (Form 1040), line 13

Amortization of bond premium. There are various ways to treat the premium you pay to buy taxable bonds. See *Bond Premium Amortization* in Publication 550.

Income-producing rental or royalty interest. Deduct interest on a loan for income-producing rental or royalty property that is not used in your business in Part I of Schedule E (Form 1040).

Example. You rent out part of your home and borrow money to make repairs. You can deduct only the interest payment for the rented part in Part I of Schedule E (Form 1040). Deduct the rest of the interest payment on Schedule A (Form 1040) if it is deductible home mortgage interest.

26.

Contributions

Reminders

Disaster relief. You can deduct contributions earmarked for flood relief, hurricane relief, or other disaster relief to a qualified organization (defined later under *Organizations That Qualify To Receive Deductible Contributions*). However, you cannot deduct contributions earmarked for relief of a particular individual or family.

Written acknowledgment required. You can claim a deduction for a contribution of \$250 or more only if you have a written acknowledgment of your contribution from the qualified organization or if you have certain payroll deduction records. For more information, see *Records To Keep*, later in this chapter.

Payment partly for goods or services. A qualified organization must give you a written statement if you make a payment that is more than \$75 and is partly a contribution and partly for goods or services. The statement must tell you that you can deduct only the amount of your payment that is more than the value of the goods or services you received. It must also give you a good faith estimate of the value of those goods or services. See *Contributions From Which You Benefit*, later in this chapter, for more information.

Limit on itemized deductions. If your adjusted gross income is more than \$142,700 (\$71,350 if you are married filing separately), the overall amount of your itemized deductions may be limited. See chapter 31 for more information about this limit.

Introduction

This chapter explains how to claim a deduction for your charitable contributions. It discusses:

- Organizations that are qualified to receive deductible charitable contributions,
- The types of contributions you can deduct,
- How much you can deduct,
- · What records to keep, and
- How to report your charitable contributions.

A charitable contribution is a donation or gift to, or for the use of, a qualified organization. It is voluntary and is made without getting, or expecting to get, anything of equal value.

Form 1040 required. To deduct a charitable contribution, you must file Form 1040 and itemize deductions on Schedule A. The amount of your deduction may be limited if certain rules and limits explained in this chapter apply to you.

Useful Items

You may want to see:

Publication

□ 78 Cumulative List of Organizations

□ 526 Charitable Contributions

□ **561** Determining the Value of Donated Property

Form (and Instructions)

- □ Schedule A (Form 1040) Itemized Deductions
- □ 8283 Noncash Charitable Contributions

Organizations That Qualify To Receive Deductible Contributions

You can deduct your contributions only if you make them to a qualified organization. To become a qualified organization, most organizations other than churches and governments, as described below, must apply to the IRS.



You can ask any organization whether it is a qualified organization, and most will be able to tell you. Or you can

check IRS Publication 78, which lists most qualified organizations. You may find Publication 78 in your local library's reference section, or on the internet at www.irs.gov. You can also call the IRS Tax Exempt/Government Entities Customer Service at 1-877-829-5500 to find out if an organization is qualified.

Types of Qualified Organizations

Generally, only the five following types of organizations can be qualified organizations.

- A community chest, corporation, trust, fund, or foundation organized or created in or under the laws of the United States, any state, the District of Columbia, or any possession of the United States (including Puerto Rico). It must be organized and operated only for one or more of the following purposes.
 - a. Religious.
 - b. Charitable.
 - c. Educational.
 - d. Scientific.
 - e. Literary.
 - f. The prevention of cruelty to children or animals.

Certain organizations that foster national or international amateur sports competition also qualify.

2. War veterans' organizations, including posts, auxiliaries, trusts, or foundations, or-

- ganized in the United States or any of its possessions.
- Domestic fraternal societies, orders, and associations operating under the lodge system.

Note. Your contribution to this type of organization is deductible only if it is to be used solely for charitable, religious, scientific, literary, or educational purposes, or for the prevention of cruelty to children or animals

Certain nonprofit cemetery companies or corporations.

Note. Your contribution to this type of organization is not deductible if it can be used for the care of a specific lot or mausoleum crypt.

 The United States or any state, the District of Columbia, a U.S. possession (including Puerto Rico), a political subdivision of a state or U.S. possession, or an Indian tribal government or any of its subdivisions that perform substantial government functions.

Note. To be deductible, your contribution to this type of organization must be made solely for public purposes.

Examples. Qualified organizations include:

- Churches, a convention or association of churches, temples, synagogues, mosques, and other religious organizations.
- Most nonprofit charitable organizations such as the Red Cross and the United Way.
- Most nonprofit educational organizations, including the Boy and Girl Scouts of America, colleges, museums, and day-care centers if substantially all the child care provided is to enable individuals (the parents) to be gainfully employed and the services are available to the general public. However, if your contribution is a substitute for tuition or other enrollment fee, it is not deductible as a charitable contribution, as explained later under Contributions You Cannot Deduct.
- Nonprofit hospitals and medical research organizations.
- Utility company emergency energy programs, if the utility company is an agent for a charitable organization that assists individuals with emergency energy needs.
- Nonprofit volunteer fire companies.
- · Public parks and recreation facilities.
- Civil defense organizations.

Certain foreign charitable organizations.

Under income tax treaties with Canada, Israel, and Mexico, you may be able to deduct contributions to certain Canadian, Israeli, or Mexican charitable organizations. Generally, you must have income from sources in that country. For additional information on the deduction of contributions to Canadian charities, see Publication 597, Information on the United States—Canada Income Tax Treaty. If you need more information on how to figure your contribution to Mexican and Israeli charities, see Publication 526.

Table 26-1. Examples of Charitable Contributions—A Quick Check

Use the following lists for a quick check of contributions you can or cannot deduct. See the rest of this chapter for more information and additional rules and limits that may apply.

Deductible As Charitable Contributions

Money or property you give to:

- Churches, synagogues, temples, mosques, and other religious organizations
- Federal, state, and local governments, if your contribution is solely for public purposes (for example, a gift to reduce the public debt)
- · Nonprofit schools and hospitals
- Public parks and recreation facilities
- Salvation Army, Red Cross, CARE, Goodwill Industries, United Way, Boy Scouts, Girl Scouts, Boys and Girls Clubs of America, etc.
- War veterans groups

Costs you pay for a student living with you, sponsored by a qualified organization

Out-of-pocket expenses when you serve a qualified organization as a volunteer

Not Deductible As Charitable Contributions

Money or property you give to:

- Civic leagues, social and sports clubs, labor unions, and chambers of commerce
- Foreign organizations (except certain Canadian, Israeli, and Mexican charities)
- · Groups that are run for personal profit
- Groups whose purpose is to lobby for law changes
- · Homeowners' associations
- Individuals
- Political groups or candidates for public office

Cost of raffle, bingo, or lottery tickets

Dues, fees, or bills paid to country clubs, lodges, fraternal orders, or similar groups

Tuition

Value of your time or services

Value of blood given to a blood bank

Contributions You Can Deduct

Generally, you can deduct your contributions of money or property that you make to, or for the use of, a qualified organization. A gift or contribution is "for the use of" a qualified organization when it is held in a legally enforceable trust for the qualified organization or in a similar legal arrangement.

If you give property to a qualified organization, you generally can deduct the fair market value of the property at the time of the contribution. See *Contributions of Property*, later in this chapter.

Your deduction for charitable contributions is generally limited to 50% of your adjusted gross income, but in some cases 20% and 30% limits may apply. See *Limits on Deductions*, later.

Table 26-1 lists some examples of contributions you can deduct and some that you cannot deduct.

Contributions From Which You Benefit

If you receive a benefit as a result of making a contribution to a qualified organization, you can deduct only the amount of your contribution that is more than the value of the benefit you receive.

If you pay more than fair market value to a qualified organization for merchandise, goods, or services, the amount you pay that is more than the value of the item can be a charitable contribution. For the excess amount to qualify,

you must pay it with the intent to make a charitable contribution.

Example 1. You pay \$65 for a ticket to a dinner-dance at a church. All of the proceeds of the function go to the church. The ticket to the dinner-dance has a fair market value of \$25. When you buy your ticket, you know that its value is less than your payment. To figure the amount of your charitable contribution, you subtract the value of the benefit you receive (\$25) from your total payment (\$65). You can deduct \$40 as a contribution to the church.

Example 2. At a fund-raising auction conducted by a charity, you pay \$600 for a week's stay at a beach house. The amount you pay is no more than the fair rental value. You have not made a deductible charitable contribution.

Athletic events. If you make a payment to, or for the benefit of, a college or university and, as a result, you receive the right to buy tickets to an athletic event in the athletic stadium of the college or university, you can deduct 80% of the payment as a charitable contribution.

If any part of your payment is for tickets (rather than the right to buy tickets), that part is not deductible. In that case, subtract the price of the tickets from your payment. 80% of the remaining amount is a charitable contribution.

Example 1. You pay \$300 a year for membership in an athletic scholarship program maintained by a university (a qualified organization). The only benefit of membership is that you have the right to buy one season ticket for a seat in a designated area of the stadium at the university's home football games. You can de-

duct \$240 (80% of \$300) as a charitable contribution.

Example 2. The facts are the same as in Example 1 except that your \$300 payment included the purchase of one season ticket for the stated ticket price of \$120. You must subtract the usual price of a ticket (\$120) from your \$300 payment. The result is \$180. Your deductible charitable contribution is \$144 (80% of \$180).

Charity benefit events. If you pay a qualified organization more than fair market value for the right to attend a charity ball, banquet, show, sporting event, or other benefit event, you can deduct only the amount that is more than the value of the privileges or other benefits you receive.

If there is an established charge for the event, that charge is the value of your benefit. If there is no established charge, your contribution is that part of your payment that is more than the reasonable value of the right to attend the event. Whether you use the tickets or other privileges has no effect on the amount you can deduct. However, if you return the ticket to the qualified organization for resale, you can deduct the entire amount you paid for the ticket.



Even if the ticket or other evidence of payment indicates that the payment is a "contribution," this does not mean

you can deduct the entire amount. If the ticket shows the price of admission and the amount of the contribution, you can deduct the contribution amount.

Example. You pay \$40 to see a special showing of a movie for the benefit of a qualified organization. Printed on the ticket is "Contribution—\$40." If the regular price for the movie is \$8, your contribution is \$32 (\$40 payment – \$8 regular price).

Membership fees or dues. You may be able to deduct membership fees or dues you pay to a qualified organization. However, you can deduct only the amount that is more than the value of the benefits you receive. You cannot deduct dues, fees, or assessments paid to country clubs and other social organizations. They are not qualified organizations.

Certain membership benefits can be disregarded. Both you and the organization can disregard certain membership benefits you get in return for an annual payment of \$75 or less to the qualified organization. You can pay more than \$75 to the organization if the organization does not require a larger payment for you to get the benefits. The following benefits are covered under this rule.

- Any rights or privileges, other than those discussed under Athletic events, earlier, that you can use frequently while you are a member, such as:
 - a. Free or discounted admission to the organization's facilities or events,
 - b. Free or discounted parking,
 - c. Preferred access to goods or services,
 - d. Discounts on the purchase of goods and services.

Table 26-2. Volunteers' Questions and Answers

If you do volunteer work for a qualified organization, the following questions and answers may apply to you. All of the rules explained in this chapter also apply. See, in particular, Out-of-Pocket Expenses in Giving Services

this chapter also apply. See, in particular, Out-of-Pocket Expenses in Giving Services.		
Question	Answer	
I do volunteer work 6 hours a week in the office of a qualified organization. The receptionist is paid \$6 an hour to do the same work I do. Can I deduct \$36 a week for my time? The office is 30 miles from my home. Can I deduct any of my car expenses for these trips?	No, you cannot deduct the value of your time or services. Yes, you can deduct the costs of gas and oil that are directly related to getting to and from the qualified organization where you are a volunteer. If you don't want to figure your actual costs, you can deduct 14 cents for each mile.	
I volunteer as a Red Cross nurse's aide at a hospital. Can I deduct the cost of uniforms that I must wear?	Yes, you can deduct the cost of buying and cleaning your uniforms if the hospital is a qualified organization, the uniforms are not suitable for everyday use, and you must wear them when volunteering.	
I pay a babysitter to watch my children while I do volunteer work for a qualified organization. Can I deduct these costs?	No, you cannot deduct payments for child care expenses as a charitable contribution, even if they are necessary so you can do volunteer work for a qualified organization. (If you have child care expenses so you can work for pay, see chapter 34.)	

2. Admission, while you are a member, to events that are open only to members of the organization, if the organization reasonably projects that the cost per person (excluding any allocated overhead) is not more than \$8.20.

Token items. You can deduct your entire payment to a qualified organization as a charitable contribution if both of the following are true.

- · You get a small item or other benefit of token value.
- The qualified organization correctly determines that the value of the item or benefit you received is not substantial and informs you that you can deduct your payment in full.

Written statement. A qualified organization must give you a written statement if you make a payment to it that is more than \$75 and is partly a contribution and partly for goods or services. The statement must tell you that you can deduct only the amount of your payment that is more than the value of the goods or services you received. It must also give you a good faith estimate of the value of those goods or services.

The organization can give you the statement either when it solicits or when it receives the payment from you.

Exception. An organization will not have to give you this statement if one of the following is true.

- 1. The organization is:
 - a. The type of organization described in (5) under Types of Qualified Organizations, earlier, or
 - b. Formed only for religious purposes, and the only benefit you receive is an intangible religious benefit (such as admission to a religious ceremony) that generally is not sold in commercial transactions outside the donative context.

- 2. You receive only items whose value is not substantial. See Token items, earlier.
- 3. You receive only membership benefits that can be disregarded, as described earlier.

Expenses Paid for Student Living With You

You may be able to deduct some expenses of having a student live with you. You can deduct qualifying expenses for a foreign or American student who:

- 1. Lives in your home under a written agreement between you and a qualified organization as part of a program of the organization to provide educational opportunities for the student,
- 2. Is not your dependent or relative, and
- 3. Is a full-time student in the twelfth or any lower grade at a school in the United States.



You can deduct up to \$50 a month for each full calendar month the student lives with you. Any month when condi-

tions (1) through (3) above are met for 15 days or more counts as a full month.

For additional information, see Expenses Paid for Student Living With You in Publication

Mutual exchange program. You cannot deduct the costs of a foreign student living in your home under a mutual exchange program through which your child will live with a family in a foreign country.

Out-of-Pocket Expenses in Giving Services

You may be able to deduct some amounts you pay in giving services to a qualified organization. The amounts must be:

- · Unreimbursed,
- · Directly connected with the services,

- · Expenses you had only because of the services you gave, and
- Not personal, living, or family expenses.

Table 26-2 contains questions and answers that apply to some individuals who volunteer their services.

Conventions. If you are a chosen representative attending a convention of a qualified organization, you can deduct actual unreimbursed expenses for travel and transportation, including a reasonable amount for meals and lodging, while away from home overnight in connection with the convention. However, see *Travel*, later.

You cannot deduct personal expenses for sightseeing, fishing parties, theater tickets, or nightclubs. You also cannot deduct travel, meals and lodging, and other expenses for your spouse or children.

You cannot deduct your expenses in attending a church convention if you go only as a member of your church rather than as a chosen representative. You can deduct unreimbursed expenses that are directly connected with giving services for your church during the convention.

Uniforms. You can deduct the cost and upkeep of uniforms that are not suitable for everyday use and that you must wear while performing donated services for a charitable organization.

Foster parents. You may be able to deduct as a charitable contribution some of the costs of being a foster parent (foster care provider) if you have no profit motive in providing the foster care and are not, in fact, making a profit. A qualified organization must designate the individuals you take into your home for foster care.

You can deduct expenses that meet both of the following requirements.

- 1. They are unreimbursed out-of-pocket expenses to feed, clothe, and care for the foster child.
- 2. They must be mainly to benefit the qualified organization.

Unreimbursed expenses that you cannot deduct as charitable contributions may be considered support provided by you in determining whether you can claim the foster child as a dependent. For details see chapter 3.

Example. You cared for a foster child because you wanted to adopt her, not to benefit the agency that placed her in your home. Your unreimbursed expenses are not deductible as charitable contributions.

Car expenses. You can deduct unreimbursed out-of-pocket expenses, such as the cost of gas and oil, that are directly related to the use of your car in giving services to a charitable organization. You cannot deduct any part of general repair and maintenance expenses, depreciation, registration fees, or the costs of tires or insurance.

If you do not want to deduct your actual expenses, you can use a standard mileage rate of 14 cents a mile to figure your contribution.

You can deduct parking fees and tolls whether you use your actual expenses or the standard mileage rate.

You must keep reliable written records of your car expenses. For more information, see *Car expenses* under *Records To Keep*, later.

Travel. Generally, you can claim a charitable contribution deduction for travel expenses necessarily incurred while you are away from home performing services for a charitable organization only if there is no significant element of personal pleasure, recreation, or vacation in the travel. This applies whether you pay the expenses directly or indirectly. You are paying the expenses indirectly if you make a payment to the charitable organization and the organization pays for your travel expenses.

The deduction for travel expenses will not be denied simply because you enjoy providing services to the charitable organization. Even if you enjoy the trip, you can take a charitable contribution deduction for your travel expenses if you are on duty in a genuine and substantial sense throughout the trip. However, if you have only nominal duties, or if for significant parts of the trip you do not have any duties, you cannot deduct your travel expenses.

Example 1. You are a troop leader for a tax-exempt youth group and you help take the group on a camping trip. You are responsible for overseeing the setup of the camp and for providing adult supervision for other activities during the entire trip. You participate in the activities of the group and really enjoy your time with them. You oversee the breaking of camp and you help transport the group home. You can deduct your travel expenses.

Example 2. You sail from one island to another and spend 8 hours a day counting whales and other forms of marine life. The project is sponsored by a charitable organization. In most circumstances, you cannot deduct your expenses.

Example 3. You work for several hours each morning on an archaeological dig sponsored by a charitable organization. The rest of the day is free for recreation and sightseeing. You cannot take a charitable contribution deduction even though you work very hard during those few hours.

Example 4. You spend the entire day attending a charitable organization's regional meeting as a chosen representative. In the evening you go to the theater. You can claim your travel expenses as charitable contributions, but you cannot claim the cost of your evening at the theater

Daily allowance (per diem). If you provide services for a charitable organization and receive a daily allowance to cover reasonable travel expenses, including meals and lodging while away from home overnight, you must include in income the amount of the allowance that is more than your deductible travel expenses. You can deduct your necessary travel expenses that are more than the allowance.

Deductible travel expenses. These include:

- · Air, rail, and bus transportation,
- Out-of-pocket expenses for your car,
- Taxi fares or other costs of transportation between the airport or station and your hotel.
- · Lodging costs, and
- The cost of meals.

Because these travel expenses are not business-related, they are not subject to the same limits as business-related expenses. For information on business travel expenses, see *Travel Expenses* in chapter 28.

Contributions You Cannot Deduct

There are some contributions you cannot deduct, such as those made to individuals and those made to nonqualified organizations. (See Contributions to Individuals and Contributions to Nonqualified Organizations, next). There are others you can deduct only part of, as discussed later under Contributions From Which You Benefit.

Contributions to Individuals

You cannot deduct contributions to specific individuals, including the following.

- Contributions to fraternal societies made for the purpose of paying medical or burial expenses of deceased members.
- Contributions to individuals who are needy or worthy. This includes contributions to a qualified organization if you indicate that your contribution is for a specific person.
 But you can deduct a contribution that you give to a qualified organization that in turn helps needy or worthy individuals if you do not indicate that your contribution is for a specific person.
- Payments to a member of the clergy that can be spent as he or she wishes, such as for personal expenses.

 Expenses you paid for another person who provided services to a qualified organization

Example. Your son does missionary work. You pay his expenses. You cannot claim a deduction for your son's unreimbursed expenses related to his contribution of services.

Payments to a hospital that are for services for a specific patient. You cannot deduct these payments even if the hospital is operated by a city, a state, or other qualified organization.

Contributions to Nonqualified Organizations

You cannot deduct contributions to organizations that are not qualified to receive tax-deductible contributions, including the following.

- 1. Certain state bar associations if:
 - a. The state bar is not a political subdivision of a state.
 - The bar has private, as well as public, purposes, such as promoting the professional interests of members, and
 - c. Your contribution is unrestricted and can be used for private purposes.
- 2. Chambers of commerce and other business leagues or organizations.
- 3. Civic leagues and associations.
- 4. Communist organizations.
- 5. Country clubs and other social clubs.
- 6. Foreign organizations other than:
 - a. A U.S. organization that transfers funds to a charitable foreign organization if the U.S. organization controls the use of the funds or if the foreign organization is only an administrative arm of the U.S. organization, or
 - b. Certain Canadian, Israeli, or Mexican charitable organizations. See Certain foreign charitable organizations under Organizations That Qualify To Receive Deductible Contributions, earlier.
- 7. Homeowners' associations.
- Labor unions. But you may be able to deduct union dues as a miscellaneous itemized deduction, subject to the 2%-of-adjusted-gross-income limit, on Schedule A (Form 1040). See chapter 30.
- 9. Political organizations and candidates.

Contributions From Which You Benefit

If you receive or expect to receive a financial or economic benefit as a result of making a contribution to a qualified organization, you cannot deduct the part of the contribution that represents the value of the benefit you receive. These contributions include the following.

- Contributions for lobbying. This includes amounts that you earmark for use in, or in connection with, influencing specific legislation.
- Contributions to a retirement home that are clearly for room, board, maintenance, or admittance. Also, if the amount of your contribution depends on the type or size of apartment you will occupy, it is not a charitable contribution.
- Costs of raffles, bingo, lottery, etc. You cannot deduct as a charitable contribution amounts you pay to buy raffle or lottery tickets or to play bingo or other games of chance. For information on how to report gambling winnings and losses, see chapter 13 and chapter 30.
- Dues to fraternal orders and similar groups. However, see Membership fees or dues, earlier, under Contributions You Can Deduct.
- Tuition, or amounts you pay instead of tuition, even if you pay them for children to attend parochial schools or qualifying nonprofit day-care centers. You also cannot deduct any fixed amount you may be required to pay in addition to the tuition fee to enroll in a private school, even if it is designated as a "donation."

Value of Time or Services

You cannot deduct the value of your time or services, including:

- Blood donations to the Red Cross or to blood banks, and
- The value of income lost while you work as an unpaid volunteer for a qualified organization.

Personal Expenses

You cannot deduct personal, living, or family expenses, such as:

- The cost of meals you eat while you perform services for a qualified organization unless it is necessary for you to be away from home overnight while performing the services. or
- Adoption expenses, including fees paid to an adoption agency and the costs of keeping a child in your home before adoption is final. However, you may be able to claim a tax credit for these expenses and exclude from your gross income adoption expenses paid or reimbursed by your employer. See Adoption Credit in chapter 39 and Publication 968, Tax Benefits for Adoption.

You also may be able to claim an exemption for the child. See *Adoption* in chapter 3.

Appraisal Fees

Fees that you pay to find the fair market value of donated property are not deductible as contributions. You can claim them, subject to the 2%-of-adjusted-gross-income limit, as miscellaneous deductions on Schedule A (Form 1040). See chapter 30.

Contributions of Property

If you contribute property to a qualified organization, the amount of your charitable contribution is generally the fair market value of the property at the time of the contribution. However, if the property has increased in value, you may have to make some adjustments to the amount of your deduction. See *Giving Property That Has Increased in Value*, later.

For information about the records you must keep and the information you must furnish with your return if you donate property, see *Records To Keep* and *How To Report*, later.

Partial interest in property. Generally, you cannot deduct a charitable contribution (not made by a transfer in trust) of less than your entire interest in property.

Right to use property. A contribution of the right to use property is a contribution of less than your entire interest in that property and is not deductible. For exceptions and more information, see *Partial Interest in Property Not in Trust* in Publication 561.

Future interests in tangible personal property. You can deduct the value of a charitable contribution of a future interest in tangible personal property only after all intervening interests in and rights to the actual possession or enjoyment of the property have either expired or been turned over to someone other than yourself, a related person, or a related organization.

Future interest. This is any interest that is to begin at some future time, regardless of whether it is designated as a future interest under state law.

Determining Fair Market Value

This section discusses general guidelines for determining the fair market value of various types of donated property.

Fair market value is the price at which property would change hands between a willing buyer and a willing seller, neither having to buy or sell, and both having reasonable knowledge of all the relevant facts. Publication 561 contains a more complete discussion.

Used clothing and household goods. Generally, the fair market value of used clothing and household goods is far less than its original cost.

For used clothing, you should claim as the value the price that buyers of used items actually pay in used clothing stores, such as consignment or thrift shops. See *Household Goods* in Publication 561 for information on the valuation of household goods, such as furniture, appliances, and linens.

Example. Dawn Greene donated a coat to a thrift store operated by her church. She paid \$300 for the coat 3 years ago. Similar coats in

the thrift store sell for \$50. The fair market value of the coat is reasonably determined to be \$50. Dawn's donation is limited to \$50.

Cars, boats, and aircraft. If you contribute a car, boat, or aircraft to a charitable organization, you must determine its fair market value.

Certain commercial firms and trade organizations publish used car pricing guides, commonly called "blue books," containing complete dealer sale prices or dealer average prices for recent model years. The guides may be published monthly or seasonally and for different regions of the country. These guides also provide estimates for adjusting for unusual equipment, unusual mileage, and physical condition. The prices are not "official" and these publications are not considered an appraisal of any specific donated property. But they do provide clues for making an appraisal and suggest relative prices for comparison with current sales and offerings in your area.

Example. You donate your car to a local high school for use by their students studying automobile repair. Your credit union told you that the "blue book" value of the car is \$1,600. However, your car needs extensive repairs and, after some checking, you find that you could sell it for \$750. You can deduct \$750, the true fair market value of the car, as a charitable contribution.

Large quantities. If you contribute a large number of the same item, fair market value is the price at which comparable numbers of the item are being sold.

Giving Property That Has Decreased in Value

If you contribute property with a fair market value that is less than your basis in it, your deduction is limited to its fair market value. You cannot claim a deduction for the difference between the property's basis and its fair market value.

Giving Property That Has Increased in Value

If you contribute property with a fair market value that is more than your basis in it, you may have to reduce the fair market value by the amount of appreciation (increase in value) when you figure your deduction.

Your basis in property is generally what you paid for it. See chapter 14 if you need more information about basis.

Different rules apply to figuring your deduction, depending on whether the property is:

- 1. Ordinary income property, or
- 2. Capital gain property.

Ordinary income property. Property is ordinary income property if its sale at fair market value on the date it was contributed would have resulted in ordinary income or in short-term capital gain. Examples of ordinary income property are inventory, works of art created by the donor, manuscripts prepared by the donor, and capital assets held 1 year or less.

Amount of deduction. The amount you can deduct for a contribution of ordinary income property is its fair market value less the amount that would be ordinary income or short-term capital gain if you sold the property for its fair market value. Generally, this rule limits the deduction to your basis in the property.

Example. You donate stock that you held for 5 months to your church. The fair market value of the stock on the day you donate it is \$1,000, but you paid only \$800 (your basis). Because the \$200 of appreciation would be short-term capital gain if you sold the stock, your deduction is limited to \$800 (fair market value less the appreciation).

Capital gain property. Property is capital gain property if its sale at fair market value on the date of the contribution would have resulted in long-term capital gain. It includes capital assets held more than 1 year, as well as certain real property and depreciable property used in your trade or business and, generally, held more than 1 year.

Amount of deduction — **general rule.** When figuring your deduction for a gift of capital gain property, you usually can use the fair market value of the gift.

Exceptions. In certain situations, you must reduce the fair market value by any amount that would have been long-term capital gain if you had sold the property for its fair market value. Generally, this means reducing the fair market value to the property's cost or other basis.

Bargain sales. A bargain sale of property to a qualified organization (a sale or exchange for less than the property's fair market value) is partly a charitable contribution and partly a sale or exchange. A bargain sale may result in a taxable gain.

More information. For more information on donated appreciated property, see *Giving Property That Has Increased in Value* in Publication 526.

When To Deduct

You can deduct your contributions only in the year you actually make them in cash or other property (or in a later carryover year, as explained later under *Carryovers*). This applies whether you use the cash or an accrual method of accounting.

Time of making contribution. Usually, you make a contribution at the time of its unconditional delivery.

Checks. A check that you mail to a charity is considered delivered on the date you mail it.

Credit card. Contributions charged on your bank credit card are deductible in the year you make the charge.

Pay-by-phone account. If you use a pay-by-phone account, the date you make a contribution is the date the financial institution pays the amount. This date should be shown on the statement the financial institution sends to you.

Stock certificate. A gift to a charity of a properly endorsed stock certificate is completed on the date of mailing or other delivery to the charity or to the charity's agent. However, if you give a stock certificate to your agent or to the issuing corporation for transfer to the name of the charity, your gift is not completed until the date the stock is transferred on the books of the corporation.

Promissory note. If you issue and deliver a promissory note to a charitable organization as a contribution, it is not a contribution until you make the note payments.

Option. If you grant an option to buy real property at a bargain price to a charitable organization, you cannot take a deduction until the organization exercises the option.

Borrowed funds. If you make a contribution with borrowed funds, you can deduct the contribution in the year you make it, regardless of when you repay the loan.

Limits on Deductions

If your total contributions for the year are 20% or less of your adjusted gross income, you do not need to read this section. The limits discussed here do not apply to you.

The amount of your deduction is limited to 50% of your adjusted gross income and may be limited to 30% or 20% of your adjusted gross income, depending on the type of property you give and the type of organization you give it to. These limits are described below.

If your contributions are more than any of the limits that apply, see *Carryovers*, later.

50% Limit

This limit applies to the total of all charitable contributions you make during the year. This means that your deduction for charitable contributions cannot be more than 50% of your adjusted gross income for the year.

Generally, the 50% limit is the only limit that applies to gifts to organizations listed below under 50% limit organizations. But there is one exception. A 30% limit also applies to these gifts if they are gifts of capital gain property for which you figure your deduction using fair market value without reduction for appreciation. (See Special 30% Limit for Capital Gain Property, later.)

50% limit organizations. You can ask any organization whether it is a 50% limit organization and most will be able to tell you. Or you can check IRS Publication 78 or call the IRS Tax Exempt/Government Entities Customer Service at the number listed earlier under *Organizations that Qualify To Receive Deductible Contributions*. The following is a partial list of the types of organizations that are 50% limit organizations.

- Churches and conventions or associations of churches.
- Educational organizations with a regular faculty and curriculum that normally have a regularly enrolled student body attending classes on site.

- Hospitals and certain medical research organizations associated with these hospitals
- · Publicly supported charities.
- · Private operating foundations.
- Private nonoperating foundations that make qualifying distributions of 100% of contributions within 2½ months following the year they receive the contributions.
- Certain private foundations whose contributions are pooled in a common fund, the income and principal of which are paid to public charities.

30% Limit

A 30% limit applies to the following gifts.

- Gifts to all qualified organizations other than 50% limit organizations. This includes gifts to veterans' organizations, fraternal societies, nonprofit cemeteries, and certain private nonoperating foundations.
- Gifts for the use of any organization. However, if these gifts are of capital gain property, they are subject to the 20% limit, described later, rather than the 30% limit.

Student living with you. Amounts you spend on behalf of a student living with you are subject to the 30% limit. These amounts are considered a contribution for the use of a qualified organization.

Special 30% Limit for Capital Gain Property

A special 30% limit applies to gifts of capital gain property to 50% limit organizations. (For gifts of capital gain property to other organizations, see 20% Limit, later.) However, the special 30% limit does not apply when you choose to reduce the fair market value of the property by the amount that would have been long-term capital gain if you had sold the property. Instead, only the 50% limit applies.

Two separate 30% limits. This special 30% limit for capital gain property is separate from the other 30% limit. Therefore, the deduction of a contribution subject to one 30% limit does not reduce the amount you can deduct for contributions subject to the other 30% limit. However, the total you deduct cannot be more than 50% of your adjusted gross income.

Example. Your adjusted gross income is \$50,000. During the year, you gave capital gain property with a fair market value of \$15,000 to a 50% limit organization. You do not choose to reduce the property's fair market value by its appreciation in value. You also gave \$10,000 cash to a qualified organization that is not a 50% limit organization. The \$15,000 gift of property is subject to the special 30% limit. The \$10,000 cash gift is subject to the other 30% limit. Both gifts are fully deductible because neither is more than the 30% limit that applies (\$15,000 in each case) and together they are not more than the 50% limit (\$25,000).

For more information, see the rules for electing the 50% limit for capital gain property under *How To Figure Your Deduction When Limits Apply* in Publication 526.

20% Limit

This limit applies to all gifts of capital gain property to or for the use of qualified organizations (other than gifts of capital gain property to 50% limit organizations).

Carryovers

You can carry over your contributions that you are not able to deduct in the current year because they exceed your adjusted-gross-income limits. You can deduct the excess in each of the next 5 years until it is used up, but not beyond that time. For more information, see *Carryovers* in Publication 526.

Records To Keep

You must keep records to prove the amount of the cash and noncash contributions you make during the year. The kind of records you must keep depends on the amount of your contributions and whether they are cash or noncash contributions.

Note. An organization generally must give you a written statement if it receives a payment from you that is more than \$75 and is partly a contribution and partly for goods or services. (See *Contributions From Which You Benefit* under *Contributions You Can Deduct*, earlier.) Keep the statement for your records. It may satisfy all or part of the recordkeeping requirements explained in the following discussions.

Cash Contributions

Cash contributions include those paid by cash, check, credit card, or payroll deduction. They also include your out-of-pocket expenses when donating your services.

For a contribution made in cash, the records you must keep depend on whether the contribution is:

- Less than \$250, or
- \$250 or more.

Amount of contribution. In figuring whether your contribution is \$250 or more, do not combine separate contributions. For example, if you gave your church \$25 each week, your weekly payments do not have to be combined. Each payment is a separate contribution.

If contributions are made by payroll deduction, the deduction from each paycheck is treated as a separate contribution.

If you made a payment that is partly for goods and services, as described earlier under *Contributions From Which You Benefit*, your contribution is the amount of the payment that is more than the value of the goods and services.

Contributions of Less Than \$250

For each cash contribution that is less than \$250, you must keep one of the following items.

- 1. A canceled check, or a legible and readable account statement that shows:
 - a. If payment was by check: the check number, amount, date posted, and to whom paid.
 - b. If payment was by electronic funds transfer: the amount, date posted, and to whom paid.
 - If payment was charged to a credit card: the amount, transaction date, and to whom paid.
- A receipt (or a letter or other written communication) from the charitable organization showing the name of the organization, the date of the contribution, and the amount of the contribution.
- 3. Other reliable written records that include the information described in (2). Records may be considered reliable if they were made at or near the time of the contribution, and were regularly kept by you, or if, in the case of small donations, you have emblems, buttons, or other tokens that are regularly given to persons making small cash contributions.

Car expenses. If you claim expenses directly related to the use of your car in giving services to a qualified organization, you must keep reliable written records of your expenses. Whether your records are considered reliable depends on all the facts and circumstances. Generally, they may be considered reliable if you made them regularly and at or near the time you had the expenses.

Your records must show the name of the organization you were serving and the date each time you used your car for a charitable purpose. If you use the standard mileage rate of 14 cents a mile, your records must show the miles you drove your car for the charitable purpose. If you deduct your actual expenses, your records must show the costs of operating the car that are directly related to a charitable purpose.

See Car expenses, earlier, under Out-of-Pocket Expenses in Giving Services, for the expenses you can deduct.

Contributions of \$250 or More

You can claim a deduction for a contribution of \$250 or more only if you have an acknowledgment of your contribution from the qualified organization or certain payroll deduction records.

If you made more than one contribution of \$250 or more, you must have either a separate acknowledgment for each or one acknowledgment that shows your total contributions.

Acknowledgment. The acknowledgment must meet these tests.

1. It must be written.

- 2. It must include:
 - a. The amount of cash you contributed,
 - Whether the qualified organization gave you any goods or services as a result of your contribution (other than certain token items and membership benefits), and
 - c. A description and good faith estimate of the value of any goods or services described in (b). If the only benefit you received was an intangible religious benefit (such as admission to a religious ceremony) that generally is not sold in a commercial transaction outside the donative context, the acknowledgment must say so and does not need to describe or estimate the value of the benefit.
- 3. You must get it on or before the earlier of:
 - a. The date you file your return for the year you make the contribution, or
 - b. The due date, including extensions, for filing the return.

Payroll deductions. If you make a contribution by payroll deduction, you do not need an acknowledgment from the qualified organization. But if your employer deducted \$250 or more from a single paycheck, you must keep:

- A pay stub, Form W-2, or other document furnished by your employer that proves the amount withheld, and
- A pledge card or other document from the qualified organization that states the organization does not provide goods or services in return for any contribution made to it by payroll deduction.

Out-of-pocket expenses. If you render services to a qualified organization and have unreimbursed out-of-pocket expenses related to those services, you can satisfy the written acknowledgment requirement just discussed if:

- 1. You have adequate records to prove the amount of the expenses, and
- By the required date, you get an acknowledgment from the qualified organization that contains:
 - a. A description of the services you provided,
 - A statement of whether or not the organization provided you any goods or services to reimburse you for the expenses you incurred,
 - A description and a good faith estimate of the value of any goods or services (other than intangible religious benefits) provided to reimburse you, and
 - d. A statement of any intangible religious benefits provided to you.

Noncash Contributions

For a contribution not made in cash, the records you must keep depend on whether your deduction for the contribution is:

- 1. Less than \$250,
- 2. At least \$250 but not more than \$500,
- 3. Over \$500 but not more than \$5,000, or
- 4. Over \$5,000.

Amount of contribution. In figuring whether your contribution is \$250 or more, do not combine separate contributions. If you received goods or services in return, as described earlier in *Contributions From Which You Benefit*, reduce your contribution by the value of those goods or services. If you figure your deduction by reducing the fair market value of the donated property by its appreciation, as described earlier in *Giving Property That Has Increased in Value*, your contribution is the reduced amount.

Deductions of Less Than \$250

If you make any noncash contribution, you must get and keep a receipt from the charitable organization showing:

- 1. The name of the charitable organization,
- 2. The date and location of the charitable contribution, and
- A reasonably detailed description of the property.



A letter or other written communication from the charitable organization acknowledging receipt of the contribution

and containing the information in (1), (2), and (3) will serve as a receipt.

You are not required to have a receipt where it is impractical to get one (for example, if you leave property at a charity's unattended drop site).

Additional records. You must also keep reliable written records for each item of donated property. Your written records must include the following information.

- The name and address of the organization to which you contributed.
- The date and location of the contribution.
- A description of the property in detail reasonable under the circumstances. For a security, keep the name of the issuer, the type of security, and whether it is regularly traded on a stock exchange or in an over-the-counter market.
- The fair market value of the property at the time of the contribution and how you fig-

- ured the fair market value. If it was determined by appraisal, keep a signed copy of the appraisal.
- The cost or other basis of the property if you must reduce its fair market value by appreciation. Your records should also include the amount of the reduction and how you figured it. If you choose the 50% limit instead of the special 30% limit on certain capital gain property, you must keep a record showing the years for which you made the choice, contributions for the current year to which the choice applies, and carryovers from preceding years to which the choice applies. See How To Figure Your Deduction When Limits Apply in Publication 526 for information on how to make the capital gain property election.
- The amount you claim as a deduction for the tax year as a result of the contribution, if you contribute less than your entire interest in the property during the tax year. Your records must include the amount you claimed as a deduction in any earlier years for contributions of other interests in this property. They must also include the name and address of each organization to which you contributed the other interests, the place where any such tangible property is located or kept, and the name of any person in possession of the property, other than the organization to which you contributed.
- The terms of any conditions attached to the gift of property.

Deductions of At Least \$250 But Not More Than \$500

If you claim a deduction of at least \$250 but not more than \$500 for a noncash charitable contribution, you must get and keep an acknowledgment of your contribution from the qualified organization. If you made more than one contribution of \$250 or more, you must have either a separate acknowledgment for each or one acknowledgment that shows your total contribution.

The acknowledgment must contain the information in items (1) through (3) listed under *Deductions of Less Than \$250*, earlier, and your written records must include the information listed in that discussion under *Additional records*.

The acknowledgment must also meet these tests.

- 1. It must be written.
- 2. It must include:
 - a. A description (but not necessarily the value) of any property you contributed,

- Whether the qualified organization gave you any goods or services as a result of your contribution (other than certain token items and membership benefits),
- c. A description and good faith estimate of the value of any goods or services described in (b). If the only benefit you received was an intangible religious benefit (such as admission to a religious ceremony) that generally is not sold in a commercial transaction outside the donative context, the acknowledgment must say so and does not need to describe or estimate the value of the benefit.
- 3. You must get it on or before the earlier of:
 - a. The date you file your return for the year you make the contribution, or
 - b. The due date, including extensions, for filing the return.

Deductions Over \$500

You are required to give additional information if you claim a deduction over \$500 for noncash charitable contributions. See *Records To Keep* in Publication 526 for more information.

Qualified Conservation Contribution

If the gift was a qualified conservation contribution, your records must also include the fair market value of the underlying property before and after the gift and the conservation purpose furthered by the gift. See *Qualified conservation* contribution in Publication 561 for more information.

How To Report

Enter your cash contributions (including out-of-pocket expenses) on Schedule A (Form 1040), line 15.

Enter your noncash contributions on Schedule A (Form 1040), line 16.

If your total deduction for all noncash contributions for the year is over \$500, you must also file Form 8283. See *How To Report* in Publication 526 for more information.

27.

Nonbusiness Casualty and Theft Losses

Introduction

This chapter explains the tax treatment of personal (not business related) casualty losses, theft losses, and losses on deposits.

The chapter also explains the following topics.

- How to figure the amount of your loss.
- How to treat insurance and other reimbursements you receive.
- The deduction limits.
- When and how to report a casualty or theft.

Forms to file. When you have a casualty or theft, you have to file Form 4684. You will also have to file one or both of the following forms.

- Schedule A (Form 1040), Itemized Deductions
- Schedule D (Form 1040), Capital Gains and Losses

Condemnations. For information on condemnations of property, see *Involuntary Conversions* in chapter 1 of Publication 544.

Workbook for casualties and thefts. Publication 584 is available to help you make a list of your stolen or damaged personal-use property and figure your loss. It includes schedules to help you figure the loss on your home, its contents, and your motor vehicles.

Other sources of information. For information on a casualty or theft loss of business or income-producing property, see Publication 547.

Useful Items

You may want to see:

Publication

- ☐ **544** Sales and Other Dispositions of Assets
- □ **547** Casualties, Disasters, and Thefts
- □ 584 Casualty, Disaster, and Theft Loss Workbook (Personal-Use Property)

Form (and Instructions)

□ Schedule A (Form 1040) Itemized Deductions

- Schedule D (Form 1040) Capital Gains and Losses
- ☐ 4684 Casualties and Thefts

Casualty

A casualty is the damage, destruction, or loss of property resulting from an identifiable event that is sudden, unexpected, or unusual.

- A sudden event is one that is swift, not gradual or progressive.
- An unexpected event is one that is ordinarily unanticipated and unintended.
- An unusual event is one that is not a day-to-day occurrence and that is not typical of the activity in which you were engaged.

Deductible losses. Deductible casualty losses can result from a number of different causes, including the following.

- Car accidents (but see *Nondeductible losses*, next, for exceptions).
- · Earthquakes.
- Fires (but see Nondeductible losses, next, for exceptions).
- Floods.
- Government-ordered demolition or relocation of a home that is unsafe to use because of a disaster as discussed under Disaster Area Losses in Publication 547.
- Mine cave-ins.
- · Shipwrecks.
- Sonic booms.
- Storms, including hurricanes and tornadoes.
- Terrorist attacks.
- Vandalism.
- · Volcanic eruptions.

Nondeductible losses. A casualty loss is not deductible if the damage or destruction is caused by the following.

- Accidentally breaking articles such as glassware or china under normal conditions.
- A family pet.
- A fire if you willfully set it or pay someone else to set it.
- A car accident if your willful negligence or willful act caused it. The same is true if the willful act or willful negligence of someone acting for you caused the accident.
- Progressive deterioration (explained next).

Progressive deterioration. Loss of property due to progressive deterioration is not deductible as a casualty loss. This is because the damage results from a steadily operating cause or a normal process, rather than from a sudden

event. The following are examples of damage due to progressive deterioration.

- The steady weakening of a building due to normal wind and weather conditions.
- The deterioration and damage to a water heater that bursts. However, the rust and water damage to rugs and drapes caused by the bursting of a water heater does qualify as a casualty.
- Most losses of property caused by droughts. To be deductible, a drought-related loss generally must be incurred in a trade or business or in a transaction entered into for profit.
- Termite or moth damage.
- The damage or destruction of trees, shrubs, or other plants by a fungus, disease, insects, worms, or similar pests.
 However, a sudden destruction due to an unexpected or unusual infestation of beetles or other insects may result in a casualty loss.

Theft

A theft is the taking and removing of money or property with the intent to deprive the owner of it. The taking of property must be illegal under the laws of the state where it occurred and it must have been done with criminal intent.

Theft includes the taking of money or property by the following means.

- Blackmail.
- Burglary.
- Embezzlement.
- Extortion.
- Kidnapping for ransom.
- · Larceny.
- Robbery.
- Threats.

The taking of money or property through fraud or misrepresentation is theft if it is illegal under state or local law.

Decline in market value of stock. You cannot deduct as a theft loss the decline in market value of stock acquired on the open market for investment if the decline is caused by disclosure of accounting fraud or other illegal misconduct by the officers or directors of the corporation that issued the stock. However, you can deduct as a capital loss the loss you sustain when you sell or exchange the stock or the stock becomes completely worthless. You report a capital loss on Schedule D (Form 1040). For more information about stock sales, worthless stock, and capital losses, see chapter 4 of Publication 550.

Mislaid or lost property. The simple disappearance of money or property is not a theft. However, an accidental loss or disappearance of property can qualify as a casualty if it results from an identifiable event that is sudden, unexpected, or unusual. Sudden, unexpected, and unusual events are defined earlier.

Example. A car door is accidentally slammed on your hand, breaking the setting of your diamond ring. The diamond falls from the ring and is never found. The loss of the diamond is a casualty.

Loss on Deposits

A loss on deposits can occur when a bank, credit union, or other financial institution becomes insolvent or bankrupt. If you incurred this type of loss, you can choose one of the following ways to deduct the loss.

- · As a casualty loss.
- As an ordinary loss.
- As a nonbusiness bad debt.

Casualty loss or ordinary loss. You can choose to deduct a loss on deposits as a casualty loss or as an ordinary loss for any year in which you can reasonably estimate how much of your deposits you have lost in an insolvent or bankrupt financial institution. The choice is generally made on the return you file for that year and applies to all your losses on deposits for the year in that particular financial institution. If you treat the loss as a casualty or ordinary loss, you cannot treat the same amount of the loss as a nonbusiness bad debt when it actually becomes worthless. However, you can take a nonbusiness bad debt deduction for any amount of loss that is more than the estimated amount you deducted as a casualty or ordinary loss. Once you make this choice, you cannot change it without approval of the Internal Revenue Serv-

If you claim an ordinary loss, report it as a miscellaneous itemized deduction on line 22 of Schedule A (Form 1040). The maximum amount you can claim is \$20,000 (\$10,000 if you are married filing separately) reduced by any expected state insurance proceeds. Your loss is subject to the 2%-of-adjusted-gross-income limit. You cannot choose to claim an ordinary loss if any part of the deposit is federally insured.

Nonbusiness bad debt. If you do not choose to deduct the loss as a casualty loss or as an ordinary loss, you must wait until the year the actual loss is determined and deduct the loss as a nonbusiness bad debt in that year.

How to report. The kind of deduction you choose for your loss on deposits determines how you report your loss. If you choose:

- Casualty loss report it on Form 4684 first and then on Schedule A (Form 1040).
- Ordinary loss report it on Schedule A (Form 1040) as a miscellaneous itemized deduction.
- Nonbusiness bad debt report it on Schedule D (Form 1040).

More information. For more information, see Special Treatment for Losses on Deposits in Insolvent or Bankrupt Financial Institutions in the instructions for Form 4684.

Proof of Loss

To deduct a casualty or theft loss, you must be able to prove that you had a casualty or theft. You must be able to support the amount you claim for the loss as discussed next.

Casualty loss proof. For a casualty loss, your records should show all the following.

- The type of casualty (car accident, fire, storm, etc.) and when it occurred.
- That the loss was a direct result of the casualty.
- That you were the owner of the property or, if you leased the property from someone else, that you were contractually liable to the owner for the damage.
- Whether a claim for reimbursement exists for which there is a reasonable expectation of recovery.

Theft loss proof. For a theft loss, your records should show all the following.

- When you discovered that your property was missing.
- That your property was stolen.
- That you were the owner of the property.
- Whether a claim for reimbursement exists for which there is a reasonable expectation of recovery.

Amount of Loss

Figure the amount of your loss using the following steps.

- 1. Determine your adjusted basis in the property before the casualty or theft.
- Determine the decrease in fair market value of the property as a result of the casualty or theft.
- From the smaller of the amounts you determined in (1) and (2), subtract any insurance or other reimbursement you received or expect to receive.

For personal-use property and property used in performing services as an employee, apply the deduction limits, discussed later, to determine the amount of your deductible loss.

Leased property. If you are liable for casualty damage to property you lease, your loss is the amount you must pay to repair the property minus any insurance or other reimbursement you receive or expect to receive.

Adjusted Basis

Adjusted basis is your basis in the property (usually cost) increased or decreased by various events, such as improvements and casualty losses. For more information, see chapter 14.

Decrease in Fair Market Value

Fair market value (FMV) is the price for which you could sell your property to a willing buyer when neither of you has to sell or buy and both of you know all the relevant facts.

The decrease in FMV is the difference between the property's fair market value immediately before and immediately after the casualty or theft.

FMV of stolen property. The FMV of property immediately after a theft is considered to be zero, since you no longer have the property.

Recovered stolen property. Recovered stolen property is your property that was stolen and later returned to you. If you recover property after you had already taken a theft loss deduction, you must refigure your loss using the smaller of the property's adjusted basis (explained earlier) or the decrease in FMV from the time just before it was stolen until the time it was recovered. Use this amount to refigure your total loss for the year in which the loss was deducted.

If your refigured loss is less than the loss you deducted, you generally have to report the difference as income in the recovery year. But report the difference only up to the amount of the loss that reduced your tax. For more information on the amount to report, see *Recoveries* in chapter 13.

Figuring Decrease in FMV— Items To Consider

To figure the decrease in FMV because of a casualty or theft, you generally need a competent appraisal. But other measures can also be used to establish certain decreases.

Appraisal. An appraisal to determine the difference between the FMV of the property immediately before a casualty or theft and immediately afterward should be made by a competent appraiser. The appraiser must recognize the effects of any general market decline that may occur along with the casualty. This information is needed to limit any deduction to the actual loss resulting from damage to the property.

Several factors are important in evaluating the accuracy of an appraisal, including the following.

- The appraiser's familiarity with your property before and after the casualty or theft.
- The appraiser's knowledge of sales of comparable property in the area.
- The appraiser's knowledge of conditions in the area of the casualty.
- The appraiser's method of appraisal.

Cost of cleaning up or making repairs. The cost of repairing damaged property is not part of a casualty loss. Neither is the cost of cleaning up after a casualty. But you can use the cost of cleaning up or making repairs as a measure of the decrease in FMV if you meet all the following conditions.

• The repairs are actually made.

- The repairs are necessary to bring the property back to its condition before the casualty.
- The amount spent for repairs is not excessive
- The repairs take care of the damage only.
- The value of the property after the repairs is not, due to the repairs, more than the value of the property before the casualty.

Landscaping. The cost of restoring landscaping to its original condition after a casualty may indicate the decrease in FMV. You may be able to measure your loss by what you spend on the following.

- Removing destroyed or damaged trees and shrubs minus any salvage you receive.
- Pruning and other measures taken to preserve damaged trees and shrubs.
- Replanting necessary to restore the property to its approximate value before the casualty.

Car value. Books issued by various automobile organizations that list your car may be useful in figuring the value of your car. You can modify the book's retail value by such factors as mileage and the condition of your car to figure its value. The prices are not official, but they may be useful in determining value and suggesting relative prices for comparison with current sales and offerings in your area. If your car is not listed in the books, determine its value from other sources. A dealer's offer for your car as a trade-in on a new car is not usually a measure of its true value.

Figuring Decrease in FMV— Items Not To Consider

The following items are generally not considered when establishing the decrease in the FMV of your property.

Replacement cost. The cost of replacing stolen or destroyed property is not part of a casualty or theft loss.

Cost of protection. The cost of protecting your property against a casualty or theft is not part of a casualty or theft loss. For example, you cannot deduct the amount you spend on insurance or to board up your house against a storm.

If you make permanent improvements to your property to protect it against a casualty or theft, add the cost of these improvements to your basis in the property. An example would be the cost of a dike to prevent flooding.

Related expenses. Any incidental expenses you have due to a casualty or theft, such as expenses for the treatment of personal injuries, for temporary housing, or for a rental car, are not part of your casualty or theft loss.

Sentimental value. Do not consider sentimental value when determining your loss. If a family portrait, heirloom, or keepsake is damaged, destroyed, or stolen, you must base your loss only on its FMV.

Decline in market value of property in or near casualty area. A decrease in the value of your property because it is in or near an area that suffered a casualty, or that might again suffer a casualty, is not to be taken into consideration. You have a loss only for actual casualty damage to your property. However, if your home is in a federally declared disaster area, see *Disaster Area Losses* in Publication 547.

Costs of photographs and appraisals. Photographs taken after a casualty will be helpful in establishing the condition and value of the property after it was damaged. Photographs showing the condition of the property after it was repaired, restored, or replaced may also be helpful.

Appraisals are used to figure the decrease in FMV because of a casualty or theft. See Appraisal, earlier, under Figuring Decrease in FMV — Items To Consider, for information about appraisals.

The costs of photographs and appraisals used as evidence of the value and condition of property damaged as a result of a casualty are not a part of the loss. You can claim these costs as a miscellaneous itemized deduction subject to the 2%-of-adjusted-gross-income limit on Schedule A (Form 1040). For information about miscellaneous deductions, see chapter 30.

Insurance and Other Reimbursements

If you receive an insurance payment or other type of reimbursement, you must subtract the reimbursement when you figure your loss. You do not have a casualty or theft loss to the extent you are reimbursed.

If you expect to be reimbursed for part or all of your loss, you must subtract the expected reimbursement when you figure your loss. You must reduce your loss even if you do not receive payment until a later tax year. See *Reimbursement Received After Deducting Loss*, later.

Failure to file a claim for reimbursement. If your property is covered by insurance, you must file a timely insurance claim for reimbursement of your loss. Otherwise, you cannot deduct this loss as a casualty or theft loss. However, this rule does not apply to the portion of the loss not covered by insurance (for example, a deductible).

Example. You have a car insurance policy with a \$500 deductible. Because your insurance did not cover the first \$500 of an auto collision, the \$500 would be deductible (subject to the deduction limits discussed later). This is true even if you do not file an insurance claim, since your insurance policy would never have reimbursed you for the deductible.

Gain from reimbursement. If your reimbursement is more than your adjusted basis in the property, you have a gain. This is true even if the decrease in the FMV of the property is smaller than your adjusted basis. If you have a gain, you may have to pay tax on it, or you may be able to postpone reporting the gain. See Publication 547 for more information on how to treat a gain from a reimbursement for a casualty or theft.

Types of Reimbursements

The most common type of reimbursement is an insurance payment for your stolen or damaged property. Other types of reimbursements are discussed next. Also see the Instructions for Form 4684.

Employer's emergency disaster fund. If you receive money from your employer's emergency disaster fund and you must use that money to rehabilitate or replace property on which you are claiming a casualty loss deduction, you must take that money into consideration in computing the casualty loss deduction. Take into consideration only the amount you used to replace your destroyed or damaged property.

Example. Your home was extensively damaged by a tornado. Your loss after reimbursement from your insurance company was \$10,000. Your employer set up a disaster relief fund for its employees. Employees receiving money from the fund had to use it to rehabilitate or replace their damaged or destroyed property. You received \$4,000 from the fund and spent the entire amount on repairs to your home. In figuring your casualty loss, you must reduce your unreimbursed loss (\$10,000) by the \$4,000 you received from your employer's fund. Your casualty loss before applying the deduction limits discussed later is \$6,000.

Cash gifts. If you receive excludable cash gifts as a disaster victim and there are no limits on how you can use the money, you do not reduce your casualty loss by these excludable cash gifts. This applies even if you use the money to pay for repairs to property damaged in the disaster.

Example. Your home was damaged by a hurricane. Relatives and neighbors made cash gifts to you which were excludable from your income. You used part of the cash gifts to pay for repairs to your home. There were no limits or restrictions on how you could use the cash gifts. Because it was an excludable gift, the money you received and used to pay for repairs to your home does not reduce your casualty loss on the damaged home.

Insurance payments for living expenses. You do not reduce your casualty loss by insurance payments you receive to cover living expenses in either of the following situations.

- You lose the use of your main home because of a casualty.
- Government authorities do not allow you access to your main home because of a casualty or threat of one.

Inclusion in income. If these insurance payments are more than the temporary increase in your living expenses, you must include the excess in your income. Report this amount on line 21 of Form 1040. However, if the casualty occurs in a Presidentially declared disaster area, none of the insurance payments are taxable. See *Qualified disaster relief payments*, under *Disaster Area Losses* in Publication 547.

A temporary increase in your living expenses is the difference between the actual living expenses you and your family incurred during the period you could not use your home and your

normal living expenses for that period. Actual living expenses are the reasonable and necessary expenses incurred because of the loss of your main home. Generally, these expenses include the amounts you pay for the following.

- · Rent for suitable housing.
- Transportation.
- Food.
- Utilities.
- Miscellaneous services.

Normal living expenses consist of these same expenses that you would have incurred but did not because of the casualty or the threat of one.

Example. As a result of a fire, you vacated your apartment for a month and moved to a motel. You normally pay \$525 a month for rent. None was charged for the month the apartment was vacated. Your motel rent for this month was \$1,200. You normally pay \$200 a month for food. Your food expenses for the month you lived in the motel were \$400. You received \$1,100 from your insurance company to cover your living expenses. You determine the payment you must include in income as follows.

Insurance payment for living expenses Actual expenses during the	\$1,100
month you are unable to use	
your home because of fire 1,600	
3) Normal living expenses 725	
4) Temporary increase in living	
expenses: Subtract line 3	
from line 2	875
5) Amount of payment includible	
in income: Subtract line 4	
	Φ 005
from line 1	\$ 225

Tax year of inclusion. You include the taxable part of the insurance payment in income for the year you regain the use of your main home or, if later, for the year you receive the taxable part of the insurance payment.

Example. Your main home was destroyed by a tornado in August 2002. You regained use of your home in November 2003. The insurance payments you received in 2002 and 2003 were \$1,500 more than the temporary increase in your living expenses during those years. You include this amount in income on your 2003 Form 1040. If, in 2004, you receive further payments to cover the living expenses you had in 2002 and 2003, you must include those payments in income on your 2004 Form 1040.

Disaster relief. Food, medical supplies, and other forms of assistance you receive do not reduce your casualty loss unless they are replacements for lost or destroyed property. These items are not taxable income to you.



Qualified disaster relief payments you receive for expenses you incurred as a result of a Presidentially declared dis-

aster, are not taxable income to you. For more information, see Disaster Area Losses in Publication 547.

Disaster unemployment assistance payments are unemployment benefits that are taxable.

Generally, disaster relief grants received under the Disaster Relief and Emergency Assistance Act are not includible in your income. See *Disaster Area Losses* in Publication 547.

Reimbursement Received After Deducting Loss

If you figured your casualty or theft loss using your expected reimbursement, you may have to adjust your tax return for the tax year in which you receive your actual reimbursement. This section explains the adjustment you may have to make.

Actual reimbursement less than expected. If you later receive less reimbursement than you expected, include that difference as a loss with your other losses (if any) on your return for the year in which you can reasonably expect no more reimbursement.

Example. Your personal car had a FMV of \$2,000 when it was destroyed in a collision with another car in 2003. The accident was due to the negligence of the other driver. At the end of 2003, there was a reasonable prospect that the owner of the other car would reimburse you in full. You subtracted the expected reimbursement when you figured your loss. You did not have a deductible loss in 2003.

In January 2004, the court awarded you a judgment of \$2,000. However, in July it became apparent that you will be unable to collect any amount from the other driver. You can deduct the loss in 2004 subject to the limits discussed later.

Actual reimbursement more than expected. If you later receive more reimbursement than you expected after you claimed a deduction for the loss, you may have to include the extra reimbursement in your income for the year you receive it. However, if any part of the original deduction did not reduce your tax for the earlier year, do not include that part of the reimbursement in your income. You do not refigure your tax for the year you claimed the deduction. For more information, see *Recoveries* in chapter 13.



If the total of all the reimbursements you receive is more than your adjusted basis in the destroyed or stolen prop-

erty, you will have a gain on the casualty or theft. If you have already taken a deduction for a loss and you receive the reimbursement in a later year, you may have to include the gain in your income for the later year. Include the gain as ordinary income up to the amount of your deduction that reduced your tax for the earlier year. See Publication 547 for more information on how to treat a gain from the reimbursement of a casualty or theft.

Actual reimbursement same as expected. If you receive exactly the reimbursement you expected, you do not have any amount to include in your income or any loss to deduct.

Example. In December 2004, you had a collision while driving your personal car. Repairs to the car cost \$950. You had \$100 deductible collision insurance. Your insurance company agreed to reimburse you for the rest of the damage. Because you expected a reimbursement

from the insurance company, you did not have a casualty loss deduction in 2004.

Due to the \$100 rule (discussed later under *Deduction Limits*), you cannot deduct the \$100 deductible you paid. When you receive the \$850 from the insurance company in 2005, do not report it as income.

Single Casualty on Multiple Properties

Personal property. If a single casualty or theft involves more than one item of personal property, you must figure the loss on each item separately. Then combine the losses to determine your total loss from that casualty or theft. Personal property is any property that is not real property.

Example. A fire in your home destroyed an upholstered chair, an oriental rug, and an antique table. You did not have fire insurance to cover your loss. (This was the only casualty or theft you had during the year.) You paid \$750 for the chair and you established that it had a FMV of \$500 just before the fire. The rug cost \$3,000 and had a FMV of \$2,500 just before the fire. You bought the table at an auction for \$100 before discovering it was an antique. It had been appraised at \$900 before the fire. You figure your loss on each of these items as follows:

	Chair	Rug	Table
1) Basis (cost)	<u>\$750</u>	\$3,000	\$100
2) FMV before fire3) FMV after fire4) Decrease in FMV	-0- \$500	\$2,500 <u>-0-</u> \$2,500	\$900 -0- \$900
5) Loss (smaller of (1) or (4))		\$2,500	\$100
6) Total loss			\$3,100

Real property. In figuring a casualty loss on personal-use real property, treat the entire property (including any improvements, such as buildings, trees, and shrubs) as one item. Figure the loss using the smaller of the adjusted basis or the decrease in FMV of the entire property.

Example. You bought your home a few years ago. You paid \$160,000 (\$20,000 for the land and \$140,000 for the house). You also spent \$2,000 for landscaping. This year a fire destroyed your home. The fire also damaged the shrubbery and trees in your yard. The fire was your only casualty or theft loss this year. Competent appraisers valued the property as a whole at \$200,000 before the fire, but only \$30,000 after the fire. (The loss to your household furnishings is not shown in this example. It would be figured separately on each item, as explained earlier under Personal property.) Shortly after the fire, the insurance company paid you \$155,000 for the loss. You figure your casualty loss as follows:

1)	Adjusted basis of the entire property (land, building, and landscaping)	\$162,000
2)	FMV of entire property before	
	fire	\$200,000
3)	FMV of entire property after fire	30,000

Table 27-1. How To Apply the Deduction Limits for Personal-Use Property

		\$100 Rule	10% Rule	
General Application		You must reduce each casualty or theft loss by \$100 when figuring your deduction. Apply this rule after you have figured the amount of your loss.	You must reduce your total casualty or theft loss by 10% of your adjusted gross income. Apply this rule after you reduce each loss by \$100 (the \$100 rule).	
Single Event		Apply this rule only once, even if many pieces of property are affected.	Apply this rule only once, even if many pieces of property are affected.	
More Than One Ev	ent	Apply to the loss from each event.	Apply to the total of all your losses from all events.	
More Than One Pe With Loss From the Same Event (other than a marrie		Apply separately to each person.	Apply separately to each person.	
Married Couple—		Apply as if you were one person.	Apply as if you were one person.	
With Loss From the Same Event Filing Separately		Apply separately to each spouse.	Apply separately to each spouse.	
More Than One Ow (other than a marrie couple filing jointly)		Apply separately to each owner of jointly owned property.	Apply separately to each owner of jointly owned property.	

reimbursement	\$7.000
7) Amount of loss after	
6) Subtract insurance	155,000
5) Loss (smaller of (1) or (4))	\$162,000
property	\$170,000
T Decrease in i iviv of critic	

Deduction Limits

4) Decrease in FMV of entire

After you have figured your casualty or theft loss, you must figure how much of the loss you can deduct. If the loss was to property for your personal use or your family's use, there are two limits on the amount you can deduct for your casualty or theft loss.

- 1. You must reduce each casualty or theft loss by \$100 (\$100 rule).
- 2. You must further reduce the total of all your casualty or theft losses by 10% of your adjusted gross income (10% rule).

You make these reductions on Form 4684.

These rules are explained next and Table 27-1 summarizes how to apply the \$100 rule and the 10% rule in various situations. For more detailed explanations and examples, see Publication 547.

Property used partly for business and partly for personal purposes. When property is used partly for personal purposes and partly for business or income-producing purposes, the casualty or theft loss deduction must be figured separately for the personal-use part and for the business or income-producing part. You must figure each loss separately because the \$100 rule and the 10% rule apply only to the loss on the personal-use part of the property.

\$100 Rule

After you have figured your casualty or theft loss on personal-use property, you must reduce that loss by \$100. This reduction applies to each total casualty or theft loss. It does not matter how many pieces of property are involved in an event. Only a single \$100 reduction applies.

Example. A hailstorm damages your home and your car. Determine the amount of loss, as discussed earlier, for each of these items. Since the losses are due to a single event, you combine the losses and reduce the combined amount by \$100.

Single event. Generally, events closely related in origin cause a single casualty. It is a single casualty when the damage is from two or more closely related causes, such as wind and flood damage caused by the same storm.

10% Rule

You must reduce the total of all your casualty or theft losses on personal-use property by 10% of your adjusted gross income. Apply this rule after you reduce each loss by \$100. If you have both gains and losses from casualties or thefts, see Gains and losses, later in this discussion.

Example 1. In June, you discovered that your house had been burglarized. Your loss after insurance reimbursement was \$2,000. Your adjusted gross income for the year you discovered the theft is \$29,500. You first apply the \$100 rule and then the 10% rule. Figure your theft loss deduction as follows.

5) Thaft loss doduction	
4) Subtract 10% × \$29,500 AGI	2,950
3) Loss after \$100 rule	\$1,900
2) Subtract \$100	100
1) Loss after insurance	\$2,000

You do not have a theft loss deduction because your loss after you apply the \$100 rule (\$1,900) is less than 10% of your adjusted gross income (\$2,950).

Example 2. In March, you had a car accident that totally destroyed your car. You did not have collision insurance on your car, so you did not receive any insurance reimbursement. Your loss on the car was \$1,200. In November, a fire damaged your basement and totally destroyed the furniture, washer, dryer, and other items stored there. Your loss on the basement items after reimbursement was \$1,700. Your adjusted gross income for the year that the accident and fire occurred is \$25,000. You figure your casualty loss deduction as follows.

	Car	Base- ment
1) Loss	100	\$1,700 100 \$1,600
4) Total loss	3I	\$2,700 2,500 \$200

Gains and losses. If you had both gains and losses from casualties or thefts to personal-use property, you must compare your total gains to your total losses. Do this after you have reduced each loss by any reimbursements and by \$100.



Casualty or theft gains do not include gains you choose to postpone. See Publication 547 for information on the postponement of gain.

Losses more than gains. If your losses are more than your recognized gains, subtract your gains from your losses and reduce the result by 10% of your adjusted gross income. The rest, if any, is your deductible loss.

Gains more than losses. If your recognized gains are more than your losses, subtract your losses from your gains. The difference is treated as capital gain and must be reported on Schedule D (Form 1040). The 10% rule does not apply to your gains.

Table 27-2. When To Deduct a Loss

IF you have a loss	THEN deduct it in the year	
from a casualty,	the loss occurred.	
in a Presidentially declared disaster area,	the disaster occurred or the year immediately before the disaster.	
from a theft,	the theft was discovered.	
on a deposit treated as a:		
• casualty,	a reasonable estimate can be made.	
bad debt,	deposits are totally worthless.	
ordinary loss,	a reasonable estimate can be made.	

When To Report Gains and Losses

If you receive an insurance or other reimbursement that is more than your adjusted basis in the destroyed or stolen property, you have a gain from the casualty or theft. You must include this gain in your income in the year you receive the reimbursement, unless you choose to postpone reporting the gain as explained in Publication 547.

If you have a loss, see Table 27-2.

Loss on deposits. If your loss is a loss on deposits in an insolvent or bankrupt financial institution, see *Loss on Deposits*, earlier.

Casualty loss. Generally, you can deduct a casualty loss only in the tax year in which the casualty occurred. This is true even if you do not repair or replace the damaged property until a later year.

Theft loss. You generally can deduct a theft loss only in the year you discover your property was stolen. You must be able to show that there was a theft, but you do not have to know when the theft occurred. However, you should show when you discovered that your property was missing.

Disaster Area Loss

If you have a casualty loss from a disaster that occurred in a Presidentially declared disaster area, you can choose to deduct the loss on your tax return or amended return for either of the following years.

- The year the disaster occurred.
- The year immediately preceding the year the disaster occurred.

Postponed tax deadlines. The IRS may postpone for up to 1 year certain tax deadlines of taxpayers who are affected by a Presidentially declared disaster. The tax deadlines the IRS may postpone include those for filing income and employment tax returns, paying income and employment taxes, and making contributions to a traditional IRA or Roth IRA.

If any tax deadline is postponed, the IRS will publicize the postponement in your area by publishing a news release, revenue ruling, revenue procedure, notice, announcement, or other guidance in the Internal Revenue Bulletin (IRB).

Who is eligible. If the IRS postpones a tax deadline, the following taxpayers are eligible for the postponement.

- Any individual whose main home is located in a covered disaster area (defined next).
- Any business entity or sole proprietor whose principal place of business is located in a covered disaster area.
- Any relief worker affiliated with a recognized government or philanthropic organization who is assisting in a covered disaster area.
- Any individual, business entity, or sole proprietor whose records are needed to meet a postponed deadline, provided those records are maintained in a covered disaster area. The main home or principal place of business does not have to be located in the covered disaster area.
- Any estate or trust that has tax records necessary to meet a postponed tax deadline, provided those records are maintained in a covered disaster area.
- The spouse on a joint return with a taxpayer who is eligible for postponements.

 Any other person determined by the IRS to be affected by a Presidentially declared disaster.

Covered disaster area. This is an area of a Presidentially declared disaster area in which the IRS has decided to postpone tax deadlines for up to 1 year.

Abatement of interest and penalties. The IRS may abate the interest and penalties on underpaid income tax for the length of any post-ponement of tax deadlines.

More information. For more information, see *Disaster Area Losses* in Publication 547.

How To Report Gains and Losses

Use Form 4684 to report a gain or a deductible loss from a casualty or theft. If you have more than one casualty or theft, use a separate Form 4684 to determine your gain or loss for each event. Combine the gains and losses on one Form 4684. Follow the form instructions as to which lines to fill out. In addition, you must use the appropriate schedule to report a gain or loss. The schedule you use depends on whether you have a gain or loss.

If you have a:	Report it on:
Gain	Schedule D (Form 1040)
Loss	Schedule A (Form 1040)

Adjustments to basis. If you have a casualty or theft loss, you must decrease your basis in the property by any deductible loss and any insurance or other reimbursement. Amounts you spend to restore your property after a casualty increase your adjusted basis. See *Adjusted Basis* in chapter 14 for more information.

Net operating loss (NOL). If your casualty or theft loss deduction is more than your income, you may have an NOL. You can use an NOL to lower your tax in an earlier year, allowing you to get a refund for tax you have already paid. Or, you can use it to lower your tax in a later year. You do not have to be in business to have an NOL from a casualty or theft loss. For more information, see Publication 536, Net Operating Losses (NOLs) for Individuals, Estates, and Trusts.

28.

Car Expenses and Other Employee Business Expenses

What's New

Standard mileage rate. The standard mileage rate for the cost of operating your car in 2004 is $37\frac{1}{2}$ cents a mile for all business miles.

Car expenses and use of the standard mileage rate are explained under *Transportation Expenses*, later.

Standard mileage rate method. Beginning in 2004, you can use the standard mileage rate to figure the deductible costs of operating up to four cars at the same time. In earlier years, you could not use the standard mileage rate if you used two or more cars at the same time. See *Standard Mileage Rate*, later.

Depreciation limits on cars, and trucks and vans. The total section 179 deduction and depreciation (including the special depreciation allowance) you can claim on cars and trucks and vans you use for business purposes has decreased for cars first placed in service in 2004. See *Depreciation limits* in chapter 4 of Publication 463.

Meal expenses when subject to "hours of service" limits. Generally, you can deduct only 50% of your business-related meal expenses while traveling away from your tax home for business purposes. You can deduct a higher percentage if the meals take place during or incident to any period subject to the Department of Transportation's "hours of service" limits. (These limits apply to certain workers who are under certain federal regulations.) The percentage is 70% for 2004. See Exceptions to the 50% Limit under 50% Limit, later.

Introduction

You may be able to deduct the ordinary and necessary business-related expenses you have for:

- Travel,
- Entertainment,
- · Gifts, or
- Transportation.

An ordinary expense is one that is common and accepted in your field of trade, business, or profession. A necessary expense is one that is helpful and appropriate for your business. An

expense does not have to be required to be considered necessary.

This chapter explains:

- · What expenses are deductible,
- What records you need to prove your expenses,
- How to treat any expense reimbursements you may receive, and
- How to report your expenses on your return.

Who does not need to use this chapter. If you are an employee, you will not need to read this chapter if all of the following are true.

- 1. You fully accounted to your employer for your work-related expenses.
- You received full reimbursement for your expenses.
- Your employer required you to return any excess reimbursement and you did so.
- There is no amount shown with a code "L" in box 12 of your Form W-2, Wage and Tax Statement.

If you meet these four conditions, there is no need to show the expenses or the reimbursements on your return. See *Reimbursements*, later, if you would like more information on reimbursements and accounting to your employer.



If you meet these conditions and your employer included reimbursements on your Form W-2 in error, ask your em-

ployer for a corrected Form W-2.

Useful Items

You may want to see:

Publication

- ☐ **463** Travel, Entertainment, Gift, and Car Expenses
- ☐ 535 Business Expenses
- ☐ 1542 Per Diem Rates

Form (and Instructions)

- □ Schedule A (Form 1040) Itemized Deductions
- □ Schedule C (Form 1040) Profit or Loss From Business
- □ Schedule C-EZ (Form 1040) Net Profit From Business
- □ Schedule F (Form 1040) Profit or Loss From Farming
- ☐ Form 2106 Employee Business Expenses
- ☐ Form 2106-EZ Unreimbursed Employee Business Expenses

Travel Expenses

If you temporarily travel away from your tax home, you can use this section to determine if you have deductible travel expenses. This section discusses:

- Traveling away from home,
- Tax home,

- Temporary assignment, and
- What travel expenses are deductible.

It also discusses the standard meal allowance, rules for travel inside and outside the United States, and deductible convention expenses.

Travel expenses defined. For tax purposes, travel expenses are the ordinary and necessary expenses (defined earlier) of traveling away from home for your business, profession, or job.

You will find examples of deductible travel expenses in Table 28-1.

Traveling Away From Home

You are traveling away from home if:

- Your duties require you to be away from the general area of your tax home (defined later) substantially longer than an ordinary day's work, and
- You need to sleep or rest to meet the demands of your work while away from home

This rest requirement is not satisfied by merely napping in your car. You do not have to be away from your tax home for a whole day or from dusk to dawn as long as your relief from duty is long enough to get necessary sleep or rest.

Example 1. You are a railroad conductor. You leave your home terminal on a regularly scheduled round-trip run between two cities and return home 16 hours later. During the run, you have 6 hours off at your turnaround point where you eat two meals and rent a hotel room to get necessary sleep before starting the return trip. You are considered to be away from home.

Example 2. You are a truck driver. You leave your terminal and return to it later the same day. You get an hour off at your turnaround point to eat. Because you are not off to get necessary sleep and the brief time off is not an adequate rest period, you are not traveling away from home.

Members of the Armed Forces. If you are a member of the U.S. Armed Forces on a permanent duty assignment overseas, you are not traveling away from home. You cannot deduct your expenses for meals and lodging. You cannot deduct these expenses even if you have to maintain a home in the United States for your family members who are not allowed to accompany you overseas. If you are transferred from one permanent duty station to another, you may have deductible moving expenses, which are explained in chapter 19.

A naval officer assigned to permanent duty aboard a ship that has regular eating and living facilities has a tax home aboard ship for travel expense purposes.

Travel to family home. If you (and your family) do not live at your tax home, you cannot deduct the cost of traveling between your tax home and your family home. You also cannot deduct the cost of meals and lodging while at your tax home. See *Example 1* that follows.

If you are working temporarily in the same city where you and your family live, you may be considered as traveling away from home. See *Example 2*, below.

Table 28-1. Travel Expenses You Can Deduct

This chart summarizes expenses you can deduct when you travel away from home for business purposes.

IF you have expenses for	THEN you can deduct the costs of
transportation	travel by airplane, train, bus, or car between your home and your business destination. If you were provided with a ticket or you are riding free as a result of a frequent traveler or similar program, your cost is zero. If you travel by ship, see <i>Luxury Water Travel</i> and <i>Cruise ships</i> (under <i>Conventions</i>) in Publication 463 for additional rules and limits.
taxi, commuter bus, and airport limousine	fares for these and other types of transportation that take you between: The airport or station and your hotel, and The hotel and the work location of your customers or clients, your business meeting place, or your temporary work location.
baggage and shipping	sending baggage and sample or display material between your regular and temporary work locations.
car	operating and maintaining your car when traveling away from home on business. You can deduct actual expenses or the standard mileage rate as well as business-related tolls and parking. If you rent a car while away from home on business, you can deduct only the business-use portion of the expenses.
lodging and meals	your lodging and meals if your business trip is overnight or long enough that you need to stop for sleep or rest to properly perform your duties. Meals include amounts spent for food, beverages, taxes, and related tips. See <i>Meals and incidental expenses</i> for additional rules and limits.
cleaning	dry cleaning and laundry.
telephone	business calls while on your business trip. This includes business communication by fax machine or other communication devices.
tips	tips you pay for any expenses in this chart.
other	other similar ordinary and necessary expenses related to your business travel. These expenses might include transportation to or from a business meal, public stenographer's fees, computer rental fees, and operating and maintaining a house trailer.

Example 1. You are a truck driver and you and your family live in Tucson. You are employed by a trucking firm that has its terminal in Phoenix. At the end of your long runs, you return to your home terminal in Phoenix and spend one night there before returning home. You cannot deduct any expenses you have for meals and lodging in Phoenix or the cost of traveling from Phoenix to Tucson. This is because Phoenix is your tax home.

Example 2. Your family home is in Pittsburgh, where you work 12 weeks a year. The rest of the year you work for the same employer in Baltimore. In Baltimore, you eat in restaurants and sleep in a rooming house. Your salary is the same whether you are in Pittsburgh or Baltimore.

Because you spend most of your working time and earn most of your salary in Baltimore, that city is your tax home. You cannot deduct any expenses you have for meals and lodging there. However, when you return to work in Pittsburgh, you are away from your tax home

even though you stay at your family home. You can deduct the cost of your round trip between Baltimore and Pittsburgh. You can also deduct your part of your family's living expenses for meals and lodging while you are living and working in Pittsburgh.

Tax Home

To determine whether you are traveling away from home, you must first determine the location of your tax home.

Generally, your tax home is your regular place of business or post of duty, regardless of where you maintain your family home. It includes the entire city or general area in which your business or work is located.

If you have more than one regular place of business, your tax home is your main place of business. See *Main place of business or work*, later.

If you do not have a regular or a main place of business because of the nature of your work, then your tax home may be the place where you

regularly live. See No main place of business or work, later.

If you do not have a regular place of business or post of duty and there is no place where you regularly live, you are considered a transient (an itinerant) and your tax home is wherever you work. As a transient, you cannot claim a travel expense deduction because you are never considered to be traveling away from home.

Main place of business or work. If you have more than one place of business or work, consider the following when determining which one is your main place of business or work.

- The total time you ordinarily spend in each place.
- 2. The level of your business activity in each place.
- 3. Whether your income from each place is significant or insignificant.

Example. You live in Cincinnati where you have a seasonal job for 8 months each year and earn \$25,000. You work the other 4 months in Miami, also at a seasonal job, and earn \$9,000. Cincinnati is your main place of work because you spend most of your time there and earn most of your income there.

No main place of business or work. You may have a tax home even if you do not have a regular or main place of business or work. Your tax home may be the home where you regularly live.

Factors used to determine tax home. If you do not have a regular or main place of business or work, use the following three factors to determine where your tax home is.

- You perform part of your business in the area of your main home and use that home for lodging while doing business in the area.
- You have living expenses at your main home that you duplicate because your business requires you to be away from that home.
- You have not abandoned the area in which both your historical place of lodging and your claimed main home are located; you have a member or members of your family living at your main home; or you often use that home for lodging.

If you satisfy all three factors, your tax home is the home where you regularly live. If you satisfy only two factors, you may have a tax home depending on all the facts and circumstances. If you satisfy only one factor, you are a transient; your tax home is wherever you work and you cannot deduct travel expenses.

Example. You are single and live in Boston in an apartment you rent. You have worked for your employer in Boston for a number of years. Your employer enrolls you in a 12-month executive training program. You do not expect to return to work in Boston after you complete your training.

During your training, you do not do any work in Boston. Instead, you receive classroom and on-the-job training throughout the United States. You keep your apartment in Boston and return to it frequently. You use your apartment to conduct your personal business. You also keep up your community contacts in Boston. When you com-

plete your training, you are transferred to Los Angeles.

You do not satisfy factor (1) because you did not work in Boston. You satisfy factor (2) because you had duplicate living expenses. You also satisfy factor (3) because you did not abandon your apartment in Boston as your main home, you kept your community contacts, and you frequently returned to live in your apartment. You have a tax home in Boston.

Temporary Assignment or Job

You may regularly work at your tax home and also work at another location. It may not be practical to return to your tax home from this other location at the end of each work day.

Temporary assignment vs. indefinite assignment. If your assignment or job away from your main place of work is temporary, your tax home does not change. You are considered to be away from home for the whole period you are away from your main place of work. You can deduct your travel expenses if they otherwise qualify for deduction. Generally, a temporary assignment in a single location is one that is realistically expected to last (and does in fact last) for one year or less.

However, if your assignment or job is indefinite, the location of the assignment or job becomes your new tax home and you cannot deduct your travel expenses while there. An assignment or job in a single location is considered indefinite if it is realistically expected to last for more than one year, whether or not it actually lasts for more than one year.

If your assignment is indefinite, you must include in your income any amounts you receive from your employer for living expenses, even if they are called travel allowances and you account to your employer for them. You may be able to deduct the cost of relocating to your new tax home as a moving expense. See chapter 19 for more information.

Exception for federal crime investigations or prosecutions. If you are a federal employee participating in a federal crime investigation or prosecution, you are not subject to the one-year rule. This means you may be able to deduct travel expenses even if you are away from your tax home for more than one year.

For you to qualify, the Attorney General must certify that you are traveling:

- 1. For the federal government,
- 2. In a temporary duty status, and
- To investigate or prosecute, or provide support services for the investigation or prosecution of, a federal crime.

You can deduct your otherwise allowable travel expenses throughout the period of certification.

Determining temporary or indefinite. You must determine whether your assignment is temporary or indefinite when you start work. If you expect an assignment or job to last for one year or less, it is temporary unless there are facts and circumstances that indicate otherwise. An assignment or job that is initially temporary may become indefinite due to changed circumstances. A series of assignments to the same location, all for short periods but that together cover a long period, may be considered an indefinite assignment.

Going home on days off. If you go back to your tax home from a temporary assignment on your days off, you are not considered away from home while you are in your hometown. You cannot deduct the cost of your meals and lodging there. However, you can deduct your travel expenses, including meals and lodging, while traveling between your temporary place of work and your tax home. You can claim these expenses up to the amount it would have cost you to stay at your temporary place of work.

If you keep your hotel room during your visit home, you can deduct the cost of your hotel room. In addition, you can deduct your expenses of returning home up to the amount you would have spent for meals had you stayed at your temporary place of work.

Probationary work period. If you take a job that requires you to move, with the understanding that you will keep the job if your work is satisfactory during a probationary period, the job is indefinite. You cannot deduct any of your expenses for meals and lodging during the probationary period.

What Travel Expenses Are Deductible?

Once you have determined that you are traveling away from your tax home, you can determine what travel expenses are deductible.

You can deduct ordinary and necessary expenses you have when you travel away from home on business. The type of expense you can deduct depends on the facts and your circumstances.

Table 28-1 summarizes travel expenses you may be able to deduct. You may have other deductible travel expenses that are not covered there, depending on the facts and your circumstances.



When you travel away from home on business, you should keep records of all the expenses you have and any

advances you receive from your employer. You can use a log, diary, notebook, or any other written record to keep track of your expenses. The types of expenses you need to record, along with supporting documentation, are described in Table 28-2, later.

Separating costs. If you have one expense that includes the costs of meals, entertainment, and other services (such as lodging or transportation), you must allocate that expense between the cost of meals and entertainment and the cost of other services. You must have a reasonable basis for making this allocation. For example, you must allocate your expenses if a hotel includes one or more meals in its room charge.

Travel expenses for another individual. If a spouse, dependent, or other individual goes with you (or your employee) on a business trip or to a business convention, you generally cannot deduct his or her travel expenses.

Employee. You can deduct the travel expenses of someone who goes with you if that person:

- 1. Is your employee,
- 2. Has a *bona fide* business purpose for the travel, and
- Would otherwise be allowed to deduct the travel expenses.

Business associate. If a business associate travels with you and meets the conditions in (2) and (3) above, you can deduct the travel expenses you have for that person. A business associate is someone with whom you could reasonably expect to actively conduct business. A business associate can be a current or prospective (likely to become) customer, client, supplier, employee, agent, partner, or professional advisor.

Bona fide business purpose. A bona fide business purpose exists if you can prove a real business purpose for the individual's presence. Incidental services, such as typing notes or assisting in entertaining customers, are not enough to make the expenses deductible.

Example. Jerry drives to Chicago on business and takes his wife, Linda, with him. Linda is not Jerry's employee. Linda occasionally types notes, performs similar services, and accompanies Jerry to luncheons and dinners. The performance of these services does not establish that her presence on the trip is necessary to the conduct of Jerry's business. Her expenses are not deductible.

Jerry pays \$115 a day for a double room. A single room costs \$90 a day. He can deduct the total cost of driving his car to and from Chicago, but only \$90 a day for his hotel room. If he uses public transportation, he can deduct only his fare.

Meals and Incidental Expenses

You can deduct the cost of meals in either of the following two situations.

- It is necessary for you to stop for substantial sleep or rest to properly perform your duties while traveling away from home on business.
- The meal is business-related entertainment.

You can deduct incidental expenses if requirement (1) above is met.

Business-related entertainment is discussed under *Entertainment Expenses*, later. The following discussion deals with meals that are not business-related entertainment and with incidental expenses.

Lavish or extravagant. You cannot deduct expenses for meals that are lavish or extravagant. An expense is not considered lavish or extravagant if it is reasonable based on the facts and circumstances. Expenses will not be disallowed merely because they are more than a fixed dollar amount or take place at deluxe restaurants, hotels, nightclubs, or resorts.

50% limit on meals. You can figure your meal expenses using either of the following two methods.

- Actual cost.
- 2. The standard meal allowance.

Both of these methods are explained below. But, regardless of the method you use, you generally can deduct only 50% of the unreimbursed cost of your meals.

If you are reimbursed for the cost of your meals, how you apply the 50% limit depends on whether your employer's reimbursement plan was accountable or nonaccountable. If you are not reimbursed, the 50% limit applies whether the unreimbursed meal expense is for business

travel or business entertainment. The 50% limit is explained later under Entertainment Expenses. Accountable and nonaccountable plans are discussed later under Reimbursements.

Actual cost. You can use the actual cost of your meals to figure the amount of your expense before reimbursement and application of the 50% deduction limit. If you use this method, you must keep records of your actual cost.

Standard meal allowance. Generally, you can use the "standard meal allowance" method as an alternative to the actual cost method. It allows you to use a set amount for your daily meals and incidental expenses (M&IE), instead of keeping records of your actual costs. The set amount varies depending on where and when you travel. In this chapter, "standard meal allowance" refers to the federal rate for M&IE, discussed later under Amount of standard meal allowance. If you use the standard meal allowance, you still must keep records to prove the time, place, and business purpose of your travel. See Recordkeeping, later.

Incidental expenses. The term "incidental expenses" means:

- Fees and tips given to porters, baggage carriers, bellhops, hotel maids, stewards or stewardesses and others on ships, and hotel servants in foreign countries,
- Transportation between places of lodging or business and places where meals are taken, if suitable meals cannot be obtained at the temporary duty site, and
- Mailing costs associated with filing travel vouchers and payment of employer-sponsored charge card billings.

Incidental expenses do not include expenses for laundry, cleaning and pressing of clothing, lodging taxes, or the costs of telegrams or telephone

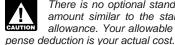
Incidental expenses only method. You can use an optional method (instead of actual cost) for deducting incidental expenses only. The amount of the deduction is \$3 a day for incidental expenses paid or incurred for travel away from home in 2004. You can use this method only if you did not pay or incur any meal expenses. You cannot use this method on any day that you use the standard meal allowance.



Federal employees should refer to the Federal Travel Regulations at www.gsa.gov click on "Travel" then on

"Federal Travel Regulation (FTR) Overview" for changes affecting their claims for reimbursement of these expenses.

50% limit may apply. If you use this method for meal expenses and you are not reimbursed or you are reimbursed under a nonaccountable plan, you can generally deduct only 50% of the standard meal allowance. If you are reimbursed under an accountable plan and you are deducting amounts that are more than your reimbursements, you can deduct only 50% of the excess amount. The 50% limit is explained later under Entertainment Expenses. Accountable and nonaccountable plans are discussed later under Reimbursements.



There is no optional standard lodging amount similar to the standard meal allowance. Your allowable lodging exWho can use the standard meal allowance.

You can use the standard meal allowance whether you are an employee or self-employed, and whether or not you are reimbursed for your traveling expenses.

Use of the standard meal allowance for other travel. You can use the standard meal allowance to figure your meal expenses when you travel in connection with investment and other income-producing property. You can also use it to figure your meal expenses when you travel for qualifying educational purposes. You cannot use the standard meal allowance to figure the cost of your meals when you travel for medical or charitable purposes.

Amount of standard meal allowance. The standard meal allowance is the federal M&IE rate. The rate is \$31 a day for 2004, for most small localities in the United States.

Most major cities and many other localities in the United States are designated as high-cost areas, qualifying for higher standard meal allowances. Locations qualifying for these rates are listed in Publication 1542.



You can also find this information on the Internet at www.gsa.gov, click on "Per Diem Rates," then click on "VISIT

NOW," then on "2004 Domestic Per Diem Rates" for the period January 1, 2004 — September 30, 2004, and "2005 Domestic Per Diem Rates" for the period October 1, 2004 - December 31, 2004. However, you can apply the rates in effect before October 1, 2004, for expenses of all travel within the United States for 2004 instead of the updated rates. You must consistently use either the rates for the first 9 months for all of 2004 or the updated rates for the period of October 1, 2004, through December 31, 2004.

If you travel to more than one location in one day, use the rate in effect for the area where you stop for sleep or rest. If you work in the transportation industry, however, see Special rate for transportation workers, later.

Standard meal allowance for areas outside the continental United States. The standard meal allowance rates do not apply to travel in Alaska, Hawaii, or any other locations outside the continental United States. The federal per diem rates for these locations are published monthly in the Maximum Travel Per Diem Allowances for Foreign Areas.



You can access foreign per diem rates at: www.state.gov/m/a/als/prdm.



Your employer may have these rates available, or you can purchase the publication from the:

Superintendent of Documents U.S. Government Printing Office P.O. Box 371954 Pittsburgh, PA 15250-7954



You can also order it by calling the Government Printing Office at 1-202-512-1800 (not a toll-free num-

Special rate for transportation workers. You can use a special standard meal allowance if you work in the transportation industry. You are in the transportation industry if your work:

- 1. Directly involves moving people or goods by airplane, barge, bus, ship, train, or truck, and
- 2. Regularly requires you to travel away from home and, during any single trip, usually involves travel to areas eligible for different standard meal allowance rates.

If this applies to you, you can claim a \$41 a day standard meal allowance (\$46 for travel outside the continental United States) with respect to meal and incidental expenses paid or incurred

Using the special rate for transportation workers eliminates the need for you to determine the standard meal allowance for every area where you stop for sleep or rest. If you choose to use the special rate for any trip, you must use the special rate (and not use the regular standard meal allowance rates) for all trips you take that year.

Travel for days you depart and return. For both the day you depart for and the day you return from a business trip, you must prorate the standard meal allowance (figure a reduced amount for each day). You can do so by one of two methods.

- 1. Method 1: You can claim 3/4 of the standard meal allowance, or
- 2. Method 2: You can prorate using any method that you consistently apply and that is in accordance with reasonable business practice.

Example. Jen is employed in New Orleans as a convention planner. In March, her employer sent her on a 3-day trip to Washington, DC, to attend a planning seminar. She left her home in New Orleans at 10 a.m. on Wednesday and arrived in Washington, DC, at 5:30 p.m. After spending two nights there, she flew back to New Orleans on Friday and arrived back home at 8:00 p.m. Jen's employer gave her a flat amount to cover her expenses and included it with her wages.

Under Method 1, Jen can claim 21/2 days of the standard meal allowance for Washington, DC: 3/4 of the daily rate for Wednesday and Friday (the days she departed and returned), and the full daily rate for Thursday.

Under Method 2, Jen could also use any method that she applies consistently and that is in accordance with reasonable business practice. For example, she could claim 3 days of the standard meal allowance even though a federal employee would have to use method 1 and be limited to only 21/2 days.

Travel in the **United States**

The following discussion applies to travel in the United States. For this purpose, the United States includes the 50 states and the District of Columbia. The treatment of your travel expenses depends on how much of your trip was business related and on how much of your trip occurred within the United States. See Part of Trip Outside the United States, later.

Trip Primarily for Business

You can deduct all your travel expenses if your trip was entirely business related. If your trip was primarily for business and, while at your business destination, you extended your stay for a vacation, made a personal side trip, or had other personal activities, you can deduct your business-related travel expenses. These expenses include the travel costs of getting to and from your business destination and any business-related expenses at your business destination.

Example. You work in Atlanta and take a business trip to New Orleans. On your way home, you stop in Mobile to visit your parents. You spend \$1,070 for the 9 days you are away from home for travel, meals, lodging, and other travel expenses. If you had not stopped in Mobile, you would have been gone only 6 days, and your total cost would have been \$920. You can deduct \$920 for your trip, including the round-trip transportation to and from New Orleans. The deduction for your meals is subject to the 50% limit on meals mentioned earlier.

Trip Primarily for Personal Reasons

If your trip was primarily for personal reasons, such as a vacation, the entire cost of the trip is a nondeductible personal expense. However, you can deduct any expenses you have while at your destination that are directly related to your business.

A trip to a resort or on a cruise ship may be a vacation even if the promoter advertises that it is primarily for business. The scheduling of incidental business activities during a trip, such as viewing videotapes or attending lectures dealing with general subjects, will not change what is really a vacation into a business trip.

Part of Trip Outside the United States

If part of your trip is outside the United States, use the rules described later under *Travel Outside the United States* for that part of the trip. For the part of your trip that is inside the United States, use the rules for travel in the United States. Travel outside the United States does not include travel from one point in the United States to another point in the United States to another point in the United States. The following discussion can help you determine whether your trip was entirely within the United States.

Public transportation. If you travel by public transportation, any place in the United States where that vehicle makes a scheduled stop is a point in the United States. Once the vehicle leaves the last scheduled stop in the United States on its way to a point outside the United States, you apply the rules under *Travel Outside the United States*.

Example. You fly from New York to Puerto Rico with a scheduled stop in Miami. You return to New York nonstop. The flight from New York to Miami is in the United States, so only the flight from Miami to Puerto Rico is outside the United States. Because there are no scheduled stops between Puerto Rico and New York, all of the return trip is outside the United States.

Private car. Travel by private car in the United States is travel between points in the United States, even when you are on your way to a destination outside the United States.

Example. You travel by car from Denver to Mexico City and return. Your travel from Denver to the border and from the border back to Denver is travel in the United States, and the rules in this section apply. The rules under *Travel Outside the United States* apply to your trip from the border to Mexico City and back to the border.

Travel Outside the United States

If any part of your business travel is outside the United States, some of your deductions for the cost of getting to and from your destination may be limited. For this purpose, the United States includes the 50 states and the District of Columbia

How much of your travel expenses you can deduct depends in part upon how much of your trip outside the United States was business related.

See chapter 1 of Publication 463 for information on luxury water travel.

Travel Entirely for Business or Considered Entirely for Business

You can deduct all your travel expenses of getting to and from your business destination if your trip is entirely for business or considered entirely for business.

Travel entirely for business. If you travel outside the United States and you spend the entire time on business activities, you can deduct all of your travel expenses.

Travel considered entirely for business. Even if you did not spend your entire time on business activities, your trip is considered entirely for business if you meet at least one of the following four exceptions.

Exception 1 - No substantial control. Your trip is considered entirely for business if you did not have substantial control over arranging the trip. The fact that you control the timing of your trip does not, by itself, mean that you have substantial control over arranging your trip.

You do not have substantial control over your trip if you:

- Are an employee who was reimbursed or paid a travel expense allowance,
- 2. Are not related to your employer, and
- 3. Are not a managing executive.

"Related to your employer" is defined later in this chapter under *Related to employer*.

A "managing executive" is an employee who has the authority and responsibility, without being subject to the veto of another, to decide on the need for the business travel.

A self-employed person generally has substantial control over arranging business trips.

Exception 2 - Outside United States no more than a week. Your trip is considered entirely for business if you were outside the United States for a week or less, combining business and nonbusiness activities. One week means seven consecutive days. In counting the days, do not count the day you leave the United States, but do count the day you return to the United States.

Exception 3 - Less than 25% of time on personal activities. Your trip is considered entirely for business if:

- You were outside the United States for more than a week, and
- You spent less than 25% of the total time you were outside the United States on nonbusiness activities.

For this purpose, count both the day your trip began and the day it ended.

Exception 4 - Vacation not a major consideration. Your trip is considered entirely for business if you can establish that a personal vacation was not a major consideration, even if you have substantial control over arranging the trip.

Travel Primarily for Business

If you travel outside the United States primarily for business but spend some of your time on nonbusiness activities, you generally cannot deduct all of your travel expenses. You can only deduct the business portion of your cost of geting to and from your destination. You must allocate the costs between your business and nonbusiness activities to determine your deductible amount. These travel allocation rules are discussed in chapter 1 of Publication 463.



You do not have to allocate your travel expense deduction if you meet one of the four exceptions listed earlier under

Travel considered entirely for business. *In those cases, you can deduct the total cost of getting to and from your destination.*

Travel Primarily for Personal Reasons

If you travel outside the United States primarily for vacation or for investment purposes, the entire cost of the trip is a nondeductible personal expense. If you spend some time attending brief professional seminars or a continuing education program, you can deduct your registration fees and other expenses you have that are directly related to your business.

Conventions

You can deduct your travel expenses when you attend a convention if you can show that your attendance benefits your trade or business. You cannot deduct the travel expenses for your family.

If the convention is for investment, political, social, or other nonbusiness purposes, you cannot deduct the expenses.



Your appointment or election as a delegate does not, in itself, determine whether you can deduct travel ex-

penses. You can deduct your travel expenses only if your attendance is connected to your own trade or business.

Convention agenda. The convention agenda or program generally shows the purpose of the convention. You can show your attendance at the convention benefits your trade or business by comparing the agenda with the official duties and responsibilities of your position. The agenda does not have to deal specifically with your official duties and responsibilities; it will be enough

Figure 28-A. Does the 50% Limit Apply to Your Expenses?

included on Form 1099-MISC, Miscellaneous Income.)

There are exceptions to these rules. See Exceptions to the 50% Limit.

All employees and self-employed persons can use this chart. For more information, see

Start Here

Were your meal and entertainment expenses reimbursed?
(Count only reimbursements your employer did not include in box 1 of your Form W-2. If self-employed, count only reimbursements from clients or customers that are not

Conducive to busing the conductive the con

If an employee, did you adequately account to your employer under an accountable plan? If self-employed, did you provide the payer with adequate records? (See How To Report.)

Yes

Did your expenses exceed the reimbursement?

Yes

No

For the amount reimbursed. . . . For the excess amount. . . .

if the agenda is so related to your position that it shows your attendance was for business purposes.

Your meal and entertainment

expenses are NOT subject to

since the reimbursement was

not treated as wages or as

other taxable income, you

the 50% limit. However.

Conventions held outside the North American area. See chapter 1 of Publication 463 for information on conventions held outside the North American area.

Entertainment Expenses

You may be able to deduct business-related entertainment expenses you have for entertaining a client, customer, or employee.

You can deduct entertainment expenses only if they are both ordinary and necessary (defined earlier) and meet one of the following two tests.

- 1. Directly-related test.
- 2. Associated test.

Both of these tests are explained in Publication 463.



The amount you can deduct for entertainment expenses may be limited. Generally, you can deduct only 50% of

your unreimbursed entertainment expenses. This limit is discussed later under 50% Limit.

Your meal and

entertainment expenses

ARE subject to

the 50% limit.

Club dues and membership fees. You cannot deduct dues (including initiation fees) for membership in any club organized for:

- 1. Business,
- 2. Pleasure,
- 3. Recreation, or
- 4. Other social purpose.

This rule applies to any membership organization if one of its principal purposes is either:

- To conduct entertainment activities for members or their guests, or
- 2. To provide members or their guests with access to entertainment facilities.

The purposes and activities of a club, not its name, will determine whether or not you can deduct the dues. You cannot deduct dues paid to:

- 1. Country clubs,
- 2. Golf and athletic clubs,

- 3. Airline clubs,
- 4. Hotel clubs, and
- Clubs operated to provide meals under circumstances generally considered to be conducive to business discussions.

Entertainment. Entertainment includes any activity generally considered to provide entertainment, amusement, or recreation. Examples include entertaining guests at nightclubs; at social, athletic, and sporting clubs; at theaters; at sporting events; on yachts; or on hunting, fishing, vacation, and similar trips.

You cannot deduct expenses for entertainment that are lavish or extravagant. If you buy a ticket to an entertainment event for a client, you generally cannot deduct more than the face value of the ticket, even if you paid a higher price.

Gift or entertainment. Any item that might be considered either a gift or entertainment generally will be considered entertainment. However, if you give a customer packaged food or beverages that you intend the customer to use at a later date, treat it as a gift.

If you give a customer tickets to a theater performance or sporting event and you do not go with the customer to the performance or event, you have a choice. You can treat the cost of the tickets as either a gift expense or an entertainment expense, whichever is to your advantage.

You can change your treatment of the tickets at a later date by filing an amended return. Generally, an amended return must be filed within 3 years from the date the original return was filed or within 2 years from the time the tax was paid, whichever is later.

If you go with the customer to the event, you must treat the cost of the tickets as an entertainment expense. You cannot choose, in this case, to treat the cost of the tickets as a gift expense.

Separating costs. If you have one expense that includes the costs of entertainment, and other services (such as lodging or transportation), you must allocate that expense between the cost of entertainment and the cost of other services. You must have a reasonable basis for making this allocation. For example, you must allocate your expenses if a hotel includes entertainment in its lounge on the same bill with your room charge.

A meal as a form of entertainment. Entertainment includes the cost of a meal you provide to a customer or client, whether the meal is a part of other entertainment or by itself. A meal expense includes the cost of food, beverages, taxes, and tips for the meal. To deduct an entertainment-related meal, you or your employee must be present when the food or beverages are provided.



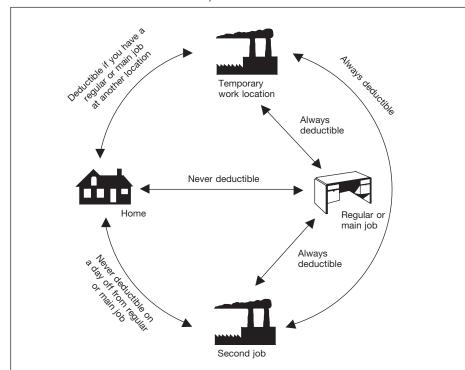
You cannot claim the cost of your meal both as an entertainment expense and as a travel expense.

Taking turns paying for meals or entertainment. If a group of business acquaintances take turns picking up each others' meal or entertainment checks without regard to whether any business purposes are served, no member of the group can deduct any part of the expense.

Trade association meetings. You can deduct expenses for entertainment that are directly related to, and necessary for, attending business meetings or conventions of certain exempt

Figure 28-B. When Are Transportation Expenses Deductible?

Most employees and self-employed persons can use this chart. (Do not use this chart if your home is your principal place of business. See Office in the home.)



Home: The place where you reside. Transportation expenses between your home and your main or regular place of work are personal commuting expenses.

Regular or main job: Your principal place of business. If you have more than one job, you must determine which one is your regular or main job. Consider the time you spend at each, the activity you have at each, and the income you earn at each.

Temporary work location: A place where your work assignment is realistically expected to last (and does in fact last) one year or less. Unless you have a regular place of business, you can only deduct your transportation expenses to a temporary work location outside your metropolitan area.

Second job: If you regularly work at two or more places in one day, whether or not for the same employer, you can deduct your transportation expenses of getting from one workplace to another. You cannot deduct your transportation costs between your home and a second job on a day off from your main job.

organizations if the expenses of your attendance are related to your active trade or business. These organizations include business leagues, chambers of commerce, real estate boards, trade associations, and professional associations.

Additional information. For more information on entertainment expenses, including discussions of the directly-related and associated tests, see chapter 2 of Publication 463.

50% Limit

In general, you can deduct only 50% of your business-related meal and entertainment expenses. (If you are subject to the Department of Transportation's "hours of service" limits, you can deduct a higher percentage. See Individuals subject to "hours of service" limits, later.)

The 50% limit applies to employees or their employers, and to self-employed persons (including independent contractors) or their clients, depending on whether the expenses are reimbursed.

Figure 28-A summarizes the general rules explained in this section.

The 50% limit applies to business meals or entertainment expenses you have while:

- 1. Traveling away from home (whether eating alone or with others) on business,
- 2. Entertaining customers at your place of business, a restaurant, or other location, or
- 3. Attending a business convention or reception, business meeting, or business luncheon at a club.

Included expenses. Expenses subject to the 50% limit include:

- Taxes and tips relating to a business meal or entertainment activity,
- · Cover charges for admission to a night-
- · Rent paid for a room in which you hold a dinner or cocktail party, and

 Amounts paid for parking at a sports arena.

However, the cost of transportation to and from a business meal or a business-related entertainment activity is not subject to the 50% limit.

Application of 50% limit. The 50% limit on meal and entertainment expenses applies if the expense is otherwise deductible and is not covered by one of the exceptions discussed later in this section.

The 50% limit also applies to certain meal and entertainment expenses that are not business-related. It applies to meal and entertainment expenses incurred for the production of income, including rental or royalty income. It also applies to the cost of meals included in deductible educational expenses.

When to apply the 50% limit. You apply the 50% limit after determining the amount that would otherwise qualify for a deduction. You first determine the amount of meal and entertainment expenses that would be deductible under the other rules discussed in this chapter.

Example 1. You spend \$100 for a business-related meal. If \$40 of that amount is not allowable because it is lavish and extravagant, the remaining \$60 is subject to the 50% limit. Your deduction cannot be more than \$30 $(.50 \times $60).$

Example 2. You purchase two tickets to a concert and give them to a client. You purchased the tickets through a ticket agent. You paid \$150 for the two tickets, which had a face value of \$60 each (\$120 total). Your deduction cannot be more than \$60 (.50 \times \$120).

Exceptions to the 50% Limit

Generally, business-related meal and entertainment expenses are subject to the 50% limit. Figure 28-A can help you determine if the 50% limit applies to you.

Your meal or entertainment expense is not subject to the 50% limit if the expense meets either of the following exceptions.

Employee's reimbursed expenses. If you are an employee, you are not subject to the 50% limit on the amount of expenses for which your employer reimburses you under an accountable plan. Accountable plans are discussed later under Reimbursements.

Individuals subject to "hours of service" limits. You can deduct a higher percentage of your meal expenses while traveling away from your tax home if the meals take place during or incident to any period subject to the Department of Transportation's "hours of service" limits. The percentage is 70% for 2004, and it gradually increases to 80% by the year 2008.

Individuals subject to the Department of Transportation's "hours of service" limits include the following persons.

- 1. Certain air transportation workers (such as pilots, crew, dispatchers, mechanics, and control tower operators) who are under Federal Aviation Administration regula-
- 2. Interstate truck operators and bus drivers who are under Department of Transportation regulations.

- Certain railroad employees (such as engineers, conductors, train crews, dispatchers, and control operations personnel) who are under Federal Railroad Administration regulations.
- 4. Certain merchant mariners who are under Coast Guard regulations.

Gift Expenses

If you give gifts in the course of your trade or business, you can deduct all or part of the cost. This section explains the limits and rules for deducting the costs of gifts.

\$25 limit. You can deduct no more than \$25 for business gifts you give directly or indirectly to any one person during your tax year. A gift to a company that is intended for the eventual personal use or benefit of a particular person or a limited class of people will be considered an indirect gift to that particular person or to the individuals within that class of people who receive the gift.

If you give a gift to a member of a customer's family, the gift is generally considered to be an indirect gift to the customer. This rule does not apply if you have a *bona fide*, independent business connection with that family member and the gift is not intended for the customer's eventual use.

If you and your spouse both give gifts, both of you are treated as one taxpayer. It does not matter whether you have separate businesses, are separately employed, or whether each of you has an independent connection with the recipient. If a partnership gives gifts, the partnership and the partners are treated as one taxpayer.

Incidental costs. Incidental costs, such as engraving on jewelry, or packaging, insuring, and mailing, are generally not included in determining the cost of a gift for purposes of the \$25 limit.

A cost is incidental only if it does not add substantial value to the gift. For example, the cost of gift wrapping is an incidental cost. However, the purchase of an ornamental basket for packaging fruit is not an incidental cost if the value of the basket is substantial compared to the value of the fruit.

Exceptions. The following items are not considered gifts for purposes of the \$25 limit.

- 1. An item that costs \$4 or less and:
 - a. Has your name clearly and permanently imprinted on the gift, and
 - Is one of a number of identical items you widely distribute. Examples include pens, desk sets, and plastic bags and cases.
- Signs, display racks, or other promotional material to be used on the business premises of the recipient.

Gift or entertainment. Any item that might be considered either a gift or entertainment generally will be considered entertainment. However, if you give a customer packaged food or beverages that you intend the customer to use at a later date, treat it as a gift.

If you give a customer tickets to a theater performance or sporting event and you do not go

with the customer to the performance or event, you have a choice. You can treat the cost of the tickets as either a gift expense or an entertainment expense, whichever is to your advantage.

You can change your treatment of the tickets at a later date by filing an amended return. Generally, an amended return must be filed within 3 years from the date the original return was filed or within 2 years from the time the tax was paid, whichever is later.

If you go with the customer to the event, you must treat the cost of the tickets as an entertainment expense. You cannot choose, in this case, to treat the cost of the tickets as a gift expense.

Transportation Expenses

This section discusses expenses you can deduct for business transportation when you are not traveling away from home as defined earlier. These expenses include the cost of transportation by air, rail, bus, taxi, etc., and the cost of driving and maintaining your car.

Transportation expenses include the ordinary and necessary costs of all of the following.

- Getting from one workplace to another in the course of your business or profession when you are traveling within your tax home. (Tax home is defined earlier under *Travel Expenses*.)
- · Visiting clients or customers.
- Going to a business meeting away from your regular workplace.
- Getting from your home to a temporary workplace when you have one or more regular places of work. These temporary workplaces can be either within the area of your tax home or outside that area.

Transportation expenses do not include expenses you have while traveling away from home overnight. Those expenses are travel expenses, which are discussed earlier. However, if you use your car while traveling away from home overnight, use the rules in this section to figure your car expense deduction. See *Car Expenses*. later.

Illustration of transportation expenses.

Figure 28-B illustrates the rules for when you can deduct transportation expenses when you have a regular or main job away from your home. You may want to refer to it when deciding whether you can deduct your transportation expenses

Temporary work location. If you have one or more regular work locations away from your home and you commute to a temporary work location in the same trade or business, you can deduct the expenses of the daily round-trip transportation between your home and the temporary location, regardless of distance.

If your employment at a work location is realistically expected to last (and does in fact last) for one year or less, the employment is temporary unless there are facts and circumstances that would indicate otherwise.

If your employment at a work location is realistically expected to last for more than 1 year or if there is no realistic expectation that the employment will last for 1 year or less, the em-

ployment is not temporary, regardless of whether it actually lasts for more than 1 year.

If employment at a work location initially is realistically expected to last for 1 year or less, but at some later date the employment is realistically expected to last more than 1 year, that employment will be treated as temporary (unless there are facts and circumstances that would indicate otherwise) until your expectation changes. It will not be treated as temporary after the date you determine it will last more than 1 year.

If the temporary work location is beyond the general area of your regular place of work and you stay overnight, you are traveling away from home. You may have deductible travel expenses as discussed earlier in this chapter.

No regular place of work. If you have no regular place of work but ordinarily work in the metropolitan area where you live, you can deduct daily transportation costs between home and a temporary work site outside that metropolitan area

Generally, a metropolitan area includes the area within the city limits and the suburbs that are considered part of that metropolitan area.

You cannot deduct daily transportation costs between your home and temporary work sites within your metropolitan area. These are nondeductible commuting expenses.

Two places of work. If you work at two places in one day, whether or not for the same employer, you can deduct the expense of getting from one workplace to the other. However, if for some personal reason you do not go directly from one location to the other, you cannot deduct more than the amount it would have cost you to go directly from the first location to the second

Transportation expenses you have in going between home and a part-time job on a day off from your main job are commuting expenses. You cannot deduct them.

Armed Forces reservists. A meeting of an Armed Forces reserve unit is a second place of business if the meeting is held on a day on which you work at your regular job. You can deduct the expense of getting from one workplace to the other as just discussed under Two places of work.

You usually cannot deduct the expense if the reserve meeting is held on a day on which you do not work at your regular job. In this case, your transportation generally is considered a nondeductible commuting expense. However, you can deduct your transportation expenses if the location of the meeting is temporary and you have one or more regular places of work.

If you ordinarily work in a particular metropolitan area but not at any specific location and the reserve meeting is held at a temporary location outside that metropolitan area, you can deduct your transportation expenses.

If you travel away from home overnight to attend a guard or reserve meeting, you can deduct your travel expenses. These expenses are discussed earlier under *Travel Expenses*.

If you travel more than 100 miles away from home in connection with your performance of services as a member of the reserves, you may be able to deduct some of your reserve-related travel costs as an adjustment to income rather than as an itemized deduction. See *Armed Forces reservists traveling more than 100 miles from home* under *Special Rules*, later.

Commuting expenses. You cannot deduct the costs of taking a bus, trolley, subway, or taxi,

or of driving a car between your home and your main or regular place of work. These costs are personal commuting expenses. You cannot deduct commuting expenses no matter how far your home is from your regular place of work. You cannot deduct commuting expenses even if you work during the commuting trip.

Example. You had a telephone installed in your car. You sometimes use that telephone to make business calls while commuting to and from work. Sometimes business associates ride with you to and from work, and you have a business discussion in the car. These activities do not change the trip from personal to business. You cannot deduct your commuting expenses.

Parking fees. Fees you pay to park your car at your place of business are nondeductible commuting expenses. You can, however, deduct business-related parking fees when visiting a customer or client.

Advertising display on car. Putting display material that advertises your business on your car does not change the use of your car from personal use to business use. If you use this car for commuting or other personal uses, you still cannot deduct your expenses for those uses.

Car pools. You cannot deduct the cost of using your car in a nonprofit car pool. Do not include payments you receive from the passengers in your income. These payments are considered reimbursements of your expenses. However, if you operate a car pool for a profit, you must include payments from passengers in your income. You can then deduct your car expenses (using the rules in this chapter).

Hauling tools or instruments. Hauling tools or instruments in your car while commuting to and from work does not make your car expenses deductible. However, you can deduct any additional costs you have for hauling tools or instruments (such as for renting a trailer you tow with your car).

Union members' trips from a union hall. If you get your work assignments at a union hall and then go to your place of work, the costs of getting from the union hall to your place of work are nondeductible commuting expenses. Although you need the union to get your work assignments, you are employed where you work, not where the union hall is located.

Office in the home. If you have an office in your home that qualifies as a principal place of business, you can deduct your daily transportation costs between your home and another work location in the same trade or business. (See chapter 30 for information on determining if your home office qualifies as a principal place of business.)

Examples of deductible transportation expenses. The following examples show when you can deduct transportation expenses based on the location of your work and your home.

Example 1. You regularly work in an office in the city where you live. Your employer sends you to a one-week training session at a different office in the same city. You travel directly from your home to the training location and return each day. You can deduct the cost of your daily round-trip transportation between your home and the training location.

Example 2. Your principal place of business is in your home. You can deduct the cost of round-trip transportation between your qualifying home office and your client's or customer's place of business.

Example 3. You have no regular office, and you do not have an office in your home. In this case, the location of your first business contact is considered your office. Transportation expenses between your home and this first contact are nondeductible commuting expenses. Transportation expenses between your last business contact and your home are also nondeductible commuting expenses. Although you cannot deduct the costs of these first and last trips, you can deduct the costs of going from one client or customer to another.

Car Expenses

If you use your car for business purposes, you may be able to deduct car expenses. You generally can use one of the two following methods to figure your deductible expenses.

- Standard mileage rate.
- Actual car expenses.

If you use actual car expenses to figure your deduction for a car you lease, there are rules that affect the amount of your lease payments that you can deduct. See *Leasing a car* under *Actual Car Expenses*, later.

In this chapter, "car" includes a van, pickup, or panel truck.



You may be entitled to a tax credit for an electric vehicle (see chapter 39) or a deduction from gross income for a part

of the cost of a clean-fuel vehicle that you place in service during the year. The vehicle must meet certain requirements, and you do not have to use it in your business to qualify for the credit or the deduction. For more information, see chapter 12 of Publication 535.

Rural mail carriers. If you are a rural mail carrier, you may be able to treat the amount of qualified reimbursement you received as the amount of your allowable expense. Because the qualified reimbursement is treated as paid under an accountable plan, your employer should not include the amount of reimbursement in your income

If your vehicle expenses are more than the amount of your reimbursement, you can deduct the unreimbursed expenses as an itemized deduction on Schedule A (Form 1040).

A "qualified reimbursement" is the amount of reimbursement you receive that meets both of the following conditions.

- It is given as an equipment maintenance allowance (EMA) to employees of the U.S. Postal Service.
- It is at the rate contained in the 1991 collective bargaining agreement. Any later agreement cannot increase the qualified reimbursement amount by more than the rate of inflation.

See your employer for information on your reimbursement.



If you are a rural mail carrier and received a qualified reimbursement, you cannot use the standard mileage rate.

Standard Mileage Rate

You may be able to use the standard mileage rate to figure the deductible costs of operating your car for business purposes. For 2004, the standard mileage rate is 37½ cents a mile for all business miles.



If you use the standard mileage rate for a year, you cannot deduct your actual car expenses for that year.

You generally can use the standard mileage rate regardless of whether you are reimbursed and whether any reimbursement is more or less than the amount figured using the standard mileage rate. See *Reimbursements* under *How To Report*, later.

Choosing the standard mileage rate. If you want to use the standard mileage rate for a car you own, you must choose to use it in the first year the car is available for use in your business. Then in later years, you can choose to use either the standard mileage rate or actual expenses.

If you want to use the standard mileage rate for a car you lease, you must use it for the entire lease period. For leases that began on or before December 31, 1997, the standard mileage rate must be used for the entire portion of the lease period (including renewals) that is after 1997.

If you choose to use the standard mileage rate, you are considered to have chosen not to use the depreciation methods under the Modified Accelerated Cost Recovery System (MACRS). This is because the standard mileage rate includes an allowance for depreciation that is not expressed in terms of years. If you change to the actual expenses method in a later year, but before your car is fully depreciated, you have to estimate the remaining useful life of the car and use straight line depreciation. For more information about depreciation included in the standard mileage rate, see the exception in Methods of depreciation under Depreciation Deduction in chapter 4 of Publication 463.

Standard mileage rate not allowed. You cannot use the standard mileage rate if you:

- 1. Use the car for hire (such as a taxi),
- 2. Use five or more cars at the same time (as in fleet operations),
- Claimed a depreciation deduction for the car using any method other than straight line depreciation,
- Claimed a section 179 deduction on the car.
- 5. Claimed the special depreciation allowance on the car,
- 6. Claimed actual car expenses after 1997 for a car you leased, or
- 7. Are a rural mail carrier who received a qualified reimbursement. (See *Rural mail carriers*, earlier.)

Five or more cars. If you own or lease five or more cars that are used for business at the same time, you cannot use the standard mileage rate for the business use of any car. However, you may be able to deduct your actual expenses for operating each of the cars in your business. See Actual Car Expenses in chapter 4 of Publication 463 for information on how to figure your deduction.

You are not using five or more cars for business at the same time if you alternate using (use at different times) the cars for business.

Example 1. Marcia, a salesperson, owns three cars and two vans that she alternates using for calling on her customers. She can use the standard mileage rate for the business mileage of the three cars and the two vans because she does not use them at the same time.

Example 2. Maureen owns a car and four vans that are used in her housecleaning business. Her employees use the vans and she uses the car to travel to various customers. Maureen cannot use the standard mileage rate for the car or the vans. This is because all five vehicles are used in Maureen's business at the same time. She must use actual expenses for all vehicles.

Parking fees and tolls. In addition to using the standard mileage rate, you can deduct any business-related parking fees and tolls. (Parking fees that you pay to park your car at your place of work are nondeductible commuting expenses.)

Actual Car Expenses

If you do not use the standard mileage rate, you may be able to deduct your actual car expenses.



If you qualify to use both methods, you may want to figure your deduction both ways to see which gives you a larger

deduction.

Actual car expenses include:

Depreciation	Lease	Registration
	payments	fees
Garage rent	Licenses	Repairs
Gas	Oil	Tires
Insurance	Parking fees	Tolls

Business and personal use. If you use your car for both business and personal purposes, you must divide your expenses between business and personal use. You can divide your expense based on the miles driven for each purpose.

Example. You are a contractor and drive your car 20,000 miles during the year: 12,000 miles for business use and 8,000 miles for personal use. You can claim only 60% (12,000 \div 20,000) of the cost of operating your car as a business expense.

Interest on car loans. If you are an employee, you cannot deduct any interest paid on a car loan. This interest is treated as personal interest and is not deductible. However, if you are self-employed and use your car in that business, see chapter 5 of Publication 535.



If you use a home equity loan to purchase your car, you may be able to deduct the interest. See chapter 25 for

more information.

Taxes paid on your car. If you are an employee, you can deduct personal property taxes paid on your car if you itemize deductions. Enter the amount paid on line 7 of Schedule A (Form 1040). (See chapter 24 for more information on taxes.) If you are not an employee, see your form instructions for information on how to deduct personal property taxes paid on your car.

Sales taxes. Generally, sales taxes on your car are part of your car¹s basis and are recovered through depreciation, discussed later. However, to the extent the car is not used in your trade or business, you can choose to deduct that

part of the sales tax on your car as part of your state and local sales tax deduction on Schedule A (Form 1040). You can only choose to deduct state and local sales taxes as an itemized deduction if you choose not to deduct state and local income taxes.

Fines and collateral. You cannot deduct fines and collateral you pay for traffic violations.

Depreciation and section 179 deductions. Generally, the cost of a car, plus sales tax and improvements, is a capital expense. Because the benefits last longer than one year, you generally cannot deduct a capital expense. However, you can recover this cost through the section 179 deduction (the deduction allowed by section 179 of the Internal Revenue Code), the special depreciation allowance, and depreciation deductions. By using depreciation, you recover the cost over more than one year by deducting part of it each year. The section 179 deduction, the special depreciation allowance, and the depreciation deduction are discussed in more detail in chapter 4 of Publication 463.

Generally, there are limits on these deductions. Special rules apply if you use your car 50% or less in your work or business.

Leasing a car. If you lease a car, truck, or van that you use in your business, you can use the standard mileage rate or actual expenses to figure your deductible car expense.

Deductible payments. If you choose to use actual expenses, you can deduct the part of each lease payment that is for the use of the car in your business. You cannot deduct any part of a lease payment that is for personal use of the car, such as commuting.

You must spread any advance payments over the entire lease period. You cannot deduct any payments you make to buy a car, even if the payments are called lease payments.

If you lease a car for 30 days or more, you may have to reduce your lease payment deduction by an "inclusion amount." For information on reporting lease inclusion amounts, see *Leasing a Car* in chapter 4 of Publication 463.

Sale, Trade-In, or Other Disposition

If you sell, trade in, or otherwise dispose of your car, you may have a taxable gain or a deductible loss. This is true whether you used the standard mileage rate or actual car expenses to deduct the business use of your car. Publication 544 has information on sales of property used in a trade or business, and details on how to report the disposition.

Recordkeeping

If you deduct travel, entertainment, gift, or transportation expenses, you must be able to prove (substantiate) certain elements of the expense. This section discusses the records you need to keep to prove these expenses.



If you keep timely and accurate records, you will have support to show the IRS if your tax return is ever examined.

You will also have proof of expenses that your employer may require if you are reimbursed under an accountable plan. These plans are discussed later under *Reimbursements*.

How To Prove Expenses

Table 28-2 is a summary of records you need to prove each expense discussed in this chapter. You must be able to prove the elements listed across the top portion of the chart. You prove them by having the information and receipts (where needed) for the expenses listed in the first column.



You cannot deduct amounts that you approximate or estimate.

You should keep adequate records to prove your expenses or have sufficient evidence that will support your own statement. You must generally prepare a written record for it to be considered adequate. This is because written evidence is more reliable than oral evidence alone. However, if you prepare a record in a computer memory device with the aid of a logging program, it is considered an adequate record.

What Are Adequate Records?

You should keep the proof you need in an account book, diary, statement of expense, or similar record. You should also keep documentary evidence that, together with your records, will support each element of an expense.

Documentary evidence. You generally must have documentary evidence, such as receipts, canceled checks, or bills, to support your expenses.

Exception. Documentary evidence is not needed if any of the following conditions apply.

- You have meals or lodging expenses while traveling away from home for which you account to your employer under an accountable plan and you use a per diem allowance method that includes meals and/or lodging. (Accountable plans and per diem allowances are discussed later under Reimbursements.)
- 2. Your expense, other than lodging, is less than \$75.
- 3. You have a transportation expense for which a receipt is not readily available.

Adequate evidence. Documentary evidence ordinarily will be considered adequate if it shows the amount, date, place, and essential character of the expense.

For example, a hotel receipt is enough to support expenses for business travel if it has all of the following information.

- 1. The name and location of the hotel.
- 2. The dates you stayed there.
- 3. Separate amounts for charges such as lodging, meals, and telephone calls.

A restaurant receipt is enough to prove an expense for a business meal if it has all of the following information.

- 1. The name and location of the restaurant.
- 2. The number of people served.
- 3. The date and amount of the expense.

If a charge is made for items other than food and beverages, the receipt must show that this is the case.

Table 28-2. How To Prove Certain Business Expenses

	THEN you must keep records that show details of the following elements			
IF you have expenses for	Amount	Time	Place or Description	Business Purpose and Business Relationship
Travel	Cost of each separate expense for travel, lodging, and meals. Incidental expenses may be totaled in reasonable categories such as taxis, daily meals for traveler, etc.	Dates you left and returned for each trip and number of days spent on business.	Destination or area of your travel (name of city, town, or other designation).	Purpose: Business purpose for the expense or the business benefit gained or expected to be gained. Relationship: N/A
Entertainment	Cost of each separate expense. Incidental expenses such as taxis, telephones, etc., may be totaled on a daily basis.	Date of entertainment. (Also see <i>Business</i> <i>Purpose</i> .)		Purpose: Business purpose for the expense or the business benefit gained or expected to be gained. For entertainment, the nature of the business discussion or activity. If the entertainment was directly before or after a business discussion: the date, place, nature, and duration of the business discussion, and the identities of the persons who took part in both the business discussion and the entertainment activity. Relationship: Occupations or other information (such as names, titles, or other designations) about the recipients that shows their business relationship to you. For entertainment, you must also prove that you or your employee was present if the entertainment was a business meal.
Gifts	Cost of the gift.	Date of the gift.	Description of the gift.	
Transportation	Cost of each separate expense. For car expenses, the cost of the car and any improvements, the date you started using it for business, the mileage for each business use, and the total miles for the year.	Date of the expense. For car expenses, the date of the use of the car.	Your business destination.	Purpose: Business purpose for the expense. Relationship: N/A

Canceled check. A canceled check, together with a bill from the payee, ordinarily establishes the cost. However, a canceled check by itself does not prove a business expense without other evidence to show that it was for a business purpose.

Duplicate information. You do not have to record information in your account book or other record that duplicates information shown on a receipt as long as your records and receipts complement each other in an orderly manner.

You do not have to record amounts your employer pays directly for any ticket or other travel item. However, if you charge these items to your employer, through a credit card or otherwise, you must keep a record of the amounts you spend.

Timely-kept records. You should record the elements of an expense or of a business use at or near the time of the expense or use and support it with sufficient documentary evidence. A timely-kept record has more value than a statement prepared later when generally there is a lack of accurate recall.

You do not need to write down the elements of every expense on the day of the expense. If you maintain a log on a weekly basis which

accounts for use during the week, the log is considered a timely-kept record.

If you give your employer, client, or customer an expense account statement, it can also be considered a timely-kept record. This is true if you copy it from your account book, diary, statement of expense, or similar record.

Proving business purpose. You must generally provide a written statement of the business purpose of an expense. However, the degree of proof varies according to the circumstances in each case. If the business purpose of an expense is clear from the surrounding circumstances, then you do not need to give a written explanation.

Confidential information. You do not need to put confidential information relating to an element of a deductible expense (such as the place, business purpose, or business relationship) in your account book, diary, or other record. However, you do have to record the information elsewhere at or near the time of the expense and have it available to fully prove that element of the expense.

What If I Have Incomplete Records?

If you do not have complete records to prove an element of an expense, then you must prove the element with:

- 1. Your own written or oral statement, containing specific information about the element, and
- 2. Other supporting evidence that is sufficient to establish the element.

Destroyed records. If you cannot produce a receipt because of reasons beyond your control, you can prove a deduction by reconstructing your records or expenses. Reasons beyond your control include fire, flood, and other casu-

Separating and Combining **Expenses**

This section explains when expenses must be kept separate and when expenses can be combined.

Separating expenses. Each separate payment is generally considered a separate expense. For example, if you entertain a customer or client at dinner and then go to the theater, the dinner expense and the cost of the theater tickets are two separate expenses. You must record them separately in your records.

Combining items. You can make one daily entry in your record for reasonable categories of expenses. Examples are taxi fares, telephone calls, or other incidental travel costs. Meals should be in a separate category. You can include tips for meal-related services with the costs of the meals.

Expenses of a similar nature occurring during the course of a single event are considered a single expense. For example, if during entertainment at a cocktail lounge, you pay separately for each serving of refreshments, the total expense for the refreshments is treated as a single expense.

Allocating total cost. If you can prove the total cost of travel or entertainment but you cannot prove how much it cost for each person who participated in the event, you may have to allocate the total cost among you and your guests on a pro rata basis. An allocation would be needed, for example, if you did not have a business relationship with all of your guests.

If your return is examined. If your return is examined, you may have to provide additional information to the IRS. This information could be needed to clarify or to establish the accuracy or reliability of information contained in your records, statements, testimony, or documentary evidence before a deduction is allowed.

How Long To Keep Records and Receipts

You must keep records as long as they may be needed for the administration of any provision of the Internal Revenue Code. Generally, this means you must keep your records that support your deduction (or an item of income) for 3 years from the date you file the income tax return on which the deduction is claimed. A return filed early is considered filed on the due date. For a more complete explanation, get Publication 583, Starting a Business and Keeping Records.

Reimbursed for expenses. Employees who give their records and documentation to their employers and are reimbursed for their expenses generally do not have to keep copies of this information. However, you may have to prove your expenses if any of the following conditions apply.

- 1. You claim deductions for expenses that are more than reimbursements.
- 2. Your expenses are reimbursed under a nonaccountable plan.
- Your employer does not use adequate accounting procedures to verify expense accounts.
- 4. You are related to your employer, as defined later under *Related to employer*.

See the next section, *How To Report*, for a discussion of reimbursements, adequate accounting, and nonaccountable plans.

Additional information. Chapter 5 of Publication 463 has more information on recordkeeping, including examples.

How To Report

This section explains where and how to report the expenses discussed in this chapter. It discusses reimbursements and how to treat them under accountable and nonaccountable plans. It also explains rules for fee-basis officials, certain performing artists, Armed Forces reservists, and certain disabled employees. This section ends with an illustration of how to report travel, entertainment, gift, and car expenses on Form 2106-EZ.

Self-employed. You must report your income and expenses on Schedule C or C-EZ (Form 1040) if you are a sole proprietor, or on Schedule F (Form 1040) if you are a farmer. You do not use Form 2106 or 2106-EZ. See your form instructions for information on how to complete your tax return. You can also find information in Publication 535 if you are a sole proprietor, or in Publication 225, Farmer's Tax Guide, if you are a farmer.

Both self-employed and an employee. If you are both self-employed and an employee, you must keep separate records for each business activity. Report your business expenses for self-employment on Schedule C, C-EZ, or F (Form 1040), as discussed earlier. Report your business expenses for your work as an employee on Form 2106 or 2106-EZ, as discussed next.

Employees. If you are an employee, you generally must complete Form 2106 to deduct your travel, transportation, and entertainment expenses. However, you can use the shorter Form 2106-EZ instead of Form 2106 if you meet all of the following conditions.

- 1. You are an employee deducting expenses attributable to your job.
- You were not reimbursed by your employer for your expenses (amounts included in box 1 of your Form W-2 are not considered reimbursements).
- 3. If you are claiming car expenses, you use the standard mileage rate.

For more information on how to report your expenses on Forms 2106 and 2106-EZ, see Completing Forms 2106 and 2106-EZ, later.

Gifts. If you did not receive any reimbursements (or the reimbursements were all included in box 1 of your Form W-2), the only business expense you are claiming is for gifts, and the rules for certain individuals (such as performing artists) discussed later under *Special Rules*, do not apply to you, do not complete Form 2106 or 2106-EZ. Instead, claim the amount of your deductible gifts directly on line 20 of Schedule A (Form 1040).

Statutory employees. If you received a Form W-2 and the "Statutory employee" box in box 13 was checked, you report your income and expenses related to that income on Schedule C or C-EZ (Form 1040). Do not complete Form 2106 or 2106-EZ.

Statutory employees include full-time life insurance salespersons, certain agent or commission drivers, traveling salespersons, and certain homeworkers.



If you are entitled to a reimbursement from your employer but you do not claim it, you cannot claim a deduction

for the expenses to which that unclaimed reimbursement applies.

Reimbursement for personal expenses. If your employer reimburses you for nondeductible personal expenses, such as for vacation trips, your employer must report the reimbursement as wage income in box 1 of your Form W-2. You cannot deduct personal expenses.

Reimbursements

This section explains what to do when you receive an advance or are reimbursed for any of the employee business expenses discussed in this chapter.

If you received an advance, allowance, or reimbursement for your expenses, how you report this amount and your expenses depends on whether the reimbursement was paid to you under an accountable plan or a nonaccountable plan.

This section explains the two types of plans, how per diem and car allowances simplify proving the amount of your expenses, and the tax treatment of your reimbursements and expenses.

No reimbursement. You are not reimbursed or given an allowance for your expenses if you are paid a salary or commission with the understanding that you will pay your own expenses. In this situation, you have no reimbursement or allowance arrangement, and you do not have to read this section on reimbursements. Instead, see *Completing Forms* 2106 and 2106-EZ, later, for information on completing your tax return.

Reimbursement, allowance, or advance. A reimbursement or other expense allowance arrangement is a system or plan that an employer uses to pay, substantiate, and recover the expenses, advances, reimbursements, and amounts charged to the employer for employee business expenses. Arrangements include per diem and car allowances.

A per diem allowance is a fixed amount of daily reimbursement your employer gives you for your lodging, meal, and incidental expenses when you are away from home on business. (The term "incidental expenses" is defined earilier under *Meals and Incidental Expenses.*) A car allowance is an amount your employer gives you for the business use of your car.

Your employer should tell you what method of reimbursement is used and what records you must provide.

Accountable Plans

To be an accountable plan, your employer's reimbursement or allowance arrangement must include all three of the following rules.

- Your expenses must have a business connection — that is, you must have paid or incurred deductible expenses while performing services as an employee of your employer.
- You must adequately account to your employer for these expenses within a reasonable period of time.
- You must return any excess reimbursement or allowance within a reasonable period of time.

See Adequate Accounting and Returning Excess Reimbursements, later.

An excess reimbursement or allowance is any amount you are paid that is more than the business-related expenses that you adequately accounted for to your employer.

The definition of reasonable period of time depends on the facts and circumstances of your situation. However, regardless of the facts and circumstances of your situation, actions that take place within the times specified in the following list will be treated as taking place within a reasonable period of time.

- You receive an advance within 30 days of the time you have an expense.
- You adequately account for your expenses within 60 days after they were paid or incurred.
- You return any excess reimbursement within 120 days after the expense was paid or incurred.
- You are given a periodic statement (at least quarterly) that asks you to either return or adequately account for outstanding advances and you comply within 120 days of the statement.

Employee meets accountable plan rules. If you meet the three rules for accountable plans, your employer should not include any reimbursements in your income in box 1 of your Form W-2. If your expenses equal your reimbursement, you do not complete Form 2106. You have no deduction since your expenses and reimbursement are equal.



If your employer included reimbursements in box 1 of your Form W-2 and you meet all three rules for accounta-

you meet all three rules for accountable plans, ask your employer for a corrected Form W-2.

Accountable plan rules not met. Even though you are reimbursed under an accountable plan, some of your expenses may not meet all three rules. Those expenses that fail to meet all three rules for accountable plans are treated as having been reimbursed under a nonaccountable plan (discussed later).

Reimbursement of nondeductible expenses. You may be reimbursed under your employer's accountable plan for expenses related to that employer's business, some of which are deductible as employee business expenses and some of which are not deductible. The reimbursements you receive for the nondeductible expenses do not meet rule (1) for accountable plans, and they are treated as paid under a nonaccountable plan.

Example. Your employer's plan reimburses you for travel expenses while away from home on business and also for meals when you work late at the office, even though you are not away from home. The part of the arrangement that reimburses you for the nondeductible meals when you work late at the office is treated as paid under a nonaccountable plan.



The employer makes the decision whether to reimburse employees under an accountable plan or a nonac-

countable plan. If you are an employee who receives payments under a nonaccountable plan, you cannot convert these amounts to payments under an accountable plan by voluntarily accounting to your employer for the expenses

and voluntarily returning excess reimbursements to the employer.

Adequate Accounting

One of the three rules for an accountable plan is that you must adequately account to your employer for your expenses. You adequately account by giving your employer a statement of expense, an account book, a diary, or a similar record in which you entered each expense at or near the time you had it, along with documentary evidence (such as receipts) of your travel, mileage, and other employee business expenses. (See Table 28-2, earlier, for details you need to enter in your record and documents you need to prove certain expenses.)

You must account for all amounts you received from your employer during the year as advances, reimbursements, or allowances. This includes amounts you charged to your employer by credit card or other method. You must give your employer the same type of records and supporting information that you would have to give to the IRS if the IRS questioned a deduction on your return. You must pay back the amount of any reimbursement or other expense allowance for which you do not adequately account or that is more than the amount for which you accounted.

Per Diem and Car Allowances

If your employer reimburses you for your expenses using a per diem or car allowance, you can generally use the allowance as proof of the amount of your expenses. A per diem or car allowance satisfies the adequate accounting requirements for the amount of your expenses only if all four of the following conditions apply.

- Your employer reasonably limits payments of your expenses to those that are ordinary and necessary in the conduct of the trade or business.
- The allowance is similar in form to and not more than the federal rate (discussed later).
- You prove the time (dates), place, and business purpose of your expenses to your employer (as explained in Table 28-2) within a reasonable period of time.
- 4. You are not related to your employer (as defined next). If you are related to your employer, you must be able to prove your expenses to the IRS even if you have already adequately accounted to your employer and returned any excess reimbursement.

If the IRS finds that an employer's travel allowance practices are not based on reasonably accurate estimates of travel costs (including recognition of cost differences in different areas for per diem amounts), you will not be considered to have accounted to your employer. In this case, you must be able to prove your expenses to the IRS.

Related to employer. You are related to your employer if:

 Your employer is your brother or sister, half brother or half sister, spouse, ancestor, or lineal descendant,

- Your employer is a corporation in which you own, directly or indirectly, more than 10% in value of the outstanding stock, or
- Certain relationships (such as grantor, fiduciary, or beneficiary) exist between you, a trust, and your employer.

You may be considered to indirectly own stock, for purposes of (2), if you have an interest in a corporation, partnership, estate, or trust that owns the stock or if a member of your family or your partner owns the stock.

The federal rate. The federal rate can be figured using any one of the following methods.

- 1. For per diem amounts:
 - a. The regular federal per diem rate.
 - b. The standard meal allowance.
 - c. The high-low rate.
- 2. For car expenses:
 - a. The standard mileage rate.
 - b. A fixed and variable rate (FAVR).

Regular federal per diem rate. The regular federal per diem rate is the highest amount that the federal government will pay to its employees for lodging, meal, and incidental expenses (or meal and incidental expenses only) while they are traveling away from home in a particular area. The rates are different for different locations. Your employer should have these rates available. (Employers can get Publication 1542, which gives the rates in the continental United States for the current year.)

The standard meal allowance. The standard meal allowance (discussed earlier) is the federal rate for meals and incidental expenses (M&IE). The rate for most small localities in the United States is \$31 a day for 2004. Most major cities and many other localities qualify for higher rates. The rates for all localities within the continental United States are listed in Publication 1542.

You receive an allowance only for meals and incidental expenses when your employer does one of the following.

- Provides you with lodging (furnishes it in kind).
- Reimburses you, based on your receipts, for the actual cost of your lodging.
- Pays the hotel, motel, etc., directly for your lodging.
- Does not have a reasonable belief that you had (or will have) lodging expenses, such as when you stay with friends or relatives or sleep in the cab of your truck.
- Figures the allowance on a basis similar to that used in computing your compensation, such as number of hours worked or miles traveled.

High-low rate. This is a simplified method of computing the federal per diem rate for travel within the continental United States. It eliminates the need to keep a current list of the per diem rate for each city.

Under the high-low method, the per diem amount for travel during January through September of 2004 is \$207 (including \$46 for M&IE) for certain high-cost locations. All other areas have a per diem amount of \$126 (including \$36)

for M&IE). (Employers can get Publication 1542 (Revised February 2004), which gives the areas eligible for the \$207 per diem amount under the high-low method for all or part of this period.)



Effective October 1, 2004, the per diem rate under this method for certain high-cost locations is \$199 (including

\$46 for M&IE). The rate for all other locations is \$127 (including \$36 for M&IE). However, an employer can continue to use the rates described in the preceding paragraph for the remainder of 2004 if those rates and locations are used consistently during October, November, and December for all employees. Employers who did not use the high-low method during the first 9 months of 2004 cannot begin to use if before 2005. See Revenue Procedure 2004-60 for more information. Also see Publication 1542 (on the Internet at www.irs.gov) for any changes to these rates.

Prorating the standard meal allowance on partial days of travel. The standard meal allowance is for a full 24-hour day of travel. If you travel for part of a day, such as on the days you depart and return, you must prorate the full-day M&IE rate. This rule also applies if your employer uses the regular federal per diem rate or the high-low rate.

You can use either of the following methods to figure the federal M&IE for that day.

- 1. Method 1:
 - For the day you depart, add ³/₄ of the standard meal allowance amount for that day.
 - b. For the day you return, add 3/4 of the standard meal allowance amount for the preceding day.
- 2. Method 2: Prorate the standard meal allowance using any method that you consistently apply and that is in accordance with reasonable business practice.

The standard mileage rate. This is a set rate per mile that you can use to compute your deductible car expenses. For 2004, the standard mileage rate is 37½ cents a mile for all business miles. This rate is adjusted periodically.

Fixed and variable rate (FAVR). This is an allowance your employer may use to reimburse your car expenses. Under this method, your employer pays an allowance that includes a combination of payments covering fixed and variable costs, such as a cents-per-mile rate to cover your variable operating costs (such as gas, oil, etc.) plus a flat amount to cover your fixed costs (such as depreciation (or lease payments), insurance, etc.). If your employer chooses to use this method, your employer will request the necessary records from you.

Reporting your expenses with a per diem or car allowance. If your reimbursement is in the form of an allowance received under an accountable plan, the following two facts affect your reporting.

- 1. The federal rate.
- 2. Whether the allowance or your actual expenses were more than the federal rate.

The following discussions explain where to report your expenses depending upon how the amount of your allowance compares to the federal rate.

Allowance less than or equal to the federal rate. If your allowance is less than or equal to the federal rate, the allowance will not be included in box 1 of your Form W-2. You do not need to report the related expenses or the allowance on your return if your expenses are equal to or less than the allowance.

However, if your actual expenses are more than your allowance, you can complete Form 2106 and deduct the excess amount on Schedule A (Form 1040). If you are using actual expenses, you must be able to prove to the IRS the total amount of your expenses and reimbursements for the entire year. If you are using the standard meal allowance or the standard mileage rate, you do not have to prove that amount.

Example. Nicole drives 10,000 miles a year for business. Under her employer's accountable plan, she accounts for the time (dates), place, and business purpose of each trip. Her employer pays her a mileage allowance of 20 cents a mile.

Since Nicole's \$3,750 expenses computed under the standard mileage rate (10,000 miles \times 37½ cents) are more than her \$2,000 reimbursement (10,000 miles \times 20 cents), she itemizes her deductions to claim the excess expenses. Nicole completes Form 2106 (showing all of her expenses and reimbursements) and enters \$1,750 (\$3,750 – \$2,000) as an itemized deduction.

Allowance more than the federal rate. If your allowance is more than the federal rate, your employer must include the allowance amount up to the federal rate in box 12 of your Form W-2. This amount is not taxable. However, the excess allowance will be included in box 1 of your Form W-2. You must report this part of your allowance as if it were wage income.

If your actual expenses are less than or equal to the federal rate, you do not complete Form 2106 or claim any of your expenses on your return.

However, if your actual expenses are more than the federal rate, you can complete Form 2106 and, generally, deduct those excess expenses. You must report on Form 2106 your reimbursements up to the federal rate (as shown in box 12 of your Form W-2) and all your expenses. You should be able to prove these amounts to the IRS.

Example. Joe lives and works in Austin. His employer sent him to San Diego for 4 days and paid the hotel directly for Joe's hotel bill. The employer reimbursed Joe \$60 a day for his meals and incidental expenses. The federal rate for San Diego is \$51 a day.

Joe can prove that his actual meal expenses totaled \$325. His employer's accountable plan will not pay more than \$60 a day for travel to San Diego, so Joe does not give his employer the records that prove that he actually spent \$325. However, he does account for the time, place, and business purpose of the trip. This is Joe's only business trip this year.

Joe was reimbursed \$240 ($$60 \times 4$ days), which is \$36 more than the federal rate of \$204 ($$51 \times 4$ days). The employer includes the \$36 as income on Joe's Form W-2 in box 1. The employer also enters \$204 in box 12 of Joe's Form W-2, along with a code L.

Joe completes Form 2106 to figure his deductible expenses. He enters the total of his actual expenses for the year (\$325) on Form 2106. He also enters the reimbursements that were not included in his income (\$204). His total

deductible expense, before the 50% limit, is \$121. After he figures the 50% limit on his unreimbursed meals and entertainment, he will include the balance, \$61, as an itemized deduction.

Returning Excess Reimbursements

Under an accountable plan, you are required to return any excess reimbursement for your business expenses to the person paying the reimbursement or allowance. Excess reimbursement means any amount for which you did not adequately account within a reasonable period of time. For example, if you received a travel advance and you did not spend all the money on business-related expenses, or if you do not have proof of all your expenses, you have an excess reimbursement.

"Adequate accounting" and "reasonable period of time" were discussed earlier.

Travel advance. You receive a travel advance if your employer provides you with an expense allowance before you actually have the expense, and the allowance is reasonably expected to be no more than your expense. Under an accountable plan, you are required to adequately account to your employer for this advance and to return any excess within a reasonable period of time.

If you do not adequately account for or do not return any excess advance within a reasonable period of time, the amount you do not account for or return will be treated as having been paid under a nonaccountable plan (discussed later).

Unproved amounts. If you do not prove that you actually traveled on each day for which you received a per diem or car allowance (proving the elements described in Table 28-2), you must return this unproved amount of the travel advance within a reasonable period of time. If you do not do this, the unproved amount is considered paid under a nonaccountable plan (discussed later).

Per diem allowance more than federal rate. If your employer's accountable plan pays you an allowance that is higher than the federal rate, you do not have to return the difference between the two rates for the period you can prove business-related travel expenses. However, the difference will be reported as wages on your Form W-2. This excess amount is considered paid under a nonaccountable plan (discussed later)

Example. Your employer sends you on a 5-day business trip to Phoenix and gives you a \$300 (\$60 \times 5 days) advance to cover your meals and incidental expenses. The federal per diem for meals and incidental expenses for Phoenix is \$47. Your trip lasts only 3 days. Under your employer's accountable plan, you must return the \$120 (\$60 \times 2 days) advance for the 2 days you did not travel. You do not have to return the \$39 difference between the allowance you received and the federal rate for Phoenix ((\$60 - \$47) \times 3 days). However, the \$39 will be reported on your Form W-2 as wages.

Nonaccountable Plans

A nonaccountable plan is a reimbursement or expense allowance arrangement that does not

Table 28-3. Reporting Travel, Entertainment, Gift, and Car Expenses and Reimbursements

IF the type of reimbursement (or other expense allowance) arrangement is under:	THEN the employer reports on Form W-2:	AND the employee reports on Form 2106: *		
An accountable plan with:		,		
Actual expense reimbursement: Adequate accounting made and excess returned.	No amount.	No amount.		
Actual expense reimbursement: Adequate accounting and return of excess both required <u>but</u> excess not returned.	The excess amount as wages in box 1.	No amount.		
Per diem or mileage allowance up to the federal rate: Adequate accounting made and excess returned.	No amount.	All expenses and reimbursements only if excess expenses are claimed. Otherwise, form is not filed.		
Per diem or mileage allowance up to the federal rate: Adequate accounting and return of excess both required but excess not returned.	The excess amount as wages in box 1. The amount up to the federal rate is reported only in box 12—it is not reported in box 1.	No amount.		
Per diem or mileage allowance exceeds the federal rate: Adequate accounting up to the federal rate only and excess not returned.	The excess amount as wages in box 1. The amount up to the federal rate is reported only in box 12—it is not reported in box 1.	All expenses (and reimbursement reported on Form W-2, box 12) only if expenses in excess of the federal rate are claimed. Otherwise, form is not required.		
A nonaccountable plan with:				
Either adequate accounting or return of excess, or both, not required by plan	The entire amount as wages in box 1.	All expenses.		
No reimbursement plan:	The entire amount as wages in box 1.	All expenses.		
* You may be able to use Form 2106-EZ. See Completing Forms 2106 and 2106-EZ.				

meet one or more of the three rules listed earlier under *Accountable Plans*.

In addition, even if your employer has an accountable plan, the following payments will be treated as being paid under a nonaccountable plan.

- Excess reimbursements you fail to return to your employer.
- Reimbursement of nondeductible expenses related to your employer's business. See Reimbursement of nondeductible expenses earlier under Accountable Plans.

If you are not sure if the reimbursement or expense allowance arrangement is an accountable or nonaccountable plan, ask your employer.

Reporting your expenses under a nonaccountable plan. Your employer will combine the amount of any reimbursement or other expense allowance paid to you under a nonaccountable plan with your wages, salary, or other pay. Your employer will report the total in box 1 of your Form W-2.

You must complete Form 2106 or 2106-EZ and itemize your deductions to deduct your expenses for travel, transportation, meals, or entertainment. Your meal and entertainment expenses will be subject to the 50% limit discussed earlier under *Entertainment Expenses*. Also, your total expenses will be subject to the 2%-of-adjusted-gross-income limit that applies to most miscellaneous itemized deductions.

Example. Kim's employer gives her \$500 a month (\$6,000 for the year) for her business expenses. Kim does not have to provide any proof of her expenses to her employer, and Kim can keep any funds that she does not spend.

Kim is being reimbursed under a nonaccountable plan. Her employer will include the \$6,000 on Kim's Form W-2 as if it were wages. If Kim wants to deduct her business expenses,

she must complete Form 2106 or 2106-EZ and itemize her deductions.

Completing Forms 2106 and 2106-EZ

This section briefly describes how employees complete Forms 2106 and 2106-EZ. Table 28-3 explains what the employer reports on Form W-2 and what the employee reports on Form 2106. The instructions for the forms have more information on completing them.

Form 2106-EZ. You may be able to use the shorter Form 2106-EZ to claim your employee business expenses. You can use this form if you meet all three of the following conditions.

- You are an employee deducting expenses attributable to your job.
- You were not reimbursed by your employer for your expenses (amounts included in box 1 of your Form W-2 are not considered reimbursements).
- 3. If you claim car expenses, you use the standard mileage rate.

Car expenses. If you used a car to perform your job as an employee, you may be able to deduct certain car expenses. These are generally figured on Form 2106, Part II, and then claimed on Form 2106, Part I, line 1, Column A. Car expenses using the standard mileage rate can also be figured on Form 2106-EZ by completing Part II and Part I, line 1.

Transportation expenses. Show your transportation expenses that did not involve overnight travel on Form 2106, line 2, Column A, or on Form 2106-EZ, Part I, line 2. Also include on this line business expenses you have for parking fees and tolls. Do not include expenses of operating your car or expenses of commuting between your home and work.

Employee business expenses other than meals and entertainment. Show your other employee business expenses on Form 2106, lines 3 and 4, Column A, or Form 2106-EZ, lines 3 and 4. Do not include expenses for meals and entertainment on those lines. Line 4 is for expenses such as gifts, educational expenses (tuition and books), office-in-the-home expenses, and trade and professional publications.



If line 4 expenses are the only ones you are claiming, you received no reimbursements (or the reimbursements

were all included in box 1 of your Form W-2), and the Special Rules discussed later do not apply to you, do not complete Form 2106 or 2106-EZ. Claim these amounts directly on Schedule A (Form 1040), line 20. List the type and amount of each expense on the dotted lines and include the total on line 20.

Meal and entertainment expenses. Show the full amount of your expenses for business-related meals and entertainment on Form 2106, line 5, Column B. Include meals while away from your tax home overnight and other business meals and entertainment. Enter 50% of the line 8 meal and entertainment expenses on Form 2106, line 9, Column B.

If you file Form 2106-EZ, enter the full amount of your meals and entertainment on the

line to the left of line 5 and multiply the total by 50%. Enter the result on line 5.

Hours of service limits. If you are subject to the Department of Transportation's "hours of service" limits, use 70% instead of 50% for meals while away from your tax home.

Reimbursements. Enter on line 7 of Form 2106 the amounts your employer (or third party) reimbursed you that were not included in box 1 of your Form W-2. (You cannot use Form 2106-EZ.) This includes any reimbursement reported under code L in box 12 of Form W-2.

Allocating your reimbursement. If you were reimbursed under an accountable plan and want to deduct excess expenses that were not reimbursed, you may have to allocate your reimbursement. This is necessary if your employer pays your reimbursement in the following manner:

- Pays you a single amount that covers meals and/or entertainment, as well as other business expenses, and
- Does not clearly identify how much is for deductible meals and/or entertainment.

You must allocate the reimbursement so that you know how much to enter on Form 2106, line 7, Column A and Column B.

Example. Rob's employer paid him an expense allowance of \$5,000 this year under an accountable plan. The \$5,000 payment consisted of \$2,000 for airfare and \$3,000 for entertainment and car expenses. The employer did not clearly show how much of the \$3,000 was for the cost of deductible entertainment. Rob actually spent \$6,500 during the year (\$2,000 for airfare, \$2,000 for entertainment, and \$2,500 for car expenses).

Since the airfare allowance was clearly identified, Rob knows that \$2,000 of the payment goes in Column A, line 7 of Form 2106. To allocate the remaining \$3,000, Rob uses the worksheet from the instructions for Form 2106. His completed worksheet follows.

<u>2,</u>000

.444

1,332

\$1,668

- 4. Divide line 3 by line 2. Enter the result as a decimal (rounded to at least three places)
- 5. Multiply line 1 by line 4. Enter the result here and in Column B, line 7
- 6. Subtract line 5 from line 1. Enter the result here and in Column A, line 7

On line 7 of Form 2106, Rob enters \$3,668 (\$2,000 airfare and \$1,668 of the \$3,000) in Column A and \$1,332 (of the \$3,000) in Column R

After you complete the form. After you have completed your Form 2106 or 2106-EZ, follow the directions on that form to deduct your expenses on the appropriate line of your tax return. For most taxpayers, this is line 20 of Schedule A

(Form 1040). However, if you are a government official paid on a fee basis, a performing artist, an Armed Forces reservist, or a disabled employee with impairment-related work expenses, see *Special Rules*, later.

Limits on employee business expenses. Your employee business expenses may be subject to any of the three limits described next. These limits are figured in the following order on the specified form.

- 1. Limit on meals and entertainment. Certain meal and entertainment expenses are subject to a 50% limit. Employees figure this limit on line 9 of Form 2106 or line 5 of Form 2106-EZ. See 50% Limit under Entertainment Expenses, earlier.
- 2. Limit on miscellaneous itemized deductions. Employees deduct employee business expenses (as figured on Form 2106 or 2106-EZ) on line 20 of Schedule A (Form 1040). Most miscellaneous itemized deductions, including employee business expenses, are subject to a 2%-of-adjusted-gross-income limit. This limit is figured on line 25 of Schedule A (Form 1040).
- 3. Limit on total itemized deductions. If your adjusted gross income (line 37 of Form 1040) is more than \$142,700 (\$71,350 if you are married filing separately), the total of certain itemized deductions, including employee business expenses, may be limited. See chapter 22 for more information on this limit.

Special Rules

This section discusses special rules that apply to government officials who are paid on a fee basis, performing artists, Armed Forces reservists, and disabled employees with impairment-related work expenses.

Officials paid on a fee basis. Certain fee-basis officials can claim their employee business expenses whether or not they itemize their other deductions on Schedule A (Form 1040).

Fee-basis officials are persons who are employed by a state or local government and who are paid in whole or in part on a fee basis. They can deduct their business expenses in performing services in that job as an adjustment to gross income rather than as a miscellaneous itemized deduction.

If you are a fee-basis official, include your employee business expenses from line 10 of Form 2106 or line 6 of Form 2106-EZ on line 24 of Form 1040.

Expenses of certain performing artists. If you are a performing artist, you may qualify to deduct your employee business expenses as an adjustment to gross income rather than as a miscellaneous itemized deduction. To qualify, you must meet all of the following requirements.

- During the tax year, you perform services in the performing arts as an employee for at least two employers.
- 2. You receive at least \$200 each from any two of these employers.
- Your related performing-arts business expenses are more than 10% of your gross income from the performance of those services.

 Your adjusted gross income is not more than \$16,000 before deducting these business expenses.

Special rules for married persons. If you are married, you must file a joint return unless you lived apart from your spouse at all times during the tax year.

If you file a joint return, you must figure requirements (1), (2), and (3) separately for both you and your spouse. However, requirement (4) applies to your and your spouse's combined adjusted gross income.

Where to report. If you meet all of the above requirements, you should first complete Form 2106 or 2106-EZ. Then you include your performing-arts-related expenses from line 10 of Form 2106 or line 6 of Form 2106-EZ on line 24 of Form 1040.

If you do not meet all of the above requirements, you do not qualify to deduct your expenses as an adjustment to gross income. Instead, you must complete Form 2106 or 2106-EZ and deduct your employee business expenses as an itemized deduction on line 20 of Schedule A (Form 1040).

Armed Forces reservists traveling more than 100 miles from home. If you are a member of a reserve component of the Armed Forces of the United States and you travel more than 100 miles away from home in connection with your performance of services as a member of the reserves, you can deduct your travel expenses as an adjustment to gross income rather than as a miscellaneous itemized deduction. The amount of expenses you can deduct as an adjustment to gross income is limited to the federal per diem rate (for lodging, meals, and incidental expenses) and the standard mileage rate (for car expenses) plus any parking fees, ferry fees, and tolls. The federal rate is explained earlier under Per Diem and Car Allowances.

Member of a reserve component. You are a member of a reserve component of the Armed Forces of the United States if you are in the Army, Navy, Marine Corps, Air Force, or Coast Guard Reserve, the Army National Guard of the United States, the Air National Guard of the United States, or the Reserve Corps of the Public Health Service.

How to report. If you have reserve-related travel that takes you more than 100 miles from home, you should first complete Form 2106 or Form 2106-EZ. Then include your expenses for reserve travel over 100 miles from home, up to the federal rate, from line 10 of Form 2106 or line 6 of Form 2106-EZ on line 24 of Form 1040. Subtract this amount from the total on line 10 of Form 2106 or line 6 of Form 2106-EZ and deduct the balance as an itemized deduction on line 20 of Schedule A (Form 1040).

You cannot deduct expenses of travel that does not take you more than 100 miles from home as an adjustment to gross income. Instead, you must complete Form 2106 or 2106-EZ and deduct those expenses as an itemized deduction on line 20 of Schedule A (Form 1040).

Impairment-related work expenses of disabled employees. If you are an employee with a physical or mental disability, your impairment-related work expenses are not subject to the 2%-of-adjusted-gross-income limit that applies to most other employee business expenses. After you complete Form 2106 or 2106-EZ, enter your impairment-related work expenses from line 10 of Form 2106 or line 6 of Form 2106-EZ on line 27 of Schedule A (Form 1040), and identify the type and amount of this expense on the dotted line next to line 27. Enter your employee business expenses that are unrelated to your disability from line 10 of Form 2106 or line 6 of Form 2106-EZ on line 20 of Schedule A

Impairment-related work expenses are your allowable expenses for attendant care at your workplace and other expenses you have in connection with your workplace that are necessary for you to be able to work. For more information, see chapter 23.

Illustrated Example

Bill Wilson is an employee of Fashion Clothing Co. in Manhattan, NY. In a typical week, Bill leaves his home on Long Island on Monday morning and drives to Albany to exhibit the

Fashion line for 3 days to prospective customers. Then he drives to Troy to show Fashion's new line of merchandise to Town Department Store, an old customer. While in Troy, he talks with Tom Brown, purchasing agent for Town Department Store, to discuss the new line. He later takes John Smith of Attire Co. out to dinner to discuss Attire Co.'s buying Fashion's new line of clothing.

Bill purchased his car on January 3, 2001. He uses the standard mileage rate for car expense purposes. He records his total mileage, business mileage, parking fees, and tolls for the year. Bill timely records his expenses and other pertinent information in a travel expense log (not shown). He obtains receipts for his expenses for lodging and for any other expenses of \$75 or more

During the year, Bill drove a total of 25,000 miles of which 20,000 miles were for business. He answers all the questions in Part II of Form 2106-EZ. He figures his car expense to be \$7,500 (20,000 business miles \times 37½ cents standard mileage rate).

His total employee business expenses are shown in the following table.

Type of Expense	Amount		
Parking fees and tolls	\$ 325		
Car expenses	7,500		
Meals	2,632		
Lodging, laundry, dry			
cleaning	8,975		
Entertainment	1,870		
Gifts, education, etc	430		
Total	\$21,732		

Bill received an allowance of \$3,600 (\$300 per month) to help offset his expenses. Bill did not have to account to his employer for the reimbursement, and the \$3,600 was included as income in box 1 of his Form W-2.

Because Bill's reimbursement was included in his income and he is using the standard mileage rate for his car expenses, he files Form 2106-EZ with his tax return. His filled-in form is shown on the next page.

Form **2106-EZ**

Department of the Treasury Internal Revenue Service (99)

Unreimbursed Employee Business Expenses

OMB No. 1545-1441

2004

Attachment
Sequence No. 54A

► Attach to Form 1040.

Your name	Occupation in which you incurred expenses	Social security number
Bill Wilson	Sales	555 00 5555

You May Use This Form Only if All of the Following Apply.

- You are an employee deducting ordinary and necessary expenses attributable to your job. An ordinary expense is one that is common and accepted in your field of trade, business, or profession. A necessary expense is one that is helpful and appropriate for your business. An expense does not have to be required to be considered necessary.
- You do not get reimbursed by your employer for any expenses (amounts your employer included in box 1 of your Form W-2 are not considered reimbursements).
- If you are claiming vehicle expense, you are using the standard mileage rate for 2004.

Caution: You can use the standard mileage rate for 2004 only if: (a) you owned the vehicle and used the standard mileage rate for the first year you placed the vehicle in service or (b) you leased the vehicle and used the standard mileage rate for the portion of the lease period after 1997.

Pai	rt I Figure Your Expenses			
1	Vehicle expense using the standard mileage rate. Complete Part II and multiply line 8a by 37.5¢ (.375)	1	7,500	
2	Parking fees, tolls, and transportation, including train, bus, etc., that did not involve overnight travel or commuting to and from work	2	325	
3	Travel expense while away from home overnight, including lodging, airplane, car rental, etc. Do not include meals and entertainment	3	8,975	
4	Business expenses not included on lines 1 through 3. Do not include meals and entertainment	4	430	
5	Meals and entertainment expenses: $\$ \underline{4,502} \times 50\%$ (.50) (Employees subject to Department of Transportation (DOT) hours of service limits: Multiply meal expenses incurred while away from home on business by 70% (.70) instead of 50%. For details, see instructions.)	5	2,251	
6	Total expenses. Add lines 1 through 5. Enter here and on line 20 of Schedule A (Form 1040). (Armed Forces reservists, fee-basis state or local government officials, qualified performing artists, and individuals with disabilities: See the instructions for special rules on where to enter this amount.)	6	19,481	
Part II Information on Your Vehicle. Complete this part only if you are claiming vehicle expense on line 1.				
7	When did you place your vehicle in service for business use? (month, day, year) ▶1 /			
8	Of the total number of miles you drove your vehicle during 2004, enter the number of miles you		•	
а	Business 20,000 b Commuting 2,600 c Other		2,400	
9	Do you (or your spouse) have another vehicle available for personal use?		. 🗹 Yes 🗌 I	No
10	Was your vehicle available for personal use during off-duty hours?		. 🗹 Yes 🗆 I	No
11a	Do you have evidence to support your deduction?		. ⊻Yes □ N	No
_b	If "Yes," is the evidence written?		. ⊻Yes 🗆 N	No
For I	Paperwork Reduction Act Notice, see page 4. Cat. No. 20604Q		Form 2106-EZ (2	2004)

29.

Tax Benefits for Work-Related Education

What's New

Standard mileage rate. Generally, if you claim a business deduction for work-related education and you drive your car to and from school, the amount you can deduct in 2004 is $37\frac{1}{2}$ cents per mile, up from 36 cents per mile in 2003. See *Transportation Expenses* under *What Expenses Can Be Deducted*, for more information.

Reminder

Limit on itemized deductions. If your adjusted gross income is more than \$142,700 (\$71,350 if you are married filing separately), the overall amount of your itemized deductions may be limited. See chapter 31 for more information about this limit.

Introduction

This chapter discusses work-related education expenses that you may be able to deduct as business expenses.

To claim such a deduction, you must:

- 1. Be working,
- 2. Itemize your deductions on Schedule A (Form 1040) if you are an employee,
- File Schedule C (Form 1040) or Schedule F (Form 1040) if you are self-employed, and
- 4. Have expenses for education that meet the requirements discussed under *Qualifying Work-Related Education*.

If you are an employee and able to itemize your deductions, you may be able to claim a deduction for the expenses you pay for your work-related education. Your deduction will be the amount by which your qualifying work-related education expenses plus other job and certain miscellaneous expenses is greater than 2% of your adjusted gross income. See chapter 30.

If you are self-employed, you deduct your expenses for qualifying work-related education directly from your self-employment income.

Your work-related education expenses may also qualify you for other tax benefits, such as the tuition and fees deduction (see chapter 21) and the Hope and lifetime learning credits (see chapter 37). You may qualify for these other

benefits even if you do not meet the requirements listed above.

Also, keep in mind that your work-related education expenses may qualify you to claim more than one tax benefit. Generally, you may claim any number of benefits as long as you use different expenses to figure each one.



When you figure your taxes, you may want to compare these tax benefits so you can choose the method(s) that

give you the lowest tax liability. First, figure your taxes using the expenses as business deductions. Then, figure your taxes again using any of the other deductions and credits for which you qualify. You may find that a combination of credit(s) and deduction(s) gives you the lowest tax.

Useful Items

You may want to see:

Publication

☐ 463 Travel, Entertainment, Gift, and Car Expenses

□ 970 Tax Benefits for Education

Form (and Instructions)

- ☐ 2106 Employee Business Expenses
- ☐ 2106-EZ Unreimbursed Employee Business Expenses
- □ Schedule A (Form 1040) Itemized Deductions

Qualifying Work-Related Education

You can deduct the costs of qualifying workrelated education as business expenses. This is education that meets at least one of the following two tests.

- The education is required by your employer or the law to keep your present salary, status, or job. The required education must serve a bona fide business purpose of your employer.
- 2. The education maintains or improves skills needed in your present work.

However, even if the education meets one or both of the above tests, it is not qualifying work-related education if it:

- Is needed to meet the minimum educational requirements of your present trade or business, or
- 2. Is part of a program of study that will qualify you for a new trade or business.

You can deduct the costs of qualifying work-related education as a business expense even if the education could lead to a degree.

Use Figure 29-A (see next page) as a quick check to see if your education qualifies.

Education Required by Employer or by Law

Once you have met the minimum educational requirements for your job, your employer or the law may require you to get more education. This additional education is qualifying work-related education if all three of the following requirements are met.

- 1. It is required for you to keep your present salary, status, or job,
- 2. The requirement serves a business purpose of your employer, and
- The education is not part of a program that will qualify you for a new trade or business.

When you get more education than your employer or the law requires, the additional education can be qualifying work-related education only if it maintains or improves skills required in your present work. See *Education To Maintain or Improve Skills*.

Example. You are a teacher who has satisfied the minimum requirements for teaching. Your employer requires you to take an additional college course each year to keep your teaching job. If the courses will not qualify you for a new trade or business, they are qualifying work-related education even if you eventually receive a master's degree and an increase in salary because of this extra education.

Education To Maintain or Improve Skills

If your education is not required by your employer or the law, it can be qualifying work-related education only if it maintains or improves skills needed in your present work. This could include refresher courses, courses on current developments, and academic or vocational courses.

Example. You repair televisions, radios, and stereo systems for XYZ Store. To keep up with the latest changes, you take special courses in radio and stereo service. These courses maintain and improve skills required in your work.

Maintaining skills vs. qualifying for new job. Education to maintain or improve skills needed in your present work is not qualifying education if it will also qualify you for a new trade or business

Temporary absence. If you stop working for a year or less in order to get education to maintain or improve skills needed in your present work and then return to the same general type of work, your absence is considered temporary. Education that you get during a temporary absence is qualifying work-related education if it maintains or improves skills needed in your present work.

Example. You quit your biology research job to become a full-time biology graduate student for one year. If you return to work in biology research after completing the courses, the education is related to your present work even if you do not go back to work with the same employer.

Indefinite absence. If you stop work for more than a year, your absence from your job is considered indefinite. Education during an indefinite absence, even if it maintains or improves skills needed in the work from which you are absent, is considered to qualify you for a new trade or business. Therefore, it is not qualifying work-related education.

Education To Meet Minimum Requirements

Education you need to meet the minimum educational requirements for your present trade or business is not qualifying work-related education. The minimum educational requirements are determined by:

- 1. Laws and regulations,
- Standards of your profession, trade, or business, and
- 3. Your employer.

Once you have met the minimum educational requirements that were in effect when you were hired, you do not have to meet any new minimum educational requirements. This means that if the minimum requirements change after you were hired, any education you need to meet the new requirements can be qualifying education.



You have not necessarily met the minimum educational requirements of your trade or business simply because you

are already doing the work.

Example 1. You are a full-time engineering student. Although you have not received your degree or certification, you work part time as an engineer for a firm that will employ you as a full-time engineer after you finish college. Although your college engineering courses improve your skills in your present job, they are also needed to meet the minimum job requirements for a full-time engineer. The education is not qualifying work-related education.

Example 2. You are an accountant and you have met the minimum educational requirements of your employer. Your employer later changes the minimum educational requirements and requires you to take college courses to keep your job. These additional courses can be qualifying work-related education because you have already satisfied the minimum requirements that were in effect when you were hired.

Requirements for Teachers

States or school districts usually set the minimum educational requirements for teachers. The requirement is the college degree or the

minimum number of college hours usually required of a person hired for that position.

If there are no requirements, you will have met the minimum educational requirements when you become a faculty member. You generally will be considered a faculty member when one or more of the following occurs.

- You have tenure.
- 2. Your years of service count toward obtaining tenure.
- 3. You have a vote in faculty decisions.
- Your school makes contributions for you to a retirement plan other than social security or a similar program.

Example 1. The law in your state requires beginning secondary school teachers to have a bachelor's degree, including 10 professional education courses. In addition, to keep the job, a teacher must complete a fifth year of training within 10 years from the date of hire. If the employing school certifies to the state Department of Education that qualified teachers cannot be found, the school can hire persons with only 3 years of college. However, to keep their jobs, these teachers must get a bachelor's degree and the required professional education courses within 3 years.

Under these facts, the bachelor's degree, whether or not it includes the 10 professional education courses, is considered the minimum educational requirement for qualification as a teacher in your state.

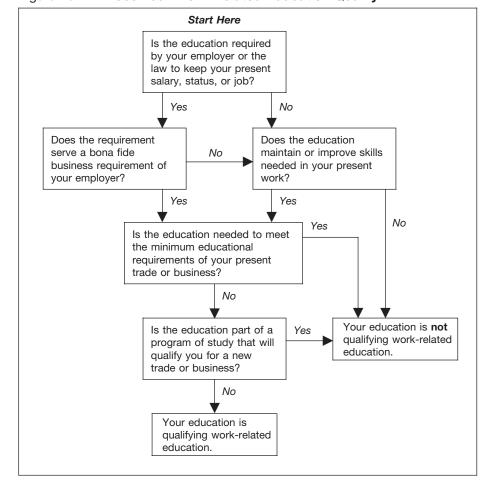
If you have all the required education except the fifth year, you have met the minimum educational requirements. The fifth year of training is qualifying work-related education unless it is part of a program of study that will qualify you for a new trade or business.

Example 2. Assume the same facts as in Example 1 except that you have a bachelor's degree and only six professional education courses. The additional four education courses can be qualifying work-related education. Although you do not have all the required courses, you have already met the minimum educational requirements.

Example 3. Assume the same facts as in Example 1, except that you are hired with only 3 years of college. The courses you take that lead to a bachelor's degree (including those in education) are not qualifying work-related education. They are needed to meet the minimum educational requirements for employment as a teacher.

Example 4. You have a bachelor's degree and you work as a temporary instructor at a university. At the same time, you take graduate courses toward an advanced degree. The rules of the university state that you can become a faculty member only if you get a graduate degree. Also, you can keep your job as an instructor only as long as you show satisfactory progress toward getting this degree. You have not met the minimum educational requirements to qualify you as a faculty member. The graduate courses are not qualifying work-related education.

Figure 29-A. Does Your Work-Related Education Qualify?



Certification in a new state. Once you have met the minimum educational requirements for teachers for your state, you are considered to have met the minimum educational requirements in all states. This is true even if you must get additional education to be certified in another state. Any additional education you need is qualifying work-related education. You have already met the minimum requirements for teaching. Teaching in another state is not a new trade or business.

Example. You hold a permanent teaching certificate in State A and are employed as a teacher in that state for several years. You move to State B and are promptly hired as a teacher. You are required, however, to complete certain prescribed courses to get a permanent teaching certificate in State B. These additional courses are qualifying work-related education because the teaching position in State B involves the same general kind of work for which you were qualified in State A.

Education That Qualifies You for a New Trade or Business

Education that is part of a program of study that will qualify you for a new trade or business is not qualifying work-related education. This is true even if you do not plan to enter that trade or business

If you are an employee, a change of duties that involves the same general kind of work is not a new trade or business.

Example 1. You are an accountant. Your employer requires you to get a law degree at your own expense. You register at a law school for the regular curriculum that leads to a law degree. Even if you do not intend to become a lawyer, the education is not qualifying because the law degree will qualify you for a new trade or business.

Example 2. You are a general practitioner of medicine. You take a 2-week course to review developments in several specialized fields of medicine. The course does not qualify you for a new profession. It is qualifying work-related education because it maintains or improves skills required in your present profession.

Example 3. While working in the private practice of psychiatry, you enter a program to study and train at an accredited psychoanalytic institute. The program will lead to qualifying you to practice psychoanalysis. The psychoanalytic training does not qualify you for a new profession. It is qualifying work-related education because it maintains or improves skills required in your present profession.

Bar or CPA Review Course

Review courses to prepare for the bar examination or the certified public accountant (CPA) examination are not qualifying work-related education. They are part of a program of study that can qualify you for a new profession.

Teaching and Related Duties

All teaching and related duties are considered the same general kind of work. A change in duties in any of the following ways is not considered a change to a new business.

- Elementary school teacher to secondary school teacher.
- 2. Teacher of one subject, such as biology, to teacher of another subject, such as art.
- 3. Classroom teacher to guidance counselor.
- 4. Classroom teacher to school administrator.

What Expenses Can Be Deducted

If your education meets the requirements described earlier under *Qualifying Work-Related Education*, you can generally deduct your education expenses as business expenses. If you are not self-employed, you can deduct business expenses only if you itemize your deductions.

You cannot deduct expenses related to tax-exempt and excluded income.

Deductible expenses. The following education expenses can be deducted.

- 1. Tuition, books, supplies, lab fees, and similar items.
- 2. Certain transportation and travel costs.
- Other education expenses, such as costs of research and typing when writing a paper as part of an educational program.

Nondeductible expenses. You cannot deduct personal or capital expenses. For example, you cannot deduct the dollar value of vacation time or annual leave you take to attend classes. This amount is a personal expense.

Unclaimed reimbursement. If you do not claim reimbursement that you are entitled to receive from your employer, you cannot deduct the expenses that apply to the reimbursement.

Example. Your employer agrees to pay your education expenses if you file a voucher showing your expenses. You do not file a voucher, and you do not get reimbursed. Because you did not file a voucher, you cannot deduct the expenses on your tax return.

Transportation Expenses

If your education qualifies, you can deduct local transportation costs of going directly from work to school. If you are regularly employed and go to school on a temporary basis, you can also deduct the costs of returning from school to home.

Attendance on a temporary basis. You go to school on a temporary basis or are considered to go on a temporary basis if either of the following situations applies to you.

- Your attendance at school is realistically expected to last 1 year or less and does indeed last for 1 year or less.
- Initially your attendance at school is realistically expected to last 1 year or less, but at a later date your attendance is reasonably expected to last more than 1 year. Your attendance will be considered temporary up to the date you determine it will last more than 1 year.

Note. If you are in either situation (1) or (2) above, your attendance is not temporary if facts and circumstances indicate otherwise.

Attendance not on a temporary basis. You do not go to school on a temporary basis if any of the following situations apply to you.

- Your attendance at school is realistically expected to last more than 1 year. It does not matter how long you actually attend.
- Initially your attendance at school is realistically expected to last 1 year or less, but at a later date your attendance is reasonably expected to last more than 1 year. Your attendance is not temporary after the date you determine it will last more than 1 year.

Deductible Transportation Expenses

If you are regularly employed and go directly from home to school on a temporary basis, you can deduct the round-trip costs of transportation between your home and school. This is true regardless of the location of the school, the distance traveled, or whether you attend school on nonwork days.

Transportation expenses include the actual costs of bus, subway, cab, or other fares, as well as the costs of using your car. Transportation expenses do not include amounts spent for travel, meals, or lodging while you are away from home overnight.

Example 1. You regularly work in a nearby town, and go directly from work to home. You also attend school every work night for 3 months to take a course that improves your job skills. Since you are attending school on a temporary basis, you can deduct your daily round-trip transportation expenses in going between home and school. This is true regardless of the distance traveled.

Example 2. Assume the same facts as in Example 1 except that on certain nights you go directly from work to school and then home. You can deduct your transportation expenses from your regular work site to school and then home.

Example 3. Assume the same facts as in Example 1 except that you attend the school for 9 months on Saturdays, nonwork days. Since you are attending school on a temporary basis, you can deduct your round-trip transportation expenses in going between home and school.

Example 4. Assume the same facts as in Example 1 except that you attend classes twice a week for 15 months. Since your attendance in

school is not considered temporary, you cannot deduct your transportation expenses in going between home and school. If you go directly from work to school, you can deduct the one-way transportation expenses of going from work to school. If you go from work to home to school and return home, your transportation expenses cannot be more than if you had gone directly from work to school.

Using your car. If you use your car (whether you own or lease it) for transportation to school, you can deduct your actual expenses or use the standard mileage rate to figure the amount you can deduct. The standard mileage rate for 2004 is $37\frac{1}{2}$ cents per mile. Whichever method you use, you can also deduct parking fees and tolls. See chapter 28 for information on deducting your actual expenses of using a car.

Travel Expenses

You can deduct expenses for travel, meals (see 50% Limit on Meals, later), and lodging if:

- 1. You travel overnight to obtain qualifying work-related education, and
- 2. The main purpose of the trip is to attend a work-related course or seminar.

Travel expenses for qualifying work-related education are treated the same as travel expenses for other employee business purposes. For more information, see chapter 28.



You cannot deduct expenses for personal activities, such as sightseeing, visiting, or entertaining.

Mainly personal travel. If your travel away from home is mainly personal, you cannot deduct all of your expenses for travel, meals, and lodging. You can deduct only your expenses for lodging and 50% of your expenses for meals during the time you attend the qualified educational activities.

Whether a trip's purpose is mainly personal or educational depends upon the facts and circumstances. An important factor is the comparison of time spent on personal activities with time spent on educational activities. If you spend more time on personal activities, the trip is considered mainly educational only if you can show a substantial nonpersonal reason for traveling to a particular location.

Example 1. John works in Newark, New Jersey. He traveled to Chicago to take a deductible 1-week course at the request of his employer. His main reason for going to Chicago was to take the course.

While there, he took a sightseeing trip, entertained some friends, and took a side trip to Pleasantville for a day.

Since the trip was mainly for business, John can deduct his round-trip airfare to Chicago. He cannot deduct his transportation expenses of going to Pleasantville. He can deduct only the meals (subject to the 50% limit) and lodging connected with his educational activities.

Example 2. Sue works in Boston. She went to a university in Michigan to take a course for work. The course is qualifying work-related education.

She took one course, which is one-fourth of a full course load of study. She spent the rest of the time on personal activities. Her reasons for taking the course in Michigan were all personal.

Sue's trip is mainly personal because three-fourths of her time is considered personal time. She cannot deduct the cost of her round-trip train ticket to Michigan. She can deduct one-fourth of the meals (subject to the 50% limit) and lodging costs for the time she attended the university.

Example 3. Dave works in Nashville and recently traveled to California to take a 2-week seminar. The seminar is qualifying work-related education.

While there, he spent an extra 8 weeks on personal activities. The facts, including the extra 8-week stay, show that his main purpose was to take a vacation.

Dave cannot deduct his round-trip airfare or his meals and lodging for the 8 weeks. He can deduct only his expenses for meals (subject to the 50% limit) and lodging for the 2 weeks he attended the seminar.

Cruises and conventions. Certain cruises and conventions offer seminars or courses as part of their itinerary. Even if the seminars or courses are work related, your deduction for travel may be limited. This applies to:

- 1. Travel by ocean liner, cruise ship, or other form of luxury water transportation, and
- 2. Conventions outside the North American area

For a discussion of the limits on travel expense deductions that apply to cruises and conventions, see *Luxury Water Travel* and *Conventions* in Publication 463.

50% limit on meals. You can deduct only 50% of the cost of your meals while traveling away from home to obtain qualifying work-related education. You cannot have been reimbursed for the meals.

Employees must use Form 2106 or Form 2106-EZ to apply the 50% limit.

Travel as Education

You cannot deduct the cost of travel as a form of education, even if it is directly related to your duties in your work or business.

Example. You are a French language teacher. While on sabbatical leave granted for travel, you traveled through France to improve your knowledge of the French language. You chose your itinerary and most of your activities to improve your French language skills. You cannot deduct your travel expenses as education expenses. This is true even if you spent most of your time learning French by visiting French schools and families, attending movies or plays, and engaging in similar activities.

No Double Benefit Allowed

You cannot do any of the following.

 Deduct work-related education expenses as business expenses if you deduct these

- expenses under any other provision of the law, for example, as a tuition and fees deduction. See chapter 21.
- Deduct work-related education expenses paid with tax-free scholarship, grant, or employer-provided educational assistance. See Adjustments to Qualifying Work-Related Education Expenses, next.

Adjustments to Qualifying Work-Related Education Expenses

If you pay qualifying work-related education expenses with certain tax-free funds, you cannot claim a deduction for those amounts. You must reduce the qualifying expenses by the amount of any tax-free educational assistance you received.

Tax-free educational assistance includes:

- The tax-free part of scholarships and fellowships (see chapter 1 of Publication 970),
- Pell grants (see chapter 1 of Publication 970)
- Employer-provided educational assistance (see chapter 11 of Publication 970),
- Veterans' educational assistance (see chapter 1 of Publication 970), and
- Any other nontaxable (tax-free) payments (other than gifts or inheritances) received for education expenses.

Do not reduce the qualifying work-related education expenses by amounts paid with funds the student receives as:

- · Payment for services, such as wages,
- A loan,
- A gift,
- An inheritance, or
- A withdrawal from the student's personal savings.

Also, do not reduce the qualifying work-related education expenses by any scholarship or fellowship reported as income on the student's return or any scholarship which, by its terms, cannot be applied to qualifying work-related education expenses.

Reimbursements

How you treat reimbursements depends on the arrangement you have with your employer.

There are two basic types of reimbursement arrangements—accountable plans and nonaccountable plans. You can tell the type of plan you are reimbursed under by the way the reimbursement is reported on your Form W-2.

For information about how to treat reimbursements under both accountable and nonaccountable plans, see *Reimbursements* in chapter 28.

Deducting Business Expenses

Self-employed persons and employees report business expenses differently.

The following information explains what forms you must use to deduct the cost of your qualifying education as a business expense.

Self-Employed Persons

If you are self-employed, you must report the cost of your qualifying work-related education on the appropriate form used to report your business income and expenses (generally Schedule C, C-EZ, or F). If your educational expenses include expenses for a car or truck, travel, or meals, report those expenses the same way you report other business expenses for those items. See the instructions for the form you file for information on how to complete it.

Employees

If you are an employee, you can deduct the cost of qualifying work-related education only if you:

- 1. Did not receive any reimbursement from your employer,
- Were reimbursed under a nonaccountable plan (amount is included in box 1 of Form W-2), or
- Received reimbursement under an accountable plan, but the amount received was less than your expenses.

If either (1) or (2) applies, you can deduct the total qualifying cost. If (3) applies, you can deduct only the qualifying costs that were more than your reimbursement.

In order to deduct the cost of your qualifying work-related education as a business expense, include the amount with your deduction for any

other employee business expenses on Schedule A (Form 1040), line 20. (Special rules for expenses of certain performing artists and fee-basis officials and for impairment-related work expenses are explained later.) This deduction is subject to the 2%-of-adjusted-gross-income limit that applies to most miscellaneous itemized deductions. See chapter 30.

Form 2106 or 2106-EZ. To figure your deduction for employee business expenses, including qualifying work-related education, you generally must complete Form 2106 or Form 2106-EZ.

Form not required. Do not complete either Form 2106 or Form 2106-EZ if:

- All reimbursements, if any, were included in box 1 of your Form W-2, and
- You are not claiming travel, transportation, meal, or entertainment expenses.

If you meet both of these requirements, enter the expenses directly on Schedule A (Form 1040), line 20. (Special rules for expenses of certain performing artists and fee-basis officials and for impairment-related work expenses are explained later.)

Using Form 2106-EZ. This form is shorter and easier to use than Form 2106. Generally you can use this form if:

- All reimbursements, if any, were included in box 1 of your Form W-2, and
- You are using the standard mileage rate if you are claiming vehicle expenses.

If you do not meet both of these requirements, use Form 2106.

Performing Artists and Fee-Basis Officials

If you are a qualified performing artist, or a state (or local) government official who is paid in whole or in part on a fee basis, you can deduct the cost of your qualifying work-related education as an adjustment to gross income rather than as an itemized deduction.

Include the cost of your qualifying work-related education with any other employee business expenses on Form 1040, line 24. You do not have to itemize your deductions on Schedule A (Form 1040), and, therefore, the deduction is not subject to the 2%-of-adjusted-gross-income limit. You must complete Form 2106 or 2106-EZ to figure your deduction, even if you meet the requirements described earlier under Form not required.

For more information on qualified performing artists, see Publication 463.

Impairment-Related Work Expenses

If you are disabled and have impairment-related work expenses that are necessary for you to be able to get qualifying work-related education, you can deduct these expenses on Schedule A (Form 1040), line 27. They are not subject to the 2%-of-adjusted-gross-income limit. To deduct these expenses, you must complete Form 2106 or 2106-EZ, even if you meet the requirements, described earlier, under *Form not required*.

For more information on impairment-related work expenses, see Publication 463.

Recordkeeping



You must keep records as proof of any deduction claimed on your tax return. Generally, you should keep your rec-

ords for 3 years from the date of filing the tax return and claiming the deduction.

For specific information about keeping records of business expenses, see *Recordkeeping* in chapter 28.

30.

Miscellaneous **Deductions**

Reminder

Limit on itemized deductions. For 2004, if your adjusted gross income is more than \$142,700 (\$71,350 if you are married filing separately), you may have to reduce the amount of certain itemized deductions, including most miscellaneous deductions. See chapter 31 for more information.

Introduction

This chapter explains which expenses you can claim as miscellaneous itemized deductions on Schedule A (Form 1040). You must reduce the total of most miscellaneous itemized deductions by 2% of your adjusted gross income. This chapter covers the following topics.

- Deductions subject to the 2% limit.
- Deductions not subject to the 2% limit.
- Expenses you cannot deduct.



You must keep records to verify your deductions. You should keep receipts, canceled checks, financial account

statements, and other documentary evidence. For more information on recordkeeping, get Publication 552, Recordkeeping for Individuals.

Useful Items

You may want to see:

Publication

☐ **529** Miscellaneous Deductions

□ 535 Business Expenses

□ 587 Business Use of Your Home (Including Use by Daycare Providers)

□ 946 How To Depreciate Property

Form (and Instructions)

□ 2106 Employee Business Expenses

□ 2106-EZ Unreimbursed Employee Business Expenses

Deductions Subject to the 2% Limit

You can deduct certain expenses as miscellaneous itemized deductions on Schedule A (Form

1040). You can claim the amount of expenses that is more than 2% of your adjusted gross income. You figure your deduction on Schedule A by subtracting 2% of your adjusted gross income from the total amount of these expenses. Your adjusted gross income is the amount on line 37, Form 1040.

Generally, you apply the 2% limit after you apply any other deduction limit. For example, you apply the 50% (or 70%) limit on business-related meals and entertainment (discussed in chapter 28) before you apply the 2% limit.

Deductions subject to the 2% limit are discussed in the three categories in which you report them on Schedule A.

- Unreimbursed employee expenses (line 20).
- 2. Tax preparation fees (line 21).
- 3. Other expenses (line 22).

Impairment-related work expenses. If you have a physical or mental disability, certain expenses you incur that allow you to work may not be subject to the 2% limit. See Impairment-Related Work Expenses under Deductions Not Subject to the 2% Limit, later.

Performing artists. If you are a qualified performing artist, you may be able to deduct your employee business expenses as an adjustment to income rather than as a miscellaneous itemized deduction. See *Special Rules* in chapter 28 if you need more information about this exception.

State and local government officials paid on a fee basis. If you performed services as an employee of a state or local government and you were paid in whole or in part on a fee basis, you can claim your trade or business expenses in performing those services as an adjustment to income, rather than as a miscellaneous deduction. See Officials Paid on a Fee Basis under Deductions Not Subject to the 2% Limit, later.

Armed Forces reservists. If you are a member of a reserve component of the Armed Forces of the United States, and you travel more than 100 miles away from home in connection with your performance of services as a member of the reserves, you may be able to deduct some of your reserve-related travel costs as an adjustment to gross income rather than as an itemized deduction. For more information, see Armed Forces Reservists Traveling More Than 100 Miles From Home, under Deductions Not Subject to the 2% Limit, later.

Educators. If you were an eligible educator in 2004, you can deduct up to \$250 of qualified expenses you paid in 2004 as an adjustment to income rather than as an itemized deduction. See *Educator Expenses* in chapter 21.

Unreimbursed Employee Expenses (Line 20)

You can deduct only unreimbursed employee expenses that are:

1. Paid or incurred during your tax year,

- 2. For carrying on your trade or business of being an employee, and
- 3. Ordinary and necessary.

An expense is ordinary if it is common and accepted in your type of trade or business. An expense is necessary if it is appropriate and helpful to your trade or business.

Examples of unreimbursed employee expenses are listed next. The list is followed by discussions of additional unreimbursed employee expenses.

- Business bad debt of an employee.
- Education that is work related. (See chapter 29.)
- Legal fees related to your job.
- · Licenses and regulatory fees.
- Malpractice insurance premiums.
- Medical examinations required by an employer.
- Occupational taxes.
- Passport for a business trip.
- Subscriptions to professional journals and trade magazines related to your work.
- Travel, transportation, entertainment, and gift related to your work. (See chapter 28.)

Business Liability Insurance

You can deduct insurance premiums you paid for protection against personal liability for wrongful acts on the job.

Damages for Breach of Employment Contract

If you break an employment contract, you can deduct damages you pay your former employer that are attributable to the pay you received from that employer.

Depreciation on Computers or Cellular Telephones

You can claim a depreciation deduction for a computer or cellular telephone that you use in your work as an employee if its use is:

- 1. For the convenience of your employer, and
- 2. Required as a condition of your employment.

For more information about the rules and exceptions to the rules affecting the allowable deductions for a home computer or cellular telephone, see Publication 529.

Dues to Chambers of Commerce and Professional Societies

You may be able to deduct dues paid to professional organizations (such as bar associations and medical associations) and to chambers of commerce and similar organizations, if membership helps you carry out the duties of your job. Similar organizations include:

- · Boards of trade,
- · Business leagues,
- · Civic or public service organizations,
- · Real estate boards, and
- Trade associations.

You cannot deduct dues paid to an organization if one of its main purposes is to:

- Conduct entertainment activities for members or their guests, or
- 2. Provide members or their guests with access to entertainment facilities.

Dues paid to airline, hotel, and luncheon clubs are not deductible. See *Club Dues* under *Non-deductible Expenses*, later.

Lobbying and political activities. You may not be able to deduct that part of your dues that is for certain lobbying and political activities. See *Dues used for lobbying* under *Lobbying Expenses*, later.

Educator Expenses Over Limit

If you were an educator in 2004 and you had qualified expenses that were more than you can deduct on Form 1040, line 23, you can deduct the rest as an itemized deduction subject to the 2% limit. See *Educator Expenses* in chapter 21.

Home Office

If you use a part of your home regularly and exclusively for business purposes, you may be able to deduct a part of the operating expenses and depreciation of your home.

You can claim this deduction for the business use of a part of your home only if you use that part of your home regularly and exclusively:

- As your principal place of business for any trade or business,
- As a place to meet or deal with your patients, clients, or customers in the normal course of your trade or business, or
- In the case of a separate structure not attached to your home, in connection with your trade or business.

The regular and exclusive business use must be for the convenience of your employer and not just appropriate and helpful in your job. Get Publication 587 for more detailed information and a worksheet

Job Search Expenses

You can deduct certain expenses you have in looking for a new job in your present occupation, even if you do not get a new job.

You cannot deduct these expenses if:

- 1. You are looking for a job in a new occupation,
- There was a substantial break between the ending of your last job and your looking for a new one, or

3. You are looking for a job for the first time.

Employment and outplacement agency fees.
You can deduct employment and outplacement

You can deduct employment and outplacement agency fees you pay in looking for a new job in your present occupation.

Employer pays you back. If, in a later year, your employer pays you back for employment agency fees, you must include the amount you receive in your gross income up to the amount of your tax benefit in the earlier year. (See Recoveries in chapter 13.)

Employer pays the employment agency. If your employer pays the fees directly to the employment agency and you are not responsible for them, you do not include them in your gross income.

Résumé. You can deduct amounts you spend for typing, printing, and mailing copies of a résumé to prospective employers if you are looking for a new job in your present occupation.

Travel and transportation expenses. If you travel to an area and, while there, you look for a new job in your present occupation, you may be able to deduct travel expenses to and from the area. You can deduct the travel expenses if the trip is primarily to look for a new job. The amount of time you spend on personal activity compared to the amount of time you spend in looking for work is important in determining whether the trip is primarily personal or is primarily to look for a new job.

Even if you cannot deduct the travel expenses to and from an area, you can deduct the expenses of looking for a new job in your present occupation while in the area.

You may choose to use the standard mileage rate to figure your car expenses. The standard mileage rate for 2004 is 37½ cents per mile. See chapter 28 for more information.

Licenses and Regulatory Fees

You can deduct the amount you pay each year to state or local governments for licenses and regulatory fees for your trade, business, or profession.

Occupational Taxes

You can deduct an occupational tax charged at a flat rate by a locality for the privilege of working or conducting a business in the locality. If you are an employee, you can claim occupational taxes only as a miscellaneous deduction subject to the 2% limit; you cannot claim them as a deduction for taxes elsewhere on your return.

Repayment of Income Aid Payment

An "income aid payment" is one that is received under an employer's plan to aid employees who lose their jobs because of lack of work. If you repay a lump-sum income aid payment that you received and included in income in an earlier year, you can deduct the repayment.

Research Expenses of a College Professor

If you are a college professor, you can deduct research expenses, including travel expenses, for teaching, lecturing, or writing and publishing on subjects that relate directly to the field of your teaching duties. You must have undertaken the research as a means of carrying out the duties expected of a professor and without expectation of profit apart from salary. However, you cannot deduct the cost of travel as a form of education.

Tools Used in Your Work

Generally, you can deduct amounts you spend for tools used in your work if the tools wear out and are thrown away within 1 year from the date of purchase. You can depreciate the cost of tools that have a useful life substantially beyond the tax year. For more information about depreciation, see Publication 946.

Union Dues and Expenses

You can deduct dues and initiation fees you pay for union membership.

You can also deduct assessments for benefit payments to unemployed union members. However, you cannot deduct the part of the assessments or contributions that provides funds for the payment of sick, accident, or death benefits. Also, you cannot deduct contributions to a pension fund, even if the union requires you to make the contributions.

You may not be able to deduct amounts you pay to the union that are related to certain lobbying and political activities. See *Lobbying Expenses* under *Nondeductible Expenses*, later.

Work Clothes and Uniforms

You can deduct the cost and upkeep of work clothes if the following two requirements are met.

- You must wear them as a condition of your employment.
- The clothes are not suitable for everyday wear.



It is not enough that you wear distinctive clothing. The clothing must be specifically required by your employer. Nor

is it enough that you do not, in fact, wear your work clothes away from work. The clothing must not be suitable for taking the place of your regular clothing.

Examples of workers who may be able to deduct the cost and upkeep of work clothes are: delivery workers, firefighters, health care workers, law enforcement officers, letter carriers, professional athletes, and transportation workers (air, rail, bus, etc.).

Musicians and entertainers can deduct the cost of theatrical clothing and accessories if they are not suitable for everyday wear.

However, work clothing consisting of white cap, white shirt or white jacket, white bib overalls, and standard work shoes, which a painter is required by his union to wear on the job, is not distinctive in character or in the nature of a

uniform. Similarly, the costs of buying and maintaining blue work clothes worn by a welder at the request of a foreman are not deductible.

Protective clothing. You can deduct the cost of protective clothing required in your work, such as safety shoes or boots, safety glasses, hard hats, and work gloves.

Examples of workers who may be required to wear safety items are: carpenters, cement workers, chemical workers, electricians, fishing boat crew members, machinists, oil field workers, pipe fitters, steamfitters, and truck drivers.

Military uniforms. You generally cannot deduct the cost of your uniforms if you are on full-time active duty in the armed forces. However, if you are an armed forces reservist, you can deduct the unreimbursed cost of your uniform if military regulations restrict you from wearing it except while on duty as a reservist. In figuring the deduction, you must reduce the cost by any nontaxable allowance you receive for these expenses.

If local military rules do not allow you to wear fatigue uniforms when you are off duty, you can deduct the amount by which the cost of buying and keeping up these uniforms is more than the uniform allowance you receive.

You can deduct the cost of your uniforms if you are a civilian faculty or staff member of a military school.

Tax Preparation Fees (Line 21)

You can usually deduct tax preparation fees in the year you pay them. Thus, on your 2004 return, you can deduct fees paid in 2004 for preparing your 2003 return. These fees include the cost of tax preparation software programs and tax publications. They also include any fee you paid for electronic filing of your return. However, if you paid your tax by credit card, you cannot deduct the convenience fee you were charged.

Deduct expenses of preparing tax schedules relating to profit or loss from business (Schedule C or C-EZ), rentals or royalties (Schedule E), or farm income and expenses (Schedule F) on the appropriate schedule. Deduct the expenses of preparing the remainder of the return on line 21, Schedule A (Form 1040).

Other Expenses (Line 22)

You can deduct certain other expenses as miscellaneous itemized deductions subject to the 2%-of-adjusted-gross-income limit. These are expenses you pay:

- 1. To produce or collect income that must be included in your gross income,
- 2. To manage, conserve, or maintain property held for producing such income, or
- 3. To determine, contest, pay, or claim a refund of any tax.

You can deduct expenses you pay for the purposes in (1) and (2) above only if they are reasonably and closely related to these purposes. Some of these other expenses are explained in the following discussions.

If the expenses you pay produce income that is only partially taxable, see *Tax-Exempt Income Expenses*, later, under *Nondeductible Expenses*.

Appraisal Fees

You can deduct appraisal fees if you pay them to figure a casualty loss or the fair market value of donated property.

Certain Casualty and Theft Losses

You can deduct a casualty or theft loss as a miscellaneous itemized deduction subject to the 2% limit if you used the damaged or stolen property in performing services as an employee. First report the loss in Section B of Form 4684, Casualties and Thefts. You may also have to include the loss on Form 4797, Sales of Business Property, if you are otherwise required to file that form. To figure your deduction, add all casualty or theft losses from this type of property included on line 32 of Form 4684, line 38b of Form 4684, or line 18a of Form 4797. For other casualty and theft losses, see chapter 27.

Clerical Help and Office Rent

You can deduct office expenses, such as rent and clerical help, that you have in connection with your investments and collecting the taxable income on them.

Depreciation on Home Computer

You can deduct depreciation on your home computer if you use it to produce income (for example, to manage your investments that produce taxable income). You generally must depreciate the computer using the straight line method over the Alternative Depreciation System (ADS) recovery period. But if you work as an employee and also use the computer in that work, see Publication 946.

Excess Deductions of an Estate

If an estate's total deductions in its last tax year are more than its gross income for that year, the beneficiaries succeeding to the estate's property can deduct the excess. Do not include deductions for the estate's personal exemption and charitable contributions when figuring the estate's total deductions. The beneficiaries can claim the deduction only for the tax year in which, or with which, the estate terminates, whether the year of termination is a normal year or a short tax year. For more information, see *Termination of Estate* in Publication 559, Survivors, Executors, and Administrators.

Fees to Collect Interest and Dividends

You can deduct fees you pay to a broker, bank, trustee, or similar agent to collect your taxable

bond interest or dividends on shares of stock. But you cannot deduct a fee you pay to a broker to buy investment property, such as stocks or bonds. You must add the fee to the cost of the property.

You cannot deduct the fee you pay to a broker to sell securities. You can use the fee only to figure gain or loss from the sale. See the instructions for columns (d) and (e) of Schedule D (Form 1040) for information on how to report the fee.

Hobby Expenses

You can generally deduct hobby expenses, but only up to the amount of hobby income. A hobby is not a business because it is not carried on to make a profit. See *Activity not for profit* in chapter 13 under *Other Income*.

Indirect Deductions of Pass-Through Entities

Pass-through entities include partnerships, S corporations, and mutual funds that are not publicly offered. Deductions of pass-through entities are passed through to the partners or shareholders. The partners or shareholders can deduct their share of passed-through deductions for investment expenses as miscellaneous itemized deductions subject to the 2% limit.

Example. You are a member of an investment club that is formed solely to invest in securities. The club is treated as a partnership. The partnership's income is solely from taxable dividends, interest, and gains from sales of securities. In this case, you can deduct your share of the partnership's operating expenses as miscellaneous itemized deductions subject to the 2% limit. However, if the investment club partnership has investments that also produce nontaxable income, you cannot deduct your share of the partnership's expenses that produce the nontaxable income.

Publicly offered mutual funds. Publicly offered mutual funds do not pass deductions for investment expenses through to shareholders. A mutual fund is "publicly offered" if it is:

- Continuously offered pursuant to a public offering,
- Regularly traded on an established securities market, or
- 3. Held by or for at least 500 persons at all times during the tax year.

A publicly offered mutual fund will send you a Form 1099-DIV, Dividends and Distributions, or a substitute form, showing the net amount of dividend income (gross dividends minus investment expenses). This net figure is the amount you report on your return as income. You cannot deduct investment expenses.

Information returns. You should receive information returns from pass-through entities.

Partnerships and S corporations. These entities issue Schedule K-1, which lists the items and amounts you must report and identifies the tax return schedules and lines to use.

Nonpublicly offered mutual funds. These funds will send you a Form 1099-DIV, or a substitute form, showing your share of gross income and investment expenses. You can claim the expenses only as a miscellaneous itemized deduction subject to the 2% limit.

Investment Fees and Expenses

You can deduct investment fees, custodial fees. trust administration fees, and other expenses you paid for managing your investments that produce taxable income.

Legal Expenses

You can usually deduct legal expenses that you incur in attempting to produce or collect taxable income or that you pay in connection with the determination, collection, or refund of any tax.

You can also deduct legal expenses that are:

- 1. Related to either doing or keeping your job, such as those you paid to defend yourself against criminal charges arising out of your trade or business,
- 2. For tax advice related to a divorce, if the bill specifies how much is for tax advice and it is determined in a reasonable way,
- 3. To collect taxable alimony.

You can deduct expenses of resolving tax issues relating to profit or loss from business (Schedule C or C-EZ), rentals or royalties (Schedule E), or farm income and expenses (Schedule F) on the appropriate schedule. You deduct expenses of resolving nonbusiness tax issues on Schedule A (Form 1040). See Tax Preparation Fees, earlier.

Loss on Deposits

For information on whether, and if so, how, you may deduct a loss on your deposit in a qualified financial institution, see Deposit in Insolvent or Bankrupt Financial Institution in chapter 15.

Repayments of Income

If you had to repay an amount that you included in income in an earlier year, you may be able to deduct the amount you repaid. If the amount you had to repay was ordinary income of \$3,000 or less, the deduction is subject to the 2% limit. If it was more than \$3,000, see Repayments Under Claim of Right under Deductions Not Subject to the 2% Limit, later.

Repayments of Social Security Benefits

For information on how to deduct your repayments of certain social security benefits, see Repayments More Than Gross Benefits in chapter 12.

Safe Deposit Box Rent

You can deduct safe deposit box rent if you use the box to store taxable income-producing stocks, bonds, or investment-related papers and documents. You cannot deduct the rent if you use the box only for jewelry, other personal items, or tax-exempt securities.

Service Charges on **Dividend Reinvestment Plans**

You can deduct service charges you pay as a subscriber in a dividend reinvestment plan. These service charges include payments for:

- 1. Holding shares acquired through a plan,
- 2. Collecting and reinvesting cash dividends,
- 3. Keeping individual records and providing detailed statements of accounts.

Trustee's Administrative Fees for IRA

Trustee's administrative fees that are billed separately and paid by you in connection with your individual retirement arrangement (IRA) are deductible (if they are ordinary and necessary) as a miscellaneous itemized deduction subject to the 2% limit. For more information about IRAs, see chapter 18.

Deductions Not Subject to the 2% Limit

You can deduct the items listed below as miscellaneous itemized deductions. They are not subject to the 2% limit. Report these items on line 27, Schedule A (Form 1040).

List of Deductions

Each of the following items is discussed in detail after the list.

- Amortizable premium on taxable bonds.
- · Casualty and theft losses from income-producing property.
- · Federal estate tax on income in respect of a decedent.
- · Gambling losses up to the amount of gambling winnings.
- · Impairment-related work expenses of persons with disabilities.
- Repayments of more than \$3,000 under a claim of right.
- Unrecovered investment in an annuity.

Amortizable Premium on Taxable Bonds

In general, if the amount you pay for a bond is greater than its stated principal amount, the excess is bond premium. You can elect to amortize the premium on taxable bonds. The amortization of the premium is generally an offset to interest income on the bond rather than a separate deduction item.

Part of the premium on some bonds may be a miscellaneous deduction not subject to the 2% limit. For more information, see Amortizable Premium on Taxable Bonds in Publication 529, and Bond Premium Amortization in chapter 3 of Publication 550, Investment Income and Expenses.

Certain Casualty and Theft Losses

You can deduct a casualty or theft loss as a miscellaneous itemized deduction not subject to the 2% limit if the damaged or stolen property was income-producing property (property held for investment, such as stocks, notes, bonds, gold, silver, vacant lots, and works of art). First, report the loss in Section B of Form 4684. You may also have to include the loss on Form 4797 if you are otherwise required to file that form. To figure your deduction, add all casualty or theft losses from this type of property included on line 32 of Form 4684, line 38b of Form 4684, or line 18a of Form 4797. For more information on casualty and theft losses, see chapter 27.

Federal Estate Tax on Income in Respect of a Decedent

You can deduct the federal estate tax attributable to income in respect of a decedent that you as a beneficiary include in your gross income. Income in respect of the decedent is gross income that the decedent would have received had death not occurred and that was not properly includible in the decedent's final income tax return. See Publication 559 for more information.

Gambling Losses Up to the Amount of Gambling Winnings

You must report the full amount of your gambling winnings for the year on Form 1040, line 21. You deduct your gambling losses for the year on line 27, Schedule A (Form 1040). You cannot deduct gambling losses that are more than your winnings.



You cannot reduce your gambling winnings by your gambling losses and report the difference. You must report the

full amount of your winnings as income and claim your losses (up to the amount of winnings) as an itemized deduction. Therefore, your records should show your winnings separately from your losses.



Diary of winnings and losses. You must keep an accurate diary or similar record of your losses and winnings.

Your diary should contain at least the following information.

- The date and type of your specific wager or wagering activity.
- 2. The name and address or location of the gambling establishment.
- 3. The names of other persons present with you at the gambling establishment.
- 4. The amount(s) you won or lost.

See Publication 529 for more information.

Impairment-Related Work Expenses

If you have a physical or mental disability that limits your being employed, or substantially limits one or more of your major life activities, such as performing manual tasks, walking, speaking, breathing, learning, and working, you can deduct your impairment-related work expenses.

Impairment-related work expenses are ordinary and necessary business expenses for attendant care services at your place of work and for other expenses in connection with your place of work that are necessary for you to be able to work

Where to report. If you are an employee, you enter impairment-related work expenses on Form 2106 or Form 2106-EZ. Enter on line 27, Schedule A (Form 1040), that part of the amount on line 10 of Form 2106, or line 6 of Form 2106-EZ, that is related to your impairment. Enter the amount that is unrelated to your impairment on line 20, Schedule A (Form 1040).

Repayments Under Claim of Right

If you had to repay more than \$3,000 that you included in your income in an earlier year because at the time you thought you had an unrestricted right to it, you may be able to deduct the amount you repaid or take a credit against your tax. See *Repayments* in chapter 13 for more information.

Unrecovered Investment in Annuity

A retiree who contributed to the cost of an annuity can exclude from income a part of each payment received as a tax-free return of the retiree's investment. If the retiree dies before the entire investment is recovered tax free, any unrecovered investment can be deducted on the retiree's final income tax return. See chapter 11 for more information about the tax treatment of pensions and annuities.

Officials Paid on a Fee Basis

If you are a fee-basis official, you can claim your expenses in performing services in that job as an adjustment to income rather than as a miscellaneous itemized deduction. To qualify as a fee-basis official, you must be employed by a state or local government and be paid in whole or in part on a fee basis.

Where to report. If you qualify as a fee-basis official, you should first complete Form 2106 or Form 2106-EZ. Then include your expenses in performing services in that job (line 10 of Form 2106 or line 6 of Form 2106-EZ) on line 24 of Form 1040.

Armed Forces Reservists Traveling More Than 100 Miles From Home

If you are a member of a reserve component of the Armed Forces of the United States and you travel more than 100 miles away from home in connection with your performance of services as a member of the reserves, you can deduct your travel expenses as an adjustment to gross income rather than as a miscellaneous itemized deduction. The amount of expenses you can deduct as an adjustment to gross income is limited to the regular federal *per diem* rate (for lodging, meals, and incidental expenses) and the standard mileage rate (for car expenses) plus any parking fees, ferry fees, and tolls. For more information, see Publication 463.

Member of a reserve component. You are a member of a reserve component of the Armed Forces of the United States if you are in the Army, Naval, Marine Corps, Air Force, or Coast Guard Reserve, the Army National Guard of the United States, the Air National Guard of the United States, or the Reserve Corps of the Public Health Service.

Where to report. If you have reserve-related travel that takes you more than 100 miles from home, you should first complete Form 2106 or Form 2106-EZ. Then include your expenses for reserve travel over 100 miles from home, up to the federal rate, from line 10 of Form 2106 or line 6 of Form 2106-EZ in the total on line 24 of Form 1040. Subtract this amount from the total on line 10 of Form 2106 or line 6 of Form 2106-EZ and deduct the balance as an itemized deduction on line 20 of Schedule A (Form 1040).

You cannot deduct expenses of travel that does not take you more than 100 miles from home as an adjustment to gross income. Instead, you must complete Form 2106 or 2106-EZ and deduct those expenses as an itemized deduction on line 20 of Schedule A (Form 1040).

Nondeductible Expenses

Examples of nondeductible expenses are listed next. The list is followed by discussions of additional nondeductible expenses.

List of Nondeductible Expenses

- Broker's commissions that you paid in connection with your IRA or other investment property.
- Burial or funeral expenses, including the cost of a cemetery lot.
- · Capital expenses.
- Fees and licenses, such as car licenses, marriage licenses, and dog tags.
- Hobby losses But see Hobby Expenses, earlier.
- · Home repairs, insurance, and rent.
- Illegal bribes and kickbacks—See Bribes and kickbacks in chapter 13 of Publication 535
- Losses from the sale of your home, furniture, personal car, etc.
- · Personal disability insurance premiums.
- · Personal, living, or family expenses.
- The value of wages never received or lost vacation time.

Adoption Expenses

You cannot deduct the expenses of adopting a child, but you may be able to take a credit for those expenses. See chapter 39.

Campaign Expenses

You cannot deduct campaign expenses of a candidate for any office, even if the candidate is running for reelection to the office. These include qualification and registration fees for primary elections.

Legal fees. You cannot deduct legal fees paid to defend charges that arise from participation in a political campaign.

Check-Writing Fees on Personal Account

If you have a personal checking account, you cannot deduct fees charged by the bank for the privilege of writing checks, even if the account pays interest.

Club Dues

Generally, you cannot deduct the cost of membership in any club organized for business, pleasure, recreation, or other social purpose. This includes business, social, athletic, luncheon, sporting, airline, hotel, golf, and country clubs. For exceptions, see *Dues to Chambers of Commerce and Professional Societies* under *Unreimbursed Employee Expenses*, earlier.

Commuting Expenses

You cannot deduct commuting expenses (the cost of transportation between your home and

your main or regular place of work). If you haul tools, instruments, or other items, in your car to and from work, you can deduct only the additional cost of hauling the items such as the rent on a trailer to carry the items.

Fines or Penalties

You cannot deduct fines or penalties you pay to a governmental unit for violating a law. This includes an amount paid in settlement of your actual or potential liability for a fine or penalty (civil or criminal). Fines or penalties include parking tickets, tax penalties, and penalties deducted from teachers' paychecks after an illegal strike.

Health Spa Expenses

You cannot deduct health spa expenses, even if there is a job requirement to stay in excellent physical condition, such as might be required of a law enforcement officer.

Home Security System

You cannot deduct the cost of a home security system as a miscellaneous deduction. However, you may be able to claim a deduction for a home security system as a business expense if you have a home office. See *Home Office* under *Unreimbursed Employee Expenses*, earlier, and *Security System* under *Deducting Expenses* in Publication 587.

Homeowners' Insurance Premiums

You cannot deduct premiums that you pay or that are placed in escrow for insurance on your home, such as fire and liability or mortgage insurance.

Investment-Related Seminars

You cannot deduct any expenses for attending a convention, seminar, or similar meeting for investment purposes.

Life Insurance Premiums

You cannot deduct premiums you pay on your life insurance. You may be able to deduct, as alimony, premiums you pay on life insurance policies assigned to your former spouse. See chapter 20 for information on alimony.

Lobbying Expenses

You generally cannot deduct amounts paid or incurred for lobbying expenses. These include expenses to:

- 1. Influence legislation,
- Participate or intervene in any political campaign for, or against, any candidate for public office,

- Attempt to influence the general public, or segments of the public, about elections, legislative matters, or referendums, or
- Communicate directly with covered executive branch officials in any attempt to influence the official actions or positions of those officials.

Lobbying expenses also include any amounts paid or incurred for research, preparation, planning, or coordination of any of these activities.

Dues used for lobbying. If a tax-exempt organization notifies you that part of the dues or other amounts you pay to the organization are used to pay nondeductible lobbying expenses, you cannot deduct that part. See *Lobbying Expenses* in Publication 529 for information on exceptions.

Lost or Mislaid Cash or Property

You cannot deduct a loss based on the mere disappearance of money or property. However, an accidental loss or disappearance of property can qualify as a casualty if it results from an identifiable event that is sudden, unexpected, or unusual. See chapter 27.

Example. A car door is accidentally slammed on your hand, breaking the setting of your diamond ring. The diamond falls from the ring and is never found. The loss of the diamond is a casualty.

Lunches with Coworkers

You cannot deduct the expenses of lunches with co-workers, except while traveling away from home on business. See chapter 28 for information on deductible expenses while traveling away from home.

Meals While Working Late

You cannot deduct the cost of meals while working late. However, you may be able to claim a deduction if the cost of meals is a deductible entertainment expense, or if you are traveling away from home. See chapter 28 for information on deductible entertainment expenses and expenses while traveling away from home.

Personal Legal Expenses

You cannot deduct personal legal expenses such as those for the following.

- 1. Custody of children.
- 2. Breach of promise (to marry) suit.
- Civil or criminal charges resulting from a personal relationship.
- 4. Damages for personal injury.
- 5. Preparation of a title (or defense or perfection of a title).
- 6. Preparation of a will.
- Property claims or property settlement in a divorce.

You cannot deduct these expenses even if a result of the legal proceeding is the loss of income-producing property.

Political Contributions

You cannot deduct contributions made to a political candidate, a campaign committee, or a newsletter fund. Advertisements in convention bulletins and admissions to dinners or programs that benefit a political party or political candidate are not deductible.

Professional Accreditation Fees

You cannot deduct professional accreditation fees such as the following.

- 1. Accounting certificate fees paid for the initial right to practice accounting.
- 2. Bar exam fees and incidental expenses in securing admission to the bar.
- Medical and dental license fees paid to get initial licensing.

Professional Reputation

You cannot deduct expenses of radio and TV appearances to increase your personal prestige or establish your professional reputation.

Relief Fund Contributions

You cannot deduct contributions paid to a private plan that pays benefits to any covered employee who cannot work because of any injury or illness not related to the job.

Residential Telephone Service

You cannot deduct any charge (including taxes) for basic local telephone service for the first telephone line to your residence, even if it is used in a trade or business.

Stockholders' Meetings

You cannot deduct transportation and other expenses you pay to attend stockholders' meetings of companies in which you own stock but have no other interest. You cannot deduct these expenses even if you are attending the meeting to get information that would be useful in making further investments.

Tax-Exempt Income Expenses

You cannot deduct expenses to produce tax-exempt income. You cannot deduct interest on a debt incurred or continued to buy or carry tax-exempt securities.

If you have expenses to produce both taxable and tax-exempt income, but you cannot identify the expenses that produce each type of income, you must divide the expenses based on the amount of each type of income to determine the amount that you can deduct.

Example. During the year, you received taxable interest of \$4,800 and tax-exempt interest of \$1,200. In earning this income, you had total expenses of \$500 during the year. You cannot identify the amount of each expense item that is for each income item. Therefore, 80% (\$4,800/\$6,000) of the expense is for the taxable interest and 20% (\$1,200/\$6,000) is for the tax-exempt interest. You can deduct, subject to the 2% limit, expenses of \$400 (80% of \$500).

Travel Expenses for Another Individual

You generally cannot deduct travel expenses you pay or incur for a spouse, dependent, or

other individual who accompanies you (or your employee) on business travel. See chapter 28 for more information on deductible travel expenses.

Voluntary Unemployment Benefit Fund Contributions

You cannot deduct voluntary unemployment benefit fund contributions you make to a union fund or a private fund. However, you can deduct contributions as taxes if state law requires you to make them to a state unemployment fund that covers you for the loss of wages from unemployment caused by business conditions.

Wristwatches

You cannot deduct the cost of a wristwatch, even if there is a job requirement that you know the correct time to properly perform your duties.

31.

Limit on Itemized Deductions

Introduction

This chapter discusses the overall limit on itemized deductions on Schedule A (Form 1040). The topics include:

- Who is subject to the limit,
- Which itemized deductions are limited, and
- · How to figure the limit.

Useful Items

You may want to see:

Form (and Instructions)

□ Schedule A (Form 1040) Itemized Deductions

Are You Subject to the Limit?

You are subject to the limit on certain itemized deductions if your adjusted gross income (AGI) is more than \$142,700 (\$71,350 if you are married filing separately). Your AGI is the amount on Form 1040, line 37.

Which Itemized Deductions Are Limited?

The following Schedule A (Form 1040) deductions are subject to the overall limit on itemized deductions.

• Taxes-line 9.

- Interest-lines 10, 11, and 12.
- Gifts to charity—line 18.
- Job expenses and most other miscellaneous deductions—line 26.
- Other miscellaneous deductions—line 27, excluding gambling and casualty or theft losses.

Which Itemized Deductions Are Not Limited?

The following Schedule A (Form 1040) deductions are not subject to the overall limit on itemized deductions. However, they are still subject to other applicable limits.

- Medical and dental expenses—line 4.
- Investment interest expense—line 13.
- Casualty and theft losses from personal use property—line 19.
- Casualty and theft losses from income-producing property—line 27.
- Gambling losses—line 27.

How Do You Figure the Limit?

If your itemized deductions are subject to the limit, the total of all your itemized deductions is reduced by the smaller of:

- 3% of the amount by which your AGI exceeds \$142,700 (\$71,350 if married filing separately), or
- 80% of your itemized deductions that are affected by the limit. See Which Itemized Deductions Are Limited, earlier.

Before you figure the overall limit on itemized deductions, you first must complete Schedule A (Form 1040), lines 1 through 27, including any related forms (such as Form 2106, Form 4684, etc.).

The overall limit on itemized deductions is figured after you have applied any other limit on

the allowance of any itemized deduction. These other limits include charitable contribution limits (chapter 26), the limit on certain meals and entertainment (chapter 28), and the 2%-of-adjusted-gross-income limit on certain miscellaneous deductions (chapter 30).

Itemized Deductions Worksheet. After you have completed Schedule A (Form 1040) through line 27, you can use the Itemized Deductions Worksheet in the Form 1040 instructions for Schedule A to figure your limit. Enter the result on Schedule A (Form 1040), line 28. Keep the worksheet for your records.



You should compare the amount of your standard deduction to the amount of your itemized deductions after ap-

plying the limit. Use the greater amount when completing Form 1040, line 39. See chapter 22 for information on how to figure your standard deduction.

Example

For tax year 2004, Bill and Terry Willow are filing a joint return on Form 1040. Their adjusted gross income on line 37 is \$259,600. Their Schedule A itemized deductions are as follows:

Taxes—line 9	\$ 17,900
Interest—lines 10, 11, and 12	45,000
Investment interest expense —line 13	41,000
Gifts to charity—line 18	21,000
Job expenses—line 26	17,240
Total	\$142,140

The Willows' investment interest expense deduction (\$41,000 from Schedule A (Form 1040), line 13) is not subject to the overall limit on itemized deductions.

The Willows use the Itemized Deductions Worksheet in the Schedule A (Form 1040) instructions to figure their overall limit. Their completed worksheet is shown as Table 31-1.

Of their \$142,140 total itemized deductions, the Willows can deduct only \$138,633 (\$142,140 – \$3,507). They enter \$138,633 on Schedule A (Form 1040), line 28.



Keep for your records



	Enter the total of the amounts from Schedule A, lines 4, 9, 14, 18, 19, 26, and 27				
	Be sure your total gambling and casualty or theft losses are clearly identified on the dotted lines next to line 27.				
3.	Is the amount on line 2 less than the amount on line 1?				
	No. Stop Your deduction is not limited. Enter the amount from line 1 above on 3 28.	Schedule	e A, line		
	✓ Yes. Subtract line 2 from line 1			3.	101,140
4.	Multiply line 3 by 80% (.80)				<u> </u>
5.	Enter the amount from Form 1040, line 37	5.	259,600		
6.	Enter: \$142,700 (\$71,350 if married filing separately)				
7.	Is the amount on line 6 less than the amount on line 5?				
	No. Stop Your deduction is not limited. Enter the amount from line 1 above on Schedule A, line 28.				
	✓ Yes. Subtract line 6 from line 5	7.	116,900		
8.	Multiply line 7 by 3% (.03)	8.	3,507		
9.	Enter the smaller of line 4 or line 8			9	3,507
10.	Total itemized deductions. Subtract line 9 from line 1. Enter the result here and on 9				
	line 28			10	138,633

Figuring Your Taxes and **Credits**

The eight chapters in this part explain how to figure your tax and how to figure the tax of certain children who have more than \$1,600 of investment income. They also discuss tax credits that, unlike deductions are subtracted directly from your tax and reduce your tax, dollar for dollar. Chapter 38 discusses the earned income credit and how you may be able to get part of the credit paid to you in advance throughout the year.

32.

How To Figure Your Tax

What's New

Tax Computation Worksheet. If your taxable income for 2004 is \$100,000 or more, you will figure your 2004 tax using a new Tax Computation Worksheet, rather than the tax rate schedules, in the instructions for Form 1040.

Introduction

After you have figured your income and deductions as explained in Parts One through Five, your next step is to figure your tax. This chapter

- The general steps you take to figure your tax,
- An additional tax you may have to pay called the alternative minimum tax, and
- The conditions you must meet if you want the IRS to figure your tax.

Figuring Your Tax

Your income tax is based on your taxable income. After you figure your income tax, subtract your tax credits and add any other taxes you may owe. The result is your total tax. Compare your total tax with your total payments to determine whether you are entitled to a refund or owe additional tax.

This section provides a general outline of how to figure your tax. You can find step-by-step directions in the instructions for Forms 1040EZ, 1040A, and 1040. If you are unsure of which tax form you should file, see Which Form Should I Use? in chapter 1.

Tax. Most taxpayers use either the Tax Table or the Tax Computation Worksheet to figure their income tax. However, there are special methods if your income includes any of the following items.

- A net capital gain. (See chapter 17.)
- · Qualified dividends taxed at the same rates as a net capital gain. (See chapter
- Lump-sum distributions. (See chapter 11.)
- · Farming or fishing income. (See Schedule J (Form 1040), Income Averaging for Farmers and Fishermen.)
- Investment income over \$1,600 for children under age 14. (See chapter 33.)

Credits. After you figure your income tax, determine your tax credits. This chapter does not explain whether you are eligible for these credits. You can find that information in chapters 34 through 39 and your form instructions. See the following table for credits you may be able to subtract from your income tax.

CREDITS

See

For information on:	chapter
Adoption	39
Child and dependent care	34
Child tax credit	36
Education	37
Elderly or disabled	35
Foreign tax	39
Mortgage interest	39
Prior year minimum tax	39
Qualified electric vehicle	39
Qualified retirement savings	
contributions	39

Some credits (such as the earned income credit) are not listed above because they are treated as payments. See Payments, later.

There are other credits that are not discussed in this publication. These include the following items.

- · General business credit, which is made up of several separate business-related credits. These generally are reported on Form 3800, General Business Credit, and are discussed in chapter 4 of Publication 334, Tax Guide for Small Business.
- Empowerment zone and renewal community employment credit, which is for certain employers who are engaged in a business in an empowerment zone, a renewal community or the DC zone. See Publication 954, Tax Incentives for Distressed Communities. Also see the instructions for Form 8844, Empowerment Zone and Renewal Community Employment Credit.

- District of Columbia first-time homebuyer credit, which is for certain persons who buy a main home in the District. See the instructions for Form 8859, District of Co-Iumbia First-Time Homebuyer Credit.
- Credit for fuel from a nonconventional source, which is for the person who sold the fuel. See the instructions for line 54 of Form 1040 and section 29 of the Internal Revenue Code.

Other taxes. After you subtract your tax credits, determine whether there are any other taxes you must pay. This chapter does not explain these other taxes. You can find that information in other chapters of this publication and your form instructions. See the following table for other taxes you may need to add to your income

OTHER TAXES

For information on:	See chapter:
Additional taxes on qualified retirement plans and IRAs	11, 18
payments	38
Household employment taxes	34
Recapture of an education credit	37
Social security and Medicare tax on	
unreported tips	7
Uncollected social security and	
Medicare tax on tips	7

Another tax you may have to pay, the alternative minimum tax, is discussed later in this

There are other taxes that are not discussed in this publication. These include the following items.

- 1. Self-employment tax. You must figure this tax if either of the following applies to you (or your spouse if you file a joint return).
 - a. Your net earnings from self-employment from other than church employee income were \$400 or more. The term "net earnings from self-employment" may include certain nonemployee compensation and other amounts reported to you on Form 1099-MISC, Miscellaneous Income. If you received a Form 1099-MISC, see the Instructions to Recipients on the back. Also see the instructions for Schedule SE (Form 1040), Self-Employment Tax, and Publication 533, Self-Employment Tax.
 - b. You had church employee income of \$108.28 or more.

- Recapture taxes. You may have to pay
 these taxes if you previously claimed an
 investment credit, a low-income housing
 credit, a mortgage interest credit, a new
 markets credit, a qualified electric vehicle
 credit, a credit for employer-provided child
 care facilities, or an Indian employment
 credit. For more information, see the instructions for line 62 of Form 1040.
- Section 72(m)(5) excess benefits tax. If you are (or were) a 5% owner of a business and you received a distribution that exceeds the benefits provided for you under the qualified pension or annuity plan formula, you may have to pay this additional tax. See *Tax on Excess Benefits* in chapter 4 of Publication 560, Retirement Plans for Small Business (SEP, SIMPLE, and Qualified Plans).
- 4. Uncollected social security and Medicare tax on group-term life insurance. If your former employer provides you with more than \$50,000 of group-term life insurance coverage, you must pay the employee part of social security and Medicare taxes on those premiums. The amount should be shown in box 12 of your Form W-2 with codes M and N.
- Tax on golden parachute payments. This
 tax applies if you received an "excess parachute payment" (EPP) due to a change in
 a corporation's ownership or control. See
 the instructions for line 62 of Form 1040.
- Tax on accumulation distribution of trusts.
 This applies if you are the beneficiary of a trust that accumulated its income instead of distributing it currently. See the instructions for Form 4970, Tax on Accumulation Distribution of Trusts.
- 7. Additional tax on HSAs or MSAs. If amounts contributed to, or distributed from, your health savings account or medical savings account do not meet the rules for these accounts, you may have to pay additional taxes. See Publication 969, Health Savings Accounts and Other Tax-Favored Health Plans; Form 8853, Archer MSAs and Long-Term Care Insurance Contracts; Form 8889, Health Savings Accounts (HSAs); and Form 5329, Additional Taxes on Qualified Plans (Including IRAs) and Other Tax-Favored Accounts.
- Additional tax on Coverdell ESAs. This applies if amounts contributed to, or distributed from, your Coverdell ESA do not meet the rules for these accounts. See Publication 970, Tax Benefits for Education, and Form 5329.
- Additional tax on qualified tuition programs. This applies to amounts distributed from qualified tuition programs that do not meet the rules for these accounts. See Publication 970 and Form 5329.
- 10. Tax on insider stock compensation from an expatriated corporation. You may owe a 15% excise tax on the value of nonstatutory stock options and certain other stock-based compensation held by you or a member of your family from an expatriated corporation or its expanded affiliated group in which you were an officer, direc-

tor, or more-than-10% owner. For more information, see the instructions for line 62 of Form 1040.

Payments. After you determine your total tax, figure the total payments you have already made for the year. Include credits that are treated as payments. This chapter does not explain these payments and credits. You can find that information in other chapters of this publication and your form instructions. See the following table for amounts you can include in your total payments.

PAYMENTS

For information on:	See chapter
Child tax credit (additional) Earned income credit	36 38 5
Excess social security and RRTA tax withheld Federal income tax withheld Health coverage tax credit	39 5 39
Regulated investment company credit	39 1

Another credit that is treated as a payment is the credit for federal excise tax paid on fuels. This credit is for persons who have a nontaxable use of certain fuels, such as diesel fuel and kerosene. It is claimed on line 69 of Form 1040. See Publication 378, Fuel Tax Credits and Refunds, and Form 4136, Credit for Federal Tax Paid on Fuels.

Refund or balance due. To determine whether you are entitled to a refund or owe additional tax, compare your total payments with your total tax. If you are entitled to a refund, see your form instructions for information on having it directly deposited into your checking or savings account instead of receiving a paper check.

Alternative Minimum Tax

This section briefly discusses an additional tax you may have to pay.

The tax law gives special treatment to some kinds of income and allows special deductions and credits for some kinds of expenses. Taxpayers who benefit from the law in these ways may have to pay at least a minimum amount of tax through an additional tax. This additional tax is called the alternative minimum tax (AMT).

You may have to pay the alternative minimum tax if your taxable income for regular tax purposes, combined with certain adjustments and tax preference items, is more than:

- \$58,000 if your filing status is married filing a joint return (or qualifying widow(er) with dependent child),
- \$40,250 if your filing status is single or head of household, or
- \$29,000 if your filing status is married filing a separate return.

Adjustments and tax preference items. The more common adjustments and tax preference items include:

- Addition of personal exemptions,
- Addition of the standard deduction (if claimed),
- Addition of itemized deductions claimed for state and local taxes, certain interest, most miscellaneous deductions, and part of medical expenses,
- Subtraction of any refund of state and local taxes included in gross income,
- Changes to accelerated depreciation of certain property,
- Difference between gain or loss on the sale of property reported for regular tax purposes and AMT purposes,
- Addition of certain income from incentive stock options,
- Change in certain passive activity loss deductions,
- Addition of certain depletion that is more than the adjusted basis of the property,
- Addition of part of the deduction for certain intangible drilling costs, and
- Addition of tax-exempt interest on certain private activity bonds.

More information. For more information about the alternative minimum tax, see the instructions for Form 1040, line 44, and Form 6251, Alternative Minimum Tax—Individuals.

Tax Figured by IRS

If you file by April 15, 2005, you can have the IRS figure your tax for you on Form 1040EZ, Form 1040A, or Form 1040.

If the IRS figures your tax and you paid too much, you will receive a refund. If you did not pay enough, you will receive a bill for the balance. To avoid interest or the penalty for late payment, you must pay the bill within 30 days of the date of the bill or by the due date for your return, whichever is later.

When the IRS cannot figure your tax. The IRS cannot figure your tax for you if any of the following apply.

- 1. You want your refund directly deposited.
- 2. You want any part of your refund applied to your 2005 estimated tax.
- Any of your income for the year was from other than wages, salaries, tips, interest, dividends, taxable social security benefits, unemployment compensation, IRA distributions, pensions, and annuities.
- 4. Your taxable income is \$100,000 or more.
- 5. You itemize deductions.
- 6. You file any of the following forms.
 - a. Form 2555, Foreign Earned Income.

- Form 2555-EZ, Foreign Earned Income Exclusion.
- c. Form 4137, Social Security and Medicare Tax on Unreported Tip Income.
- d. Form 4970, Tax on Accumulation Distribution of Trusts.
- e. Form 4972, Tax on Lump-Sum Distributions.
- f. Form 6198, At-Risk Limitations.
- g. Form 6251, Alternative Minimum Tax— Individuals.
- h. Form 8606, Nondeductible IRAs.
- Form 8615, Tax for Children Under Age 14 With Investment Income of More Than \$1,600.
- j. Form 8814, Parents' Election To Report Child's Interest and Dividends.
- k. Form 8839, Qualified Adoption Expenses.
- Form 8853, Archer MSAs and Long-Term Care Insurance Contracts.
- m. Form 8889, Health Savings Accounts (HSAs).

Filing the Return

After you complete the line entries for the tax form you are filing, as discussed next, attach the peel-off label. If you do not have a peel-off label, fill in your name and address. Enter your social security number in the space provided. If you are married, enter the social security numbers of both spouses. Sign and date your return and enter your occupation(s). If you are filing a joint return, both you and your spouse must sign it. Enter your daytime phone number in the space provided.

Attach a copy of each of your Forms W-2 to your return. Also attach any Form 1099-R you received that has withholding tax in box 4.

Mail your return to the Internal Revenue Service Center for the area where you live. A list of Service Center addresses is shown near the end of this publication.

Form 1040EZ Line Entries

Read lines 1 through 8b and fill in the lines that apply to you. Do not complete lines 9 through

12. If you are filing a joint return, use the space to the left of line 6 to separately show your taxable income and your spouse's taxable income.

Earned income credit. If you can take this credit, as discussed in chapter 38, the IRS can figure it for you. Print "EIC" in the space to the left of line 8a.

If your credit for any year after 1996 was reduced or disallowed by the IRS, you may also have to file Form 8862, Information To Claim Earned Income Credit After Disallowance, with your return. For details, see the Form 1040EZ instructions.

Form 1040A Line Entries

Read lines 1 through 27 and fill in the lines that apply to you. If you are filing a joint return, use the space to the left of line 27 to separately show your taxable income and your spouse's taxable income. Do not complete line 28. Complete lines 29 through 33, 37, and 39 through 42 if they apply to you. Do not fill in lines 30 and 41a if you want the IRS to figure the credits shown on those lines. Also, enter any write-in information that applies to you in the space to the left of line 43. Do not complete lines 35, 36, 38, and 43 through 48.

Credit for child and dependent care expenses. If you can take this credit, as discussed in chapter 34, complete Schedule 2 and attach it to your return. Enter the amount of the credit on line 29 (Form 1040A). The IRS will not figure this credit.

Credit for the elderly or the disabled. If you can take this credit, as discussed in chapter 35, attach Schedule 3 (1040A), Credit for the Elderly or the Disabled for Form 1040A Filers. Print "CFE" next to line 30 (Form 1040A). The IRS will figure this credit for you. On Schedule 3, check the box in Part I for your filing status and age. Complete Part II and lines 11 and 13 of Part III if they apply.

Earned income credit. If you can take this credit, as discussed in chapter 38, the IRS will figure it for you. Print "EIC" to the left of the entry space for line 41a. If you have a qualifying child, you must fill in Schedule EIC, Earned Income Credit, and attach it to your return.

If your credit for any year after 1996 was reduced or disallowed by the IRS, you may also have to file Form 8862 with your return. For details, see the Form 1040A instructions.

Form 1040 Line Entries

Read lines 1 through 42 and fill in the lines that apply to you. Do not complete line 43.

If you are filing a joint return, use the space under the words "Adjusted Gross Income" on the front of your return to separately show your taxable income and your spouse's taxable income.

Read lines 44 through 69. Fill in the lines that apply to you, but do not fill in the "Total" lines. Also, do not complete line 56 and lines 70 through 75. Do not fill in lines 48 and 65a if you want the IRS to figure the credits shown on those lines.

Fill in any forms or schedules asked for on the lines you completed, and attach them to your return.

Credit for child and dependent care expenses. If you can take this credit, as discussed in chapter 34, complete Form 2441 and attach it to your return. Enter the amount of the credit on line 47. The IRS will not figure this credit.

Credit for the elderly or the disabled. If you can take this credit, as discussed in chapter 35, attach Schedule R, Credit for the Elderly or the Disabled. Print "CFE" on the dotted line next to line 48 of Form 1040. The IRS will figure the credit for you. On Schedule R check the box in Part I for your filing status and age. Complete Part II and lines 11 and 13 of Part III if they apply.

Earned income credit. If you can take this credit, as discussed in chapter 38, the IRS will figure it for you. Print "EIC" on the dotted line next to line 65a of Form 1040. If you have a qualifying child, you must fill in Schedule EIC and attach it to your return.

If your credit for any year after 1996 was reduced or disallowed by the IRS, you may also have to file Form 8862 with your return. For details, see the Form 1040 instructions.

33.

Tax on Investment Income of Certain Minor Children

What's New

Investment income of child under age 14. The amount of taxable investment income a child under age 14 can have without it being subject to tax at the parent's rate has increased to \$1,600 (previously \$1,500).

Introduction

This chapter discusses the following two rules that may affect the tax on certain investment income of a child under age 14.

- If the child's interest and dividend income total less than \$8,000, the child's parent may be able to choose to include that income (including capital gain distributions) on the parent's return rather than file a return for the child. (See Parent's Election To Report Child's Interest and Dividends, later.)
- If the child's interest, dividends, and other investment income total more than \$1,600, part of that income may be taxed at the parent's tax rate instead of the child's tax rate. (See Tax for Children Under Age 14 Who Have Investment Income of More Than \$1,600, later.)

For these rules, the term "child" includes a legally adopted child and a stepchild. These rules apply whether or not the child is a dependent.

These rules do not apply if:

- The child is not required to file a tax return, or
- Neither of the child's parents were living at the end of the tax year.

Useful Items

You may want to see:

Publication

929 Tax Rules for Children and Dependents

Form (and Instructions)

- □ 8615 Tax for Children Under Age 14 With Investment Income of More Than \$1,600
- 8814 Parents' Election To Report Child's Interest and Dividends

Which Parent's Return To Use

If a child's parents are married to each other and file a joint return, use the joint return to figure the tax on the investment income of a child under age 14. The tax rate and other return information from that return are used to figure the child's tax as explained later under *Tax for Children Under Age 14 Who Have Investment Income of More Than \$1,600.*

Parents Who Do Not File a Joint Return

For parents who do not file a joint return, the following discussions explain which parent's tax return must be used to figure the tax. Only the parent whose tax return is used can make the election described under *Parent's Election To Report Child's Interest and Dividends*.

Parents are married. If the child's parents file separate returns, use the return of the parent with the greater taxable income.

Parents not living together. If the child's parents are married to each other but not living together, and the parent with whom the child lives (the custodial parent) is considered unmarried, use the return of the custodial parent. If the custodial parent is not considered unmarried, use the return of the parent with the greater taxable income.

For an explanation of when a married person living apart from his or her spouse is considered unmarried, see *Head of Household* in chapter 2.

Parents are divorced. If the child's parents are divorced or legally separated, and the parent who had custody of the child for the greater part of the year (the custodial parent) has not remarried, use the return of the custodial parent.

Custodial parent remarried. If the custodial parent has remarried, the stepparent (rather than the noncustodial parent) is treated as the child's other parent. Therefore, if the custodial parent and the stepparent file a joint return, use that joint return. Do not use the return of the noncustodial parent.

If the custodial parent and the stepparent are married, but file separate returns, use the return of the one with the greater taxable income. If the custodial parent and the stepparent are married but not living together, the earlier discussion under *Parents not living together* applies.

Parents never married. If a child's parents did not marry each other, but lived together all year, use the return of the parent with the greater taxable income. If the parents did not live together all year, the rules explained earlier under *Parents are divorced* apply.

Widowed parent remarried. If a widow or widower remarries, the new spouse is treated as the child's other parent. The rules explained earlier under *Custodial parent remarried* apply.

Parent's Election To Report Child's Interest and Dividends

You may be able to elect to include your child's interest and dividend income (including capital gain distributions) on your tax return. If you do, your child will not have to file a return.

You can make this election for 2004 only if all the following conditions are met.

- Your child was under age 14 at the end of 2004. (A child born on January 1,1991, is considered to be age 14 at the end of 2004. You cannot make the election for this child.)
- Your child is required to file a return for 2004, unless you make this election.
- Your child had income only from interest and dividends (including capital gain distributions and Alaska Permanent Fund dividends).
- The dividend and interest income was less than \$8,000.
- No estimated tax payment was made for 2004 and no 2003 overpayment was applied to 2004 under your child's name and social security number.
- No federal income tax was taken out of your child's income under the backup withholding rules.
- You are the parent whose return must be used when applying the special tax rules for children under age 14. (See Which Parent's Return To Use, earlier.)

These conditions are also shown in Figure 33-A.

How to make the election. Make the election by attaching Form 8814 to your Form 1040 or Form 1040NR. (If you make this election, you cannot file Form 1040A or Form 1040EZ.) Attach a separate Form 8814 for each child for whom you make the election. You can make the election for one or more children and not for others.

Effect of Making the Election

The federal income tax on your child's income may be more if you make the Form 8814 election.

Rate may be higher. If your child received qualified dividends or capital gain distributions, you may pay up to \$40 more tax if you make this election instead of filing a separate tax return for the child. This is because the tax rate on the child's income between \$800 and \$1,600 is 10% if you make this election. However, if you file a separate return for the child, the tax rate may be as low as 5% because of the preferential tax

rates for qualified dividends and capital gain distributions.

Deductions you cannot take. By making the Form 8814 election, you cannot take any of the following deductions that the child would be entitled to on his or her return.

- The higher standard deduction for a blind child
- The deduction for a penalty on an early withdrawal of your child's savings.
- Itemized deductions (such as your child's investment expenses or charitable contributions).

Reduced deductions or credits. If you use Form 8814, your increased adjusted gross income may reduce certain deductions or credits on your return including the following.

- Deduction for contributions to a traditional individual retirement arrangement (IRA).
- · Deduction for student loan interest.
- Itemized deductions for medical expenses, casualty and theft losses, and certain miscellaneous expenses.
- Total itemized deductions.
- · Personal exemptions.
- Credit for child and dependent care expenses.
- · Child tax credit.
- Education tax credits.
- · Earned income credit.

Penalty for underpayment of estimated tax. If you make this election for 2004 and did not have enough tax withheld or pay enough estimated tax to cover the tax you owe, you may be subject to a penalty. If you plan to make this election for 2005, you may need to increase your federal income tax withholding or your estimated tax payments to avoid the penalty. See chapter 5 for more information.

Figuring Child's Income

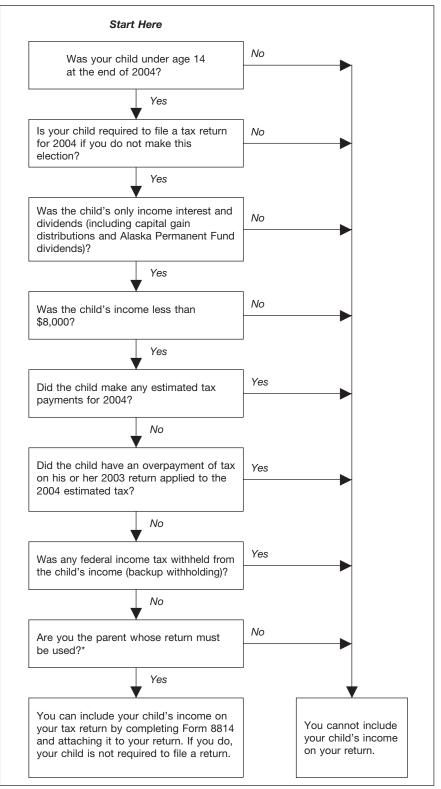
Use Part I of Form 8814 to figure your child's interest and dividend income to report on your return. Only the amount over \$1,600 is added to your income. This amount is shown on line 6 of Form 8814. Include this amount on line 21 of Form 1040 or Form 1040NR. Enter "Form 8814" in the space next to line 21. If you file more than one Form 8814, include the total amounts from line 6 of all your Forms 8814 on line 21.

Capital gain distributions and qualified dividends. If your child's dividend income included any capital gain distributions see Capital gain distributions under Figuring Child's Income in Part 2 of Publication 929. If your child's dividend income included any qualified dividends, see Qualified dividends under Figuring Child's Income in Part 2 of Publication 929.

Figuring Additional Tax

Use Part II of Form 8814 to figure the tax on the \$1,600 of your child's interest and dividends that

Figure 33-A. Can You Include Your Child's Income On Your Tax Return?



^{*}See Which Parent's Return To Use

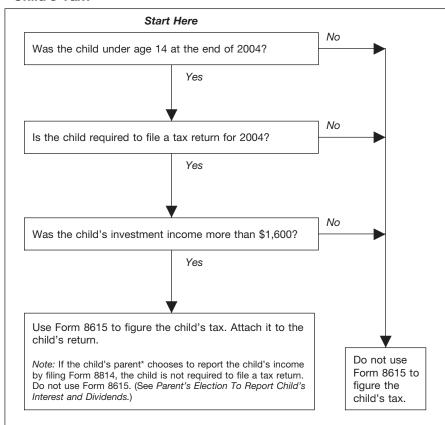
you do not include in your income. This tax is added to the tax figured on your income.

This additional tax is the smaller of:

- 10% × (your child's gross income \$800), or
- \$80

Include the amount from line 9 of all your Forms 8814 in the total on Form 1040, line 43, or Form 1040NR, line 40. Check box a on Form 1040, line 43, or Form 1040NR, line 40.

Figure 33-B. Do You Have To Use Form 8615 To Figure Your Child's Tax?



*See Which Parent's Return To Use

Illustrated Example

David and Linda Parks are married and will file separate tax returns for 2004. Their only child, Philip, is 8. Philip received a Form 1099-INT showing \$3,240 taxable interest income and a Form 1099-DIV showing \$360 ordinary dividends. All the dividends were qualified dividends. His parents decide to include that income on one of their returns so they will not have to file a return for Philip.

First, David and Linda each figure their taxable income (Form 1040, line 42) without regard to Philip's income. David's taxable income is \$41,700 and Linda's is \$59,300. Because her taxable income is greater, Linda can elect to include Philip's income on her return. See Which Parent's Return To Use, earlier.

On Form 8814 (see illustrated form), Linda enters her name and social security number, then Philip's name and social security number. She enters Philip's taxable interest income, \$3,240, on line 1a. Philip had no tax-exempt interest income, so she leaves line 1b blank. She enters Philip's ordinary dividends, \$360, on line 2. Philip did not have any capital gain distributions, so she leaves line 3 blank.

Linda adds lines 1a and 2 and enters the result, \$3,600, on line 4. Because Philip had qualified dividends, Linda must use the Child's Qualified Dividends and Capital Gain Distribu-

tions Worksheet to figure the amount to enter on line 6, instead of subtracting line 5 from line 4. The amount she enters on line 6 is \$1,800, the amount from line 11 of the worksheet. On the dotted line next to line 6, she enters "QD—\$200," the amount from line 8 of the worksheet. She includes that amount (\$200) on lines 9a and 9b of her Form 1040. On the dotted line next to lines 9a and 9b, she enters "Form 8814—\$200."

Linda includes \$1,800 in the total on line 21 of her Form 1040 (not illustrated) and in the space next to that line enters "Form 8814-\$1,800." Adding that amount, plus the \$200 of qualified dividends, to her income increases each of the amounts on lines 22, 36, 37, 40, and 42 of her Form 1040 by \$2,000. Linda is not claiming any deductions or credits that are affected by the increase to her income. Therefore, her revised taxable income on line 42 is \$61,300 (\$59,300 + \$200 + \$1,800).

On Form 8814, Linda subtracts the \$800 shown on line 7 from the \$3,600 on line 4 and enters the result, \$2,800, on line 8. Because that amount is not less than \$800, she enters \$80 on line 9. This is the tax on the first \$1,600 of Philip's income, which Linda did not have to add to her income. She must add this additional tax to the tax figured on her revised taxable income.

The tax on her \$61,300 revised taxable income is \$12,150. She adds \$80, and enters the

\$12,230 total on line 43 of Form 1040, and checks box a.

Linda attaches Form 8814 to her Form 1040.

Child's Qualified Dividends and Capital Gain Distributions Worksheet (Keep for your records)

	(11, 1) 111 111,	
1.	Enter the amount of qualified dividends included on Form 8814, line 2	\$360
2.	Enter the amount from Form 8814, line 3	0
3.	Enter the amount from Form 8814, line 4	3,600
4.	Divide line 1 by line 3. Enter the result as a decimal (rounded to at least 3 places)	100
5.	Divide line 2 by line 3. Enter the result as a decimal (rounded to at least 3 places)	
6.	Base amount	\$ 1,600
7.	Subtract line 6 from line 3	2,000
	Multiply line 7 by line 4. Include this amount on Form 1040, lines 9a and 9b, or Form 1040NR, lines 10a and 10b. On the dotted lines next to those lines, enter "Form 8814" and this amount (unless you file Schedule B (Form 1040); in that case, follow the instructions in the Note on this line). Also, enter "QD" (for "qualified dividends") and this amount on the dotted line next to line 6 of Form 8814. Note. If this amount plus the parents' dividends is more than \$1,500, report this amount on Schedule B (Form 1040). Show it as from "Form 8814"	
9.	Multiply line 7 by line 5. Include this amount on Schedule D, line 13; Form 1040, line 13, or Form 1040NR, line 14. Enter "Form 8814" and this amount on the dotted line next to line 13 of Schedule D, or in the space to the left of line 13 of Form 1040 or line 14 of Form 1040NR. Also, enter "CGD" (for "capital gain distribution") and this amount on the dotted line next to line 6 of Form 8814	0
10.	Add lines 8 and 9	200
	Subtract line 10 from line 7.	

Enter the result here and on

Form 8814, line 6

1,800

Parents' Election To Report Child's Interest and Dividends

Linda Parks

► See instructions on back.

OMB No. 1545-1128

Department of the Treasury Internal Revenue Service Name(s) shown on your return

► Attach to parents' Form 1040 or Form 1040NR.

Attachment Sequence No. **40** Your social security number

Form **8814** (2004)

111 00 1111

if yo	tion: The Federal income tax on your child's income, including qualified dividends and capital ga ou file a separate tax return for the child instead of making this election. This is because you can your child could take on his or her own return. For details, see Tax benefits you may not take	nnot ta	ake certain tax be	
Α	Child's name (first, initial, and last)		hild's social security n	ıumbeı
	Philip Parks		00 : 00 : 000	00
_c	If more than one Form 8814 is attached, check here			
Pa	Child's Interest and Dividends To Report on Your Return			T
1a	Enter your child's taxable interest. If this amount is different from the amounts shown on the child's Forms 1099-INT and 1099-OID, see the instructions	1a	3,240	
b	Enter your child's tax-exempt interest. Do not include this amount on line 1a			
2	Enter your child's ordinary dividends, including any Alaska Permanent Fund dividends. If your child received any ordinary dividends as a nominee, see the instructions	2	360	
3	Enter your child's capital gain distributions. If your child received any capital gain distributions as a nominee, see the instructions	3		
4	Add lines 1a, 2, and 3. If the total is \$1,600 or less, skip lines 5 and 6 and go to line 7. If the total is \$8,000 or more, do not file this form. Your child must file his or her own return to report the income	4	3,600	
5	Base amount	5	1,600	00
6	Subtract line 5 from line 4. See the instructions for where to report this amount. Go to line 7 below	6	1,800	
Pa	Tax on the First \$1,600 of Child's Interest and Dividends			
7	Amount not taxed	7	800	00
8	Subtract line 7 from line 4. If the result is zero or less, enter -0	8	2,800	
9	Tax. Is the amount on line 8 less than \$800? ☑ No. Enter \$80 here and see the Note below. ☐ Yes. Multiply line 8 by 10% (.10). Enter the result here and see the Note below.	9	80	
	e: If you checked the box on line C above, see the instructions. Otherwise, include the amount from 1040, line 43, or Form 1040NR, line 40. Be sure to check box a on Form 1040, line 43, or F			ente

Cat. No. 10750J

For Paperwork Reduction Act Notice, see page 3.

Tax for Children Under Age 14 Who Have Investment Income of More Than \$1,600

Part of a child's 2004 investment income may be subject to tax at the parent's tax rate if all of the following statements are true.

- The child was under age 14 at the end of 2004. (A child born on January 1, 1991, is considered to be age 14 at the end of 2004. This child's investment income is not taxed at the parent's rate.)
- The child's investment income was more than \$1,600.
- The child is required to file a return for 2004.

These conditions are also shown in Figure 33-B.

If neither parent was alive on December 31, 2004, do not use Form 8615. Instead, figure the child's tax in the normal manner.

If the parent does not or cannot choose to include the child's income on the parent's return, use Form 8615 to figure the child's tax. Attach the completed form to the child's Form 1040, Form 1040A, or Form 1040NR.

The following discussions explain the parental information needed for Form 8615 and the steps to follow in figuring the child's tax. Form 8615 is illustrated later.

Providing Parental Information (Form 8615, lines A-C)

On Form 8615, lines A and B, enter the parent's name and social security number. (If the parents filed a joint return, enter the name and social security number listed first on the joint return.) On line C, check the box for the parent's filing status.

See Which Parent's Return To Use at the beginning of this chapter for information on which parent's return information must be used on Form 8615.

Parent with different tax year. If the parent and the child do not have the same tax year, complete Form 8615 using the information on the parent's return for the tax year that ends in the child's tax year.

Parent's return information not known *timely.* If the information needed from the parent's return is not known by the time the child's return is due (usually April 15), you can file the return using estimates.

You can use any reasonable estimate. This includes using information from last year's return. If you use an estimated amount on Form 8615, enter "Estimated" on the line next to the amount.

When you get the correct information, file an amended return on Form 1040X, Amended U.S. Individual Income Tax Return.

Instead of using estimated information, you may want to request an extension of time to file. Extensions are discussed in chapter 1.

Step 1. Figuring the Child's Net Investment Income (Form 8615, Part I)

The first step in figuring a child's tax using Form 8615 is to figure the child's net investment income. To do that, use Form 8615, Part I.

Line 1 (investment income). If the child had no earned income, enter on this line the adjusted gross income shown on the child's return. Adjusted gross income is shown on line 37 of Form 1040, line 22 of Form 1040A, or line 35 of Form 1040NR. Form 1040EZ and Form 1040NR-EZ cannot be used if Form 8615 must be filed.

If the child had earned income, figure the amount to enter on Form 8615, line 1, by using the worksheet in the instructions for the form.

However, if the child has excluded any foreign earned income or deducted either a loss from self-employment or a net operating loss from another year, use the Alternate Worksheet for Line 1 of Form 8615 in Publication 929 to figure the amount to enter on Form 8615, line 1.

Investment income defined. Investment income is generally all income other than salaries, wages, and other amounts received as pay for work actually done. It includes taxable interest, dividends, capital gains (including capital gain distributions), the taxable part of social security and pension payments, and certain distributions from trusts. Investment income includes amounts produced by assets the child obtained with earned income (such as interest on a savings account into which the child deposited wages).

Nontaxable income. For this purpose, investment income includes only amounts that the child must include in total income. Nontaxable investment income, such as tax-exempt interest and the nontaxable part of social security and pension payments, is not included.

Income from property received as a gift. A child's investment income includes all income produced by property belonging to the child. This is true even if the property was transferred to the child, regardless of when the property was transferred or purchased or who transferred it.

A child's investment income includes income produced by property given as a gift to the child. This includes gifts to the child from grandparents or any other person and gifts made under the Uniform Gift to Minors Act.

Example. Amanda Black, age 13, received the following income.

- Dividends \$600
- Wages \$2,100
- Taxable interest \$1,200
- Tax-exempt interest \$100
- Net capital gains \$100.

The dividends were on stock given to her by her grandparents.

Amanda's investment income is \$1,900. This is the total of the dividends (\$600), taxable interest (\$1,200), and net capital gains (\$100). Her wages are earned (not investment) income because they are received for work actually done. Her tax-exempt interest is not included because it is nontaxable.

Trust income. If a child is the beneficiary of a trust, distributions of taxable interest, dividends, capital gains, and other investment income from the trust are investment income to the child.

Line 2 (deductions). If the child does not itemize deductions on Schedule A (Form 1040 or Form 1040NR), enter \$1,600 on line 2.

If the child does itemize deductions, enter on line 2 the larger of:

- \$800 plus the child's itemized deductions that are directly connected with the production of investment income entered on line 1, or
- \$1,600.

Directly connected. Itemized deductions are directly connected with the production of investment income if they are for expenses paid to produce or collect taxable income or to manage, conserve, or maintain property held for producing income. These expenses include custodian fees and service charges, service fees to collect taxable interest and dividends, and certain investment counsel fees.

These expenses are added to certain other miscellaneous itemized deductions on Schedule A (Form 1040). Only the amount greater than 2% of the child's adjusted gross income can be deducted. See chapter 30 for more information.

Example 1. Roger, age 12, has investment income of \$8,000, no other income, no adjustments to income, and itemized deductions of \$300 (net of the 2%-of-adjusted-gross-income limit) that are directly connected with his investment income. His adjusted gross income is \$8,000, which is entered on Form 1040, line 37, and on Form 8615, line 1. Line 2 is \$1,600 because that is more than the sum of \$800 and his directly-connected itemized deductions of \$300.

Example 2. Eleanor, 8, has investment income of \$16,000 and an early withdrawal penalty of \$100. She has no other income. She has itemized deductions of \$1,050 (net of the 2%-of-adjusted-gross-income limit) that are directly connected with the production of her investment income. Her adjusted gross income, entered on line 1, is \$15,900 (\$16,000 – \$100). The amount on line 2 is \$1,850. This is the larger of:

- \$800 plus the \$1,050 of directly connected itemized deductions, or
- \$1,600.

Line 3. Subtract line 2 from line 1 and enter the result on this line. If zero or less, do not complete the rest of the form. However, you must still attach Form 8615 to the child's tax return. Figure the tax on the child's taxable income in the normal manner.

Line 4 (child's taxable income). Enter on line 4 the child's taxable income from Form 1040, line 42; Form 1040A, line 27; or Form 1040NR, line 39.

Line 5 (net investment income). A child's net investment income cannot be more than his or her taxable income. Enter on line 5 the smaller of line 3 or line 4 of Form 8615. This is the child's net investment income.

If zero or less, do not complete the rest of the form. However, you must still attach Form 8615 to the child's tax return. Figure the tax on the child's taxable income in the normal manner.

Step 2. Figuring Tentative Tax at the Parent's Tax Rate (Form 8615, Part II)

The next step in completing Form 8615 is to figure a tentative tax on the child's net investment income at the parent's tax rate. The tentative tax at the parent's tax rate is the difference between the tax on the parent's taxable income figured with the child's net investment income (plus the net investment income of any other child whose Form 8615 includes the tax return information of that parent) and the tax figured without it.

When figuring the tentative tax at the parent's tax rate, do not refigure any of the exclusions, deductions, or credits on the parent's return because of the child's net investment income. For example, do not refigure the medical expense deduction.

Figure the tentative tax on Form 8615, lines 6 through 13.

Note. If the child has any capital gains or losses, get Publication 929 for help in completing Part II of Form 8615.

Line 7 (net investment income of other children). If the tax return information of the parent is also used on any other child's Form 8615, enter on line 7 the total of the amounts from line 5 of all the other children's Forms 8615. Do not include the amount from line 5 of the Form 8615 being completed.

Example. Paul and Jane Persimmon have three children, Sharon, Jerry, and Mike, who must attach Form 8615 to their tax returns. The children's net investment income amounts on line 5 of their Forms 8615 are:

- Sharon \$800
- Jerry \$600
- Mike \$1,000

Line 7 of Sharon's Form 8615 will show \$1,600 (\$600 + \$1,000), the total of the amounts on line 5 of Jerry's and Mike's Forms 8615.

Line 7 of Jerry's Form 8615 will show \$1,800 (\$800 + \$1,000).

Line 7 of Mike's Form 8615 will show \$1,400 (\$800 + \$600).

Other children's information not available. If the net investment income of the other children is not available when the return is due, either file the return using estimates or get an extension of time to file. See Parent's return information not known timely, earlier.

Line 11 (tentative tax). Subtract line 10 from line 9 and enter the result on this line. This is the tentative tax.

If line 7 is blank, skip lines 12a and 12b and enter the amount from line 11 on line 13.

Lines 12a and 12b (dividing the tentative tax). If an amount is entered on line 7, divide the tentative tax shown on line 11 among the children according to each child's share of the total net investment income. This is done on lines 12a, 12b, and 13. Add the amount on line 7 to the amount on line 5 and enter the total on line 12a. Divide the amount on line 5 by the amount on line 12a and enter the result as a decimal on line 12b.

Example. In the earlier example under Line 7 (net investment income of other children), Sharon's Form 8615 shows \$1,600 on line 7. The amount entered on line 12a is \$2,400, the total of lines 5 and 7 (\$800 + \$1,600). The decimal on line 12b is .333, figured as follows and rounded to three places.

$$\frac{\$800}{\$2,400} = .333$$

Step 3. Figuring the Child's Tax (Form 8615, Part III)

The final step in figuring a child's tax using Form 8615 is to determine the larger of:

- 1. The total of:
 - a. The child's share of the tentative tax based on the parent's tax rate, plus
 - b. The tax on the child's taxable income in excess of net investment income, figured at the child's tax rate, or
- 2. The tax on the child's taxable income, figured at the child's tax rate.

This is the child's tax. It is figured on Form 8615, lines 14 through 18.

Alternative minimum tax. A child may be subject to alternative minimum tax (AMT) if he or she has certain items given preferential treatment under the tax law. See *Alternative Minimum Tax* in chapter 32.

For more information on who is liable for AMT and how to figure it, get Form 6251. For information on special limits that apply to a child who files Form 6251, Alternative Minimum Tax—Individuals, see *Alternative Minimum Tax* in Publication 929.

Illustrated Example

The following example includes a completed Form 8615. Form 1040A is not shown.

John and Laura Brown have one child, Sara. She is 13 and has \$2,800 taxable interest income and \$1,500 earned income. She does not itemize deductions. John and Laura file a joint return with John's name and social security number listed first. They claim three exemptions, including an exemption for Sara, on their return.

Because Sara is under age 14 and has more than \$1,600 investment income, part of her income may be subject to tax at her parents' rate. A completed Form 8615 must be attached to her return.

Sara's father, John, fills out Sara's return for her

John enters his name and social security number on Sara's Form 8615 because his name and number are listed first on the joint return he and Laura are filing. He checks the box for married filing jointly.

He enters Sara's investment income, \$2,800, on line 1. Sara does not itemize deductions, so John enters \$1,600 on line 2. He enters \$1,200 (\$2,800 - \$1,600) on line 3.

Sara's taxable income, as shown on line 27 of her Form 1040A, is \$2,550. This is her total income (\$4,300) minus her standard deduction (\$1,750). Her standard deduction is limited to the amount of her earned income plus \$250. John enters \$2,550 on line 4.

John compares lines 3 and 4 and enters the smaller amount, \$1,200, on line 5.

John enters \$48,000 on line 6. This is the taxable income from line 42 of their joint Form 1040 return. Sara is an only child, so line 7 is blank. He adds line 5 (\$1,200), line 6 (\$48,000), and line 7 (blank), and enters \$49,200 on line 8.

Using the column for married filing jointly in the Tax Table, John finds the tax on \$49,200. He enters the tax, \$6,669, on line 9. He enters \$6,489 on line 10. This is the tax from line 43 of John and Laura's Form 1040. He enters \$180 on line 11 (\$6,669 – \$6,489).

Because line 7 is blank, John skips lines 12a and 12b and enters \$180 on line 13.

John subtracts line 5 (\$1,200) from line 4 (\$2,550) and enters the result, \$1,350, on line 14. Using the column for single filing status in the Tax Table, John finds the tax on \$1,350 and enters this tax, \$136, on line 15. He adds lines 13 (\$180) and 15 (\$136) and enters \$316 on line 16

Using the column for single filing status in the Tax Table, John finds the tax on \$2,550 (line 4) and enters this tax, \$256, on line 17.

John compares lines 16 and 17 and enters the larger amount, \$316, on line 18 of Sara's Form 8615. He also enters that amount on line 28 of Sara's Form 1040A.

John also completes Schedule 1 (Form 1040A) for Sara.

Tax for Children Under Age 14 With Investment Income of More Than \$1.600

Department of the Treasury Internal Revenue Service

► Attach only to the child's Form 1040, Form 1040A, or Form 1040NR. ► See separate instructions.

OMB No. 1545-0998 Attachment

Sequence No. 33

Child's social security number Child's name shown on return Sara L. Brown 117:00:1111 Before you begin: If the child, the parent, or any of the parent's other children under age 14 must use the Schedule D Tax Worksheet or has income from farming or fishing, see Pub. 929, Tax Rules for Children and Dependents. It explains how to figure the child's tax using the Schedule D Tax Worksheet or Schedule J (Form 1040). Parent's name (first, initial, and last). Caution: See instructions before completing. John J. Brown 007 : 00 : 0001 Parent's filing status (check one): Single Married filing jointly Married filing separately ☐ Head of household Qualifying widow(er) Child's Net Investment Income 2,800 1 Enter the child's investment income (see instructions) If the child did not itemize deductions on Schedule A (Form 1040 or Form 1040NR), enter \$1,600. 1,600 2 Subtract line 2 from line 1. If zero or less, stop; do not complete the rest of this form but do 1.200 3 Enter the child's taxable income from Form 1040, line 42; Form 1040A, line 27; or Form 1040NR, 2,550 4 Enter the smaller of line 3 or line 4. If zero, stop; do not complete the rest of this form but do 1,200 5 Part II Tentative Tax Based on the Tax Rate of the Parent Enter the parent's taxable income from Form 1040, line 42; Form 1040A, line 27; Form 1040EZ, line 6; TeleFile Tax Record, line K(1); Form 1040NR, line 39; or Form 1040NR-EZ, line 14. If zero or less, enter -0-48,000 6 Enter the total, if any, from Forms 8615, line 5, of all other children of the parent named 7 8 49,200 Add lines 5, 6, and 7 (see instructions). Enter the tax on the amount on line 8 based on the parent's filing status above (see instructions). If the Qualified Dividends and Capital Gain Tax Worksheet, Schedule D Tax Worksheet, or 6,669 9 Schedule J (Form 1040) is used to figure the tax, check here Enter the parent's tax from Form 1040, line 43; Form 1040A, line 28, minus any alternative minimum tax; Form 1040EZ, line 10; TeleFile Tax Record, line K(2); Form 1040NR, line 40; or Form 1040NR-EZ, line 15. Do not include any tax from Form 4972 or 8814. If the Qualified Dividends and Capital Gain Tax Worksheet, Schedule D Tax Worksheet, or Schedule J (Form 1040) was used to figure the tax, 6,489 10 Subtract line 10 from line 9 and enter the result. If line 7 is blank, also enter this amount on line 180 11 **12a** Add lines 5 and 7 12b b Divide line 5 by line 12a. Enter the result as a decimal (rounded to at least three places) 180 Multiply line 11 by line 12b Child's Tax-If lines 4 and 5 above are the same, enter -0- on line 15 and go to line 16. Part III Enter the tax on the amount on line 14 based on the child's filing status (see instructions). If the Qualified Dividends and Capital Gain Tax Worksheet, Schedule D Tax Worksheet, or 136 15 Schedule J (Form 1040) is used to figure the tax, check here 316 16 **16** Add lines 13 and 15 Enter the tax on the amount on line 4 based on the child's filing status (see instructions). If the Qualified Dividends and Capital Gain Tax Worksheet, Schedule D Tax Worksheet, or 256 17 Schedule J (Form 1040) is used to figure the tax, check here Enter the larger of line 16 or line 17 here and on the child's Form 1040, line 43; Form 1040A, line 28; or Form 1040NR, line 40 316 18

34.

Child and Dependent Care Credit

What's New

Combat pay election. If you elected to include nontaxable combat pay in earned income when figuring the earned income credit for 2004, also include it in earned income when you figure the amount of dependent care benefits you exclude or deduct from income. For more information, see chapter 38.

Reminders

Taxpayer identification number needed for each qualifying person. You must include on line 2 of Form 2441 or Schedule 2 (Form 1040A) the name and taxpayer identification number (generally the social security number) of each qualifying person. See *Taxpayer identification number* under *Qualifying Person Test*, later.

You may have to pay employment taxes. If you pay someone to come to your home and care for your dependent or spouse, you may be a household employer who has to pay employment taxes. Usually, you are not a household employer if the person who cares for your dependent or spouse does so at his or her home or place of business. See *Employment Taxes for Household Employers*, later.

Introduction

This chapter discusses the credit for child and dependent care expenses and covers the following topics.

- Tests you must meet to claim the credit.
- How to figure the credit.
- How to claim the credit.
- Employment taxes you may have to pay as a household employer.

You may be able to claim the credit if you pay someone to care for your dependent who is under age 13 or for your spouse or dependent who is not able to care for himself or herself. The credit can be up to 35% of your expenses. To qualify, you must pay these expenses so you can work or look for work.



This credit should not be confused with the child tax credit discussed in chapter 36. **Dependent care benefits.** If you received any dependent care benefits from your employer during the year, you may be able to exclude from your income all or part of them. You must complete Part III of Form 2441 or Schedule 2 (Form 1040A) before you can figure the amount of your credit. See *Dependent Care Benefits* under *How To Figure the Credit*, later.

Useful Items

You may want to see:

Publication

- ☐ **501** Exemptions, Standard Deduction, and Filing Information
- □ 503 Child and Dependent Care Expenses
- □ 926 Household Employer's Tax Guide

Form (and Instructions)

- ☐ 2441 Child and Dependent Care Expenses
- □ Schedule 2 (Form 1040A) Child and Dependent Care Expenses for Form 1040A Filers
- □ Schedule H (Form 1040) Household Employment Taxes
- □ **W-7** Application for IRS Individual Taxpayer Identification Number
- W-10 Dependent Care Provider's Identification and Certification

Tests To Claim the Credit

To be able to claim the credit for child and dependent care expenses, you must file Form 1040 or Form 1040A, not Form 1040EZ, and meet all the following tests.

- The care must be for one or more qualifying persons who are identified on the form you use to claim the credit. (See *Qualifying Person Test.*)
- You (and your spouse if you are married) must keep up a home that you live in with the qualifying person or persons. (See Keeping Up a Home Test, later.)
- You (and your spouse if you are married)
 must have earned income during the year.
 (However, see Rule for student-spouse or
 spouse not able to care for self under
 Earned Income Test, later.)
- You must pay child and dependent care expenses so you (and your spouse if you are married) can work or look for work. (See Work-Related Expense Test, later.)
- 5. You must make payments for child and dependent care to someone you (or your spouse) cannot claim as a dependent. If you make payments to your child, he or she cannot be your dependent and must be age 19 or older by the end of the year. (See Payments to Relatives under Work-Related Expense Test, later.)

- Your filing status must be single, head of household, qualifying widow(er) with dependent child, or married filing jointly. You must file a joint return if you are married, unless an exception applies to you. (See *Joint Return Test*, later.)
- You must identify the care provider on your tax return. (See *Provider Identification* Test, later.)
- 8. If you exclude or deduct dependent care benefits provided by a dependent care benefits plan, the total amount you exclude or deduct must be less than the dollar limit for qualifying expenses (generally, \$3,000 if one qualifying person was cared for or \$6,000 if two or more qualifying persons were cared for). (If two or more qualifying persons were cared for, the amount you exclude or deduct will always be less than the dollar limit, since the amount you can exclude or deduct is limited to \$5,000. See Reduced Dollar Limit under How To Figure the Credit, later.)

These tests are presented in Figure 34-A and are also explained in detail in this chapter.

Qualifying Person Test

Your child and dependent care expenses must be for the care of one or more qualifying persons.

A qualifying person is:

- Your dependent who was under age 13 when the care was provided and for whom you can claim an exemption,
- Your spouse who was physically or mentally not able to care for himself or herself,
 or
- Your dependent who was physically or mentally not able to care for himself or herself and for whom you can claim an exemption (or could claim an exemption except the person had \$3,100 or more of gross income or filed a joint return).

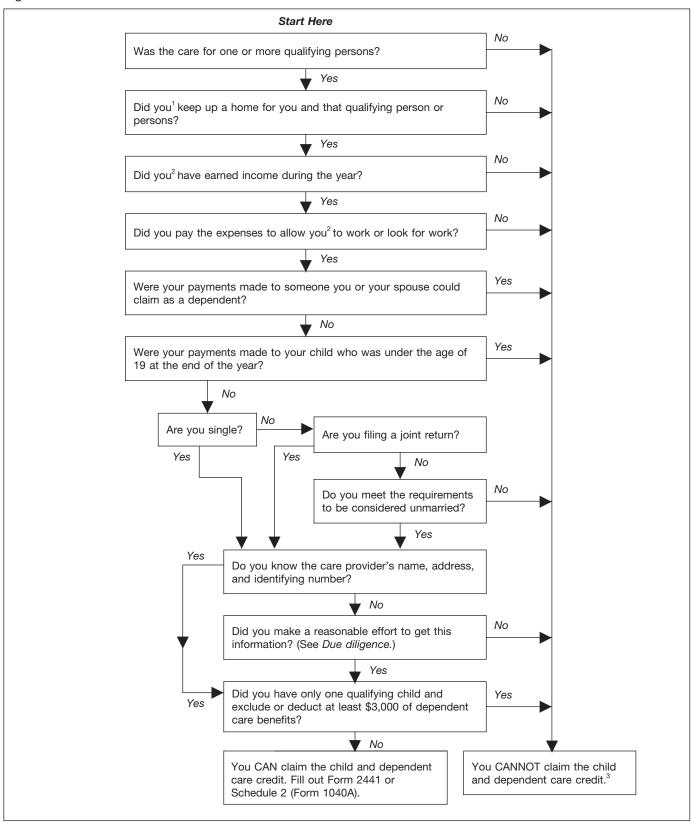
If you are divorced or separated, see *Child of Divorced or Separated Parents*, later, to determine which parent may treat the child as a qualifying person.

Physically or mentally not able to care for oneself. Persons who cannot dress, clean, or feed themselves because of physical or mental problems are considered not able to care for themselves. Also, persons who must have constant attention to prevent them from injuring themselves or others are considered not able to care for themselves.

Person qualifying for part of year. You determine a person's qualifying status each day. For example, if the person for whom you pay child and dependent care expenses no longer qualifies on September 16, count only those expenses through September 15. Also see *Dollar Limit* under *How To Figure the Credit*, later.

Taxpayer identification number. You must include on your return the name and taxpayer identification number (generally the social security number) of the qualifying person(s). If the

Figure 34-A. Can You Claim the Credit?



¹ This includes your spouse if you were married.

² This also applies to your spouse, unless your spouse was disabled or a full-time student.

³ If you had expenses that met the requirements for 2003, except that you did not pay them until 2004, you may be able to claim those expenses in 2004. See Expenses not paid until the following year under How To Figure the Credit.

correct information is not shown, the credit may be reduced or disallowed.

Individual taxpayer identification number (ITIN) for aliens. If your qualifying person is a nonresident or resident alien who does not have and cannot get a social security number (SSN), use that person's ITIN. To apply for an ITIN, file Form W-7 with the IRS. The ITIN is entered wherever an SSN is requested on a tax return.

An ITIN is for tax use only. It does not entitle the holder to social security benefits or change the holder's employment or immigration status under U.S. law.

Adoption taxpayer identification number (ATIN). If your qualifying person is a child who was placed in your home for adoption and for whom you do not have an SSN, you must get an ATIN for the child. File Form W-7A, Application for Taxpayer Identification Number for Pending U.S. Adoptions.

Child of Divorced or Separated Parents

To be a qualifying person, your child usually must be your dependent for whom you can claim an exemption. But there is an exception to this rule that applies if all of the following are true.

- You are divorced or separated under a decree of divorce or separate maintenance or a written separation agreement, or you lived apart from the other parent at all times during the last 6 months of the year.
- 2. One or both parents had custody of the child for more than half of the year.
- 3. One or both parents provided more than half of the child's support for the year.
- The child was under age 13 or was physically or mentally not able to care for himself or herself.
- 5. Either
 - a. The custodial parent signed Form 8332, Release of Claim to Exemption for Child of Divorced or Separated Parents, or a similar statement, agreeing not to claim the child's exemption for the year, or
 - b. The noncustodial parent provided at least \$600 for the child's support and can claim the child's exemption under a pre-1985 decree of divorce or separate maintenance or written agreement.

For purposes of 5(a), a similar statement includes a divorce decree or separation agreement that went into effect after 1984 that allows the noncustodial parent to claim the child's exemption without any conditions, such as payment of support.

If the exception applies and you are the custodial parent, you can treat your child as a qualifying person even if you cannot claim the child's exemption. If you are the noncustodial parent, you cannot treat your child as a qualifying person even if you can claim the child's exemption.

If the exception does not apply, use the rules described earlier to determine whether your child is a qualifying person.

You can use Figure 34-B to see whether this exception applies to you.

Example. You are divorced and have custody of your 8-year-old child. You sign Form 8332 to allow your ex-spouse to take the exemption. You pay childcare expenses so you can work. Your child is a qualifying person and you, the custodial parent, can claim the credit for those expenses, even though your ex-spouse claims an exemption for the child.

Custodial parent. You are the custodial parent if, during the year, you have custody of your child longer than your child's other parent has custody.

Keeping Up a Home Test

To claim the credit, you must keep up a home. You and one or more qualifying persons must live in the home.

You are keeping up a home if you (and your spouse if you are married) pay more than half the cost of running it for the year.

Home. The home you keep up must be the main home for both you and the qualifying person. Your home can be the qualifying person's main home even if he or she does not live there all year because of his or her:

- 1. Birth.
- 2. Death, or
- 3. Temporary absence due to:
 - a. Sickness,
 - b. School,
 - c. Business,
 - d. Vacation,
 - e. Military service, or
 - f. Custody agreement.

Costs of keeping up home. The costs of keeping up a home normally include property taxes, mortgage interest, rent, utility charges, home repairs, insurance on the home, and food eaten at home.

Costs not included. The costs of keeping up a home do not include payments for clothing, education, medical treatment, vacations, life insurance, transportation, or mortgage principal.

They also do not include the purchase, permanent improvement, or replacement of property. For example, you cannot include the cost of replacing a water heater. However, you can include the cost of repairing a water heater.

Earned Income Test

To claim the credit, you (and your spouse if you are married) must have earned income during the year.

Earned income. Earned income includes wages, salaries, tips, other taxable employee compensation, and net earnings from self-employment. A net loss from self-employment reduces earned income. Earned income also includes strike benefits and any disability pay you report as wages.

Earned income also includes nontaxable employee compensation such as parsonage al-

lowances, meals and lodging furnished for the convenience of the employer, voluntary salary deferrals, military basic quarters and subsistence allowances and in-kind quarters and subsistence, and military pay earned in a combat zone.

Members of certain religious faiths opposed to social security. Certain income earned by persons who are members of certain religious faiths that are opposed to participation in Social Security Act Programs and have an IRS-approved form that exempts certain income from social security and Medicare taxes may not be considered earned income for this purpose. See Earned Income Test in Publication 503.

Not earned income. Earned income does not include pensions or annuities, social security payments, workers' compensation, interest, dividends, or unemployment compensation. It also does not include scholarship or fellowship grants, except amounts paid to you (and reported on Form W-2) for teaching, research, or other services.

Rule for student-spouse or spouse not able to care for self. Your spouse is treated as having earned income for any month that he or she is:

- 1. A full-time student, or
- 2. Physically or mentally not able to care for himself or herself.

Figure the earned income of the nonworking spouse described under (1) or (2) above as explained under *Earned Income Limit*, later.

This rule applies to only one spouse for any one month. If, in the same month, both you and your spouse do not work and are either full-time students or physically or mentally not able to care for yourselves, only one of you can be treated as having earned income in that month.

Full-time student. You are a full-time student if you are enrolled at and attend a school for the number of hours or classes that the school considers full time. You must have been a student for some part of each of 5 calendar months during the year. (The months need not be consecutive.) If you attend school only at night, you are not a full-time student. However, as part of your full-time course of study, you may attend some night classes.

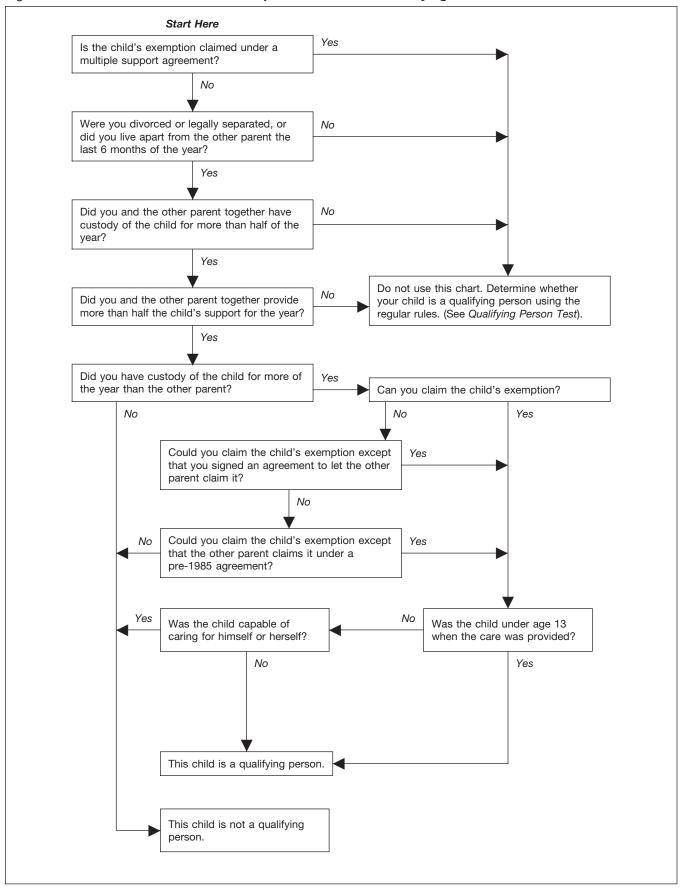
School. The term "school" includes elementary schools, junior and senior high schools, colleges, universities, and technical, trade, and mechanical schools. It does not include on-the-job training courses, correspondence schools, and night schools.

Work-Related Expense Test

Child and dependent care expenses must be work related to qualify for the credit. Expenses are considered work related only if both of the following are true.

- They allow you (and your spouse if you are married) to work or look for work.
- They are for a qualifying person's care.

Figure 34-B. Is a Child of Divorced or Separated Parents a Qualifying Person?



Working or Looking for Work

To be work related, your expenses must allow you to work or look for work. If you are married, generally both you and your spouse must work or look for work. Your spouse is treated as working during any month he or she is a full-time student or is physically or mentally not able to care for himself or herself.

Your work can be for others or in your own business or partnership. It can be either full time or part time.

Work also includes actively looking for work. However, if you do not find a job and have no earned income for the year, you cannot take this credit. See *Earned Income Test*, earlier.

Whether your expenses allow you to work or look for work depends on the facts. For example, the cost of a sitter while you and your spouse go out to eat is not normally a work-related expense.

An expense is not considered work related merely because you had it while you were working. The purpose of the expense must be to enable you to work.

Volunteer work. For this purpose, you are not considered to be working if you do unpaid volunteer work or volunteer work for a nominal salary.

Work for part of year. If you work or actively look for work during only part of the period covered by the expenses, then you must figure your expenses for each day. For example, if you work all year and pay care expenses of \$250 a month (\$3,000 for the year), all the expenses are work related. However, if you work or look for work for only 2 months and 15 days during the year and pay expenses of \$250 a month, your work-related expenses are limited to \$625 ($2^{1}/_{2}$ months \times \$250).

Payments while you are out sick. Do not count as work-related expenses amounts you pay for child and dependent care while you are off work because of illness. These amounts are not paid to allow you to work. This applies even if you get sick pay and are still considered an employee.

Care of a Qualifying Person

To be work related, your expenses must be to provide care for a qualifying person. You do not have to choose the least expensive way of providing the care.

Expenses are for the care of a qualifying person only if their main purpose is the person's well-being and protection.

Expenses for household services qualify if part of the services is for the care of qualifying persons. See *Household services*, later.

Expenses not for care. Expenses for care do not include amounts you pay for food, clothing, education, and entertainment. However, you can include small amounts paid for these items if they are incident to and cannot be separated from the cost of caring for the qualifying person.

Education. Expenses to attend first grade or a higher grade are not expenses for care. Do not use these expenses to figure your credit.

Example 1. You take your 3-year-old child to a nursery school that provides lunch and educational activities as a part of its preschool childcare service. You can count the total cost when you figure the credit.

Example 2. You place your 10-year-old child in a boarding school so you can work full time. Only the part of the boarding school expense that is for the care of your child is a work-related expense. You can count that part of the expense in figuring your credit if it can be separated from the cost of education. You cannot count any part of the amount you pay the school for your child's education.

Care outside your home. You can count the cost of care provided outside your home if the care is for your dependent under age 13 or any other qualifying person who regularly spends at least 8 hours each day in your home.

Dependent care center. You can count care provided outside your home by a dependent care center only if the center complies with all state and local regulations that apply to these centers.

A dependent care center is a place that provides care for more than six persons (other than persons who live there) and receives a fee, payment, or grant for providing services for any of those persons, even if the center is not run for profit.

Camp. The cost of sending your child to an overnight camp is not considered a work-related expense.

Transportation. The cost of getting a qualifying person from your home to the care location and back, or from the care location to school and back, is not considered a work-related expense. This includes the costs of bus, subway, taxi, or private car. Also, if you pay the transportation cost for the care provider to come to your home, you cannot count this cost as a work-related expense.

Household services. Expenses you pay for household services meet the work-related expense test if they are at least partly for the well-being and protection of a qualifying person.

Household services are ordinary and usual services done in and around your home that are necessary to run your home. They include the services of a housekeeper, maid, or cook. However, they do not include the services of a chaufeur, bartender, or gardener. See *Household Services* in Publication 503 for more information.

In this chapter, the term housekeeper refers to any household employee whose services include the care of a qualifying person.

Taxes paid on wages. The taxes you pay on wages for qualifying child and dependent care services are work-related expenses. See *Employment Taxes for Household Employers*, later.

Payments to Relatives

You can count work-related payments you make to relatives who are not your dependents, even if they live in your home. However, do not count any amounts you pay to:

- A dependent for whom you (or your spouse if you are married) can claim an exemption, or
- Your child who was under age 19 at the end of the year, even if he or she is not your dependent.

Joint Return Test

Generally, married couples must file a joint return to take the credit. However, if you are legally separated or living apart from your spouse, you may be able to file a separate return and still take the credit.

Legally separated. You are not considered married if you are legally separated from your spouse under a decree of divorce or separate maintenance. You are eligible to take the credit on a separate return.

Married and living apart. You are not considered married and are eligible to take the credit if all the following apply.

- 1. You file a separate return.
- 2. Your home is the home of a qualifying person for more than half the year.
- 3. You pay more than half the cost of keeping up your home for the year.
- 4. Your spouse does not live in your home for the last 6 months of the year.

Death of spouse. If your spouse died during the year and you do not remarry before the end of the year, you generally must file a joint return to take the credit. If you do remarry before the end of the year, the credit can be claimed on your deceased spouse's separate return.

Provider Identification Test

You must identify all persons or organizations that provide care for your child or dependent. Use Part I of Form 2441 or Schedule 2 (Form 1040A) to show the information.

Information needed. To identify the care provider, you must give the provider's:

- 1. Name,
- 2. Address, and
- 3. Taxpayer identification number.

If the care provider is an individual, the taxpayer identification number is his or her social security number or individual taxpayer identification number. If the care provider is an organization, then it is the employer identification number (EIN).

You do not have to show the taxpayer identification number if the care provider is one of certain tax-exempt organizations (such as a church or school). In this case, write "Tax-Exempt" in the space where the tax form calls for the number.

If you cannot provide all of the information or if the information you provide is incorrect you must be able to show that you used due diligence (discussed later) in trying to furnish the necessary information.

Getting the information. You can use Form W-10 to request the required information from the care provider. If you do not use Form W-10, you can get the information from:

- A copy of the provider's social security card.
- A copy of the provider's driver's license (in a state where the license includes the social security number),
- A copy of the provider's completed Form W-4 if he or she is your household employee.
- A copy of the statement furnished by your employer if the provider is your employer's dependent care plan, or
- 5. A letter or invoice from the provider if it shows the information.



You should keep this information with your tax records. Do not send Form W-10 (or other document containing

this information) to the Internal Revenue Service.

Due diligence. If the care provider information you give is incorrect or incomplete, your credit may not be allowed. However, if you can show that you used due diligence in trying to supply the information, you can still claim the credit.

You can show due diligence by getting and keeping the provider's completed Form W-10 or one of the other sources of information listed earlier. Care providers can be penalized if they do not provide this information to you or if they provide incorrect information.

Provider refusal. If the provider refuses to give you their identifying information, you should report whatever information you have (such as the name and address) on the form you use to claim the credit. Write "See page 2" in the columns calling for the information you do not have. On the bottom of page 2, explain that you requested the information from the care provider, but the provider did not give you the information. This statement will show that you used due diligence in trying to furnish the necessary information.

How To Figure the Credit

Your credit is a percentage of your work-related expenses. Your expenses are subject to the earned income limit and the dollar limit. The percentage is based on your adjusted gross income.

Figuring Total Work-Related Expenses

To figure the credit for 2004 work-related expenses, count only those you paid by December 31, 2004.

Expenses prepaid in an earlier year. If you pay for services before they are provided, you can count the prepaid expenses only in the year the care is received. Claim the expenses for the

later year as if they were actually paid in that later year.

Expenses not paid until the following year. Do not count 2003 expenses that you paid in 2004 as work-related expenses for 2004. You may be able to claim an additional credit for them on your 2004 return, but you must figure it separately. See *Payments for previous year's expenses* under *Amount of Credit* in Publication 503.



If you had expenses in 2004 that you did not pay until 2005, you cannot count them when figuring your 2004

credit. You may be able to claim a credit for them on your 2005 return.

Expenses reimbursed. If a state social services agency pays you a nontaxable amount to reimburse you for some of your child and dependent care expenses, you cannot count the expenses that are reimbursed as work-related expenses.

Example. You paid work-related expenses of \$3,000. You are reimbursed \$2,000 by a state social services agency. You can use only \$1,000 to figure your credit.

Medical expenses. Some expenses for the care of qualifying persons who are not able to care for themselves may qualify as work-related expenses and also as medical expenses. You can use them either way, but you cannot use the same expenses to claim both a credit and a medical expense deduction.

If you use these expenses to figure the credit and they are more than the earned income limit or the dollar limit, discussed later, you can add the excess to your medical expenses. However, if you use your total expenses to figure your medical expense deduction, you cannot use any part of them to figure your credit.



Amounts excluded from your income under your employer's dependent care benefits plan cannot be used to claim a

medical expense deduction.

Dependent Care Benefits

If you receive dependent care benefits, your dollar limit for purposes of the credit may be reduced. See *Reduced Dollar Limit*, later. But, even if you cannot take the credit, you may be able to take an exclusion or deduction for the dependent care benefits.

Dependent care benefits. Dependent care benefits include:

- Amounts your employer pays directly to either you or your care provider for the care of your qualifying person while you work, and
- The fair market value of care in a day-care facility provided or sponsored by your employer.

Your salary may have been reduced to pay for these benefits. If you received benefits, they should be shown on your W-2 form. See *Statement for employee*, later.

Exclusion or deduction. If your employer provides dependent care benefits under a qualified plan, you may be able to exclude these benefits from your income. Your employer can tell you whether your benefit plan qualifies.

If you are self-employed and receive benefits from a qualified dependent care benefit plan, you are treated as both employer and employee. Therefore, you would not get an exclusion from wages but instead a deduction on Schedule C (Form 1040), line 14; Schedule E (Form 1040), line 18; or Schedule F (Form 1040), line 17. Partnerships would report a separately-stated deduction on Schedule K-1 (Form 1065), line 11, that you enter on Schedule E (Form 1040), line 28.

If your plan qualifies, you must complete Part III of either Form 2441 or Schedule 2 (Form 1040A) to claim the exclusion or deduction. You cannot use Form 1040EZ.

The amount you can exclude or deduct is limited to the smallest of:

- 1. The total amount of dependent care benefits you received during the year,
- 2. The total amount of qualified expenses you incurred during the year,
- 3. Your earned income,
- 4. Your spouse's earned income, or
- 5. \$5,000 (\$2,500 if married filing separately).

The definition of earned income for this purpose is not exactly the same as the definition for the credit. See the instructions for Form 2441 or Schedule 2 (Form 1040A).

Statement for employee. Your employer must give you a Form W-2 (or similar statement) showing in box 10 the total amount of dependent care benefits provided to you during the year under a qualified plan. Your employer will also include any dependent care benefits over \$5,000 in your wages shown on your Form W-2 in box 10.

Forfeitures. Forfeitures are amounts credited to your dependent care benefit account (flexible spending account) and included in the amount shown on your Form W-2 in box 10, but not received because you did not incur the expense. When figuring your exclusion, subtract any forfeitures from the total dependent care benefits reported by your employer. To do this, enter the forfeited amount on line 13 of Form 2441 or Schedule 2 (Form 1040A).



Forfeitures do not include amounts that you expect to receive in the future.

Effect of exclusion. If you exclude dependent care benefits from your income, the amount of the excluded benefits:

- Is not included in your work-related expenses, and
- 2. Reduces the dollar limit, discussed later.

Earned Income Limit

The amount of work-related expenses you use to figure your credit cannot be more than:

- 1. Your earned income for the year if you are single at the end of the year, or
- The smaller of your or your spouse's earned income for the year if you are married at the end of the year.

Earned income is defined under *Earned Income Test*, earlier.



For purposes of item (2), use your spouse's earned income for the entire year, even if you were married for only

part of the year.

Separated spouse. If you are legally separated or married and living apart from your spouse (as described under *Joint Return Test*, earlier), you are not considered married for purposes of the earned income limit. Use only your income in figuring the earned income limit.

Surviving spouse. If your spouse died during the year and you file a joint return as a surviving spouse, you are not considered married for purposes of the earned income limit. Use only your income in figuring the earned income limit.

Community property laws. You should disregard community property laws when you figure earned income for this credit.

Student-spouse or spouse not able to care for self. Your spouse who is either a full-time student or not able to care for himself or herself is treated as having earned income. His or her earned income for each month is considered to be at least \$250 if there is one qualifying person in your home, or at least \$500 if there are two or more.

Spouse works. If your spouse works during that month, use the higher of \$250 (or \$500) or his or her actual earned income for that month.

Spouse qualifies for part of month. If your spouse is a full-time student or not able to care for himself or herself for only part of a month, the full \$250 (or \$500) still applies for that month.

Both spouses qualify. If, in the same month, both you and your spouse are either full-time students or not able to care for yourselves, only one spouse can be considered to have this earned income of \$250 (or \$500) for that month.

Dollar Limit

There is a dollar limit on the amount of your work-related expenses you can use to figure the credit. This limit is \$3,000 for one qualifying person, or \$6,000 for two or more qualifying persons.



If you paid work-related expenses for the care of two or more qualifying persons, the \$6,000 limit does not need to

be divided equally among them. For example, if your work-related expenses for the care of one qualifying person are \$3,200 and your work-related expenses for another qualifying person are \$2,800, you can use the total, \$6,000, when figuring the credit.

Yearly limit. The dollar limit is a yearly limit. The amount of the dollar limit remains the same no matter how long, during the year, you have a qualifying person in your household. Use the \$3,000 limit if you paid work-related expenses for the care of one qualifying person at any time during the year. Use \$6,000 if you paid work-related expenses for the care of more than one qualifying person at any time during the year.

Reduced Dollar Limit

If you received dependent care benefits that you exclude or deduct from your income, you must subtract that amount from the dollar limit that applies to you. Your reduced dollar limit is figured on lines 28 through 32 of Form 2441 or lines 24 through 28 of Schedule 2 (Form 1040A). See *Dependent Care Benefits*, earlier, for information on excluding or deducting these benefits.

Example. George is a widower with one child and earns \$24,000 a year. He pays work-related expenses of \$2,900 for the care of his 4-year-old child and qualifies to claim the credit for child and dependent care expenses. His employer pays an additional \$1,000 under a dependent care benefit plan. This \$1,000 is excluded from George's income.

Although the dollar limit for his work-related expenses is \$3,000 (one qualifying person), George figures his credit on only \$2,000 of the \$2,900 work-related expenses he paid. This is because his dollar limit is reduced as shown next.

George's Reduced Dollar Limit

1)	Maximum allowable expenses	
,	for one qualifying person	\$3,000
2)	Minus: Dependent care benefits	
	George excludes from income	-1,000
3)	Reduced dollar limit on	
	expenses George can use for	
	the credit	\$2,000

Amount of Credit

To determine the amount of your credit, multiply your work-related expenses (after applying the earned income and dollar limits) by a percentage. This percentage depends on your adjusted gross income shown on Form 1040, line 37, or Form 1040A, line 22. The following table shows the percentage to use based on adjusted gross income.

IF your adjusted gross		THEN		
income is:		the		
		But not	percentage	
Ov	er	over	is:	
\$	0	\$15,000	35%	
15,	000	17,000	34%	
17,	000	19,000	33%	
19,	000	21,000	32%	
21,	000	23,000	31%	
23,	000	25,000	30%	
25,	000	27,000	29%	

27,000	29,000	28%
29,000	31,000	27%
31,000	33,000	26%
33,000	35,000	25%
35,000	37,000	24%
37,000	39,000	23%
39,000	41,000	22%
41,000	43,000	21%
43,000	No limit	20%

How To Claim the Credit

To claim the credit, you can file Form 1040 or Form 1040A. You cannot claim the credit on Form 1040EZ.

Form 1040. You must complete Form 2441 and attach it to your Form 1040. Enter the credit on Form 1040, line 47. An example of a filled-in Form 2441 is at the end of this chapter.

Form 1040A. You must complete Schedule 2 (Form 1040A) and attach it to your Form 1040A. Enter the credit on your Form 1040A, line 29.

Limit on credit. The amount of credit you can claim is limited to the amount of your regular tax (after reduction by any allowable foreign tax credit) plus your alternative minimum tax, if any. For more information, see the instructions for Form 2441 or Schedule 2 (Form 1040A).

Tax credit not refundable. You cannot get a refund for any part of the credit that is more than this limit.



Recordkeeping. You should keep records of your work-related expenses. Also, if your dependent or spouse is

not able to care for himself or herself, your records should show both the nature and the length of the disability. Other records you should keep to support your claim for the credit are described earlier under *Provider Identification Test*.

Employment Taxes for Household Employers

If you pay someone to come to your home and care for your dependent or spouse, you may be a household employer. If you are a household employer, you will need an employer identification number (EIN) and you may have to pay employment taxes. If the individuals who work in your home are self-employed, you are not liable for any of the taxes discussed in this section. Self-employed persons who are in business for Self-employed are not household employees. Usually, you are not a household employer if the person who cares for your dependent or spouse does so at his or her home or place of business.

If you use a placement agency that exercises control over what work is done and how it will be done by a babysitter or companion who works in your home, that person is not your employee. This control could include providing rules of conduct and appearance and requiring regular reports. In this case, you do not have to pay employment taxes. But, if an agency merely gives you a list of sitters and you hire one from that list, the sitter may be your employee.

If you have a household employee you may be subject to:

- 1. Social security and Medicare taxes,
- 2. Federal unemployment tax, and
- 3. Federal income tax withholding.

Social security and Medicare taxes are generally withheld from the employee's pay and matched by the employer. Federal unemployment (FUTA) tax is paid by the employer only and provides for payments of unemployment compensation to workers who have lost their jobs. Federal income tax is withheld from the employee's total pay if the employee asks you to do so and you agree.

For more information on a household employer's tax responsibilities, see Publication 926 and Schedule H (Form 1040) and its instructions

State employment tax. You may also have to pay state unemployment tax. Contact your state

unemployment tax office for information. You should also find out whether you need to pay or collect other state employment taxes or carry workers' compensation insurance. A list of state employment tax agencies, including addresses and phone numbers, is in Publication 926.

Example

The following example shows how to figure the credit for child and dependent care expenses for two children when employer-provided dependent care benefits are involved. The filled-in Form 2441 is shown at the end of this chapter.

Illustrated example. Joan Thomas is divorced and has two children, ages 3 and 9. She works at ACME Computers. Her adjusted gross income (AGI) is \$29,000, and the entire amount is earned income.

Joan's younger child (Susan) stays at her employer's on-site childcare center while she works. The benefits from this childcare center qualify to be excluded from her income. Her employer reports the value of this service as \$3,000 for the year. This \$3,000 is shown in her Form W-2 in box 10 but is not included in taxable wages in box 1.

A neighbor cares for Joan's older child (Seth) after school, on holidays, and during the summer. Joan pays her neighbor \$2,400 for this care.

Joan figures her credit on Form 2441 as follows.

1)	Work-related expenses Joan	
,	paid	\$2,400
2)	Dollar limit (2 or more qualified individuals)	\$6,000
3)	Minus: Dependent care benefits	
4\	excluded from Joan's income	<u>-3,000</u>
4) 5)	Reduced dollar limit Lesser of expenses paid	\$3,000
٥)	(\$2,400) or dollar limit (\$3,000)	\$2,400
6)	Percentage for AGI of \$29,000	28%(.28)
7)	Multiply the amount on line 5 by	
	the percentage on line 6 (\$2,400 x .28)	\$ 672
8)	Enter the amount from Form	Ψ012
-,	1040, line 45	\$1,376
9)	Enter the amount from Form	0
10)	1040, line 46	1.376
11)	Credit	1,370
- /	(Enter the smaller of line 7 or	
	line 10)	\$672

Form **2441**

Child and Dependent Care Expenses

► Attach to Form 1040.

► See separate instructions.

OMB No. 1545-0068

2004

Attachment
Sequence No. 21

Department of the Treasury Internal Revenue Service (9

> See separate instructions

Name(s) shown on Form 1040

Joan Thomas

Your social security number

559 | 00 | 3436

Before you begin: You need to understand the following terms. See Definitions on page 1 of the instructions. Qualifying Person(s) Qualified Expenses Dependent Care Benefits Part I Persons or Organizations Who Provided the Care—You must complete this part. (If you need more space, use the bottom of page 2.) (a) Care provider's (b) Address (c) Identifying number (d) Amount paid 1 (number, street, apt. no., city, state, and ZIP code) name (SSN or EIN) (see instructions) 12 Ash Avenue Hometown, TX 75240 Pat Green 240-00-3811 2,400 ACME Computers Complete only Part II below. No Did you receive dependent care benefits? Complete Part III on the back next. Yes Caution. If the care was provided in your home, you may owe employment taxes. See the instructions for Form 1040, line 61. Part II Credit for Child and Dependent Care Expenses Information about your qualifying person(s). If you have more than two qualifying persons, see the instructions. (a) Qualifying person's name (c) Qualified expenses you (b) Qualifying person's social incurred and paid in 2004 for the person listed in column (a) security number 559:00: 2,400 Thomas Thomas Susan Add the amounts in column (c) of line 2. Do not enter more than \$3,000 for one qualifying person or \$6,000 for two or more persons. If you completed Part III, enter the amount from 2,400 3 29,000 4 Enter your **earned income**. See instructions If married filing jointly, enter your spouse's earned income (if your spouse was a student 5 29,000 or was disabled, see the instructions); all others, enter the amount from line 4 6 Enter the **smallest** of line 3, 4, or 5 2,400 Enter the amount from Form 1040, line 37 Enter on line 8 the decimal amount shown below that applies to the amount on line 7 If line 7 is: If line 7 is: **But not Decimal** But not Decimal Over Over amount is amount is over over \$29,000—31,000 .27 \$0-15.000 .35 15,000—17,000 .34 31,000-33,000 .26 17,000—19,000 .33 33,000-35,000 .25 8 X • 28 19,000-21,000 .32 35,000-37,000 .24 21,000-23,000 .31 37,000-39,000 .23 .22 23,000-25,000 .30 39,000-41,000 25,000-27,000 .29 41,000-43,000 .21 27,000-29,000 .28 43,000-No limit .20 Multiply line 6 by the decimal amount on line 8. If you paid 2003 expenses in 2004, see 9 672 1,376 10 Enter the amount from Form 1040, line 45, minus any amount on Form 1040, line 46. Credit for child and dependent care expenses. Enter the smaller of line 9 or line 10 672 here and on Form 1040, line 47.

Form 2441 (2004) Page **2**

Pa	Telli Dependent Care Benefits		
12			
	received as an employee should be shown in box 10 of your Form(s) W-2. Do not include		
	amounts reported as wages in box 1 of Form(s) W-2. If you were self-employed or a partner,		
	include amounts you received under a dependent care assistance program from your sole	12	3,000
	proprietorship or partnership	13	3,000
13	Enter the amount forfeited, if any (see the instructions)	14	3,000
14	Subtract line 13 from line 12	14	3,000
15	Enter the total amount of qualified expenses incurred		
	in 2004 for the care of the qualifying person(s) 15 5,400	-	
16	Enter the smaller of line 14 or 15	-	
17	Enter your earned income. See instructions 17 29,000	-	
18	Enter the amount shown below that applies to you.		
	If married filing jointly, enter your spouse's earned income (if your spouse was a student or was disabled, see the instructions for line 5).		
	• If married filing separately, see the	-	
	instructions for the amount to enter.		
	All others, enter the amount from line 17.		
	Enter the smallest of line 16, 17, or 18		
19	Enter the smallest of line 10, 17, or 10	-	
20	Enter the amount from line 12 that you received from your sole proprietorship or	20	-0-
	partnership. If you did not receive any such amounts, enter -0	20	-0-
21	Subtract line 20 from line 14		
22	Enter \$5,000 (\$2,500 if married filing separately and you were required to enter your spouse's earned income on line 18)	22	5,000
23	Deductible benefits. Enter the smallest of line 19, 20, or 22. Also, include this amount		
	on the appropriate line(s) of your return (see the instructions)	23	-0-
24	Enter the smaller of line 19 or 22	-	
25	Enter the amount from line 23		7.000
26	Excluded benefits. Subtract line 25 from line 24. If zero or less, enter -0	26	3,000
27	Taxable benefits. Subtract line 26 from line 21. If zero or less, enter -0 Also, include this amount on Form 1040, line 7. On the dotted line next to line 7, enter "DCB"	27	-0-
	To claim the child and dependent care		
	credit, complete lines 28–32 below.		
	,		
28	Enter \$3,000 (\$6,000 if two or more qualifying persons)	28	6,000
29	Add lines 23 and 26	29	3,000
30	Subtract line 29 from line 28. If zero or less, stop. You cannot take the credit.		
	Exception. If you paid 2003 expenses in 2004, see the instructions for line 9	30	3,000
31	Complete line 2 on the front of this form. Do not include in column (c) any benefits shown on		
	line 29 above. Then, add the amounts in column (c) and enter the total here	31	2,400
32	Enter the smaller of line 30 or 31. Also, enter this amount on line 3 on the front of this		
	form and complete lines 4–11	32	2,400

Form **2441** (2004)

35.

Credit for the Elderly or the Disabled

Introduction

If you qualify, the law provides a number of credits that can reduce the tax you owe for a year. One of these credits is the credit for the elderly or the disabled.

This chapter explains:

- Who qualifies for the credit for the elderly or the disabled, and
- · How to figure this credit.

You may be able to take this credit if you are:

- Age 65 or older, or
- · Retired on permanent and total disability.

Useful Items

You may want to see:

Publication

- □ 524 Credit for the Elderly or the Disabled
- ☐ 554 Older Americans' Tax Guide
- ☐ 967 The IRS Will Figure Your Tax

Forms (and Instructions)

- □ Schedule 3 (Form 1040A) Credit for the Elderly or the Disabled for Form 1040A Filers
- ☐ Schedule R (Form 1040) Credit for the Elderly or the Disabled

Can You Take the Credit?

You can take the credit for the elderly or the disabled if you meet both of the following requirements.

- You are a qualified individual.
- Your income is not more than certain limits.

You can use Figure 35-A and Figure 35-B as guides to see if you qualify.

Use Figure 35-A first to see if you are a qualified individual. If you are, go to Figure 35-B to make sure your income is not too high to take the credit.



You can take the credit only if you file Form 1040 or Form 1040A. You cannot take the credit if you file Form 1040EZ.

Qualified Individual

You are a qualified individual for this credit if you are a U.S. citizen or resident and either of the following applies.

- 1. You were age 65 or older at the end of 2004.
- You were under age 65 at the end of 2004 and all three of the following statements are true.
 - a. You retired on permanent and total disability (explained later).
 - b. You received taxable disability income for 2004.
 - c. On January 1, 2004, you had not reached mandatory retirement age (defined later under *Disability income*).

Age 65. You are considered to be age 65 on the day before your 65th birthday. Therefore, if you were born on January 1, 1940, you are considered to be age 65 at the end of 2004.

U.S. Citizen or Resident

You must be a U.S. citizen or resident (or be treated as a resident) to take the credit. Generally, you cannot take the credit if you were a nonresident alien at any time during the tax year.

Exceptions. You may be able to take the credit if you are a nonresident alien who is married to a U.S. citizen or resident at the end of the tax year and you and your spouse choose to treat you as a U.S. resident. If you make that choice, both you and your spouse are taxed on your worldwide income.

If you were a nonresident alien at the beginning of the year and a resident at the end of the year, and you were married to a U.S. citizen or resident at the end of the year, you may be able to choose to be treated as a U.S. resident for the entire year. In that case, you may be allowed to take the credit. For information on these choices, see chapter 1 of Publication 519, U.S. Tax Guide for Aliens.

Married Persons

Generally, if you are married at the end of the tax year, you and your spouse must file a joint return to take the credit. However, if you and your spouse did not live in the same household at any time during the tax year, you can file either joint or separate returns and still take the credit.

Head of household. You can file as head of household and qualify to take the credit, even if your spouse lived with you during the first 6 months of the year, if you meet all the tests. See *Head of Household* in chapter 2 for the tests you must meet.

Under Age 65

If you are under age 65 at the end of 2004, you can qualify for the credit only if you are retired on permanent and total disability. You are retired on permanent and total disability if:

- You were permanently and totally disabled when you retired, and
- You retired on disability before the close of the tax year.

Even if you do not retire formally, you are considered retired on disability when you have stopped working because of your disability.

If you retired on disability before 1977, and were not permanently and totally disabled at the time, you can qualify for the credit if you were permanently and totally disabled on January 1, 1976, or January 1, 1977.



You are considered to be under age 65 at the end of 2004 if you were born after January 1, 1940.

Permanent and total disability. You are permanently and totally disabled if you cannot engage in any substantial gainful activity because of your physical or mental condition. A physician must certify that the condition has lasted or can be expected to last continuously for 12 months or more, or that the condition can be expected to result in death. See *Physician's statement*, later.

Substantial gainful activity. Substantial gainful activity is the performance of significant duties over a reasonable period of time while working for pay or profit, or in work generally done for pay or profit. Full-time work (or part-time work done at your employer's convenience) in a competitive work situation for at least the minimum wage conclusively shows that you are able to engage in substantial gainful activity

Substantial gainful activity is not work you do to take care of yourself or your home. It is not unpaid work on hobbies, institutional therapy or training, school attendance, clubs, social programs, and similar activities. However, doing this kind of work may show that you are able to engage in substantial gainful activity.

The fact that you have not worked for some time is not, of itself, conclusive evidence that you cannot engage in substantial gainful activity.

Sheltered employment. Certain work offered at qualified locations to physically or mentally impaired persons is considered sheltered employment. These qualified locations are in sheltered workshops, hospitals and similar institutions, homebound programs, and Department of Veterans Affairs (VA) sponsored homes.

Compared to commercial employment, pay is lower for sheltered employment. Therefore, one usually does not look for sheltered employment if he or she can get other employment. The fact that one has accepted sheltered employment is not proof of that person's ability to engage in substantial gainful activity.

Physician's statement. If you are under age 65, you must have your physician complete a statement certifying that you were permanently and totally disabled on the date you retired. You can use the statement in the instructions for Schedule R (Form 1040) or Schedule 3 (Form 1040A).

Table 35-1. Initial Amounts

IF your filing status is	THEN enter on line 10 of Schedule R (Form 1040) or Schedule 3 (Form 1040A)
Single, head of household, or qualifying widow(er) with dependent child and, by the end of 2004, you were	
• 65 or older	\$5,000
 under 65 and retired on permanent and total disability¹	\$5,000
Married filing a joint return and by the end of 2004	
both of you were 65 or older	\$7,500
 both of you were under 65 and one of you retired on permanent and total disability¹	\$5,000
 both of you were under 65 and both of you retired on permanent and total disability²	\$7,500
 one of you was 65 or older, and the other was under 65 and retired on permanent and total disability³ 	\$7,500
 one of you was 65 or older, and the other was under 65 and not retired on permanent and total disability 	\$5,000
Married filing a separate return and you did not live with your spouse at any time during the year and, by the end of 2004, you were	
• 65 or older	\$3,750
under 65 and retired on permanent and total disability ¹	\$3,750

¹Amount cannot be more than the taxable disability income.

You do not have to file this statement with your Form 1040 or Form 1040A, but you must keep it for your records.

Veterans. If the Department of Veterans Affairs (VA) certifies that you are permanently and totally disabled, you can substitute VA Form 21-0172, Certification of Permanent and Total Disability, for the physician's statement you are required to keep. VA Form 21-0172 must be signed by a person authorized by the VA to do so. You can get this form from your local VA regional office.

Physician's statement obtained in earlier year. If you got a physician's statement in an earlier year and, due to your continued disabled condition, you were unable to engage in any substantial gainful activity during 2004, you may not need to get another physician's statement for 2004. For a detailed explanation of the conditions you must meet, see the instructions for Part II of Schedule R (Form 1040) or Schedule 3 (Form 1040A). If you meet the required conditions, check the box on line 2 of Part II of Schedule R (Form 1040) or Schedule 3 (Form 1040A).

If you checked box 4, 5, or 6 in Part I of either Schedule R or Schedule 3, enter, in the space above the box on line 2 in Part II, the first name(s) of the spouse(s) for whom the box is checked.

Disability income. If you are under age 65, you can qualify for the credit only if you have taxable disability income. Disability income must meet both of the following requirements.

- It must be paid under your employer's accident or health plan or pension plan.
- It must be included in your income as wages (or payments instead of wages) for the time you are absent from work because of permanent and total disability.

Payments that are not disability income.

Any payment you receive from a plan that does not provide for disability retirement is not disability income. Any lump-sum payment for accrued annual leave that you receive when you retire on disability is a salary payment and is not disability income.

For purposes of the credit for the elderly or the disabled, disability income does not include amounts you receive after you reach mandatory retirement age. Mandatory retirement age is the age set by your employer at which you would have had to retire, had you not become disabled.

Income Limits

To determine if you can claim the credit, you must consider two income limits. The first limit is the amount of your adjusted gross income (AGI). The second limit is the amount of nontaxable social security and other nontaxable pensions you received. The limits are shown in Figure 35-B, later.

If both your AGI and nontaxable pensions are less than the income limits, you may be able to claim the credit. See *Figuring the Credit*, next.



If either your AGI or your nontaxable pensions are equal to or more than the income limits, you cannot take the

Figuring the Credit

You can figure the credit yourself (see the explanation that follows) or the IRS will figure it for you. See *Credit Figured for You*, later.

Figuring the credit yourself. If you figure the credit yourself, fill out the front of either Schedule R (if you are filing Form 1040) or Schedule 3 (if you are filing Form 1040A). Next, fill out Part III of either Schedule R or Schedule 3.



There are four steps in Part III to determine the amount of your credit:

- Determine your initial amount (lines 10 12).
- Total any nontaxable social security and certain other nontaxable pensions and disability benefits you received (lines 13a, 13b, and 13c).
- 3. Determine your excess adjusted gross income (lines 14 17).
- Determine your credit (lines 18-24 of Schedule R or lines 18 - 22 of Schedule 3).

These steps are discussed in more detail next.

Step 1. Determine Initial Amount

To figure the credit, you must first determine your initial amount. See Table 35-1.

Initial amounts for persons under age 65. If you are a qualified individual under age 65, your initial amount cannot be more than your taxable disability income.

Step 2. Total Certain Nontaxable Pensions and Benefits

Step 2 is to figure the total amount of nontaxable social security and certain other nontaxable payments you received during the year. (See *Nontaxable payments*, later.)

Enter these nontaxable payments on lines 13a or 13b, and total them on line 13c. If you are married filing a joint return, you must enter the combined amount of nontaxable payments both you and your spouse receive.



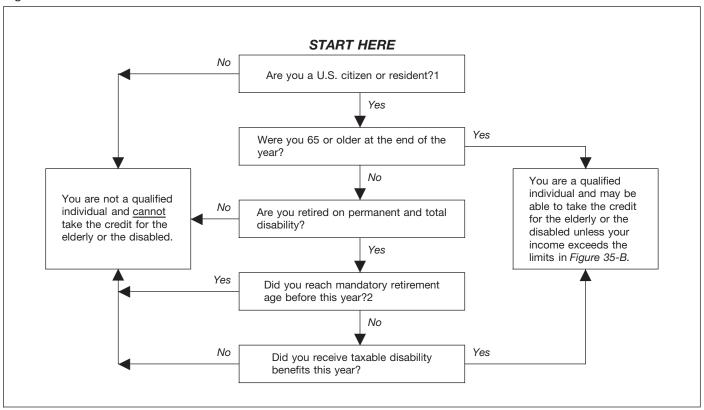
Worksheets are provided in the Form 1040 or Form 1040A instructions to help you determine if any part of your

social security benefits (or equivalent railroad retirement benefits) is taxable.

²Amount cannot be more than your combined taxable disability income.

³Amount is \$5,000 plus the taxable disability income of the spouse under age 65, but not more than \$7,500.

Figure 35-A. Are You a Qualified Individual?



Ilf you were a nonresident alien at any time during the tax year and were married to a U.S. citizen or resident at the end of the tax year, see U.S. Citizen or Resident under Qualified Individual. If you and your spouse choose to treat you as a U.S. resident, answer "yes" to this question.

2Mandatory retirement age is the age set by your employer at which you would have been required to retire, had you not become disabled.

Figure 35-B. Income Limits

	THEN even if you qualify (see Figure 35-A), you CANNOT take the credit if		
IF your filing status	Your adjusted gross income (AGI)* is equal to or more than	OR the total of your nontaxable social security and other nontaxable pension(s) is equal to or more than	
single, head of household, or qualifying widow(er) with dependent child	\$17,500	\$5,000	
married filing a joint return and both spouses qualify in Figure 35-A	\$25,000	\$7,500	
married filing a joint return and only one spouse qualifies in Figure 35-A	\$20,000	\$5,000	
married filing a separate return and you did not live with your spouse at any time during the year	\$12,500	\$3,750	

^{*}AGI is the amount on Form 1040A, line 22, or Form 1040, line 37.

Instructions for Physician's Statement

Taxpayer

If you retired after 1976, enter the date you retired in the space provided on the statement below.

Physician

A person is permanently and totally disabled if **both** of the following apply:

- **1.** He or she cannot engage in any substantial gainful activity because of a physical or mental condition, and
- **2.** A physician determines that the disability has lasted or can be expected to last continuously for at least a year or can lead to death.

	Physician's Statement (keep for your records)		
I certify that	Helen A. White		
	Name	of disabled person	
		976, or January 1, 1977, OR was per 976, enter the date retired. <i>Novem</i>	
Physician: Sign yo	ur name on either A or B below.		
A The disability ha	as lasted or can be expected to last east a year	t	
		Physician's signature	Date
B There is no reasonable probability that the disable condition will ever improve		d Juanita D. Doctor	2/7/05
	•	Physician's signature	Date
Physician's name		Physician's address	
Juanita D.	Doctor	1900 Green St., Hometown, M	D 20000

Nontaxable payments. Include the following nontaxable payments in the amounts you enter on lines 13a and 13b.

Nontaxable social security payments. This
is the nontaxable part of the amount of
benefits shown in box 5 of Form SSA-1099,
which includes disability benefits, before
deducting any amounts withheld to pay
premiums on supplementary Medicare insurance, and before any reduction because
of receipt of a benefit under workers' compensation.

Do not include a lump-sum death benefit payment you may receive as a surviving spouse, or a surviving child's insurance benefit payments you may receive as a guardian.

- Social security equivalent part of tier 1 railroad retirement pension payments that is not taxed. This is the nontaxable part of the amount of benefits shown in box 5 of Form RRB-1099.
- Nontaxable pension or annuity payments or disability benefits that are paid under a law administered by the Department of Veterans Affairs (VA).

Do not include amounts received as a pension, annuity, or similar allowance for personal injuries or sickness resulting from active service in the armed forces of any country or in the National Oceanic and Atmospheric Administration, or the Public Health Service, or as a disability annuity under section 808 of the Foreign Service Act of 1980.

 Pension or annuity payments or disability benefits that are excluded from income under any provision of federal law other than the Internal Revenue Code.

Do not include amounts that are a return of your cost of a pension or annuity. These amounts do not reduce your initial amount.



You should be sure to take into account all of the nontaxable amounts you receive. These amounts are verible IDS through information surplied by

fied by the IRS through information supplied by other government agencies.

Step 3. Determine Excess Adjusted Gross Income

You also must reduce your initial amount by your excess adjusted gross income. Figure your excess adjusted gross income on lines 14 through 17.

You figure your excess adjusted gross income as follows:

- Subtract from your adjusted gross income (line 37 of Form 1040 or line 22 of Form 1040A) the amount shown for your filing status in the following list:
 - a. \$7,500 if you are single, a head of household, or a qualifying widow(er) with a dependent child,
 - b. \$10,000 if you are married filing a joint return, or
 - c. \$5,000 if you are married filing a separate return and you and your spouse did not live in the same household at any time during the tax year.
- 2. Divide the result of (1) by 2.

Step 4. Determine Your Credit

To determine if you can take the credit, you must add the amounts you figured in Step 2 and Step 3.

IF the total of Steps 2 and 3 is	THEN		
Equal to or more than the amount in Step 1	You cannot take the credit.		
Less than the amount in Step 1	You can take the credit.		

Figuring the credit. If you can take the credit, subtract the total of Step 2 and Step 3 from the amount in Step 1 and multiply the result by 15%.

In certain cases, the amount of your credit may be limited. See *Limit on credit*, later.

Example. You are 66 years old and your spouse is 64. Your spouse is not disabled. You file a joint return on Form 1040. Your adjusted gross income is \$14,630. Together you received \$3,200 from social security, which was nontaxable. You figure the credit as follows:

1) Initial amount	\$5,000
Subtract the total of:	
 a) Nontaxable social security 	
and other nontaxable	
pensions \$3,200)
b) Excess adjusted gross	
income	
$[(\$14,630 - \$10,000) \div 2] \dots 2,315$	5,515
3) Balance (Not less than -0-)	-0-
4) Credit	-0-

You cannot take the credit since your nontaxable social security (line 2a) plus your excess adjusted gross income (line 2b) is more than your amount on line 1.

Limit on credit. The amount of credit you can claim may be limited.

Figure any limit on your credit on lines 21–24 of Schedule R or lines 21–22 of Schedule 3.

Credit Figured for You

If you choose to have the Internal Revenue Service (IRS) figure the credit for you, read the following discussion for the form you will file (Form 1040 or 1040A). If you want the IRS to figure your tax, see chapter 32.

Form 1040. If you want the IRS to figure your credit, see *Form 1040 Line Entries* under *Tax Figured by IRS* in chapter 32.

Form 1040A. If you want the IRS to figure your credit, see *Form 1040A Line Entries* under *Tax Figured by IRS* in chapter 32.

Examples

The following examples illustrate the credit for the elderly or the disabled. The initial amounts are taken from Table 35-1, shown earlier.

Example 1. James Davis is 58 years old, single, and files Form 1040A. In 1998 he retired on permanent and total disability, and he is still permanently and totally disabled. He got the required physician's statement in 1998, and kept it with his records. His physician signed on line B of the statement. This year James checks the box in Part II of Schedule 3. He does not need to get another statement for 2004.

He received the following income for the year:

Nontaxable social security	\$1,500
Interest (taxable)	100
Taxable disability pension	11.400

James' adjusted gross income is \$11,500 (\$11,400 + \$100). He figures the credit on Schedule 3 as follows:

Scl	hedule 3 as follows:
1)	Initial amount
2)	Taxable disability pension 11,400
3)	Smaller of (1) or (2) 5,000
4)	Subtract the total of:
	a) Nontaxable disability
	benefits (social security) \$1,500
	b) Excess adjusted gross
	income
	$[(\$11,500 - \$7,500) \div 2] \dots 2,000 3,500$
5)	Balance (Not less than -0-) 1,500
6)	Multiply line 5 by 15% (.15)
7)	Enter the amount from

358

Form 1040A, line 28.

8) Enter any amounts from
Form 1040A, line 29....
9) Subtract line 8 from line 7
358
10) Credit
(Enter the smaller of line 6
or line 9) \$225

His credit is \$225. He enters \$225 on line 30 of Form 1040A. The Schedule 3 for James Davis is not shown.

Example 2. William White is 53. His wife Helen is 49. William had a stroke 3 years ago and retired on permanent and total disability. He is still permanently and totally disabled because of the stroke. In November of last year, Helen was injured in an accident at work and retired on permanent and total disability.

William received nontaxable social security disability benefits of \$3,000 during the year and a taxable disability pension of \$6,000. Helen earned \$9,200 from her job and received a taxable disability pension of \$1,000. Their joint return on Form 1040 shows adjusted gross income of \$16,200 (\$6,000 + \$9,200 + \$1,000).

Helen got her doctor to complete the physician's statement in the instructions for Schedule R. Helen is not required to include the statement with her return for the year, but she must keep it for her records.

William got a physician's statement for the year he had the stroke. His doctor had signed on line B of that physician's statement to certify that William was permanently and totally disabled. William has kept the physician's statement with his records. He checks the box in Part II of Schedule R and writes his first name in the space above line 2.

William and Helen use Schedule R to figure their \$31 credit for the elderly or the disabled. They attach Schedule R to their joint return and enter \$31 on line 48 of Form 1040. See their filled-in Schedule R and Helen's filled-in physician's statement on the previous three pages.

Schedule R (Form 1040)

Part I

Married filing separately

Credit for the Elderly or the Disabled

OMB No. 1545-0074 Attachment

Department of the Treasury
Service Service (99)

► Attach to Form 1040.

► See Instructions for Schedule R (Form 1040).

Sequence No. 16

Name(s) shown on Form 1040 William M. White and Helen A. White Your social security number 220 00 3333

You may be able to take this credit and reduce your tax if by the end of 2004:

In most cases, the IRS can figure the credit for you. See page R-1.

Check the Box for Your Filing Status and Age

- You were age 65 or older or You were under age 65, you retired on permanent and total disability, and you received taxable disability income.
- But you must also meet other tests. See page R-1.

If your filing status is:	Ar	nd by the end of 2004:	Check or	nly c	ne box
Single, Head of household, or Qualifying widow(er)	1 2	You were 65 or older			
	3	Both spouses were 65 or older		3	
	4	Both spouses were under 65, but only one spouse repermanent and total disability			
Married filing jointly	5	Both spouses were under 65, and both retired on permanent disability			
	6	One spouse was 65 or older, and the other spouse was und retired on permanent and total disability		6	
	7	One spouse was 65 or older, and the other spouse was und	er 65 and		

not retired on permanent and total disability

You were 65 or older and you lived apart from your spouse for all of

You were under 65, you retired on permanent and total disability, and you lived apart from your spouse for all of 2004

Did you check	Yes	Skip Part II and complete Part III on back.
box 1, 3, 7, or 8?	No	Complete Parts II and III.

Part II Statement of Permanent and Total Disability (Complete only if you checked box 2, 4, 5, 6, or 9 above.)

- If: 1 You filed a physician's statement for this disability for 1983 or an earlier year, or you filed or got a statement for tax years after 1983 and your physician signed line B on the statement, and William
 - 2 Due to your continued disabled condition, you were unable to engage in any substantial gainful activity
 - If you checked this box, you do not have to get another statement for 2004.
 - If you did not check this box, have your physician complete the statement on page R-4. You must keep the statement for your records.

For Paperwork Reduction Act Notice, see Form 1040 instructions.

Cat. No. 11359K

Schedule R (Form 1040) 2004

Schedule R (Form 1040) 2004 Page 2

Par	rt III Figure Your Credit			
10	If you checked (in Part I): Enter: Box 1, 2, 4, or 7 \$5,000 Box 3, 5, or 6 \$7,500 Box 8 or 9 \$3,750	10	7,500	
	Did you check box 2, 4, 5, 6, or 9 in Part I? Yes You must complete line 11. Enter the amount from line 10 on line 12 and go to line 13.			
11	If you checked (in Part I): Box 6, add \$5,000 to the taxable disability income of the spouse who was under age 65. Enter the total. Box 2, 4, or 9, enter your taxable disability income. Box 5, add your taxable disability income to your spouse's taxable disability income. Enter the total.	11	7,000	
TP	For more details on what to include on line 11, see page R-3.			
12	If you completed line 11, enter the smaller of line 10 or line 11; all others, enter the amount from line 10	12	7,000	
13	Enter the following pensions, annuities, or disability income that you (and your spouse if filing a joint return) received in 2004.			
а	Nontaxable part of social security benefits and Nontaxable part of railroad retirement benefits treated as social security (see page R-3).	_		
b	Nontaxable veterans' pensions and Any other pension, annuity, or disability benefit that is excluded from income under any other provision of law (see page R-3).	-		
	Add lines 13a and 13b. (Even though these income items are not taxable, they must be included here to figure your credit.) If you did not receive any of the types of nontaxable income listed on line 13a or 13b, enter -0- on line 13c			
14	Enter the amount from Form 1040, line 37			
15	If you checked (in Part I): Enter: Box 1 or 2 \$7,500 Box 3, 4, 5, 6, or 7 \$10,000 Box 8 or 9 \$5,000			
16	Subtract line 15 from line 14. If zero or less, enter -0			
17	Enter one-half of line 16			
18 19	Add lines 13c and 17	18	6,100 900	
20	Multiply line 19 by 15% (.15)	20	135	
21 22	Enter the amount from Form 1040, line 45			
23	Subtract line 22 from line 21	23	31	
24	Credit for the elderly or the disabled. Enter the smaller of line 20 or line 23 here and on Form 1040, line 48	24	31	

36.

Child Tax Credit

Introduction

The child tax credit is a credit that you may be able to take on your tax return. It may reduce your tax by as much as \$1,000 for each of your qualifying children.

The additional child tax credit is a credit you may be able to take if you are not able to claim the full amount of the child tax credit.

This chapter explains:

- Who is a qualifying child.
- · How much is the credit.
- How to claim the credit.
- · Why you should check your tax withhold-



The child tax credit and the additional child tax credit should not be confused with the child and dependent care credit discussed in chapter 34.

If you have no tax. Credits, such as the child tax credit, the adoption credit, or the credit for child and dependent care expenses, are used to reduce tax. If your tax on Form 1040, line 45, or Form 1040A, line 28, is zero, do not figure the child tax credit because there is no tax to reduce. However, you may qualify for the additional child tax credit on line 67 (Form 1040) or line 42 (Form 1040A).

Useful Items

You may want to see:

Publication

□ 972 Child Tax Credit

Form (and Instructions)

- □ 8812 Additional Child Tax Credit
- □ W-4 Employee's Withholding Allowance Certificate

Qualifying Child

A qualifying child for purposes of the child tax credit must be all of the following.

- 1. Claimed as your dependent on line 6c of Form 1040 or Form 1040A.
- 2. Under age 17 at the end of 2004.
- 3. Your:
 - a. Son, daughter, adopted child, stepchild, or a descendant of any of them (for example, your grandchild),
 - b. Brother, sister, stepbrother, stepsister, or a descendant of any of them (for

- example, your niece or nephew) whom you cared for as you would your own child, or
- c. Foster child (any child placed with you by an authorized placement agency whom you cared for as you would your own child).
- 4. A U.S. citizen or resident alien.

Example. Your son turned 17 on December 30, 2004. He is a citizen of the United States and you claimed him as a dependent on your return. He is not a qualifying child for the child tax credit because he was not under age 17 at the end of

Adopted child. An adopted child is always treated as your own child. An adopted child includes a child placed with you by an authorized placement agency for legal adoption even if the adoption is not final.

Kidnapped child. A kidnapped child is treated as a qualifying child for the child tax credit if both of the following statements are true.

- 1. The child is presumed by law enforcement authorities to have been kidnapped by someone who is not a member of your family or the child's family.
- 2. The child qualified as your dependent for the part of the year before the kidnapping.

This treatment applies for all years until the child is returned. However, the last year this treatment can apply is the earlier of:

- 1. The year there is a determination that the child is dead, or
- 2. The year the child would have reached age 16.

Amount of Credit

The maximum amount you can claim for the credit is \$1,000 for each qualifying child.

Limits on the Credit

You must reduce your child tax credit if either (1) or (2) applies.

- 1. The amount on Form 1040, line 45 or Form 1040A, line 28 is less than the credit. If this amount is zero, you cannot take this credit because there is no tax to reduce. But you may be able to take the additional child tax credit. See Additional Child Tax Credit, later.
- 2. Your modified adjusted gross income (AGI) is above the amount shown below for your filing status.
 - a. Married filing jointly \$110,000.
 - b. Single, head of household, or qualifying widow(er) - \$75,000.
 - c. Married filing separately \$55,000.

Modified AGI. For purposes of the child tax credit, your modified AGI is your AGI plus the following amounts that may apply to you.

- · Any amount excluded from income because of the exclusion of income from Puerto Rico
- Any amount on line 43 or line 48 of Form 2555, Foreign Earned Income.
- Anv amount on line 18 of Form 2555-EZ. Foreign Earned Income Exclusion.
- Any amount on line 15 of Form 4563, Exclusion of Income for Bona Fide Residents of American Samoa.

If you do not have any of the above, your modified AGI is the same as your AGI.

AGI. Your AGI is the amount on Form 1040, line 37, or Form 1040A, line 22.

Claiming the Credit

To claim the child tax credit, you must file Form 1040 or Form 1040A. You cannot claim the child tax credit on Form 1040EZ. You must provide the name and identification number (usually a social security number) on your tax return for each qualifying child.

Answer the Questions in your form instructions for Form 1040, line 51 or Form 1040A, line 33 to find out which child tax credit worksheet you can use to figure the credit.

If you answer "Yes" to question 1, 2, or 3 in your Form 1040 instructions or question 1 or 2 in your Form 1040A instructions, you must complete the child tax credit worksheet in Publication 972. Otherwise, you can use the Child Tax Credit Worksheet in your Form 1040 or Form 1040A instructions. (See the filled-in example, later.)

Example

Amy Brown files as head of household and has two dependent children under age 17. The children are qualifying children for purposes of the child tax credit. Amy's only income is her salary of \$23,500. Amy chooses to itemize her deductions and files Form 1040. Her AGI, shown on line 37 of her Form 1040, is \$23,500. This is her taxable earned income.

Amy does not file Form 2555, 2555-EZ, or 4563. She does not exclude income from Puerto Rico. Her modified AGI is \$23,500.

Amy's tax, shown on line 45 of her Form 1040, is \$708. She claims a \$437 credit for child and dependent care expenses on line 47. She claims a \$2,302 earned income credit on line 65a. She has no other credits.

After answering the Questions in the Form 1040 instructions for line 51, she completes the child tax credit worksheet to figure her child tax credit of \$271. Amy's completed questions and child tax credit worksheet are shown later.

Amy reads the TIP in the worksheet and finds that she may be able to take the additional child tax credit. See Additional Child Tax Credit and Amy's completed Form 8812, later.

Additional Child Tax Credit

additional child tax credit may give you a refund even if you do not owe any tax.

This credit is for certain individuals who get less than the full amount of the child tax credit. The

Filled-in Questions for Amy Brown (Page references are to the Form 1040 instructions.)

Questions

Who Must Use Pub. 972



- 1. Are you excluding income from Puerto Rico or are you filing any of the following forms?
 - Form 2555 or 2555-EZ (relating to foreign earned income)
 - Form 4563 (exclusion of income for residents of American Samoa)





You must use Pub. 972 to figure your credit.

- **2.** Is the amount on Form 1040, line 37, more than the amount shown below for your filing status?
 - Married filing jointly \$110,000
 - Single, head of household, or qualifying widow(er) \$75,000
 - Married filing separately \$55,000

No. Continue



You must use Pub. 972 to figure your credit.

- 3. Are you claiming any of the following credits?
 - Adoption credit, Form 8839 (see the instructions for Form 1040, line 52, on page 39)
 - Mortgage interest credit, Form 8396 (see the instructions for Form 1040, line 53, on page 39)
 - District of Columbia first-time homebuyer credit, Form 8859
 - No. Use the worksheet on page 38 to figure your child tax credit.

☐ **Yes.** You must use
Pub. 972 to figure your
child tax credit. You will
also need the form(s)
listed above for any
credit(s) you are claiming.

How to claim the additional child tax credit. To claim the additional child tax credit, follow the steps below.

- Make sure you figured the amount, if any, of your child tax credit. See Claiming the Credit, earlier.
- If you answered "Yes" on line 4 or line 5 of the Child Tax Credit Worksheet in the Form 1040 or Form 1040A instructions, or line 13 of the Child Tax Credit Worksheet in Publication 972, use Form 8812 to see whether you can take the additional child tax credit.
- 3. If you have an additional child tax credit on line 13 of Form 8812, carry it to Form 1040, line 67 or Form 1040A, line 42.

Checking Your Withholding

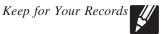
The child tax credit decreases your tax. You can check your tax withholding by using Publication 919, How Do I Adjust My Tax Withholding.

If you are having too much tax withheld, and you prefer to have the money during the year, you may be able to decrease your withholding. You do this by completing a new Form W-4 and giving it to your employer.

Filled-in Child Tax Credit Worksheet—Amy Brown

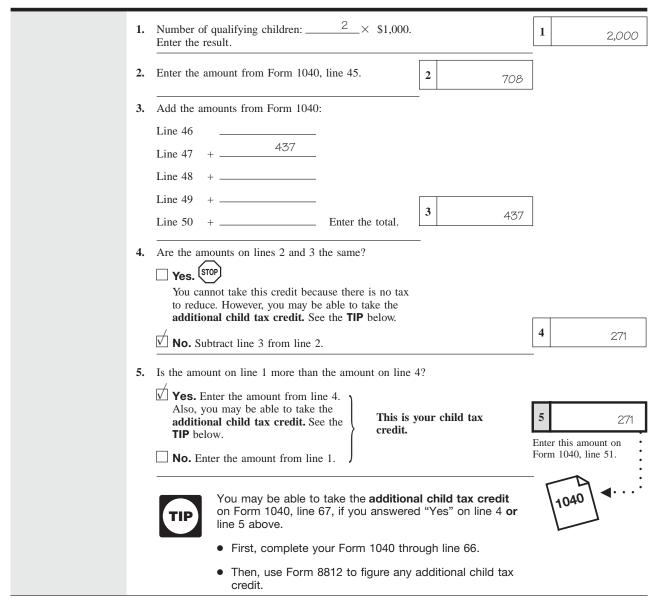
(Page references are to the Form 1040 instructions.)

Child Tax Credit Worksheet—Line 51





- To be a qualifying child for the child tax credit, the child must be **under age 17** at the end of 2004 and meet the other requirements listed on page 37.
- Do not use this worksheet if you answered "Yes" to question 1, 2, or 3 on page 37. Instead, use Pub. 972.



Form **8812**

Additional Child Tax Credit



OMB No. 1545-1620

Attachment Sequence No. **4**

Department of the Treasury Internal Revenue Service (99)

Complete and attach to Form 1040 or Form 1040A.

(/		<u> </u>
Name(s) shown on return		cial security number
Amy Brown	012	00 5678
Part I All Filers		
1 Enter the amount from line 1 of your Child Tax Credit Worksheet on page 38 of the Form 1040 instr or page 37 of the Form 1040A instructions. If you used Pub. 972, enter the amount from line 8 worksheet on page 4 of the publication		2,000
2 Enter the amount from Form 1040, line 51, or Form 1040A, line 33	2	271
3 Subtract line 2 from line 1. If zero, stop; you cannot take this credit	3	1,729
4a Enter your total earned income. See the instructions on back		
6 Multiply the amount on line 5 by 15% (.15) and enter the result	6	1,913
 Next. Do you have three or more qualifying children? No. If line 6 is zero, stop; you cannot take this credit. Otherwise, skip Part II and enter smaller of line 3 or line 6 on line 13. □ Yes. If line 6 is equal to or more than line 3, skip Part II and enter the amount from line line 13. Otherwise, go to line 7. 		
Part II Certain Filers Who Have Three or More Qualifying Children		
7 Enter the total of the withheld social security and Medicare taxes from Form(s) W-2, boxes 4 and 6. If married filing jointly, include your spouse's amounts with yours. If you worked for a railroad, see the instructions on back		
8 1040 filers: Enter the total of the amounts from Form 1040, lines 30 and 58, plus any uncollected social security and Medicare or tier 1 RRTA taxes included on line 62. 1040A filers: Enter -0 9 Add lines 7 and 8		
10 1040 filers: Enter the total of the amounts from Form 1040, lines 65a and 66. 1040A filers: Enter the total of the amount from Form 1040A, line 41a, plus any excess social security and tier 1 RRTA		
taxes withheld that you entered to the left of line 43 (see the instructions on back).		
Subtract line 10 from line 9. If zero or less, enter -0	11	
12 Enter the larger of line 6 or line 11 here	12	
Next, enter the smaller of line 3 or line 12 on line 13.		
Part III Your Additional Child Tax Credit		
13 This is your additional child tax credit	For	1,729 er this amount on m 1040, line 67, or m 1040A, line 42.
V		

37.

Education Credits

What's New

Income limits increased. Beginning in 2004, the amount of your Hope or lifetime learning credit is gradually reduced (phased out) if your modified adjusted gross income (MAGI) is between \$42,000 and \$52,000 (\$85,000 and \$105,000 if you file a joint return). You cannot claim a credit if your MAGI is \$52,000 or more (\$105,000 or more if you file a joint return). This is an increase from the 2003 limits of \$41,000 and \$51,000 (\$83,000 and \$103,000 if filing a joint return). For more information, see Effect of the Amount of Your Income on the Amount of Your Credit, later.

Introduction

This chapter discusses two tax credits (referred to here as education credits) available to persons who pay expenses for higher education.

- The Hope credit.
- The lifetime learning credit.

The chapter will:

- Give you general information that applies to both of the credits,
- Give you specific information about each of the credits,
- Help you choose which of the credits to claim, and
- Show you how to figure the credit you choose.

Can you claim both education credits this year. For each student, you can elect for any year only one of the credits. For example, if you elect to take the Hope credit for a child on your 2004 tax return, you cannot, for that same child, also claim the lifetime learning credit for 2004.

If you are eligible to claim the Hope credit and you are also eligible to claim the lifetime learning credit for the same student in the same year, you can choose to claim either credit, but not both. For 2004, if the total qualified education expenses for a student are less than \$7,500, it will generally be to your benefit to claim the Hope credit

If you pay qualified education expenses for more than one student in the same year, you can choose to take credits on a per-student, per-year basis. This means that, for example, you can claim the Hope credit for one student and the lifetime learning credit for another student in the same year.

Table 37-1. Comparison of Education Credits

_	
Hope Credit	Lifetime Learning Credit
Up to \$1,500 credit per eligible student	Up to \$2,000 credit per return
Available only until the first 2 years of postsecondary education are completed	Available for all years of postsecondary education and for courses to acquire or improve job skills
Available only for 2 years per eligible student	Available for an unlimited number of years
Student must be pursuing an undergraduate degree or other recognized educational credential	Student does not need to be pursuing a degree or other recognized educational credential
Student must be enrolled at least half time for at least one academic period beginning during the year	Available for one or more courses
No felony drug conviction on student's record	Felony drug conviction rule does not apply

Differences between the Hope and lifetime learning credits. There are several differences between the Hope credit and the lifetime learning credit. For example, you can claim the Hope credit based on the same student's expenses for no more than 2 years. However, there is no limit on the number of years for which you can claim a lifetime learning credit based on the same student's expenses. The differences between the two credits are summarized in Table 37-1.



You may be able to take a deduction for your education expenses instead of a credit. Choose the one that will give

you the lower tax. See chapter 21 for details about the tuition and fees deduction.

Useful Items

You may want to see:

Publication

□ 970 Tax Benefits for Education

Form (and Instructions)

■ 8863 Education Credits (Hope and Lifetime Learning Credits)

Information for Both the Hope and Lifetime Learning Credits

Several rules are common to both education credits. These are discussed below.

Can You Claim a Credit

The following rules will help you determine if you are eligible to claim an education credit on your tax return.

Who Can Claim a Credit

Generally, you can claim an education credit if all three of the following requirements are met.

 You pay qualified education expenses of higher education.

- 2. You pay the education expenses for an eligible student.
- The eligible student is either yourself, your spouse, or a dependent for whom you claim an exemption on your tax return.

"Qualified education expenses" are defined below under *What Expenses Qualify*. "Eligible students" are defined later under *Who Is an Eligible Student*. A "dependent for whom you claim an exemption" is defined later under *Who Can Claim a Dependent's Expenses*.

You may find Figure 37-A, later in this chapter, helpful in determining if you can claim an education credit on your tax return.

Who Cannot Claim a Credit

You cannot claim an education credit for 2004 if any of the following apply.

- Your filing status is married filing separately.
- You are listed as a dependent in the Exemptions section on another person's tax return (such as your parents'). See Who Can Claim a Dependent's Expenses, later.
- Your modified adjusted gross income (MAGI) is \$52,000 or more (\$105,000 or more in the case of a joint return). MAGI is explained later under Effect of the Amount of Your Income on the Amount of Your Credit.
- You (or your spouse) were a nonresident alien for any part of 2004 and the nonresident alien did not elect to be treated as a resident alien for tax purposes. More information on nonresident aliens can be found in Publication 519, U.S. Tax Guide for Aliens.
- You claim a tuition and fees deduction for the same student in 2004.

What Expenses Qualify

The education credits are based on qualified education expenses you pay for yourself, your spouse, or a dependent for whom you claim an exemption on your tax return. Generally, a credit is allowed for qualified education expenses paid in 2004 for an academic period beginning in 2004 or in the first 3 months of 2005.

For example, if you paid \$1,500 in December 2004 for qualified tuition for the Spring 2005 semester beginning in January 2005, you may be able to use that \$1,500 in figuring your 2004 credit

Academic period. An academic period includes a semester, trimester, quarter, or other period of study (such as a summer school session) as reasonably determined by an educational institution. In the case of an educational institution that uses credit hours or clock hours and does not have academic terms, each payment period can be treated as an academic period.

Paid with borrowed funds. You can claim an education credit for qualified education expenses paid with the proceeds of a loan. You use the expenses to figure the education credit for the year in which the expenses are paid, not the year in which the loan is repaid. Treat loan payments sent directly to the educational institution as paid on the date the institution credits the student's account.

Student withdraws from class(es). You can claim an education credit for qualified education expenses not refunded when a student withdraws.

Qualified Education Expenses

For purposes of an education credit, qualified education expenses are tuition and certain related expenses required for enrollment or attendance at an eligible educational institution.

Eligible educational institution. An eligible educational institution is any college, university, vocational school, or other postsecondary educational institution eligible to participate in a student aid program administered by the Department of Education. It includes virtually all accredited, public, nonprofit, and proprietary (privately owned profit-making) postsecondary institutions. The educational institution should be able to tell you if it is an eligible educational institution.

Certain educational institutions located outside the United States also participate in the U.S. Department of Education's Federal Student Aid (FSA) programs. See chapter 2 or 3 of Publication 970 for more information.

Related expenses. Student-activity fees and expenses for course-related books, supplies, and equipment are included in qualified education expenses only if the fees and expenses must be paid to the institution as a condition of enrollment or attendance.

In the following examples, assume that each student is an eligible student at an eligible educational institution.

Example 1. Jackson is a sophomore in University V's degree program in dentistry. This year, in addition to tuition, he is required to pay a fee to the university for the rental of the dental equipment he will use in this program. Because the equipment rental fee must be paid to University V for enrollment and attendance, Jackson's equipment rental fee is a qualified expense.

Example 2. Donna and Charles, both first-year students at College W, are required to

have certain books and other reading materials to use in their mandatory first-year classes. The college has no policy about how students should obtain these materials, but any student who purchases them from College W's bookstore will receive a bill directly from the college. Charles bought his books from a friend, so what he paid for them is not a qualified education expense. Donna bought hers at College W's bookstore. Although Donna paid College W directly for her first-year books and materials, her payment is not a qualified expense because the books and materials are not required to be purchased from College W for enrollment or attendance at the institution.

Example 3. When Marci enrolled at College X for her freshman year, she had to pay a separate student activity fee in addition to her tuition. This activity fee is required of all students, and is used solely to fund on-campus organizations and activities run by students, such as the student newspaper and the student government. No portion of the fee covers personal expenses. Although labeled as a student activity fee, the fee is required for Marci's enrollment and attendance at College X. Therefore, it is a qualified expense.

No Double Benefit Allowed

You cannot do any of the following.

- Deduct higher education expenses on your income tax return (as, for example, a business expense) and also claim an education credit based on those same expenses.
- Claim an education credit in the same year that you are claiming a tuition and fees deduction for the same student.
- Claim a Hope credit and a lifetime learning credit based on the same qualified education expenses.
- Claim an education credit based on the same expenses used to figure the tax-free portion of a distribution from a Coverdell education savings account (ESA) or qualified tuition program (QTP).
- Claim a credit based on qualified education expenses paid with tax-free scholarship, grant, or employer-provided educational assistance. See Adjustments to Qualified Education Expenses, next.

Adjustments to Qualified Education Expenses

If you pay qualified education expenses with certain tax-free funds, you cannot claim a credit for those amounts. You must reduce the qualified education expenses by the amount of any tax-free educational assistance and refund(s) you received.

Tax-free educational assistance. This includes:

 Tax-free part of scholarships and fellowships (see chapter 13 of this publication and chapter 1 of Publication 970),

- Pell grants (see chapter 1 of Publication 970),
- Employer-provided educational assistance (see chapter 11 of Publication 970),
- Veterans' educational assistance (see chapter 1 of Publication 970), and
- Any other nontaxable (tax-free) payments (other than gifts or inheritances) received as educational assistance.

Refunds. Qualified education expenses do not include expenses for which you, or someone else who paid qualified education expenses on behalf of a student, receive a refund. For more information, see *Refunds* in chapters 2 and 3 of Publication 970.

Amounts that do not reduce qualified education expenses. Do not reduce qualified education expenses by amounts paid with funds the student receives as:

- · Payment for services, such as wages,
- A loan,
- A gift,
- · An inheritance, or
- A withdrawal from the student's personal savings.

Do not reduce the qualified education expenses by any scholarship or fellowship reported as income on the student's tax return in the following situations.

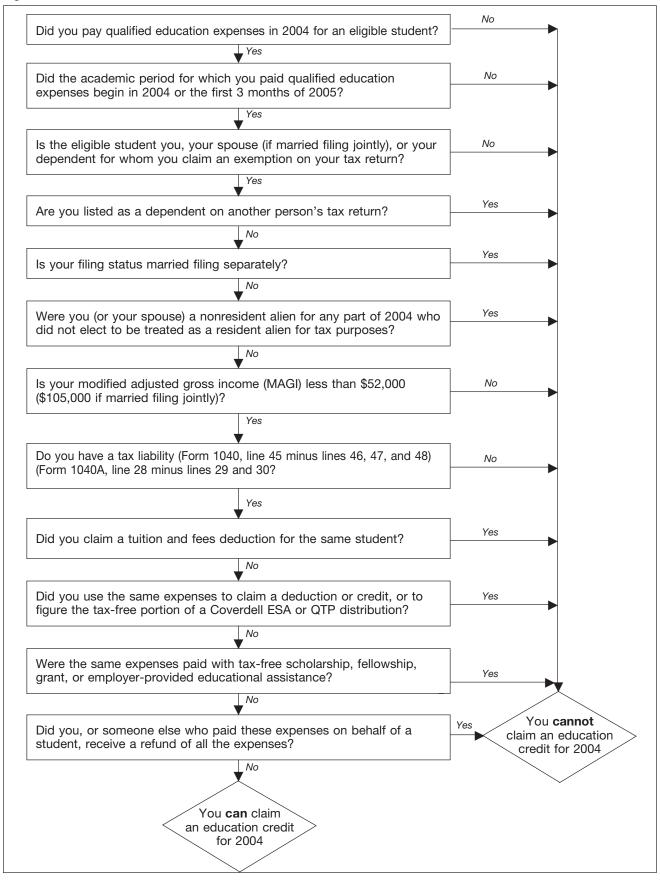
- The use of the money is restricted to costs of attendance (such as room and board) other than qualified education expenses.
- The use of the money is not restricted and is used to pay education expenses that are not qualified (such as room and board).

Example 1. In 2004, Jackie paid \$3,000 for tuition and \$5,000 for room and board at University X. The university did not require her to pay any fees in addition to her tuition in order to enroll in or attend classes. To help pay these costs, she was awarded a \$2,000 scholarship and a \$4,000 student loan.

The terms of the scholarship state that it may be used to pay any of Jackie's college expenses. Because she applied it toward her tuition, the scholarship is tax free. Therefore, for purposes of figuring an education credit (either Hope or lifetime learning), she must first use the \$2,000 scholarship to reduce her tuition (her only qualified education expense). The student loan is not tax-free educational assistance, so she does not use it to reduce her qualified expenses. Jackie is treated as having paid \$1,000 in qualified education expenses (\$3,000 tuition – \$2,000 scholarship) in 2004.

Example 2. The facts are the same as in Example 1, except that Jackie uses the \$2,000 scholarship to pay room and board, and, therefore, reports her entire scholarship as income on her tax return. In this case, the scholarship is allocated to expenses other than qualified education expenses. Jackie is treated as paying the

Figure 37-A. Can You Claim an Education Credit for 2004?



entire \$3,000 tuition with other funds and can figure her education credit on the entire \$3,000.

Expenses That Do Not Qualify

Qualified education expenses do not include amounts paid for:

- Insurance,
- Medical expenses (including student health fees),
- · Room and board,
- · Transportation, or
- Similar personal, living, or family expenses.

This is true even if the amount must be paid to the institution as a condition of enrollment or attendance.

Sports, games, hobbies, and noncredit courses. Qualified education expenses generally do not include expenses that relate to any course of instruction or other education that involves sports, games or hobbies, or any noncredit course. However, if the course of instruction or other education is part of the student's degree program, these expenses can qualify.

Comprehensive or bundled fees. Some eligible educational institutions combine all of their fees for an academic period into one amount. If you do not receive or do not have access to an allocation showing how much you paid for qualified education expenses and how much you paid for personal expenses, such as those listed above, contact the institution. The institution is required to make this allocation and provide you with the amount you paid (or were billed) for qualified education expenses on Form 1098-T, Tuition Statement. See Figuring the Credit, later, for more information about Form 1098-T.

Who Can Claim a Dependent's Expenses

If there are qualified education expenses for your dependent for a year, either you or your dependent, but not both of you, can claim an education credit for your dependent's expenses for that year.

For you to claim an education credit for your dependent's expenses, you must also claim an exemption for your dependent. You do this by listing your dependent's name and other required information on Form 1040 (or Form 1040A), line 6c.

IF you	THEN only
claim an exemption on your tax return for a dependent who is an eligible student	you can claim an education credit based on that dependent's expenses. The dependent cannot claim a credit.
do not claim an exemption on your tax return for a dependent who is an eligible student (even if entitled to the exemption)	the dependent can claim an education credit. You cannot claim a credit based on this dependent's expenses.

Expenses paid by dependent. If you claim an exemption on your tax return for an eligible student who is your dependent, treat any expenses paid (or deemed paid) by your dependent as if you had paid them. Include these expenses when figuring the amount of your education credit.



Qualified education expenses paid directly to an eligible educational institution for your dependent under a

court-approved divorce decree are treated as paid by your dependent.

Expenses paid by you. If you claim an exemption for a dependent who is an eligible student, only you can include any expenses you paid when figuring the amount of an education credit. If neither you nor anyone else claims an exemption for the dependent, only the dependent can include any expenses you paid when figuring an education credit.

Expenses paid by others. Someone other than you, your spouse, or your dependent (such as a relative or former spouse) may make a payment directly to an eligible educational institution to pay for an eligible student's qualified education expenses. In this case, the student is treated as receiving the payment from the other person and, in turn, paying the institution. If you claim an exemption on your tax return for the student, you are considered to have paid the expenses.

Example. In 2004, Ms. Allen makes a payment directly to an eligible educational institution for her grandson Todd's qualified education expenses. For purposes of claiming an education credit, Todd is treated as receiving the money as a gift from his grandmother and, in turn, paying his qualified education expenses himself.

Unless an exemption for Todd is claimed on someone else's return, only Todd can use the payment to claim an education credit.

If anyone, such as Todd's parents, claims an exemption for Todd on his or her tax return, whoever claims the exemption may be able to use the expenses to claim an education credit. If anyone else claims an exemption for Todd, Todd cannot claim an education credit.

Tuition reduction. When an eligible educational institution provides a reduction in tuition to an employee of the institution (or spouse or dependent child of an employee), the amount of the reduction may or may not be taxable. If it is taxable, the employee is treated as receiving a payment of that amount and, in turn, paying it to the educational institution on behalf of the student. For more information on tuition reductions, see *Qualified Tuition Reduction* in chapter 1 of Publication 970.

Effect of the Amount of Your Income on the Amount of Your Credit

The amount of your education credit is phased out (gradually reduced) if your modified adjusted gross income (MAGI) is between \$42,000 and \$52,000 (\$85,000 and \$105,000 if you file a joint return). You cannot claim an education credit if your MAGI is \$52,000 or more (\$105,000 or more if you file a joint return).

Modified adjusted gross income (MAGI). For most taxpayers, MAGI is adjusted gross income (AGI) as figured on their federal income tax return.

MAGI when using Form 1040A. If you file Form 1040A, your MAGI is the AGI on line 22 of that form.

MAGI when using Form 1040. If you file Form 1040, your MAGI is the AGI on line 37 of that form, modified by adding back any:

- 1. Foreign earned income exclusion,
- 2. Foreign housing exclusion,
- 3. Exclusion of income for *bona fide* residents of American Samoa, and
- 4. Exclusion of income from Puerto Rico.

Phaseout. If your MAGI is within the range of incomes where the credit must be reduced, you will figure your reduced credit using lines 8–14 of Form 8863.

When Must the Credit Be Repaid (Recaptured)

If, after you file your 2004 tax return, you or someone else receives tax-free educational assistance for, or a refund of, an expense you used to figure an education credit on that return, you may have to repay all or part of the credit. You must refigure your education credit(s) for 2004 as if the assistance or refund was received in 2004. Subtract the amount of the refigured credit from the amount of the credit you claimed. The result is the amount you must repay. You add the repayment (recapture) to your tax liability for the year in which you receive the assistance or refund (see the instructions for your tax return for that year). Your original 2004 tax return does not change.

Information for Only the Hope Credit

You may be able to claim a Hope credit of up to \$1,500 for qualified education expenses paid for each eligible student.

Who Is an Eligible Student

To claim the Hope credit, the student for whom you pay qualified education expenses must be an eligible student. This is a student who meets all of the following requirements.

- Did not have expenses that were used to figure a Hope credit in any 2 earlier tax years.
- Had not completed the first 2 years of postsecondary education (generally, the freshman and sophomore years of college) before 2004.
- For at least one academic period beginning in 2004, was enrolled at least half-time in a program leading to a degree, certificate, or other recognized educational credential.
- Was free of any federal or state felony conviction for possessing or distributing a controlled substance as of the end of 2004

Completion of first 2 years. A student who was awarded 2 years of academic credit for postsecondary work completed before 2004 has completed the first 2 years of postsecondary education. This student generally would not be an eligible student for purposes of the Hope credit

Exception. Any academic credit awarded solely on the basis of the student's performance on proficiency examinations is disregarded in determining whether the student has completed 2 years of postsecondary education.

Enrolled at least half-time. A student was enrolled at least half-time if the student was taking at least half the normal full-time work load for his or her course of study.

The standard for what is half of the normal full-time work load is determined by each eligible educational institution. However, the standard may not be lower than any of those established by the Department of Education under the Higher Education Act of 1965.

Example 1. Marty graduated from high school in June 2003. In September, he enrolled in an undergraduate degree program at College U, and attended full time for both the 2003 Fall and 2004 Spring semesters. For the 2004 Fall semester, Marty was enrolled less than half-time. Because Marty was enrolled in an undergraduate degree program on at least a half-time basis for at least one academic period that began during 2003 and at least one academic period that began during 2004, he is an eligible student for tax years 2003 and 2004 (including the 2004 Fall semester when he enrolled at College U on less than a half-time basis).

Example 2. After taking classes at College V on a half-time basis for the 2003 Spring and Fall semesters, Sharon became a full-time student for the 2004 Spring semester. College V classified Sharon as a second-semester sophomore for the 2004 Spring semester and as a first-semester junior for the 2004 Fall semester. Because College V did not classify Sharon as having completed the first two years of postsecondary education as of the beginning of 2004, Sharon is an eligible student for tax year 2004. Therefore, the qualified education expenses paid for the 2004 Spring semester and the 2004 Fall semester are taken into account in calculating any Hope credit for 2004.

Example 3. During the 2003 Fall semester, Luis was a high school student who took classes on a half-time basis at College X. Luis was not enrolled as part of a degree program at College X because College X only admits students to a degree program if they have a high school diploma or equivalent. Because Luis was not enrolled in a degree program at College X during 2003, Luis was not an eligible student for tax year 2003.

Example 4. The facts are the same as in Example 3. During the 2004 Spring semester, Luis again attended College X but not as part of a degree program. Luis graduated from high school in June 2004. For the 2004 Fall semester, Luis enrolled as a full-time student in College X as part of a degree program, and College X awarded Luis credit for his prior coursework at College X. Because Luis was enrolled in a degree program at College X for the 2004 Fall term on at least a half-time basis, Luis is an eligible student for all of tax year 2004. Therefore, the qualified education expenses paid for classes taken at College X during both the 2004 Spring semester (during which Luis was not enrolled in a degree program) and the 2004 Fall semester are taken into account in computing any Hope

Example 5. Diana graduated from high school in June 2002. In January 2003, Diana enrolled in a one-year postsecondary certificate program on a full-time basis to obtain a certificate as a travel agent. Diana completed the program in December 2003, and was awarded a certificate. In January 2004, she enrolled in a one-year postsecondary certificate program on a full-time basis to obtain a certificate as a computer programmer. Diana is an eligible student for both tax years 2003 and 2004 because she meets the degree requirement, the work load requirement, and the year of study requirement for those years.

Figuring the Credit

The amount of the Hope credit (per eligible student) is the sum of:

- 100% of the first \$1,000 of qualified education expenses you paid for the eligible student, and
- 2. 50% of the next \$1,000 of qualified education expenses you paid for that student.

The maximum amount of Hope credit you can claim in 2004 is \$1,500 times the number of eligible students. You can claim the full \$1,500

for each eligible student for whom you paid at least \$2,000 of qualified education expenses. However, the credit may be reduced based on your modified adjusted gross income (MAGI). See Effect of the Amount of Your Income on the Amount of Your Credit, earlier.

Example. Jon and Karen Frost are married and file a joint tax return. For 2004, they claim an exemption for their dependent daughter on their tax return. Their MAGI is \$70,000. Their daughter is in her sophomore (second) year of studies at the local university. Jon and Karen paid qualified education expenses of \$4,300 in 2004.

Jon and Karen, their daughter, and the local university meet all of the requirements for the Hope credit. Jon and Karen can claim a \$1,500 Hope credit in 2004. This is 100% of the first \$1,000 of qualified education expenses, plus 50% of the next \$1,000.

Form 1098-T. To help you figure your Hope credit, you should receive Form 1098-T. Generally, an eligible educational institution (such as a college or university) must send Form 1098-T (or acceptable substitute) to each enrolled student by January 31, 2005.

Claiming the Credit

You claim the Hope credit by completing Parts I and III of Form 8863 and submitting it with your Form 1040 or 1040A. Enter the credit on Form 1040, line 49, or on Form 1040A, line 31. An illustrated example using Form 8863 appears at the end of this chapter.

Information for Only the Lifetime Learning Credit

You may be able to claim a lifetime learning credit of up to \$2,000 for qualified education expenses paid for all students enrolled in eligible educational institutions.

Who Is an Eligible Student

For purposes of the lifetime learning credit, an eligible student is a student who is enrolled in one or more courses at an eligible educational institution.

Figuring the Credit

The amount of the lifetime learning credit is 20% of the first \$10,000 of qualified education expenses you paid for all eligible students. The maximum amount of lifetime learning credit you can claim for 2004 is \$2,000 (20% \times \$10,000). However, that amount may be reduced based on your modified adjusted gross income (MAGI). See *Effect of the Amount of Your Income on the Amount of Your Credit*, earlier.

Example. Bruce and Toni are married and file a joint tax return. For 2004, their MAGI is \$75,000. Toni is attending a local college (an eligible educational institution) to earn credits toward a degree in nursing. She already has a

bachelor's degree in history and wants to become a nurse. In August 2004, Toni paid \$6,000 of qualified education expenses for her Fall 2004 semester. Bruce and Toni can claim a \$1,200 (20% \times \$6,000) lifetime learning credit on their 2004 joint tax return.

Form 1098-T. To help you figure your lifetime learning credit, you should receive Form 1098-T. Generally, an eligible educational institution (such as a college or university) must send Form 1098-T (or acceptable substitute) to each enrolled student by January 31, 2005.

Claiming the Credit

You claim the lifetime learning credit by completing Parts II and III of Form 8863 and submitting it with your Form 1040 or 1040A. Enter the credit on Form 1040, line 49, or Form 1040A, line 31. An illustrated example using Form 8863 is shown at the end of this chapter.

Illustrated Example

Dave and Valerie Jones are married and file a joint tax return. For 2004, they claim exemptions for their two dependent children on their tax return. Their modified adjusted gross income is \$88,000. Their tax, before credits, is \$9,956. Their son, Sean, will receive his bachelor's degree in psychology from the state college in May 2005. Their daughter, Corey, enrolled full-time at that same college in August 2003, to begin working on her bachelor's degree in physical education. In July 2004, Dave and Valerie paid \$2,200 in tuition costs for each child for the Fall 2004 semester. In December 2004, they also paid \$2,600 of tuition for each child for the Spring 2005 semester that begins in January.

Dave and Valerie, their children, and the college meet all of the requirements for the higher education credits. Because Sean is be-

yond the second (sophomore) year of his postsecondary education, his expenses do not qualify for the Hope credit. But, amounts paid for Sean's expenses in 2004 for academic periods beginning in 2004 and the first 3 months of 2005 qualify for the lifetime learning credit. Corey is in her first two (freshman and sophomore) years of postsecondary education, and expenses paid for her in 2004, for academic periods beginning in 2004 and January 2005, qualify for the Hope credit.

Dave and Valerie figure their tentative education credits for 2004, \$2,460, as shown in the completed Form 8863. They cannot claim the full amount because their modified adjusted gross income is more than \$85,000. They carry the amount from line 20 of Form 8863, \$2,091, to line 49 of Form 1040, and they attach the Form 8863 to their return.

Form **8863**

Education Credits
(Hope and Lifetime Learning Credits)

See instructions.

Department of the Treasury
Internal Revenue Service (99)

See Instructions.

Attach to Form 1040 or Form 1040A.

OMB No. 1545-1618
2004

Attachment Sequence No. **50**

Name(s) shown on return

Dave and Valerie Jones

Your social security number 987 | 00 | 6543

Caution: You cannot take both an education credit and the tuition and fees deduction (Form 1040, line 27, or Form 1040A, line 19) for the same student in the same year. Hope Credit. Caution: You cannot take the Hope credit for more than 2 tax years for the same student. (a) Student's name (c) Qualified (b) Student's (d) Enter the expenses (see (as shown on page 1 smaller of the (e) Subtract (f) Enter one-half social security of your tax return) instructions). Do of the amount in number (as amount in column (d) from not enter more First name shown on page 1 column (e) column (c) or column (c) than \$2,000 for \$1,000 Last name of your tax return) each_student. Corey 9642 137 : 00 : 2.000 1,000 1,000 500 Jones 1,000 500 Add the amounts in columns (d) and (f) Tentative Hope credit. Add the amounts on line 2, columns (d) and (f). If you are taking 1.500 the lifetime learning credit for another student, go to Part II; otherwise, go to Part III > Part II Lifetime Learning Credit Caution: You (a) Student's name (as shown on page 1 (b) Student's social security (c) Qualified cannot take the number (as shown on page of your tax return) expenses (see Hope credit and Last name 1 of your tax return) instructions) First name the lifetime learning Sean Jones 246 00 9731 4,800 credit for the same student in the same year. 5 4,800 Add the amounts on line 4, column (c), and enter the total 5 Enter the **smaller** of line 5 or \$10,000 . . . 6 4,800 Tentative lifetime learning credit. Multiply line 6 by 20% (.20) and go to Part III 7 7 960 Allowable Education Credits 8 2,460 Tentative education credits. Add lines 3 and 7 Enter: \$105.000 if married filing jointly; \$52,000 if single, head of 9 105,000 household, or qualifying widow(er) 88,000 Enter the amount from Form 1040, line 37*, or Form 1040A, line 22 10 10 Subtract line 10 from line 9. If zero or less, stop; you cannot take 17,000 11 any education credits .4**1**P3......... Enter: \$20,000 if married filing jointly; \$10,000 if single, head of 12 20,000 13 If line 11 is equal to or more than line 12, enter the amount from line 8 on line 14 and go to line 15. If line 11 is less than line 12, divide line 11 by line 12. Enter the result as 13 .850 14 2,091 15 9,956 15 Enter the amount from Form 1040, line 45, or Form 1040A, line 28 Enter the total, if any, of your credits from Form 1040, lines 46 through 48, or Form -0-16 Subtract line 16 from line 15. If zero or less, stop; you cannot take any education 9.956 17 18 Education credits. Enter the smaller of line 14 or line 17 here and on Form 1040, 2,091 18

* If you are filing Form 2555, 2555-EZ, or 4563 or you are excluding income from Puerto Rico, see Pub. 970 for the amount to enter.

38.

Earned Income Credit

What's New

Nontaxable combat pay election. You can now elect to have your nontaxable combat pay included in earned income for the earned income credit. For details, see *Rule 7* and *Rule 15*.

Earned income amount is more. The amount you can earn and still get the credit has increased for 2004. The amount of income you earn must be less than:

- \$30,338 (\$31,338 for married filing jointly) with one qualifying child,
- \$34,458 (\$35,458 for married filing jointly) with more than one qualifying child, or
- \$11,490 (\$12,490 for married filing jointly) if you do not have a qualifying child.

Investment income amount is more. The maximum amount of investment income you can have and still get the credit has increased to \$2,650. See *Rule 6*.

Form 8836. If you received Form 8836, Qualifying Children Residency Statement, you have been selected to participate in the EIC certification pilot program. File the form with the IRS, following the form instructions, to show that your child met the residency test described in *Rule 8*. If you did not receive the form, you do not need to get it or file it. You have to file Form 8836 only if it was mailed to you.

Reminders

Increased EIC on certain joint returns. A married person filing a joint return may get more EIC than someone with the same income but a different filing status. As a result, the EIC table has different columns for married persons filing jointly than for everyone else. When you look up your EIC in the EIC Table, be sure to use the correct column for your filing status and the number of children you have.

Advance payment of the earned income credit in your paycheck. If you expect to qualify for the earned income credit in 2005, you can receive part of it in each paycheck throughout the year. See *Advance Earned Income Credit*, later, for more information.

EIC questioned by IRS. The IRS may ask you to provide documents to prove you are entitled to claim the EIC. We will tell you what documents to send us. These may include: birth certificates, school records, medical records, etc. We will also send you a letter with the name,

address and telephone number of the IRS employee assigned to your case. The process of establishing your eligibility will delay your refund

Earned income credit has no effect on certain welfare benefits. Any refund you receive because of the EIC and any advance EIC payments you receive generally will not be considered income when determining whether you are eligible for the following benefit programs, or how much you can receive from these programs.

- Medicaid and supplemental security income (SSI).
- · Food stamps.
- Low-income housing.

Temporary assistance for needy families (TANF) benefits may be affected. Please check with your state.

Introduction

The earned income credit (EIC) is a tax credit for certain people who work and have earned income under \$35,458. A tax credit usually means more money in your pocket. It reduces the amount of tax you owe. The EIC may also give you a refund.

How do you get the earned income credit? To claim the EIC, you must:

- 1. Qualify by meeting certain rules, and
- 2. File a tax return, even if you:
 - a. Do not owe any tax,
 - b. Did not earn enough money to file a return, or
 - c. Did not have income taxes withheld from your pay.

When you complete your return, you can figure your EIC by using a worksheet in the instructions for Form 1040, Form 1040A, or Form 1040EZ. Or, if you prefer, you can let the IRS figure the credit for you.

How will this chapter help you?

This chapter will explain the following:

- The rules you must meet to qualify for the EIC.
- · How to figure the EIC, and
- How to get advance payment of the EIC in your paycheck.

Useful Items

You may want to see:

Publication

□ 596 Earned Income Credit (EIC)

Form (and Instructions)

- ☐ Schedule EIC Earned Income Credit (Qualifying Child Information)
- □ W-5 Earned Income Credit Advance Payment Certificate

■ 8862 Information To Claim Earned Income Credit After Disallowance

Do You Qualify for the Credit?

To qualify to claim the EIC, you must first meet all of the rules explained in Part A, Rules for Everyone. Then you must meet the rules in Part B, Rules If You Have a Qualifying Child, or Part C, Rules If You Do Not Have a Qualifying Child. There is one final rule you must meet in Part D, Figuring and Claiming the EIC. You qualify for the credit if you meet all the rules in each part that applies to you.

- If you have a qualifying child, the rules in *Parts A, B,* and *D* apply to you.
- If you do not have a qualifying child, the rules in *Parts A, C,* and *D* apply to you.

Table 38-1, Earned Income Credit in a Nut-shell. Use Table 38-1 as a guide to *Parts A, B, C,* and *D.* The table is a summary of all the rules in each part.

Do you have a qualifying child? You have a qualifying child only if you have a child who meets the three tests described in *Rule 8* and illustrated in Figure 38-1.

If Improper Claim Made in Prior Year

If your EIC for any year after 1996 was denied or reduced for any reason other than a math or clerical error, you must attach a completed Form 8862 to your next tax return to claim the EIC.

However, if your EIC was denied or reduced as a result of a math or clerical error, do not attach Form 8862 to your next tax return. For example, if your arithmetic is incorrect, the IRS can correct it. If you do not provide a correct social security number, the IRS can deny the EIC. These kinds of errors are called math or clerical errors.

If your EIC for any year after 1996 was denied and it was determined that your error was due to reckless or intentional disregard of the EIC rules, then you cannot claim the EIC for the next 2 years. If your error was due to fraud, then you cannot claim the EIC for the next 10 years.

More information. See chapter 5 in Publication 596 for more detailed information about the disallowance period and Form 8862.

Part A. Rules for Everyone

This part of the chapter discusses *Rules 1* through 7. You must meet all seven rules to qualify for the earned income credit. If you do not meet all seven rules, you cannot get the credit and you do not need to read the rest of the chapter.

If you meet all seven rules in this part, then read either *Part B* or *Part C* (whichever applies) for more rules you must meet.

Rule 1. Your AGI Must Be Less Than:

- \$34,458 (\$35,458 for married filing jointly) if you have more than one qualifying child,
- \$30,338 (\$31,338 for married filing jointly) if you have one qualifying child, or
- \$11,490 (\$12,490 for married filing jointly) if you do not have a qualifying child.

Adjusted gross income (AGI). AGI is the amount on line 37 (Form 1040), line 22 (Form 1040A), or line 4 (Form 1040EZ). If your AGI is equal to or more than the applicable limit listed above, you cannot claim the EIC.

Example. Your AGI is \$30,500, you are single, and you have one qualifying child. You cannot claim the EIC because your AGI is not less than \$30,338. However, if your filing status was married filing jointly, you might be able to claim the EIC because your AGI is less than \$31,338.

Community property. If you are married, but qualify to file as head of household under special rules for married taxpayers living apart (see *Rule 3*), and live in a state that has community property laws, your AGI includes that portion of both your and your spouse's wages that you are required to include in gross income. This is different from the community property rules that apply under *Rule 7*.

Rule 2. You Must Have a Valid Social Security Number (SSN)

To claim the EIC, you (and your spouse if filing a joint return) must have a valid SSN issued by the Social Security Administration (SSA). Any qualifying child listed on Schedule EIC also must have a valid SSN. (See *Rule 8* if you have a qualifying child.)

If your social security card (or your spouse's if filing a joint return) says "Not valid for employment" and your SSN was issued so that you (or your spouse) could get a federally funded benefit, you cannot get the EIC. An example of a federally funded benefit is Medicaid.

If you have a card with the legend "Not valid for employment" and your immigration status has changed so that you are now a U.S. citizen or permanent resident, ask the SSA for a new social security card without the legend.

U. S. citizen. If you were a U. S. citizen when you received your SSN, you have a valid SSN.

Valid for work only with INS or DHS authorization. If your social security card reads "Valid for work only with INS authorization," or "Valid for work only with DHS authorization," you have a valid SSN.

SSN missing or incorrect. If an SSN for you or your spouse is missing from your tax return or is incorrect, you may not get the EIC.

Other taxpayer identification number. You cannot get the EIC if, instead of an SSN, you (or your spouse if filing a joint return) have an individual taxpayer identification number (ITIN). ITINs are issued by the Internal Revenue Service to noncitizens who cannot get an SSN.

No SSN. If you do not have a valid SSN, put "No" next to line 65a (Form 1040), line 41a (Form 1040A), or line 8a (Form 1040EZ). You cannot claim the EIC.

Getting an SSN. If you (or your spouse if filing a joint return) do not have an SSN, you can apply for one by filing Form SS-5, Application for a Social Security Card, with the Social Security Administration.

Filing deadline approaching and still no SSN. If the filing deadline is approaching and you still do not have an SSN, you have two choices.

- Request an automatic 4-month extension of time to file your return. You can get this extension by filing Form 4868, Application for Automatic Extension of Time to File U.S. Individual Income Tax Return. For more information, see chapter 1.
- File the return on time without claiming the EIC. After receiving the SSN, file an amended return (Form 1040X, Amended U.S. Individual Income Tax Return) claiming the EIC. Attach a filled-in Schedule EIC if you have a qualifying child.

Rule 3. Your Filing Status Cannot Be Married Filing Separately

If you are married, you usually must file a joint return to claim the EIC. Your filing status cannot be "Married filing separately."

Spouse did not live with you. If you are married and your spouse did not live in your home at any time during the last 6 months of the year, you may be able to file as head of household, instead of married filing separately. In that case, you may be able to claim the EIC. For detailed information about filing as head of household, see chapter 2.

Rule 4. You Must Be a U.S. Citizen or Resident Alien All Year

You cannot claim the earned income credit if you are a nonresident alien for any part of the year, unless:

- You are married to a U.S. citizen or a resident alien, and
- You choose to be treated as a resident for all of 2004 by filing a joint return. If you need more information on making this choice, see Publication 519, U.S. Tax Guide for Aliens.

Note. If you make the choice in (2) above, you and your spouse are taxed on your worldwide income. You cannot claim any tax treaty

benefits as a resident of a foreign country during a tax year in which the choice is in effect.

Rule 5. You Cannot File Form 2555 or Form 2555-EZ

You cannot claim the earned income credit if you file Form 2555, Foreign Earned Income, or Form 2555-EZ, Foreign Earned Income Exclusion. You file these forms to exclude income earned in foreign countries from your gross income, or to deduct or exclude a foreign housing amount. U.S. possessions are not foreign countries. See Publication 54, Tax Guide for U.S. Citizens and Resident Aliens Abroad, for more detailed information.

Rule 6. Your Investment Income Must Be \$2,650 or Less

You cannot claim the earned income credit unless your investment income is \$2,650 or less. If your investment income is more than \$2,650, you cannot claim the credit. For most people, investment income is the total of the following amounts.

- Taxable interest (line 8a of Form 1040 or 1040A).
- Tax-exempt interest (line 8b of Form 1040 or 1040A).
- Dividend income (line 9a of Form 1040 or 1040A).
- Capital gain net income (line 13 of Form 1040, if more than zero, or line 10 of Form 1040A)

If you file Form 1040EZ, your investment income is the total of the amount of line 2 and the amount of any tax-exempt interest you wrote to the right of the words "Form 1040EZ" on line 2.

However, if you are reporting income or loss from the rental of personal property on Form 1040, line 21, or are filing Schedule E (Form 1040), Form 8814, or Form 4797, see *Rule 6* in chapter 1 of Publication 596 for more information.

Rule 7. You Must Have Earned Income

This credit is called the earned income credit because, to qualify, you must work and have earned income. If you are married and file a joint return, you meet this rule if at least one spouse works and has earned income. If you are an employee, earned income includes all the taxable income you get from your employer. If you are self-employed or a statutory employee, you will figure your earned income on EIC Worksheet B in the instructions for Form 1040.

Earned Income

Earned income includes all of the following types of income.

Table 38-1. Earned Income Credit in a Nutshell

First, you must meet al column.	I the rules in this	Second, you must meet these columns, whichever		Third, you must meet the rule in this column.
	rt A Everyone	Part B. Rules If You Have a Qualifying Child	Part C. Rules If You Do Not Have a Qualifying Child	Part D. Figuring and Claiming the EIC
1. Your adjusted gross income (AGI) must be less than: •\$34,458 (\$35,458 for married filing jointly) if you have more than one qualifying child, •\$30,338 (\$31,338 for married filing jointly) if you have one qualifying child, or •\$11,490 (\$12,490 for married filing jointly) if you do not have a qualifying child.	 You must have a valid social security number. Your filing status cannot be "Married filing separately." You must be a U.S. citizen or resident alien all year. You cannot file Form 2555 or Form 2555-EZ (relating to foreign earned income). Your investment income must be \$2,650 or less. You must have earned income. 	8. Your child must meet the relationship, age, and residency tests. 9. Your qualifying child cannot be used by more than one person to claim the EIC. 10. You cannot be a qualifying child of another person.	11. You must be at least age 25 but under age 65. 12. You cannot be the dependent of another person. 13. You cannot be a qualifying child of another person. 14. You must have lived in the United States more than half of the year.	15. Your earned income must be less than: •\$34,458 (\$35,458 for married filing jointly) if you have more than one qualifying child, •\$30,338 (\$31,338 for married filing jointly) if you have one qualifying child, or •\$11,490 (\$12,490 for married filing jointly) if you do not have a qualifying child.

- Wages, salaries, tips, and other taxable employee pay. Employee pay is earned income only if it is taxable. Nontaxable employee pay, such as certain dependent care benefits and adoption benefits, is not earned income. But there is an exception for nontaxable combat pay, which you can choose to include in earned income, as explained below.
- 2. Net earnings from self-employment.
- Gross income received as a statutory employee.

Nontaxable combat pay election. You can elect to have your nontaxable combat pay included in earned income for the earned income credit. Electing to include nontaxable combat pay in earned income may increase or decrease your EIC. Figure the credit with and without your nontaxable combat pay before making the election. If you make the election, you must include in earned income all nontaxable combat pay you received. See the instructions for the form you are using (Form 1040, Form 1040A, or Form 1040EZ).

Wages, salaries, and tips. Wages, salaries, and tips you receive for working are reported to you on Form W-2, box 1. You should report these on line 1 (Form 1040EZ) or line 7 (Forms 1040A and 1040).

Self-employed persons and statutory employees. If you are self-employed or received income as a statutory employee, you must use the Form 1040 instructions to see if you qualify to get the EIC.

Approved Form 4361 or Form 4029

This section is for persons who have an approved:

- Form 4361, Application for Exemption from Self-Employment Tax for Use by Ministers, Members of Religious Orders, and Christian Science Practitioners, or
- Form 4029, Application for Exemption from Social Security and Medicare Taxes and Waiver of Benefits.

Each approved form exempts certain income from social security taxes. Each form is discussed in this section in terms of what is or is not earned income for purposes of the EIC.

Form 4361. Even if you have an approved Form 4361, amounts you received for performing ministerial duties as an employee count as earned income. This includes wages, salaries, tips, and other taxable employee compensation. Amounts you received for performing ministerial duties, but not as an employee, do not count as earned income. Examples include fees for performing marriages and honoraria for delivering speeches.

Form 4029. Even if you have an approved Form 4029, all wages, salaries, tips, and other taxable employee compensation count as earned income. However, amounts you received as a self-employed individual do not count as earned income. Also, in figuring earned income, do not subtract losses on Schedule C, C-EZ, or F from wages on line 7 of Form 1040.

Disability Benefits

If you retired on disability, benefits you receive under your employer's disability retirement plan are considered earned income until you reach minimum retirement age. Minimum retirement age generally is the earliest age at which you could have received a pension or annuity if you were not disabled. You must report your taxable disability payments on line 7 of either Form 1040 or Form 1040A until you reach minimum retirement age.

Beginning on the day after you reach minimum retirement age, payments you receive are taxable as a pension and are not considered earned income. Report taxable pension payments on Form 1040, lines 16a and 16b (or Form 1040A, lines 12a and 12b).

Disability insurance payments. Payments you received from a disability insurance policy that you paid the premiums for are not earned income. It does not matter whether you have reached minimum retirement age. If this policy is through your employer, the amount may be shown in box 12 of your Form W-2 with code "J."

Income That Is Not Earned Income

Examples of items that are not earned income include interest and dividends, pensions and annuities, social security and railroad retirement benefits (including disability benefits), alimony and child support, welfare benefits, workers' compensation benefits, unemployment compensation (insurance), nontaxable foster care payments, and veterans' benefits, including VA rehabilitation payments. Do not include any of these items in your earned income.

Earnings while an inmate. Amounts received for work performed while an inmate in a penal institution are not earned income when figuring the earned income credit. This includes

Figure 38-1. Tests for Qualifying Child

Relationship A qualifying child is a child who is your... Son, daughter, adopted child, stepchild, or a descendant of any of them (for example, your grandchild) Brother, sister, stepbrother, stepsister, or a descendant of any of them (for example, your niece or nephew), whom you cared for as you would your own child Foster child (any child placed with you by an authorized placement agency whom you cared for as you would your own child) Age was at the end of 2004... Under age 19 OR Under age 24 and a student OR Permanently and totally disabled at any time during the year, regardless of age. Residency who... Lived with you in the United States for more than half of 2004.

amounts for work performed while in a work release program or while in a halfway house.

Workfare payments. Nontaxable workfare payments are not earned income for the EIC. These are cash payments certain people receive from a state or local agency that administers public assistance programs funded under the federal Temporary Assistance for Needy Families (TANF) program in return for certain work activities such as (1) work experience activities (including remodeling or repairing public housing) if sufficient private sector employment is not available, or (2) community service program activities.

Community property. If you are married, but qualify to file as head of household under special rules for married taxpayers living apart (see Rule 3), and live in a state that has community property laws, your earned income for the EIC does not include any amount earned by your spouse that is treated as belonging to you under those laws. That amount is not earned income for the EIC, even though you must include it in your gross income on your income tax return. Your earned income includes the entire amount you earned, even if part of it is treated as belonging to your spouse under your state's community property laws.

Nontaxable military pay. Nontaxable pay for members of the Armed Forces is not considered earned income for the earned income credit.

Examples of nontaxable military pay are combat pay. the Basic Allowance for Housing (BAH), and the Basic Allowance for Subsistence (BAS). See Publication 3, Armed Forces' Tax Guide, for more information.



Combat pay. You can elect to have your nontaxable combat pay considered earned income for the EIC. See

Nontaxable combat pay election, earlier.

Part B. Rules If You Have a Qualifying Child

If you have met all of the rules in *Part A*, read *Part B* to see if you have a qualifying child.

Part B discusses Rules 8 through 10. You must meet all three of these rules, in addition to the rules in Parts A and D, to qualify for the earned income credit with a qualifying child.

You must file Form 1040 or Form 1040A to claim the EIC with a qualifying child. (You cannot file Form 1040EZ). You also must complete Schedule EIC and attach it to your return. If you meet all the rules in *Part A* and this part, read *Part D* to find out what to do next.



If you do not meet Rule 8, you do not have a qualifying child. Read Part C to find out if you can get the earned in-

come credit without a qualifying child.

Rule 8. Your Child Must Meet the Relationship, Age, and Residency Tests

Your child is a qualifying child if your child meets three tests. The three tests are:

- 1. Relationship,
- 2. Age, and
- 3. Residency.

The three tests are illustrated in Figure 38-1. The paragraphs that follow contain more information about each test.

Relationship Test

To be your qualifying child, a child must be your:

- Son, daughter, adopted child, stepchild, or a descendant (for example, your grandchild) of any of them, or
- Brother, sister, stepbrother, stepsister, or a descendant (for example, your niece or

nephew) of any of them whom you cared for as you would your own child, or

• Eligible foster child.

The following definitions clarify the relationship test.

Adopted child. An adopted child is always treated as your own child. Your adopted child includes a child placed with you for adoption by an authorized placement agency, even if the adoption is not final.

An authorized placement agency includes any person or court authorized by state law to place children for legal adoption.

Child not a dependent. Your child does not have to be your dependent to be a qualifying child, unless he or she is married.

Married child. If your child was married at the end of the year, he or she does not meet the relationship test unless either of these two situations applies to you:

- 1. You can claim the child's exemption, or
- The reason you cannot claim the child's exemption is that you gave that right to your child's other parent:
 - a. When you completed Form 8332 or a similar written statement, or
 - In a pre-1985 agreement (such as a separation agreement or divorce decree).

Eligible foster child. For the EIC, a person is your eligible foster child if both of the following are true.

- The child is placed with you by an authorized placement agency. An authorized placement agency includes a state or local government agency or court. It also includes a tax-exempt organization licensed by a state. In addition, it includes an Indian tribal government or an organization authorized by an Indian tribal government to place Indian children.
- You cared for that child as you would your own child.

Example. Debbie, who is 12 years old, was placed in your care 2 years ago by an authorized agency responsible for placing children in foster homes. You care for her as you would your own child. Debbie is your eligible foster child.

Age Test

Your child must be:

- 1. Under age 19 at the end of 2004,
- 2. A full-time student under age 24 at the end of 2004, or
- 3. Permanently and totally disabled at any time during 2004, regardless of age.

The following example and definitions clarify the age test.

Example. Your son turned 19 on December 10. Unless he was disabled or a full-time stu-

dent, he is not a qualifying child because, at the end of the year, he was not under age 19.

Full-time student. A full-time student is a student who is enrolled for the number of hours or courses the school considers to be full-time attendance.

Student defined. To qualify as a student, your child must be, during some part of each of any 5 calendar months during the calendar year:

- A full-time student at a school that has a regular teaching staff, course of study, and regularly enrolled student body, or
- A student taking a full-time, on-farm training course given by a school described in (1), or a state, county, or local government.

The 5 calendar months need not be consecutive.

School defined. A school can be an elementary school, junior or senior high school, college, university, or technical, trade, or mechanical school. However, on-the-job training courses, correspondence schools, and night schools do not count as schools for the EIC. (But see *Night school*, later.)

Vocational high school students. Students who work on co-op jobs in private industry as a part of a school's regular course of classroom and practical training are considered full-time students.

Night school. Your child is not a full-time student if he or she attends school only at night. However, full-time attendance at a school may include some attendance at night as part of a full-time course of study.

Permanently and totally disabled. Your child is permanently and totally disabled if both of the following apply.

- He or she cannot engage in any substantial gainful activity because of a physical or mental condition.
- A doctor determines the condition has lasted or can be expected to last continuously for at least a year or can lead to death.

Residency Test

Your child must have lived with you in the United States for more than half of 2004. The following definitions clarify the residency test.

United States. This means the 50 states and the District of Columbia. It does not include U.S. possessions, such as Guam and Puerto Rico.

Homeless shelter. Your home can be any location where you regularly live. You do not need a traditional home. For example, if your child lived with you for more than half the year in one or more homeless shelters, your child meets the residency test.

Military personnel stationed outside the United States. U.S. military personnel stationed outside the United States on extended active duty are considered to live in the United States during that duty period for purposes of the EIC.

Extended active duty. Extended active duty means you are called or ordered to duty for an indefinite period or for a period of more than 90 days. Once you begin serving your extended active duty, you are still considered to have been on extended active duty even if you do not serve more than 90 days.

Birth or death of a child. A child who was born or died in 2004 is treated as having lived with you for all of 2004 if your home was the child's home the entire time he or she was alive in 2004.

Temporary absences. Count time that you or your child is away from home on a temporary absence due to a special circumstance as time lived at home. Examples of a special circumstance include:

- Illness.
- · School attendance,
- · Detention in a juvenile facility,
- · Business,
- · Vacation, and
- · Military service.

Kidnapped child. A kidnapped child is treated as living with you for more than half of the year if the child lived with you for more than half the part of the year before the date of the kidnapping. The child must be presumed by law enforcement authorities to have been kidnapped by someone who is not a member of your family or your child's family. This treatment applies for all years until the child is returned. However, the last year this treatment can apply is the earlier of:

- 1. The year there is a determination that the child is dead, or
- 2. The year the child would have reached age 18.

If your qualifying child has been kidnapped and meets these requirements, enter "KC," instead of a number, on line 6 of Schedule EIC.

Social security number. Your qualifying child must have a valid social security number (SSN) unless the child was born and died in 2004. You cannot claim the EIC on the basis of a qualifying child if:

- 1. Your qualifying child's SSN is missing from your tax return or is incorrect,
- Your qualifying child's social security card says "Not valid for employment" and was issued only for use in getting a federally funded benefit, or
- Instead of an SSN, your qualifying child has:
 - An individual taxpayer identification number (ITIN), which is issued to a noncitizen who cannot get an SSN, or
 - An adoption taxpayer identification number (ATIN), which is issued to adopting parents who cannot get an SSN for the child being adopted until the adoption is final.

If you have two qualifying children and only one has a valid SSN, you can claim the EIC only on the basis of that child. For more information about SSNs, see *Rule 2*.

Rule 9. Your Qualifying Child Cannot Be Used By More Than One Person To Claim the EIC

Sometimes a child meets the rules to be a qualifying child of more than one person. However, only one person can treat that child as a qualifying child and claim the EIC using that child. The paragraphs that follow will help you decide who can claim the EIC when more than one person has the same qualifying child.

You can choose which person will claim the EIC. If you and someone else have the same qualifying child, you and the other person(s) can decide who will claim the credit using that qualifying child. But if you and the other person(s) cannot agree and more than one person claims the credit using the same child, the tie-breaker rule (explained in Table 38-2, on the next page) applies. If the other person is your spouse and you file a joint return, this rule does not apply.

If another person claims the EIC using this child. If your EIC is denied because your qualifying child is treated under this rule as the qualifying child of another person for 2004, you may be able to take the EIC using a different qualifying child, but you cannot take the EIC for people who do not have a qualifying child. If you do not have another qualifying child, you cannot take the EIC. Put "No" beside line 65a (Form 1040) or line 41a (Form 1040A).

If the other person cannot claim the EIC. If you and someone else have the same qualifying child but the other person cannot claim the EIC because he or she is not eligible or his or her earned income or AGI is too high, you can treat the child as a qualifying child. See *Example 4* below.

Example 1 – child lived with parent and grandparent. You and your 2-year-old son lived with your mother all year. You are 25 years old. Your only income was \$9,000 from a part-time job. Your mother's only income was \$20,000 from her job. Your son is a qualifying child of both you and your mother because he meets the relationship, age, and residency tests for both you and your mother. However, only one of you can use him to claim the EIC. You and your mother may choose which of you will treat the child as a qualifying child to claim the EIC. However, if you and she disagree and both use him to claim the EIC, you as the child's parent will be the only one allowed to claim the credit using this child.

Example 2 – three children lived with parent and grandparent. The facts are the same as in Example 1, except that you also have two other young children who lived with you and your mother and are qualifying children of both you and your mother. Only one of you can use each child to claim the EIC. However, you and your mother can split the three qualifying children between you. For example, you can use one

child to claim the EIC and your mother can use the other two.

Example 3 – parent is qualifying child of grandparent. The facts are the same as in Example 1, except that you are only 18 years old. This means you are a qualifying child of your mother. Because of Rule 10, you cannot claim the EIC. Only your mother may be able to treat your son as a qualifying child to claim the EIC.

Example 4 – parent can claim EIC because grandparent cannot. The facts are the same as in *Example 1*, except that your mother earned \$50,000 from her job. Because your mother's earned income is too high for her to claim the EIC, only you can claim the EIC using your son.

Example 5 – divorced parents. You, your husband, and your 10-year-old son lived together until July 1, 2004, when your husband moved out of the household. In July and August, your son lived with your husband. In September and October, the boy lived with you. On November 1, 2004, you and your husband were divorced. For the rest of the year, your son lived with your ex-husband, who was given custody. Your son is a qualifying child of both you and your ex-husband because your son lived with each of you for more than half the year and because he met the relationship and age tests for both of you.

You and your ex-husband may choose which of you will treat the child as a qualifying child to claim the EIC. However, if you and he are unable to agree and both use the child to claim the EIC, only your ex-husband will be allowed to claim the credit using this child. This is because, during 2004, the child lived with him longer than with you. You cannot claim the EIC for persons either with or without a qualifying child.

Example 6 – unmarried parents. You, your 5-year-old son, and your son's father lived together all year. You and your son's father are not married. Your son is a qualifying child of both you and his father because he meets the relationship, age, and residency tests for both you and his father. You earned \$8,000 and your son's father earned \$18,000. Neither of you had any other income. You and your son's father may choose which of you will treat the child as a

qualifying child to claim the EIC. However, if you and he are unable to agree and both use the child to claim the EIC, only the father will be allowed to claim the credit using this child. This is because his AGI (\$18,000) was more than your AGI (\$8,000). You cannot claim the EIC for persons either with or without a qualifying child.

Example 7 - child did not live with a parent. You and your 7-year-old niece lived with your mother all year. You care for your niece as you would your own child. You are 25 years old, and your only income was \$9,300 from a part-time job. Your mother's only income was \$15,000 from her job. Your niece is a qualifying child of both you and your mother because she meets the relationship, age, and residency tests for both you and your mother. However, only one of you can treat her as a qualifying child to claim the EIC. You and your mother may choose which of you will use the child to claim the EIC. However, if you and she are unable to agree and both use the child to claim the EIC, only your mother will be allowed to claim the credit using this child. This is because her AGI (\$15,000) is higher than your AGI (\$9,300).

Rule 10. You Cannot Be a Qualifying Child of Another Person

You are a qualifying child of another person (your parent, guardian, foster parent, etc.) if all of the following statements are true.

- You are that person's son, daughter, adopted child, stepchild, grandchild, or eligible foster child. Or, you are that person's brother, sister, stepbrother, or stepsister (or the child or grandchild of that person's brother, sister, stepbrother, or stepsister) and that person cares for you as his or her own child.
- At the end of the year you were under age 19, or under age 24 and a full-time student, or any age if you were permanently and totally disabled at any time during the year.
- 3. You lived with that person in the United States for more than half of the year.

Table 38-2. When More Than One Person Claims EIC Using Same Child (Tie-Breaker Rule)

IF more than one person claims the EIC using the same child and	THEN
Only one of the persons is the child's parent	Only the parent can treat the child as a qualifying child.
Two of the persons are the child's parent, and they do not file a joint return together	Only the parent with whom the child lived the longest during the year can treat the child as a qualifying child.
Two of the persons are the child's parent, the child lived with each parent the same amount of time during the year, and the parents do not file a joint return together	Only the parent with the highest adjusted gross income (AGI) can treat the child as a qualifying child.
None of the persons are the child's parent	Only the person with the highest AGI can treat the child as a qualifying child.

For more details about the tests to be a qualifying child, see *Rule 8*.

If you (or your spouse if filing a joint return) are a qualifying child of another person, you cannot claim the EIC. This is true even if the person for whom you are a qualifying child does not claim the EIC or meet all of the rules to claim the EIC. Put "No" beside line 65a (Form 1040) or line 41a (Form 1040A).

Example. You and your daughter lived with your mother all year. You are 22 years old and attended a trade school full time. You had a part-time job and earned \$5,700. You had no other income. Because you meet the relationship, age, and residency tests, you are a qualifying child of your mother. She can claim the EIC if she meets all the other requirements. Because you are your mother's qualifying child, you cannot claim the EIC. This is so even if your mother cannot or does not claim the EIC.

Part C. Rules If You Do Not Have a Qualifying Child

Read this part if you:

- 1. Do not have a qualifying child, and
- 2. Have met all the rules in Part A.

Part C discusses Rules 11 through 14. You must meet all four of these rules, in addition to the rules in Parts A and D, to qualify for the earned income credit without a qualifying child.



If you have a qualifying child, the rules in this part do not apply to you. You can claim the credit only if you meet all the

rules in Parts A, B, and D. See Rule 8 to find out if you have a qualifying child.

Rule 11. You Must Be at Least Age 25 but Under Age 65

You must be at least age 25 but under age 65 at the end of 2004. If you are married filing a joint return, either you or your spouse must be at least age 25 but under age 65 at the end of 2004. It does not matter which spouse meets the age test, as long as one of the spouses does.

If neither you nor your spouse meets the age test, you cannot claim the EIC. Put "No" next to line 65a (Form 1040), line 41a (Form 1040A), or line 8a (Form 1040EZ).

Example 1. You are age 28 and unmarried. You meet the age test.

Example 2. You are married and filing a joint return. You are age 23 and your spouse is age 27. You meet the age test because your spouse is at least age 25 but under age 65.

Rule 12. You Cannot Be the Dependent of Another Person

If you are not filing a joint return, you meet this rule if:

- You checked box 6a on Form 1040 or 1040A, or
- You checked the "No" box on line 5 of Form 1040EZ.

If you are filing a joint return, you meet this rule if:

- You checked both box 6a and box 6b on Form 1040 or 1040A, or
- You and your spouse checked the "No" box on line 5 of Form 1040EZ.

If you are not sure whether someone else can claim you (or your spouse if filing a joint return) as a dependent, read the rules for claiming a dependent in chapter 3.

If someone else can claim you (or your spouse if filing a joint return) as a dependent on his or her return, but does not, you still cannot claim the credit.

Example 1. In 2004, you were age 25, single, and living at home with your parents. You worked and were not a student. You earned \$7,500. Your parents cannot claim you as a dependent. When you file your return, you claim an exemption for yourself by checking the "No" box on line 5 of your Form 1040EZ. You meet this rule

Example 2. The facts are the same as in Example 1, except that you earned \$2,000. Your parents can claim you as a dependent but decide not to. You do not meet this rule. You cannot claim the credit because your parents could have claimed you as a dependent.

Rule 13. You Cannot Be a Qualifying Child of Another Person

You are a qualifying child of another person (your parent, guardian, foster parent, etc.) if all of the following statements are true.

- You are that person's son, daughter, adopted child, stepchild, grandchild, or eligible foster child. Or, you are that person's brother, sister, stepbrother, or stepsister (or the child or grandchild of that person's brother, sister, stepbrother, or stepsister) for whom that person cares as his or her own child.
- At the end of the year you were under age 19, or under age 24 and a full-time student, or any age if you were permanently and totally disabled at any time during the year.
- 3. You lived with that person in the United States for more than half of the year.

If you (or your spouse if filing a joint return) are a qualifying child of another person, you cannot claim the EIC. This is true even if the

person for whom you are a qualifying child does not claim the EIC or meet all of the rules to claim the EIC. Put "No" next to line 65a (Form 1040), line 41a (Form 1040A), or line 8a (Form 1040EZ).

Example. You lived with your mother all year. You are age 26 and permanently and totally disabled. Your only income was from a community center where you went three days a week to answer telephones. You earned \$3,400 for the year. Because you meet the relationship, age, and residency tests, you are a qualifying child of your mother. She can claim the EIC if she meets all the other requirements. Because you are a qualifying child of your mother, you cannot claim the EIC. This is so even if your mother cannot or does not claim the EIC.

Rule 14. You Must Have Lived in the United States More Than Half of the Year

Your home (and your spouse's if filing a joint return) must have been in the United States for more than half the year.

If it was not, put "No" next to line 65a (Form 1040), line 41a (Form 1040A), or line 8a (Form 1040EZ).

United States. This means the 50 states and the District of Columbia. It does not include U.S. possessions, such as Guam and Puerto Rico.

Homeless shelter. Your home can be any location where you regularly live. You do not need a traditional home. If you lived in one or more homeless shelters in the United States for more than half the year, you meet this rule.

Military personnel stationed outside the United States. U.S. military personnel stationed outside the United States on extended active duty (defined in *Rule 8*) are considered to live in the United States during that duty period for the EIC.

Part D. Figuring and Claiming the EIC

Read this part if you have met all the rules in Parts A and B, or all the rules in Parts A and C.

Part D discusses Rule 15. You must meet this rule, in addition to the rules in Parts A and B, or Parts A and C, to qualify for the earned income credit

This part of the chapter also explains how to figure the amount of your credit. You have two choices.

- Have the IRS figure the EIC for you. If you want to do this, see IRS Will Figure the EIC for You.
- 2. Figure the EIC yourself. If you want to do this, see *How To Figure the EIC Yourself*.

Rule 15. Your Earned Income Must Be Less Than:

- \$34,458 (\$35,458 for married filing jointly) if you have more than one qualifying child,
- \$30,338 (\$31,338 for married filing jointly) if you have one qualifying child, or
- \$11,490 (\$12,490 for married filing jointly) if you do not have a qualifying child.

Earned income generally means wages, salaries, tips, other taxable employee pay, and net earnings from self-employment. Employee pay is earned income only if it is taxable. Nontaxable employee pay, such as certain dependent care benefits and adoption benefits, is not earned income. But there is an exception for nontaxable combat pay, which you can choose to include in earned income. Earned income is explained in detail in Rule 7.

Figuring earned income. If you are self-employed, a statutory employee, or a member of the clergy or church employee who files Schedule SE (Form 1040), you will figure your earned income when you fill out Part 4 of EIC Worksheet B in the Form 1040 instructions.

Otherwise, figure your earned income by using the worksheet in Step 5 of the Form 1040 instructions for lines 65a and 65b or the Form 1040A instructions for lines 41a and 41b, or the worksheet in Step 2 of the Form 1040EZ instructions for lines 8a and 8b.

When using one of those worksheets to figure your earned income, you will start with the amount on line 7 (Form 1040 or Form 1040A) or line 1 (Form 1040EZ). You will then reduce that amount by any amount included on that line and described in the following list.

- . Scholarship or fellowship grants not reported on a Form W-2. A scholarship or fellowship grant that was not reported to you on a Form W-2 is not considered earned income for the earned income credit.
- Inmates. Amounts received for work performed while an inmate in a penal institution are not earned income for the earned income credit. This includes amounts received for work performed while in a work release program or while in a halfway house. If you received any amount for work done while an inmate in a penal institution and that amount is included in the total on line 7 (Form 1040 or Form 1040A) or line 1 (Form 1040EZ), put "PRI" and the amount on the dotted line next to line 7 (Form 1040), in the space to the left of the entry space for line 7 (Form 1040A), or in the space to the left of line 1 (Form 1040EZ).
- Deferred compensation plans. A pension or annuity from a nonqualified deferred compensation plan or a nongovernmental section 457(b) plan is not considered earned income for the earned income credit. If you received such an amount and it was included in the total on line 7 (Form 1040 or Form 1040A) or line 1 (Form 1040EZ), put "DFC" and the

amount on the dotted line next to line 7 (Form 1040), in the space to the left of the entry space for line 7 (Form 1040A), or in the space to the left of line 1 (Form 1040EZ). This amount may be reported in box 11 of your Form W-2. If you received such an amount but box 11 is blank, contact your employer for the amount received as a pension or annuity.

Clergy. If you are a member of the clergy who files Schedule SE and the amount on line 2 of that schedule includes an amount that was also reported on line 7 (Form 1040), subtract that amount from the amount on line 7 (Form 1040) and enter the result in the first space of the worksheet in Step 5 of the Form 1040 instructions for lines 65a and 65b. Put "Clergy" on the dotted line next to line 65a (Form 1040).

Church employees. A church employee means an employee (other than a minister or member of a religious order) of a church or qualified church-controlled organization that is exempt from employer social security and Medicare taxes. If you received wages as a church employee and included any amount on both line 5a of Schedule SE and line 7 (Form 1040), subtract that amount from the amount on line 7 (Form 1040) and enter the result in the first space of the worksheet in Step 5 of the Form 1040 instructions for lines 65a and 65b.

IRS Will Figure the EIC for You

The IRS will figure the amount of your EIC for you if you follow the steps explained in this section.



Please do not ask the IRS to figure your EIC unless you are eligible for it. Read the rules in Parts A, B, C, and D to see if you qualify.



If you want the IRS to also figure the amount of your income tax, see chapter 32.

Form 1040

If you file Form 1040 and want the IRS to figure your credit for you, follow these steps.

- 1. Put EIC on the dotted line next to line 65a. Then, if you have any of the types of income described earlier under Inmates, Deferred compensation plans, or Clergy, follow the instructions given there.
- 2. Complete all other parts of your return that apply to you (including line 60), but do not fill in lines 70, 71, 72a, and 74. If you do not have a qualifying child, stop here.
- 3. If you have a qualifying child, complete Schedule EIC according to its instructions. Be sure to enter the child's social security number on line 2 of that schedule. If you do not, your credit may be reduced or disallowed. Attach Schedule EIC to your return.

Form 1040A

If you file Form 1040A and want the IRS to figure your credit for you, follow these steps.

- 1. Put EIC to the left of the entry space for line 41a. Then, if you have any of the types of income described earlier under Inmates or Deferred compensation plans, follow the instructions given there.
- 2. Complete all other parts of your return that apply to you (including line 37), but do not fill in lines 43, 44, 45a, and 47. If you do not have a qualifying child, stop here.
- 3. If you have a qualifying child, complete Schedule EIC according to its instructions. Be sure to enter the child's social security number on line 2 of that schedule. If you do not, your credit may be reduced or disallowed. Attach Schedule EIC to your re-

Form 1040EZ

If you file Form 1040EZ and want the IRS to figure your credit for you, follow these steps.

- 1. Put EIC in the space to the left of line 8a. Then if you have any of the types of income described earlier under Inmates or Deferred compensation plans, follow the instructions given there.
- 2. Complete all other parts of your return that apply to you, but do not fill in lines 9, 11a, or 12.

How To Figure the **EIC Yourself**

To figure the EIC yourself use the EIC Worksheet in the instructions for the form you are using (Form 1040, Form 1040A, or Form 1040EZ).

Form 1040 and EIC Worksheet. If you file Form 1040 and want to figure the credit yourself, follow these steps.

- 1. Go to your form instruction booklet and turn to the instructions for lines 65a and 65b, and look for Worksheet A or Worksheet B.
- 2. Complete the EIC Worksheet that applies to your situation according to its instructions. Complete Worksheet B if you were self-employed, a member of the clergy or a church employee who files Schedule SE, or a statutory employee filing Schedule C or C-EZ. Find the amount of your credit in the EIC Table in your instruction booklet.
- 3. Enter the amount of your earned income credit from Worksheet A or B on Form 1040, line 65a.
- 4. Keep the EIC Worksheet for your records. Do not attach it to your income tax return. If you do not have a qualifying child, stop
- 5. If you have a qualifying child, complete Schedule EIC according to its instructions. Be sure to enter the child's social security

number on line 2 of that schedule. If you do not, your credit may be reduced or disallowed. Attach Schedule EIC to your return.

Form 1040A and EIC Worksheet. If you file Form 1040A and want to figure the credit yourself, follow these steps.

- Go to your form instruction booklet and turn to the instructions for lines 41a and 41b, and look for the EIC Worksheet.
- Complete the EIC Worksheet according to its instructions. Find the amount of your credit in the EIC Table in your form instruction booklet.
- Enter the amount of your earned income credit from line 6 of the EIC Worksheet on Form 1040A, line 41a.
- Keep the EIC Worksheet for your records. Do not attach it to your income tax return. If you do not have a qualifying child, stop here.
- If you have a qualifying child, complete Schedule EIC according to its instructions.
 Be sure to enter the child's social security number on line 2 of that schedule. If you do not, your credit may be reduced or disallowed. Attach Schedule EIC to your return.

Form 1040EZ and EIC Worksheet. If you file Form 1040EZ and want to figure the credit yourself, follow these steps.

- Go to your form instruction booklet and turn to the instructions for lines 8a and 8b and look for the EIC Worksheet.
- Complete the EIC Worksheet according to its instructions. Find the amount of your credit in the EIC Table in your form instruction booklet.
- 3. Enter the amount of your earned income credit from line 6 of the EIC Worksheet on Form 1040EZ, line 8a.
- 4. Keep the EIC Worksheet for your records. Do not attach it to your income tax return.

Examples

The following two comprehensive examples (complete with filled-in forms) may be helpful.

- John and Janet Smith, a married couple with one qualifying child and using Form 1040A.
- Kelly Green, age 30, a student, with no qualifying child and using Form 1040EZ.

Example 1. John and Janet Smith (Form 1040A)

John and Janet Smith are married and will file a joint return. They have one child, Amy, who is 3 years old. Amy lived with John and Janet for all of 2004. John worked and earned \$9,500. Janet

worked part of the year and earned \$1,500. Their earned income and AGI are \$11,000. John and Janet qualify for the earned income credit and fill out the EIC Worksheet and Schedule EIC. The Smiths will attach Schedule EIC to Form 1040A when they send their completed return to the IRS.

They took the following steps to complete Schedule EIC and the EIC Worksheet.

Completing Schedule EIC

The Smiths complete Schedule EIC because they have a qualifying child. They enter "John and Janet Smith" and John's SSN (the SSN that appears first on their Form 1040A) on the line at the top of Schedule EIC. The Smiths then fill out *Qualifying Child Information* (lines 1–6).

- Line 1. The Smiths enter Amy's first name and last name in the column "Child 1."
 - Line 2. They enter Amy's SSN.
- Line 3. They enter Amy's year of birth (2001).

Lines 4a and 4b. The Smiths skip lines 4a and 4b because Amy was born after 1985.

- **Line 5.** The Smiths enter "Daughter." This line shows Amy's relationship to John and Janet.
- **Line 6.** The Smiths enter "12." This is how many months Amy lived with them in 2004.

Completing the EIC Worksheet

Next, the Smiths will complete the EIC Worksheet to figure their earned income credit.

Line 1. The Smiths enter \$11,000 (their earned income).

Line 2. The Smiths go to the Earned Income Credit Table in the Form 1040A instructions. The Smiths find their income of \$11,000 within the range of \$11,000 to \$11,050. They follow this line across to the column that describes their filing status and number of children and find \$2,604. They enter \$2,604 on line 2.

Line 3. The Smiths enter their AGI of \$11,000.

Line 4. The Smiths check the "Yes" box because lines 1 and 3 are the same (\$11,000). They skip line 5 and enter the amount from line 2 (\$2,604) on line 6.

Line 6. The Smiths' EIC is \$2,604.

Example 2. Kelly Green (Form 1040EZ)

Kelly Green is age 30 and a full-time student. She lived with her parents in the United States for all of 2004. She had a part-time job and earned \$6,240. She earned \$20 interest on a savings account. She is not eligible to be claimed as a dependent on her parents' return. Although she lived with her parents, she is not their qualifying child because she does not meet the age test. She does not have any children.

Kelly qualifies for the earned income credit. Kelly will file Form 1040EZ and complete the EIC Worksheet.

Completing the EIC Worksheet

Kelly figures the amount of her earned income credit on the EIC Worksheet as follows.

- **Line 1.** She enters \$6,240 (her earned income).
- Line 2. Kelly goes to the Earned Income Credit Table in the forms instruction booklet. She finds her earned income of \$6,240 in the range of \$6,200 to \$6,250. Kelly follows this line across to the column that describes her filing status and number of children and finds \$390. She enters \$390 on line 2.
 - Line 3. Kelly enters \$6,260 (her AGI).
- *Line 4.* Kelly checks the "No" box because lines 1 and 3 are not the same.
- **Line 5.** Kelly checks the "Yes" box because the amount on line 3 (\$6,260) is less than \$6,400. She leaves line 5 blank and enters the amount from line 2, \$390, on line 6.
- **Line 6.** She enters \$390 here and on Form 1040EZ, line 8a. Kelly's earned income credit is \$390.

Advance Earned Income Credit

Do you expect to be eligible for the EIC this year (2005) and to have a qualifying child? If so, you can choose to get payments of the EIC in your paycheck now instead of waiting to get your EIC all at once in 2006 when you file your tax return for the year 2005. These payments are called advance EIC payments. This chapter explains how you may be able to get them this year and how to report them on your tax return.

Who can get the advance payment of the earned income credit? To get part of the earned income credit paid to you throughout the year in your paycheck, you must meet all the following rules.

- You must expect that your earned income and AGI will each be less than a certain amount. The amount in 2004 was \$30,338 (\$31,338 if you expected to file married filing jointly). The amount for 2005 will be higher. (See the 2005 Form W-5 for the 2005 amount.)
- 2. You must expect to have a qualifying child.
- You must expect to meet all the rules in Parts A, B, and D of this chapter or in the instructions for Form W-5.

Persons who are not entitled to receive advance payments. Under certain circumstances, even if you meet these rules, you may not be entitled to get EIC. If your wages are not subject to federal income tax, social security tax, or Medicare tax withholding, you cannot get the advance payment of the earned income credit. If you are a farm worker and are paid on a daily basis, your employer is not required to pay you the advance amount of the credit.

How To Get Advance Payments for 2005

If you meet the rules stated above under *Who* can get the advance payment of the earned income credit, give your employer a Form W-5, Earned Income Credit Advance Payment Certificate, for 2005.

After you have read the instructions and completed Form W-5, give the lower part of the form to your employer. Keep the top part for your records.

More than one employer. If you have more than one employer, give a certificate to only one of them. If you are married and both you and your spouse are employed and expect to qualify for the credit, you may give a Form W-5 to your employer and your spouse may give one to his or her employer.

If you receive advance payments of EIC in 2005, you must file a 2005 tax return (even if you would not otherwise have to file) to report the payments and claim any additional EIC. Box 9 of

your Form W-2 will show the amount you received. See the instructions for Form 1040 or Form 1040A for the line number on which you report advance payments of EIC.



You cannot use Form 1040EZ to report your advance payments. You must file Form 1040 or Form 1040A.

Receipt of advance payments you do not qualify for. If you receive advance payments of EIC in 2005, and later find out that you are not eligible for some or all of them, you still must report them on your tax return.

When to give your employer a new Form W-5. The 2005 Form W-5 you give to your employer is valid until December 31, 2005. If you expect to be eligible for EIC in 2006 and you want to receive advance payments, you must give your employer a new Form W-5 in 2006. Do this each year you expect to be eligible for the EIC.

If you no longer want to get advance payments or if your situation changes and you no longer qualify for the earned income credit, you

must give your employer a new Form W-5. Check the "No" box on line 1 of the new form.

If your spouse files a Form W-5 with his or her employer, you must file a new Form W-5 with your employer. Check the "Yes" box on line 3

Advance Payments Received in 2004

If you received advance payments of EIC in 2004, you must file Form 1040 or Form 1040A to report the payments. Your Form W-2, box 9, will show the amount you received. Report the amount on line 60 (Form 1040) or line 37 (Form 1040A).



You cannot use Form 1040EZ to report your advance payments.

SCHEDULE EIC (Form 1040A or 1040)

Earned Income Credit

Qualifying Child Information



OMB No. 1545-0074

Attachment Sequence No. 43

Department of the Treasury Internal Revenue Service Name(s) shown on return Complete and attach to Form 1040A or 1040 only if you have a qualifying child.

John and Janet Smith

Your social security number 222 + 00 + 2222

Before you begin:

See the instructions for Form 1040A, lines 41a and 41b, or Form 1040, lines 65a and 65b, to make sure that (a) you can take the EIC and (b) you have a qualifying child.



- If you take the EIC even though you are not eligible, you may not be allowed to take the credit for up to 10 years. See back of schedule for details.
- It will take us longer to process your return and issue your refund if you do not fill in all lines that apply for each qualifying child.
- Be sure the child's name on line 1 and social security number (SSN) on line 2 agree with the child's social security card. Otherwise, at the time we process your return, we may reduce or disallow your EIC. If the name or SSN on the child's social security card is not correct, call the Social Security Administration at 1-800-772-1213.

Q	ualifying Child Information	C	hild 1	С	hild 2
1	Child's name If you have more than two qualifying children, you only have to list two to get the maximum credit.	First name Amy	Last name Smith	First name	Last name
2	Child's SSN The child must have an SSN as defined on page 42 of the Form 1040A instructions or page 44 of the Form 1040 instructions unless the child was born and died in 2004. If your child was born and died in 2004 and did not have an SSN, enter "Died" on this line and attach a copy of the child's birth certificate.	ect to	0 2224		
3	Child's year of birth	Year <u>2</u> If born after 1 and 4b; go to	O O 1 1985, skip lines 4a line 5.	Year If born after and 4b; go to	
-	If the child was born before 1986— Was the child under age 24 at the end of 2004 and a student?	Yes. Go to line 5.	No. Continue	Yes. Go to line 5.	No. Continue
b	Was the child permanently and totally disabled during any part of 2004?	Yes. Continue	No. The child is not a qualifying child.	Yes. Continue	No. The child is not a qualifying child.
5	Child's relationship to you (for example, son, daughter, grandchild, niece, nephew, foster child, etc.)	Daughtei	r		
6	Number of months child lived with you in the United States during 2004 • If the child lived with you for more than half of 2004 but less than 7 months, enter "7." • If the child was born or died in 2004 and your home was the child's home for the entire time he or she was alive during 2004, enter "12."	Do not enter m	1_2_ months ore than 12 months.	Do not enter m	months ore than 12 months.



You may also be able to take the additional child tax credit if your child (a) was under age 17 at the end of 2004, (b) is claimed as your dependent on line 6c of Form 1040A or Form 1040, and (c) is a U.S. citizen or resident alien. For more details, see the instructions for line 42 of Form 1040A or line 67 of Form 1040.

For Paperwork Reduction Act Notice, see Form 1040A or 1040 instructions.

Cat. No. 13339M

Schedule EIC (Form 1040A or 1040) 2004

Earned Income Credit (EIC) Worksheet—Line 41

Keep for Your Records



Part 1 All Filers	 Enter your earned income from Step 5 on page 40. Look up the amount on line 1 above in the EIC Table on pages 43–47 to find the credit. Be sure you use the correct column for your filing status and the number of children you have. Enter the credit here. If line 2 is zero, You cannot take the credit. Put "No" to the left of the entry space for line 41. Enter the amount from Form 1040A, line 22.
	4. Are the amounts on lines 3 and 1 the same? ☐ Yes. Skip line 5; enter the amount from line 2 on line 6. ☐ No. Go to line 5.
Part 2 Filers Who Answered "No" on Line 4	 5. If you have: No qualifying children, is the amount on line 3 less than \$6,400 (\$7,400 if married filing jointly)? 1 or more qualifying children, is the amount on line 3 less than \$14,050 (\$15,050 if married filing jointly)? Yes. Leave line 5 blank; enter the amount from line 2 on line 6. No. Look up the amount on line 3 in the EIC Table on pages 43–47 to find the credit. Be sure you use the correct column for your filing status and the number of children you have. Enter the credit here. Look at the amounts on lines 5 and 2. Then, enter the smaller amount on line 6.
Part 3 Your Earned Income Credit	6. This is your earned income credit. Reminder— If you have a qualifying child, complete and attach Schedule EIC. If your EIC for a year after 1996 was reduced or disallowed, see page 40 to find out if you must file Form 8862 to take the credit



Filled-in EIC Worksheet—Kelly Green (Page references are to the Form 1040EZ Instructions)

Earned Income Credit (EIC) Worksheet—Line 8

Keep for Your Records



Part 1 All Filers	 Enter your earned income from Step 2 on page 16.
Part 2 Filers Who Answered "No" on Line 4	 5. Is the amount on line 3 less than \$6,400 (\$7,400 if married filing jointly)? ✓ Yes. Leave line 5 blank; enter the amount from line 2 on line 6. ☐ No. Look up the amount on line 3 in the EIC Table on page 18 to find the credit. Be sure you use the correct column for your filing status. Enter the credit here. Look at the amounts on lines 5 and 2. Then, enter the smaller amount on line 6.
Part 3 Your Earned Income Credit	6. This is your earned income credit. Enter this amount on Form 1040EZ, line 8. If your EIC for a year after 1996 was reduced or disallowed, see page 16 to find out if you must file Form 8862 to take the credit for 2004.



EIC Eligibility Checklist

You may claim the EIC if you answer "Yes" to all the following questions.*		
1. la vieur ACI lega than	Yes	No
 1. Is your AGI less than: \$11,490 (\$12,490 if married filing jointly) if you do not have a qualifying child, \$30,338 (\$31,338 if married filing jointly) if you have one qualifying child, or \$34,458 (\$35,458 if married filing jointly) if you have more than one qualifying child? (See <i>Rule 1</i>.) 		
2. Do you, your spouse, and your qualifying child each have a valid SSN? (See Rule 2.)		
3. Is your filing status married filing jointly, head of household, qualifying widow(er), or single? (See Rule 3.)		
Caution: If you are a nonresident alien, answer " Yes " only if your filing status is married filing jointly and you are married to a U.S. citizen or resident alien. (See <i>Rule 4</i> .)		
 Answer "Yes" if you are not filing Form 2555 or Form 2555-EZ. Otherwise, answer "No". (See Rule 5.) 		
5. Is your investment income \$2,650 or less? (See Rule 6.)		
 6. Is your total earned income at least \$1 but less than: \$11,490 (\$12,490 if married filing jointly) if you do not have a qualifying child, \$30,338 (\$31,338 if married filing jointly) if you have one qualifying child, or \$34,458 (\$35,458 if married filing jointly) if you have more than one qualifying child? (See <i>Rules 7</i> and <i>15</i>.) 	<u> </u>	0
 7. Answer "Yes" if you (and your spouse if filing a joint return) are not a qualifying child of another person. Otherwise, answer "No". (See Rules 10 and 13.) STOP: If you have a qualifying child, answer questions 8 and 9 and skip 10–12. If you do not have a qualifying child, skip questions 8 and 9 and answer 10–12.* 		
8. Does your child meet the age, residency, and relationship tests for a qualifying child? (See <i>Rule</i> 8.)	۵	٥
9. Is your child a qualifying child only for you? Answer "Yes" if your qualifying child also meets the tests to be a qualifying child of another person, but either (a) the other person is not claiming the EIC using that child, or (b) if both you and the other person claim the EIC using that child, Rule 9 will allow only you to treat the child as a qualifying child. (See Rule 9.)		
10. Were you (or your spouse if filing a joint return) at least age 25 but under 65 at the end of 2004? (See Rule 11.)		
11. Answer "Yes" if you (and your spouse if filing a joint return) cannot be claimed as a dependent on anyone else's return. Answer "No" if you (or your spouse if filing a joint return) can be claimed as a dependent on someone else's return. (See <i>Rule 12</i> .)		
12. Was your main home (and your spouse's if filing a joint return) in the United States for more than half the year? (See <i>Rule 14</i> .)		
 * PERSONS WITH A QUALIFYING CHILD: If you answered "Yes" to questions 1 through 9, you EIC. Remember to fill out Schedule EIC and attach it to your Form 1040 or Form 1040A. You ca 1040EZ. PERSONS WITHOUT A QUALIFYING CHILD: If you answered "Yes" to questions 1 through 7 through 12, you can claim the EIC. If you answered "No" to any question that applies to you: You cannot claim the EIC. 	nnot use	Form

39.

Other Credits

What's New

Adoption credit. The maximum adoption credit increases to \$10,390. See *Adoption Credit*, later for more information.

Excess withholding of social security tax and tier 1 railroad retirement tax. Social security and tier 1 railroad retirement tax (RRTA) are both withheld at a rate of 6.2% of wages. The maximum wages subject to this tax increased to \$87,900 in 2004. If you had two or more employers and they withheld too much social security or RRTA tax during 2004, you may be entitled to a credit of the excess withholding. For more information about the credit, see *Credit for Excess Social Security Tax or Railroad Retirement Tax Withheld* under *Refundable Credits*, later.

Introduction

This chapter discusses the following credits.

- · Adoption credit.
- · Foreign tax credit.
- Mortgage interest credit.
- · Retirement savings contributions credit.
- Credit for prior year minimum tax.
- · Credit for electric vehicles.
- Credit for excess social security tax or railroad retirement tax withheld.
- Credit for tax on undistributed capital gain.
- · Health coverage tax credit.

Several other credits are discussed in other chapters in this publication.

- Child and dependent care credit (chapter 34).
- Credit for the elderly or the disabled (chapter 35).
- Child tax credit (chapter 36).
- Education credits (chapter 37).
- Earned income credit (chapter 38).

Nonrefundable credits. The first part of this chapter, *Nonrefundable Credits*, covers six credits that you subtract directly from your tax. These credits may reduce your tax to zero. If these credits are more than your tax, the excess is not refunded to you.

Refundable credits. The second part of this chapter, *Refundable Credits*, covers three credits that are treated as payments and are refundable to you. These credits are added to the federal income tax withheld and any estimated

tax payments you made. If this total is more than your total tax, the excess will be refunded to you.

Useful Items

You may want to see:

Publication

- ☐ 502 Medical and Dental Expenses
- 514 Foreign Tax Credit for Individuals
- □ 530 Tax Information for First-Time Homeowners
- ☐ 535 Business Expenses
- ☐ **590** Individual Retirement Arrangements (IRAs)
- ☐ 968 Tax Benefits for Adoption

Form (and Instructions)

- ☐ 1116 Foreign Tax Credit (Individual, Estate, or Trust)
- 2439 Notice to Shareholder of Undistributed Long-Term Capital Gains
- □ 8396 Mortgage Interest Credit
- 8801 Credit For Prior Year Minimum Tax— Individuals, Estates, and Trusts
- 8828 Recapture of Federal Mortgage Subsidy
- □ 8834 Qualified Electric Vehicle Credit
- □ 8839 Qualified Adoption Expenses
- 8880 Credit for Qualified Retirement Savings Contributions
- □ 8885 Health Coverage Tax Credit

Nonrefundable Credits

The credits discussed in this part of the chapter can reduce your tax. However, if the total of these credits is more than your tax, the excess is not refunded to you.

Adoption Credit

You may be able to take a tax credit of up to \$10,390 for qualifying expenses paid to adopt an eligible child. A credit of up to \$10,390 may be allowed for the adoption of a child with special needs even if you do not have any qualifying expenses.

If your modified adjusted gross income (AGI) is more than \$155,860, your credit is reduced. If your modified AGI is \$195,860 or more, you cannot claim the credit.



The amount of expenses paid or incurred before 2002 that can be taken into account is limited to the pre-2002

dollar limits. The limit on these expenses is \$5,000 (\$6,000 in the case of a child with special needs, defined later).

Qualifying expenses. Qualifying adoption expenses are reasonable and necessary adoption fees, court costs, attorney fees, traveling ex-

penses (including amounts spent for meals and lodging) while away from home, and other expenses directly related to, and whose principal purpose is for, the legal adoption of an eligible child.

Nonqualifying expenses. Qualifying adoption expenses do not include expenses:

- That violate state or federal law,
- For carrying out any surrogate parenting arrangement,
- For the adoption of your spouse's child,
- Paid using funds received from any federal, state, or local program,
- Allowed as a credit or deduction under any other federal income tax rule, or
- Paid or reimbursed by your employer or any other person or organization.

Eligible child. The term "eligible child" means any individual:

- 1. Under 18 years old, or
- 2. Physically or mentally incapable of caring for himself or herself.

Child with special needs. An eligible child is a child with special needs if all three of the following apply.

- He or she is a citizen or resident of the United States (including U.S. possessions).
- A state (including the District of Columbia) determines that the child cannot or should not be returned to his or her parents' home.
- The state has determined that the child will not be adopted unless assistance is provided to the adoptive parents. Factors used by the state to make this determination include:
 - a. The child's ethnic background,
 - b. The child's age,
 - c. Whether the child is a member of a minority or sibling group, or
 - d. Whether the child has a medical condition or physical, mental, or emotional handicap.

When to claim the credit. Generally, for any year before the adoption becomes final, you take the credit in the year after your qualified expenses are paid or incurred. See Publication 968 for more specific information on when to claim the credit.

Foreign child. If the child is not a U.S. citizen or resident, you cannot take the credit unless the adoption becomes final. You treat all adoption expenses paid or incurred in years before the adoption becomes final as paid or incurred in the year it becomes final.

How to claim the credit. To claim the credit, you must complete Form 8839 and attach it to your Form 1040 or Form 1040A. Enter the credit on Form 1040, line 52, or Form 1040A, line 34.

Foreign Tax Credit

You generally can choose to claim income taxes you paid or accrued during the year to a foreign country or U.S. possession as a credit against your U.S. income tax. Or, you can deduct them as an itemized deduction (see chapter 24).

You cannot take a credit (or deduction) for foreign income taxes paid on income that you exclude from U.S. tax under any of the following.

- 1. Foreign earned income exclusion.
- 2. Foreign housing exclusion.
- 3. Possession exclusion.
- 4. Extraterritorial income exclusion.

Limit on the credit. Unless you can elect not to file Form 1116, your foreign tax credit cannot be more than your U.S. tax liability (Form 1040, line 43), multiplied by a fraction. The numerator of the fraction is your taxable income from sources outside the United States. The denominator is your total taxable income from U.S. and foreign sources. See Publication 514 for more information.

How to claim the credit. Complete Form 1116 and attach it to your Form 1040. Enter the credit on Form 1040, line 46.

Election not to file Form 1116. You will not be subject to the limit and may be able to claim the credit without using Form 1116 if all the following requirements are met.

- Your only foreign source income for the tax year is passive income (dividends, interest, royalties, etc.) that is reported to you on a payee statement (such as a Form 1099-DIV, Dividends and Distributions, or 1099-INT, Interest Income).
- Your qualified foreign taxes for the tax year are not more than \$300 (\$600 if filing a joint return) and are reported on a payee statement.
- 3. You elect this procedure for the tax year.

If you qualify and elect not to file Form 1116, enter the amount of your foreign taxes paid on Form 1040, line 46.



If you make this election, you cannot carry back or carry over any unused foreign tax to or from this tax year.

Mortgage Interest Credit

The mortgage interest credit is intended to help lower-income individuals afford home ownership. If you qualify, you can claim the credit each year for part of the home mortgage interest you pay.

Who qualifies. You may be eligible for the credit if you were issued a mortgage credit certificate (MCC) from your state or local government. Generally, an MCC is issued only in connection with a new mortgage for the purchase of your main home.

Amount of credit. Figure your credit on Form 8396. If your mortgage is equal to (or smaller than) the certified indebtedness amount (loan) shown on your MCC, enter on Form 8396, line 1,

all the interest you paid on your mortgage during the year.

If your mortgage loan amount is larger than the certified indebtedness amount shown on your MCC, you can figure the credit on only part of the interest you paid. To find the amount to enter on line 1, multiply the total interest you paid during the year on your mortgage by the following fraction.

Certified indebtedness amount on your MCC

Original amount of your mortgage

If two or more persons (other than a married couple filing a joint return) hold an interest in the home to which the MCC relates, the credit must be divided based on the interest held by each person. See Publication 530 for further information.



If the certificate credit rate is higher than 20%, the credit you are allowed cannot be more than \$2,000.

Carryforward. If your allowable credit is reduced because of the limit based on your tax, you can carry forward the unused portion of the credit to the next 3 years or until used, whichever comes first.

If you are subject to the \$2,000 limit because your certificate credit rate is more than 20%, you cannot carry forward any amount more than \$2,000 (or your share of the \$2,000 if you must divide the credit).

How to claim the credit. Figure your 2004 credit and any carryforward to 2005 on Form 8396, and attach it to your Form 1040. Be sure to include any credit carryforward from 2001, 2002, and 2003.

Include the credit in your total for Form 1040, line 53, and check box a.

Reduced home mortgage interest deduction. If you itemize your deductions on Schedule A (Form 1040), you must reduce your home mortgage interest deduction by the amount of the mortgage interest credit shown on line 3 of Form 8396. You must do this even if part of that amount is to be carried forward to 2005. For more information about the home mortgage interest deduction, see chapter 25.

Recapture of federal mortgage subsidy. If you received an MCC with your mortgage loan, you may have to recapture (pay back) all or part of the benefit you received from that program. The recapture may be required if you sell or dispose of your home at a gain during the first 9 years after the date you closed your mortgage loan. See Publication 523, Selling Your Home, for more information.

Retirement Savings Contributions Credit

You may be able to take a tax credit of up to \$1,000 (\$2,000 if married filing jointly) for making eligible contributions to an employer-sponsored retirement plan or to an individual retirement arrangement (IRA). The credit is a percentage of the qualifying contributions, with

the highest rate for taxpayers with the least income.

You cannot claim this credit if any of the following apply.

- The amount of your 2004 adjusted gross income (discussed next) is more than \$25,000 (\$37,500 if head of household, \$50,000 if married filing jointly).
- 2. You were born after January 1, 1987.
- 3. You are claimed as a dependent on another person's 2004 tax return.
- 4. You were a full-time student in 2004.

The amount of credit you can take depends on your filing status, your adjusted gross income (AGI), and your eligible contributions.

Adjusted gross income (AGI). This is generally the amount on Form 1040, line 37, or Form 1040A, line 22. However, you must add to that amount any exclusion or deduction claimed for the year for:

- Foreign earned income,
- Foreign housing costs,
- Income for residents of American Samoa, and
- Income from Puerto Rico.

Eligible contributions. These include contributions to a traditional or Roth IRA and salary reduction contributions (elective deferrals) to most employer-sponsored retirement plans. They also include certain voluntary after-tax employee contributions.

Contributions reduced. Your eligible contributions must be reduced by certain taxable and nontaxable distributions made after 2001 and before the due date (including extensions) of your 2004 tax return.

See Publication 590, chapter 4, for more specific information on eligible contributions and the reductions you must make.

Limit on the credit. After your contributions are reduced, the maximum annual contributions on which you can base the credit is \$2,000 per person. This makes the maximum possible credit \$1,000 per return (\$2,000 if married filing jointly).

How to figure and report the credit. The amount of the credit you can get is based on the contributions you make and your credit rate. Your credit rate can be as low as 10% or as high as 50%. Your credit rate depends on your income and your filing status. See Form 8880 to determine your credit rate.

The maximum contribution taken into account is \$2,000 per person. On a joint return, up to \$2,000 is taken into account for each spouse.

Figure the credit on Form 8880. Report the credit on line 50 of your Form 1040 or line 32 of your Form 1040A and attach Form 8880 to your return

Credit for Prior Year Minimum Tax

The tax laws give special treatment to some kinds of income and allow special deductions and credits for some kinds of expenses. If you

benefit from these laws, you may have to pay at least a minimum amount of tax in addition to any other tax on these items. This is called the alternative minimum tax.

The special treatment of some items of income and expenses only allows you to postpone paying tax until a later year. If in prior years you paid alternative minimum tax because of these tax postponement items, you may be able to claim a credit for prior year minimum tax against your current year's regular tax. The amount of the credit cannot reduce your current year's tax below your current year's tentative alternative minimum tax.

You may be able to take a credit against your regular tax if for 2003 you had:

- An alternative minimum tax liability and adjustments or preferences other than exclusion items,
- A minimum tax credit that you are carrying forward to 2004, or
- An unallowed nonconventional source fuel credit or qualified electric vehicle credits.

How to claim the credit. Figure your 2004 credit and any carryforward to 2005 on Form 8801, and attach it to your Form 1040. Include the credit in your total for Form 1040, line 54, and check box b. You can carry forward any unused credit for prior year minimum tax to later years until it is completely used.

For additional information about the credit, see the instructions for Form 8801.

Qualified Electric Vehicle Credit

You may be allowed a tax credit if you placed a qualified electric vehicle in service during the year.

Qualified electric vehicle. This is a vehicle that:

- Has at least four wheels and is manufactured primarily for use on public streets, roads, and highways,
- Is powered primarily by an electric motor drawing current from rechargeable batteries, fuel cells, or other portable sources of electrical current,
- · Is originally used by you,
- Is acquired for your own use, not for resale,
- Has never been used as a nonelectric vehicle, and
- Is used predominately in the United States.

Amount of credit. If you placed a qualified electric vehicle in service during 2004, the credit is generally 10% of the cost of the vehicle. However, if the vehicle is a depreciable business asset, you must reduce the cost of the vehicle by any section 179 deduction before figuring the credit. See Publication 463, Travel, Entertainment, Gift, and Car Expenses, for information on the section 179 deduction.

The credit is limited to \$4,000 for each vehicle placed in service in 2004.

Recapture. The credit will be subject to recapture if, within 3 years after the date you place the vehicle in service, the vehicle is used predominately outside the United States or is modified (or its use is modified) so that it is no longer eligible for the credit. You recapture the credit by adding part or all of it to your income tax for the year in which the recapture event occurs. See chapter 12 of Publication 535 for more information

How to claim the credit. To claim the credit, complete Form 8834 and attach it to your Form 1040. Include the credit in your total for Form 1040, line 54. Check box c, and print "8834" on the line next to box c.



Do not confuse this credit with the deduction for clean-fuel vehicles.

Refundable Credits

The following credits are refundable and are treated as payments of tax.

- Credit for excess social security tax or railroad retirement tax withheld.
- · Credit for tax on undistributed capital gain.
- Health coverage tax credit.

Credit for Excess Social Security Tax or Railroad Retirement Tax Withheld

Most employers must withhold social security tax from your wages. If you work for a railroad employer, that employer must withhold tier 1 railroad retirement (RRTA) tax and tier 2 RRTA tax.

If you worked for two or more employers in 2004, you may have had too much social security or RRTA tax withheld from your pay. You can claim the excess social security or RRTA tier 1 tax as a credit against your income tax. The following table shows the maximum amount of wages subject to tax and the maximum amount of tax that should have been withheld in 2004.

Type of tax	Maximum wages subject to tax	Maximum tax that should have been withheld
Social security or		
RRTA tier 1	\$87,900	\$5,449.80
RRTA tier 2	\$65,100	\$3,189.90



All wages are subject to Medicare tax withholding.



Use Form 843, Claim for Refund and Request for Abatement, to claim a refund of excess RRTA tier 2 tax. See

Publication 505, Tax Withholding and Estimated Tax, for details.

One employer. If any one employer withheld social security or RRTA tax that exceeded the amounts in the preceding table, you cannot claim the extra amount withheld by that employer as a credit against your income tax. Your employer must adjust this for you.

Joint return. If you are filing a joint return, you cannot add the social security or RRTA tax withheld from your spouse's wages to the amount withheld from your wages. Figure the credit separately for you and your spouse to determine if either of you has excess withholding.

How to figure the credit if you did not work for a railroad. If you did not work for a railroad during 2004, figure the credit as follows:

1. Add all social security tax withheld

Example. You are married and file a joint return with your spouse who had no gross income in 2004. During 2004, you worked for the Brown Shoe Company and earned \$52,000 in wages. Social security tax of \$3,224 was withheld. You also worked for another employer in 2004 and earned \$40,200 in wages. \$2,492.40 of social security tax was withheld from these wages. Because you worked for more than one employer and your total wages were more than \$87,900, you can claim a credit of \$266.60 for the excess social security tax withheld.

1040, line 66 (or Form 1040A, line

1. Add all social security tax withheld (but not more than \$5,449.80 for each employer). Enter the total \$5,716.40 2. Enter any uncollected social security tax on tips or group-term life insurance included in the total on Form 1040, line 62 -0-3. Add lines 1 and 2. If \$5,449.80 or less, stop here. You cannot claim 5,716.40 4. Social security tax limit 5,449.80 5. Credit. Subtract line 4 from line 3. Enter the result here and on Form 1040, line 66 (or Form 1040A, line \$266.60

How to figure the credit if you worked for a railroad. If you were a railroad employee during 2004, figure the credit as follows:

- Add all social security and tier 1
 RRTA tax withheld (but not more than \$5,449.80 for each employer).
 Enter the total here
 Enter any uncollected social security and tier 1 RRTA tax on tips or group-term life insurance included in the total on Form 1040.

5,449.80

5. Credit. Subtract line 4 from line 3. Enter the result here and on Form 1040, line 66 (or Form 1040A, line 43)

How to claim the credit. Enter the credit on Form 1040, line 66. You cannot claim the credit on Form 1040A or Form 1040EZ.

Credit for Tax on Undistributed Capital Gain

You must include in your income any amounts that regulated investment companies (commonly called mutual funds) or real estate investment trusts (REITs) allocated to you as capital gain distributions, even if you did not actually receive them. If the mutual fund or REIT paid a tax on the capital gain, you are allowed a credit for the tax since it is considered paid by you. The mutual fund or REIT will send you Form 2439, Notice to Shareholder of Undistributed Long-Term Capital Gains, showing the undistributed capital gains and the tax paid, if any. Claim the credit for the tax paid by entering the amount on line 69, Form 1040, and checking box a. Attach Copy B of Form 2439 to your return. See Capital Gain Distributions in chapter 9 for more information on undistributed capital

Health Coverage Tax Credit

There is a health coverage tax credit available to certain individuals who receive a pension benefit from the Pension Benefit Guaranty Corporation (PBGC) or are eligible to receive certain Trade Adjustment Assistance (TAA) or who are eligible for the Alternate Trade Adjustment Assistance

(ATAA) program. You qualify for this credit if you:

- 1. Are an eligible individual,
- Pay for qualified health insurance covering an eligible coverage month for yourself or for yourself and qualifying family members,
- 3. Do not have other specified coverage, and
- 4. Are not in prison.

You qualify for this credit on a month-by-month basis. If you qualify, you can claim a credit equal to 65% of the premiums you pay for qualified health insurance.

You can either take this credit on your tax return or have it paid on your behalf in advance to your insurance company. Your payments and any payments paid on your behalf in advance are treated as having been made on the first day of the month for which they are made. If the credit is paid on your behalf in advance, that amount will reduce the amount of the credit you can claim on your tax return. If you received National Emergency Grant (NEG) payments during 2004 for qualified health insurance, that amount will also reduce the amount of the credit you can claim.



You are not entitled to the credit for a month, if on the first day of that month, you are either:

- · Covered by Medicare, or
- Covered by a group health plan available through your or your spouse's employer if the employer contributes 50% or more of the premium.

For a definition of an eligible individual, see the following discussion. For definitions of the terms in (2) and (3) earlier, including qualified health insurance and other specified coverage, see Publication 502.

Eligible Individual

You are an eligible individual for any month during which one of the following is true.

- You receive a TAA for individuals under the Trade Act of 1974 for at least one day in the month.
- 2. You would receive a TAA but do not because you have not yet exhausted your

- unemployment benefits, and are covered under a TAA certification.
- You are a worker receiving a supplemental wage allowance under section 246 of the Trade Act of 1974 for such month.
- You are at least 55 years old as of the first day of the month and are receiving pension benefits from the PBGC.

Once you qualify under (1) or (2) above, you remain eligible for the first month that you otherwise cease to be eligible.

Example. You receive a TAA for individuals during May, but do not receive another for the rest of the year. You are eligible for the health coverage tax credit for both May and June.

You are not an eligible individual if an exemption can be claimed for you on another person's tax return.

ATAA workers. If you are eligible for the Alternative Trade Adjustment Assistance (ATAA) program, you are eligible for this credit for a period not to exceed two years if you:

- 1. Are covered by a qualifying certification,
- Are reemployed not more than 26 weeks after the date of separation from the adversely-affected employment,
- 3. Are at least 50 years of age,
- 4. Do not earn more than \$50,000 a year in wages from reemployment,
- 5. Are employed on a full-time basis, and
- 6. Do not return to the employment from which you were separated.

How To Claim the Credit

To claim the credit, complete Form 8885 and attach it to your Form 1040. Include your credit in the total for Form 1040, line 69, and check box c. You cannot claim the credit on Form 1040A or Form 1040EZ.

You must attach invoices and proof of payment for any amounts you include on line 2 of Form 8885 for which you did not receive an advance payment. For details, see Publication 502 or Form 8885.

2004 Tax Table



See the instructions for line 43 that begin on page 33 to see if you must use the Tax Table below to figure your tax.

Example. Mr. and Mrs. Brown are filing a joint return. Their taxable income on Form 1040, line 42, is \$25,300. First, they find the \$25,300–25,350 taxable income line. Next, they find the column for married filing jointly and read down the column. The amount shown where the taxable income line and filing status column meet is \$3,084. This is the tax amount they should enter on Form 1040, line 43.

Sample Table

At least	But less than	Single	filing jointly *	Married filing sepa- rately	Head of a house- hold
			Your ta	ax is—	
25,250 25,300	25,250 25,300 25,350 25,400	3,434 3,441	3,069 3,076 3,084 3,091	3,426 3,434 3,441 3,449	3,274 3,281 3,289 3,296

				amo	unt mey	Silouid	enter on	n Form 1040, line 43.										
If line (taxab incom	le .		And yo	u are—		If line (taxabl	e .		And yo	u are—		If line (taxab incom	le		And yo	u are—		
At least	But less than	Single	Married filing jointly	filing sepa-	Head of a house- hold	At least	But less than	Single	Married filing jointly *	Married filing sepa- rately	Head of a house- hold	At least	But less than	Single	Married filing jointly	Married filing sepa- rately	Head of a house- hold	
			Your to	ax is—				Your tax is—		l			Y	Your tax is—		I		
0	5	0	0	0	0	1,300	1,325	131	131	131	131	2,700	2,725	271	271	271	271	
5	15	ı ĭ	1	1	1	1,325	1,350	134	134	134	134 136	2,725 2,750	2,750	274 276	274 276	274 276	274 276	
15	25	2	2	2	2	1,350 1,375	1,375 1,400	136 139	136 139	136 139	139	2,750	2,775 2,800	279	279	276	279	
25 50	50 75	4 6	4	4	4 6	1,400	1,425	141	141	141	141	2,800	2,825	281	281	281	281	
75	100	9	9	9	9	1,425 1,450	1,450 1,475	144 146	144 ¹	144 146	144 146	2,825	2,850 2,875	284 286	284 286	284 286	284 286	
100 125	125 150	11 14	11 14	11 14	11 14	1,475	1,500	149	149	149	149	2,875	2,900	289	289	289	289	
150	175	16	16	16	16	1,500 1,525	1,525 1,550	151 154	151 154	151 154	151 154	2,900 2,925	2,925 2,950	291 294	291 294	291 294	291 294	
175 200	200 225	19 21	19 21	19	19 21	1,550	1,575	156	156	156	156	2,950	2,975	296	296	296	296	
225	250	24	24	24	24	1,575 1,600	1,600 1,625	159 161	159 161	159 161	159 161	2,975	3,000	299	299	299	299	
250 275	275 300	26 29	26 29	26 29	26 29	1,625	1,650	164	164	164	164	3,0	000					
300	325	31	31	31	31	1,650 1,675	1,675 1,700	166 169	166 169	166 169	166 169	3,000	3,050	303	303	303	303	
325 350	350 375	34 36	34 36	34 36	34 36	1,700	1,725	171	171	171	171	3,050 3,100	3,100 3,150	308 313	308 313	308 313	308 313	
375	400	39	39	39	39	1,725 1,750	1,750 1,775	174 176	174 176	174 176	174 176	3,150	3,200	318	318	318	318	
400 425	425 450	41 44	41 44	41 44	41 44	1,775	1,800	179	179	179	179	3,200 3,250	3,250 3,300	323 328	323 328	323 328	323 328	
450	475	46	46	46	46	1,800	1,825	181	181	181	181	3,300 3,350	3,350 3,400	333 338	333 338	333 338	333 338	
475 500	500 525	49 51	49 51	49 51	49 51	1,825 1,850	1,850 1,875	184 186	184 186	184 186	184 186	3,400	3,450	343	343	343	343	
525	550	54	54	54	54	1,875	1,900	189	189	189	189	3,450	3,500	348	348	348	348	
550 575	575 600	56 59	56 59	56 59	56 59	1,900 1,925	1,925 1,950	191 194	191 194	191 194	191 194	3,500 3,550	3,550 3,600	353 358	353 358	353 358	353 358	
600	625	61	61	61	61	1,950 1,975	1,975 2,000	196 199	196 199	196 199	196 199	3,600	3,650	363	363	363	363	
625 650	650 675	64 66	64 66	64 66	64 66	2.0		199	133	133	133	3,650 3,700	3,700 3,750	368 373	368 373	368 373	368 373	
675	700	69	69	69	69	2.000	2,025	201	201	201	201	3,750	3,800	378	378	378	378	
700 725	725 750	71 74	71 74	71 74	71 74	2,025	2,050	204	204	204	204	3,800 3,850	3,850 3,900	383 388	383 388	383 388	383 388	
750	775	76	76	76	76	2,050 2,075	2,075 2,100	206 209	206 209	206 209	206 209	3,900	3,950	393	393	393	393	
775	800	79	79	79	79	2,100	2,125	211	211	211	211	3,950	4,000	398	398	398	398	
800 825	825 850	81 84	81 84	81 84	81 84	2,125 2,150	2,150 2,175	214 216	214 216	214 216	214 216	4,0	000					
850 875	875 900	86 89	86 89	86 89	86 89	2,175	2,200	219	219	219	219	4,000 4,050	4,050 4,100	403 408	403 408	403 408	403 408	
900	925	91	91	91	91	2,200 2,225	2,225 2,250	221 224	221 224	221 224	221 224	4,100	4,150	413	413	413	413	
925 950	950 975	94 96	94 96	94 96	94 96	2,250	2,275	226	226	226	226	4,150 4,200	4,200 4,250	418 423	418 423	418 423	418 423	
975	1,000	99	99	99	99	2,275 2,300	2,300 2,325	229 231	229 231	229 231	229 231	4,250	4,300	428	428	428	428	
	200					2,325	2,350	234	234	234	234	4,300 4,350	4,350 4,400	433 438	433 438	433 438	433 438	
1,	000					2,350 2,375	2,375 2,400	236 239	236 239	236 239	236 239	4,400	4,450	443	443	443	443	
1,000	1,025	101	101	101	101	2,400	2,425	241	241	241	241	4,450 4,500	4,500 4,550	448 453	448 453	448 453	448 453	
1,025 1,050	1,050 1,075	104 106	104 106	104 106	104 106	2,425 2,450	2,450 2,475	244 246	244 246	244 246	244 246	4,550	4,600	458	458	458	458	
1,075	1,100	109	109	109	109	2,475	2,500	249	249	249	249	4,600 4,650	4,650 4,700	463 468	463 468	463 468	463 468	
1,100	1,125 1,150	111 114	111 114	111 114	111	2,500 2,525	2,525 2,550	251 254	251 254	251 254	251 254	4,700	4,750	473	473	473	473	
1,125 1,150	1,175	116	116	116	114 116	2,550	2,575	256	256	256	256	4,750	4,800	478	478	478	478	
1,175	1,200	119	119	119	119	2,575	2,600	259	259	259	259	4,800 4,850	4,850 4,900	483 488	483 488	483 488	483 488	
1,200 1,225	1,225 1,250	121 124	121 124	121 124	121 124	2,600 2,625	2,625 2,650	261 264	261 264	261 264	261 264	4,900 4,950	4,950 5,000	493 498	493 498	493 498	493 498	
1,250 1,275	1,275 1,300	126 129	126 129	126 129	126 129	2,650 2,675	2,675 2,700	266 269	266 269	266 269	266 269		-,,,,,	100				
1,275	1,300	129	123	123	129	2,075	2,700	209	209	209	209				(Contin	ued on	page 61)	

^{*} This column must also be used by a qualifying widow(er).

	_											l	200	J4 lax	Table	_Cont	maca	
If line 4 (taxable income	9		And yo	ou are—		If line (taxab incom	le		And yo	ou are—		If line (taxab incom			And yo	u are—		
At least	But less than	Single	Married filing jointly	Married filing sepa- rately	Head of a house- hold	At least	But less than	Single	Married filing jointly *	Married filing sepa- rately	Head of a house- hold	At least	But less than	Single	Married filing jointly *	Married filing sepa- rately tax is—	Head of a house- hold	
5,0	00					8,0	00					11,000						
5,000	5,050	503	503	503	503	8,000	8,050	846	803	846	803	11,000	11,050	1,296	1,103	1,296	1,144	
5,050 5,100	5,100 5,150	508 513	508 513	508 513	508 513	8,050 8,100	8,100 8,150	854 861	808 813	854 861	808 813	11,100	11,100 11,150	1,304 1,311	1,108 1,113	1,304 1,311	1,151 1,159	
5,150 5,200	5,200 5,250	518 523	518 523	518 523	518 523	8,150 8,200	8,200 8,250	869 876	818 823	869 876	818 823	11,150	11,200 11,250	1,319 1,326	1,118 1,123	1,319 1,326	1,166 1,174	
5,250 5,300	5,300 5,350	528 533	528 533	528 533	528 533	8,250 8,300	8,300 8,350	884 891	828 833	884 891	828 833	11,250	11,300 11,350	1,334 1,341	1,128 1,133	1,334 1,341	1,181 1,189	
5,350	5,400	538	538	538	538	8,350	8,400	899	838	899	838	11,350	11,400	1,349	1,138	1,349	1,196	
5,400 5,450	5,450 5,500	543 548	543 548	543 548	543 548	8,400 8,450	8,450 8,500	906 914	843 848	906 914	843 848	11,400 11,450	11,450 11,500	1,356 1,364	1,143 1,148	1,356 1,364	1,204 1,211	
5,500 5,550	5,550 5,600	553 558	553 558	553 558	553 558	8,500 8,550	8,550 8,600	921 929	853 858	921 929	853 858	11,500 11,550	11,550 11,600	1,371 1,379	1,153 1,158	1,371 1,379	1,219 1,226	
5,600 5,650	5,650 5,700	563 568	563 568	563 568	563 568	8,600 8,650	8,650 8,700	936 944	863 868	936 944	863 868	11,600 11,650	11,650 11,700	1,386 1,394	1,163 1,168	1,386 1,394	1,234 1,241	
5,700 5,750	5,750 5,800	573 578	573 578	573 578	573 578	8,700 8,750	8,750 8,800	951 959	873 878	951 959	873 878	11,700	11,750 11,800	1,401 1,409	1,173 1,178	1,401 1,409	1,249 1,256	
5,800	5,850	583	583	583	583	8,800	8,850	966	883	966	883	11,800	11,850	1,416	1,183	1,416	1,264 1,271	
5,850 5,900	5,900 5,950	588 593	588 593	588 593	588 593	8,850 8,900	8,900 8,950	974 981	888 893	974 981	888 893	11,850 11,900	11,900 11,950	1,424 1,431	1,188 1,193	1,424 1,431	1,279	
5,950 6,0	6,000	598	598	598	598	8,950	9,000	989	898	989	898	11,950	12,000 000	1,439	1,198	1,439	1,286	
6,000	6,050	603	603	603	603	9,000	9,050	996	903	996	903		12,050	1,446	1,203	1,446	1,294	
6,050 6,100 6,150	6,100 6,150 6,200	608 613 618	608 613 618	608 613 618	608 613 618	9,050 9,100 9,150	9,100 9,150 9,200	1,004 1,011 1,019	908 913 918	1,004 1,011 1,019	908 913 918	12,050 12,100 12,150	12,100 12,150 12,200	1,454 1,461 1,469	1,208 1,213 1,218	1,454 1,461 1,469	1,301 1,309 1,316	
6,200 6,250	6,250 6,300	623 628	623 628	623 628	623 628	9,200 9,250	9,250 9,300	1,026 1,034	923 928	1,026 1,034	923 928	12,200 12,250	12,250 12,300	1,476 1,484	1,223 1,228	1,476 1.484	1,324 1,331	
6,300 6,350	6,350 6,400	633 638	633 638	633 638	633 638	9,300 9,350	9,350 9,400	1,041 1,049	933 938	1,041 1,049	933 938	12,300 12,350	12,350 12,400	1,491 1,499	1,233 1,238	1,491 1,499	1,339 1,346	
6,400	6,450	643	643	643	643	9,400	9,450	1,056	943	1,056	943	12,400	12,450	1,506	1,243	1,506	1,354	
6,450 6,500	6,500 6,550	648 653	648 653	648 653	648 653	9,450 9,500	9,500 9,550	1,064 1,071	948 953	1,064 1,071	948 953	12,450 12,500	12,500 12,550	1,514 1,521	1,248 1,253	1,514 1,521	1,361 1,369	
6,550 6,600	6,600 6,650	658 663	658 663	658 663	658 663	9,550 9,600	9,600 9,650	1,079 1,086	958 963	1,079 1,086	958 963	12,550	12,600 12,650	1,529 1,536	1,258 1,263	1,529 1,536	1,376 1,384	
6,650 6,700	6,700 6,750	668 673	668 673	668 673	668 673	9,650 9,700	9,700 9,750	1,094 1,101	968 973	1,094 1,101	968 973	12,650 12,700	12,700 12,750	1,544 1,551	1,268 1,273	1,544 1,551	1,391 1,399	
6,750	6,800	678	678	678	678	9,750	9,800	1,109	978	1,109	978	12,750	12,800	1,559	1,278	1,559	1,406	
6,800 6,850	6,850 6,900	683 688	683 688	683 688	683 688	9,800 9,850	9,850 9,900	1,116 1,124	983 988	1,116 1,124	983 988	12,800 12,850	12,850 12,900	1,566 1,574	1,283 1,288	1,566 1,574	1,414 1,421	
6,900 6,950	6,950 7,000	693 698	693 698	693 698	693 698	9,900 9,950	9,950 10,000	1,131 1,139	993 998	1,131 1,139	993 998	12,900 12,950	12,950 13,000	1,581 1,589	1,293 1,298	1,581 1,589	1,429 1,436	
7,0	00					10,	000					13,	000					
7,000 7,050	7,050 7,100	703 708	703 708	703 708	703 708	10,000 10,050	10,050 10,100	1,146 1,154	1,003 1,008	1,146 1,154	1,003 1,008	13,000 13,050	13,050	1,596 1,604	1,303 1,308	1,596 1,604	1,444 1,451	
7,050 7,100 7,150	7,150 7,150 7,200	713 719	713 718	713 719	713 718	10,100	10,150 10,200	1,161 1,169	1,013 1,018	1,161 1,169	1,013 1,018	13,100	13,100 13,150 13,200	1,611 1,619	1,313 1,318	1,611 1,619	1,459 1,466	
7.200	7,250	726	723	726	713	10,200	10,250	1,176	1,023	1,176	1,024	13,200	13,250	1,626	1,323	1,626	1,474	
7,250 7,300 7,350	7,300 7,350	734 741	728 733	734 741	728 733	10,300	10,300 10,350	1,184 1,191	1,028 1,033	1,184 1,191	1,031 1,039	13,250 13,300	13,300 13,350	1,634 1,641	1,328 1,333	1,634 1,641	1,481 1,489	
7,350 7,400	7,400 7,450	749 756	738 743	749 756	738 743	10,350	10,400 10,450	1,199 1,206	1,038	1,199 1,206	1,046 1,054	13,350 13,400	13,400 13,450	1,649 1,656	1,338 1,343	1,649 1,656	1,496 1,504	
7,450 7,450 7,500	7,500 7,550	764 771	748 753	764 771	748 753	10,450	10,450 10,500 10,550	1,214 1,221	1,043 1,048 1,053	1,214 1,221	1,054 1,061 1,069	13,450 13,450 13,500	13,500 13,550	1,664 1,671	1,348 1,353	1,664 1,671	1,514 1,511 1,519	
7,550	7,600	779	758	779	758	10,550	10,600	1,229	1,058	1,229	1,076	13,550	13,600	1,679	1,358	1,679	1,526	
7,600 7,650	7,650 7,700	786 794	763 768	786 794	763 768	10,600 10,650	10,700	1,236 1,244	1,063 1,068	1,236 1,244	1,084 1,091	13,600 13,650	13,650 13,700	1,686 1,694	1,363 1,368	1,686 1,694	1,534 1,541	
7,700 7,750	7,750 7,800	801 809	773 778	801 809	773 778	10,700 10,750	10,750 10,800	1,251 1,259	1,073 1,078	1,251 1,259	1,099 1,106	13,700 13,750	13,750 13,800	1,701 1,709	1,373 1,378	1,701 1,709	1,549 1,556	
7,800 7,850	7,850 7,900	816 824	783 788	816 824	783 788	10,800 10,850	10,850 10,900	1,266 1,274	1,083 1,088	1,266 1,274	1,114 1,121	13,800 13,850	13,850 13,900	1,716 1,724	1,383 1,388	1,716 1,724	1,564 1,571	
7,900 7,950	7,950 7,950 8,000	831 839	793 798	831 839	793 798	10,900	10,950	1,281 1,289	1,093 1,098	1,281 1,289	1,129 1,136	13,900	13,950 14,000	1,731 1,739	1,393 1,398	1,724 1,731 1,739	1,571 1,579 1,586	
	olumn m							1,208	1,030	1,200	1,100	10,000	1-7,000	1,709		ued on p		
			0000	-, -, 40	,9	(0	,-					L			,			

2004 Tax Table—Continued				2 a														
If line 4: (taxable income)	•		And yo	ou are—		If line (taxab incom	le		And yo	ou are—		If line (taxab incom			And yo	u are—		
At least	But less than	Single	Married filing jointly * Your t	filing sepa- rately	Head of a house- hold	At least	But less than	Single	Married filing jointly *	Married filing sepa- rately ax is—	Head of a house- hold	At least	But less than	Single	Married filing jointly *	Married filing sepa-rately	Head of a house- hold	
14.	000					17,	000				20,000							
	14,050	1,746	1,403	1,746	1,594		17,050	2,196	1,839	2,196	2,044	20,000	20,050	2,646	2,289	2,646	2,494	
14,100 14,150	14,100 14,150 14,200	1,754 1,761 1,769	1,408 1,413 1,418	1,754 1,761 1,769	1,601 1,609 1,616	17,050 17,100 17,150	17,100 17,150 17,200	2,204 2,211 2,219	1,846 1,854 1,861	2,204 2,211 2,219	2,051 2,059 2,066	20,050 20,100 20,150	20,100 20,150 20,200	2,654 2,661 2,669	2,296 2,304 2,311	2,654 2,661 2,669	2,501 2,509 2,516	
14,200	14,250	1,776	1,423	1,776	1,624	17,200	17,250	2,226	1,869	2,226	2,074	20,200	20,250	2,676	2,319	2,676	2,524	
14,250	14,300	1,784	1,428	1,784	1,631	17,250	17,300	2,234	1,876	2,234	2,081	20,250	20,300	2,684	2,326	2,684	2,531	
14,300	14,350	1,791	1,434	1,791	1,639	17,300	17,350	2,241	1,884	2,241	2,089	20,300	20,350	2,691	2,334	2,691	2,539	
14,350	14,400	1,799	1,441	1,799	1,646	17,350	17,400	2,249	1,891	2,249	2,096	20,350	20,400	2,699	2,341	2,699	2,546	
14,400	14,450	1,806	1,449	1,806	1,654	17,400	17,450	2,256	1,899	2,256	2,104	20,400	20,450	2,706	2,349	2,706	2,554	
14,450	14,500	1,814	1,456	1,814	1,661	17,450	17,500	2,264	1,906	2,264	2,111	20,450	20,500	2,714	2,356	2,714	2,561	
14,500	14,550	1,821	1,464	1,821	1,669	17,500	17,550	2,271	1,914	2,271	2,119	20,500	20,550	2,721	2,364	2,721	2,569	
14,550	14,600	1,829	1,471	1,829	1,676	17,550	17,600	2,279	1,921	2,279	2,126	20,550	20,600	2,729	2,371	2,729	2,576	
14,600	14,650	1,836	1,479	1,836	1,684	17,600	17,650	2,286	1,929	2,286	2,134	20,600	20,650	2,736	2,379	2,736	2,584	
14,650	14,700	1,844	1,486	1,844	1,691	17,650	17,700	2,294	1,936	2,294	2,141	20,650	20,700	2,744	2,386	2,744	2,591	
14,700	14,750	1,851	1,494	1,851	1,699	17,700	17,750	2,301	1,944	2,301	2,149	20,700	20,750	2,751	2,394	2,751	2,599	
14,750	14,800	1,859	1,501	1,859	1,706	17,750	17,800	2,309	1,951	2,309	2,156	20,750	20,800	2,759	2,401	2,759	2,606	
14,800 14,850 14,900 14,950	14,850 14,900 14,950 15,000	1,866 1,874 1,881 1,889	1,509 1,516 1,524 1,531	1,866 1,874 1,881 1,889	1,714 1,721 1,729 1,736	17,800 17,850 17,900 17,950	17,850 17,900 17,950 18,000	2,316 2,324 2,331 2,339	1,959 1,966 1,974	2,316 2,324 2,331 2,339	2,164 2,171 2,179 2,186	20,800 20,850 20,900 20,950	20,850 20,900 20,950 21,000	2,766 2,774 2,781 2,789	2,409 2,416 2,424 2,431	2,766 2,774 2,781 2,789	2,614 2,621 2,629 2,636	
15,	000					18,	000					21,	000					
15,050 15,100	15,050 15,100 15,150 15,200	1,896 1,904 1,911 1,919	1,539 1,546 1,554 1,561	1,896 1,904 1,911 1,919	1,744 1,751 1,759 1,766	18,000 18,050 18,100 18,150	18,050 18,100 18,150 18,200	2,346 2,354 2,361 2,369	1,989 1,996 2,004 2,011	2,346 2,354 2,361 2,369	2,194 2,201 2,209 2,216	21,000 21,050 21,100 21,150	21,050 21,100 21,150 21,200	2,796 2,804 2,811 2,819	2,439 2,446 2,454 2,461	2,796 2,804 2,811 2,819	2,644 2,651 2,659 2,666	
15,200	15,250	1,926	1,569	1,926	1,774	18,200	18,250	2,376	2,019	2,376	2,224	21,200	21,250	2,826	2,469	2,826	2,674	
15,250	15,300	1,934	1,576	1,934	1,781	18,250	18,300	2,384	2,026	2,384	2,231	21,250	21,300	2,834	2,476	2,834	2,681	
15,300	15,350	1,941	1,584	1,941	1,789	18,300	18,350	2,391	2,034	2,391	2,239	21,300	21,350	2,841	2,484	2,841	2,689	
15,350	15,400	1,949	1,591	1,949	1,796	18,350	18,400	2,399	2,041	2,399	2,246	21,350	21,400	2,849	2,491	2,849	2,696	
15,400	15,450	1,956	1,599	1,956	1,804	18,400	18,450	2,406	2,049	2,406	2,254	21,400	21,450	2,856	2,499	2,856	2,704	
15,450	15,500	1,964	1,606	1,964	1,811	18,450	18,500	2,414	2,056	2,414	2,261	21,450	21,500	2,864	2,506	2,864	2,711	
15,500	15,550	1,971	1,614	1,971	1,819	18,500	18,550	2,421	2,064	2,421	2,269	21,500	21,550	2,871	2,514	2,871	2,719	
15,550	15,600	1,979	1,621	1,979	1,826	18,550	18,600	2,429	2,071	2,429	2,276	21,550	21,600	2,879	2,521	2,879	2,726	
15,600	15,650	1,986	1,629	1,986	1,834	18,600	18,650	2,436	2,079	2,436	2,284	21,600	21,650	2,886	2,529	2,886	2,734	
15,650	15,700	1,994	1,636	1,994	1,841	18,650	18,700	2,444	2,086	2,444	2,291	21,650	21,700	2,894	2,536	2,894	2,741	
15,700	15,750	2,001	1,644	2,001	1,849	18,700	18,750	2,451	2,094	2,451	2,299	21,700	21,750	2,901	2,544	2,901	2,749	
15,750	15,800	2,009	1,651	2,009	1,856	18,750	18,800	2,459	2,101	2,459	2,306	21,750	21,800	2,909	2,551	2,909	2,756	
15,800	15,850	2,016	1,659	2,016	1,864	18,800	18,850	2,466	2,109	2,466	2,314	21,800	21,850	2,916	2,559	2,916	2,764	
15,850	15,900	2,024	1,666	2,024	1,871	18,850	18,900	2,474	2,116	2,474	2,321	21,850	21,900	2,924	2,566	2,924	2,771	
15,900	15,950	2,031	1,674	2,031	1,879	18,900	18,950	2,481	2,124	2,481	2,329	21,900	21,950	2,931	2,574	2,931	2,779	
15,950	16,000	2,039	1,681	2,039	1,886	18,950	19,000	2,489	2,131	2,489	2,336	21,950	22,000	2,939	2,581	2,939	2,786	
16,	000					19,	000					22,	000					
16,050	16,050	2,046	1,689	2,046	1,894	19,000	19,050	2,496	2,139	2,496	2,344	22,000	22,050	2,946	2,589	2,946	2,794	
	16,100	2,054	1,696	2,054	1,901	19,050	19,100	2,504	2,146	2,504	2,351	22,050	22,100	2,954	2,596	2,954	2,801	
	16,150	2,061	1,704	2,061	1,909	19,100	19,150	2,511	2,154	2,511	2,359	22,100	22,150	2,961	2,604	2,961	2,809	
	16,200	2,069	1,711	2,069	1,916	19,150	19,200	2,519	2,161	2,519	2,366	22,150	22,200	2,969	2,611	2,969	2,816	
16,200	16,250	2,076	1,719	2,076	1,924	19,200	19,250	2,526	2,169	2,526	2,374	22,200	22,250	2,976	2,619	2,976	2,824	
16,250	16,300	2,084	1,726	2,084	1,931	19,250	19,300	2,534	2,176	2,534	2,381	22,250	22,300	2,984	2,626	2,984	2,831	
16,300	16,350	2,091	1,734	2,091	1,939	19,300	19,350	2,541	2,184	2,541	2,389	22,300	22,350	2,991	2,634	2,991	2,839	
16,350	16,400	2,099	1,741	2,099	1,946	19,350	19,400	2,549	2,191	2,549	2,396	22,350	22,400	2,999	2,641	2,999	2,846	
16,400	16,450	2,106	1,749	2,106	1,954	19,400	19,450	2,556	2,199	2,556	2,404	22,400	22,450	3,006	2,649	3,006	2,854	
16,450	16,500	2,114	1,756	2,114	1,961	19,450	19,500	2,564	2,206	2,564	2,411	22,450	22,500	3,014	2,656	3,014	2,861	
16,500	16,550	2,121	1,764	2,121	1,969	19,500	19,550	2,571	2,214	2,571	2,419	22,500	22,550	3,021	2,664	3,021	2,869	
16,550	16,600	2,129	1,771	2,129	1,976	19,550	19,600	2,579	2,221	2,579	2,426	22,550	22,600	3,029	2,671	3,029	2,876	
16,600	16,650	2,136	1,779	2,136	1,984	19,600	19,650	2,586	2,229	2,586	2,434	22,600	22,650	3,036	2,679	3,036	2,884	
16,650	16,700	2,144	1,786	2,144	1,991	19,650	19,700	2,594	2,236	2,594	2,441	22,650	22,700	3,044	2,686	3,044	2,891	
16,700	16,750	2,151	1,794	2,151	1,999	19,700	19,750	2,601	2,244	2,601	2,449	22,700	22,750	3,051	2,694	3,051	2,899	
16,750	16,800	2,159	1,801	2,159	2,006	19,750	19,800	2,609	2,251	2,609	2,456	22,750	22,800	3,059	2,701	3,059	2,906	
	16,850	2,166	1,809	2,166	2,014	19,800	19,850	2,616	2,259	2,616	2,464	22,800	22,850	3,066	2,709	3,066	2,914	
	16,900	2,174	1,816	2,174	2,021	19,850	19,900	2,624	2,266	2,624	2,471	22,850	22,900	3,074	2,716	3,074	2,921	
	16,950	2,181	1,824	2,181	2,029	19,900	19,950	2,631	2,274	2,631	2,479	22,900	22,950	3,081	2,724	3,081	2,929	
	17,000	2,189	1,831	2,189	2,036	19,950	20,000	2,639	2,281	2,639	2,486	22,950	23,000	3,089	2,731	3,089	2,936	
* This co	olumn m	ust also	be used	by a qu	ualifying	widow(e	er).								(Contin	nued on p	age 63)	

16.15 4	_					1617	40					16.15	40	J4 lax	Table	_Cont	iriaca
If line 4 (taxable income	•		And yo	ou are—		If line (taxab incom	le		And yo	ou are—	-	If line (taxab incom			And yo	u are—	
At least	But less than	Single	Married filing jointly	Married filing sepa- rately	Head of a house- hold	At least	But less than	Single	Married filing jointly	Married filing sepa- rately ax is—	Head of a house- hold	At least	But less than	Single	Married filing jointly	Married filing sepa- rately	Head of a house- hold
23.	000			ux io		26.	000			ux io	Your tax is— 29,000						
	23,050	3,096	2,739	3,096	2,944	26,000		3,546	3,189	3,546	3,394	29,000	29,050	3,996	3,639	3,996	3,844
23,050 23,100 23,150	23,100 23,150 23,200	3,104 3,111 3,119	2,746 2,754 2,761	3,104 3,111 3,119	2,951 2,959 2,966	26,050 26,100 26,150	26,100 26,150 26,200	3,554 3,561 3,569	3,196 3,204 3,211	3,554 3,561 3,569	3,401 3,409 3,416	29,050 29,100 29,150	29,100 29,150 29,200	4,006 4,019 4,031	3,646 3,654 3,661	4,006 4,019 4,031	3,851 3,859 3,866
23,200 23,250 23,300 23,350	23,250 23,300 23,350 23,400	3,126 3,134 3,141 3,149	2,769 2,776 2,784 2,791	3,126 3,134 3,141 3,149	2,974 2,981 2,989 2,996	26,200 26,250 26,300 26,350	26,250 26,300 26,350 26,400	3,576 3,584 3,591 3,599	3,219 3,226 3,234 3,241	3,576 3,584 3,591 3,599	3,424 3,431 3,439 3,446	29,200 29,250 29,300 29,350	29,250 29,300 29,350 29,400	4,044 4,056 4,069 4,081	3,669 3,676 3,684 3,691	4,044 4,056 4,069 4,081	3,874 3,881 3,889 3,896
23,400 23,450 23,500 23,550	23,450 23,500 23,550 23,600	3,156 3,164 3,171 3,179	2,799 2,806 2,814 2,821	3,156 3,164 3,171 3,179	3,004 3,011 3,019 3,026	26,400 26,450 26,500 26,550	26,450 26,500 26,550 26,600	3,606 3,614 3,621 3,629	3,249 3,256 3,264 3,271	3,606 3,614 3,621 3,629	3,454 3,461 3,469 3,476	29,400 29,450 29,500 29,550	29,450 29,500 29,550 29,600	4,094 4,106 4,119 4,131	3,699 3,706 3,714 3,721	4,094 4,106 4,119 4,131	3,904 3,911 3,919 3,926
23,600 23,650 23,700	23,650 23,700 23,750	3,186 3,194 3,201	2,829 2,836 2,844	3,186 3,194 3,201	3,034 3,041 3,049	26,600 26,650 26,700	26,650 26,700 26,750	3,636 3,644 3,651	3,279 3,286 3,294	3,636 3,644 3,651	3,484 3,491 3,499	29,600 29,650 29,700	29,650 29,700 29,750	4,144 4,156 4,169	3,729 3,736 3,744	4,144 4,156 4,169	3,934 3,941 3,949
23,750 23,800 23,850 23,900	23,800 23,850 23,900 23,950	3,209 3,216 3,224 3,231	2,851 2,859 2,866 2,874	3,209 3,216 3,224 3,231	3,056 3,064 3,071 3,079		26,850 26,900 26,950	3,659 3,666 3,674 3,681	3,301 3,309 3,316 3,324	3,659 3,666 3,674 3,681	3,506 3,514 3,521 3,529	29,750 29,800 29,850 29,900	29,800 29,850 29,900 29,950	4,181 4,194 4,206 4,219	3,751 3,759 3,766 3,774	4,181 4,194 4,206 4,219	3,956 3,964 3,971 3,979
23,950 24 .	24,000 000	3,239	2,881	3,239	3,086		27,000 000	3,689	3,331	3,689	3,536	29,950 30.	30,000 000	4,231	3,781	4,231	3,986
24,000	24.050	3,246	2,889	3,246	3,094	27.000	27,050	3,696	3,339	3,696	3,544	30,000	30,050	4,244	3,789	4,244	3,994
24,050 24,100 24,150	24,100 24,150 24,200	3,254 3,261 3,269	2,896 2,904 2,911	3,254 3,261 3,269	3,101 3,109 3,116	27,050 27,100 27,150	27,100 27,150 27,200	3,704 3,711 3,719	3,346 3,354 3,361	3,704 3,711 3,719	3,551 3,559 3,566	30,050 30,100 30,150	30,100 30,150 30,200	4,256 4,269 4,281	3,796 3,804 3,811	4,256 4,269 4,281	4,001 4,009 4,016
24,200 24,250 24,300 24,350	24,250 24,300 24,350 24,400	3,276 3,284 3,291 3,299	2,919 2,926 2,934 2,941	3,276 3,284 3,291 3,299	3,124 3,131 3,139 3,146	27,200 27,250 27,300 27,350	27,250 27,300 27,350 27,400	3,726 3,734 3,741 3,749	3,369 3,376 3,384 3,391	3,726 3,734 3,741 3,749	3,574 3,581 3,589 3,596	30,200 30,250 30,300 30,350	30,250 30,300 30,350 30,400	4,294 4,306 4,319 4,331	3,819 3,826 3,834 3,841	4,294 4,306 4,319 4,331	4,024 4,031 4,039 4,046
24,400 24,450 24,500 24,550	24,450 24,500 24,550 24,600	3,306 3,314 3,321 3,329	2,949 2,956 2,964 2,971	3,306 3,314 3,321 3,329	3,154 3,161 3,169 3,176	27,400 27,450 27,500 27,550	27,450 27,500 27,550 27,600	3,756 3,764 3,771 3,779	3,399 3,406 3,414 3,421	3,756 3,764 3,771 3,779	3,604 3,611 3,619 3,626	30,400 30,450 30,500 30,550	30,450 30,500 30,550 30,600	4,344 4,356 4,369 4,381	3,849 3,856 3,864 3,871	4,344 4,356 4,369 4,381	4,054 4,061 4,069 4,076
24,600 24,650 24,700 24,750	24,650 24,700 24,750 24,800	3,336 3,344 3,351 3,359	2,979 2,986 2,994 3,001	3,336 3,344 3,351 3,359	3,184 3,191 3,199 3,206	27,600 27,650 27,700 27,750	27,650 27,700 27,750 27,800	3,786 3,794 3,801 3,809	3,429 3,436 3,444 3,451	3,786 3,794 3,801 3,809	3,634 3,641 3,649 3,656	30,600 30,650 30,700 30,750	30,650 30,700 30,750 30,800	4,394 4,406 4,419 4,431	3,879 3,886 3,894 3,901	4,394 4,406 4,419 4,431	4,084 4,091 4,099 4,106
24,800 24,850 24,900 24,950	24,850 24,900 24,950 25,000	3,366 3,374 3,381 3,389	3,009 3,016 3,024 3,031	3,366 3,374 3,381 3,389	3,214 3,221 3,229 3,236	27,800 27,850 27,900 27,950	27,850 27,900 27,950 28,000	3,816 3,824 3,831 3,839	3,459 3,466 3,474 3,481	3,816 3,824 3,831 3,839	3,664 3,671 3,679 3,686	30,800 30,850 30,900 30,950	30,850 30,900 30,950 31,000	4,444 4,456 4,469 4,481	3,909 3,916 3,924 3,931	4,444 4,456 4,469 4,481	4,114 4,121 4,129 4,136
25,	000					28,	000					31,	000				
25,050 25,100		3,396 3,404 3,411 3,419	3,039 3,046 3,054 3,061	3,396 3,404 3,411 3,419	3,244 3,251 3,259 3,266			3,846 3,854 3,861 3,869	3,489 3,496 3,504 3,511	3,846 3,854 3,861 3,869	3,694 3,701 3,709 3,716	31,000 31,050 31,100 31,150	31,050 31,100 31,150 31,200	4,494 4,506 4,519 4,531	3,939 3,946 3,954 3,961	4,494 4,506 4,519 4,531	4,144 4,151 4,159 4,166
25,200 25,250 25,300 25,350	25,250 25,300 25,350	3,426 3,434 3,441 3,449	3,069 3,076 3,084 3,091	3,426 3,434 3,441 3,449	3,274 3,281 3,289 3,296	28,200 28,250 28,300 28,350	28,250 28,300 28,350 28,400	3,876 3,884 3,891 3,899	3,519 3,526 3,534 3,541	3,876 3,884 3,891 3,899	3,724 3,731 3,739 3,746	31,200 31,250 31,300 31,350	31,250 31,300 31,350 31,400	4,544 4,556 4,569 4,581	3,969 3,976 3,984 3,991	4,544 4,556 4,569 4,581	4,174 4,181 4,189 4,196
25,400 25,450 25,500 25,550	25,450 25,500 25,550	3,456 3,464 3,471 3,479	3,099 3,106 3,114 3,121	3,456 3,464 3,471 3,479	3,304 3,311 3,319 3,326	28,400 28,450 28,500 28,550	28,450 28,500 28,550 28,600	3,906 3,914 3,921 3,929	3,549 3,556 3,564 3,571	3,906 3,914 3,921 3,929	3,754 3,761 3,769 3,776	31,400 31,450 31,500 31,550	31,450 31,500 31,550 31,600	4,594 4,606 4,619 4,631	3,999 4,006 4,014 4,021	4,594 4,606 4,619 4,631	4,204 4,211 4,219 4,226
25,600 25,650 25,700 25,750	25,650 25,700 25,750	3,486 3,494 3,501 3,509	3,129 3,136 3,144 3,151	3,486 3,494 3,501 3,509	3,334 3,341 3,349 3,356	28,700	28,650 28,700 28,750 28,800	3,936 3,944 3,951 3,959	3,579 3,586 3,594 3,601	3,936 3,944 3,951 3,959	3,784 3,791 3,799 3,806	31,600 31,650 31,700 31,750	31,650 31,700 31,750 31,800	4,644 4,656 4,669 4,681	4,029 4,036 4,044 4,051	4,644 4,656 4,669 4,681	4,234 4,241 4,249 4,256
25,800 25,850 25,900 25,950	25,950	3,516 3,524 3,531 3,539	3,159 3,166 3,174 3,181	3,516 3,524 3,531 3,539	3,364 3,371 3,379 3,386	28,800 28,850 28,900 28,950	28,850 28,900 28,950 29,000	3,966 3,974 3,981 3,989	3,609 3,616 3,624 3,631	3,966 3,974 3,981 3,989	3,814 3,821 3,829 3,836	31,800 31,850 31,900 31,950	31,850 31,900 31,950 32,000	4,694 4,706 4,719 4,731	4,059 4,066 4,074 4,081	4,694 4,706 4,719 4,731	4,264 4,271 4,279 4,286
* This c	olumn m	ust also	be used	d by a q	ualifying	widow(e	er).								(Contin	ued on pa	age 64)

2004	Tax Tak	ole—Co	ontinue	ea										I			
If line 4 (taxable income	е		And yo	ou are—		If line (taxab incom			And yo	ou are—	-	If line (taxab incom			And yo	u are—	
At least	But less than	Single	Married filing jointly *	Married filing sepa-rately	Head of a house- hold	At least	But less than	Single	Married filing jointly *	Married filing sepa- rately	Head of a house- hold	At least	But less than	Single	Married filing jointly *	Married filing sepa- rately tax is—	Head of a house- hold
32.	,000					35,	000					38.	000				
32,000		4,744	4,089	4,744	4,294	35,000	35,050	5,494	4,539	5,494	4,744	38,000	38,050	6,244	4,989	6,244	5,194
32,050 32,100 32,150	32,100 32,150	4,756 4,769 4,781	4,096 4,104 4,111	4,756 4,769 4,781	4,301 4,309 4,316	35,050 35,100 35,150	35,100 35,150 35,200	5,506 5,519 5,531	4,546 4,554 4,561	5,506 5,519 5,531	4,751 4,759 4,766	38,050 38,100 38,150	38,100 38,150 38,200	6,256 6,269 6,281	4,996 5,004 5,011	6,256 6,269 6,281	5,201 5,209 5,216
32,200 32,250 32,300 32,350	32,300 32,350	4,794 4,806 4,819 4,831	4,119 4,126 4,134 4,141	4,794 4,806 4,819 4,831	4,324 4,331 4,339 4,346	35,200 35,250 35,300 35,350		5,544 5,556 5,569 5,581	4,569 4,576 4,584 4,591	5,544 5,556 5,569 5,581	4,774 4,781 4,789 4,796	38,200 38,250 38,300 38,350	38,250 38,300 38,350 38,400	6,294 6,306 6,319 6,331	5,019 5,026 5,034 5,041	6,294 6,306 6,319 6,331	5,224 5,231 5,239 5,246
32,400 32,450 32,500 32,550	32,450 32,500 32,550 32,600	4,844 4,856 4,869 4,881	4,149 4,156 4,164 4,171	4,844 4,856 4,869 4,881	4,354 4,361 4,369 4,376	35,400 35,450 35,500 35,550	35,450 35,500 35,550 35,600	5,594 5,606 5,619 5,631	4,599 4,606 4,614 4,621	5,594 5,606 5,619 5,631	4,804 4,811 4,819 4,826	38,400 38,450 38,500 38,550	38,450 38,500 38,550 38,600	6,344 6,356 6,369 6,381	5,049 5,056 5,064 5,071	6,344 6,356 6,369 6,381	5,254 5,261 5,269 5,276
32,600 32,650 32,700 32,750	32,750	4,894 4,906 4,919 4,931	4,179 4,186 4,194 4,201	4,894 4,906 4,919 4,931	4,384 4,391 4,399 4,406	35,600 35,650 35,700 35,750		5,644 5,656 5,669 5,681	4,629 4,636 4,644 4,651	5,644 5,656 5,669 5,681	4,834 4,841 4,849 4,856	38,600 38,650 38,700 38,750	38,650 38,700 38,750 38,800	6,394 6,406 6,419 6,431	5,079 5,086 5,094 5,101	6,394 6,406 6,419 6,431	5,284 5,291 5,299 5,306
32,800 32,850 32,900 32,950	32,850 32,900 32,950 33,000	4,944 4,956 4,969 4,981	4,209 4,216 4,224 4,231	4,944 4,956 4,969 4,981	4,414 4,421 4,429 4,436	35,800 35,850 35,900 35,950	35,850 35,900 35,950 36,000	5,694 5,706 5,719 5,731	4,659 4,666 4,674 4,681	5,694 5,706 5,719 5,731	4,864 4,871 4,879 4,886	38,800 38,850 38,900 38,950	38,850 38,900 38,950 39,000	6,444 6,456 6,469 6,481	5,109 5,116 5,124 5,131	6,444 6,456 6,469 6,481	5,314 5,321 5,331 5,344
33,	,000			4		36,	000					39,	000				
33,000 33,050 33,100 33,150	33,100 33,150	4,994 5,006 5,019 5,031	4,239 4,246 4,254 4,261	4,994 5,006 5,019 5,031	4,444 4,451 4,459 4,466	36,000 36,050 36,100 36,150	36,050 36,100 36,150 36,200	5,744 5,756 5,769 5,781	4,689 4,696 4,704 4,711	5,744 5,756 5,769 5,781	4,894 4,901 4,909 4,916	39,000 39,050 39,100 39,150	39,050 39,100 39,150 39,200	6,494 6,506 6,519 6,531	5,139 5,146 5,154 5,161	6,494 6,506 6,519 6,531	5,356 5,369 5,381 5,394
33,200 33,250 33,300 33,350	33,250 33,300 33,350 33,400	5,044 5,056 5,069 5,081	4,269 4,276 4,284 4,291	5,044 5,056 5,069 5,081	4,474 4,481 4,489 4,496	36,200 36,250 36,300 36,350	36,250 36,300 36,350 36,400	5,794 5,806 5,819 5,831	4,719 4,726 4,734 4,741	5,794 5,806 5,819 5,831	4,924 4,931 4,939 4,946	39,200 39,250 39,300 39,350	39,250 39,300 39,350 39,400	6,544 6,556 6,569 6,581	5,169 5,176 5,184 5,191	6,544 6,556 6,569 6,581	5,406 5,419 5,431 5,444
33,400 33,450 33,500 33,550	33,450 33,500 33,550 33,600	5,094 5,106 5,119 5,131	4,299 4,306 4,314 4,321	5,094 5,106 5,119 5,131	4,504 4,511 4,519 4,526	36,400 36,450 36,500 36,550	36,450 36,500 36,550 36,600	5,844 5,856 5,869 5,881	4,749 4,756 4,764 4,771	5,844 5,856 5,869 5,881	4,954 4,961 4,969 4,976	39,400 39,450 39,500 39,550	39,450 39,500 39,550 39,600	6,594 6,606 6,619 6,631	5,199 5,206 5,214 5,221	6,594 6,606 6,619 6,631	5,456 5,469 5,481 5,494
33,600 33,650 33,700 33,750	33,650 33,700 33,750 33,800	5,144 5,156 5,169 5,181	4,329 4,336 4,344 4,351	5,144 5,156 5,169 5,181	4,534 4,541 4,549 4,556	36,600 36,650 36,700 36,750	36,650 36,700 36,750 36,800	5,894 5,906 5,919 5,931	4,779 4,786 4,794 4,801	5,894 5,906 5,919 5,931	4,984 4,991 4,999 5,006	39,600 39,650 39,700 39,750	39,650 39,700 39,750 39,800	6,644 6,656 6,669 6,681	5,229 5,236 5,244 5,251	6,644 6,656 6,669 6,681	5,506 5,519 5,531 5,544
33,800 33,850 33,900 33,950	33,850 33,900 33,950 34,000	5,194 5,206 5,219 5,231	4,359 4,366 4,374 4,381	5,194 5,206 5,219 5,231	4,564 4,571 4,579 4,586	36,800 36,850 36,900 36,950	36,850 36,900 36,950 37,000	5,944 5,956 5,969 5,981	4,809 4,816 4,824 4,831	5,944 5,956 5,969 5,981	5,014 5,021 5,029 5,036	39,800 39,850 39,900 39,950	39,850 39,900 39,950 40,000	6,694 6,706 6,719 6,731	5,259 5,266 5,274 5,281	6,694 6,706 6,719 6,731	5,556 5,569 5,581 5,594
34,	,000					37,	000					40,	000				
34,000 34,050 34,100 34,150	34,100 34,150	5,244 5,256 5,269 5,281	4,389 4,396 4,404 4,411	5,244 5,256 5,269 5,281	4,594 4,601 4,609 4,616	37,000 37,050 37,100 37,150	37,100 37,150	5,994 6,006 6,019 6,031	4,839 4,846 4,854 4,861	5,994 6,006 6,019 6,031	5,044 5,051 5,059 5,066	40,000 40,050 40,100 40,150	40,050 40,100 40,150 40,200	6,744 6,756 6,769 6,781	5,289 5,296 5,304 5,311	6,744 6,756 6,769 6,781	5,606 5,619 5,631 5,644
34,200 34,250 34,300 34,350	34,350	5,294 5,306 5,319 5,331	4,419 4,426 4,434 4,441	5,294 5,306 5,319 5,331	4,624 4,631 4,639 4,646	37,200 37,250 37,300 37,350	37,250 37,300 37,350 37,400	6,044 6,056 6,069 6,081	4,869 4,876 4,884 4,891	6,044 6,056 6,069 6,081	5,074 5,081 5,089 5,096	40,200 40,250 40,300 40,350	40,250 40,300 40,350 40,400	6,794 6,806 6,819 6,831	5,319 5,326 5,334 5,341	6,794 6,806 6,819 6,831	5,656 5,669 5,681 5,694
34,400 34,450 34,500 34,550	34,450 34,500 34,550 34,600	5,344 5,356 5,369 5,381	4,449 4,456 4,464 4,471	5,344 5,356 5,369 5,381	4,654 4,661 4,669 4,676	37,400 37,450 37,500 37,550	37,550	6,094 6,106 6,119 6,131	4,899 4,906 4,914 4,921	6,094 6,106 6,119 6,131	5,104 5,111 5,119 5,126	40,400 40,450 40,500 40,550	40,450 40,500 40,550 40,600	6,844 6,856 6,869 6,881	5,349 5,356 5,364 5,371	6,844 6,856 6,869 6,881	5,706 5,719 5,731 5,744
34,600 34,650 34,700 34,750	34,700 34,750	5,394 5,406 5,419 5,431	4,479 4,486 4,494 4,501	5,394 5,406 5,419 5,431	4,684 4,691 4,699 4,706	37,600 37,650 37,700 37,750		6,144 6,156 6,169 6,181	4,929 4,936 4,944 4,951	6,144 6,156 6,169 6,181	5,134 5,141 5,149 5,156	40,600 40,650 40,700 40,750	40,650 40,700 40,750 40,800	6,894 6,906 6,919 6,931	5,379 5,386 5,394 5,401	6,894 6,906 6,919 6,931	5,756 5,769 5,781 5,794
34,800 34,850 34,900 34,950	34,900 34,950	5,444 5,456 5,469 5,481	4,509 4,516 4,524 4,531	5,444 5,456 5,469 5,481	4,714 4,721 4,729 4,736	37,800 37,850 37,900 37,950	37,850 37,900 37,950 38,000	6,194 6,206 6,219 6,231	4,959 4,966 4,974 4,981	6,194 6,206 6,219 6,231	5,164 5,171 5,179 5,186	40,800 40,850 40,900 40,950	40,850 40,900 40,950 41,000	6,944 6,956 6,969 6,981	5,409 5,416 5,424 5,431	6,944 6,956 6,969 6,981	5,806 5,819 5,831 5,844
* This c	olumn m	ust also	be used	d by a q	ualifying	widow(er).								(Contin	ued on p	age 65)

													200	14 lax	Table	COIIL	mueu
If line 4 (taxable income	•		And yo	ou are–	-	If line (taxab incom	le		And yo	ou are—	-	If line (taxab incom			And yo	u are—	
At least	But less than	Single	Married filing jointly	filing sepa- rately	Head of a house- hold	At least	But less than	Single	Married filing jointly	Married filing sepa- rately	Head of a house- hold	At least	But less than	Single	filing jointly *	Married filing sepa- rately	Head of a house- hold
			Your t	ax is—		L			Your t	ax is—					Your	tax is—	
41,	000					44,	000					47,	000				
41,000	41,050	6,994	5,439	6,994	5,856	44,000	44,050	7,744	5,889	7,744	6,606	47,000	47,050	8,494	6,339	8,494	7,356
41,050	41,100	7,006	5,446	7,006	5,869	44,050	44,100	7,756	5,896	7,756	6,619	47,050	47,100	8,506	6,346	8,506	7,369
41,100	41,150	7,019	5,454	7,019	5,881	44,100	44,150	7,769	5,904	7,769	6,631	47,100	47,150	8,519	6,354	8,519	7,381
41,150	41,200	7,031	5,461	7,031	5,894	44,150	44,200	7,781	5,911	7,781	6,644	47,150	47,200	8,531	6,361	8,531	7,394
41,200	41,250	7,044	5,469	7,044	5,906	44,200	44,250	7,794	5,919	7,794	6,656	47,200	47,250	8,544	6,369	8,544	7,406
41,250	41,300	7,056	5,476	7,056	5,919	44,250	44,300	7,806	5,926	7,806	6,669	47,250	47,300	8,556	6,376	8,556	7,419
41,300	41,350	7,069	5,484	7,069	5,931	44,300	44,350	7,819	5,934	7,819	6,681	47,300	47,350	8,569	6,384	8,569	7,431
41,350	41,400	7,081	5,491	7,081	5,944	44,350	44,400	7,831	5,941	7,831	6,694	47,350	47,400	8,581	6,391	8,581	7,444
41,400	41,450	7,094	5,499	7,094	5,956	44,400	44,450	7,844	5,949	7,844	6,706	47,400	47,450	8,594	6,399	8,594	7,456
41,450	41,500	7,106	5,506	7,106	5,969	44,450	44,500	7,856	5,956	7,856	6,719	47,450	47,500	8,606	6,406	8,606	7,469
41,500	41,550	7,119	5,514	7,119	5,981	44,500	44,550	7,869	5,964	7,869	6,731	47,500	47,550	8,619	6,414	8,619	7,481
41,550	41,600	7,131	5,521	7,131	5,994	44,550	44,600	7,881	5,971	7,881	6,744	47,550	47,600	8,631	6,421	8,631	7,494
41,600	41,650	7,144	5,529	7,144	6,006	44,600	44,650	7,894	5,979	7,894	6,756	47,600	47,650	8,644	6,429	8,644	7,506
41,650	41,700	7,156	5,536	7,156	6,019	44,650	44,700	7,906	5,986	7,906	6,769	47,650	47,700	8,656	6,436	8,656	7,519
41,700	41,750	7,169	5,544	7,169	6,031	44,700	44,750	7,919	5,994	7,919	6,781	47,700	47,750	8,669	6,444	8,669	7,531
41,750	41,800	7,181	5,551	7,181	6,044	44,750	44,800	7,931	6,001	7,931	6,794	47,750	47,800	8,681	6,451	8,681	7,544
41,800	41,850	7,194	5,559	7,194	6,056	44,800	44,850	7,944	6,009	7,944	6,806	47,800	47,850	8,694	6,459	8,694	7,556
41,850	41,900	7,206	5,566	7,206	6,069		44,900	7,956	6,016	7,956	6,819	47,850	47,900	8,706	6,466	8,706	7,569
41,900	41,950	7,219	5,574	7,219	6,081		44,950	7,969	6,024	7,969	6,831	47,900	47,950	8,719	6,474	8,719	7,581
41,950	42,000	7,231	5,581	7,231	6,094		45,000	7,981	6,031	7,981	6,844	47,950	48,000	8,731	6,481	8,731	7,594
	000	, -	-,		3	<u> </u>	000	,	-,	,	- , -		000		,		,
42,000	42,050	7,244	5,589	7,244	6,106	45,000	45,050	7,994	6,039	7,994	6,856	48,000	48,050	8,744	6,489	8,744	7,606
42,050	42,100	7,256	5,596	7,256	6,119	45,050	45,100	8,006	6,046	8,006	6,869	48,050	48,100	8,756	6,496	8,756	7,619
42,100	42,150	7,269	5,604	7,269	6,131	45,100	45,150	8,019	6,054	8,019	6,881	48,100	48,150	8,769	6,504	8,769	7,631
42,150	42,200	7,281	5,611	7,281	6,144	45,150	45,200	8,031	6,061	8,031	6,894	48,150	48,200	8,781	6,511	8,781	7,644
42,200	42,250	7,294	5,619	7,294	6,156	45,200	45,250	8,044	6,069	8,044	6,906	48,200	48,250	8,794	6,519	8,794	7,656
42,250	42,300	7,306	5,626	7,306	6,169	45,250	45,300	8,056	6,076	8,056	6,919	48,250	48,300	8,806	6,526	8,806	7,669
42,300	42,350	7,319	5,634	7,319	6,181	45,300	45,350	8,069	6,084	8,069	6,931	48,300	48,350	8,819	6,534	8,819	7,681
42,350	42,400	7,331	5,641	7,331	6,194	45,350	45,400	8,081	6,091	8,081	6,944	48,350	48,400	8,831	6,541	8,831	7,694
42,400	42,450	7,344	5,649	7,344	6,206	45,400	45,450	8,094	6,099	8,094	6,956	48,400	48,450	8,844	6,549	8,844	7,706
42,450	42,500	7,356	5,656	7,356	6,219	45,450	45,500	8,106	6,106	8,106	6,969	48,450	48,500	8,856	6,556	8,856	7,719
42,500	42,550	7,369	5,664	7,369	6,231	45,500	45,550	8,119	6,114	8,119	6,981	48,500	48,550	8,869	6,564	8,869	7,731
42,550	42,600	7,381	5,671	7,381	6,244	45,550	45,600	8,131	6,121	8,131	6,994	48,550	48,600	8,881	6,571	8,881	7,744
42,600	42,650	7,394	5,679	7,394	6,256	45,600	45,650	8,144	6,129	8,144	7,006	48,600	48,650	8,894	6,579	8,894	7,756
42,650	42,700	7,406	5,686	7,406	6,269	45,650	45,700	8,156	6,136	8,156	7,019	48,650	48,700	8,906	6,586	8,906	7,769
42,700	42,750	7,419	5,694	7,419	6,281	45,700	45,750	8,169	6,144	8,169	7,031	48,700	48,750	8,919	6,594	8,919	7,781
42,750	42,800	7,431	5,701	7,431	6,294	45,750	45,800	8,181	6,151	8,181	7,044	48,750	48,800	8,931	6,601	8,931	7,794
42,800	42,850	7,444	5,709	7,444	6,306	45,800	45,850	8,194	6,159	8,194	7,056	48,800	48,850	8,944	6,609	8,944	7,806
42,850	42,900	7,456	5,716	7,456	6,319	45,850	45,900	8,206	6,166	8,206	7,069	48,850	48,900	8,956	6,616	8,956	7,819
42,900	42,950	7,469	5,724	7,469	6,331	45,900	45,950	8,219	6,174	8,219	7,081	48,900	48,950	8,969	6,624	8,969	7,831
42,950	43,000	7,481	5,731	7,481	6,344	45,950	46,000	8,231	6,181	8,231	7,094	48,950	49,000	8,981	6,631	8,981	7,844
43,	,000					46,	000					49,	000				
43,000	43,050	7,494	5,739	7,494	6,356	46,000	46,050	8,244	6,189	8,244	7,106	49,000	49,050	8,994	6,639	8,994	7,856
43,050	43,100	7,506	5,746	7,506	6,369	46,050	46,100	8,256	6,196	8,256	7,119	49,050	49,100	9,006	6,646	9,006	7,869
43,100	43,150	7,519	5,754	7,519	6,381	46,100	46,150	8,269	6,204	8,269	7,131	49,100	49,150	9,019	6,654	9,019	7,881
43,150	43,200	7,531	5,761	7,531	6,394	46,150	46,200	8,281	6,211	8,281	7,144	49,150	49,200	9,031	6,661	9,031	7,894
43,200	43,250	7,544	5,769	7,544	6,406	46,200	46,250	8,294	6,219	8,294	7,156	49,200	49,250	9,044	6,669	9,044	7,906
43,250	43,300	7,556	5,776	7,556	6,419	46,250	46,300	8,306	6,226	8,306	7,169	49,250	49,300	9,056	6,676	9,056	7,919
43,300	43,350	7,569	5,784	7,569	6,431	46,300	46,350	8,319	6,234	8,319	7,181	49,300	49,350	9,069	6,684	9,069	7,931
43,350	43,400	7,581	5,791	7,581	6,444	46,350	46,400	8,331	6,241	8,331	7,194	49,350	49,400	9,081	6,691	9,081	7,944
43,400	43,450	7,594	5,799	7,594	6,456	46,400	46,450	8,344	6,249	8,344	7,206	49,400	49,450	9,094	6,699	9,094	7,956
43,450	43,500	7,606	5,806	7,606	6,469	46,450	46,500	8,356	6,256	8,356	7,219	49,450	49,500	9,106	6,706	9,106	7,969
43,500	43,550	7,619	5,814	7,619	6,481	46,500	46,550	8,369	6,264	8,369	7,231	49,500	49,550	9,119	6,714	9,119	7,981
43,550	43,600	7,631	5,821	7,631	6,494	46,550	46,600	8,381	6,271	8,381	7,244	49,550	49,600	9,131	6,721	9,131	7,994
43,600	43,650	7,644	5,829	7,644	6,506	46,600	46,650	8,394	6,279	8,394	7,256	49,600	49,650	9,144	6,729	9,144	8,006
43,650	43,700	7,656	5,836	7,656	6,519	46,650	46,700	8,406	6,286	8,406	7,269	49,650	49,700	9,156	6,736	9,156	8,019
43,700	43,750	7,669	5,844	7,669	6,531	46,700	46,750	8,419	6,294	8,419	7,281	49,700	49,750	9,169	6,744	9,169	8,031
43,750	43,800	7,681	5,851	7,681	6,544	46,750	46,800	8,431	6,301	8,431	7,294	49,750	49,800	9,181	6,751	9,181	8,044
43,800	43,850	7,694	5,859	7,694	6,556	46,800	46,850	8,444	6,309	8,444	7,306	49,800	49,850	9,194	6,759	9,194	8,056
43,850	43,900	7,706	5,866	7,706	6,569	46,850	46,900	8,456	6,316	8,456	7,319	49,850	49,900	9,206	6,766	9,206	8,069
43,900	43,950	7,719	5,874	7,719	6,581	46,900	46,950	8,469	6,324	8,469	7,331	49,900	49,950	9,219	6,774	9,219	8,081
43,950	44,000	7,731	5,881	7,731	6,594	46,950	47,000	8,481	6,331	8,481	7,344	49,950	50,000	9,231	6,781	9,231	8,094
* This co	olumn mı	ust also	be used	by a q	ualifying	widow(e	r).								(Contin	ued on pa	age 66)

2004	iax iar	ole—Co	ontinue	ed										1			
If line 4 (taxable income	•		And y	ou are–	-	If line (taxab incom			And y	ou are—	-	If line (taxab incom			And yo	ou are—	
At least	But less than	Single	Married filing jointly	Married filing sepa- rately	Head of a house- hold	At least	But less than	Single	Married filing jointly *	Married filing sepa-rately	Head of a house- hold	At least	But less than	Single	filing jointly *	Married filing sepa- rately tax is—	Head of a house- hold
50,	000					53,	000					56,	000				
50,000 50,050 50,100 50,150	50,050 50,100 50,150 50,200	9,244 9,256 9,269 9,281	6,789 6,796 6,804 6,811	9,244 9,256 9,269 9,281	8,106 8,119 8,131 8,144	53,000 53,050 53,100 53,150	53,050 53,100 53,150 53,200	9,994 10,006 10,019 10,031	7,239 7,246 7,254 7,261	9,994 10,006 10,019 10,031	8,856 8,869 8,881 8,894	56,000 56,050 56,100 56,150	56,050 56,100 56,150 56,200	10,744 10,756 10,769 10,781	7,689 7,696 7,704 7,711	10,744 10,756 10,769 10,781	9,606 9,619 9,631 9,644
50,200 50,250 50,300 50,350	50,250 50,300 50,350 50,400	9,294 9,306 9,319 9,331	6,819 6,826 6,834 6,841	9,294 9,306 9,319 9,331	8,156 8,169 8,181 8,194	53,200 53,250 53,300 53,350	53,250 53,300 53,350 53,400	10,044 10,056 10,069 10,081	7,269 7,276 7,284 7,291	10,044 10,056 10,069 10,081	8,906 8,919 8,931 8,944	56,200 56,250 56,300 56,350	56,250 56,300 56,350 56,400	10,794 10,806 10,819 10,831	7,719 7,726 7,734 7,741	10,794 10,806 10,819 10,831	9,656 9,669 9,681 9,694
50,400 50,450 50,500 50,550	50,450 50,500 50,550 50,600	9,344 9,356 9,369 9,381	6,849 6,856 6,864 6,871	9,344 9,356 9,369 9,381	8,206 8,219 8,231 8,244	53,400 53,450 53,500 53,550	53,450 53,500 53,550 53,600	10,094 10,106 10,119 10,131	7,299 7,306 7,314 7,321	10,094 10,106 10,119 10,131	8,956 8,969 8,981 8,994	56,400 56,450 56,500 56,550	56,450 56,500 56,550 56,600	10,844 10,856 10,869 10,881	7,749 7,756 7,764 7,771	10,844 10,856 10,869 10,881	9,706 9,719 9,731 9,744
50,600 50,650 50,700 50,750	50,650 50,700 50,750 50,800	9,394 9,406 9,419 9,431	6,879 6,886 6,894 6,901	9,394 9,406 9,419 9,431	8,256 8,269 8,281 8,294		53,650 53,700 53,750 53,800	10,144 10,156 10,169 10,181	7,329 7,336 7,344 7,351	10,144 10,156 10,169 10,181	9,006 9,019 9,031 9,044	56,600 56,650 56,700 56,750	56,650 56,700 56,750 56,800	10,894 10,906 10,919 10,931	7,779 7,786 7,794 7,801	10,894 10,906 10,919 10,931	9,756 9,769 9,781 9,794
50,800 50,850 50,900 50,950	50,850 50,900 50,950 51,000	9,444 9,456 9,469 9,481	6,909 6,916 6,924 6,931	9,444 9,456 9,469 9,481	8,306 8,319 8,331 8,344		53,850 53,900 53,950 54,000	10,194 10,206 10,219 10,231	7,359 7,366 7,374 7,381	10,194 10,206 10,219 10,231	9,056 9,069 9,081 9,094	56,800 56,850 56,900 56,950	56,850 56,900 56,950 57,000	10,944 10,956 10,969 10,981	7,809 7,816 7,824 7,831	10,944 10,956 10,969 10,981	9,806 9,819 9,831 9,844
51,	000			_	لاع	54,	000					57,	000				
51,050 51,100	51,050 51,100 51,150 51,200	9,494 9,506 9,519 9,531	6,939 6,946 6,954 6,961	9,494 9,506 9,519 9,531	8,356 8,369 8,381 8,394	54,000 54,050 54,100 54,150	54,050 54,100 54,150 54,200	10,244 10,256 10,269 10,281	7,389 7,396 7,404 7,411	10,244 10,256 10,269 10,281	9,106 9,119 9,131 9,144	57,000 57,050 57,100 57,150	57,050 57,100 57,150 57,200	10,994 11,006 11,019 11,031	7,839 7,846 7,854 7,861	10,994 11,006 11,019 11,031	9,856 9,869 9,881 9,894
51,200 51,250 51,300 51,350	51,250 51,300 51,350 51,400	9,544 9,556 9,569 9,581	6,969 6,976 6,984 6,991	9,544 9,556 9,569 9,581	8,406 8,419 8,431 8,444	54,200 54,250 54,300 54,350	54,250 54,300 54,350 54,400	10,294 10,306 10,319 10,331	7,419 7,426 7,434 7,441	10,294 10,306 10,319 10,331	9,156 9,169 9,181 9,194	57,200 57,250 57,300 57,350	57,250 57,300 57,350 57,400	11,044 11,056 11,069 11,081	7,869 7,876 7,884 7,891	11,044 11,056 11,069 11,081	9,906 9,919 9,931 9,944
51,400 51,450 51,500 51,550	51,450 51,500 51,550 51,600	9,594 9,606 9,619 9,631	6,999 7,006 7,014 7,021	9,594 9,606 9,619 9,631	8,456 8,469 8,481 8,494	54,400 54,450 54,500 54,550	54,450 54,500 54,550 54,600	10,344 10,356 10,369 10,381	7,449 7,456 7,464 7,471	10,344 10,356 10,369 10,381	9,206 9,219 9,231 9,244	57,400 57,450 57,500 57,550	57,450 57,500 57,550 57,600	11,094 11,106 11,119 11,131	7,899 7,906 7,914 7,921	11,094 11,106 11,119 11,131	9,956 9,969 9,981 9,994
51,600 51,650 51,700 51,750	51,650 51,700 51,750 51,800	9,644 9,656 9,669 9,681	7,029 7,036 7,044 7,051	9,644 9,656 9,669 9,681	8,506 8,519 8,531 8,544	54,600 54,650 54,700 54,750	54,650 54,700 54,750 54,800	10,394 10,406 10,419 10,431	7,479 7,486 7,494 7,501	10,394 10,406 10,419 10,431	9,256 9,269 9,281 9,294	57,600 57,650 57,700 57,750	57,650 57,700 57,750 57,800	11,144 11,156 11,169 11,181	7,929 7,936 7,944 7,951	11,144 11,156 11,169 11,181	10,006 10,019 10,031 10,044
51,800 51,850 51,900 51,950	51,850 51,900 51,950 52,000	9,694 9,706 9,719 9,731	7,059 7,066 7,074 7,081	9,694 9,706 9,719 9,731	8,556 8,569 8,581 8,594	54,800 54,850 54,900 54,950	54,850 54,900 54,950 55,000	10,444 10,456 10,469 10,481	7,509 7,516 7,524 7,531	10,444 10,456 10,469 10,481	9,306 9,319 9,331 9,344	57,800 57,850 57,900 57,950	57,850 57,900 57,950 58,000	11,194 11,206 11,219 11,231	7,959 7,966 7,974 7,981	11,194 11,206 11,219 11,231	10,056 10,069 10,081 10,094
52,	000					55,	000					58,	000				
52,050 52,100		9,744 9,756 9,769 9,781	7,089 7,096 7,104 7,111	9,744 9,756 9,769 9,781	8,606 8,619 8,631 8,644	55,050 55,100	55,050 55,100 55,150 55,200	10,494 10,506 10,519 10,531	7,539 7,546 7,554 7,561	10,494 10,506 10,519 10,531	9,356 9,369 9,381 9,394	58,000 58,050 58,100 58,150	58,050 58,100 58,150 58,200	11,244 11,256 11,269 11,281	7,996 8,006	11,244 11,256 11,269 11,281	10,106 10,119 10,131 10,144
52,200 52,250 52,300 52,350	52,250 52,300 52,350 52,400	9,794 9,806 9,819 9,831	7,119 7,126 7,134 7,141	9,794 9,806 9,819 9,831	8,656 8,669 8,681 8,694	55,200 55,250 55,300 55,350	55,250 55,300 55,350 55,400	10,544 10,556 10,569 10,581	7,569 7,576 7,584 7,591	10,544 10,556 10,569 10,581	9,406 9,419 9,431 9,444	58,200 58,250 58,300 58,350	58,250 58,300 58,350 58,400	11,294 11,306 11,319 11,331	8,031 8,044 8,056 8,069	11,319	10,156 10,169 10,181 10,194
52,400 52,450 52,500 52,550	52,450 52,500 52,550 52,600	9,844 9,856 9,869 9,881	7,149 7,156 7,164 7,171	9,844 9,856 9,869 9,881	8,706 8,719 8,731 8,744	55,400 55,450 55,500 55,550	55,500 55,550	10,594 10,606 10,619 10,631		10,594 10,606 10,619 10,631	9,456 9,469 9,481 9,494	58,400 58,450 58,500 58,550	58,450 58,500 58,550 58,600	11,344 11,356 11,369 11,381			10,206 10,219 10,231 10,244
52,600 52,650 52,700 52,750		9,894 9,906 9,919 9,931	7,179 7,186 7,194 7,201	9,894 9,906 9,919 9,931	8,756 8,769 8,781 8,794	55,600 55,650 55,700 55,750		10,644 10,656 10,669 10,681	7,644	10,644 10,656 10,669 10,681	9,506 9,519 9,531 9,544	58,600 58,650 58,700 58,750	58,650 58,700 58,750 58,800	11,394 11,406 11,419 11,431	8,156	11,394 11,408 11,422 11,436	10,269 10,281
52,800 52,850 52,900 52,950	52,900	9,944 9,956 9,969 9,981	7,209 7,216 7,224 7,231	9,944 9,956 9,969 9,981	8,806 8,819 8,831 8,844	55,800 55,850 55,900 55,950	55,900 55,950	10,694 10,706 10,719 10,731	7,666 7,674	10,694 10,706 10,719 10,731	9,556 9,569 9,581 9,594	58,800 58,850 58,900 58,950	58,850 58,900 58,950 59,000	11,444 11,456 11,469 11,481	8,194 8,206	11,450 11,464 11,478 11,492	10,319 10,331
* This co	olumn m	ust also	be used	d by a q	ualifying	widow(e	er).					l			(Contin	ued on p	age 67)

													200	T IAX	Table	_Cont	iiiueu
If line 4 (taxable income	•		And y	ou are-	-	If line (taxab incom	le		And ye	ou are—	-	If line (taxab incom			And yo	u are—	
At least	But less than	Single	Married filing jointly *	Married filing sepa- rately tax is—	Head of a house- hold	At least	But less than	Single	Married filing jointly *	Married filing sepa- rately	Head of a house- hold	At least	But less than	Single	filing jointly *	Married filing sepa- rately tax is—	Head of a house- hold
59.	,000					62.	000		100			65.	000				-
	59,050	11,494	8,231	11,506	10,356		62,050	12,244	8 981	12,346	11,106		65,050	12,994	9,731	13,186	11,856
59,050 59,100 59,150	59,100 59,150 59,200	11,506 11,519 11,531	8,244 8,256		10,369 10,381 10,394	62,050 62,100 62,150	62,100 62,150 62,200	12,256 12,269 12,281	8,994 9,006 9,019	12,360 12,374	11,119 11,131	65,050 65,100 65,150	65,100 65,150 65,200	13,006 13,019 13,031	9,744 9,756 9,769	13,200 13,214	11,869 11,881 11,894
59,200 59,250 59,300 59,350	59,250 59,300 59,350 59,400	11,544 11,556 11,569 11,581	8,306	11,562 11,576 11,590 11,604	10,406 10,419 10,431 10,444	62,200 62,250 62,300 62,350	62,250 62,300 62,350 62,400	12,294 12,306 12,319 12,331	9,056		11,169 11,181	65,200 65,250 65,300 65,350	65,250 65,300 65,350 65,400	13,044 13,056 13,069 13,081	9,781 9,794 9,806 9,819	13,242 13,256 13,270 13,284	11,906 11,919 11,931 11,944
59,400 59,450 59,500 59,550	59,450 59,500 59,550 59,600	11,594 11,606 11,619 11,631	8,331 8,344 8,356 8,369	11,618 11,632 11,646 11,660	10,456 10,469 10,481 10,494	62,450 62,500	62,450 62,500 62,550 62,600	12,344 12,356 12,369 12,381	9,094 9,106	12,458 12,472 12,486 12,500	11,219	65,400 65,450 65,500 65,550	65,450 65,500 65,550 65,600	13,094 13,106 13,119 13,131	9,831 9,844 9,856 9,869	13,298 13,312 13,326 13,340	11,956 11,969 11,981 11,994
59,600 59,650 59,700 59,750	59,650 59,700 59,750 59,800	11,644 11,656 11,669 11,681	8,381	11,674 11,688	10,506 10,519 10,531	62,600 62,650 62,700 62,750		12,394 12,406 12,419 12,431		12,514 12,528 12,542	· ·	65,600 65,650 65,700 65,750	65,650 65,700 65,750 65,800	13,144 13,156 13,169 13,181	9,881 9,894 9,906 9,919	13,354 13,368 13,382	12,006 12,019 12,031 12,044
59,800 59,850 59,900 59,950	59,850 59,900 59,950 60,000	11,694 11,706 11,719 11,731	8,431 8,444 8,456	11,730 11,744	10,556 10,569 10,581 10,594	62,800 62,850		12,444 12,456 12,469 12,481	9,181 9,194 9,206	12,570 12,584	11,306 11,319 11,331	65,800 65,850 65,900 65,950	65,850 65,900 65,950 66,000	13,194 13,206 13,219 13,231	9,931 9,944 9,956 9,969	13,410 13,424 13,438	12,056 12,069 12,081 12,094
	,000	11,731	0,409	11,772	10,334		000	12,401	9,219	12,012	11,044		00,000	13,231	3,303	10,402	12,034
	60,050	11,744	8,481	11,786	10,606		63,050	12,494	9,231	12,626	11,356	<u> </u>	66,050	13,244	9,981	13,466	12,106
60,050 60,100 60,150	60,100 60,150 60,200	11,756 11,769 11,781	8,494 8,506	11,800 11,814 11,828	10,619 10,631 10,644	63,050 63,100 63,150	63,100 63,150 63,200	12,506 12,519 12,531	9,244 9,256 9,269	12,640 12,654	11,369 11,381 11,394	66,050 66,100 66,150	66,100 66,150 66,200	13,256 13,269 13,281	9,994 10,006 10,019	13,480 13,494 13,508	12,119 12,131 12,144
60,200 60,250 60,300 60,350	60,250 60,300 60,350 60,400	11,794 11,806 11,819 11,831		11,842 11,856 11,870 11,884	10,656 10,669 10,681 10,694	63,200 63,250 63,300 63,350	63,250 63,300 63,350 63,400	12,544 12,556 12,569 12,581	9,281 9,294 9,306 9,319	12,696 12,710	11,406 11,419 11,431 11,444	66,200 66,250 66,300 66,350	66,250 66,300 66,350 66,400		10,044 10,056	13,522 13,536 13,550 13,564	12,156 12,169 12,181 12,194
60,400 60,450 60,500 60,550	60,450 60,500 60,550 60,600	11,844 11,856 11,869 11,881	8,594 8,606	11,898 11,912 11,926 11,940	10,706 10,719 10,731 10,744	63,400 63,450 63,500 63,550	63,450 63,500 63,550 63,600	12,594 12,606 12,619 12,631	9,331 9,344 9,356 9,369	12,752 12,766	11,456 11,469 11,481 11,494	66,400 66,450 66,500 66,550	66,450 66,500 66,550 66,600		10,094 10,106	13,578 13,592 13,606 13,620	12,206 12,219 12,231 12,244
60,600 60,650 60,700 60,750	60,650 60,700 60,750 60,800	11,894 11,906 11,919 11,931	8,656	11,954 11,968 11,982 11,996	10,756 10,769 10,781 10,794	63,600 63,650 63,700 63,750	63,650 63,700 63,750 63,800	12,644 12,656 12,669 12,681	9,381 9,394 9,406 9,419	12,808 12,822	11,506 11,519 11,531 11,544	66,600 66,650 66,700 66,750	66,650 66,700 66,750 66,800		10,144 10,156	13,634 13,648 13,662 13,676	12,256 12,269 12,281 12,294
60,800 60,850 60,900 60,950	60,850 60,900 60,950 61,000	11,944 11,956 11,969 11,981	8,706	12,010 12,024 12,038 12,052	10,806 10,819 10,831 10,844	63,800 63,850 63,900 63,950	63,850 63,900 63,950 64,000	12,694 12,706 12,719 12,731			11,569 11,581	66,800 66,850 66,900 66,950	66,850 66,900 66,950 67,000	13,469	10,181 10,194 10,206 10,219	13,690 13,704 13,718 13,732	12,306 12,319 12,331 12,344
61,	,000					64,	000					67,	000				
61,050 61,100	61,050 61,100 61,150 61,200	11,994 12,006 12,019 12,031	8,744 8,756	12,066 12,080 12,094 12,108	10,869 10,881	64,050 64,100	64,050 64,100 64,150 64,200	12,744 12,756 12,769 12,781	9,494 9,506	12,906 12,920 12,934 12,948	11,619 11,631	67,050	67,050 67,100 67,150 67,200	13,506 13,519	10,244 10,256	13,746 13,760 13,774 13,788	12,369 12,381
61,200 61,250 61,300	61,250 61,300 61,350 61,400	12,044 12,056 12,069 12,081	8,781 8,794 8,806	12,122	10,906 10,919 10,931	64,200 64,250 64,300 64,350	64,250 64,300 64,350	12,794 12,806 12,819 12,831	9,531 9,544 9,556		11,656 11,669 11,681	67,200 67,250 67,300 67,350	67,250 67,300 67,350 67,400	13,544 13,556 13,569		13,802 13,816 13,830	12,406 12,419 12,431
61,450 61,500	61,450 61,500 61,550 61,600	12,094 12,106 12,119 12,131	8,844 8,856	12,178 12,192 12,206 12,220	10,969 10,981	64,400 64,450 64,500 64,550		12,844 12,856 12,869 12,881	9,581 9,594 9,606	13,018 13,032 13,046 13,060	11,706 11,719 11,731	67,400 67,450 67,500 67,550	67,450 67,500 67,550 67,600	13,594 13,606	10,331 10,344 10,356		12,469 12,481
61,650 61,700	61,650 61,700 61,750 61,800	12,144 12,156 12,169 12,181	8,894 8,906	12,234 12,248 12,262 12,276	11,019 11,031	64,650 64,700		12,894 12,906 12,919 12,931	9,644 9,656	13,074 13,088 13,102 13,116	11,769 11,781	67,600 67,650 67,700 67,750	67,650 67,700 67,750 67,800	13,656 13,669	10,394 10,406	13,914 13,928 13,942 13,956	12,519 12,531
61,850 61,900	61,850 61,900 61,950 62,000	12,194 12,206 12,219 12,231	8,944 8,956		11,069 11,081		64,900 64,950	12,944 12,956 12,969 12,981	9,694 9,706		11,819 11,831	67,800 67,850 67,900 67,950	67,850 67,900 67,950 68,000	13,706 13,719	10,456	13,984 13,998	12,581
* This co	olumn m	ust also													(Contin	age 68)	

2004	f line 42											1					
If line 4 (taxable income	•		And y	ou are-	_	If line (taxab incom	le		And y	ou are—	-	If line (taxab incom			And yo	u are—	
At least	But less than	Single	Married filing jointly	Married filing sepa- rately tax is—	d Head of a house- hold	At least	But less than	Single	Married filing jointly	Married filing sepa-rately	Head of a house- hold	At least	But less than	Single	Married filing jointly	Married filing sepa-rately tax is—	Head of a house- hold
68	,000		Tour	tax 13		71.	000		Tour !	ux 15		74	000		Tour	tux 15	
	68,050	13 744	10 481	14,026	12 606		71,050	14 514	11 231	14,866	13 356		74,050	15 354	11,981	15,706	14,106
68,050 68,100 68,150	68,100 68,150	13,756 13,769	10,494 10,506	14,040 14,054 14,068	12,619 12,631	71,050 71,100 71,150	71,100 71,150 71,200	14,528 14,542 14,556	11,244 11,256 11,269	14,880 14,894 14,908	13,369 13,381	74,050 74,100 74,150	74,100 74,150 74,200	15,368	11,994 12,006	15,720 15,734 15,748	14,119 14,131 14,144
68,200 68,250 68,300 68,350	68,350	13,806 13,819	10,556	14,082 14,096 14,110 14,124	12,669 12,681	71,200 71,250 71,300 71,350	71,250 71,300 71,350 71,400	14,598	11,294 11,306	14,922 14,936 14,950 14,964	13,419 13,431	74,200 74,250 74,300 74,350	74,250 74,300 74,350 74,400	15,438	12,044 12,056	15,762 15,776 15,790 15,804	14,156 14,169 14,181 14,194
68,400 68,450 68,500 68,550	68,450 68,500 68,550 68,600	13,869		14,138 14,152 14,166 14,180		71,400 71,450 71,500 71,550	71,450 71,500 71,550 71,600	14,640 14,654	11,356	14,978 14,992 15,006 15,020	13,469 13,481	74,400 74,450 74,500 74,550	74,450 74,500 74,550 74,600	15,494	12,094 12,106	15,818 15,832 15,846 15,860	14,206 14,219 14,231 14,244
68,600 68,650 68,700 68,750	68,650 68,700 68,750 68,800	13,894 13,906 13,919	10,631 10,644	14,194 14,208 14,222 14,236	12,756 12,769 12,781		71,650 71,700 71,750 71,800	14,682 14,696 14,710	11,381 11,394 11,406	15,034 15,048 15,062 15,076	13,506 13,519 13,531	74,600 74,650 74,700 74,750	74,650 74,700 74,750 74,800	15,522 15,536	12,131 12,144 12,156	15,874 15,888 15,902 15,916	14,256 14,269 14,281 14,294
68,800 68,850 68,900 68,950	68,850 68,900	13,944 13,956 13,969	10,681 10,694 10,706	14,250 14,264	12,806 12,819 12,831	71,800	71,850 71,900 71,950 72,000	14,738 14,752 14,766	11,431 11,444 11,456	15,090 15,104 15,118 15,132	13,556 13,569 13,581	74,800 74,850 74,900 74,950	74,850 74,900 74,950 75,000	15,578 15,592 15,606	12,181	15,930 15,944 15,958	14,306 14,319 14,331 14,344
	,000	10,501	10,7 10	14,232	5		000	14,700	11,400	10,102	10,004	 	000	10,020	12,210	10,072	14,044
69,000	69,050			14,306		72,000	72,050			15,146		75,000	75,050				14,356
69,050 69,100 69,150	69,150 69,200	14,019 14,031	10,756 10,769		12,881 12,894	72,050 72,100 72,150	72,100 72,150 72,200	14,822 14,836	11,519	15,160 15,174 15,188	13,631 13,644	75,050 75,100 75,150	75,100 75,150 75,200	15,662 15,676	12,256 12,269	16,000 16,014 16,028	14,369 14,381 14,394
69,200 69,250 69,300 69,350	69,250 69,300 69,350 69,400	14,056 14,069	10,794 10,806	14,362 14,376 14,390 14,404	12,919 12,931	72,200 72,250 72,300 72,350	72,250 72,300 72,350 72,400	14,864 14,878	11,531 11,544 11,556 11,569		13,669 13,681	75,200 75,250 75,300 75,350	75,250 75,300 75,350 75,400	15,718	12,294	16,042 16,056 16,070 16,084	14,406 14,419 14,431 14,444
69,400 69,450 69,500 69,550	69,450 69,500 69,550 69,600	14,106 14,119	10,844 10,856	14,418 14,432 14,446 14,460	12,969 12,981	72,400 72,450 72,500 72,550	72,450 72,500 72,550 72,600	14,920 14,934	11,594 11,606	15,258 15,272 15,286 15,300	13,719 13,731	75,400 75,450 75,500 75,550	75,450 75,500 75,550 75,600	15,760	12,356	16,098 16,112 16,126 16,140	14,456 14,469 14,481 14,494
69,600 69,650 69,700 69,750	69,650 69,700 69,750 69,800	14,156 14,169	10,894 10,906		13,019 13,031	72,600 72,650 72,700 72,750	72,650 72,700 72,750 72,800	14,976 14,990	11,631 11,644 11,656 11,669	15,342	13,756 13,769 13,781 13,794	75,600 75,650 75,700 75,750	75,650 75,700 75,750 75,800	15,802 15,816 15,830 15,844	12,394 12,406	16,154 16,168 16,182 16,196	14,506 14,519 14,531 14,544
69,800 69,850 69,900 69,950	69,850 69,900 69,950	14,206 14,219	10,956	14,530 14,544 14,558 14,572	13,081	72,800 72,850 72,900	72,850 72,900 72,950 73,000	15,018 15,032 15,046	11,681 11,694 11,706	15,370 15,384 15,398 15,412	13,806 13,819 13,831	75,800 75,850 75,900 75,950	75,850 75,900 75,950 76,000	15,858 15,872	12,431 12,444 12,456	16,210 16,224 16,238 16,252	14,556 14,569 14,581 14,594
	,000	, -	-,		-,	<u> </u>	000	-,	, -		- / -	- 	000	.,	,		,
70,050 70,100	70,050 70,100 70,150 70,200	14,256 14,269	10,994 11,006	14,586 14,600 14,614 14,628	13,119 13,131	73,000 73,050 73,100 73,150	73,050 73,100 73,150 73,200	15,088 15,102	11,744 11,756	15,426 15,440 15,454 15,468	13,869 13,881	76,000 76,050 76,100 76,150	76,050 76,100 76,150 76,200		12,494 12,506	16,266 16,280 16,294 16,308	14,606 14,619 14,631 14,644
70,200 70,250 70,300	70,250 70,300	14,294 14,306 14,319	11,031 11,044 11,056	14,642 14,656 14,670 14,684	13,156 13,169 13,181	73,200 73,250 73,300 73,350	73,250 73,300 73,350 73,400	15,130 15,144 15,158	11,781 11,794 11,806	15,482 15,496 15,510 15,524	13,906 13,919 13,931	76,200 76,250 76,300 76,350	76,250 76,300 76,350 76,400	15,970 15,984 15,998 16,012	12,531 12,544 12,556	16,322 16,336 16,350	14,656 14,669 14,681 14,694
70,400 70,450 70,500 70,550	70,500	14,346 14,360 14,374	11,081 11,094 11,106	14,698 14,712 14,726 14,740	13,206 13,219 13,231	73,400 73,450 73,500 73,550	73,450 73,500 73,550 73,600	15,186 15,200 15,214	11,831 11,844 11,856	15,538 15,552 15,566 15,580	13,956 13,969 13,981	76,400 76,450 76,500 76,550	76,450 76,500 76,550 76,600		12,594 12,606	16,378 16,392 16,406 16,420	14,706 14,719 14,731 14,744
70,700	70,700	14,416 14,430	11,144 11,156	14,754 14,768 14,782 14,796	13,269 13,281	73,600 73,650 73,700 73,750	73,650 73,700 73,750 73,800	15,256 15,270	11,906	15,594 15,608 15,622 15,636	14,019 14,031	76,600 76,650 76,700 76,750	76,650 76,700 76,750 76,800		12,644 12,656		14,756 14,769 14,781 14,794
		14,472 14,486	11,194 11,206	14,810 14,824 14,838 14,852	13,319 13,331	73,800 73,850 73,900 73,950	73,850 73,900 73,950 74,000	15,312 15,326	11,944 11,956	15,650 15,664 15,678 15,692	14,069 14,081	76,800 76,850 76,900 76,950	76,850 76,900 76,950 77,000	16,152 16,166	12,694 12,706	16,490 16,504 16,518 16,532	14,831
* This co	olumn m	ust also	be use	d by a q	ualifying	widow(e	r).								(Contin	nued on p	age 69)

													200	T IAX	Table	-Cont	mueu
If line 4: (taxable income)	•		And y	ou are-	-	If line (taxab incom	le		And y	ou are–	-	If line (taxab incom			And yo	u are—	
At least	But less than	Single	Married filing jointly	filing sepa- rately	d Head of a house- hold	At least	But less than	Single	Married filing jointly	filing sepa- rately	Head of a house- hold	At least	But less than	Single	filing jointly *	Married filing sepa- rately	Head of a house- hold
77	000		Tour	tax is—		90	000		Tour	tax is—		02	000		Tour	tax is—	
										1							
77,000 77,050 77,100 77,150	77,050 77,100 77,150 77,200	16,208 16,222		16,546 16,560 16,574 16,588	14,869 14,881	80,000 80,050 80,100 80,150	80,050 80,100 80,150 80,200	17,048 17,062				83,000 83,050 83,100 83,150	83,050 83,100 83,150 83,200	17,888	14,231 14,244 14,256 14,269	18,240	16,356 16,369 16,381 16,394
77,200 77,250 77,300 77,350	77,250 77,300 77,350 77,400	16,264 16,278	12,781 12,794 12,806 12,819		14,919 14,931	80,200 80,250 80,300 80,350		17,104 17,118	13,556	17,442 17,456 17,470 17,484	15,669 15,681	83,200 83,250 83,300 83,350	83,250 83,300 83,350 83,400		14,294 14,306	18,296 18,310	16,406 16,419 16,431 16,444
77,400 77,450 77,500 77,550	77,450 77,500 77,550 77,600			16,672	14,956 14,969 14,981 14,994	80,400 80,450 80,500 80,550	80,450 80,500 80,550 80,600	17,160 17,174		17,498 17,512 17,526 17,540	15,719 15,731	83,400 83,450 83,500 83,550	83,450 83,500 83,550 83,600	18,014	14,331 14,344 14,356 14,369	18,338 18,352 18,366 18,380	16,456 16,469 16,481 16,494
77,600 77,650 77,700 77,750	77,650 77,700 77,750 77,800	16,376 16,390	12,881 12,894 12,906 12,919		15,019 15,031		80,650 80,700 80,750 80,800	17,216 17,230	13,644 13,656		15,769 15,781	83,600 83,650 83,700 83,750	83,650 83,700 83,750 83,800	18,056	14,381 14,394 14,406 14,419	18,408 18,422	16,506 16,519 16,531 16,544
77,800 77,850 77,900 77,950	77,850 77,900 77,950 78,000	16,432 16,446			15,069 15,081			17,272 17,286	13,694 13,706	17,610 17,624 17,638 17,652	15,819 15,831	83,800 83,850 83,900 83,950	83,850 83,900 83,950 84,000	18,112 18,126	14,431 14,444 14,456 14,469	18,464 18,478	16,556 16,569 16,581 16,594
78,	000	,			-11	81,	000	,				84,	000	,	,	,	
78,000 78,050 78,100 78,150	78,050 78,100 78,150 78,200	16,488 16,502	13,006	16,826 16,840 16,854 16,868	15,119 15,131		81,050 81,100 81,150 81,200	17,328 17,342	13,744 13,756	17,666 17,680 17,694 17,708	15,869 15,881		84,050 84,100 84,150 84,200	18,168	14,481 14,494 14,506 14,519	18,520 18,534	16,606 16,619 16,631 16,644
78,200 78,250 78,300 78,350	78,250 78,300 78,350 78,400	16,544 16,558	13,044 13,056		15,169 15,181	81,200 81,250 81,300 81,350	81,250 81,300 81,350 81,400	17,384 17,398	13,794	17,722 17,736 17,750 17,764	15,906 15,919 15,931 15,944	84,200 84,250 84,300 84,350	84,250 84,300 84,350 84,400	18,224 18,238	14,531 14,544 14,556 14,569	18,576 18,590	16,656 16,669 16,681 16,694
78,400 78,450 78,500 78,550	78,450 78,500 78,550 78,600	16,600 16,614	13,094 13,106	16,938 16,952 16,966 16,980	15,219 15,231	81,400 81,450 81,500 81,550	81,450 81,500 81,550 81,600	17,440 17,454	13,831 13,844 13,856 13,869	17,792	15,956 15,969 15,981 15,994	84,400 84,450 84,500 84,550	84,450 84,500 84,550 84,600	18,280	14,581 14,594 14,606 14,619	18,632 18,646	16,706 16,719 16,731 16,744
78,600 78,650 78,700 78,750	78,650 78,700 78,750 78,800	16,656 16,670	13,156	17,008	15,269 15,281	81,600 81,650 81,700 81,750	81,650 81,700 81,750 81,800	17,496 17,510	13,881 13,894 13,906 13,919	17,862	16,006 16,019 16,031 16,044	84,600 84,650 84,700 84,750	84,650 84,700 84,750 84,800		14,644 14,656	18,688 18,702	16,756 16,769 16,781 16,794
78,800 78,850 78,900 78,950	78,850 78,900 78,950 79,000	16,712 16,726	13,206	17,050 17,064 17,078 17,092	15,319 15,331	81,800 81,850 81,900 81,950	81,850 81,900 81,950 82,000	17,552 17,566	13,956	17,890 17,904 17,918 17,932	16,069 16,081	84,800 84,850 84,900 84,950	84,850 84,900 84,950 85,000	18,406	14,681 14,694 14,706 14,719	18,744 18,758	16,806 16,819 16,831 16,844
79,	000					82,	000					85,	000				
79,000 79,050 79,100 79,150		16,768 16,782	13,244 13,256	17,106 17,120 17,134 17,148	15,369 15,381	82,050 82,100	82,050 82,100 82,150 82,200	17,608 17,622	13,994 14,006	17,946 17,960 17,974 17,988	16,119 16,131	85,000 85,050 85,100 85,150	85,050 85,100 85,150 85,200	18,448 18,462	14,731 14,744 14,756 14,769	18,786 18,800 18,814 18,828	16,869
79,200 79,250 79,300 79,350	79,250 79,300 79,350 79,400	16,810 16,824 16,838	13,281 13,294 13,306		15,406 15,419 15,431	82,200 82,250 82,300 82,350	82,350	17,650 17,664 17,678	14,031 14,044 14,056	18,002 18,016 18,030 18,044	16,156 16,169 16,181	85,200 85,250 85,300 85,350	85,250 85,300 85,350 85,400	18,504	14,781 14,794 14,806 14,819	18,856	16,931
79,400 79,450 79,500 79,550	79,450 79,500 79,550 79,600	16,880 16,894	13,344 13,356	17,218 17,232 17,246 17,260	15,469 15,481	82,400 82,450 82,500 82,550	82,500 82,550	17,720 17,734	14,106	18,058 18,072 18,086 18,100	16,219 16,231	85,400 85,450 85,500 85,550	85,450 85,500 85,550 85,600	18,574	14,831 14,844 14,856 14,869	18,926	16,956 16,969 16,981 16,994
79,600 79,650 79,700 79,750	79,650 79,700 79,750 79,800	16,936 16,950	13,394 13,406	17,274 17,288 17,302 17,316	15,519 15,531	82,600 82,650 82,700 82,750	82,700	17,776 17,790	14,156	18,114 18,128 18,142 18,156	16,269 16,281	85,600 85,650 85,700 85,750	85,650 85,700 85,750 85,800	18,630	14,894	18,954 18,968 18,982 18,996	17,019 17,031
79,800 79,850 79,900 79,950	79,850 79,900 79,950 80,000	16,992 17,006	13,444 13,456	17,330 17,344 17,358 17,372	15,569 15,581			17,832 17,846	14,194 14,206	18,170 18,184 18,198 18,212	16,319 16,331		85,850 85,900 85,950 86,000	18,672 18,686	14,956	19,010 19,024 19,038 19,052	17,069 17,081
* This co	olumn m	ust also	be use	d by a q	ualifying	widow(e	r).								(Contin	ued on pa	age 70)

2004	ıax ıar	Table—Continued					I										
If line 4 (taxable income	9		And y	ou are-	-	If line (taxab incom			And y	ou are–	-	If line (taxal incom			And yo	u are—	
At least	But less than	Single	Married filing jointly	Married filing sepa- rately tax is—	Head of a house- hold	At least	But less than	Single	Married filing jointly *	Married filing sepa- rately	Head of a house- hold	At least	But less than	Single	filing jointly *	Married filing sepa-rately tax is—	Head of a house- hold
86,	,000					89,	000					92,	,000				
86,000 86,050 86,100 86,150	86,150	18,728 18,742		19,094	17,119 17,131	89,000 89,050 89,100 89,150	89,050 89,100 89,150 89,200	19,568 19,582	15,744 15,756	19,906 19,920 19,934 19,948	17,869 17,881	92,000 92,050 92,100 92,150		20,394 20,408 20,422 20,436	16,494 16,506	20,881 20,897 20,914 20,930	18,619 18,631
86,200 86,250 86,300 86,350	86,300 86,350	18,784 18,798	15,031 15,044 15,056 15,069		17,169 17,181	89,200 89,250 89,300 89,350	89,250 89,300 89,350 89,400	19,624 19,638	15,794 15,806	19,962 19,976 19,990 20,006	17,919 17,931	92,200 92,250 92,300 92,350	92,250 92,300 92,350 92,400	20,450 20,464 20,478 20,492	16,544 16,556		18,656 18,669 18,681 18,694
86,400 86,450 86,500 86,550	86,500 86,550	18,840 18,854	15,081 15,094 15,106 15,119			89,450 89,500	89,450 89,500 89,550 89,600	19,680 19,694 19,708	15,856 15,869	20,039 20,056	17,969	92,400 92,450 92,500 92,550	92,450 92,500 92,550 92,600		16,594 16,606	21,046	18,706 18,719 18,731 18,744
86,600 86,650 86,700 86,750	86,750 86,800	18,896 18,910 18,924	15,131 15,144 15,156 15,169		17,269 17,281 17,294	89,600 89,650 89,700 89,750		19,736 19,750 19,764	1	20,122 20,138		92,600 92,650 92,700 92,750	92,650 92,700 92,750 92,800	20,590 20,604	16,644 16,656 16,669	21,095 21,112 21,128	18,756 18,769 18,781 18,794
86,800 86,850 86,900 86,950	86,900 86,950	18,952 18,966	15,194 15,206	19,290 19,304 19,318 19,332	17,319 17,331	89,800 89,850 89,900 89,950	89,850 89,900 89,950 90,000	19,792 19,806	15,931 15,944 15,956 15,969		18,069 18,081	92,800 92,850 92,900 92,950	92,850 92,900 92,950 93,000	20,646			
87,	,000					90,	000	1				93,	,000				
87,000 87,050 87,100 87,150	87,150	19,008 19,022	15,244 15,256	19,346 19,360 19,374 19,388	17,369 17,381	90,000 90,050 90,100 90,150	90,050 90,100 90,150 90,200	19,848 19,862		20,221 20,237 20,254 20,270	18,119 18,131	93,000 93,050 93,100 93,150	93,050 93,100 93,150 93,200	20,702	16,744	21,227 21,244	18,856 18,869 18,881 18,894
87,200 87,250 87,300 87,350	87,300 87,350	19,064 19,078	15,281 15,294 15,306 15,319	19,430		90,200 90,250 90,300 90,350	90,250 90,300 90,350 90,400	19,904 19,918	16,031 16,044 16,056 16,069	20,287 20,303 20,320 20,336	18,156 18,169 18,181 18,194	93,200 93,250 93,300 93,350	93,250 93,300 93,350 93,400	20,730 20,744 20,758 20,772	16,794 16,806		18,906 18,919 18,931 18,944
87,400 87,450 87,500 87,550	87,500 87,550	19,120 19,134		19,458 19,472 19,486 19,500	17,469 17,481	90,400 90,450 90,500 90,550	90,450 90,500 90,550 90,600	19,960 19,974	16,081 16,094 16,106 16,119	20,386	18,206 18,219 18,231 18,244	93,400 93,450 93,500 93,550	93,450 93,500 93,550 93,600	20,786 20,800 20,814 20,828	16,844 16,856	21,343 21,359 21,376 21,392	18,956 18,969 18,981 18,994
87,600 87,650 87,700 87,750	87,700 87,750	19,176 19,190		19,514 19,528 19,542 19,556	17,519	90,600 90,650 90,700 90,750	90,650 90,700 90,750 90,800	20,016 20,030		20,435 20,452 20,468		93,600 93,650 93,700 93,750	93,650 93,700 93,750 93,800		16,894 16,906		19,006 19,019 19,031 19,044
87,800 87,850 87,900 87,950	87,900 87,950 88,000	19,232 19,246	15,431 15,444 15,456 15,469	19,570 19,584 19,598 19,612	17,556 17,569 17,581 17,594		90,850 90,900 90,950 91,000	20,072 20,086	16,181 16,194 16,206 16,219	20,501	18,306 18,319 18,331 18,344	93,800 93,850 93,900 93,950		20,898 20,912 20,926 20,940	16,944 16,956	21,491	19,056 19,069 19,081 19,094
88,	,000					91,	000					94,	,000				
88,050	88,150	19,288 19,302	15,494 15,506	19,626 19,640 19,654 19,668	17,619 17,631	91,050 91,100	91,050 91,100 91,150 91,200	20,128 20,142	16,231 16,244 16,256 16,269	20,551 20,567 20,584 20,600	18,369 18,381	94,000 94,050 94,100 94,150	94,100	20,968 20,982	16,994	21,574	19,106 19,119 19,131 19,144
88,200 88,250 88,300 88,350	88,300 88,350	19,344 19,358	15,556	19,682 19,696 19,710 19,724	17,669 17,681	91,200 91,250 91,300 91,350	91,250 91,300 91,350 91,400	20,184 20,198		20,617 20,633 20,650 20,666	18,419 18,431	94,200 94,250 94,300 94,350	94,250 94,300 94,350 94,400	21,038	17,044 17,056	21,640	19,156 19,169 19,181 19,194
88,400 88,450 88,500 88,550	88,550	19,400 19,414	15,606	19,738 19,752 19,766 19,780	17,719 17,731	91,400 91,450 91,500 91,550	91,450 91,500 91,550 91,600	20,240 20,254	16,331 16,344 16,356 16,369	20,699	18,469 18,481	94,400 94,450 94,500 94,550	94,450 94,500 94,550 94,600	21,094	17,094	21,689 21,706	
88,600 88,650 88,700 88,750	88,700 88,750	19,456 19,470	15,644 15,656	19,794 19,808 19,822 19,836	17,769 17,781	91,600 91,650 91,700 91,750	91,650 91,700 91,750 91,800	20,296 20,310		20,749 20,765 20,782 20,798	18,519 18,531	94,600 94,650 94,700 94,750	94,650 94,700 94,750 94,800	21,122 21,136 21,150 21,164	17,144 17,156	21,755 21,772	19,256 19,269 19,281 19,294
		19,512 19,526	15,694 15,706	19,850 19,864 19,878 19,892	17,819 17,831	91,800 91,850 91,900 91,950		20,352 20,366		20,815 20,831 20,848 20,864	18,569 18,581	94,800 94,850 94,900 94,950		21,192 21,206	17,219	21,821 21,838 21,854	19,344
* This c	olumn m	ust also	be use	d by a q	ualifying	widow(e	r).								(Contin	ued on p	age 71)

						I)04 la	k labi	<u> </u>	ntinuea
If line 4: (taxable income)			And ye	ou are-	-	If line (taxab incom	le		And ye	ou are-	-
At least	But less than	Single	Married filing jointly	Married filing sepa- rately	Head of a house- hold	At least	But less than	Single	Married filing jointly *	Married filing sepa- rately	Head of a house- hold
			Your t	ax is—					Your t	ax is—	
95,	000					98,	000	ı			
95,000 95,050 95,100 95,150	95,050 95,100 95,150 95,200	21,234 21,248 21,262 21,276	17,244 17,256	21,871 21,887 21,904 21,920	19,356 19,369 19,381 19,394	98,000 98,050 98,100 98,150	98,050 98,100 98,150 98,200	22,088 22,102	17,981 17,994 18,006 18,019	22,861 22,877 22,894 22,910	20,106 20,119 20,131 20,144
95,200 95,250 95,300 95,350	95,250 95,300 95,350 95,400	21,290 21,304 21,318 21,332	17,294 17,306	21,937 21,953 21,970 21,986	19,406 19,419 19,431 19,444	98,200 98,250 98,300 98,350	98,250 98,300 98,350 98,400		18,044 18,056		20,156 20,169 20,181 20,194
95,400 95,450 95,500 95,550	95,450 95,500 95,550 95,600	21,346 21,360 21,374 21,388	17,344 17,356	22,003 22,019 22,036 22,052	19,456 19,469 19,481 19,494	98,400 98,450 98,500 98,550	98,450 98,500 98,550 98,600	22,214	18,081 18,094 18,106 18,119	22,993 23,009 23,026 23,042	
95,600 95,650 95,700 95,750	95,650 95,700 95,750 95,800	21,402 21,416 21,430 21,444	17,394 17,406	22,069 22,085 22,102 22,118	19,506 19,519 19,531 19,544	98,600 98,650 98,700 98,750	98,650 98,700 98,750 98,800	22,256 22,270 22,284	18,169	23,059 23,075 23,092 23,108	20,256 20,269 20,281 20,294
95,800 95,850 95,900 95,950	95,850 95,900 95,950 96,000	21,486	17,444	22,151 22,168	19,556 19,569 19,581 19,594	98,800 98,850 98,900 98,950	98,850 98,900 98,950 99,000	22,326	18,181 18,194 18,206 18,219	23,125 23,141 23,158 23,174	
96,	000		(2)			99,	000				
96,000 96,050 96,100 96,150	96,050 96,100 96,150 96,200	21,514 21,528 21,542 21,556	17,494 17,506	22,201 22,217 22,234 22,250	19,606 19,619 19,631 19,644	99,000 99,050 99,100 99,150	99,050 99,100 99,150 99,200	22,368	18,231 18,244 18,256 18,269	23,207 23,224	20,356 20,369 20,381 20,394
96,200 96,250 96,300 96,350	96,250 96,300 96,350 96,400	21,570 21,584 21,598 21,612	17,544 17,556	22,267 22,283 22,300 22,316	19,656 19,669 19,681 19,694	99,200 99,250 99,300 99,350	99,250 99,300 99,350 99,400	22,438 22,452	18,294 18,306 18,319	23,257 23,273 23,290 23,306	20,406 20,419 20,431 20,444
96,400 96,450 96,500 96,550	96,450 96,500 96,550 96,600	21,626 21,640 21,654 21,668	17,594 17,606	22,333 22,349 22,366 22,382	19,706 19,719 19,731 19,744	99,400 99,450 99,500 99,550	99,450 99,500 99,550 99,600	22,480 22,494 22,508		23,323 23,339 23,356 23,372	20,456 20,469 20,481 20,494
96,600 96,650 96,700 96,750	96,650 96,700 96,750 96,800	21,682 21,696 21,710 21,724	17,644 17,656	22,399 22,415 22,432 22,448	19,756 19,769 19,781 19,794	99,600 99,650 99,700 99,750	99,650 99,700 99,750 99,800	22,536 22,550 22,564			20,531 20,544
96,800 96,850 96,900 96,950	96,850 96,900 96,950 97,000	21,738 21,752 21,766 21,780	17,694 17,706	22,465 22,481 22,498 22,514	19,806 19,819 19,831 19,844	99,800 99,850 99,900 99,950	99,850 99,900 99,950 100,000	22,606	18,444 18,456	23,455 23,471 23,488 23,504	
97,	000										
97,000 97,050 97,100 97,150	97,050 97,100 97,150 97,200	21,794 21,808 21,822 21,836	17,744 17,756	22,531 22,547 22,564 22,580	19,856 19,869 19,881 19,894						
97,200 97,250 97,300 97,350	97,250 97,300 97,350 97,400	21,850 21,864 21,878 21,892	17,794 17,806	22,597 22,613 22,630 22,646	19,906 19,919 19,931 19,944				0,000 ver —		
97,400 97,450 97,500 97,550	97,450 97,500 97,550 97,600	21,906 21,920 21,934 21,948	17,844 17,856	22,663 22,679 22,696 22,712				Comp	ne Tax utation sheet		
97,600 97,650 97,700 97,750	97,650 97,700 97,750 97,800	21,962 21,976 21,990 22,004	17,894 17,906	22,729 22,745 22,762 22,778	20,031		\	on pa	age 72		
97,800 97,850 97,900 97,950	97,850 97,900 97,950 98,000	22,018 22,032 22,046 22,060	17,944	22,795 22,811 22,828 22,844							
* This co	olumn m	ust also	be used	by a q	ualifying	widow(e	r).				

2004 Tax Rate Schedules



The Tax Rate Schedules are shown so you can see the tax rate that applies to all levels of taxable income. Do not use them to figure your tax. Instead, see the instructions for line 43 that begin on page 33.

Schedule X-If your filing status is Single

If your taxable income is:		The tax is:	of the
Over—	But not over—		amount over—
\$0	\$7,150	10%	\$0
7,150	29,050	\$715.00 + 15%	7,150
29,050	70,350	4,000.00 + 25%	29,050
70,350	146,750	14,325.00 + 28%	70,350
146,750	319,100	35,717.00 + 33%	146,750
319,100		92,592.50 + 35%	319,100

Schedule Y-1—If your filing status is Married filing jointly or Qualifying widow(er)

	-		
If your taxable income is:		The tax is:	of the
	But not		of the amount
Over—	over—		over—
\$0	\$14,300	10%	\$0
14,300	58,100	\$1,430.00 + 15%	14,300
58,100	117,250	8,000.00 + 25%	58,100
117,250	178,650	22,787.50 + 28%	117,250
178,650	319,100	39,979.50 + 33%	178,650
319,100		86,328.00 + 35%	319,100

Schedule Y-2—If your filing status is Married filing separately

	, ,	<u> </u>	
If your taxable income is:		The tax is:	of the
Over—	But not over—		amount over—
\$0	\$7,150	10%	\$0
7,150	29,050	\$715.00 + 15%	7,150
29,050	58,625	4,000.00 + 25%	29,050
58,625	89,325	11,393.75 + 28%	58,625
89,325	159,550	19,989.75 + 33%	89,325
159,550		43,164.00 + 35%	159,550

Schedule Z-If your filing status is Head of household

If your taxable		The tax is:	
income is: Over—	But not over—		of the amount over—
\$0	\$10,200	10%	\$0
10,200	38,900	\$1,020.00 + 15%	10,200
38,900	100,500	5,325.00 + 25%	38,900
100,500	162,700	20,725.00 + 28%	100,500
162,700	319,100	38,141.00 + 33%	162,700
319,100		89,753.00 + 35%	319,100

2004 Tax Computation Worksheet—Line 43



See the instructions for line 43 in the instructions for Form 1040 to see if you can use the worksheet below to figure your tax.

Section A—Use if your filing status is **Single.** Complete the row below that applies to you.

1040, line 42 is:		(d) Multiply column (b) by column (c)	amount	Your tax. Subtract column (e) from column (d). Enter the result here and on Form 1040, line 43
At least \$100,000 but not over \$146,750	\$ × 28% (.28)	\$	\$ 5,373.00	\$
Over \$146,750 but not over \$319,100	\$ × 33% (.33)	\$	\$ 12,710.50	\$
Over \$319,100	\$ × 35% (.35)	\$	\$ 19,092.50	\$

Section B—Use if your filing status is Married filing jointly or qualifying widow(er). Complete the row below that applies to you.

1040, line 42 is:	(b) Enter the amount from Form 1040, line 42	(c) Multiplication amount	 amount	Your tax. Subtract column (e) from column (d). Enter the result here and on Form 1040, line 43
At least \$100,000 but not over \$117,250	\$	× 25% (.25)	\$ \$ 6,525.00	\$
Over \$117,250 but not over \$178,650	\$	× 28% (.28)	\$ \$ 10,042.50	\$
Over \$178,650 but not over \$319,100	\$	× 33% (.33)	\$ \$ 18,975.00	\$
Over \$319,100	\$	× 35% (.35)	\$ \$ 25,357.00	\$

Section C—Use if your filing status is Married filing separately. Complete the row below that applies to you.

1040, line 42 is:	from Form 1040,	\	\	amount	Your tax. Subtract column (e) from column (d). Enter the result here and on Form 1040, line 43
At least \$100,000 but not over \$159,550	\$	× 33% (.33)	\$	\$ 9,487.50	\$
Over \$159,550	\$	× 35% (.35)	\$	\$ 12,678.50	\$

Section D—Use if your filing status is **Head of household**. Complete the row below that applies to you.

(a) If the amount on Form 1040, line 42 is:		amount	Your tax. Subtract column (e) from column (d). Enter the result here and on Form 1040, line 43
At least \$100,000 but not over \$100,500	\$ × 25% (.25)	\$ \$ 4,400.00	\$
Over \$100,500 but not over \$162,700	\$ × 28% (.28)	\$ \$ 7,415.00	\$
Over \$162,700 but not over \$319,100	\$ × 33% (.33)	\$ \$ 15,550.00	\$
Over \$319,100	\$ × 35% (.35)	\$ \$ 21,932.00	\$

Your Rights as a Taxpayer

The first part of this section explains some of your most important rights as a taxpayer. The second part explains the examination, appeal, collection, and refund processes.

Declaration of Taxpayer Rights

Protection of your rights. IRS employees will explain and protect your rights as a taxpayer throughout your contact with us.

Privacy and confidentiality. The IRS will not disclose to anyone the information you give us, except as authorized by law. You have the right to know why we are asking you for information, how we will use it, and what will happen if you do not provide requested information.

Professional and courteous service. If you believe that an IRS employee has not treated you in a professional, fair, and courteous manner, you should tell that employee's supervisor. If the supervisor's response is not satisfactory, you should write to the IRS area director or the center where you filed your return.

Representation. You may either represent yourself or, with proper written authorization, have someone else represent you. Your representative must be a person allowed to practice before the IRS, such as an attorney, certified public accountant, or enrolled agent. If you are in an interview and ask to consult a representative, we must stop and reschedule the interview in most cases.

You can have someone accompany you at an interview. You may make sound recordings of any meetings with our examination, appeal, or collection personnel, provided you tell us in writing 10 days before the meeting.

Payment of only the correct amount of tax. You are responsible for paying only the correct amount of tax due under the law—no more, no less. If you cannot pay all of your tax when it is due, you may be able to make monthly installment payments.

Help with unresolved tax problems. The Taxpayer Advocate Service can help you if you have tried unsuccessfully to resolve a problem with the IRS. Your local Taxpayer Advocate can offer you special help if you have a significant hardship as a result of a tax problem. For more information, see

Contacting your Taxpayer Advocate under How To Get Tax Help.

Appeals and judicial review. If you disagree with us about the amount of your tax liability or certain collection actions, you have the right to ask the Appeals Office to review your case. You may also ask a court to review your case.

Relief from certain penalties and interest. The IRS will waive penalties when allowed by law if you can show you acted reasonably and in good faith or relied on the incorrect advice of an IRS employee. We will waive interest that is the result of certain errors or delays caused by an IRS employee.

Examinations, Appeals, Collections, and Refunds

Examinations (Audits)

We accept most returns as filed. If we inquire about your return or select it for examination, it does not suggest that you are dishonest. The inquiry or examination may or may not result in more tax. We may close your case without change; or, you may receive a refund.

The process of selecting a return for examination usually begins in one of two ways. First, we use computer programs to identify returns that may have incorrect amounts. These programs may be based on information returns, such as Forms 1099 and W-2, on studies of past examinations, or on certain issues identified by compliance projects. Second, we use information from outside sources that indicates that a return may have incorrect amounts. These sources may include newspapers, public records, and individuals. If we determine that the information is accurate and reliable, we may use it to select a return for examination.

Publication 556, Examination of Returns, Appeal Rights, and Claims for Refund, explains the rules and procedures that we follow in examinations. The following sections give an overview of how we conduct examinations.

By mail. We handle many examinations and inquiries by mail. We will send you a letter with either a request for more information or a reason why we believe a change to your return may be needed. You can respond by mail or you can request a personal interview with

an examiner. If you mail us the requested information or provide an explanation, we may or may not agree with you, and we will explain the reasons for any changes. Please do not hesitate to write to us about anything you do not understand.

By interview. If we notify you that we will conduct your examination through a personal interview, or you request such an interview, you have the right to ask that the examination take place at a reasonable time and place that is convenient for both you and the IRS. If our examiner proposes any changes to your return, he or she will explain the reasons for the changes. If you do not agree with these changes, you can meet with the examiner's supervisor.

Repeat examinations. If we examined your return for the same items in either of the 2 previous years and proposed no change to your tax liability, please contact us as soon as possible so we can see if we should discontinue the examination.

Appeals

If you do not agree with the examiner's proposed changes, you can appeal them to the Appeals Office of IRS. Most differences can be settled without expensive and time-consuming court trials. Your appeal rights are explained in detail in both Publication 5, Your Appeal Rights and How To Prepare a Protest If You Don't Agree, and Publication 556, Examination of Returns, Appeal Rights, and Claims for Refund.

If you do not wish to use the Appeals Office or disagree with its findings, you may be able to take your case to the U.S. Tax Court, U.S. Court of Federal Claims, or the U.S. District Court where you live. If you take your case to court, the IRS will have the burden of proving certain facts if you kept adequate records to show your tax liability, cooperated with the IRS, and meet certain other conditions. If the court agrees with you on most issues in your case and finds that our position was largely unjustified, you may be able to recover some of your administrative and litigation costs. You will not be eligible to recover these costs unless you tried to resolve your case administratively, including going through the appeals system, and you gave us the information necessary to resolve the case.

Collections

Publication 594, The IRS Collection Process, explains your rights and responsibilities regarding payment of federal taxes. It describes:

- What to do when you owe taxes. It describes what to do if you get a tax bill and what to do if you think your bill is wrong. It also covers making installment payments, delaying collection action, and submitting an offer in compromise.
- IRS collection actions. It covers liens, releasing a lien, levies, releasing a levy, seizures and sales, and release of property.

Your collection appeal rights are explained in detail in Publication 1660, Collection Appeal Rights.

Innocent spouse relief. Generally, both you and your spouse are responsible, jointly and individually, for paying the full amount of any tax, interest, or penalties due on your joint return. However, if you qualify for innocent spouse relief, you may not have to pay the tax, interest, and penalties related to your spouse (or former spouse). For information on innocent spouse relief and two other ways to get relief, see Publication 971, Innocent Spouse Relief, and Form 8857, Request for Innocent Spouse Relief (And Separation of Liability and Equitable Relief).

Claims for Refund

You may file a claim for refund if you think you paid too much tax. You must generally file the claim within 3 years from the date you filed your original return or 2 years from the date you paid the tax, whichever is later. The law generally provides for interest on your refund if it is not paid within 45 days of the date you filed your return or claim for refund. Publication 556 has more information on refunds.

If you were due a refund but you did not file a return, you generally must file within 3 years from the date the return was due (including extensions) to get that refund.

How To Get Tax Help

You can get help with unresolved tax issues, order free publications and forms, ask tax questions, and get more information from the IRS in several ways. By selecting the method that is best for you, you will have quick and easy access to tax

Contacting your Taxpayer **Advocate.** If you have attempted to deal with an IRS problem unsuccessfully, you should contact your Taxpayer Advocate.

The Taxpayer Advocate independently represents your interests and concerns within the IRS by protecting your rights and resolving problems that have not been fixed through normal channels. While Taxpayer Advocates cannot change the tax law or make a technical tax decision, they can clear up problems that resulted from previous contacts and ensure that your case is given a complete and impartial review.

To contact your Taxpayer Advocate:

- Call the Taxpayer Advocate toll free at 1-877-777-4778.
- Call, write, or fax the Taxpayer Advocate office in your area.
- Call 1-800-829-4059 if you are a TTY/TDD user.
- Visit www.irs.gov/advocate.

For more information, see Publication 1546, The Taxpayer Advocate Service of the IRS-How To Get Help With Unresolved Tax Problems.

Free help in preparing your return. Free help in preparing your return is available nationwide from IRS-trained volunteers. The Volunteer Income Tax Assistance (VITA) program is designed to help low-income taxpayers and the Tax Counseling for the Elderly (TCE) program is designed to assist taxpayers age 60 or older with their tax returns. Many VITA sites offer free electronic filing and all volunteers will let you know about the credits and deductions you may be entitled to claim. To find a site near you, call 1-800-829-1040. Or to find the nearest AARP TaxAide site, visit AARP's website at www.aarp.org/ taxaide or call 1-888-227-7669. For more information on these programs, go to www.irs.gov and enter keyword "VITA" in the upper right-hand corner.

Free tax services. To find out what services are available, get Publication 910, IRS Guide to Free

Tax Services. It contains a list of free tax publications and an index of tax topics. It also describes other free tax information services, including tax education and assistance programs and a list of TeleTax topics.



Internet. You can access the IRS website 24 hours a day, 7 days a week, at www.irs.gov to:

- E-file your return. Find out about commercial tax preparation and e-file services available free to eligible taxpayers.
- Check the status of your 2004 refund. Click on Where's My Refund. Be sure to wait at least 6 weeks from the date you filed your return (3 weeks if you filed electronically). Have your 2004 tax return available because you will need to know your filing status and the exact whole dollar amount of your refund.
- · Download forms, instructions, and publications.
- · Order IRS products online.
- Research your tax questions online.
- · Search publications online by topic or keyword.
- View Internal Revenue Bulletins (IRBs) published in the last few years.
- Figure your withholding allowances using our Form W-4 calculator.
- Sign up to receive local and national tax news by email.
- · Get information on starting and operating a small business.



Fax. You can get over 100 of the most requested forms and instructions 24 hours a day, 7 days a week, by fax.

Just call 703-368-9694 from the telephone connected to your fax machine. When you call, you will hear instructions on how to use the service. The items you request will be faxed to you.

For help with transmission problems, call 703-487-4608.

Long-distance charges may apply.



Phone. Many services are available by phone.

· Ordering forms, instructions, and publications. Call

- 1-800-829-3676 to order current-year forms, instructions, and publications and prior-year forms and instructions. You should receive your order within 10 days.
- Asking tax questions. Call the IRS with your tax questions at 1-800-829-1040.
- Solving problems. You can get face-to-face help solving tax problems every business day in IRS Taxpayer Assistance Centers. An employee can explain IRS letters, request adjustments to your account, or help you set up a payment plan. Call your local **Taxpayer Assistance Center** for an appointment. To find the number, go to www.irs.gov/localcontacts or look in the phone book under United States Government. Internal Revenue Service.
- TTY/TDD equipment. If you have access to TTY/TDD equipment, call 1-800-829-4059 to ask tax questions or to order forms and publications.
- TeleTax topics. Call 1-800-829-4477 and press 2 to listen to pre-recorded messages covering various tax topics.
- Refund information. If you would like to check the status of your 2004 refund, call 1-800-829-4477 and press 1 for automated refund information or call 1-800-829-1954. Be sure to wait at least 6 weeks from the date you filed your return (3 weeks if you filed electronically). Have your 2004 tax return available because you will need to know your filing status and the exact whole dollar amount of your refund.

Evaluating the quality of our telephone services. To ensure that IRS representatives give accurate, courteous, and professional answers, we use several methods to evaluate the quality of our telephone services. One method is for a second IRS representative to sometimes listen in on or record telephone calls. Another is to ask some callers to complete a short survey at the end of the call.



Walk-in. Many products and services are available on a walk-in basis.

- Products. You can walk in to many post offices, libraries, and IRS offices to pick up certain forms, instructions, and publications. Some IRS offices, libraries, grocery stores, copy centers, city and county government offices, credit unions, and office supply stores have a collection of products available to print from a CD-ROM or photocopy from reproducible proofs. Also, some IRS offices and libraries have the Internal Revenue Code, regulations, Internal Revenue Bulletins, and Cumulative Bulletins available for research purposes.
- · Services. You can walk in to your local Taxpayer Assistance Center every business day to ask tax questions or get help with a tax problem. An employee can explain IRS letters, request adjustments to your account, or help you set up a payment plan. You can set up an appointment by calling your local Center and, at the prompt, leaving a message requesting Everyday Tax Solutions help. A representative will call you back within 2 business days to schedule an in-person appointment at your convenience. To find the number,

www.irs.gov/localcontacts or look in the phone book under United States Government, Internal Revenue Service.



Mail. You can send your order for forms, instructions, and publications to

the Distribution Center nearest to you and receive a response within 10 business days after your request is received. Use the address that applies to your part of the country.

- Western part of U.S.: Western Area Distribution Rancho Cordova, CA 95743-0001
- Central part of U.S.: Central Area Distribution Center P.O. Box 8903 Bloomington, IL 61702-8903
- · Eastern part of U.S. and foreign addresses: Eastern Area Distribution Center

Richmond, VA 23261-5074

P.O. Box 85074

Braille tax materials. A variety of Braille tax products can be ordered at no charge by calling the IRS at 1-800-829-3676. You can also download accessible products by visiting the Accessibility section of the IRS web site at www.irs.gov.

Braille tax materials are available for review from Regional Libraries for the Visually Impaired in conjunction with the National Library Service for the Blind and Physically Handicapped. To locate your nearest library, call 1-800-424-8567. Braille materials currently available for review include this publication, Publication 334, Tax Guide for Small Business, and Forms 1040, 1040A, and 1040EZ. All of these products come with related schedules, instructions and tax tables.

Written tax questions. You can send your written tax questions to your IRS office. You should get an answer in about 30 days. If you do not have the address, you can get it by calling 1-800-829-1040. Do not send tax questions with your return.



CD-ROM for tax products. You can order Publication 1796, IRS Federal Tax Products CD-ROM, and ob-

- · Current-year forms, instructions, and publications.
- Prior-year forms and instruc-
- Frequently requested tax forms that may be filled in electronically, printed out for

- submission, or saved for recordkeeping.
- Internal Revenue Bulletins.

Buy the CD-ROM from National Technical Information Service (NTIS) at www.irs.gov/cdorders for \$22 (no handling fee) or call 1-877-233-6767 toll free to buy the CD-ROM for \$22 (plus a \$5 handling fee). The first release is available in early January and the final release is available in late Febru-



CD-ROM for small businesses. Publication 3207, The Small Busi-

ness Resource Guide, CD-ROM 2004, is a must for every small business owner or any taxpayer about to start a business. This handy, interactive CD contains all the business tax forms, instructions, and publications needed to successfully manage a business. In addition, the CD provides other helpful information, such as how to prepare a business plan, finding financing for your business, and much more. The design of the CD makes finding information easy and quick and incorporates file formats and browsers that can be run on virtually any desktop or laptop computer.

It is available in early April. You can get a free copy by calling 1-800-829-3676 or by visiting www.irs.gov/smallbiz.



	Change in, standard deduction	Adopted child:	Aircraft:
10% tax for early withdrawal	not allowed 150	Earned Income Credit 258	Charitable gift of, deduction for
from IRA or retirement plan	Fiscal year 14, 47, 49	Adoption:	fair market value 174
(See Early withdrawal from	Fringe benefits 51	ATIN 15, 228	Airline club dues:
deferred interest account,	Accrual method	Child tax credit (See also Child	Not entertainment
subheading: Tax on; Early	taxpayers	tax credit) 243	expenses 189
withdrawal from deferred	Deceased taxpayer 37	Credit Employer's assistance	Airport transportation:
interest account, subheading:	Taxes paid during tax year,	program 1, 268	Business-related travel
Tax on)	deduction of	Credits 10, 174, 268	expense
O-year tax option 84	Accumulation distribution of	Claiming	Alaska:
2004 Reminder:	trusts:	Married filing	Standard meal
Foreign income 68	Tax on	separately 24	allowance 187
101(k) plans:	Accuracy-related	Employer assistance 51	Alaska Permanent Fund
Tax treatment of	penalties	Exemption for child 174	dividends
contributions 53	ACRS (Accelerated Cost	Expenses not deductible:	Child's dividends 168
103(b) plans:	Recovery System):	Foster care prior to, no	Income from 10, 71
Rollovers 84, 128	Rental property 76	charitable	Investment income not to
157 plans (See Section 457	Alternative minimum	deduction 173	include
deferred compensation plans)	tax 79	No charitable deduction	Alcohol rehabilitation centers:
	Activities not for profit 96	for	Deductibility of medical
529 plans (See Qualified tuition	Address:	Foreign child	expense
programs)		Medical and dental expenses of	Alcoholic beverages:
	Change of	adopted child 154	IRA prohibited transactions
Δ	Correcting label	Member of household	in131
Abandonment of home 112	Foreign	test	Aliens
Abortion:	Label	Taxpayer identification	Dual-status (See Dual-status
	No label received	number	taxpayers)
Deductibility as medical	P.O. box	Taxpayer identification numbers	Filing required 9
expense	Service Centers 19	(TINs)	Nonresident (See Nonresident
Abroad, citizens traveling or	Adjusted basis101-102	Advance earned income	aliens)
working (See Citizens outside	Clean-fuel vehicle and refueling	credit	Resident (See Resident aliens)
U.S.; Citizens outside U.S.;	property102	Filing requirements (Table	Alimony
Foreign employment)	Decreases to basis 101	1-3)	Death of recipient
Academic period (See name of	Depreciation 101	Age:	spouse142
benefit)	Easements	Children's investments (See	Decrease in amount and
Accelerated Cost Recovery	Electric vehicle credit 102	Children, subheading: Investment income of child	recapture rule 143
System (ACRS):	Energy conservation subsidies	under age 14)	Deduction
Rental property	exclusion 102	Form 1040EZ, taxpayer under	Difference from one year to
Alternative minimum	Examples (Table 14-1) 101	65 may use 9	another of more than
tax	Gifts	Gross income and filing	\$15,000
Accelerated death	Home sale (See Sale of home)	requirements (Table	Definition of
benefits	Improvements 101	1-1) 8	Form 1040 to be used:
Accident insurance 51	Increases to basis 101	IRAs:	Deduction for amount
Cafeteria plans 55	Local assessments 101	Contribution cutoff at age	paid
Long-term care 51, 56	Sales of property 105	701/2	Income received, reporting
Accidental death	Section 179 deduction 101	Distribution prior to age	of143
benefits	Adjusted gross income (AGI):	591/2	Recapture143
Accidents, car 178	(See also Deductions) 40,	Distribution required at age	Instruments executed after
Value determination 180	144	701/2 130, 132	1984141
Willful negligence or intentional	Business expenses, limit on	Pension distributions required at	Alimony requirements (Table
act as cause 178	deduction 199	age 70½ 85	20-1)
Accountable plans for	Charitable contribution	Retirement plan recipients over	Instruments executed before
employee	deduction limit 175	age 75 82	1985141
reimbursements 195, 196	Form 1040, 1040A or	Roth IRAs 133, 135	Joint return of spouses not
Accountants:	1040EZ269	Standard deduction for age 65	allowed 141
Basis to include fees of 100	Itemized deduction	or older	Jointly owned home 141
CPA review courses 204	limit 163, 202	Chart for filing status (Table	Separate residences
Preparers of tax returns 16	Medical and dental expenses	22-2)	in142
Accounting methods 14	and limit of	Agents (See also	Taxes and insurance
Accrual method (See Accrual	deduction 153, 157	Fiduciaries)107	premiums 141
method taxpayers)	Modified (See Modified adjusted	Income paid to	Life insurance
Cash method (See Cash	gross income (MAGI))	Signing return	premiums 141
method taxpayers)	Retirement savings contribution	AGI (See Adjusted gross income	Mortgage payments 141
Change of:	credit 24, 269	(AGI))	Interest deduction 163
Depreciation, to deduct	Adjustments217	Agricultural workers (See	Payments designated as not
unclaimed amount 75	Administrators, estate (See	Farmworkers; Farmworkers)	alimony
Accounting periods 14	Executors and administrators;	Agriculture (See Farming;	Payments must be in
Calendar year 12, 14, 51	Executors and administrators)	Farming)	cash142

Alimony (Cont.)	Exclusion limit 82	Disability pay 55	Awards (See Prizes and awards;
Payments not included	Form 1099-R 48	Disability pensions 56	Prizes and awards)
as	General Rule:	Military	Away-from-home travel (See
Payments to third	Annuity starting before	•	•
,		Military quarters	Travel and transportation
party 141, 142	November 19, 1996 82	allotments 30	expenses; Travel and
Penalty for failure to provide	Nonqualified plans and	Moving expenses	transportation expenses)
social security number of	qualified plans for	deduction 138	
recipient 143	recipients over 75	Naval officers on permanent	
Recapture rule 143	years 82	duty aboard ship 184	В
Recipient reporting of 143	Purchased annuities 86	•	Baby-sitting (See also Domestic
	Survivor's annuity 83	Permanent duty	<u> </u>
Reporting of income 91, 96,		overseas	help) 50
143	Guaranteed payments 82	Real estate taxes when	Back pay, award for 50
Spouse defined for purposes	IRAs as	receiving housing	Emotional distress damages
of141	Joint return	allowance 161, 163	under Title VII of Civil Rights
Spouses cannot be members of	Worksheet 83	Rehabilitative program	Act of 1964 96
same household 142	Loans from plan 81	payments 55	
Substitute payments 142	Lump-sum distributions 83	• •	Backup withholding 45, 48,
	Multiple plan benefits 81,	Reserves 199, 207, 211	60
Taxes and insurance paid on	83	Retirees' pay:	Dividend income 68
home owned as tenants in		Taxable income 55	Penalties 45
common	Partly taxable payments 81	Withholding 42	Bad check penalty 17
Termination of and recapture	Purchased annuities 86	Tuition payments and	Bad debts:
rule	Reporting of 83	allowances under GI	
Alternative filing methods:	Retirement annuities (See also		Bank deposit, loss due to bank's
J	Retirement plans) 81	Bill	insolvency or
Electronic (See E-file)	Rollovers 84	Uniforms 209	bankruptcy 109, 179
Alternative minimum tax		Wages 55	Reporting on Schedule D
(AMT)217	Sale of	Art works:	(Form 1040) 179
Accelerated depreciation	Gain as ordinary	As capital assets 108	Claim for refund 21, 110
and79	income 86	•	
Child's tax, figuring of 224	Simplified method to calculate	Capital gains or losses from	Nonbusiness
	tax-free part of annuity	sale or trade of 117	Recovery 93
Credit for prior year	payment 82	Artists, performing (See	Reporting of
tax 269, 270	Survivor's annuity 83	Performing artists; Performing	Short-term capital loss 110
Exempt-interest	Worksheet for	artists)	Baggage:
dividends 71		Assessments, local (See Local	Business-related travel
Filing requirements (Table	computation 83		
1-3)11	Survivor annuities 83	assessments)	expense 186
Incentive stock option 10	Trade of insurance policies and	Assistance, tax (See Tax help;	Balance due 217
·	annuities106	Tax help)	Bankruptcy:
Payments 10	Unrecovered	Assumption of	Canceled debt not deemed to
Amateur sports organizations:	investment 211	mortgage	be income 92
Charitable contributions	Withholding 16, 45, 81	Fees not included in	Financial institution's
to 170	•		
to	Annulled marriages:	basis 101	bankruptcy causing
Ambulance service personnel:	Annulled marriages: Filing status		bankruptcy causing deductible loss 179
Ambulance service personnel: Life insurance proceeds when	Annulled marriages:	basis 101	bankruptcy causing
Ambulance service personnel: Life insurance proceeds when death in line of duty 93	Annulled marriages: Filing status	basis	bankruptcy causing deductible loss 179
Ambulance service personnel: Life insurance proceeds when death in line of duty 93 Amended returns (See also	Annulled marriages: Filing status	basis	bankruptcy causing deductible loss
Ambulance service personnel: Life insurance proceeds when death in line of duty 93	Annulled marriages: Filing status	basis	bankruptcy causing deductible loss
Ambulance service personnel: Life insurance proceeds when death in line of duty 93 Amended returns (See also Form 1040X) 20	Annulled marriages: Filing status	basis	bankruptcy causing deductible loss 179 Reporting of 183 Banks: Automatic investment service, determination of holding
Ambulance service personnel: Life insurance proceeds when death in line of duty 93 Amended returns (See also Form 1040X) 20 Itemized deduction, change to	Annulled marriages: Filing status	basis	bankruptcy causing deductible loss
Ambulance service personnel: Life insurance proceeds when death in line of duty 93 Amended returns (See also Form 1040X) 20 Itemized deduction, change to standard deduction 152	Annulled marriages: Filing status	basis	bankruptcy causing deductible loss
Ambulance service personnel: Life insurance proceeds when death in line of duty 93 Amended returns (See also Form 1040X) 20 Itemized deduction, change to standard deduction 152 Standard deduction, change to	Annulled marriages: Filing status	basis	bankruptcy causing deductible loss
Ambulance service personnel: Life insurance proceeds when death in line of duty 93 Amended returns (See also Form 1040X) 20 Itemized deduction, change to standard deduction 152 Standard deduction, change to itemized deductions 152	Annulled marriages: Filing status	basis	bankruptcy causing deductible loss
Ambulance service personnel: Life insurance proceeds when death in line of duty 93 Amended returns (See also Form 1040X) 20 Itemized deduction, change to standard deduction 152 Standard deduction, change to itemized deductions 152 American citizens abroad (See	Annulled marriages: Filing status	basis	bankruptcy causing deductible loss
Ambulance service personnel: Life insurance proceeds when death in line of duty 93 Amended returns (See also Form 1040X) 20 Itemized deduction, change to standard deduction 152 Standard deduction, change to itemized deductions 152	Annulled marriages: Filing status	basis	bankruptcy causing deductible loss
Ambulance service personnel: Life insurance proceeds when death in line of duty 93 Amended returns (See also Form 1040X) 20 Itemized deduction, change to standard deduction 152 Standard deduction, change to itemized deductions 152 American citizens abroad (See	Annulled marriages: Filing status	basis	bankruptcy causing deductible loss
Ambulance service personnel: Life insurance proceeds when death in line of duty	Annulled marriages: Filing status	basis	bankruptcy causing deductible loss
Ambulance service personnel: Life insurance proceeds when death in line of duty	Annulled marriages: Filing status	basis	bankruptcy causing deductible loss
Ambulance service personnel: Life insurance proceeds when death in line of duty	Annulled marriages: Filing status	basis	bankruptcy causing deductible loss
Ambulance service personnel: Life insurance proceeds when death in line of duty	Annulled marriages: Filing status	basis	bankruptcy causing deductible loss
Ambulance service personnel: Life insurance proceeds when death in line of duty	Annulled marriages: Filing status	basis	bankruptcy causing deductible loss
Ambulance service personnel: Life insurance proceeds when death in line of duty	Annulled marriages: Filing status	basis	bankruptcy causing deductible loss
Ambulance service personnel: Life insurance proceeds when death in line of duty	Annulled marriages: Filing status	basis	bankruptcy causing deductible loss
Ambulance service personnel: Life insurance proceeds when death in line of duty	Annulled marriages: Filing status	basis	bankruptcy causing deductible loss
Ambulance service personnel: Life insurance proceeds when death in line of duty	Annulled marriages: Filing status	basis	bankruptcy causing deductible loss
Ambulance service personnel: Life insurance proceeds when death in line of duty	Annulled marriages: Filing status	basis	bankruptcy causing deductible loss
Ambulance service personnel: Life insurance proceeds when death in line of duty	Annulled marriages: Filing status	basis	bankruptcy causing deductible loss
Ambulance service personnel: Life insurance proceeds when death in line of duty	Annulled marriages: Filing status	basis	bankruptcy causing deductible loss
Ambulance service personnel: Life insurance proceeds when death in line of duty	Annulled marriages: Filing status	basis	bankruptcy causing deductible loss
Ambulance service personnel: Life insurance proceeds when death in line of duty	Annulled marriages: Filing status	basis	bankruptcy causing deductible loss
Ambulance service personnel: Life insurance proceeds when death in line of duty	Annulled marriages: Filing status	basis	bankruptcy causing deductible loss
Ambulance service personnel: Life insurance proceeds when death in line of duty	Annulled marriages: Filing status	basis	bankruptcy causing deductible loss
Ambulance service personnel: Life insurance proceeds when death in line of duty	Annulled marriages: Filing status	basis	bankruptcy causing deductible loss
Ambulance service personnel: Life insurance proceeds when death in line of duty	Annulled marriages: Filing status	basis	bankruptcy causing deductible loss
Ambulance service personnel: Life insurance proceeds when death in line of duty	Annulled marriages: Filing status	basis	bankruptcy causing deductible loss
Ambulance service personnel: Life insurance proceeds when death in line of duty	Annulled marriages: Filing status	basis	bankruptcy causing deductible loss
Ambulance service personnel: Life insurance proceeds when death in line of duty	Annulled marriages: Filing status	basis	bankruptcy causing deductible loss
Ambulance service personnel: Life insurance proceeds when death in line of duty	Annulled marriages: Filing status	basis	bankruptcy causing deductible loss
Ambulance service personnel: Life insurance proceeds when death in line of duty	Annulled marriages: Filing status	basis	bankruptcy causing deductible loss
Ambulance service personnel: Life insurance proceeds when death in line of duty	Annulled marriages: Filing status	basis	bankruptcy causing deductible loss
Ambulance service personnel: Life insurance proceeds when death in line of duty	Annulled marriages: Filing status	basis	bankruptcy causing deductible loss
Ambulance service personnel: Life insurance proceeds when death in line of duty	Annulled marriages: Filing status	basis	bankruptcy causing deductible loss

Basis: (Cont.)	Issued at discount 65	C	Total net loss117
Definition of	Market discount bonds 109	Cafeteria plans 55	Undistributed gains 117
Gifts	Original issue discount 65	Calendar year taxpayers:	Credit for tax on 70, 271
Home sales (See Sale of home)	Redemption of	Accounting periods 12, 14,	Capital losses:
Improvements to real estate 101	Retirement of 84, 105	51	Decedent's deduction 40
Inheritance	Sale of	Filing due date	Car expenses:
Involuntary conversion 102	Sold at premium, computation	California Nonoccupational	Depreciation (See Depreciation of car)
Like-kind exchanges 106	of adjusted basis 104	Disability Benefit	Car pools
Other than cost 102-104,	State or local government,	Fund	Carrybacks:
106	tax-exempt108	171, 173	Business tax credit
Points not to be included	Tax-exempt 66	Presidential Election Campaign	carrybacks 21
Property received for	Bonuses	Fund15	Carryovers:
services	Bookkeeping (See	Campaign expenses 211	Capital loss
Real estate100	Recordkeeping requirements) Borrowed funds (See also	Canada:	Worksheet
Restricted property 102	Loans) 81, 168	Contributions to charitable	deduction exceeds
Stock or stock rights 70	Used for charitable	organizations in 170, 173 Cancellation of debt:	adjusted-gross-income
Tax-exempt obligations: Bonds104	contributions, deduction	Exceptions to treatment as	limits 176
Transfers between	for175	income	Investment interest 167
spouses 103, 107	Bottled water 155	Candidates for public office:	Cars (See also Moving expenses;
Beetles:	Boy Scouts:	Contributions to, no charitable	Travel and transportation; Standard mileage rates) 53,
Damage or destruction to trees	Charitable contributions to 170, 171	deduction for 171, 173	99, 136, 184, 192
and plants, when casualty	Breach of contract:	Capital assets:	Accidents resulting in casualty
loss	Damages as income 96	Coal and iron ore	loss178
beneficiaries; Estate	employment207	Capital gains:	Value determination 180
beneficiaries; Trust	Bribes 96	Total net gain117	Willful negligence or intentional act as
beneficiaries)	Bribes and illegal	Capital gains or losses 108,	cause
Bequests (See Estate	payments	110, 116, 118	Actual expenses 192, 193
beneficiaries; Estate	Brokers	Bad debts as short-term capital	Advertising displays on 192
beneficiaries; Gifts; Inheritance)	Form 1099-B 48, 105 IRAs with	loss	Allowances from
Bingo 171, 174	Commissions 124, 125	Carryover of	employers
Birth control pills	Receiving dividends, reporting	Character of gain 108	As capital assets 108 Blue book to determine fair
Dependent exemption	on Form 1099-MISC 68	Character of loss 108	market value 174, 180
for	Burglary:	Child's distributions and	Business and personal use,
Head of household, qualifying	Losses due to 178	dividends, reporting	allocation between 193,
person to file as 26, 27	Burial expenses (See Funerals;	of	195
Social Security Number to be	Funerals)	Collectibles	Business-related travel expenses 186
obtained	Business associates (See also Entertainment	Limit on	Car pools
Losses due to	expenses) 186, 189	Married filing	Charitable gift of, deduction for
Blind persons:	Business travel to meet 191	separately 24	fair market value 174
Exemption from	Travel expenses of, paying	Distributions	Charitable organization service,
withholding 44	for	Form 1040 or 1040A to be used 10, 71, 117	use for
Guide dogs, deductible as	Business expenses: (See also	Hobbies, sales from	Depreciation
medical expense 155 Impairment-related work	Entertainment expenses) 186, 189	collections 98	cars)
expenses, deduction	Job search expenses 98	Holding period, determination	Employer-provided 52
for157	Meal expenses (See Meal and	of109	Fixed and variable rate
Standard deduction for 150	lodging expenses)	How to report	(FAVR)
Blood banks:	Reimbursements 44, 50	Lump-sum distributions from	fill out
No charitable deduction for	Returning excess for business expenses 44,	pensions and	Hauling tools or
blood donations to 171, 174	197	annuities 84	instruments 192
Blue books to determine fair	Travel (See Travel and	Mutual funds paying 70	Interest on loans, not
market value 174, 180	transportation expenses)	Net capital gain 108, 117 Included as investment	deductible
Boarding houses 74	Work-related education 204	income	Medical transportation 155,
Boats:	Business organizations:	Net long-term capital	156
Charitable gift of, deduction for	Charitable contributions	loss117	Parking (See Parking fees)
fair market value 174	to	Sale of personal items 99	Personal property taxes on,
Bona fide business purpose: Travel expenses 186	As gift, adjusted basis	Sale or trade of property held	deduction of
Work-related education 202	for103	more than 1 year 109, 116	Reporting of
Bonds:	Basis for depreciation 104	Schedule D116	be used198
Adjusted basis for 104	Property use changed to,	Section 1250 gains from sale of	Sale, trade-in, or other
Amortization of	adjusted basis for 104	real property 108, 118	disposition
premium	Sales or exchanges 105 Like-kind exchanges 106	State or local government	Section 179 deductions 193
As capital assets 108 Convertible bonds 106	Business tax credits:	bonds, tax-exempt 108 Tax rates 117	Work-related education, transportation for 205
Discounted:	Claim for refund 21	Maximum capital gain rates	Cash:
Capital gain or loss 108	Business use of home 208	(Table 17-1)117	Dividends paid as 68

Cash: (Cont.)	Chambers of commerce:	Recordkeeping	Withholding, checking
Rebates 96	Charitable contributions	requirements176	amount 244
Sales of property for 106	to 171, 173	Schedule A (Form 1040) to be	Childcare:
Cash method taxpayers 14	Entertainment expenses for	used for deductions 177	Credit
Bad debts	attending meetings 189	Time of making contribution,	Provider:
Deceased taxpayer 37	Change of address 20	how to determine 175	Taxpayer identification
	Change of name	To individuals, not	number 230
Points, deduction of 165		deductible 171, 173	Children (See also
Real estate transactions, tax	Chaplains:	Token items given by	
allocation	Life insurance proceeds when	recipients	Adoption)
Taxes paid during tax year,	death in line of duty 93	•	Additional credit on child tax
deduction of	Charitable	Volunteers, deductibility of	credit 244
Worthless securities and	contributions170-177	contributions (Table	Baby-sitters 50
negotiable promissory	\$250 or more, recordkeeping	27-2) 172	Birth of child:
notes	requirements176	Written acknowledgment from	Dependent exemption
	\$500 or more noncash	recipient	for 28, 29
Cash rebates 96	contribution:	organization 170, 176	Head of household, qualifying
Casualties		Charitable deduction for living	person to file as 26, 27
Casualty insurance:	Form 8283 to be	expenses	Social Security Number to be
Premiums not in property	used 177	Charity benefit events:	obtained
basis101	Bargain sales as 175	•	
Reimbursements from 96	Benefit received as result of	Deduction amount for charitable	Care providers (See also Child
	contribution 171, 173	contributions	care) 50
Casualty losses 178-183,	Capital gain property as	Check-writing fees 211	Child's tax, figuring of 224
209, 210	donation 175	Checklists:	Alternative minimum
Adjusted basis in	Limit on deduction 175,	Medical and dental expense	tax 224
property 101, 102, 179,	176	deductions (Table	Credit for (See Child and
183		23-1) 155	dependent care credit; Child
Amount of loss 179	Carryover of excess	Checks:	tax credit)
Appraisals 179, 180	deduction 176		Custody of:
• • • • • • • • • • • • • • • • • • • •	Cash, recordkeeping	As charitable	Support test for
Bank deposit, loss due to bank's	requirements176	contributions 175	• • •
insolvency or	Deductions:	Canceled checks as evidence of	dependents
bankruptcy 109, 179	30% limit of adjusted gross	travel expenses 194	Death of child:
Costs:	income	Constructive receipt of 15	Head of household, qualifying
Cleaning up or making	50% limit of adjusted gross	Payment of tax 17	person to file as 26, 27
repairs	income175	Penalty if not honored 17	Stillborn child 28
Photographs and		Child and dependent care	Deductions
appraisals180	Examples of (Table	credit	Definition of
	27-1) 171		Dependency exemption (See
Deductible losses 178	Limits on 171, 175	Due diligence	Dependents)
\$100 rule 182	Year to claim	Earned income 228	Dividends of (See this heading:
When to take (Table	deduction 175	Full-time student 228	` `
27-2)	Definition of 170	Keeping up a home	Investment income of child
Deduction limits 182	Dwelling unit used as	test	under age 14)
For personal property (Table	home	Married filing separately 24	Earnings of 9
		Payments to relatives 230	Election to use parent's return,
27-1)	Fair market value of property	Child care:	effect of making 219
Definition of casualty 178	contributions 171, 174,		Inclusion of child's income on
Disasters (See Disaster relief)	175	Baby-sitting 50	parent's return (Figure
Employer's emergency disaster	Recordkeeping	Care providers 50	32-A) 219
fund 180	requirements 177	Credit (See Child and	Exemption for dependents (See
Fair market value of	Gifts to reduce public	dependent care credit)	Dependents)
property	debt 18	Employment taxes (See	Filing requirements 9
	Itemized deductions, limit	Domestic help)	
Form 4684 to be filed 178	on	Nursing care for healthy baby,	As dependents (Table
Insurance proceeds, treatment	Large quantities of	not deductible as medical	1-2) 9
of180	items	expense 155	Gifts to
Net operating losses 183	Less than \$250, recordkeeping	Child custody:	Income, calculation of 220
Nondeductible losses 178			Capital gains
Proof of loss 179	requirements176	Support test for	distributions 220
Property used partly for	Noncash contributions,	dependents	Investment income of child
business and partly for	recordkeeping	Child support 34, 96	under age 14 68,
	requirements177	Alimony, difference	219-224
personal purposes 182	Nonqualified	from 141, 142, 143	Dependent filing requirements
Reimbursement 180	organizations 173	Home jointly owned 36	(Table 1-2) 9
Reporting of gain or	Not deductible173	Paid in later year 34	Form 8615, use of (Figure
loss183	Ordinary income property as	Remarried parent 36	32-B)
Single casualty on multiple	donation 174	Third party support 36	General rules
properties 181	Payment partly for goods or	Child tax credit 2, 9, 10	
Cellular telephone 207	services170	Additional credit 2, 9, 10	Interest and dividends9,
Cemeteries:			10, 68
	Property contributions 174	Amount of credit 2, 243	Investment income
Charitable contributions	Decreased in value 174	Claiming, procedure for 243	defined
to	Increased in value 174	Eligibility 29	Parental information,
Certificate, mortgage	Publication 78, list of qualified	Form 8812, completed 244	providing of 223
credit	organizations 170	Limits 24, 243	Parents' election to report on
Certificates of deposit (CDs)	Qualified organizations 170	Modified adjusted gross	Form 1040 9, 168, 219
(See also Individual retirement	Types of	income	Trust income
arrangements (IRAs)) 66,	Written statement	Married filing separately 24	Net investment income, figuring
123	from 172	Qualifying child 29, 243	of223
120			5

Children (Cont.)	Life insurance proceeds when	Property basis to include when	Travel expenses 188
Nontaxable income 223	chaplain died in line of	buyer pays 100	Travel expenses 188
Property received as gift,	duty 93	Sharing of (kickbacks) 98	Work-related education,
income from 223	Pensions 54	Unearned, deduction for	deduction of travel expenses
Signing return, parent for	Special income rules 54	repayment of 50	for overseas
child	Clerical help, deductibility	Commodities:	conventions 205
Standard deduction for 150	of	Derivative financial	Conversion (See specific
Stillborn child	Clients (See also Entertainment	instruments 108	retirement or IRA plan)
Support of (See Child support)	expenses) 186, 189	Common law marriage 23	Convertible stocks and
Tax credit (See Child tax credit) Tentative tax figured at parent's	Business travel to meet 191	Communist organizations:	bonds
tax rate224	Travel expenses of, paying	Charitable contributions	Cooperative housing:
Transporting school	for186	to	Depreciation deduction for
children	Closing costs:	Community property8, 63	rented unit
Chronic illness:	Real property	Alimony, difference	Dwelling unit used as
Accelerated payment of life	transactions 100	from	home 72
insurance proceeds (See	Sale of home	IRAs	Mortgage interest
Accelerated death benefits)	Clothing:	Medical and dental	statements
Long-term care (See Long-term	Military 209	expenses	Real estate taxes, deduction
care insurance contracts)	Moth damage, not casualty	Commuting expenses 191,	of 160
Church employees:	loss 178	211	Taxes that are deductible
Filing requirements (Table	Uniforms:	Employer-provided commuter	(Table 24-1) 161
1-3) 11	Charitable organization	vehicle 53	Sale or trade of:
Churches, temples, etc.:	requiring, deduction for cost	Compensation (See also Wages	Form 1099-S to
Charitable contributions	and upkeep of 172	and salaries) 50	report116
to 170, 171	Used clothing, charitable	Defined for IRA	Period of ownership and
50% limit on	deduction for fair market	purposes 124	use113
deduction 175	value	Defined for Roth IRA	Cooperatives:
Convention delegates,	Club dues and membership	purposes 133	Patronage dividends 71
deduction of unreimbursed	Club dues and membership fees:	Employee 50	Copyrights 108
expenses	Entertainment	Miscellaneous	Infringement damages 96
Citizens outside U.S.:	expenses	compensation 50	Royalties 94
Business travel outside	Co-owners:	Nonemployee	Corporations (See also S
U.S	Dwelling unit used as home by	Computation of tax	corporations) 93
persons	co-owner, rental income and	Equal amounts	Controlled
Standard meal	expense allocation 74	Negative amounts 16	corporations 106, 107
allowance 187	Coal and iron ore 95	Rounding off dollars 16 Computer 207	Director fees as
Earned income exclusion 2	Coins (See Collectibles)		self-employment
Employment (See Foreign	Collectibles:	Condemnation of	income 97
employment)	As capital assets 108	property	Reorganizations and nontaxable
Extension of time to file 13	Gains or losses from sale or	Disaster areas,	trade of stock 106
Filing requirements 9	trade of	government-ordered	Corrections (See Errors; Errors)
Moving expenses for move	IRA investment in 131	demolition of unsafe	Cosmetic surgery:
outside U.S 136	Collective bargaining	home 178	Not deductible as medical
Withholding from IRA	agreements 44	Period of ownership and	expense 155
distributions 130	College professor:	use	Cosmetics:
Citizenship:	Research expenses 208	Confidential information:	Not deductible as medical
Dependency exemption	Colleges and universities:	Privacy Act and paperwork	expense 155
test 29	Charitable contributions	reduction information 3	Cost basis
Civic associations:	to 170, 171	Travel expenses and 194	IRAs for nondeductible
Charitable contributions	50% limit on	Conservation:	contributions 127, 130
to	deduction 175	Charitable contribution to	Cost-of-living
Contributions to, no charitable	Athletic events, amount	promote, recordkeeping	allowances 51
deduction for	deductible 171	requirement 177	Country clubs:
Civil defense organizations:	Education costs (See Qualified	Constructive receipt of	Charitable contributions
Charitable contributions to170	tuition programs; Tuition)	income 14, 15, 66	to 173
Civil service retirement	Education costs:	Contributions (See also	Dues:
benefits	Employer-provided	Campaign contributions;	Charitable deduction not
Civil suits (See also Damages	educational assistance	Charitable	allowed 171
from lawsuits)	(See Educational	contributions) 18, 74, 96,	Entertainment expense
Civil tax penalties (See	assistance)	170-177, 171, 173 Political	deduction not
Penalties)	Combat pay election 226	Retirement (See specific type of	allowed 189
Clean-fuel vehicles 102	Combat zone:	plan)	Coupon bonds
Clergy 9	Extension to file return 14	Controlled corporations:	Court awards and damages
Contributions that can be spent	Signing return for	Nontaxable stock purchase	(See Damages from lawsuits)
as individual wishes, not	spouse 24	of	Coverdell ESAs 41
deductible charitable	Comments on publication 4	Related party	Additional tax on 217
contribution 173	Commission drivers:	transactions 107	Filing requirements (Table
Housing54	Deduction of expenses 195	Conventions:	1-3)
Real estate taxes when	Commissions 44	Delegates:	CPAs (See Accountants)
receiving housing	Advance 50	Deduction of unreimbursed	Credit card payment of taxes:
allowance 161, 163	IRAs with brokers 124, 125	expenses 172	Estimated tax 47, 48

Credit cards:	Criminal prosecutions:	Dependent of survivor 40	Not itemizing, use of Form
Annual fees, not	Travel expenses for federal	Due dates 12	1040A 10
deductible	staff	Effect on tax liability of	Pass-through entities 209
Benefits, taxability of	Cruises:	survivors 40	Penalties, no deduction
insurance 97	Travel expenses when	Executors and	permitted 168
Charitable contributions	incidental business	administrators	Performing artists'
charged to 175	activities	Filing requirements 8	expenses 199
Finance charges, not	Work-related education,	Funeral expenses (See	Personal exemption (See
deductible	deduction of	Funerals)	Personal exemption)
Payment of taxes 3, 13, 17	expenses	Income in respect of 40	Prepaid insurance
Convenience fee of service	•	Joint returns 38, 40	premiums 155
	Custodial fees 210	Medical and dental	Prescription medicines 155
providers	Custodial parent:	expenses	Rental expenses 72, 75
Installment	Child and dependent care	•	•
agreements 18	credit	Moving expenses deduction for	Repayments 94
Credit for child and dependent	Customers (See also	survivors of decedent working	Section 179 deductions:
care expenses 218	Entertainment	abroad	Adjustment to basis
Credit for the elderly or the	expenses) 186, 189	Savings bonds	for101
disabled 218	Business travel to meet 191	Spouse's death	Car expenses 193
Nontaxable payments 239	Travel expenses of, paying	Standard deduction 150	Self-employed persons:
Credit reports:	for	Transfer of property at	Health insurance
Costs not included in property		death	premiums158
basis101		Declaration of rights of	Social security and railroad
Fees for, not	D	taxpayers:	retirement benefits 90
deductible168	Daily allowance (See Per diem)	IRS request for	Standard deduction 40,
	•	information 3	150-152
Credits (See also	Damage to property (See	Deductions (See also Bad debts;	Stop-smoking
Adoption) 10, 216, 218	Casualty losses)	Capital losses; Depreciation;	programs 155
Alternative minimum tax, credit	Disasters (See Disaster relief)	Entertainment expenses:	Student loan interest deduction
for prior year tax 269,	Damages 207	Personal exemption; Points;	(See Student loans)
270	Damages from lawsuits 96	Recovery of amounts previously	Theft loss 210
Capital gains, undistributed,	Medical expenses as part of	deducted; Standard	Transportation expenses (See
credit for tax on 70, 271	settlement		Travel and transportation
Changing claim 20	Dating your return 16	deduction) 24, 28, 36, 75,	expenses)
Child and dependent care (See	Daycare centers (See Child and	76, 93, 110, 117, 150, 165, 167, 186, 189	Tuition and fees (See Tuition)
Child and dependent care	dependent care credit; Child	•	Union dues (See Labor unions)
credit)	and dependent care credit;	Alimony, deductible by	Work-related education 204
Child tax (See Child tax credit)	Child care)	payer	
Decedent's return 40	•	Business expenses (See	Deeds:
Earned income (See Earned	De minimis benefits 52	Business expenses)	Preparation costs for 167
Income Credit)	Deadlines (See Due dates; Due	Casualty losses (See Capital	Recording fees, basis to
Education (See Education	dates)	losses)	include
credits)	Death (See Decedents;	Changing claim after filing, need	Deferred annuity contracts (See
Electric vehicles (See Electric	Decedents)	to amend 20	Annuities; Annuities)
cars)	Death benefits:	Charitable contributions (See	Deferred compensation:
_ ,	Accelerated 38, 93	also Charitable	Limit 53
Empowerment zone and	Life insurance proceeds (See	contributions)170-177	Deferred compensation plans
renewal community	Life insurance)	Clean-fuel vehicles 102	(See Retirement plans)
employment credit 216	Public safety officers who died	Decedent, in respect of 41	Delinquent taxes:
Excess withholding of social	or were killed in line of duty,	Dental expenses (See Medical	Real estate transactions, tax
security and tier 1 railroad	tax exclusion 2, 92	and dental expenses)	allocation
retirement tax (See Excess	Debt instruments (See Bonds or	Depreciation 101	Delivery services 3, 12
withholding credit)	Notes; Bonds or Notes)	Disaster relief contributions to	-
For the disabled 236		qualified	Business-related travel expense 186
For the elderly 236	Debts (See also Bad debts)	organizations 170	·
Foreign tax (See Foreign tax	•	Educator expenses 10, 144	Demutualization of life
credit)	Canceled (See Cancellation of	Estate	insurance companies 107
Fuel from a nonconventional	debt)	Fee-basis government	Dental expenses (See Medical
source	Nonrecourse	officials 199	and dental expenses)
Health coverage tax (See	Paid by another 15	Impairment-related work	Dentures:
Health coverage tax credit)	Payoff of debt included in sales	expenses 157, 199	Deductibility as medical
Hope scholarship 24	transaction 106	Interest (See Interest payments)	expense 155
Lifetime learning (See Lifetime	Public, gifts to reduce 18	Investment expenses 168	Dependent care:
learning credit)	Recourse 92	IRA contributions (See	Benefits 226, 231
Mortgage interest (See	Refund offset against 11,	Individual retirement	Forfeitures 231
Mortgage interest credit)	17	arrangements (IRAs))	Center 230
Nonrefundable credits 268	Deceased taxpayers (See	Itemizing (See Itemized	Credit for
Other than those on Form	Decedents; Decedents)	deductions)	Dependent's education
1040A, Form 1040 to be	Decedents (See Executors and	Long-term care insurance	expenses, claiming:
used	administrators; Executors and	contracts155	Education credit 250
Refundable 268, 270	administrators) 8, 37, 41	Meal expenses (See Meal and	Dependents (See also Adoption;
Retirement savings contribution	Accelerated death	lodging expenses)	Child tax credit) 9, 10, 29
(See Retirement savings	benefits	Medical expenses (See Medical	Born and died within
contribution credit)	Capital loss of	and dental expenses)	
Cremation:	Deceased spouse 8	• • •	year
	•	Mortgage interest (See	Child, defined
Not deductible as medical	Personal exemption 28	Mortgages)	Deceased dependent's medical
expense 155	Deductions in respect of 41	Moving expenses 136, 140	and dental expenses 155

Dependents (Cont.)	MACRS (See also MACRS	Disability, permanent and total	Form 1040A, use of 10
Disabled dependent care	(Modified Accelerated Cost	disability	Form 1099-DIV (See Form
expenses, deduction	Recovery System)) 76,	-	1099-DIV)
		Disaster Assistance Act of	,
for156	77	1988:	Holding period, determination
Exemptions	Methods of	Withholding 45	of 110
Chart summarizing claims	Property used in trade or	Disaster relief (See also Terrorist	Insurance dividends 71
(Figure 3-A) 31	business, as noncapital	attacks) 56, 85, 86, 181	Money market funds 70
Child born alive 28	assets	Cash gifts to victims 180	Nominees receiving on behalf of
Child tax credit	Real property:	Deductions for contributions to	another 68
	Gain from disposition of		Nondividend
available		qualified	
Death during year 28, 40	property 79, 114	organizations 170	distributions 70
Disabled 30	Land, no depreciation	Disaster Relief and Emergency	Ordinary dividends 68
Housekeepers, maids,	of 75	Assistance Act:	Patronage dividends 71
	Rental property 72, 75	Grants 96	Qualified 69, 71
servants	Special depreciation	Unemployment	Real estate investment trusts
Kidnapped child 28	allowance 77		
Stillborn child 28	Useful lives and either straight	assistance	(REITs) paying 70
Filing requirements 9	line or accelerated method of	Employer's emergency disaster	Redemption treated as 105
0 .		fund	Reinvestment plans 69
Earned income, unearned	depreciation	Government-ordered demolition	Reporting of 71
income, and gross income	Destroyed records 194	or relocation of home that is	As interest 68
levels (Table 1-2) 9	Diaper service 155	unsafe due to 178	Scrip dividends 71
Foster children (See Foster	Direct deposit of refunds 17		•
care)		Grants or payments 96	Sold stock
Medical and dental expenses	Directors' fees	Replacement of lost or	Stockholder debts when
of153	Disabilities, persons with: (See	destroyed property 181	canceled as 92
	Physically or mentally not able	Disclosure statement 22	Veterans' insurance 71
Social security number 15,	to care for oneself.) 226	Discount, bonds and notes	Divorced taxpayers (See also
36	Accrued leave payment 56	issued at	Alimony) 96
Adoption taxpayer	Armed forces55		• /
identification	Blind (See Blind persons)	Discounted debt instruments:	Child and dependent care
number 15, 36		(See also Original issue	credit
	Cafeteria plans 55	discount (OID)) 48	Child custody:
Alien dependents 15, 36	Credit for (See Elderly or	Capital gain or loss 108	Support test for
Standard deduction for 150	disabled, credit for)	Discounts:	dependents 34
Worksheet (Table	Dependency exemption, gross		Definition of divorce instrument
22-3)	income test for 30	Employee discounts, effect on	for purposes of
Tests to claim	Dependent who is disabled,	basis 102	alimony
	deduction for care	Distributions (See also	-
Citizen or residency		Rollovers; Dividends) 48,	Dependent support test 34
test	expenses	84	Chart (Figure 3-B) 34
Gross income test 29	Expenses for	Early (See Early withdrawal	Post-1984 divorce decree or
Joint return test 29	Guide dogs, deductible as	from deferred interest	separation
Member of household or	medical expense 155		agreement 34
relationship test 29	Impairment-related work	account)	Estimated tax payments 49
·	expenses of 157, 199	Hardship (See Hardship	
Multiple support	Work-related	distributions)	Filing status
agreement	education 206	Liquidating distributions 70	IRAs 125, 129
Support test 30	Income	Lump sum (See Lump-sum	Medical and dental expenses of
Travel expenses for 186	Insurance costs	distributions)	children of154
Tuition deduction for 147		Nondividend	Mortgage interest, payment as
	Military and government	distributions 70	alimony 163
Depletion allowance 95	pensions 56	Required minimum distributions	Personal exemption 28
Deposits:	Public assistance	•	Real estate taxes, allocation
Loss on 210	benefits96	(See Individual retirement	
Losses on 109, 179	Reporting of disability pension	arrangements (IRAs;	of
Reporting of	income 56	Pensions))	Transfers between
	Retirement, pensions, and	Return of capital 70	spouses 103, 107
Depreciation:	profit-sharing plans 55,	District of Columbia first-time	Use of home after
ACRS (See also ACRS	56	homebuyer credit 216	divorce 114
(Accelerated Cost Recovery	Signing of return by	Dividends: (See also Form	Doctors' bills (See Medical and
System))		`	dental expenses; Medical and
Adjustment to basis for 101	court-appointed	1099-DIV)	dental expenses)
Alternative minimum tax and	representative 16	Alaska Permanent Fund (See	
accelerated	Social security and railroad	Alaska Permanent Fund	Documentary evidence:
	retirement benefits,	dividends)	Recordkeeping
depreciation	deductions for 90	As stock dividends and stock	requirements193
Cars	Special school or home for,	rights 70	Domestic help:
Cellular telephone 207	deductibility of medical	Backup withholding 68	Dependent exemption not
Change of use of	expense		applicable
property104	•	Beneficiary of estate or trust	Withholding 42
	Terrorist attack as cause of	receiving	•
Computer	injury, disability payments	Buying more stock with 69	Domestic relations orders,
Cooperative apartments,	excluded from	Deceased taxpayer, reporting	qualified (QDROs):
deduction for rented	taxation 85, 86	of	Rollover of retirement plan
unit 76	Workers' compensation 56	Defined 68	distribution 84
Correcting amount	Disability:	Exempt-interest	Donations (See Charitable
claimed	Income	dividends	contributions; Charitable
Form 4562:			
	Disability benefits:	Expenses related to, deduction	contributions)
Rental property	Earned Income Credit 256	of71	Droughts:
depreciation 75	Disability insurance payments:	Fees to collect 209	Losses of property due
Home computer 209	Earned Income Credit 256	Foreign income 68	to178

Drug or alcohol rehabilitation	Employee	Education savings accounts	Electronic funds
centers:	Nontaxable	(See Coverdell ESAs)	withdrawal 18, 42, 47, 48
Deductibility of medical	Self-employed 255	Educational assistance (See	Electronic reporting:
expense	Earned Income Credit 218,	<i>also</i> Tuition) 10, 146	Returns (See E-file)
Drugs:	254	Employer-provided 52	Tip statement from employees
As medical expenses:	2004 changes 1	Tuition deduction, effect	
Over-the-counter drugs, not	Advance	•	to employers
3 ,	•	on	Eligible educational institution:
deductible 155	Filing requirements (Table	Scholarships (See Scholarships	Education credits 248
Prescription medicines,	1-3) 11	and fellowships)	Foreign schools 145, 147
deductibility 155	Amount of earned income 1	Tuition (See Qualified tuition	Student loan interest
Dry cleaning:	Considered unmarried 25	programs)	deduction 145
Business-related travel	Disability benefits 256	Educational institution (See	Tuition and fees
expense 186, 187	Disability insurance	Eligible educational institution)	deduction 147
Dual-status taxpayers 9	payments 256	Educational organizations:	Eligible student:
Joint returns not	Filing claim 9	As related party in	. .
available 24	Foster child	transactions 107	Hope credit
Standard deduction 150	Investment income, limit	Charitable contributions	Lifetime learning credit 251
	on		Student loan interest
Due dates		to 170, 171	deduction 145
2004 dates (Table 1-5) 12	Married filing separately 24	50% limit on	Tuition and fees
Deceased taxpayer 38	Military personnel 258	deduction 175	deduction 147
Disaster areas, postponed	Social security card 258	Educator out-of-pocket	Embezzlement:
deadlines	Social Security	expenses 10, 144	Losses due to
Extension (See Extension of	Number	Educators:	Reporting embezzled
time to file)	Earthquakes (See also Disaster	Excess over limit 208	funds 98
Nonresident aliens'	relief)	Expenses	
returns	Casualty loss caused		Emergency medical service
	by	EE series bonds (See U.S.	personnel:
Due diligence:	•	savings bonds)	Life insurance proceeds when
Child and dependent care	Easements:	EIC (See Earned Income Credit;	death in line of duty 93
credit 231	Adjustment to basis for 102	Earned Income Credit)	Emotional distress
Dues:	Education:	Elderly or disabled, credit	damages 96
Chamber of Commerce 207	Savings bond program 64	for 10	Employee benefits (See specific
Club 211	Education credits: (See Hope	Married filing separately 24	type of benefit (e.g., Health
Union 208	credit; Lifetime learning credit;		
Dwelling units (See also Home;	Hope credit; Lifetime learning	Elderly persons (See also	insurance, Life insurance, etc.;
Vacation homes) 25, 36,	credit) 10, 251	Pensions) 81	Fringe benefits)
74, 75	Academic period 248	Credit for (See Elderly or)
Cooperative (See Cooperative	Can you claim (Figure	disabled, credit for)	Employee business
	· · · · · · · · · · · · · · · · · · ·	Exemption from	expenses 184-200
housing)	37-A)	withholding 44	Commuting expenses 191
Defined	Comparison chart (Table	Home for the aged 31	Deductions for 184
Renting (See Rental income	37-1)	Long-term care (See Long-term	Form 2106 for
and expenses)	Dependent's education	care insurance contracts)	deducting 195
	expenses, claiming 250	Nutrition Program for the	Impairment-related work
	Eligible educational	Elderly96	expenses, deduction
E	institution 248	Standard deduction for age 65	
E-file 3, 7, 11	Expenses, qualified	or older	for
Extensions of time to file 13	education 247-250	Filing status (Chart) 152	Meals (See Meal and lodging
Forms 8453 and 8453-OL for	Form 8863, completed		expenses)
signature	sample252-253	Tax Counseling for the	Reimbursements (See also Per
requirements11	General requirements 247	Elderly 12	diem) 44, 50, 195, 196,
On time filing 12	Income limits 250	Election precinct officials:	197
Early withdrawal from deferred	Married filing separately 24,	Fees, reporting of 97	Reimbursements:
interest account:	247	Elective deferrals (See also	Returning excess 44, 197
		Retirement plans) 81	Travel (See Travel and
Annuities	Modified adjusted gross income	Limits	transportation expenses)
Form 1099-R reporting (See	(MAGI)	Elective surgery:	Work-related
Form 1099-R)	Phaseout of credit 250	Not deductible as medical	education 202, 206
Form 5329 reporting (See Form	Qualified education		
5329)	expenses247-250	expense	Employee expenses:
Higher education expenses,	Recapture of	Electric cars:	Cellular telephone 207
exception from	Filing requirements (Table	Credit	Home computer 207, 209
penalty 123	1-3)	Credits	Miscellaneous 207
IRAs:	Timing of	Adjustment to basis 102	Employees: (See also Fringe
Early distributions,	Refund of expenses 248	Amount of	benefits) 51, 52
defined 131	Tuition deduction and 248	Filing requirements (Table	Awards for service 50
Penalties 130, 131	Who cannot claim 247	1-3)	Business expenses (See
Section 457 deferred	Education expenses (See also	How to claim 270	Employee business
compensation plans 85		Qualified electric	expenses)
Tax on	Tuition)	vehicle 270	
	Employer-provided (See	Recapture of	Discounts for, effect on
Earned income	Educational assistance)	•	basis
Child and dependent care	Teacher's out-of-pocket	Electronic filing (See E-file;	Form W-4 to be filled out when
credit	expenses 10, 144	E-file)	starting new job 43
Defined:	Tuition (See Qualified tuition	Electronic payment	Fringe benefits (See Fringe
For purposes of standard	programs)	options	benefits)
deduction	Work-related education,	Credit card 17, 47	Jury duty pay 98
Dependent filing requirements	deduction of	Electronic Federal Tax Payment	Overseas employment (See
(Table 1-2) 9	expenses 205	System (EFTPS) 18, 47	Foreign employment)

Employers (See also Payroll			
	Depreciation, correcting amount	State and local income taxes,	Parking fees,
deductions)	on Form 1040X 75	deduction of	employer-provided 53
E-file options	Discovery after filing, need to	Unemployment	Public safety officers who died
Educational assistance from	amend return 20	compensation 95	or were killed in line of duty,
(See Educational assistance)	Form 1099 showing incorrect	Estimates:	death benefits 2, 92
Form W-4, having new	amount 68	Travel expenses 193	Sale of home 99
employees fill out 43	Form W-2c for corrected wage	Excess benefits tax (See Section	Scholarships 99
Overseas employment (See	and tax statement 48	,	Strike benefits 99
Foreign employment)		72(m)(5))	Terrorist attack as cause of
	IRAs, failure to take required	Excess reimbursements:	
Vehicles provided by 52	distribution 132	Business expense	injury, disability
Withholding rules 43	Refunds 20	reimbursements 44, 197	payments 2, 85, 86
Employment:	Escrow:	Medical expenses 156	Executors and
Agency fees 97, 208	Taxes placed in, when		administrators 8
Résumé expenses 208	deductible	Excess algorithm (Figure	Administrator defined 37
Taxes: (See also Social security		23-A)	Duties
•	Estate beneficiaries (See also	Excess withholding	
and Medicare taxes) 51	Inheritance) 40, 103, 110	credit 268, 270	Final return
Taxes:	Consistent treatment of estate	How to claim	Notification of IRS 37
FICA withholding (See	items	Joint returns	Election to file jointly may be
Withholding)	Dividends received by 68		revoked
Household help (See	-	Exchange students:	Executor defined 37
Domestic help)	IRAs (See Individual retirement	Expenses paid for, deductible	Fees, reporting of 97
	arrangements (IRAs))	when under agreement with	Personal representative
Tip income	Losses of estate 97	gualified	
Employment taxes (See also	Receiving income from	organization 172	defined
Social security and Medicare	estate 97	•	Related party
taxes) 226, 230, 232		Exchanges (See also Trade of	transactions 107
FICA withholding (See	Rollover restrictions 84	property) 105, 106	Exempt-interest
Withholding)	Estate tax:	Like-kind exchanges 102,	dividends
_	Deduction	106	Alternative minimum tax 71
Empowerment zone 216	Return, filing threshold 37	Partially nontaxable	
Endowment proceeds 92	Estates: (See also Estate	•	Dividend reporting 71
Energy assistance 96	beneficiaries)	exchange 103, 106	Information-reporting
Energy conservation:		Tax-free:	requirement 71
Measures and	Income 97	Definition of 102	Exemption amount:
	Investment interest 167	Holding period, determination	2004 changes 1
modifications 97	Tax (See Estate tax)	of110	Exemptions: (See also
Subsidies 97	Tax:	Taxable exchange,	• •
Exclusion as adjustment to	Survivor's annuity 83	o .	Dependents)
basis	-	defined	Final return for decedent 40
Utility rebates	Estimated tax 42-49	Excise taxes: (See also	From withholding 44
Entertainers and	Amount to pay to avoid	Penalties)	Personal (See Personal
	penalty 47	Basis to include 100	exemption)
musicians	Avoiding 45	Deductibility (Table	Phaseout 24, 28, 36
Entertainment	Change in estimated tax 47	24-1)	Securities, tax-exempt (See
expenses 186, 189	•	*	• •
50% limit 190	Credit for 42, 48, 49	IRAs for failure to take minimum	Securities)
Figure 28-A summary of	Definition 42	distributions 130	State or local government
rules	Divorced taxpayers 49	Roth IRAs 134	bonds, tax-exempt 108
	Electronic funds	Exclusions from gross income:	Expatriates
Allocation of costs 189, 195			•
Business-related gifts	withdrawal 42, 47, 48	Accelerated death	Expenses paid by
Business-related gifts vs 189, 191	withdrawal 42, 47, 48 Figuring amount of tax 46	Accelerated death benefits	Expenses paid by another
Business-related gifts	withdrawal 42, 47, 48 Figuring amount of tax 46 First period, no income subject	Accelerated death benefits	Expenses paid by another
Business-related gifts vs 189, 191	withdrawal 42, 47, 48 Figuring amount of tax 46 First period, no income subject to estimated tax in 47	Accelerated death benefits	Expenses paid by another
Business-related gifts vs	withdrawal 42, 47, 48 Figuring amount of tax 46 First period, no income subject	Accelerated death benefits	Expenses paid by another
Business-related gifts vs	withdrawal	Accelerated death benefits	Expenses paid by another
Business-related gifts vs	withdrawal	Accelerated death benefits	Expenses paid by another
Business-related gifts vs	withdrawal	Accelerated death benefits	Expenses paid by another 97 Extension of time to file 13 Additional extension, Form 2688 13 Not approved 13 Notice of approval 13
Business-related gifts vs	withdrawal	Accelerated death benefits	Expenses paid by another 97 Extension of time to file 13 Additional extension, Form 2688 13 Not approved 13 Notice of approval 13 Automatic 13
Business-related gifts vs	withdrawal	Accelerated death benefits	Expenses paid by another 97 Extension of time to file 13 Additional extension, Form 2688 13 Not approved 13 Notice of approval 13 Automatic 13 Citizens outside U.S. 13
Business-related gifts vs	withdrawal	Accelerated death benefits	Expenses paid by another 97 Extension of time to file 13 Additional extension, Form 2688 13 Not approved 13 Notice of approval 13 Automatic 13 Citizens outside U.S. 13 E-file options 13
Business-related gifts vs	withdrawal	Accelerated death benefits	Expenses paid by another 97 Extension of time to file 13 Additional extension, Form 2688 13 Not approved 13 Notice of approval 13 Automatic 13 Citizens outside U.S. 13 E-file options 13 Inclusion on return 13
Business-related gifts vs	withdrawal	Accelerated death benefits	Expenses paid by another 97 Extension of time to file 13 Additional extension, Form 2688 13 Not approved 13 Notice of approval 13 Automatic 13 Citizens outside U.S. 13 E-file options 13 Inclusion on return 13 Extortion: 13
Business-related gifts vs	withdrawal	Accelerated death benefits	Expenses paid by another 97 Extension of time to file 13 Additional extension, Form 2688 13 Not approved 13 Notice of approval 13 Automatic 13 Citizens outside U.S. 13 E-file options 13 Inclusion on return 13
Business-related gifts vs	withdrawal	Accelerated death benefits	Expenses paid by another 97 Extension of time to file 13 Additional extension, Form 2688 13 Not approved 13 Notice of approval 13 Automatic 13 Citizens outside U.S. 13 E-file options 13 Inclusion on return 13 Extortion: 178
Business-related gifts vs	withdrawal	Accelerated death benefits	Expenses paid by another 97 Extension of time to file 13 Additional extension, Form 2688 13 Not approved 13 Notice of approval 13 Automatic 13 Citizens outside U.S. 13 E-file options 13 Inclusion on return 13 Extortion: 178 Eye surgery:
Business-related gifts vs	withdrawal	Accelerated death benefits	Expenses paid by another
Business-related gifts vs	withdrawal	Accelerated death benefits	Expenses paid by another
Business-related gifts vs	withdrawal	Accelerated death benefits	Expenses paid by another
Business-related gifts vs	withdrawal	Accelerated death benefits	Expenses paid by another
Business-related gifts vs	withdrawal	Accelerated death benefits 38, 93 Annuities 82 Canceled debt 92 Capital gains from home sale (See Sale of home) Commuting benefits for employees 53 De minimis benefits 52 Disability pensions of federal employees and military 56 Education Savings Bond Program 98 Educational assistance from employer 52 Elective deferrals, limit on	Expenses paid by another
Business-related gifts vs	withdrawal	Accelerated death benefits	Expenses paid by another
Business-related gifts vs	withdrawal	Accelerated death benefits	Expenses paid by another
Business-related gifts vs	withdrawal	Accelerated death benefits	Expenses paid by another
Business-related gifts vs	withdrawal	Accelerated death benefits	Expenses paid by another
Business-related gifts vs	withdrawal 42, 47, 48 Figuring amount of tax 46 First period, no income subject to estimated tax in 47 Fiscal year taxpayers 47 Married taxpayers 46 Name change 49 Not required 45 Overpayment applied to 17 Payment-vouchers 47 Payments 18, 47 Figuring amount of each payment 47 Schedule 47 When to start 47 Who must make 46 Penalty for underpayment 42, 47, 49, 220 IRS computation of, Form 2210 49 Pension payments 81 Safe harbor for higher income	Accelerated death benefits	Expenses paid by another
Business-related gifts vs	withdrawal 42, 47, 48 Figuring amount of tax 46 First period, no income subject to estimated tax in 47 Fiscal year taxpayers 47 Married taxpayers 46 Name change 49 Not required 45 Overpayment applied to 17 Payment-vouchers 47 Payments 18, 47 Figuring amount of each payment 47 Schedule 47 When to start 47 Who must make 46 Penalty for underpayment 42, 47, 49, 220 IRS computation of, Form 2210 49 Pension payments 81 Safe harbor for higher income individuals 42	Accelerated death benefits	Expenses paid by another
Business-related gifts vs	withdrawal 42, 47, 48 Figuring amount of tax 46 First period, no income subject to estimated tax in 47 Fiscal year taxpayers 47 Married taxpayers 46 Name change 49 Not required 45 Overpayment applied to 17 Payment-vouchers 47 Payments 18, 47 Figuring amount of each payment 47 Schedule 47 When to start 47 Who must make 46 Penalty for underpayment 42, 47, 49, 220 IRS computation of, Form 2210 49 Pension payments 81 Safe harbor for higher income individuals 42 Saturday, Sunday, holiday	Accelerated death benefits	Expenses paid by another
Business-related gifts vs	withdrawal 42, 47, 48 Figuring amount of tax 46 First period, no income subject to estimated tax in 47 Fiscal year taxpayers 47 Married taxpayers 46 Name change 49 Not required 45 Overpayment applied to 17 Payment-vouchers 47 Payments 18, 47 Figuring amount of each payment 47 Schedule 47 When to start 47 Who must make 46 Penalty for underpayment 42, 47, 49, 220 IRS computation of, Form 2210 49 Pension payments 81 Safe harbor for higher income individuals 42 Saturday, Sunday, holiday rule 47	Accelerated death benefits	Expenses paid by another
Business-related gifts vs	withdrawal 42, 47, 48 Figuring amount of tax 46 First period, no income subject to estimated tax in 47 Fiscal year taxpayers 47 Married taxpayers 46 Name change 49 Not required 45 Overpayment applied to 17 Payment-vouchers 47 Payments 18, 47 Figuring amount of each payment 47 Schedule 47 When to start 47 Who must make 46 Penalty for underpayment 42, 47, 49, 220 IRS computation of, Form 2210 49 Pension payments 81 Safe harbor for higher income individuals 42 Saturday, Sunday, holiday	Accelerated death benefits	Expenses paid by another
Business-related gifts vs	withdrawal 42, 47, 48 Figuring amount of tax 46 First period, no income subject to estimated tax in 47 Fiscal year taxpayers 47 Married taxpayers 46 Name change 49 Not required 45 Overpayment applied to 17 Payment-vouchers 47 Payments 18, 47 Figuring amount of each payment 47 Schedule 47 When to start 47 Who must make 46 Penalty for underpayment 42, 47, 49, 220 IRS computation of, Form 2210 49 Pension payments 81 Safe harbor for higher income individuals 42 Saturday, Sunday, holiday rule 47	Accelerated death benefits	Expenses paid by another
Business-related gifts vs	withdrawal	Accelerated death benefits	Expenses paid by another

Family (See also Child tax credit; Children; Dependents; Related	Related party transactions	When and where to file 38 Who must file 37	Foreign nationals (See Resident aliens; Resident aliens)
party transactions) 9, 28,	Figures (See Tables and figures;	Who must sign	Foreign organizations:
29, 30, 107, 224, 243	Tables and figures)	Withheld tax, credit for 40	Charitable contributions
Adoption credit (See Adoption)	Figuring taxes and credits (See	Finance charges:	to 170, 171, 173
Care credit (See Child and	also Worksheets) 87, 146,	Credit cards, retail installment	Foreign schools 145, 147
dependent care credit)	148, 216, 270	contracts, etc., not	Foreign Service113
Standard meal allowance not	Filing requirements: (See also	deductible168	Foreign students 29
allowed if related to	Married filing	Financial institutions (See also	Expenses paid for, deductible
employer	separately)7-22, 24	Banks)	when under agreement with
Farming: Activity not for profit 96	Calendar year filers	Financially disabled	qualified
Canceled debt, treatment	Deceased taxpayer	persons	organization
of	Dependents 9	Fines (See Penalties; Penalties) Deductibility	Foreign tax credit 269 Election not to file Form
Patronage dividends 71	Electronic (See E-file)	Firefighters:	1116
Farmworkers:	Estate tax return, filing	Life insurance proceeds when	How to claim
Estimated tax	threshold 37	death in line of duty 93	Limit on
Withholding 42	Extensions	Volunteer firefighters:	Forfeitures:
Federal crime investigations or	Gross income levels (Table	Charitable contributions	Dependent care
prosecutions:	1-1) 8	to 170	benefits 231
Travel expenses 186	Individual taxpayers 8 Joint filing (See also Joint	IRAs126	Forgiveness of debt (See
Federal employees:	returns) 23, 24, 28	Fires:	Cancellation of debt)
Accrued leave payment 51	Late filing penalties (See	Arson, no casualty loss	Form 1040:
Cost-of-living	Penalties)	for	Deceased taxpayer 37
allowances	Most taxpayers (Table	Casualty loss caused	Estimated tax payments 49
Disability pensions 56	1-1) 8	by	Foreign income taxes,
Based on years of	Other situations requiring filing	First-time homebuyer credit: District of Columbia 216	deduction of
service	(Table 1-3) 11	First-year expensing (See	Overpayment offset against
for	TeleFile	Section 179 deductions; Section	next year's tax 47
Terrorist attack 56	Unmarried persons (See Single	179 deductions)	Schedule A:
FECA payments 57	taxpayers) When to file12	Fiscal year 14, 47, 49	General sales taxes,
Federal Employees'	Where to file	Fishermen:	deduction of 162
Compensation Act (FECA)	Who must file 7, 8, 9, 37	Estimated tax 46	State and local income taxes,
payments 57	Filing status 8, 23-27	Indian fishing rights 98	deduction of 162
Federal government:	Annulled marriages 23	Fleet operations:	State benefit funds, mandatory contributions
Charitable contributions	Change to, after time of	Standard mileage rate not	to
to 170, 171	filing 20	allowed 192	Taxes, deduction of 162
Employees (See Federal	Divorced taxpayers 23	Flexible spending account or	Schedule B:
employees)	Head of household 23, 25	arrangement	Nominee distributions 38
Federal income tax: Interest on, not	Qualifying person to file	Floods (See also Disaster	Schedule C:
deductible	as	relief)	Real estate or personal
Not deductible 162	Married filing separately 24	by 178	property taxes on property
Deductibility (Table	Surviving spouse 23	FMV (See Fair market value)	used in business, deduction
24-1) 161	Unmarried persons (See also	Food benefits:	of
Federal judges:	Single taxpayers)8, 23	Nutrition program for the	Real estate or personal
Employer retirement plan	Final return for decedent 37	elderly 96	property taxes on rental
coverage 125	Archer MSA 39	Foreclosure 112, 167	property, deduction
Fee-basis officials 207, 211	Business income 39	Foreign children:	of162
Business expenses of 199	Capital loss deduction	Adoption credit 268	Schedule F:
Work-related education	on	Foreign employment9, 54	Real estate or personal
expenses	Estimated tax payments 40	Employment abroad 55	property taxes on property
Fees (See specific types of	Exemptions	Pension plan	used in business, deduction
deductions and income) Professional license 212	Filing 37	contributions	of
Fees, comprehensive/	Income and deductions,	Social security and Medicare taxes	of162
bundled 147, 250	determination of 37	U.S. citizen 54	Form 1040-ES:
Fellowships (See Scholarships	Interest and dividends 38	Waiver of alien status 55	Estimated tax 46, 48
and fellowships; Scholarships	Itemized deductions 40	Foreign governments,	Form 1040-ES(NR):
and fellowships)	Joint return	employees of54	Estimated tax for nonresident
Fertility enhancement	Medical expenses 40, 155	Foreign income:	aliens 46
procedures:	Medicare Advantage	Dividends 68	Form 1040A:
Deductibility as medical	MSA39	Earned income exclusion 2	Estimated tax payments 49
expense 155	Partnership income 39	Reporting of 2	Overpayment offset against
FICA withholding (See Social	Pension, unrecovered	Sale of foreign property 105	next year's tax
security and Medicare taxes;	investment in	Foreign income taxes:	Schedule 1: Nominee distributions 38
Withholding)	Refund, file to claim 37, 38	Deduction of	Form 1040X:
Fiduciaries (See also Executors and administrators;	S corporation income 39	Form 1116 to claim	Deceased taxpayer
Trustees) 8, 37, 124	Self-employment income	credit	Form 1041:
Notice to IRS	Standard deduction 40, 150	reporting 162	Estate income tax return 37
Prohibited transactions 131	Third party designee 38	Definition of	Form 1096
	, ,		

Form 4000 B 116	Dividende 71	1040 Cabadula Di	Alaska Darmanant Fund
Form 1099-B	Dividends	1040, Schedule B:	Alaska Permanent Fund
Barter income 48	Educator expenses 144	Dividends 2, 71	dividends 71
Form 1099-DIV:	Electric vehicle credit 270	Interest income 2	Alien taxpayer identification
Dividend income	Excess withholding	1040, Schedule C:	numbers
statement	_ credit 271	Barter income 91	Armed forces' retirement
Form 1099-G:	Executors' and	Child care providers 50	pay
Government payments 48	administrators' fees 97	Corporate director	Attachments to return 16
Form 1099-INT 60	FECA benefits 57	fees 97	Capital gains
Interest income	Foreign tax credit 269	Forgiveness of debts 91	Clergy pension 54
statement	Health insurance	Foster-care providers 97	Disability retirement
Form 1099-MISC:	credit 271	Kickbacks 98	pay 56
Miscellaneous income 48	Insurance	Notary fees 97	Dividend income
Withheld state and local	distributions 71	Oil, gas, or mineral interest	reporting
taxes	IRAs 130, 132	royalties 94	Dividends 71
Form 1099-OID:	Mortgage interest	Rental income and	Educator expenses 144
	credit 269	expenses 80, 94	Excess withholding
Original issue discount, from	Personal exemption 28	Statutory employees 195	credit 271
issuer or broker 48	Presidential Election	Work-related education	FECA benefits 57
Form 1099-R:	Campaign Fund 15	expenses 206	Insurance
Retirement plan	Railroad retirement benefits,	1040, Schedule C-EZ:	distributions 71
distributions 48	reporting on 88	Child care providers 50	IRA distributions 130
Withheld state and local taxes	Recapture of	•	Personal exemption 28
shown on159	alimony	Corporate director	Presidential Election
Form 1099-S116	Reporting of alimony	fees	Campaign Fund 15
Real estate transactions	received 143	Foster-care providers 97	Railroad retirement benefits,
proceeds 161	Reporting taxes on tips not	Kickbacks 98	reporting on
Form 1116:	reported to	Notary fees 97	Rehabilitative program
Foreign tax credit 162	employer 59	Oil, gas, or mineral interest	payments 55
Form 1310:	Reporting uncollected taxes	royalties 94	Reporting pay 50
Statement of person claiming	on tips 59	Rental income and	Social security benefits,
refund of deceased	Schedule A., Mortgage	expenses 80, 94	reporting on 88
person	interest deduction 269	Statutory employees 195	Social Security
•	Social security benefits,	Work-related education	Numbers
Form 2210:	reporting on 88	expenses 206	Student loan interest
Underpayment of estimated	Social Security	1040, Schedule D:	deduction 146
tax 49	Numbers	Business property	
Form 4810:		sales 106	Tip income reporting 59
Prompt assessment	Student loan interest	Capital gains or	Use of 10, 23, 24, 25
request 37	deduction	losses 116, 117	Workers'
Form 56:	Tip income reporting 59	Child's capital gain	compensation
Fiduciary relationship	Undistributed long-term	distributions 168	1040A, Schedule 1:
notice 37	capital gains 271	Fractional shares, sale	Dividends 2, 71
Form 706:	Use of 10, 23, 24, 25	of	1040EZ218
Estate tax return 37	Wages and salary	Home sale, capital gains	Address label 19
Form 843:	reporting 50	from 115	Alaska Permanent Fund
Claim for refund and request for	Workers'	Nonbusiness bad debts, loss	dividends 71
abatement	compensation 56		FECA benefits 57
	1040, Schedule A:	of deposits due to bank's	Interest up to \$1,500 2
Form:	Charitable	insolvency or	No attachments 16
1040 66, 218	contributions 18, 170,	bankruptcy	Personal exemption 28
Address label	177	Reconciling Form 1099	Presidential Election
Adjusted gross	Employee business expense	with 116	Campaign Fund 15
income 269	deduction 199	Sale expenses 116	Reporting pay 50
Adoption expenses 268	Federal employees buying	Undistributed long-term	Tip income reporting 59
Alaska Permanent Fund	back sick leave 57	capital gains 117	Use of
dividends 71	Gifts, deduction of 195	Worthless securities 105	Workers'
Alien taxpayer identification	Home mortgage interest	1040, Schedule E:	compensation 56
numbers	deduction 163	Income-producing property,	1040NR:
Alternative minimum tax,	Investment expenses	deduction of interest on	Nonresident alien
Credit for prior year	deduction 168	loan for 169	return
tax 270	Investment interest	Rental income and	1040NR-EZ:
Armed forces' retirement	deduction 169	expenses 80	Nonresident alien easy
pay55	Itemized deduction	Royalties 94	return
Attachments to 16	limit	1040, Schedule F:	1040X:
Capital gains 71	Loss of deposits due to	Self-employed	Amended individual
Charitable contributions,	bank's insolvency or	persons 195	return
deduction to be	bankruptcy cause 179	Work-related education	Annulled marriages 23
itemized 170	Medical and dental	expenses 206	Bad debts, claim for
Check mailed with 17	expenses 157	1040, Schedule SE 9, 54	refund110
Child's capital gain	Outplacement services,	1040-V:	Change of filing status 25
distributions 168	deduction 51	Payment voucher 17	Check mailed with 17
Clergy pension 54	Travel expenses, deduction	1040A 66, 218	Child's return 223
Deduction for alimony	of197	Address label 19	Completing 20
The state of the s	Unearned commission,	Adjusted gross	. •
paid	· · · · · · · · · · · · · · · · · · ·	income	Depreciation: Correcting
Disability retirement pay56	deduction for repayment of50	Adoption expenses 268	amount of
ρας	01	Adoption expenses 200	. IIIIig 20

Form:	2106:	Net capital gain, election to	8812:
1040X: (Cont.)	Business-related	include as investment	Additional child tax
Itemized deduction, change to	expenses 195, 198	income	credit 244
standard	Performing artists 199	4972:	8814
deduction	Travel expenses 197	Lump-sum	Additional tax, figuring
Standard deduction, change	Work-related education	distributions 83	of
to itemized	expenses 206	5329:	Calculation of child's
deductions	2106-EZ:	Early distributions of	income 220
Worthless securities, claim for	Business-related	sheltered funds 84, 85	Capital gains
refund 105	expenses 198	Required minimum	distributions 220
1065:	Performing artists 199	distributions, failure to	Parents' election to report
Partnership income 93	Work-related education	take 85, 132	child's interest and
1098:	expenses 206	6251 217	dividends 68, 168, 219
More than one borrower (not	2119:	Alternative minimum	Reduced deductions or
spouse), reporting of	Postponement of gain from	tax 224	credits
mortgage interest	sale of home 113	6252:	Sample form 221
deduction by attaching	2439:	Installment sale	8815
of	Notice to shareholder on	income 115	8818
Mortgage interest overpaid in	undistributed long-term	8271:	8822:
earlier year	capital gains 70, 271	Investor report of tax shelter	Change of address 20
Mortgage interest	2441 232	registration number 22	8824:
statement 80, 93, 167	2555	8275:	Like-kind exchanges 106
Points reported on 167	2555-EZ	Disclosure statement 22	8828:
Prepaid interest reported	2688:	8275-R:	Recapture of federal
on	Additional extension of time to	Regulation disclosure	mortgage subsidy 115
Refund of interest reported	file	statement 22	8834:
on167	2848:	8283:	Electric vehicle credit 270
1098-E	Power of attorney and	Charitable noncash	8839:
1098-T 250, 251, 252 1099:	declaration of	contribution of more than	Qualified adoption
	representative 16, 24	\$500 value 177	expenses 52, 268
Taxable income	3115 63	8332	8853:
report 14, 50	3800:	Written declaration releasing	Accelerated death
1099-A:	General business	child exemption to	benefits
Acquisition or abandonment	credit 21	noncustodial parent 34	Archer MSAs and long-term
of secured	3903:	8379:	care insurance
property	Moving expenses 140	Injured spouse claim 17	contracts 51
1099-B:	4029	8396:	8857:
Barter income 91	4070:	Mortgage interest	Innocent spouse relief 24
Broker to report sales of	Reporting tips to	credit 163, 269	8862
stocks, bonds, or	employer 58	843:	8863 251, 252
commodities 105, 116	4070A:	Claim for refund and request	Completed
1099-C: Cancellation of debt 91,	Daily record of tips 58	for abatement 270	sample252-253
112	4137:	8453:	8874:
1099-DIV:	Social security and Medicare	Address label 19	New markets credit, filing
	taxes on tips not reported	E-file, for signature	requirements (Table
Dividend income	to employer	requirement 11	1-3) 11
statement 54, 68, 71	4361	8453-OL:	8879:
Return of capital 70	4506:	Address label 19	Authorization for E-file
1099-G:	Copy of tax return	E-file, for signature	provider to use
State income tax	request 19	requirement 11	self-selected PIN 12
refund	4506-T:	8582:	8880
1099-MISC:	Tax return transcript	Passive activity gains or	8885:
Brokers receiving	request 19	losses 80, 116	Health insurance
dividends 68	4562:	8606:	credit 271
Nonemployee	Depreciation of rental	IRA contributions,	9465:
compensation97	property	Nondeductible 123,	Installment agreement
1099-OID	4684:	127, 130	request
1099-R	Bank deposit, loss due to	IRA contributions,	Requiring Form 1040 to be used
Early distributions of pension	bank's insolvency or	Recharacterization	when filing
	bankruptcy 179	of	RRB-1042S: Railroad retirement benefits
funds 84, 85 IRA distributions 130,	Casualty or theft	8615 60 Children under age 14 with	for nonresident
133	loss 178, 183 4797:	. •	aliens
Life insurance policy	Sales of business	more than \$1,600 of investment income 68,	RRB-1099:
surrendered for		223	Railroad retirement
cash	property 106, 115 Small business stock	Form 1040A may be used	benefits
Retirement plan	losses	when filing 10	SS-5
distributions 16	4868 13, 36	Net investment	Social security number
1099-S:	Automatic extension of time	income	request 15, 36
Real estate transactions	to file 13, 36	Parental information 223	SSA-1042S:
proceeds 111, 116	Filing electronic form 13	Sample completed	Social security benefits for
1116:	Filing paper form 13	form	nonresident aliens 87
Foreign tax credit 269	4952:	8801:	SSA-1099:
1120S:	Investment interest expense	Alternative minimum	Social security
S corporation income 93	deduction 168	tax	benefits 87

- (0, 1)	5 14 40		
Form: <i>(Cont.)</i> W-10	Form W-4S: Sick pay withholding	Withholding 44 Frozen deposits:	Gas royalties
W-10231 W-2:	request	Interest on	As capital assets 108
Box 12 with code L 184,	Form W-4V:	IRA rollover period	IRA prohibited transactions
197, 199	Unemployment compensation,	extension	in
Election precinct officials'	voluntary withholding	Fuels:	General business credit 216
fees 97	request 45	Clean-fuel vehicles 102	General Rule (See Annuities;
Employer retirement plan	Form(s) 1099:	Full-time student:	Annuities)
participation indicated125	Taxable income report 38,	Child and dependent care	General sales taxes:
Employer-reported income	45, 48 Forms (See also Tax	credit	deduction of:
statement 14, 16, 50,	returns) 7	Fund-raising events: Charitable contributions.	Deduction of: Schedule A (Form
51, 54	8836	amount deductible 171	1040)
Fringe benefits 51, 52	W-5 263	Rental of dwelling unit used as	GI Bill:
Recordkeeping 19	Foster care:	home 74	Support test for
Reimbursements reported as	Adoption as motive for, no	Funerals:	dependents 33
part of income 184, 195, 196, 197, 198	charitable deduction 173	Clergy, payment for 54	Gift taxes:
Statutory employees 195	Care providers'	Expenses	Not deductible162
Uncollected taxes 59	payments	Contributions to cover, not	Gifts:
W-2G:	nonprofit care 172	deductible as charitable donations	\$25 limit on business-related
Gambling winnings	Child tax credit 243	Not deductible175	expenses
withholding	Dependency exemption for:	Future interests:	expenses191
statement 98	Member of household	Definition of	Adjusted basis for 103
W-4P:	test	Tangible personal property,	Business-related
Rollover distributions, election not to have tax	Support test	charitable deduction	expenses 189, 191
withheld 81	Difficulty-of-care	for	Children, income from property
W-4V:	payments		given to
Voluntary withholding	maintaining space in home	G	Disaster victims receiving cash gifts
request 95	for 97	Gains and losses (See also	Holding period, determination
W-5	Expenses unreimbursed and	Capital gains or losses; Capital	of110
W-7:	not deductible as charitable	losses)	Holiday gifts 52
Individual taxpayer identification number	contributions 172	Casualty (See Casualty losses)	Incidental costs of
request	Foster child:	Claim for refund for loss 21	business-related
W-7A:	Earned Income Credit 258 Foster Grandparent	Collectibles	expenses 191
Adoption taxpayer	Program	Financial institution's	Not taxed
identification number	Found property 98	bankruptcy causing deductible loss 179	summary)195
request	Fractional shares:	Reporting of 183	Recordkeeping
W-9:	Payment for 70	Gambling (See Gambling	requirements 193
TIN of home seller and	Fraternal societies:	winnings and losses)	Reporting of expenses 195
purchaser	Charitable contributions	Hobby losses 98	Table 29-3 showing forms to
Railroad retirement	to170	Ordinary gain and loss 108	be used
benefits	Dues, no charitable	Bank deposit, loss due to	decedent
Form SSA-1099:	deduction 171, 174	bank's insolvency or bankruptcy179	Schedule A (Form 1040) for
Social security benefits 48	Fraud: Losses due to	Ordinary loss	deduction 195
Form W-2:	Penalties 21, 44	Bank deposit, loss due to	To reduce the public
Employer-reported income	Reporting anonymously to	bank's insolvency or	debt
statement	IRS 3	bankruptcy 109	Girl Scouts:
Filing with return 48	Free tax services 287	Passive activity (See also	Charitable contributions to 170, 171
Separate form from each employer	Freight:	Passive activity) 25, 80, 116	Glasses:
Withheld state and local	Basis to include 100	Related party sale or trade of	As medical expense 155
taxes	Fringe benefits:	depreciable property 107	Gold and silver:
Form W-2c:	Accident and health insurance 51	Short-term 108, 116	As capital assets 108
Corrected wage and tax	Accounting period 51	Priority in deducting 117	Capital gains or losses from
statement 48	Adoption, employer	Sale or trade of property held	sale or trade of 117
Form W-2G:	assistance 51	1 year or less 109	IRA investments in 131
Gambling winnings withholding	Archer MSA	Theft (See Theft losses)	Golden parachute payments:
statement 45, 48 Form W-2G:	contributions 51	Total net gain	Tax on
Withheld state and local taxes	De minimis benefits 52	losses 98, 210	Goodwill Industries (See
shown on	Education assistance 52 Employer-provided	Form 1040 45	Charitable contributions)
Form W-4:	vehicles	Withholding 45, 48	Government employees:
Employee withholding	Form W-2	Gaming Industry Tip	Federal (See Federal
allowance certificate 42,	Group-term life insurance	Compliance Agreement	employees)
43, 45	premiums	Program	State (See State or local
Filling out form and	Holiday gifts 52	Garbage pickup:	governments)
worksheets 43 Form W-4P:	Retirement planning services 53	Deductibility (Table 24-1)161	Graduate school (See also Educational
Pensions and annuities	Taxable income 51	Garnishment and	assistance)
withholding certificate 45	Transportation	attachment	Tuition deduction (See Tuition)
9	,		,

Grants (See Scholarships and	Health Insurance: (See also	Possession before final	Household members (See also
fellowships; Scholarships and	Accident insurance) 51	settlement, rent not	Head of household) 23, 25,
fellowships)	Auto insurance policy covering,	deductible as	29
Grants, disaster relief 96	not deductible as medical	interest 165	Adoption 29
Gratuities (See Tip income; Tip	expense 155	Repossession	Alimony payments, spouses
income)	Premiums:	Security system 212	cannot be members of same
Gross income:	Credit for workers displaced	Settlement fees 112	household 142
Adjustments other than on Form	by foreign trade or	Tax home, determination for	Cousin 29
1040A, Form 1040 to be	receiving pension from	travel-related business	Death or birth
used11	PBGC 153	expenses 185	Foster child 29
Age, higher filing threshold after	Deductible as medical	Tenants in common, taxes and	Joint return
65	expense 155	insurance premiums as	Local law violated 29
Defined 8, 29	Dependents	alimony 141	Relatives who do not have to
	Self-employed persons,	Home equity loans:	live with you
Filing requirements (Table		Car purchased by 193	Temporary absences 29
1-1) 8	deductible	Interest deduction 163	Household services 230
Dependency exemption, test	expenses	Proceeds invested in	
for 29	Reimbursement 156		Household workers (See
Dependent filing requirements	Health insurance credit 2	tax-exempt securities, interest	Domestic help; Domestic help)
(Table 1-2) 9	Health savings account 155	not deductible 165	Housing (See also Home;
Rental income 72	Health Spa	Home improvement	Vacation homes) 25, 74, 75
Group-term life insurance:	Hearing aids:	loans	Alimony payments made to
Accidental death	As medical expense 155	Home office:	cover 141
benefits	•	Capital gains exclusion 114	Clergy 54
Definition 52	Hedging transactions 108	Travel to another work	Cooperative (See Cooperative
Exclusion from income 53	Help (See Tax help; Tax help)	location 192	housing)
Limitation on 52	High income taxpayers:	Home schooling:	Military quarters
	Estimated tax 46	Expenses not	allotments 30
Permanent benefits 52	High-low rate method to	deductible144	Rental property (See Rental
Taxable cost, calculation	compute per diem 196	Homeowners' associations:	income and expenses)
of 52	Higher education (See Colleges	Charges	Hurricanes (See also Disaster
Uncollected social	and universities)	Deductibility (Table	relief)
security/Medicare	Hobbies 209	24.4) 164	Casualty loss due to 178
taxes 11		24-1)	Casualty loss due to 170
Reporting of (Table	Activity not for profit 96	Charitable contributions	
1-3)	Losses 98	to	1
Uncollected tax 217	Holding period:	Homeworkers:	lana manaf
Guam:	Determination of 109	Deduction of expenses 195	Icons, use of4
Income from 9	Holiday gifts 52	Hope credit:	Identification number,
Guide dogs:	Holiday, deadline falling	Can you claim (Figure	qualifying person 226
Deductibility as medical	on 47	37-A)	Illegal income:
expense	Holocaust victims	Claiming the credit 251	Reporting of 98
expense133	restitution 2, 98	Comparison with lifetime	Impairment (See Disabilities,
	Home (See also Moving	learning chart (Table	persons with; Disabilities,
Н	`	37-1) 247	persons with)
	expenses; Vacation homes;	Eligible student 251	Impairment-related work
H.R. 10 plans 81	Casualty losses; Mortgages;	Figuring the credit 251	expenses 206, 207, 211
Handicapped persons (See	Refinancing) 74, 75, 136,	Married filing separately 24,	
Disabilities, persons with;	163, 165, 178	247	Improvements:
Disabilities, persons with)	Abandonment of 112	Modified adjusted gross income	Real estate, adjustments to
Hardship distributions 84	Acquisition debt (See also	(MAGI)250	basis for 101
Hawaii:	Mortgages)163	,	Rental property (See Rental
Standard meal	As capital asset 108	Tuition deduction and 146,	income and expenses)
allowance 187	Basis (See Sale of home)	248	Incidental expenses:
Head of household 23, 25	Business use of 208	Hospitals:	Business-related gifts 191
•	Closing costs	Charitable contributions to	Travel-related 187
Cost of keeping up	Cost of keeping up 25	nonprofits 170, 171	Income: (See also Alimony;
home		50% limit on	Gross income, Wages and
Worksheet	Worksheet	deduction 175	salaries) 29, 50-57, 96
Filing requirements (Table	Damage to (See Casualty	Meals and lodging provided for	Bartering91
1-1) 24	losses)	patients, deductibility 155	Canceled debts 91
How to file	Foreclosure 112	Payments for services for	Constructive receipt of 14,
Kidnapped child 25	Improvements:	specific patient, not	15, 66
Qualifying person to file	For medical care,	deductible as charitable	Excess reimbursement of
as 26	deductibility 155	contributions 173	
Summary (Table 2-1) 27	Loans for 165	Services fees, deductibility of	medical expenses 156
Qualifying surviving spouse with	Jointly owned	medical expense 155	Illegal income
dependent child 27	Mortgage payments as	Hotels:	Interest
			Investment income 223
Health:	alimony141	Club dues:	Jury duty pay 98
Flexible spending	Separate residences in and	Not entertainment	Life insurance proceeds 92
arrangement 51	alimony payments 142	expenses	Nonemployee
Reimbursement	Taxes and insurance	Not considered dwelling	compensation 97
arrangement 51	premiums as	units74	Paid to agent 15
Savings account 91	alimony141	Household employees 232	Paid to third party 15
Savings accounts 153	Main home, defined 111	Household furnishings:	Partnership 39, 93
Health coverage tax	Office	Antiques (See Collectibles)	Prepaid
credit 9, 271	Points 101	As capital assets 108	Recovery 93

Income: (Cont.)	Under age 50,	Worksheet 18-1 127	Not taxed 40, 98
Rental (See Rental income and	\$3,000 124	Nondeductible	Inheritance tax:
expenses)	Contributions 10, 24, 25	contributions 127	Deductibility of 162
Royalties 94	Credit 2	Early withdrawal 132	Deduction
S corporation 39, 93	Designating year for which	Tax on earnings on 127	Injured spouse 17
Self-employment 39	contribution is	Ordinary income, distributions	Claim for refund 17, 21
Tax exempt 30	made124	as	Innocent spouse relief:
Taxable income in excess of	Excess	Penalties	Form 8857 24
\$100,000 11	Filing before contribution is	Early distributions (See Early	Joint returns 24
Taxable income less than	made124	withdrawal from deferred	Insider stock compensation
\$100,000 10	Nondeductible 127	interest account)	from expatriated corporation:
Tips (See Tip income)	Not required	Excess contributions 131	Tax on 217
Underreported 20	annually	Form 8606 not filed for	Insolvency:
Income aid payment 208	Roth IRA contribution for	nondeductible	Canceled debt not deemed to
Income in respect of decedent	same year 124, 133	contributions 123, 127	be income 92
(IRD)	Time of	Overstatement of	Financial institution's insolvency
Archer MSA 41	Withdrawal before filing due	nondeductible	causing deductible
Coverdell ESA 41	date	contributions	loss
Fair market value 40	Cost basis 127, 130	transactions 131	Reporting of
Giving right to income 40	Deduction for 10, 124	Required distributions, failure	Installment agreements 18
How to report 40	Filing status and 126	to take 130, 132	_
Inherited IRAs:	Participant covered by	Prohibited transactions 131	Installment sales
Roth 41	employer retirement plan	Recharacterization of	Capital gains and
Traditional 41	(Table 18-1) 126	contribution 129	Home sale115
Other income	Participant not covered by	Reporting of:	Insulin:
Transfer of right to 40	employer retirement plan	Distributions	Deductibility as medical
	(Table 18-2) 126	Filing requirements (Table	expense 155
Type of	Phaseout	1-3)	Insurance (See also Health
Income taxes (See Federal	Definition of	Recharacterization of	insurance) 33
income tax)	Distributions:	contributions 129	Accident (See Accident
Federal (See Federal income	At age 59½ 131	Required distributions 128,	insurance)
tax)	Required minimum	130	Alimony deduction for, when
Foreign (See Foreign income	distributions (See this	Excess	home owned as tenants in
taxes)	heading: Required	accumulations 132	common
State or local (See State or local	distributions) Divorced taxpayers 129	Retirement savings contribution	Casualty or theft loss,
income taxes)	Early distributions (See Early	credit 24, 269	reimbursement to adjust
Income-producing	withdrawal from deferred	Self-employed persons 124	loss180
expenses	interest account)	Spousal IRAs 2, 123, 124,	Distributions from, reporting
Income-producing property:	Education IRAs (See Coverdell	125, 126	of 71
Deduction of interest on loan	ESAs)	Taxability	Dividends:
for	Employer retirement plan	Distributions 130	Interest on71
Indefinite absence from job:	participants 1, 125, 126	Time of taxation 123	Form 1099-R to report
Work-related education	Establishing account 123	Transfers permitted 127	benefits 48
during 203	Time of	To Roth IRAs 128, 129	Life (See Group-term life
Independent contractors:	Where to set up	Trustee administrative	insurance; Life insurance)
Homeworkers, deduction of	account	fees 210	Living expenses paid by,
expenses195	Excess contributions 131	Trustee-to-trustee	possible income
Indians:	Figuring modified AGI	transfers	from
Employment credit, recapture	(Worksheet 18-1) 127	IRA to Roth IRA 134	Premiums (See Insurance
of:	Forms to use:	Types of 124	premiums)
Filing requirements (Table	Form 1099-R for reporting	Withdrawals 129, 131	Reimbursements:
1-3)	distributions 48, 130	Early (See Early withdrawal	From casualty
Fishing rights 98	Form 8606 for nondeductible	from deferred interest	insurance96
Taxes collected by tribal	contributions 123	account)	State insurer delinquency
governments, deduction	Inherited IRAs 41, 98, 127,	Required (See this heading:	proceedings preventing
of159	128, 129	Required distributions)	minimum pension
Individual retirement	Conversion to Roth	Withholding 16, 45, 130	distributions
arrangements (IRAs) (See also	IRAs 129	Individual taxpayer	Trade of policies and
Rollovers; Roth IRAs) 84,	Required	identification numbers	annuities
123-135, 128, 133	distributions 130	(ITINs)	Withholding against
Administrative fees 124,	Interest on, treatment	Individual taxpayers (See Single	benefits
210	of123	taxpayers)	Insurance agents:
Age 59½ for	Married couples (See this	Information returns (See also	Deduction of expenses 195
distribution	heading: Spousal IRAs)	Form 1099; Form W-2; Form	Insurance companies:
Exception to rule 131	Modified adjusted gross income	W-2) 14, 16, 38, 45, 48, 50,	State delinquency proceedings,
Age 70 ¹ / ₂ :	(MAGI):	51, 54	IRA distributions not made
Contributions cut off	Computation of 126	Partnerships to provide 93	due to
at124	Effect on deduction if covered	Inheritance (See also Estate	Insurance premiums:
Distributions required	by employer retirement	beneficiaries)	Alimony when spouse owns life
at	plan (Table 18-1) 126	Adjusted basis for 103	insurance policy 141
Compensation, defined 124	Effect on deduction if not	Holding period, determination	Casualty insurance 101
Contribution limits 124	covered by employer	of110	FHA mortgage insurance
Age 50 or older,	retirement plan (Table	IRAs (See Individual retirement	premiums, not
\$3,500124	18-2) 126	arrangements (IRAs))	deductible168

Insurance premiums: (Cont.) Health insurance	Interference with business operations: Damages as income 96 Internal Revenue Service (IRS): Fraud or misconduct of employee, reporting anonymously 3 Mission of 4 Underpayment penalties, computation by 49 Web site of 4, 287 International employment (See Foreign employment; Foreign	Tax home, determination of	Kiddie tax (See Children, subheading: Investment income of child under age 14; Children, subheading: Investment income of child under age 14) Kidnapped children 2, 25, 258 Child tax credit 243 Losses due to ransom 178 Personal exemption 28
Life	employment) International organizations,	"Employee" or "Employer"; headings starting with	Labels 19 Address correction 19
Alimony 141	employees of 54	"Employee" or "Employer") Search:	Social Security Number to be written on
Mortgage 167, 212 Paid in advance 61	Internet: Electronic filing over (See E-file)	Expenses 208	Labor unions:
Rental expenses, deduction of premiums paid in	Standard meal allowance	Job search: Deduction of expenses for	Collective bargaining agreements
advance	rates	Interviews 98	Contributions to, no charitable
Insurance proceeds:	Inventory, retail 108	Joint accounts	deduction for
Dividends, interest on 61 Installment payments 65	Investment property:	Dividends, reporting of 68 Joint returns:	Sick pay withholding under
Life	Rental property (See Rental income and expenses)	Accounting period 24	union agreements 44
Interest:	Investments:	After separate return 25	Strike and lockout
Fees to collect 209	Classes as travel	Carryover of capital loss117	benefits
Frozen deposits 61 Usurious 61	expenses	Deceased spouse 23, 37,	work192
Interest income	Expenses	38, 40	Unemployment compensation
Children:	Property:	Personal representative may revoke election 38	payments from 95 Land (See also Real
Gifts to children 223	As capital asset 108	Dependency exemption 29	estate)
Deceased taxpayer, reporting of	Definition	Divorced taxpayers 23, 24	Depreciation not allowed
Dividends as 68	Seminars	Estimated tax	for
Form 1099-INT 14, 48	Involuntary conversion (See	retirement tax withholding	and expenses; Rental income
Frozen deposits, from 98 Property purchase financed	also Condemnation of property)	credit	and expenses)
without adequate stated	Basis computation 102	Extension for citizens outside U.S	Landscaping: Cost of, when casualty or theft
interest, treatment of 106	Basis for depreciation 102	Filing status	loss involved 178, 180
Recovery of income, on 93 Reporting on Forms 1040,	IRAs (See Individual retirement arrangements (IRAs; Individual	Form 1040EZ, use of 9	Larceny:
1040A, or 1040EZ2, 10	retirement arrangements	Fraud penalty	Losses due to
Form 1040EZ filing	(IRAs))	as 24	Late filing
threshold) loreal:	Injured spouse	Late payment:
savings bonds) 38, 98	Israel: Contributions to charitable	Claim for refund 21 Innocent spouse 24	Penalties on tax
Securities, Form 1040 to be	organizations in 170, 173	Investment income of child	payments
used	Itemized deductions:	under age 14	deductible
Interest payments (See also	Adjusted gross income limiting 163, 202	Nonresident or dual-status alien spouse	Laundry:
Mortgages) 80, 93, 163-169	Changing from standard to	Pensions or annuities 83	Business-related travel expense 186, 187
Allocation of interest according	itemized deduction (or vice	Worksheet	Law enforcement officers:
to use of loan	versa)	Personal exemption 28 Responsibility for 2, 24	Life insurance proceeds when
Car loans	Final return for decedent 40	Separate return after	death in line of duty 93
Deductions:	Form 1040 to be used 11,	joint	Lead-based paint removal: Deductibility as medical
Forms to use (Table 25-1)	93 IE written on Form	Signing 16, 24 Deceased spouse 38	expense 155
Not allowed 168	1040 151	Social security and railroad	Leased property:
Reporting of	Limits on	retirement benefits 90	Casualty or theft loss 179 Leased vehicles:
Investment interest 167 Limit on deduction 167	Charitable donations, deduction for 170	State and local income taxes, deduction of 160	Car expenses 193
Personal interest not	Married filing separately 24,	Judges, federal:	Leases (See Rental income and
deductible 163, 168	152	Employer retirement plan	expenses; Rental income and
Reporting of	One spouse has itemized	coverage	expenses) Legal expenses 210, 212
deductions	Recovery	90	Liability insurance:
deduction 144	Standard deduction to be		Reimbursements from 96
Student loans	compared with 151	Kanah nlans (See also	License and similar fees
deduction 10, 24, 163, 168	State tax, for	Keogh plans (See also Retirement plans) 81	License fees:
Unstated interest 100, 106	Deduction of expenses 195	Kickbacks 98	Deductibility of

Life insurance (See also			
Life illatice (See also	Rental property, deductions	Alternative Depreciation	Blind spouse:
Group-term life insurance;	for	System (ADS) 77, 79	Standard deduction 150
Accelerated death	Local government employees:	Alternative minimum	Child and dependent care
benefits) 11, 52, 93	Section 457 plans for	tax 79	credit 230
Accelerated death benefits (See	employees (See Section 457	Cost basis	Deceased spouse (See also
Accelerated death benefits)	deferred compensation plans)	determination 78	Surviving spouse)8, 23
Alimony, premiums when			Definition of spouse for
spouse owns policy 141	Lockout benefits	Excluded property 77	purposes of alimony 141
Demutualization of	Lodges (See Social clubs)	General Depreciation System	
	Lodging (See Meal and lodging	(GDS) 77, 79	Dual-status alien spouse 24
companies	expenses; Meal and lodging	Optional MACRS tables	Educator expenses 144
Form 1099-R for surrender of	expenses)	(Table 10-2) 79	Estimated tax
policy for cash 92	Long-term care insurance	Placed-in-service date 78	Filing status 8, 23
Premiums	contracts	Recovery periods for (Table	Form 1040EZ, use of 9
Not deductible 155	Chronically ill individual 56,	10-1) 78	Gross income filing
Proceeds 65	93	Special depreciation	requirements (Table
As income 92	Deductibility of medical	allowance 77	1-1) 24
Public safety officers who died	expense	MAGI (See Modified adjusted	IRAs 2, 124, 125
or were killed in line of duty,		gross income (MAGI))	Spouse covered by employer
tax exclusion 2, 92	Exclusion, limit of	, ,,	plan 124, 126
Surrender of policy for	Qualified services	Mailing returns (See Tax returns;	Living apart
cash92	defined 56	Tax returns)	Medical and dental
Withholding 45	Long-term debt	Maintenance of rental property	expenses
Life-care fees:	instruments 109	(See Rental income and	Deceased spouse's
Paid to retirement home and	Long-term gains and losses	expenses; Rental income and	expenses 155
	(See Capital gains or losses)	expenses)	Nonresident alien
designated for medical care,	Losses (See Gains and losses;	Mandatory retirement	spouse 15, 24
deductibility 155	Gains and losses) 80	age237	
Lifetime learning credit:	Capital (See Capital gains or	Market discount bonds 109	Performing artists 199
Can you claim (Figure	losses)	Marriage penalty:	Roth IRAs
37-A)	Casualty (See Casualty losses)	Standard deduction for married	Signatures when spouse unable
Claiming the credit 252	Gambling (See Gambling		to sign
Comparison with Hope credit		taxpayers (Table	Social security or railroad
chart (Table 37-1) 247	winnings and losses)	22-1)	retirement benefits,
Eligible student 251	Theft (See Theft losses)	Married filing separately 24	taxability 87
Figuring the credit 251-252	Lost property 212	Carryover of capital	Standard deduction (Table
Married filing separately 24,	When deemed casualty	loss 117	22-1) 152
247	loss178	Community property	Transfer of home to
Modified adjusted gross income	Lotteries and raffles (See also	states 25	spouse
(MAGI)	Gambling winnings and	Credits, treatment of 24	Transfers between
Tuition deduction and 146,	losses) 98	Deductions:	spouses 103, 107
248	No charitable deduction for	Changing method from or to	Travel expenses for
	tickets 171. 174	itemized	spouse
Like-kind exchange 115	tickets	itemized deductions 152	spouse
Like-kind exchanges 106	Lump-sum distributions 83	deductions 152	Mass transit passes,
Like-kind exchanges 106 Basis for depreciation 102	Lump-sum distributions 83 10-year tax option 84	deductions	Mass transit passes, employer-provided 53
Like-kind exchanges106Basis for depreciation102Qualifications102	Lump-sum distributions 83 10-year tax option 84 Capital gain treatment 84	deductions 152 Treatment of 24 Earned Income Credit 24	Mass transit passes, employer-provided 53 Maternity clothes:
Like-kind exchanges 106 Basis for depreciation 102	Lump-sum distributions8310-year tax option84Capital gain treatment84Cost calculation84	deductions	Mass transit passes, employer-provided 53 Maternity clothes: Not deductible as medical
Like-kind exchanges106Basis for depreciation102Qualifications102	Lump-sum distributions 83 10-year tax option 84 Capital gain treatment 84 Cost calculation 84 Election of 83	deductions	Mass transit passes, employer-provided 53 Maternity clothes: Not deductible as medical expense
Like-kind exchanges106Basis for depreciation102Qualifications102Limit on credit240	Lump-sum distributions 83 10-year tax option 84 Capital gain treatment 84 Cost calculation 84 Election of 83 Form 4972 83	deductions	Mass transit passes, employer-provided
Like-kind exchanges	Lump-sum distributions 83 10-year tax option 84 Capital gain treatment 84 Cost calculation 84 Election of 83 Form 4972 83 Net unrealized appreciation	deductions	Mass transit passes, employer-provided
Like-kind exchanges	Lump-sum distributions 83 10-year tax option 84 Capital gain treatment 84 Cost calculation 84 Election of 83 Form 4972 83 Net unrealized appreciation (NUA) 83, 84	deductions 152 Treatment of 24 Earned Income Credit 24 Gross income filing requirements (Table 1-1) 24 How to file 24 Itemized deductions 24,	Mass transit passes, employer-provided
Like-kind exchanges	Lump-sum distributions 83 10-year tax option 84 Capital gain treatment 84 Cost calculation 84 Election of 83 Form 4972 83 Net unrealized appreciation (NUA) 83, 84 Rollovers of 83	deductions 152 Treatment of 24 Earned Income Credit 24 Gross income filing requirements (Table 1-1) 24 How to file 24 Itemized deductions 24, 152	Mass transit passes, employer-provided
Like-kind exchanges	Lump-sum distributions 83 10-year tax option 84 Capital gain treatment 84 Cost calculation 84 Election of 83 Form 4972 83 Net unrealized appreciation (NUA) 83, 84 Rollovers of 83 Taxable and tax-free	deductions 152 Treatment of 24 Earned Income Credit 24 Gross income filing requirements (Table 1-1) 24 How to file 24 Itemized deductions 24, 152 One spouse has itemized so	Mass transit passes, employer-provided
Like-kind exchanges	Lump-sum distributions 83 10-year tax option 84 Capital gain treatment 84 Cost calculation 84 Election of 83 Form 4972 83 Net unrealized appreciation (NUA) 83, 84 Rollovers of 83 Taxable and tax-free parts 83	deductions	Mass transit passes, employer-provided
Like-kind exchanges	Lump-sum distributions 83 10-year tax option 84 Capital gain treatment 84 Cost calculation 84 Election of 83 Form 4972 83 Net unrealized appreciation (NUA) 83, 84 Rollovers of 83 Taxable and tax-free parts 83 Luxury travel:	deductions 152 Treatment of 24 Earned Income Credit 24 Gross income filing requirements (Table 1-1) 24 How to file 24 Itemized deductions 24, 152 One spouse has itemized so	Mass transit passes, employer-provided
Like-kind exchanges 106 Basis for depreciation 102 Qualifications 102 Limit on credit 240 Limit on itemized deduction: 2004 changes 1 Limits: Itemized deductions 214 Miscellaneous deductions 207 Line of credit for home: Interest 163	Lump-sum distributions 83 10-year tax option 84 Capital gain treatment 84 Cost calculation 84 Election of 83 Form 4972 83 Net unrealized appreciation (NUA) 83, 84 Rollovers of 83 Taxable and tax-free parts 83 Luxury travel: Travel expenses when	deductions	Mass transit passes, employer-provided
Like-kind exchanges	Lump-sum distributions 83 10-year tax option 84 Capital gain treatment 84 Cost calculation 84 Election of 83 Form 4972 83 Net unrealized appreciation (NUA) 83, 84 Rollovers of 83 Taxable and tax-free parts 83 Luxury travel:	deductions	Mass transit passes, employer-provided
Like-kind exchanges	Lump-sum distributions 83 10-year tax option 84 Capital gain treatment 84 Cost calculation 84 Election of 83 Form 4972 83 Net unrealized appreciation (NUA) 83, 84 Rollovers of 83 Taxable and tax-free parts 83 Luxury travel: Travel expenses when	deductions	Mass transit passes, employer-provided
Like-kind exchanges	Lump-sum distributions 83 10-year tax option 84 Capital gain treatment 84 Cost calculation 84 Election of 83 Form 4972 83 Net unrealized appreciation (NUA) 83, 84 Rollovers of 83 Taxable and tax-free parts 83 Luxury travel: Travel expenses when incidental business	deductions	Mass transit passes, employer-provided
Like-kind exchanges	Lump-sum distributions 83 10-year tax option 84 Capital gain treatment 84 Cost calculation 84 Election of 83 Form 4972 83 Net unrealized appreciation (NUA) 83, 84 Rollovers of 83 Taxable and tax-free parts 83 Luxury travel: Travel expenses when incidental business activities 188	deductions	Mass transit passes, employer-provided
Like-kind exchanges	Lump-sum distributions 83 10-year tax option 84 Capital gain treatment 84 Cost calculation 84 Election of 83 Form 4972 83 Net unrealized appreciation (NUA) (NUA) 83, 84 Rollovers of 83 Taxable and tax-free parts 83 Luxury travel: Travel expenses when incidental business activities 188 Work-related education, 188	deductions 152 Treatment of 24 Earned Income Credit 24 Gross income filing requirements (Table 1-1) 24 How to file 24 Itemized deductions 24,	Mass transit passes, employer-provided
Like-kind exchanges	Lump-sum distributions 83 10-year tax option 84 Capital gain treatment 84 Cost calculation 84 Election of 83 Form 4972 83 Net unrealized appreciation (NUA) (NUA) 83, 84 Rollovers of 83 Taxable and tax-free parts parts 83 Luxury travel: Travel expenses when incidental business activities activities 188 Work-related education, deduction of	deductions 152 Treatment of 24 Earned Income Credit 24 Gross income filing requirements (Table 1-1) 24 How to file 24 Itemized deductions 24,	Mass transit passes, employer-provided
Like-kind exchanges	Lump-sum distributions 83 10-year tax option 84 Capital gain treatment 84 Cost calculation 84 Election of 83 Form 4972 83 Net unrealized appreciation (NUA) (NUA) 83, 84 Rollovers of 83 Taxable and tax-free parts parts 83 Luxury travel: Travel expenses when incidental business activities activities 188 Work-related education, deduction of	deductions 152 Treatment of 24 Earned Income Credit 24 Gross income filing requirements (Table 1-1) 24 How to file 24 Itemized deductions 24, 152 One spouse has itemized so other must as well 150 Joint state and local income taxes filed, but separate federal returns 159 Medical and dental expenses 153 Rollovers 24 Social security and railroad retirement benefits 88	Mass transit passes, employer-provided
Like-kind exchanges 106 Basis for depreciation 102 Qualifications 102 Limit on credit 240 Limit on itemized deduction: 2004 changes 1 Limits: Itemized deductions 214 Miscellaneous deductions 207 Line of credit for home: Interest 163 Liquidating distributions 70 Living expenses: Insurance paying, possible income from 180 Loans (See also Debts; Student loans) 10, 21, 144, 168	Lump-sum distributions 83 10-year tax option 84 Capital gain treatment 84 Cost calculation 84 Election of 83 Form 4972 83 Net unrealized appreciation (NUA) (NUA) 83, 84 Rollovers of 83 Taxable and tax-free parts parts 83 Luxury travel: Travel expenses when incidental business activities activities 188 Work-related education, deduction of	deductions	Mass transit passes, employer-provided
Like-kind exchanges	Lump-sum distributions	deductions	Mass transit passes, employer-provided
Like-kind exchanges	Lump-sum distributions	deductions	Mass transit passes, employer-provided
Like-kind exchanges	Lump-sum distributions	deductions 152 Treatment of 24 Earned Income Credit 24 Gross income filing requirements (Table 1-1) 24 How to file 24 Itemized deductions 24, 152 One spouse has itemized so other must as well 150 Joint state and local income taxes filed, but separate federal returns 159 Medical and dental expenses 153 Rollovers 24 Social security and railroad retirement benefits 88 State and local income taxes 159 Student loan interest deduction and 145	Mass transit passes, employer-provided
Like-kind exchanges	Lump-sum distributions	deductions	Mass transit passes, employer-provided
Like-kind exchanges	Lump-sum distributions 83 10-year tax option 84 Capital gain treatment 84 Cost calculation 84 Election of 83 Form 4972 83 Net unrealized appreciation (NUA) 83, 84 Rollovers of 83 Taxable and tax-free parts 83 Luxury travel: Travel expenses when incidental business activities 188 Work-related education, deduction of expenses 205 M M&IE (Meals and incidental expenses) (See Incidental expenses)	deductions	Mass transit passes, employer-provided
Like-kind exchanges	Lump-sum distributions 83 10-year tax option 84 Capital gain treatment 84 Cost calculation 84 Election of 83 Form 4972 83 Net unrealized appreciation (NUA) 83, 84 Rollovers of 83 Taxable and tax-free parts 83 Luxury travel: Travel expenses when incidental business activities 188 Work-related education, deduction of expenses 205 M M&IE (Meals and incidental expenses; Meal and lodging expenses) Machinery (See also	deductions	Mass transit passes, employer-provided
Like-kind exchanges	Lump-sum distributions 83 10-year tax option 84 Capital gain treatment 84 Cost calculation 84 Election of 83 Form 4972 83 Net unrealized appreciation (NUA) 83, 84 Rollovers of 83 Taxable and tax-free parts 83 Luxury travel: Travel expenses when incidental business activities 188 Work-related education, deduction of expenses 205 M M&IE (Meals and incidental expenses; Meal and lodging expenses) Machinery (See also Tools) 192	deductions	Mass transit passes, employer-provided
Like-kind exchanges	Lump-sum distributions	deductions	Mass transit passes, employer-provided
Like-kind exchanges	Lump-sum distributions	deductions	Mass transit passes, employer-provided
Like-kind exchanges	Lump-sum distributions	deductions	Mass transit passes, employer-provided
Like-kind exchanges	Lump-sum distributions 83 10-year tax option 84 Capital gain treatment 84 Cost calculation 84 Election of 83 Form 4972 83 Net unrealized appreciation (NUA) 83, 84 Rollovers of 83 Taxable and tax-free parts 83 Luxury travel: Travel expenses when incidental business activities 188 Work-related education, deduction of expenses 205 M M&IE (Meals and incidental expenses; Meal and lodging expenses) Machinery (See also Tools) 192 Rental for rental property 73 MACRS (Modified Accelerated Cost Recovery System):	deductions	Mass transit passes, employer-provided
Like-kind exchanges	Lump-sum distributions 83 10-year tax option 84 Capital gain treatment 84 Cost calculation 84 Election of 83 Form 4972 83 Net unrealized appreciation (NUA) 83, 84 Rollovers of 83 Taxable and tax-free parts 83 Luxury travel: Travel expenses when incidental business activities 188 Work-related education, deduction of expenses 205 M M&IE (Meals and incidental expenses) (See Incidental expenses) Machinery (See also Tools) 192 Rental for rental property 73 MACRS (Modified Accelerated Cost Recovery System): Rental property 76, 77	deductions	Mass transit passes, employer-provided
Like-kind exchanges	Lump-sum distributions	deductions	Mass transit passes, employer-provided
Like-kind exchanges	Lump-sum distributions 83 10-year tax option 84 Capital gain treatment 84 Cost calculation 84 Election of 83 Form 4972 83 Net unrealized appreciation (NUA) 83, 84 Rollovers of 83 Taxable and tax-free parts 83 Luxury travel: Travel expenses when incidental business activities 188 Work-related education, deduction of expenses 205 M M&IE (Meals and incidental expenses) (See Incidental expenses) Machinery (See also Tools) 192 Rental for rental property 73 MACRS (Modified Accelerated Cost Recovery System): Rental property 76, 77	deductions	Mass transit passes, employer-provided

Meal and lodging expenses	Medicare B, when deductible as	Mortgage:	Refund of interest:
Standard meal allowance (Cont.)	medical expense 155	Relief 92	Reported on Form
Areas outside continental	Medicare tax	Mortgage credit certificate	1098 167
U.S 187	Medications:	(MCC)	Treatment of 165
Prorating on partial days of	Deductibility as medical	Mortgage insurance	Seller-financed 115
travel 197	expense	premiums	Mosques (See Churches,
Taking turns paying for meals or	Members of the uniformed	Basis in property not to	temples, etc.; Churches,
entertainment 189	services or Foreign	include	temples, etc.)
Transportation workers 187	Service 113	Mortgage interest credit 269	Motels (See Hotels)
Deduction limits 190	Membership fees (See specific	Carryforward 269	Moth damage:
Medical and dental	type of organization)	Form 8396 163	Not casualty losses 178
expenses 153-158	Mentally incompetent persons	How to claim	Moving expenses 136-140
Adjusted gross income and limit	(See also Disabilities, persons	Recapture	Armed forces, spouses and
of deduction 153	with; Elderly or disabled, credit	Reduced deduction 269	dependents 138
Adopted child 154	for) 10, 56, 85, 86	Mortgages: (See also	Deduction of 136, 139, 140
Alimony payments made to	Signing of return by	Points) 165, 168	Time for 140
cover	court-appointed	Alimony, payments as 141	Distance test
Contributions to cover, not	representative 16	Assistance payments 96,	Double deduction not allowed
deductible as charitable	Metals, precious (See Gold and	163	for same expenses 140
donations	silver; Gold and silver)	Assumption of 100	Nondeductible
Damages including 157	Mexico:	Fees not included in	expenses
Decedent's expenses 40,	Contributions to charitable	basis 101	Outside U.S., move to 136
155	organizations in 170, 173		Qualifying moves within U.S.,
Deduction	Mileage rates (See Standard	Credit certificate (MCC) from state or local	non-military (Figure
Checklist for deductible	mileage rates; Standard	government 163	19-B)
expenses (Table	mileage rates)	Discounted mortgage	Reimbursements
23-1)	Military (See Armed forces;	loan 91	Reporting of
Dependent's expenses 153	Armed forces)	Ending early, treatment of	Retirees or survivors who move
Determination of date	Military personnel:	points	to U.S
paid	Earned Income Credit 258	Federally subsidized mortgage,	Standard mileage rates 1
Form 1040, Schedule A, for	Mineral royalties 95	recapture of tax paid on home	Time test
reporting	Ministers (See Clergy; Clergy)	purchased with 269	When move begins 138
Future expenses, settlement	Miscellaneous	FHA mortgage insurance	MSAs (See Medical savings
including	deductions 207	premiums and VA funding	accounts (MSAs))
Health insurance credit2,	Federal employees buying back	fees, not deductible 168	Municipal bonds 66
Health insurance premiums	sick leave 57	Insurance premiums (See	Museums:
(See Health insurance)	Outplacement agency	Mortgage insurance	Charitable contributions
Included expenses:	fees 51	premiums)	to
Individuals covered 153	Missing children:	Interest:	Musicians and
Meals and lodging related to	Photographs of, included in IRS	Definition	entertainers
receiving medical	publications 3	Form 1098 (interest	Mutual funds 209
care 156, 187	Mistakes (See Errors)	statement) 80, 167	Adjusted basis of
Medical care, defined 153	Modified Accelerated Cost	Refund of 93	shares
Purpose of expenses 153	Recovery System	Interest credit (See Mortgage	Allocated expenses 209
Reimbursements, treatment	(MACRS) 76, 77	interest credit)	Capital gains 70
of 57, 156	Modified adjusted gross income	Interest deduction:	Dividends from 70
Work-related	(MAGI):	Computation for amount	Exempt-interest
Medical devices:	Child tax credit limits 243	deductible (Figure	dividends
Deductibility of	Education credits 250	25-A)	Nonpublicly offered 210
Medical insurance (See Accident	Hope credit250	Sale of home 163	Publicly offered 209
insurance; Health insurance)	IRAs, computation for:	Schedule A (Form 1040) to	Undistributed capital
Medical research organizations:	Effect on deduction if covered	deduct168	gains
Charitable contributions	by employer retirement	Late payment charges,	Credit for tax off
to170	plan (Table 18-1) 126,	deduction of 163	
Medical savings accounts	127	Lender's charges for	N
(MSAs) (See also Archer	Effect on deduction if not	services 167	Name change 15, 49
MSAs) 51	covered by employer retirement plan (Table	More than one borrower (not	Nanny tax (See Domestic help)
Additional tax on 217	18-2)	spouse), reporting of interest	National Housing Act:
Archer MSAs (See Archer	Worksheet 18-1 127	deduction	Mortgage assistance 96,
MSAs)	Lifetime learning credit 250	Preparation costs for notes or	163
Medicare Advantage	Roth IRAs, computation	deeds of trust 167	Native Americans (See Indians)
MSA 39, 41, 98	for133	Prepayment:	
Medical expenses paid for	Phaseout (Table	Allocation of	Negligence penalties 22
decedent from 155	18–3) 134	deduction	Net investment income 167
Medicare (See also Social	Worksheet 18-2 133	Penalty for, deduction	Net operating losses:
security and Medicare	Money market	of	Casualty or theft losses 183 Decedent's deduction 40
taxes)	certificates 61	Points	Refund of carryback 21
Benefits	Money market funds 70	Reported on Form 1098167	New Jersey Nonoccupational
Medical expense	Money orders:	Proceeds used for business or	Disability Benefit
medical expense 155	Payment of tax	investment, deduction	Fund 160
Medicare Advantage MSA (See Medical savings accounts	Penalty if not honored 17	of169	New Jersey Unemployment
(MSAs))	More information (See Tax help)	Refinancing 165	Compensation Fund 160
(11107.107)			Somponication Faila 100

New job, trade, or business:	Nursing homes:	Р	Withholding (See Withholding)
Employment agency	Insurance for care in (See	Paper vs. electronic return (See	Payroll taxes (See Social security
fees	Long-term care insurance	E-file; E-file)	and Medicare taxes;
Job search expenses 208	contracts)	Paperwork Reduction Act of	Withholding)
Travel expenses 208	Meals and lodging, deductible	1980 3	Peace Corps allowances 55
Work-related education	as medical expense 156	Parental responsibility (See	Pell grants:
expenses 204	Nutrition Program for the	. ,	Tuition deduction, effect
	Elderly	Children; Children)	on
New York Nonoccupational	-	Parking fees:	Penalties:
Disability Benefit	Nutritional supplements:	Business-related travel 193	
Fund	Not deductible as medical	Commuting expense 192	Accuracy-related
Nightclubs:	expense 155	Employer-provided fringe	Alimony deduction, failure to
Cover charges, 50% limit on		benefit:	provide social security
deduction 190	0	Exclusion from	number of recipient 143
Nobel Prize 98	0	income	Backup withholding 45
NOL (See Net operating losses)	OASDI 96	Medical-related travel 156	Check not honored 17
Nominees 61, 65	Occupational taxes 208	Sports arena, business-related	Civil penalties
Dividends that belong to	Deduction of:	entertainment subject to 50% limit	Criminal 22
someone else 68, 71	Taxes that are deductible		Deductibility 168, 212
Nonaccountable plans for	(Table 24-1) 161	Parks and recreation facilities: Charitable contributions	Defenses 22
employee	Office rent, deductibility		Estimated tax (See this
reimbursements 196, 197	of	to 170, 171	heading: Underpayment of
Noncapital assets 108	Office, use of home as 208	Parochial school tuition:	estimated tax)
Noncustodial parent 34	Officials:	No charitable	Failure to furnish tax shelter
Nonemployee	Local government 207	deduction	registration number 22
compensation 97	-	Partners and	Failure to include social security
Nonrefundable credits 268	State	partnerships 209	number
Nonresident aliens 9	Offset against debts 11, 17	Capital gains or losses	Failure to pay tax 21
	OID (See Original issue discount	from	Failure to provide social security
Due dates	(OID))	Deceased taxpayer 39	number or TIN:
Estimated tax	Oil, gas, and minerals:	Income	Alimony deduction 143
Form 1040EZ, use of 9	Future production sold 95	Investment interest 167	Home seller and
Individual taxpayer identification	Royalties from 95	Related party	purchaser169
number (ITIN) 15	Schedule C or C-EZ 94	transactions 107	To dividend payers 68
Spouse 15	Sale of property interest 95	Pass-through entities 209	Form 8606 not filed for
Joint returns not	Older taxpayers:	Passive activity 105	nondeductible IRA
available 24		Losses 25, 168	contributions 123, 127
Separated	Credit for the elderly 236	Exception for real estate	Fraud 21, 22
Transfers between spouses	Options 54, 70	professionals 80	Frivolous return 22
when one spouse is	Charitable contributions, date	Investment interest	Interest on 18
nonresident alien 107	of175	and	IRAs130
Standard deduction 150	Ordinary dividends (See	Rental property 79, 80	Early distributions 131
Tuition deduction and 146	Dividends)	Reporting of gains or	Excess contributions 131
Waiver of alien status 55	Ordinary gain108	losses 116	Form 8606 not filed for
Nontaxable combat pay	Ordinary gain and loss (See	Patents:	nondeductible
election	Gains and losses)	Infringement damages 96	contributions 123, 127
Nontaxable payments:	Organ donors:	Royalties	Overstatement of
Credit for the elderly or the	Deductibility of medical	Patronage dividends 71	nondeductible
disabled239	expense 155	Payment of tax 3, 11, 17, 18,	contributions 127
	Original issue discount	20	Required distributions, failure
Nontaxable trades (See Tax-free exchanges; Tax-free	(OID) 65	By check or money order3,	to take
	Adjusted basis and 104	17, 47	Late filing 12, 21
exchanges) Northern Mariana Islands:	Discounted debt	By credit card 3, 13, 17	Exception 21
	instruments 108	By electronic means 18	Late payment 21
Income from 9	Form 1099-OID 48	Credit card 17, 47	Negligence
Not-for-profit activities 96		Electronic Federal Tax	Roth IRAs:
Notary fees	Origination fees (See Points)	Payment System (FETPS) 18 47	Conversion contributions
Not deductible as	Other taxes	(EFTPS) 18, 47 Funds withdrawal 18, 42,	withdrawn in 5-year
interest 167	Out of work	47	period 135
Notes:	Outplacement services 51	Delivery services3, 12	Excess contributions 134
As obligations of	Deduction of agency	Estimated tax 18, 47	Substantial understatement of
individuals109	fees 51	Installment agreements (See	income tax
Discounted 51, 65	Over-the-counter drugs:	Installment agreements)	Tax evasion 22
Received for services 51	Not deductible as medical	Late payment penalties 21	Tips, failure to report 58
Nursery schools (See Child and	expense 155	Payable to "United States	Underpayment of estimated
dependent care credit)	Overpayment of tax (See also	Treasury"	tax 42, 47, 49, 220
Nursing care:	Tax refunds) 17, 37	Vouchers 47	Willful failure to file 22
Employment taxes for worker	Overseas work (See Foreign	Payments	Withholding 44, 45
providing medical care,	employment; Foreign	Disaster relief 96	Pensions (See also Annuities;
deductibility of 155	employment)	Payroll deductions (See Payroll	Railroad retirement benefits;
For healthy baby, not deductible	Overtime pay 44	deductions)	Rollovers) 81-86, 84, 87
as medical expense 155	Oxygen equipment and oxygen:	Charitable contributions via:	457 plans (See Section 457
Wages for, deductibility as	Deductibility as medical	Recordkeeping	deferred compensation plans)
medical expense 155	expense 155	requirements 176	Clergy 54
•	•	•	

Pensions (Cont.)	Per capita taxes:	Main home purchase, special	Scholarship prizes 99
Contributions:	Deductibility of 162	treatment of	Probationary work periods:
Elective deferral	Per diem:	Mortgage ending early 167	Travel expenses during 186
amounts	Allowance or	Paid by seller	Professional license
contribution credit 24,	reimbursement 195, 196, 197	Refinancing	fees 212
269	Charitable organization service,	deduct 168, 169	Professional
Taxation of53	for	Second home	Reputation 212
Cost computation 81	Federal rate 196	Settlement statement shows as	Professionals:
Decedent's unrecovered	High-low rate method to	charged for	Entertainment expenses for
investment in 16	compute 196	mortgage 165	attending association meetings
Definition of 85	Standard meal	Political campaign	Profit-sharing plans:
Disability pensions 55	allowance 187	expenses 211, 212	Form 1099-R 48
Credit for 81	Performing artists 207	Political contributions (See	Lump sums (See Lump-sum
Early distributions:	Business expenses 199	Campaign contributions;	distributions)
Exceptions to tax on 85	Work-related education	Campaign contributions)	Withholding 16, 45
Qualified retirement plans,	expenses 206	Political conventions:	Promissory notes:
exceptions for	Permanent and total	Travel expenses 188	Charitable contributions, date
Tax on	disability 236	Post office employees:	of175
Elderly persons, credit for 81	Personal exemption 28-36,	Rural mail carriers 192	Proof of business
Elective deferral	28	Postponed tax deadlines:	expense
limitation 53	Deceased taxpayer's final	Disaster areas 183	Table 29-2 summary 195
Employer plans:	return 40	Postponement of gain:	Proof of loss
Benefits from previous	Joint return	Sale of home	Property (See Personal property;
employer's plan 126	Limits	Adjusted basis 102	Real estate) 100
Planning services 2	Phaseout 24, 28, 36	Power of attorney 16, 24	Found 98
Rollover to IRA 128	Spouse's exemption 28	Preferred stock:	Stolen 99
Situations in which no	Personal injury suits: Damages from 96	Redeemable at a	Prostheses:
coverage126	Personal interest:	premium	Deductibility of medical
Estimated tax		Premature distributions (See	expense
Excess accumulation, tax on	Not deductible 163, 168	Early withdrawal from deferred interest account; Early	Protective clothing 209
(See also this heading:	Personal property (See also Casualty losses) 181	withdrawal from deferred	Psychiatric care:
Required	As capital assets 108	interest account)	Specially equipped medical
distributions) 84, 85	Rental income from 94	Prepaid:	centers, deductibility of
Foreign employment contributions 82	Taxes (See Personal property	Insurance 61	expense
Form 1099-R 48	taxes)	Preparer's fee:	Public assistance
General Rule for nonqualified	Theft of (See Theft losses)	Deductible amount 209	benefits 95
plans and qualified plans for	Personal property taxes:	Preparers of tax returns 16	Public debt:
recipients over 75	Car taxes	Prepayment:	Gifts to reduce 18
years 82	Deduction of	Insurance premiums:	Public parks and recreation
Hardship distributions 84	Schedule A, C, E, or F (Form	Deductibility as medical	facilities:
Inherited pensions 98	1040)	expense	Charitable contributions
Joint returns 83	Taxes: (See Personal property	Mortgage interest (See	to 170, 171
Loans from plan 81	taxes)	Mortgages)	Public transportation passes,
Lump-sum distributions (See	Persons with disabilities (See	Rent paid in advance 72	employer-provided 53
also Lump-sum	Disabilities, persons with;	Prescription medicines:	Public utilities (See Utilities)
distributions) 83	Disabilities, persons with)	Deductibility as medical	Publication 1244:
Military (See Armed forces)	Photographs:	expense	Daily record of tips (Form
Multiple pension plan	Casualty or theft loss	Presidential Election Campaign	1244)
benefits 81, 83 Partly taxable payments 81	claims	Fund 15	Reporting tips to
Planning services 2	Physician certification 236	Presidentially declared	employer 58 Publication 584:
Reporting of	Physician's statement 236	disasters (See Disaster relief)	
Required distributions:	Veterans	Prevention of cruelty to children	Casualty and theft losses, workbook for 178
At age 70½ 85	Place for filing	or animals organizations:	Publication 78:
Excise tax for failure to take	Placed-in-service date 78	Charitable contributions	List of qualified organizations for
minimum	Plants and trees:	Price reduced after	charitable
distributions 85	Cost of, when casualty or theft	purchase 92	contributions 170
Form 5329 for failure to	loss involved 178, 180	Principal residence (See Home;	Publications (See Tax help)
receive required	Plastic surgery:	Home)	Puerto Rico:
minimum,	Not deductible as medical expense when	Privacy Act and paperwork	Residents of 9
State insurer delinquency	cosmetic	reduction information 3	Pulitzer Prize 98
proceedings preventing minimum	Points	Private delivery services3,	Punitive damages:
distributions 85	Basis in property not to	12	As income 96
State and local government	include101	Private schools:	
employees (See Section 457	Definition	Charitable deduction for	
deferred compensation plans)	Excess points	tuition	Q
Unrecovered investment	Form 1098 reporting 167	Prizes and awards (See also	Qualified dividends 69, 71
in211	Guide to determine if points	Bonuses) 44, 50, 98	Qualified domestic relations
Withholding 16, 45, 81, 84	deductible in year paid	Exclusion from income 50	orders (QDROs):
Pentagon attacks (See Terrorist	(Figure 25-B) 165	Pulitzer, Nobel, and similar	Rollover of retirement plan
attacks; Terrorist attacks)	Limits on deduction 167	prizes 98	distribution
5			

Qualified education expenses:	Itemized charges for services	Period of retention 19, 195	Work-related education
Education credits 247-250	not deductible 162	Tip income 58	expenses 205
Work-related education,	Points 165	Travel expenses 186, 193	Reinvestment plans:
business	Progressive deterioration, not	Work-related education	Dividends used for 69
deduction 204-205	casualty loss 178	expenses 206	Related party
Qualified individuals:	Real estate-related items not	Recovery of amounts	transactions
Under age 65 and retired on	deductible161	previously deducted:	Indirect transactions 107
permanent and total	Rental (See Rental income and	Itemized deductions 93	Like-kind exchanges 106,
disability	expenses)	Mortgage interest refund 93	107
Qualified plans: (See Retirement	Settlement fees 100	Over multiple years 93	Multiple property sales or
plans)	Taxes (See Real estate taxes)	Stolen property, adjustment of	trades
Qualified student loan (See	Transfer taxes 162	theft loss	Relief fund
Student loan interest deduction)	Real estate investment trusts	Tax refunds 93	contributions 212
Qualified tuition	(REITs):	Red Cross:	Relief funds (See also Disaster
	Dividends from 70	Blood donations not	relief) 181
programs	Undistributed capital	deductible 171, 174	Religious organizations (See
	gains	Charitable contributions	also Churches, temples, etc.;
Filing requirements (Table 1-3)	Credit for tax on 70, 271	to 170, 171	Clergy) 9, 54, 170, 171,
Qualifying person:	Real estate taxes:	Redeemable ground rent:	172
	Alimony deduction for, when	Deduction as mortgage	Charitable contributions
Child and dependent care	home owned as tenants in	interest	to 170, 171
credit 226	common	Redemption of bonds 105	50% limit on
	Assessments (See Local	State and local bonds, before	deduction 175
R	assessments)	maturity108	Written statement not
	Basis of property and 100	*	needed
Raffles	When not reimbursed by	Redemption of stock 105	Remainder interest, sale
No charitable deduction for	property seller 101	Refinancing:	of115
tickets 171, 174	Cooperative housing (See	Fees for, not part of property	Rental income and
Railroad retirement benefits	Cooperative housing)	basis	expenses
(See also Excess withholding	deduction of	Points	•
credit)81, 87-90, 268	List of deductible taxes (Table	Refund of expenses (See name	Advance rent
Deductions related to 90	24-1)	of benefit; name of benefit)	for
Employer retirement plans	Schedule A, C, E, or F (Form	Refundable credits 268, 270	Capitalized costs
different from 126	1040)	Refunds 217	Change of property to rental
Equivalent tier 1 (social security	Refund, treatment of 161	Mortgage interest, treatment	use 73, 104
equivalent benefit	Taxes (See Real estate taxes)	of	Depreciation method 77
(SSEB)) 87, 99	Rebates (See Refunds)	Taxes (See Tax refunds)	Cooperative apartments,
Estimated tax	Recapture:	Tuition refunds 147	deduction for rented unit
Form RRB-1099 48, 87	Alimony	Regulated investment	depreciation
Income	Reporting on Form	companies:	Deductions 72, 75
Joint returns	1040 143	Undistributed capital gains,	Losses that exceed passive
Lump-sum election	Credits 10, 270	credit for tax on 271	income 79, 80
Married filing separately 24, 88	Filing requirements (Table	Reimbursement (See also Per	No deduction greater than
Repayment of benefits 88	1-3)	diem; Recovery of amounts	basis 76
Reporting of	New markets credit, filing	previously deducted) 93,	Depreciation (See also
	requirements (Table	195, 196, 197, 199	Depreciation) 72, 75
Withholding 45	1-3)	Accountable plans, definition	Depreciation:
Not tax deductible 162	Taxes	of195	Special depreciation
Withholding for	Recharacterization:	Allocation of	allowance 77
S .	IRA contributions 129	Casualty losses 180	Dwelling unit not used as
Railroad retirement tax (RRTA)	Recording fees:	Employee business	home 75
(See also Excess withholding credit)	Basis to include 100	expenses 44, 50, 190	Dwelling unit used as
Railroad Unemployment	Recordkeeping:	Gain from casualty or theft	home
Insurance Act 57	Gambling	loss	Capital gains
Real estate (See also Vacation	General requirements 207	Health insurance,	exclusion
`	Sale of home	reimbursement in later	Computation of income and
homes; Mortgages) 74, 75, 163	Savings bonds used for	year157 Medical and dental	expenses
As noncapital assets108	education		Days used for repairs and
Basis100	Recordkeeping	expenses	maintenance
Canceled business debt,	requirements	23-A)	Determining if used as
treatment of 92	Business travel	Mileage (See Standard mileage	home
Casualty loss	expenses 186, 193 Charitable	rates)	Division of expenses 75 Donation of use of
Closing costs	contributions 170, 176	Personal expenses 195	
Cooperative (See Cooperative	Copies of returns 19	Received after deducting	property
housing)	Destroyed records 194	loss181	use
Definition of	Documentary evidence 193	Returning excess for business	Limit for rental losses 79
Division of real estate	Electronic records of tips 58	expenses 44, 197	Main home
taxes	Form W-2	Tax year of inclusion for	determination 74
Fair market value	Gambling	insurance	Rented for 15 days or
(FMV)	Incomplete records 194	reimbursement 181	more
Form 1099-S to report sale	Meal expenses:	Theft losses 180	Rented for fewer than 15
proceeds 116, 161	Actual cost 187	Travel advances 197	days 72, 74, 75
Holding period, determination	Standard meal	Types of 180	Shared equity financing
of110	allowance 187	Unclaimed	agreement

Rental income and expenses	Repossession of home 112	Definition of	Revenue stamps:
(Cont.)	Requests for information from	Disability pensions 55	Basis to include 100
Equipment rental for rental	IRS19	Credit for 81	Revolving charge accounts:
property 73	Required minimum	Early distributions:	Finance charges, not
Expenses paid by tenant 72	distributions (See Individual	Exceptions to tax on 85	deductible168
Fair rental price	retirement arrangements (IRAs;	Tax on 84	Rewards
Home possession before final	Individual retirement	Elderly persons, credit	Rhode Island Temporary
settlement, rent not	arrangements (IRAs; Pensions)	for 81	Disability Benefit
deductible as interest)	Elective deferral	Fund 160
Improvements	_ '	limitation 53	Robbery:
Defined	Rescue squad members:	Employer plans:	Losses due to 178
Depreciation treatment	Life insurance proceeds when	Benefits from previous	Rollovers 84, 128
of 77	death in line of duty 93	employer's plan 126	Beneficiaries,
Increase due to higher real	Research expenses:	Planning services 2	restrictions
estate taxes 162	College professor 208	Rollover to IRA 128	Definition of
Deductibility (Table	Reservists: Deduction for transportation	Situations in which no coverage 126	Direct rollovers 84 Eligible distributions 84
24-1) 161	expense191	Estimated tax	Excess due to incorrect rollover
Insurance premiums paid in	IRAs126	Excess accumulation, tax on	information
advance 73	Residency:	(See also this heading:	From 403 plan to IRA 128
Local assessments 73	Dependency exemption	Required	From employer's plan to
Losses from rental real estate	test 29	distributions) 84, 85	IRA128
activities	Home outside U.S. (See	Foreign employment	From IRA to IRA 128
Not-rented-for-profit	Citizens outside U.S.)	contributions 82	From IRA to Roth IRA 134
property	Main home, defined 111	Form 1099-R 48	From Roth IRA to Roth
Part of property rented 73	Resident aliens:	General Rule for nonqualified	IRA134
Personal property rental 94	Earned Income Credit 255	and qualified plans for	From section 457 plan to
Personal use of property	Estimated tax 46	recipients over 75	IRA128
including vacation	IRA distributions, withholding	years 82	From SIMPLE IRA to Roth
home	from	Hardship distributions 84	IRA134
Allocation of	Social security number	Inherited pensions 98	Gain from publicly traded
expenses 72	(SSN)	IRAs (See Individual retirement	securities
Pre-rental expenses 72	Spouse treated as 25	arrangements (IRAs))	Inherited IRAs
Property or services received	Resorts:	Joint return	Married filing separately 24
instead of money 72	Travel expenses when incidental business	Keogh plans 81	Nontaxable amounts 84
Purchaser's payment of rent,	activities 188	Loans from plan	Partial rollovers 128
not included in property	Restaurant employees:	Lump-sum distributions (See also Lump-sum	Qualified domestic relations
basis	Tips (See Tip income)	distributions)	orders for distribution of
Repairs	Retail installment contracts:	Military (See Armed forces)	retirement plan funds 84
Sale of rental property 72	Finance charges, not	Multiple pension plan	Reporting:
Schedule E for reporting	deductible	benefits 81, 83	From employer's plan to
of 80	Retail inventory 108	Partly taxable payments 81	IRA129
Section 179 election not	Retention of records (See	Planning services 2	IRA to IRA128
permitted 76	Recordkeeping requirements)	Reporting of 83	Retirement bond
Security deposits 72	Retired Senior Volunteer	Required distributions 85	redemption
Self-employment tax, when	Program 55	At age 701/2 85	Taxability
applicable80	Retirees (See also Retirement	Excise tax for failure to take	Time limits (60-day
Tax return preparation 73	plans) 81	minimum	rule)
Tax shelters and at-risk	Armed forces:	distributions 85	Treatment of
rules	Taxable income 55	Form 5329 for failure to	Waiting period
Time to report	Withholding 42	receive required minimum	between 128
Travel expenses associated	Retirement of bonds 105,	retirement plan	Withholding tax 84
with management and maintenance 73	109	distributions 85 State insurer delinguency	Roth IRAs: (See also
Vacant rental property 72	Rollover of amount	proceedings preventing	Rollovers) 133-135, 134
Reorganizations, corporate:	redeemed	minimum	Age:
Nontaxable trade of	Retirement planning services	distributions 85	Distributions after age
stock	Retirement plans (See also	Roth IRAs (See Roth IRAs)	59½
Repairs:	Annuities; Railroad retirement	Section 457 plans (See Section	No limit for contributions
Basis, effect on 100, 101	benefits; Rollovers; Roth	457 deferred compensation	No required distribution
Cost of, when casualty or theft	IRAs) 24, 81, 84, 87	plans)	age
loss involved 179	457 plans (See Section 457	State and local government	Compensation, defined 133
Rental expenses 72	deferred compensation plans)	employees (See Section 457	Contribution limits 133
Repayment:	Clergy	deferred compensation plans)	Age 50 or older,
Amount previously included in	Contributions 53	Withholding 16, 45, 81, 84	\$3,500
income 211	Credit for (See Retirement	Retirement savings contribution	Under age 50,
Repayments:	savings contribution credit)	credit	\$3,000
Social security benefits 88,	Elective deferral	Adjusted gross income	Contributions
94 Unemployment	amounts 1	limit	Credit for
compensation 95	Taxation of	Limit on	No deduction for 123, 133
Reporting:	Decedent's unrecovered	Returns, tax (See Tax returns;	Roth IRA only 133
Rollovers 129	investment in 16	Tax returns)	Time to make 134
		- /	

Roth IRAs:	Interest paid to seller, reporting	S corporation income 93	Joint owners, reporting of
Contributions (Cont.)	of	K-1, Form 1041 60	dividends 68
To traditional IRA for same	Jointly owned home 112	R of Form 1040 237	Nontaxable trades 106
year 124, 133	Land 111	X:	Options 54, 70
Conversion 2, 134	Main home, defined 111	Tax rates for single	Preferred stock, redeemable at
Definition of	More than one home 111	persons 23	a premium 70
Distributions:	Sold in 2-year period 114	Y-1:	Redemption of stock 105
Qualified	Option to buy111	Tax rates for married filing	Reinvestment plan, dividends
distributions 134	Period of ownership and	jointly 23	used for 69
Effect of modified AGI on	_ use	Y-2:	Rollover of gain from publicly
contributions (Table	Points paid by seller 167	Tax rates for married filing	traded securities 110
18-3)	Postponed gain from 102	separately 24	Sale expenses, how to adjust
Establishing account 133	Recordkeeping	Z:	for 116
Excess contributions 134	Reporting of gain 2, 115	Tax rates for head of	Short-term gains and
Failed conversions and	Seller-financed	household filing 25	losses 116
recharacterizations 129,	mortgage115	Schedules 1-3 (Form 1040A)	Stock appreciation rights 51
134	Selling price	(See Form 1040; Form 1040A)	Stock rights:
Inherited IRAs 41	Settlement fees or closing	Schedules A-F, R, SE (Form	As capital assets 108
IRA transfer to 128, 129	costs 112	1040) (See Form 1040)	Dividends as 70
Modified adjusted gross income	Trading homes	Scholarships and	Holding period, determination
(MAGI) 133	Transfer to spouse 112,	fellowships 10	of110
Computation (Worksheet	114	Earned income	Worthless
18-2)	Undeducted points 111	including 150	Surrender of stock 105
Phaseout (Table	Sale of property105-110	Exclusion from gross	Tax-exempt:
18–3) 134	Adjusted basis105	income 99	Home equity loan proceeds
Penalties	Amount realized 105	Teaching or research	invested in 165
Conversion contributions	Basis other than cost 106	fellowships99	Interest incurred to produce
withdrawn in 5-year	Business property that has	Tuition deduction, effect	income from 167
period	undergone change of	on	Interest to purchase or carry,
Excess contributions 134	use	Scientific organizations:	not deductible 168
Spousal contributions 133	Cash payment106	Charitable contributions	Tenants by the entirety owning,
Taxability	Debt payoff included in 106	to	reporting of dividends 68
Withdrawals	Definition of	Scrip dividends	Tenants in common owning,
Excess contributions 134	Fair market value		reporting of dividends 68
Not taxable 123, 134	(FMV) 106	Second homes (See Vacation	Worthless securities 105
	Figuring gain or loss 105	homes)	Security deposits:
Rounding off dollars 16	Form 1099-B 105	Second mortgages:	Rental property, for 72
Royalties 94	Like-kind exchanges 106	Interest 163	
RRTA tax (See also Excess	Like-kind exchanges 106 Personal items 99	Section 1202 exclusion:	Self-employed persons: (See
RRTA tax (See also Excess withholding credit) 268	Personal items	Section 1202 exclusion: Capital gains or losses	Self-employed persons: (See also Self-employment
RRTA tax (See also Excess	Personal items	Section 1202 exclusion: Capital gains or losses under118	Self-employed persons: (See also Self-employment tax)162
RRTA tax (See also Excess withholding credit) 268	Personal items	Section 1202 exclusion: Capital gains or losses	Self-employed persons: (See also Self-employment tax)
RRTA tax (See also Excess withholding credit) 268 Rural mail carriers 192	Personal items	Section 1202 exclusion: Capital gains or losses under118	Self-employed persons: (See also Self-employment tax)
RRTA tax (See also Excess withholding credit) 268 Rural mail carriers 192 S	Personal items	Section 1202 exclusion: Capital gains or losses under	Self-employed persons: (See also Self-employment tax)
RRTA tax (See also Excess withholding credit) 268 Rural mail carriers 192 S S corporations 209	Personal items	Section 1202 exclusion: Capital gains or losses under	Self-employed persons: (See also Self-employment tax)
RRTA tax (See also Excess withholding credit)	Personal items	Section 1202 exclusion: Capital gains or losses under	Self-employed persons: (See also Self-employment tax)
RRTA tax (See also Excess withholding credit) 268 Rural mail carriers 192 S S corporations 209	Personal items	Section 1202 exclusion: Capital gains or losses under	Self-employed persons: (See also Self-employment tax)
RRTA tax (See also Excess withholding credit)	Personal items	Section 1202 exclusion: Capital gains or losses under	Self-employed persons: (See also Self-employment tax)
RRTA tax (See also Excess withholding credit)	Personal items 99 Redemption of stock 105 Rental property that has undergone change of use 104 Transfers between spouses 107 Sales and exchanges: Bonds 65	Section 1202 exclusion: Capital gains or losses under	Self-employed persons: (See also Self-employment tax)
RRTA tax (See also Excess withholding credit)	Personal items 99 Redemption of stock 105 Rental property that has undergone change of use 104 Transfers between spouses 107 Sales and exchanges: Bonds 65 Sales tax:	Section 1202 exclusion: Capital gains or losses under	Self-employed persons: (See also Self-employment tax)
RRTA tax (See also Excess withholding credit)	Personal items	Section 1202 exclusion: Capital gains or losses under	Self-employed persons: (See also Self-employment tax)
RRTA tax (See also Excess withholding credit) 268 Rural mail carriers 192 S S corporations 209 Capital gains or losses from 117 Related party transactions 107 Shareholders 93	Personal items	Section 1202 exclusion: Capital gains or losses under	Self-employed persons: (See also Self-employment tax)
RRTA tax (See also Excess withholding credit) 268 Rural mail carriers 192 S S corporations 209 Capital gains or losses from 117 Related party transactions 107 Shareholders 93 Deceased taxpayer's	Personal items	Section 1202 exclusion: Capital gains or losses under	Self-employed persons: (See also Self-employment tax)
RRTA tax (See also Excess withholding credit) 268 Rural mail carriers 192 S S corporations 209 Capital gains or losses from 117 Related party transactions 107 Shareholders 93 Deceased taxpayer's income 39	Personal items 99 Redemption of stock 105 Rental property that has undergone change of use 104 Transfers between spouses 107 Sales and exchanges: Bonds 65 Sales tax: Basis to include 100 Car purchase 193 Deductibility of (Table 24-1) 161	Section 1202 exclusion: Capital gains or losses under	Self-employed persons: (See also Self-employment tax)
RRTA tax (See also Excess withholding credit) 268 Rural mail carriers 192 S S corporations 209 Capital gains or losses from 117 Related party transactions 107 Shareholders 93 Deceased taxpayer's income 39 Investment interest 167	Personal items 99 Redemption of stock 105 Rental property that has undergone change of use 104 Transfers between spouses 107 Sales and exchanges: Bonds 65 Sales tax: Basis to include 100 Car purchase 193 Deductibility of (Table 24-1) 161 Sales to related persons, exception 115	Section 1202 exclusion: Capital gains or losses under	Self-employed persons: (See also Self-employment tax)
S 268 Rural mail carriers 192 S 209 Capital gains or losses from 117 Related party transactions 107 Shareholders 93 Deceased taxpayer's income 39 Investment interest 167 Safe deposit box 210	Personal items 99 Redemption of stock 105 Rental property that has undergone change of use 104 Transfers between spouses 107 Sales and exchanges: Bonds 65 Sales tax: Basis to include 100 Car purchase 193 Deductibility of (Table 24-1) 161 Sales to related persons,	Section 1202 exclusion: Capital gains or losses under	Self-employed persons: (See also Self-employment tax)
S S corporations 209 Capital gains or losses from 117 Related party transactions 107 Shareholders 93 Deceased taxpayer's income 39 Investment interest 167 Safe deposit box 210 Salaries (See Wages and salaries)	Personal items 99 Redemption of stock 105 Rental property that has undergone change of use 104 Transfers between spouses 107 Sales and exchanges: Bonds 65 Sales tax: Basis to include 100 Car purchase 193 Deductibility of (Table 24-1) 161 Sales to related persons, exception 115 Salvation Army (See Charitable contributions)	Section 1202 exclusion: Capital gains or losses under	Self-employed persons: (See also Self-employment tax)
RRTA tax (See also Excess withholding credit) 268 Rural mail carriers 192 S S corporations 209 Capital gains or losses from 117 Related party transactions 107 Shareholders 93 Deceased taxpayer's income 39 Investment interest 167 Safe deposit box 210 Salaries (See Wages and salaries) Sale of home (See also Moving	Personal items	Section 1202 exclusion: Capital gains or losses under	Self-employed persons: (See also Self-employment tax)
RRTA tax (See also Excess withholding credit) 268 Rural mail carriers 192 S S corporations 209 Capital gains or losses from 117 Related party transactions 107 Shareholders 93 Deceased taxpayer's income 39 Investment interest 167 Safe deposit box 210 Salaries (See Wages and salaries; Wages and salaries) Sale of home (See also Moving expenses; Real estate) 80,	Personal items 99 Redemption of stock 105 Rental property that has undergone change of use 104 Transfers between spouses 107 Sales and exchanges: Bonds 65 Sales tax: Basis to include 100 Car purchase 193 Deductibility of (Table 24-1) 161 Sales to related persons, exception 115 Salvation Army (See Charitable contributions) Saturday, deadline falling on 47	Section 1202 exclusion: Capital gains or losses under	Self-employed persons: (See also Self-employment tax)
RRTA tax (See also Excess withholding credit) 268 Rural mail carriers 192 S S corporations 209 Capital gains or losses from 117 Related party transactions 107 Shareholders 93 Deceased taxpayer's income 39 Investment interest 167 Safe deposit box 210 Salaries (See Wages and salaries) Sale of home (See also Moving expenses; Real estate) 80, 99, 111-115, 136	Personal items 99 Redemption of stock 105 Rental property that has undergone change of use 104 Transfers between spouses 107 Sales and exchanges: Bonds 65 Sales tax: Basis to include 100 Car purchase 193 Deductibility of (Table 24-1) 161 Sales to related persons, exception 115 Salvation Army (See Charitable contributions) Saturday, deadline falling on 47 Savings:	Section 1202 exclusion: Capital gains or losses under	Self-employed persons: (See also Self-employment tax)
RRTA tax (See also Excess withholding credit)	Personal items 99 Redemption of stock 105 Rental property that has undergone change of use 104 Transfers between spouses 107 Sales and exchanges: Bonds 65 Sales tax: Basis to include 100 Car purchase 193 Deductibility of (Table 24-1) 161 Sales to related persons, exception 115 Salvation Army (See Charitable contributions) Saturday, deadline falling on 47 Savings: Bonds 62, 67	Section 1202 exclusion: Capital gains or losses under 118 Section 1244 stock: Losses on 109 Section 1250 gains: 3 le of real property subject to to 118 Section 179 deductions: 4 logistment to basis for 101 Car expenses 193 Section 179 election: Rental property, not permitted 76 Section 457 deferred compensation plans 81 Early distributions from 85 Required distributions 85 Rollovers: To IRAs 128 Section 72(m)(5) 217 Securities (See also Brokers; 200	Self-employed persons: (See also Self-employment tax)
RRTA tax (See also Excess withholding credit)	Personal items 99 Redemption of stock 105 Rental property that has undergone change of use 104 Transfers between spouses 107 Sales and exchanges: Bonds 65 Sales tax: Basis to include 100 Car purchase 193 Deductibility of (Table 24-1) 161 Sales to related persons, exception 115 Salvation Army (See Charitable contributions) Saturday, deadline falling on 47 Savings: Bonds 62, 67 Bonds 62, 67 Bonds used for	Section 1202 exclusion: Capital gains or losses under	Self-employed persons: (See also Self-employment tax)
RRTA tax (See also Excess withholding credit)	Personal items 99 Redemption of stock 105 Rental property that has undergone change of use 104 Transfers between spouses 107 Sales and exchanges: Bonds 65 Sales tax: Basis to include 100 Car purchase 193 Deductibility of (Table 24-1) 161 Sales to related persons, exception 115 Salvation Army (See Charitable contributions) Saturday, deadline falling on 47 Savings: Bonds 62, 67 Bonds used for education 64	Section 1202 exclusion: Capital gains or losses under	Self-employed persons: (See also Self-employment tax)
RRTA tax (See also Excess withholding credit)	Personal items 99 Redemption of stock 105 Rental property that has undergone change of use 104 Transfers between spouses 107 Sales and exchanges: Bonds 65 Sales tax: Basis to include 100 Car purchase 193 Deductibility of (Table 24-1) 161 Sales to related persons, exception 115 Salvation Army (See Charitable contributions) 47 Savings: Bonds 62, 67 Bonds used for education 64 Certificate 61, 66	Section 1202 exclusion: Capital gains or losses under	Self-employed persons: (See also Self-employment tax)
RRTA tax (See also Excess withholding credit)	Personal items 99 Redemption of stock 105 Rental property that has undergone change of use 104 Transfers between spouses 107 Sales and exchanges: Bonds 65 Sales tax: Basis to include 100 Car purchase 193 Deductibility of (Table 24-1) 161 Sales to related persons, exception 115 Salvation Army (See Charitable contributions) 3 Saturday, deadline falling on 47 Savings: Bonds 62, 67 Bonds used for education 64 Certificate 61, 66 Schedule (See Form 1040; Form	Section 1202 exclusion: Capital gains or losses under 118 Section 1244 stock: Losses on 109 Section 1250 gains: Sale of real property subject to 118 Section 179 deductions: Adjustment to basis for 101 Car expenses 193 Section 179 election: Rental property, not permitted 76 Section 457 deferred compensation plans 81 Early distributions from 85 Required distributions 85 Rollovers: To IRAs 128 Section 72(m)(5) 217 Securities (See also Brokers; Capital gains; Dividends) 14, 68, 116 Adjusted basis for 104 As capital assets 108	Self-employed persons: (See also Self-employment tax)
RRTA tax (<i>See also</i> Excess withholding credit)	Personal items 99 Redemption of stock 105 Rental property that has undergone change of use 104 Transfers between spouses 107 Sales and exchanges: Bonds 65 Sales tax: Basis to include 100 Car purchase 193 Deductibility of (Table 24-1) 161 Sales to related persons, exception 115 Salvation Army (See Charitable contributions) Saturday, deadline falling on 47 Savings: Bonds 62, 67 Bonds used for education 64 Certificate 61, 66 Schedule (See Form 1040; Form 1040)	Section 1202 exclusion: Capital gains or losses under	Self-employed persons: (See also Self-employment tax)
RRTA tax (<i>See also</i> Excess withholding credit)	Personal items 99 Redemption of stock 105 Rental property that has undergone change of use 104 Transfers between spouses 107 Sales and exchanges: 800ds Bonds 65 Sales tax: 8asis to include 100 Car purchase 193 Deductibility of (Table 24-1) 161 Sales to related persons, exception 115 Salvation Army (See Charitable contributions) Saturday, deadline falling on 47 Savings: Bonds 62, 67 Bonds used for education 64 Certificate 61, 66 Schedule (See Form 1040; Form 1040) 2 of Form 1040A 232	Section 1202 exclusion: Capital gains or losses under	Self-employed persons: (See also Self-employment tax)
RRTA tax (<i>See also</i> Excess withholding credit)	Personal items 99 Redemption of stock 105 Rental property that has undergone change of use 104 Transfers between spouses 107 Sales and exchanges: Bonds 65 Basis to include 100 Car purchase 193 Deductibility of (Table 24-1) 161 Sales to related persons, exception 115 Salvation Army (See Charitable contributions) Saturday, deadline falling on 47 Savings: Bonds 62, 67 Bonds used for education 64 Certificate 61, 66 Schedule (See Form 1040; Form 1040) 2 of Form 1040A 232 3 of Form 1040A 237	Section 1202 exclusion: Capital gains or losses under	Self-employed persons: (See also Self-employment tax)
RRTA tax (See also Excess withholding credit)	Personal items 99 Redemption of stock 105 Rental property that has undergone change of use 104 Transfers between spouses 107 Sales and exchanges: Bonds 65 Basis to include 100 Car purchase 193 Deductibility of (Table 24-1) 161 Sales to related persons, exception 115 Salvation Army (See Charitable contributions) Saturday, deadline falling on 47 Savings: Bonds 62, 67 Bonds used for education 64 Certificate 61, 66 Schedule (See Form 1040; Form 1040) 2 of Form 1040A 232 3 of Form 1040A 237 Form 1040, A-F, R, SE (See	Section 1202 exclusion: Capital gains or losses under	Self-employed persons: (See also Self-employment tax)
RRTA tax (See also Excess withholding credit)	Personal items 99 Redemption of stock 105 Rental property that has undergone change of use 104 Transfers between spouses 107 Sales and exchanges: Bonds 65 Basis to include 100 Car purchase 193 Deductibility of (Table 24-1) 161 Sales to related persons, exception 115 Salvation Army (See Charitable contributions) Saturday, deadline falling on 47 Savings: Bonds 62, 67 Bonds used for education 64 Certificate 61, 66 Schedule (See Form 1040; Form 1040) 20 2 of Form 1040A 232 3 of Form 1040, A-F, R, SE (See Form 1040)	Section 1202 exclusion: Capital gains or losses under	Self-employed persons: (See also Self-employment tax)
RRTA tax (See also Excess withholding credit) 268 Rural mail carriers 192 S S corporations 209 Capital gains or losses from 117 Related party transactions 107 Shareholders 93 Deceased taxpayer's income 39 Investment interest 167 Safe deposit box 210 Salaries (See Wages and salaries) 210 Sale of home (See also Moving expenses; Real estate) 80, 99, 111-115, 136 Abandonment 112 Adjusted basis 112 Amount realized 111 Basis 112 Capital gains exclusion 113 Division of real estate taxes 160 Employer, payment by 111 Federal subsidy, recapture of 115 Foreclosure or 115	Personal items 99 Redemption of stock 105 Rental property that has undergone change of use 104 Transfers between spouses 107 Sales and exchanges: Bonds 65 Basis to include 100 100 Car purchase 193 Deductibility of (Table 24-1) 161 Sales to related persons, exception 115 Salvation Army (See Charitable contributions) 5aturday, deadline falling on 47 Savings: Bonds 62, 67 Bonds used for education 64 64 Certificate 61, 66 Schedule (See Form 1040; Form 1040) 232 3 of Form 1040A 237 Form 1040, A-F, R, SE (See Form 1040) Form 1040A Form 1040A, 1, Part I 66	Section 1202 exclusion: Capital gains or losses under	Self-employed persons: (See also Self-employment tax)
RRTA tax (See also Excess withholding credit) 268 Rural mail carriers 192 S S corporations 209 Capital gains or losses from 117 Related party transactions 107 Shareholders 93 Deceased taxpayer's income 39 Investment interest 167 Safe deposit box 210 Salaries (See Wages and salaries) Sale of home (See also Moving expenses; Real estate) 80, 99, 111-115, 136 Abandonment 112 Adjusted basis 112 Amount realized 111 Basis 112 Capital gains exclusion 113 Division of real estate taxes 160 Employer, payment by 111 Federal subsidy, recapture of 115 Foreclosure or repossession 112	Personal items 99 Redemption of stock 105 Rental property that has undergone change of use 104 Transfers between spouses 107 Sales and exchanges: Bonds 65 Sales tax: Basis to include 100 Car purchase 193 Deductibility of (Table 24-1) 161 Sales to related persons, exception 115 Salvation Army (See Charitable contributions) Saturday, deadline falling on 47 Savings: Bonds used for education 64 Gerificate 61, 66 Schedule (See Form 1040; Form 1040) 2 of Form 1040A 232 3 of Form 1040A 232 3 of Form 1040A 237 Form 1040, A-F, R, SE (See Form 1040) Form 1040A Form 1040A 66 K-1: K-1: 66 K-1: K-1: 66 K-1: K-1: A A K-1 K-1: A A K-1 A K-1 A K-1 A K-1 A K-1 A A K-1 A A A A A	Section 1202 exclusion: Capital gains or losses under	Self-employed persons: (See also Self-employment tax)
RRTA tax (See also Excess withholding credit)	Personal items 99 Redemption of stock 105 Rental property that has undergone change of use 104 Transfers between spouses 107 Sales and exchanges: Bonds 65 Sales tax: Basis to include 100 Car purchase 193 Deductibility of (Table 24-1) 161 Sales to related persons, exception 115 Salvation Army (See Charitable contributions) Saturday, deadline falling on 47 Savings: Bonds 62, 67 Bonds used for education 64 Certificate 61, 66 Schedule (See Form 1040, Form 1040) 2 of Form 1040A 232 3 of Form 1040A 237 Form 1040, A-F, R, SE (See Form 1040) Form 1040A, 1, Part I 66 K-1: Beneficiaries receiving	Section 1202 exclusion: Capital gains or losses under	Self-employed persons: (See also Self-employment tax)
RRTA tax (See also Excess withholding credit) 268 Rural mail carriers 192 S S corporations 209 Capital gains or losses from 117 Related party transactions 107 Shareholders 93 Deceased taxpayer's income 39 Investment interest 167 Safe deposit box 210 Salaries (See Wages and salaries) 210 Sale of home (See also Moving expenses; Real estate) 80, 99, 111-115, 136 Abandonment 112 Adjusted basis 112 Amount realized 111 Basis 112 Capital gains exclusion 113 Division of real estate taxes 160 Employer, payment by 111 Federal subsidy, recapture of 115 Foreclosure or repossession 112 Form 1099-S 111 Gain or loss, figuring of 111	Personal items 99 Redemption of stock 105 Rental property that has undergone change of use 104 Transfers between spouses 107 Sales and exchanges: Bonds 65 Sales tax: Basis to include 100 Car purchase 193 Deductibility of (Table 24-1) 161 Sales to related persons, exception 115 Salvation Army (See Charitable contributions) Saturday, deadline falling on 47 Savings: Bonds 62, 67 Bonds used for education 64 Certificate 61, 66 Schedule (See Form 1040; Form 1040) 204 232 3 of Form 1040A 232 3 of Form 1040A 237 Form 1040) Form 1040A 237 Form 1040A 237 Form 1040A Form 1040A 237 Form 1040A 230 Form 1040A 230 Form 1040A 230 Form 1040A 230 Form 1040A 230	Section 1202 exclusion: Capital gains or losses under	Self-employed persons: (See also Self-employment tax)
RRTA tax (See also Excess withholding credit)	Personal items 99 Redemption of stock 105 Rental property that has undergone change of use 104 Transfers between spouses 107 Sales and exchanges: Bonds 65 Sales tax: Basis to include 100 Car purchase 193 Deductibility of (Table 24-1) 161 Sales to related persons, exception 115 Salvation Army (See Charitable contributions) Saturday, deadline falling on 47 Savings: Bonds 62, 67 Bonds used for education 64 Certificate 61, 66 Schedule (See Form 1040, Form 1040) 2 of Form 1040A 232 3 of Form 1040A 237 Form 1040, A-F, R, SE (See Form 1040) Form 1040A, 1, Part I 66 K-1: Beneficiaries receiving	Section 1202 exclusion: Capital gains or losses under	Self-employed persons: (See also Self-employment tax)

Seller-financed	Sale or trade of property held 1	Social security benefits 87,	Stamp taxes:
mortgages115	year or less 109	90	Real estate transactions
Seminars:	Sick leave:	Deductions related to 90	and162
Investment-related 212	Cash payments for unused	Dependency exemption support	Stamps (See Collectibles)
Senior Companion	leave 155	test	Standard deduction 150,
Program 55	Federal employees buying	Employer retirement plans	152
Separate returns (See Married	back 57	different from 126	2004 changes 1
filing separately; Married filing	Sick pay:	Estimated tax 88	Age 65 or older 150
separately)	FECA payments 57	Foreign employer 54	Chart for filing status (Table
Separated taxpayers 23	Income 51	Form SSA-1042S for	22-2) 152
Dependent support test 34	Railroad Unemployment	nonresident aliens 87	Amount
	. ,	Form SSA-1099 48, 87	Blind persons
Chart (Figure 3-B) 34	Insurance Act 57	Group-term life insurance, taxes	Chart for filing status (Table
Post-1984 divorce decree or	Withholding 44	owed on	22-2)
separation	Signatures	Income 10	
agreement 34	Agent, use of 16	IRAs for recipients of	Changing from itemized to
Filing status 24, 25	E-file Forms 8453 and 8453-OL	benefits	standard deduction (or vice
IRAs125	for signature		versa)
Medical and dental expenses of	requirements11	Joint returns 90	Comparison with itemized
children of 154	Joint returns 24	Lump-sum election 88	deduction amount 151
Mortgage interest 163	Spouse died during	Married filing separately 24,	Defined
Nonresident alien	year 38	88	Dependents
spouse	Mentally incompetent 16	Paid by employer 51	Worksheet (Table
Personal exemption 28		Repayment of benefits 88,	22-3)
•	Parent for child	94	Final return of
Separation agreements:	Physically disabled 16	Repayments 210	decedent 150
Defined for purposes of	Self-Select PIN acting as	Reporting of 88	Increase in
alimony 141	electronic signature 11	Taxability of 87, 88	Married filing separately:
SEPs (See Simplified employee	Silver (See Gold and silver; Gold	Tips, taxes owed on 11	Chart (Table 22-1) 152
pensions (SEPs))	and silver)	Withholding for 45, 88	One spouse has
Series EE and E savings bonds	SIMPLE plans:	Not deductible 162	itemized 150
(See U.S. savings	Contribution limits 1	Social security number	Married taxpayers (Table
bonds) 62	Rollover to Roth IRA 134	(SSN)	22-1)
Series HH and H savings			Not allowed in certain
bonds 62	Simplified employee pensions	Correspondence with IRS,	
Series I savings bonds 62	(SEPs):	include SSN	situations
_	IRAs as	Dependents	Purpose of
Service Center	Simplified Method:	Exception	Single taxpayers (Table
addresses 19	Computation of taxable	Failure to include	22-1) 152
Service charges 210	annuity 83	_ penalty 15	Standard deduction for
Credit card payment of	Worksheet 83	Form SS-5 to request	2004
taxes 17	Single taxpayers:	number 15	Standard meal
Deductibility of 168	Charitable contributions to, no	Nonresident alien	allowance 186, 187, 196
Employer treating as wages for	deduction for 171, 173	spouse 15	Amount of
tip income 58		Resident aliens 15	Areas outside continental
Service Corps of Retired	Filing requirements 8	Social Security Numbers	U.S
Executives (SCORE) 55	Filing status	(SSNs)	Prorating on partial days of
	Form 1040EZ, use of 9, 23	Alimony recipient's number	travel 197
Services:	Gross income filing	required143	Standard mileage rates 192
No charitable deduction for	requirements (Table	Child's	2004 rates 1
value of	1-1) 8		
Property received for 102		Number to be obtained at	
Settlement date of securities	Standard deduction (Table	Number to be obtained at	Business-related miles 184,
	Standard deduction (Table 22-1)	birth	Business-related miles 184, 192
transaction110	22-1) 152	birth	Business-related miles 184, 192 Car expenses
	22-1) 152 Tax rates (Schedule X) 23	birth	Business-related miles 184, 192 Car expenses
transaction	22-1)	birth	Business-related miles 184, 192 Car expenses 192 Charitable organization service, auto use for 173
transaction	22-1)	birth	Business-related miles 184, 192 Car expenses 192 Charitable organization service, auto use for 173 Medical reasons for use of
transaction	22-1) 152 Tax rates (Schedule X) 23 Small businesses: Capital gains or losses from stock of 118	birth	Business-related miles 184, 192 Car expenses 192 Charitable organization service, auto use for 173
transaction	22-1) 152 Tax rates (Schedule X) 23 Small businesses: Capital gains or losses from stock of 118 Keogh plans 81	birth	Business-related miles 184, 192 Car expenses 192 Charitable organization service, auto use for 173 Medical reasons for use of
transaction 110 Settlement fees: Real property transactions 100 Sale of home 112 Severance pay 51	22-1) 152 Tax rates (Schedule X) 23 Small businesses: Capital gains or losses from stock of 118 Keogh plans 81 Losses on stock of 109	birth	Business-related miles 184, 192 Car expenses 192 Charitable organization service, auto use for 173 Medical reasons for use of car 153, 156
transaction 110 Settlement fees: Real property transactions 100 Sale of home 112 Severance pay 51 Accrued leave payment 51	22-1) 152 Tax rates (Schedule X) 23 Small businesses: Capital gains or losses from stock of 118 Keogh plans 81	birth	Business-related miles 184, 192 Car expenses 192 Charitable organization service, auto use for 173 Medical reasons for use of car 153, 156 Not allowed
transaction 110 Settlement fees: Real property transactions 100 Sale of home 112 Severance pay 51	22-1) 152 Tax rates (Schedule X) 23 Small businesses: Capital gains or losses from stock of 118 Keogh plans 81 Losses on stock of 109	birth	Business-related miles 184, 192 Car expenses 192 Charitable organization service, auto use for 173 Medical reasons for use of car 153, 156 Not allowed 192 Work-related education 202, 205
transaction 110 Settlement fees: Real property transactions 100 Sale of home 112 Severance pay 51 Accrued leave payment 51	22-1) 152 Tax rates (Schedule X) 23 Small businesses: Capital gains or losses from stock of 118 118 Keogh plans 81 Losses on stock of 109 Smallpox vaccine	birth	Business-related miles 184, 192 Car expenses 192 Charitable organization service, auto use for 173 Medical reasons for use of car 153, 156 Not allowed 192 Work-related education 202, 205 State:
transaction 110 Settlement fees: Real property transactions 100 Sale of home 112 Severance pay 51 Accrued leave payment 51 Outplacement services 51	22-1) 152 Tax rates (Schedule X) 23 Small businesses: Capital gains or losses from stock of 118 118 Keogh plans 81 Losses on stock of 109 Smallpox vaccine injuries 91 Smoking cessation programs:	birth	Business-related miles 184, 192 Car expenses 192 Charitable organization service, auto use for 173 Medical reasons for use of car 153, 156 Not allowed 192 Work-related education 202, 205 State: Obligations, interest on 66
transaction 110 Settlement fees: Real property transactions 100 Sale of home 112 Severance pay 51 Accrued leave payment 51 Outplacement services 51 Shipping:	22-1) 152 Tax rates (Schedule X) 23 Small businesses: Capital gains or losses from stock of 118 Keogh plans 81 Losses on stock of 109 Smallpox vaccine injuries 91 Smoking cessation programs: Deductibility as medical	birth	Business-related miles 184, 192 Car expenses 192 Charitable organization service, auto use for 173 Medical reasons for use of car 153, 156 Not allowed 192 Work-related education 202, 205 State: Obligations, interest on 66 Officials 207, 211
transaction 110 Settlement fees: Real property transactions 100 Sale of home 112 Severance pay 51 Accrued leave payment 51 Outplacement services 51 Shipping: Business-related travel expense 186	22-1) 152 Tax rates (Schedule X) 23 Small businesses: Capital gains or losses from stock of 118 Keogh plans 81 Losses on stock of 109 Smallpox vaccine injuries 91 Smoking cessation programs: Deductibility as medical expense 155	birth	Business-related miles 184, 192 Car expenses 192 Charitable organization service, auto use for 173 Medical reasons for use of car 153, 156 Not allowed 192 Work-related education 202, 205 State: Obligations, interest on 66 Officials 207, 211 State bar associations:
transaction 110 Settlement fees: Real property transactions 100 Sale of home 112 Severance pay 51 Accrued leave payment 51 Outplacement services 51 Shipping: Business-related travel expense 186 Shipwrecks:	22-1) 152 Tax rates (Schedule X) 23 Small businesses: Capital gains or losses from stock of 118 Keogh plans 81 Losses on stock of 109 Smallpox vaccine injuries 91 Smoking cessation programs: Deductibility as medical expense 155 Social clubs:	birth	Business-related miles 184, 192 Car expenses
transaction 110 Settlement fees: Real property transactions 100 Sale of home 112 Severance pay 51 Accrued leave payment 51 Outplacement services 51 Shipping: Business-related travel expense expense 186 Shipwrecks: Casualty loss due to 178	22-1)	birth	Business-related miles 184, 192 Car expenses
transaction 110 Settlement fees: Real property transactions 100 Sale of home 112 Severance pay 51 Accrued leave payment 51 Outplacement services 51 Shipping: Business-related travel expense Expense 186 Shipwrecks: Casualty loss due to 178 Short tax year:	22-1)	birth	Business-related miles
transaction	22-1)	birth	Business-related miles
transaction 110 Settlement fees: Real property transactions 100 Sale of home 112 Severance pay 51 Accrued leave payment 51 Outplacement services 51 Shipping: Business-related travel expense expense 186 Shipwrecks: Casualty loss due to 178 Short tax year: Change in annual accounting period 150	22-1)	birth	Business-related miles
transaction 110 Settlement fees: Real property transactions 100 Sale of home 112 Severance pay 51 Accrued leave payment 51 Outplacement services 51 Shipping: Business-related travel expense expense 186 Shipwrecks: Casualty loss due to 178 Short tax year: Change in annual accounting period 150 Short-term debt instruments:	22-1) 152 Tax rates (Schedule X) 23 Small businesses: Capital gains or losses from stock of 118 Keogh plans 81 Losses on stock of 109 Smallpox vaccine injuries 91 Smoking cessation programs: Deductibility as medical expense Deductibility as medical expense 155 Social clubs: Contributions to, no charitable deduction for 171 Dues: Not entertainment expenses 189	birth	Business-related miles
transaction	22-1) 152 Tax rates (Schedule X) 23 Small businesses: Capital gains or losses from stock of 118 Keogh plans 81 Losses on stock of 109 Smallpox vaccine injuries 91 Smoking cessation programs: Deductibility as medical expense Deductibility as medical expense 155 Social clubs: Contributions to, no charitable deduction for 171 Dues: Not entertainment expenses 189 Social security and Medicare	birth	Business-related miles
transaction 110 Settlement fees: Real property transactions 100 Sale of home 112 Severance pay 51 Accrued leave payment 51 Outplacement services 51 Shipping: Business-related travel expense 186 Shipwrecks: Casualty loss due to 178 Short tax year: Change in annual accounting period 150 Short-term debt instruments: Government obligations 108	22-1)	birth	Business-related miles
transaction	22-1)	birth	Business-related miles
transaction 110 Settlement fees: Real property transactions 100 Sale of home 112 Severance pay 51 Accrued leave payment 51 Outplacement services 51 Shipping: Business-related travel expense 186 Shipwrecks: Casualty loss due to 178 Short tax year: Change in annual accounting period 150 Short-term debt instruments: Government obligations 108	22-1)	birth	Business-related miles
transaction 110 Settlement fees: Real property transactions 100 Sale of home 112 Severance pay 51 Accrued leave payment 51 Outplacement services 51 Shipping: Business-related travel expense 186 Shipwrecks: Casualty loss due to 178 Short tax year: Change in annual accounting period 150 Short-term debt instruments: Government obligations 108 Ordinary gain 108	22-1)	birth	Business-related miles
transaction 110 Settlement fees: Real property transactions 100 Sale of home 112 Severance pay 51 Accrued leave payment 51 Outplacement services 51 Shipping: Business-related travel expense 186 Shipwrecks: Casualty loss due to 178 Short tax year: Change in annual accounting period 150 Short-term debt instruments: Government obligations 108 Ordinary gain 108 Short-term gains and	22-1) 152 Tax rates (Schedule X) 23 Small businesses: Capital gains or losses from stock of 118 Keogh plans 81 Losses on stock of 109 Smallpox vaccine injuries 91 Smoking cessation programs: Deductibility as medical expense Deductibility as medical expense 155 Social clubs: Contributions to, no charitable deduction for 171 Dues: Not entertainment expenses 189 Social security and Medicare taxes (See also Excess withholding credit) 217, 232, 268	birth	Business-related miles

State or local governments: Employees: (Cont.)	Claiming	Rollovers by 84 Tax (See Estate tax)	Modified AGI, effect on deduction if not covered by
Unemployment	allowed	Synagogues (See Churches,	retirement plan at work
compensation95	Eligible educational	temples, etc.; Churches,	(Table 18-2) 126
Fee-basis officials:	institution	temples, etc.)	Roth IRAs, effect of modified
Business expenses of199	Eligible student 145 Expenses of		AGI on contributions (Table 18-3)
Work-related education	dependent 146	T	Roth IRAs, modified AGI
expenses 206	Features of (Table	Tables and figures:	(Worksheet 18-2) 133
Income taxes (See State or	21-1)	Adjusted basis, examples of	Interest deductions, forms to
local income taxes)	Married filing separately 24	(Table 14-1)	use (Table 25-1) 169
State or local income taxes: Deduction of	Qualified student	Alimony requirements (instruments executed after	Meal expenses and 50% limit (Figure 29-A)190
List of deductible taxes (Table	loan 144	1984) (Table 20-1) 142	Medical and dental expenses:
24-1) 161	Worksheet 146	Capital gain rates (Table	Checklist for deductible
Schedule A (Form	Interest, defined 144	17-1) 117	expense (Table
1040) 162 Electronic returns filed with	Student claimed as exemption on tax return of another	Car expenses, reporting of (Table 29-3)	23-1)
federal11	person146	Casualty and theft losses:	algorithm (Figure
Exception to deduction 159	Students	Deduction limits for personal	23-A) 157
Federal changes, effect	Credit (See Education credits)	property (Table	Mortgage deduction (Figure
on	Dependency exemption test	27-1)	25-A)
Form W-2 to show withheld taxes	(See also Dependents) 30	take (Table 27-2) 183	Moving expenses: Distance test (Figure
Interest on, not	Exemption from	Charitable contributions,	19-A)
deductible168	withholding 44	deductibility of (Table	Qualifying moves within U.S.,
Itemized deductions 151	Foreign students 29, 172	27-1)	non-military (Figure
Joint state and local returns but federal returns filed	Loans (See Student loans) Scholarships (See Scholarships	Inclusion on parent's return	19-B)
separately	and fellowships)	(Figure 33-A) 220	Time test (Table 19–1)
Married filing	Tuition deduction (See Tuition)	Investment income more than	Points, to determine if
separately159	Tuition programs, qualified (See	\$1,600, reporting of (Figure	deductible in year paid
Refunds, treatment of 93,	Qualified tuition programs) Work-related education (See	33-B)	(Figure 25-B) 165
159, 160 Statute of limitations:	Work-related education (See	Divorced taxpayers, support	Roth IRA and modified adjusted
Claim for refund 17	Substantial gainful	test chart (Figure	gross income (MAGI) phaseout (Table
Claim for refunds 20	activity 236	3-B) 34	18–3)
Statutory employees 195	Substitute forms 14	Exemptions, chart summarizing claims (Figure	Standard deduction:
Stock appreciation	Suggestions for	3-A)	Chart for most taxpayers
rights	publication 4 Sunday, deadline falling	Education credits:	(Table 22-1) 152 Chart for people 65 and over
Stock bonus plans 45 Stock certificates:	on 47	Can you claim (Figure	or blind (Table
Charitable contributions, date	Supplemental wages 44	37-A)	22-2)
of175	Supplies:	Comparison chart (Table 37-1)	Worksheet for dependents
Stock options 54, 70	Regularly used or consumed in	Entertainment expenses:	(Table 22-3) 152 Student loan interest deduction
Stockholders (See also	ordinary course of trade or business108	50% limit (Figure	(Table 21-1)144
Securities)	Support test for	29-A)	Tax returns:
Stockholders' meeting	dependents 30	Proof of (Table 29-2) 195 Reporting of (Table	Due dates (Table 1-5) 12
expenses	Armed forces	29-3)	Steps to prepare (Table
Stocks (See Dividends;	Child's wages used for own	Estimated tax, who must make	1-6)
Securities)	support	payments (Figure	24-1)
Stolen funds:	child of	5–A)	Travel and transportation
Reporting of	Chart (Figure 3-B) 34	Dependents (Table	expenses:
losses; Theft losses) 99	Foster care payments and	1-2) 9	Examples of deductible
Stop-smoking programs:	expenses	Gross income levels (Table	expenses (Table 29-1) 186
Deductibility as medical	payments 30	1-1) 8 Other situations requiring	Local transportation (Figure
expense	State-provided support 30	filing (Table 1-3) 11	29-B) 191
Storms (See also Disaster relief)	Tax exempt income 30	Gift expenses:	Proof of (Table 29-2) 195
Casualty loss due to 178	Total support	Proof of (Table 29-2) 195	Reporting of (Table 29-3)
Straddles:	Surveys: Property basis to	Reporting of (Table 29-3)	Tuition deduction (Table
Interest from	include	Head of household, qualifying	21-2) 146
Straight line method of	Surviving spouse:	person (Table 2-1) 27	Claiming dependent's
depreciation	Annuity	Individual retirement	expenses (Table
Strike benefits 99 Student loans:	Filing status	arrangements (IRAs): Figuring modified AGI	21-3)
Cancellation of debt 92	Gross income filing	(Worksheet 18-1) 127	contributions (Table
Interest deduction 10, 144,	requirements (Table	Modified AGI, effect on	27-2)172
163, 168	1-1)	deduction if covered by	Work-related education (Figure
Academic period 145 Amount of deduction 146	Life insurance proceeds paid to 92	retirement plan at work (Table 18-1)126	29-A)
, and an adduction 140		(145.6 10 1)	200

Tau Caumaalina fan tha	Tour matures / Con also Dun datas:	Fatimenta d (Coo Fatimenta d tou)	Towards (Coa Dantal income and
Tax Counseling for the	Tax returns (See also Due dates;	Estimated (See Estimated tax)	Tenants (See Rental income and
Elderly	Joint Returns; Signatures) 12, 16, 24	Excise (See Excise taxes)	expenses)
Tax credits (See Credits; Credits)	Aliens 9	Federal income taxes, not deductible 162	By the entirety
Tax evasion	Amended (See also Form	Foreign taxes	In common
Tax figured by IRS 217	1040X) 20, 152	Income tax. deduction	Tenants by the entirety: Alimony, no deduction for taxes
Tax help	Attachments to returns 16	of	and insurance paid on home
Download from Web 4	Child 16	General sales taxes (See	owned as141
Phone 4, 287	Copies of 19	General sales taxes)	Dividends, reporting of 68
Tax Counseling for the	Dating of	Gift taxes 162	Real estate taxes, allocation
Elderly12	Deceased taxpayer (See Final	How to figure 216	when filing
Volunteer counseling (Volunteer	return for decedent)	Income taxes, deduction	separately161
Income Tax Assistance	Estate tax return 37	of 159	Tenants in common:
program) 12, 55	Filing of (See also Filing	Indian tribal government taxes,	Alimony deduction for taxes and
Web site of IRS 4, 287	requirements)	deduction of	insurance paid on home
Tax preference items 217	Free preparation help 12	Inheritance tax	owned as 141
Tax rates:	How to file	Kiddie tax (See Children,	Dividends, reporting of 68
Head of household filing	Joint returns (See Joint	subheading: Investment income of child under age 14)	Terminal illness:
(Schedule Z)	Returns)	Nanny tax (See Domestic help)	Accelerated payment of life
Married filing jointly (Schedule	Mailing of	Not deductible162	insurance proceeds (See
Y-1)	Paid preparer 16	Personal property taxes:	Accelerated death benefits)
Married filing separately (Schedule Y-2)24	Payment with17	Car taxes 193	Viatical settlements 93
Single person filing (Schedule	Phone number to be	Deduction of	Termite damage:
X) 23	included2	Real estate taxes (See Real	Not casualty losses 178
Tax refunds:	Preparation fees 209	estate taxes)	Terrorist attacks:
Agreement with IRS extending	Private delivery services 3,	Sales tax	Casualty loss due to 178
assessment period, claim	Request copy of, Form	Withholding 42	Disability payments for injuries
based on	4506	Taxis:	from, tax exclusion 85, 86
Bad debts 21	Request transcript of, Form	Business-related travel	Disability pensions for federal
Business tax credit	4506-T 19	expense 186	employees 56
carrybacks 21	Steps to prepare (Table	Standard mileage rate not	Victims of, tax relief 2
Cashing check	1-6)	allowed	Theft losses 178-183, 209,
Check's expiration date 17	Third party designee 3, 16	Taxpayer Advocate 287	210
Claim for	Transcript of	Taxpayer Assistance	\$100 Rule 182
Limitations period 20	Who must file 7, 8, 9	Center 3	Adjusted basis in
Litigation21	Tax shelters:	Taxpayer identification number	property 101, 102, 179
Danasa d tarras and 27 00		/TINI\.	
Deceased taxpayer 37, 38	Penalty for failure to furnish	(TIN): Adoption (ATIN) 15	Amount of loss
Direct deposit	registration number 22	Adoption (ATIN) 15	Amount of loss 179 Appraisals 179, 180
Direct deposit	registration number 22 Rental property and at-risk	Adoption (ATIN)	Amount of loss 179
Direct deposit	registration number 22 Rental property and at-risk rules 80	Adoption (ATIN)	Amount of loss
Direct deposit	registration number 22 Rental property and at-risk rules 80 Tax year (See also Accounting	Adoption (ATIN)	Amount of loss
Direct deposit	registration number	Adoption (ATIN)	Amount of loss
Direct deposit	registration number 22 Rental property and at-risk rules	Adoption (ATIN)	Amount of loss
Direct deposit	registration number	Adoption (ATIN)	Amount of loss
Direct deposit	registration number 22 Rental property and at-risk rules	Adoption (ATIN)	Amount of loss
Direct deposit	registration number	Adoption (ATIN)	Amount of loss
Direct deposit 17 Erroneous refunds 20 Federal income tax 93 Financially disabled 21 Foreign tax paid or accrued 21 General rules 11 Injured spouse claim 21 Inquiries 11 Interest on 19, 21, 61	registration number	Adoption (ATIN)	Amount of loss
Direct deposit 17 Erroneous refunds 20 Federal income tax 93 Financially disabled 21 Foreign tax paid or accrued 21 General rules 11 Injured spouse claim 21 Inquiries 11 Interest on 19, 21, 61 Late filed returns 3, 20	registration number	Adoption (ATIN)	Amount of loss
Direct deposit 17 Erroneous refunds 20 Federal income tax 93 Financially disabled 21 Foreign tax paid or accrued 21 General rules 11 Injured spouse claim 21 Inquiries 11 Interest on 19, 21, 61 Late filed returns 3, 20 Less than \$1 17	registration number	Adoption (ATIN)	Amount of loss
Direct deposit 17 Erroneous refunds 20 Federal income tax 93 Financially disabled 21 Foreign tax paid or accrued 21 General rules 11 Injured spouse claim 21 Inquiries 11 Interest on 19, 21, 61 Late filed returns 3, 20 Less than \$1 17 Limits 20	registration number	Adoption (ATIN)	Amount of loss
Direct deposit 17 Erroneous refunds 20 Federal income tax 93 Financially disabled 21 Foreign tax paid or accrued 21 General rules 11 Injured spouse claim 21 Inquiries 11 Interest on 19, 21, 61 Late filed returns 3, 20 Less than \$1 17 Limits 20 Exceptions 21	registration number	Adoption (ATIN)	Amount of loss
Direct deposit 17 Erroneous refunds 20 Federal income tax 93 Financially disabled 21 Foreign tax paid or accrued 21 General rules 11 Injured spouse claim 21 Inquiries 11 Interest on 19, 21, 61 Late filed returns 3, 20 Less than \$1 17 Limits 20 Exceptions 21 More or less than	registration number	Adoption (ATIN)	Amount of loss
Direct deposit 17 Erroneous refunds 20 Federal income tax 93 Financially disabled 21 Foreign tax paid or 2 accrued 21 General rules 11 Injured spouse claim 21 Inquiries 11 Interest on 19, 21, 61 Late filed returns 3, 20 Less than \$1 17 Limits 20 Exceptions 21 More or less than 20 Expected 17	registration number	Adoption (ATIN)	Amount of loss
Direct deposit 17 Erroneous refunds 20 Federal income tax 93 Financially disabled 21 Foreign tax paid or 2 accrued 21 General rules 11 Injured spouse claim 21 Inquiries 11 Interest on 19, 21, 61 Late filed returns 3, 20 Less than \$1 17 Limits 20 Exceptions 21 More or less than 20 Exceptions 21 Net operating loss	registration number	Adoption (ATIN)	Amount of loss
Direct deposit 17 Erroneous refunds 20 Federal income tax 93 Financially disabled 21 Foreign tax paid or 2 accrued 21 General rules 11 Injured spouse claim 21 Inquiries 11 Interest on 19, 21, 61 Late filed returns 3, 20 Less than \$1 17 Limits 20 Exceptions 21 More or less than 20 Expected 17	registration number	Adoption (ATIN)	Amount of loss
Direct deposit 17 Erroneous refunds 20 Federal income tax 93 Financially disabled 21 Foreign tax paid or 21 accrued 21 General rules 11 Injured spouse claim 21 Inquiries 11 Interest on 19, 21, 61 Late filed returns 3, 20 Less than \$1 17 Limits 20 Exceptions 21 More or less than expected expected 17 Net operating loss carryback Coffset:	registration number	Adoption (ATIN)	Amount of loss
Direct deposit 17 Erroneous refunds 20 Federal income tax 93 Financially disabled 21 Foreign tax paid or 21 accrued 21 General rules 11 Injured spouse claim 21 Inquiries 11 Interest on 19, 21, 61 Late filed returns 3, 20 Less than \$1 17 Limits 20 Exceptions 21 More or less than expected expected 17 Net operating loss carryback 21	registration number	Adoption (ATIN)	Amount of loss
Direct deposit 17 Erroneous refunds 20 Federal income tax 93 Financially disabled 21 Foreign tax paid or 21 accrued 21 General rules 11 Injured spouse claim 21 Inquiries 11 Interest on 19, 21, 61 Late filed returns 3, 20 Less than \$1 17 Limits 20 Exceptions 21 More or less than expected expected 17 Net operating loss carryback Coffset: Against debts 11, 17	registration number	Adoption (ATIN)	Amount of loss
Direct deposit 17 Erroneous refunds 20 Federal income tax 93 Financially disabled 21 Foreign tax paid or 21 accrued 21 General rules 11 Injured spouse claim 21 Inquiries 11 Interest on 19, 21, 61 Late filed returns 3, 20 Less than \$1 17 Limits 20 Exceptions 21 More or less than expected expected 17 Net operating loss carryback carryback 21 Offset: Against debts 11, 17 Against next year's tax 17, 47 Past-due 11, 20	registration number	Adoption (ATIN)	Amount of loss
Direct deposit 17 Erroneous refunds 20 Federal income tax 93 Financially disabled 21 Foreign tax paid or 21 accrued 21 General rules 11 Injured spouse claim 21 Inquiries 11 Interest on 19, 21, 61 Late filed returns 3, 20 Less than \$1 17 Limits 20 Exceptions 21 More or less than expected expected 17 Net operating loss carryback carryback 21 Offset: Against debts 11, 17 Against next year's tax 17, 47 Past-due 11, 20 Real estate taxes, treatment	registration number	Adoption (ATIN)	Amount of loss
Direct deposit 17 Erroneous refunds 20 Federal income tax 93 Financially disabled 21 Foreign tax paid or 21 accrued 21 General rules 11 Injured spouse claim 21 Inquiries 11 Interest on 19, 21, 61 Late filed returns 3, 20 Less than \$1 17 Limits 20 Exceptions 21 More or less than expected expected 17 Net operating loss 21 Offset: Against debts 21 Against next year's tax 17, 47 Past-due 11, 20 Real estate taxes, treatment of 161	registration number	Adoption (ATIN)	Amount of loss
Direct deposit 17 Erroneous refunds 20 Federal income tax 93 Financially disabled 21 Foreign tax paid or 21 accrued 21 General rules 11 Injured spouse claim 21 Inquiries 11 Interest on 19, 21, 61 Late filed returns 3, 20 Less than \$1 17 Limits 20 Exceptions 21 More or less than expected expected 17 Net operating loss 21 Offset: Against debts 21 Against next year's tax 17, 47 Past-due 11, 20 Real estate taxes, treatment of 161 Reduced 21	registration number	Adoption (ATIN)	Amount of loss
Direct deposit 17 Erroneous refunds 20 Federal income tax 93 Financially disabled 21 Foreign tax paid or 21 accrued 21 General rules 11 Injured spouse claim 21 Inquiries 11 Interest on 19, 21, 61 Late filed returns 3, 20 Less than \$1 17 Limits 20 Exceptions 21 More or less than expected expected 17 Net operating loss 21 Offset: Against debts 21 Against next year's tax 17, 47 Past-due 11, 20 Real estate taxes, treatment of 161 Reduced 21 State and local income tax	registration number	Adoption (ATIN)	Amount of loss
Direct deposit 17 Erroneous refunds 20 Federal income tax 93 Financially disabled 21 Foreign tax paid or 21 accrued 21 General rules 11 Injured spouse claim 21 Inquiries 11 Interest on 19, 21, 61 Late filed returns 3, 20 Less than \$1 17 Limits 20 Exceptions 21 More or less than expected expected 17 Net operating loss 21 Offset: Against debts 11, 17 Against next year's 11, 17 Against next year's 11, 20 Real estate taxes, treatment of 161 Reduced 21 State and local income tax refunds 93, 159, 160	registration number	Adoption (ATIN)	Amount of loss
Direct deposit 17 Erroneous refunds 20 Federal income tax 93 Financially disabled 21 Foreign tax paid or 21 accrued 21 General rules 11 Injured spouse claim 21 Inquiries 11 Interest on 19, 21, 61 Late filed returns 3, 20 Less than \$1 17 Limits 20 Exceptions 21 More or less than expected 17 Net operating loss carryback 21 Offset: Against debts 11, 17 Against next year's tax 17, 47 Past-due 11, 20 Real estate taxes, treatment of 161 Reduced 21 State and local income tax refunds 93, 159, 160 State liability, effect on 21	registration number	Adoption (ATIN)	Amount of loss
Direct deposit 17 Erroneous refunds 20 Federal income tax 93 Financially disabled 21 Foreign tax paid or 21 accrued 21 General rules 11 Injured spouse claim 21 Inquiries 11 Interest on 19, 21, 61 Late filed returns 3, 20 Less than \$1 17 Limits 20 Exceptions 21 More or less than expected expected 17 Net operating loss carryback carryback 21 Offset: Against debts 11, 17 Against next year's 12 tax 17, 47 Past-due 11, 20 Real estate taxes, treatment of 161 Reduced 21 State and local income tax refunds 93, 159, 160 State liability, effect on 21 Withholding 9 </td <td>registration number</td> <td>Adoption (ATIN)</td> <td>Amount of loss</td>	registration number	Adoption (ATIN)	Amount of loss
Direct deposit 17 Erroneous refunds 20 Federal income tax 93 Financially disabled 21 Foreign tax paid or 21 accrued 21 General rules 11 Injured spouse claim 21 Inquiries 11 Interest on 19, 21, 61 Late filed returns 3, 20 Less than \$1 17 Limits 20 Exceptions 21 More or less than expected 17 Net operating loss carryback 21 Offset: Against debts 11, 17 Against next year's tax 17, 47 Past-due 11, 20 Real estate taxes, treatment of 161 Reduced 21 State and local income tax refunds 93, 159, 160 State liability, effect on 21	registration number	Adoption (ATIN)	Amount of loss
Direct deposit 17 Erroneous refunds 20 Federal income tax 93 Financially disabled 21 Foreign tax paid or 21 accrued 21 General rules 11 Injured spouse claim 21 Inquiries 11 Interest on 19, 21, 61 Late filed returns 3, 20 Less than \$1 17 Limits 20 Exceptions 21 More or less than expected expected 17 Net operating loss carryback carryback 21 Offset: Against debts 11, 17 Against next year's 11, 20 Real estate taxes, treatment of 161 Reduced 21 State and local income tax refunds 21 State liability, effect on 21 Withholding 9 Worthless securities 21 Claim for refund 105	registration number	Adoption (ATIN)	Amount of loss
Direct deposit 17 Erroneous refunds 20 Federal income tax 93 Financially disabled 21 Foreign tax paid or 21 accrued 21 General rules 11 Injured spouse claim 21 Inquiries 11 Interest on 19, 21, 61 Late filed returns 3, 20 Less than \$1 17 Limits 20 Exceptions 21 More or less than expected expected 17 Net operating loss carryback carryback 21 Offset: Against debts 11, 17 Against next year's 11, 20 Real estate taxes, treatment of 161 Reduced 21 State and local income tax refunds 21 Withholding 9 Worthless securities 21	registration number	Adoption (ATIN)	Amount of loss

Tickets (See Entertainment	Form 9924 for	Commuting expenses 191	Work rolated
Tickets (See Entertainment expenses; Entertainment	Form 8824 for		Work-related education 202, 204, 205
expenses)	reporting	Employer-provided commuter vehicle	Traveling salespersons:
Tip expense:	transferred 103, 106	Conventions	Deduction of expenses 195
Business meal or entertainment	Like-kind exchanges 102,	Delegates, deduction of	Tax home, determination
activity, 50% deduction	106	unreimbursed	of
limit	Nontaxable	amount 172	Treasury bills, notes, and
Business travel	exchanges 102, 106	Deductible expenses 186	bonds 65
expense 186, 187	Holding period, determination	Examples of (Table	Treasury Inspector General:
Tip income	of110	29-1) 186	Telephone number to report
Allocated tips 44, 59	Partially nontaxable	Definition of	anonymously fraud or
Daily record of tips 58	exchange 103, 106	Employer-provided	misconduct of IRS
Electronic tip record 58	Reporting of	vehicles 52	employee 3
Form 4070A for daily	Taxable exchange,	Estimates of	Treasury notes
records	defined	Expenses paid for	Treaties:
Noncash tips 58, 59	Trade-in of car	others 213	Foreign charitable
Penalty for failure to	Trading date of securities	Federal crime investigators or	organizations, contributions
report	transaction	prosecutors 186	to170
Reporting on tax return 59	Traditional IRAs (See Individual	Form 2106 or 2106-EZ, how to	Trees and plants:
Reporting tips to	retirement arrangements (IRAs;	fill out198	Cost of, when casualty or theft
employer 58	Individual retirement	Fringe benefits 53	loss involved 178, 180
Failure to report to	arrangements (IRAs))	Getting from home to temporary	Trust beneficiaries:
employer 11, 58)	workplace when multiple	Dividends received by 68
Form 4070 for 58	Traffic violations:	regular workplaces 191	Losses of trust 97
Service charges paid by	Fines not deductible 193	Going home on days off from	Receiving income from
employer as wages 58	Transfer taxes:	temporary	trust 97, 98
Social security and Medicare		assignment 186	Rollover restrictions 84
tax:	Property basis to	Going to business meeting	Trustees:
Employer reporting for	include	away from regular	Administrative fees 210
purposes of 58	Real estate transactions	workplace	IRA210
Filing requirements (Table	and	Going to family home 184	IRAs:
1-3)11	Transit passes53	Indefinite assignment 186	Fees
Uncollected11	Transportation expenses (See	Job search expenses 98	Notification of
Tip Rate Determination and	Travel and transportation	Medical purposes, for 155,	recharacterization 129
Education Program 59	expenses; Travel and	156	Transfer from trustee to
Tip-splitting or tip-pooling	transportation expenses)	Mileage rates (See Standard	trustee 128, 134
arrangements 58	Transportation workers:	mileage rates)	Trusts (See also Trust
Uncollected taxes 59	Meal expenses 187	New employment 208	beneficiaries) 68, 97, 217
Withholding 44, 58	Deduction limits 190	No main place of business or	Grantor trusts 97
Employee contributing	Form 2106 or 2106-EZ, how	work	Income 97
to59	to complete 199	Nonaccountable plans,	Child beneficiary 223
Underwithholding 44, 59	Travel and transportation	definition of	Investment interest 167
Title insurance:	expenses 184-189,	Parking fees:	Related party transactions with
Property basis to	191-193	Business-related travel	fiduciaries107
include	Advances 195, 197	Commuting expense 192	TTY/TDD information 287
	Allocation of types of	Employer-provided fringe	Tubal ligation:
Title to property:	costs 186, 195	benefit53	Deductibility as medical
Abstract fees, property basis to	Bona fide business	Medical-related	expense 155
include	purpose186	travel	Tuition (See also Hope
Attorneys' fees:	Business associates 186	Probationary work	credit)
Property basis to	Business travel 186	periods	Alimony payments made to
include 100	\$75 or less 193	Proof of expenses 193	cover
Tolls:	Confidential information	Summary (Table	Charitable deduction not
Business-related travel 193	and194	29-2) 195	allowed for paying 171,
Tools	Employees'	Recordkeeping	174
Hauling to and from	expenses 186	requirements 186, 193	Credit (See Education credits)
work	Incidental expenses 187	Rental property maintenance	Deduction for 10, 146
Rental for use on rental	Proof of business	and management, for 73	Claiming for
property	purpose 194	Reporting of	dependent 147
Tornadoes (See also Disaster	Receipt not readily available	Table 29-3 showing forms to	Refund of expenses 147
relief)	to prove193	be used198	Eligible educational institution,
Casualty loss due to 178	Spouse or	Resorts or cruise ships 188	defined 147
Tour guides:	dependents 186	School children, transporting	Expenses that do not
Free tour for organizing	Trip outside U.S 188	of 99	qualify147
tour 98	Trip primarily for	Summary of rules (Figure	GI Bill, payments and
Trade Act of 1974:	business 187	28-B) 191	allowances under 33
Trade readjustment allowances	Trip primarily for personal	Tax home, determination	Qualified programs (See
under95	reasons 188	of	Qualified tuition programs)
Trade associations:	U.S. travel 187	Temporary assignment or	Related expenses,
Meetings and entertainment	Unproved amounts 197	job186	defined 147
expenses 189	Visiting clients or	Temporary work	Tuition and fees deduction:
Trade of property (See also Sale	customers191	location 191	Refund of expenses 147
of property)	Charitable organization service,	Tips 186, 187	Tuition programs, qualified (See
Definition of	deduction for 173	Transit pass 53	Qualified tuition programs)

	H	Valueta e George de Lace	On all I amount to an it Mark's and
U	Unmarried persons (See Single	Volunteer firefighters:	Social security and Medicare
U.S. Citizen:	taxpayers; Single taxpayers)	Charitable contributions	taxes paid by
Earned Income Credit 255	Unrecaptured Section 1250	to170	employer 51
U.S. obligations,	gain	IRAs126	Stock appreciation rights 51
interest 61, 62	Unstated interest 100, 106	Volunteer work 55, 230	Stock options 54
	Unused sick leave:	Deductibility of contributions	Supplemental 44
U.S. possessions:	Cash payments for 155	(Table 27-2) 172	Volunteer work 55
Charitable contributions		Out-of-pocket expenses,	Withholding (See Withholding)
to 170	Use of home in	deductible when serving for	
Deduction of income tax paid	business 208	· ·	Waiters and waitresses:
to160	Used clothing and household	qualified	Tips (See Tip income)
Income from 9	goods:	organization 171, 172	War veterans' organizations
U.S. Postal Service (See Post	Charitable deduction for fair	Tax counseling (Volunteer	(See Veterans' organizations;
office employees)	market value 174	Income Tax Assistance	Veterans' organizations)
U.S. savings bonds:	Usurious interest 61	program) 12, 55	War zone (See Combat zone;
· · · · · · · · · · · · · · · · · · ·		Value of income lost by, not	Combat zone)
Deceased taxpayer, reporting	Utilities:	deductible 174	Wash sales 105, 107
interest	Charges for installing included	Vouchers for payment of	
Education, used for 24	in property basis 100	tax	Washington State Supplemental
Interest on	Emergency energy programs,		Workmen's Compensation
Transfer between	charitable contributions		Fund 160
spouses 103	to 170	W	Web site of IRS 4, 287
U.S. Treasury bills or notes:	Energy conservation	••	Welfare benefits 95
Trade of	subsidies 97, 99	W-2 form (See Form W-2; Form	What's new 1
U.S. Treasury bills, notes, and	Late payment charges, not	W-2)	Adoption benefits 1
		Wages and salaries (See also	•
bonds 65	deductible	Form W-2) 14, 50-57, 54	Credit for qualified electric
Unclaimed	Rebates 99	Accident and health	vehicle
reimbursement 204		insurance 51	Deduction for clean-fuel
Underpayment penalties 42,		Accrued leave payment 51	vehicle
47, 49	V	Adoption, employer	Earned Income Credit 1
IRS computation 49	Vacation homes:	assistance 51	Educator expenses 1, 144
Undistributed capital	Determining if used as		Elective deferral amounts 1
	home	Advance commissions 50	Exemption amount 1
gains 70, 117, 271	Points	Allowances and	Health savings accounts 1
Unearned income of child (See		reimbursements 44, 50	
Children, subheading:	Rental expenses 74, 75	Archer MSA	Hope credit
Investment income of child	Valuations (See Fair market	contributions 51	Individual retirement
under age 14; Children,	value (FMV; Fair market value	Awards and prizes 50	arrangements (IRAs) 1
subheading: Investment income	(FMV; Appraisals)	Baby-sitting 50	Lifetime learning credit 1,
of child under age 14))	Back pay awards 50	247
Unemployment)	Bonuses 50	Limit on itemized
compensation 10	Value of time or services:		deduction 1
Credit card insurance	No charitable deduction	Children's corriers 50	Medical and dental expenses:
paying 97		Children's earnings 9	Standard mileage 1
	for	Clergy 54	Moving expenses:
Mandatory contributions to state	Vandalism:	De minimis benefits 52	• .
funds, deduction of 160	Casualty loss due to 178	Disability income 55	Standard mileage 1
Private fund, from 95	Vasectomy:	Elective deferrals 53	Social security and Medicare
Repayment of benefits 95	Deductibility as medical	Employee achievement	taxes 1
Reporting on Forms 1040,	expense	award 50	Standard deduction 1
1040A, or 1040EZ 95	Vehicles (See Cars)	Employee compensation 50	Standard mileage rates 1
Supplemental benefits 95	,	Farmworkers 42	Student loan interest
Voluntary benefit fund	Veterans Affairs (VA):	Foreign employer 54	deduction 1, 144
contributions 213	Funding fees, not deductible as	0 , ,	Tax computation
Withholding 45, 95	interest 167, 168	Form W-2 (See Form W-2)	worksheet 1
Unemployment tax:	Veterans' benefits 55	Fringe benefits 51	Tuition and fees
State employment	Educational assistance 99	Garnisheed 14	deduction 1, 144
	Tuition deduction, effect	Government cost-of-living	
taxes	on147	allowances 51	Wheelchairs:
Uniform Settlement Statement	Retroactive	Household workers 42	As medical expense 155
(Form HUD-1):	determination 56	Income 10	Widow/widower (See Surviving
Points shown on 165		Foreign 50	spouse)
Uniformed services 113	Veterans' insurance:	Long-term care	Winter energy payments 97
Uniforms	Dividends on 71	coverage	Withholding (See also Form
Charitable organization	Veterans' organizations:	Military retirees 42, 55	_ `
requiring, deduction for cost	Charitable contributions		W-2)
and upkeep of172	to 170, 171	Military service 55	Agricultural Act of 1949
	30% limit	Miscellaneous	payments 45
Unions (See Labor unions; Labor	Viatical settlements 38, 93	compensation 50	Changing amount
unions)	· · · · · · · · · · · · · · · · · · ·	Note for services 51	withheld 43
Assessments 208	Victims of terrorism (See	Outplacement services 51	For 2006 43
Dues	Terrorist attacks; Terrorist	Religious orders 54	Checking amount of 43,
United States (See headings	attacks)	Restricted property 54	244
starting with "Federal" or "U.S.")	Virgin Islands:	Dividends on restricted	Claim for refund 9
United Way (See Charitable	Income from 9	stock 54	Commodity credit loans 45
contributions; Charitable	VISTA volunteers 55	Retirement plan contributions by	Credit for 42, 48
contributions)	Vitamins:	employer	Cumulative wage
•			method 43
Universities (See Colleges and	Not deductible as medical	Severance pay	
universities)	expense 155	Sick pay 51, 57	Definition 42

Withholding (Cont.)
Determining amount to
withhold 42, 43
Disaster Assistance Act of 1988
payments 45
Dividend income 68
Employers, rules for 43
Exemption from
Federal income taxes, not
deductible
Fiscal years 49
Form W-4:
Provided by employer 43
Form W-4:
Worksheets 43
Fringe benefits 44
Gambling winnings 45, 48
General rules 42
Highest rate, employer must
withhold at if no W-4 43
Incorrect form 48
IRA distributions 130
New job 43
Penalties 42, 44, 45
Pensions and annuities 16,
45, 81, 84
Railroad retirement
benefits 45, 88
Repaying withheld tax 43
Rollovers
Salaries and wages 42
Separate returns 48

Sick pay 44
Social security benefits 45, 88
State and local income taxes,
deduction for 159
Supplemental wages 44
Tips (See Tip income)
Unemployment
compensation 45, 95
Work clothes
Work-related education 202
Business deduction:
Qualified
expenses 204-205
Reimbursements 205
Tax benefit of 202
Education required by employer
or by law
Education that qualifies for new
trade or business 204
Education to maintain or
improve skills 202
Education to meet minimum
requirements 203
Indefinite absence from
work
Meal expenses 205
Qualifying education (Figure
29-A)
Recordkeeping
requirements 206

Reimbursement for 205
Teachers 203, 204
Temporary absence from
work
Travel expenses for 205
Unclaimed
reimbursement 204
Workers' compensation 56
Mandatory contributions to state
funds, deduction of 160
Return to work 56
Worksheets:
Capital loss carryover 117
Casualty and theft
losses 178
Excess withholding
credit 270
Head of household status and
cost of keeping up
home 26
Individual retirement
arrangements (IRAs),
modified AGI computation
(Worksheet 18-1) 127
Pensions or annuities, joint
returns 83
Roth IRA modified adjusted
gross income (MAGI),
computation (Worksheet
18-2)

Simplified Method computation of taxable annuity	83 88 52 46 43
Y Yard-care workers (See Domestic help) Youth groups: Troop leader's travel expenses	73

Where To File

 $\textbf{Note.} \ \textbf{Use this table only if you are an individual taxpayer filing your own return.}$

		AND use the zip code below according to the form you are filing and whether are enclosing payment				whether you	
		Form	1040	Form 1040A		Form 1040EZ	
IF you live in	THEN send your return to	No payment enclosed	Payment enclosed	No payment enclosed	Payment enclosed	No payment enclosed	Payment enclosed
Alabama, Florida, Georgia, Mississippi, North Carolina, Rhode Island, South Carolina, West Virginia	Internal Revenue Service Center Atlanta, GA	39901-0002	39901-0102	39901-0015	39901-0115	39901-0014	39901-0114
Alaska, Arizona, California, Hawaii, Idaho, Montana, Nevada, Oregon, Utah, Virginia, Washington, Wyoming	Internal Revenue Service Center Fresno, CA	93888-0002	93888-0102	93888-0015	93888-0115	93888-0014	93888-0114
Arkansas, Colorado, Kentucky, Louisiana, New Mexico, Oklahoma, Tennessee, Texas	Internal Revenue Service Center Austin, TX	73301-0002	73301-0102	73301-0015	73301-0115	73301-0014	73301-0114
District of Columbia, Maryland, New Jersey, Pennsylvania	Internal Revenue Service Center Philadelphia, PA	19255-0002	19255-0102	19255-0015	19255-0115	19255-0014	19255-0114
Connecticut, Delaware, Illinois, Indiana, Iowa, Kansas, Michigan, Minnesota, Missouri, Nebraska, North Dakota, South Dakota, Wisconsin	Internal Revenue Service Center Kansas City, MO	64999-0002	64999-0102	64999-0015	64999-0115	64999-0014	64999-0114
Maine, Massachusetts, New Hampshire, New York, Vermont	Internal Revenue Service Center Andover, MA	05501-0002	05501-0102	05501-0015	05501-0115	05501-0014	05501-0114
Ohio*	Internal Revenue Service Center Memphis, TN	37501-0002	37501-0102	37501-0015	37501-0115	37501-0014	37501-0114
American Samoa	Internal Revenue Service Center, Philadelphia, PA 19255-0215 USA						
Puerto Rico (or exclude income under Internal Revenue Code section 933)	Internal Revenue Service Center, Philadelphia, PA 19255-0215 USA						
Guam — permanent resident	Department of Revenue and Taxation, Government of Guam, P.O. Box 23607 GMF, GU 96921						
Guam — nonpermanent resident	Internal Revenue Service Center, Philadelphia, PA 19255-0215 USA						
Virgin Islands — permanent resident	V.I. Bureau of Internal Revenue, 9601 Estate Thomas, Charlotte Amalie, St. Thomas, VI 00802						
Virgin Islands — nonpermanent resident	Internal Revenue Service Center, Philadelphia, PA 19255-0215 USA						
Any location and have an APO, FPO, or foreign address	Internal Revenue Service Center, Philadelphia, PA 19255-0215 USA						
Any location and file Form 2555, 2555-EZ, or 4563	Internal Revenue Service Center, Philadelphia, PA 19255-0215 USA						
Any location and are a dual-status alien	Internal Revenue Service Center, Philadelphia, PA 19255-0215 USA						
'If you live in Ohio and file your return after June 30, 2005, mail your return to: Internal Revenue Service Center, Fresno, CA 93888-0002 (if you are not enclosing a							

*If you live in Ohio and file your return after June 30, 2005, mail your return to: Internal Revenue Service Center, Fresno, CA 93888-0002 (if you are not enclosing a check or money order); or Internal Revenue Service Center, Fresno, CA 93888-0102 (if you are enclosing a check or money order).

Tax Publications for Individual Taxpayers

See *How To Get Tax Help* for a variety of ways to get publications, including by computer, phone, and mail.

General Guides

- 1 Your Rights as a Taxpayer
- 17 Your Federal Income Tax (For Individuals)
- 334 Tax Guide for Small Business (For Individuals Who Use Schedule C or C-EZ)
- 509 Tax Calendars for 2005
- 553 Highlights of 2004 Tax Changes
- 910 IRS Guide to Free Tax Services

Specialized Publications

- 3 Armed Forces' Tax Guide
- 54 Tax Guide for U.S. Citizens and Residents Aliens Abroad
- 225 Farmer's Tax Guide
- 378 Fuel Tax Credits and Refunds
- **463** Travel, Entertainment, Gift, and Car Expenses
- **501** Exemptions, Standard Deduction, and Filing Information
- 502 Medical and Dental Expenses (Including the Health Coverage Tax Credit)
- 503 Child and Dependent Care Expenses
- 504 Divorced or Separated Individuals
- 505 Tax Withholding and Estimated Tax
- 514 Foreign Tax Credit for Individuals
- 516 U.S. Government Civilian Employees Stationed Abroad
 517 Social Security and Other Information
- 517 Social Security and Other Information for Members of the Clergy and Religious Workers
- 519 U.S. Tax Guide for Aliens
- 521 Moving Expenses
- 523 Selling Your Home
- 524 Credit for the Elderly or the Disabled
- **525** Taxable and Nontaxable Income
- 526 Charitable Contributions
- 527 Residential Rental Property
- 529 Miscellaneous Deductions
- 530 Tax Information for First-Time Homeowners

- 531 Reporting Tip Income
- 533 Self-Employment Tax
- 536 Net Operating Losses (NOLs) for Individuals, Estates, and Trusts
- 537 Installment Sales
- 541 Partnerships
- 544 Sales and Other Dispositions of Assets
- 547 Casualties, Disasters, and Thefts
- 550 Investment Income and Expenses
- 551 Basis of Assets
- 552 Recordkeeping for Individuals
- 554 Older Americans' Tax Guide
- **555** Community Property
- **556** Examination of Returns, Appeal Rights, and Claims for Refund
- **559** Survivors, Executors, and Administrators
- **561** Determining the Value of Donated Property
- 564 Mutual Fund Distributions
- **570** Tax Guide for Individuals With Income From U.S. Possessions
- 571 Tax-Sheltered Annuity Plans (403(b) Plans)
- 575 Pension and Annuity Income
- 584 Casualty, Disaster, and Theft Loss Workbook (Personal-Use Property)
- 587 Business Use of Your Home (Including Use by Daycare Providers)
- 590 Individual Retirement Arrangements (IRAs)
- 593 Tax Highlights for U.S. Citizens and Residents Going Abroad
- 594 What You Should Know About the IRS Collection Process
- 595 Tax Highlights for Commercial Fishermen
- 596 Earned Income Credit (EIC)
- 721 Tax Guide to U.S. Civil Service Retirement Benefits
- 901 U.S. Tax Treaties

- **907** Tax Highlights for Persons with Disabilities
- 908 Bankruptcy Tax Guide
- 911 Direct Sellers
- 915 Social Security and Equivalent Railroad Retirement Benefits
- 919 How Do I Adjust My Tax Withholding?
- Passive Activity and At-Risk Rules
 Household Employer's Tax Guide
- 929 Tax Rules for Children and Dependents
- 936 Home Mortgage Interest Deduction
- 946 How To Depreciate Property
- 947 Practice Before the IRS and Power of Attorney
- 950 Introduction to Estate and Gift Taxes
- 967 The IRS Will Figure Your Tax
- 968 Tax Benefits for Adoption
- **969** Health Savings Accounts and Other Tax-Favored Health Plans
- 970 Tax Benefits for Education
- 971 Innocent Spouse Relief
- 972 Child Tax Credit
- 1542 Per Diem Rates
- 1544 Reporting Cash Payments of Over \$10,000 (Received in a Trade or Business)
- 1546 The Taxpayer Advocate Service—How to Get Help With Unresolved Problems

Spanish Language Publications

- 1SP Derechos del Contribuyente
- **579SP** Cómo Preparar la Declaración de Impuesto Federal
- 594SP Comprendiendo el Proceso de Cobro
- 596SP Crédito por Ingreso del Trabajo
 - 850 English-Spanish Glossary of Words and Phrases Used in Publications Issued by the Internal Revenue Service
- 1544SP Informe de Pagos en Efectivo en Exceso de \$10,000 (Recibidos en una Ocupación o Negocio)

Commonly Used Tax Forms

See *How To Get Tax Help* for a variety of ways to get forms, including by computer, fax, phone, and mail. For fax orders only, use the catalog number when ordering.

	Form Number and Title	Catalog Number		Form Number and Title	Catalog Number
1040 U.S. Ir	ndividual Income Tax Return	11320	2106	Employee Business Expenses	11700
Sch A&B	Itemized Deductions & Interest and Ordinary Dividends	11330	2106-E	Unreimbursed Employee Business Expenses	20604
Sch C	Profit or Loss From Business	11334	2210	Underpayment of Estimated Tax by	11744
Sch C-EZ	Net Profit From Business	14374		Individuals, Estates, and Trusts	
Sch D	Capital Gains and Losses	11338	2441	Child and Dependent Care Expenses	11862
Sch D-1	Continuation Sheet for Schedule D	10424	2848	Power of Attorney and Declaration of	11980
Sch E	Supplemental Income and Loss	11344		Representative	10400
Sch EIC	Earned Income Credit	13339	3903	Moving Expenses	12490
Sch F	Profit or Loss From Farming	11346	4562	Depreciation and Amortization	12906
Sch H Sch J	Household Employment Taxes Farm Income Averaging	12187	4868	Application for Automatic Extension of Time To File U.S. Individual Income Tax Return	13141
	0 0	25513	4952	Investment Interest Expense Deduction	13177
Sch R	Credit for the Elderly or the Disabled	11359	5329	Additional Taxes on Qualified Plans (Including	13329
Sch SE	Self-Employment Tax	11358	00_0	IRAs) and Other Tax-Favored Accounts	
	Individual Income Tax Return	11327	6251	Alternative Minimum Tax—Individuals	13600
Sch 1	nterest and Ordinary Dividends for Form 1040A Filers	12075	8283	Noncash Charitable Contributions	62299
Sch 2	Child and Dependent Care	10749	8582	Passive Activity Loss Limitations	63704
	Expenses for Form 1040A Filers		8606	Nondeductible IRAs	63966
Sch 3	Credit for the Elderly or the	12064	8812	Additional Child Tax Credit	10644
	Disabled for Form 1040A Filers		8822	Change of Address	12081
1040EZ Inc	ome Tax Return for Single and	11329	8829	Expenses for Business Use of Your Home	13232
	Joint Filers With No Dependents		8863	Education Credits	25379
1040-ES Est	imated Tax for Individuals	11340	9465	Installment Agreement Request	14842
1040X Am	ended U.S. Individual Income Tax Return	11360			

Order Blank for Forms and Publications

The most frequently ordered forms and publications are listed on the order blank below. We will mail you two copies of each form and one copy of each publication you order. To help reduce waste, please order only the items you need to prepare your return.



For faster ways of getting the items you need, such as by Internet or fax, see page 287.

How To Use the Order Blank

Circle the items you need on the order blank below. Use the blank spaces to order items not listed. If you need more space, attach a separate sheet of paper. Print or type your name and address accurately in the space provided below. An accurate address will ensure delivery of your order. Cut the order blank on the dotted line. Enclose the order blank in your own envelope and send it to the IRS address shown below that applies to you. You should

receive your order within 10 days after we receive your request.

Do not send your tax return to any of the addresses listed on this page. Instead, see the back cover.



Where To Mail Your Order Blank for Free Forms and Publications

IF you live in the	THEN mail to	AT this address
Western United States	Western Area Distribution Center	Rancho Cordova, CA 95743-0001
Central United States	Central Area Distribution Center	P.O. Box 8903 Bloomington, IL 61702-8903
Eastern United States or a foreign country	Eastern Area Distribution Center	P.O. Box 85074 Richmond, VA 23261-5074

Order Blank

Fill in your name and address.

▲ Cut i	here 🛕	
Name		
Postal mailing address		Apt./Suite/Room
City	State	ZIP code
Foreign country		International postal code
Daytime phone number		

You can download all these items from the Internet at www.irs.gov or place an electronic order for them. The items in blue can be picked up at many IRS offices, post offices, and libraries.

Circle the forms and publications you need. The instructions for any form you order will be included.

	-	-	•				
1040	Schedule F (1040)	Schedule 3 (1040A)	4506	8822	Pub. 501	Pub. 535	Pub. 970
Schedules A&B (1040)	Schedule H (1040)	1040EZ	4562	8829	Pub. 502	Pub. 550	Pub. 972
Schedule C (1040)	Schedule J (1040)	1040-ES (2005)	4868	8863	Pub. 505	Pub. 554	
Schedule C-EZ (1040)	Schedule R (1040)	1040-V	6251	9465	Pub. 523	Pub. 575	
Schedule D (1040)	Schedule SE (1040)	1040X	8283	Pub. 1	Pub. 525	Pub. 590	
Schedule D-1 (1040)	1040A	2106	8582	Pub. 17	Pub. 527	Pub. 596	
Schedule E (1040)	Schedule 1 (1040A)	2106-EZ	8606	Pub. 334	Pub. 529	Pub. 910	
Schedule EIC (1040A or 1040)	Schedule 2 (1040A)	2441	8812	Pub. 463	Pub. 533	Pub. 926	