


Department of the Treasury Internal Revenue Service

Publication 554 Cat. No. 15102R

Older Americans' Tax Guide

For use in preparing **2006** Returns



Get forms and other information faster and easier by:

Internet • www.irs.gov

Contents

What's New	1
Reminders	2
Introduction	2
1. 2006 Filing Requirements	3 3
2. Taxable and Nontaxable Income Compensation for Services Retirement Plan Distributions Social Security and Equivalent	4 5 5
Railroad Řetirement Benefits Sickness and Injury Benefits Life Insurance Proceeds Sale of Home Other Items	10 12 13 14 15
3. Adjustments to Income Individual Retirement Arrangement (IRA) Contributions and Deductions	16 16
4. Deductions	17 17 19
5. Credits Credit for the Elderly or the Disabled Child and Dependent Care Credit Earned Income Credit	22 22 25 25
6. Estimated Tax	27 28
7. How To Get Tax Help	28
Index	30

What's New

Standard deduction. For most people, the standard deduction has increased. See *Standard Deduction*, later.

Earned income credit. The maximum amount of income you can earn and still get the credit has increased. You may be able to take the credit if you earn less than:

- \$12,120 (\$14,120 if married filing jointly), do not have a qualifying child, and are at least 25 years old and under 65,
- \$32,001 (\$34,001 if married filing jointly), and have one qualifying child living with you, or
- \$36,348 (\$38,348 if married filing jointly), and have more than one qualifying child living with you.

For more information, see Earned Income Credit, later.

Medicare Part D. A new voluntary prescription drug insurance program called Medicare Part D went into effect on January 1, 2006. If you enrolled in this program, the premiums you pay are reduced by a federal subsidy. The value of the federal subsidy, like all Medicare benefits, is excluded from your income. You can include in medical expenses the premiums you pay for Medicare Part D insurance. See *Insurance Premiums* under *What Medical Expenses Are Includible* in Publication 502.

Reminders

Tax return preparers. Choose your preparer carefully. If you pay someone to prepare your return, the preparer is required, under the law, to sign the return and fill in the other blanks in the Paid Preparer's area of your return. Remember, however, that you are still responsible for the accuracy of every item entered on your return. If there is any underpayment, you are responsible for paying it, plus any interest and penalty that may be due.

Hurricane relief. Taxpayers affected by Hurricanes Katrina, Rita, or Wilma may be eligible for tax relief. See Publication 4492, Information for Taxpayers Affected by Hurricanes Katrina, Rita, and Wilma.

Third party designee. You can check the "Yes" box in the Third Party Designee area of your return to authorize the IRS to discuss your return with a friend, family member, or any other person you choose. This allows the IRS to call the person you identified as your designee to answer any questions that may arise during the processing of your return. It also allows your designee to perform certain actions. See your income tax package for details.

Employment tax withholding. Your wages are subject to withholding for income tax, social security tax, and Medicare tax even if you are receiving social security benefits.

Voluntary withholding. You may be able to have federal income tax withheld from your social security and equivalent railroad retirement benefits. See *Tax Withhold-ing and Estimated Tax* under *Social Security and Equivalent Railroad Retirement Benefits*, later.

Photographs of missing children. The Internal Revenue Service is a proud partner with the National Center for Missing and Exploited Children. Photographs of missing children selected by the Center may appear in this publication on pages that would otherwise be blank. You can help bring these children home by looking at the photographs and calling 1-800-THE-LOST (1-800-843-5678) if you recognize a child.

Introduction

The purpose of this publication is to provide a general overview of selected topics that are of interest to older Americans. The publication will help you determine if you need to file a return and, if so, what items to report on your return. Each topic is discussed only briefly, so you will find

Table I. What You Should Know About Federal Taxes

Note. The following is a list of questions you may have about filling out your federal income tax return. To the right of each question is the location of the answer in this publication.

What I Should Know	Where To Find the Answer
Do I need to file a return?	See chapter 1.
Is my income taxable or nontaxable? If it is nontaxable, must I still report it?	See chapter 2.
How do I report benefits I received from Social Security or the Railroad Retirement Board? Are these benefits taxable?	See <i>Social Security and Equivalent Railroad Retirement Benefits</i> in chapter 2.
Must I report the sale of my home? If I had a gain, is any part of it taxable?	See <i>Sale of Home</i> in chapter 2.
What are some of the items that I can deduct to reduce my income?	See chapters 3 and 4.
How do I report the amounts I set aside for my IRA?	See Individual Retirement Arrangement (IRA) Contributions and Deductions in chapter 3.
Would it be better for me to claim the standard deduction or itemize my deductions?	See chapter 4.
What are some of the credits I can claim to reduce my tax?	See chapter 5 for discussions on the credit for the elderly or the disabled, the child and dependent care credit, and the earned income credit.
Must I make estimated tax payments?	See chapter 6.
How do I contact the IRS or get more information?	See chapter 7.

references to other free IRS publications that provide more detail on these topics if you need it.

Table I has a list of questions you may have about filing your federal tax return. To the right of each question is the location of the answer in this publication. Also, at the back of this publication there is an index to help you search for the topic you need.

While most federal income tax laws apply equally to all taxpayers, regardless of age, there are some provisions that give special treatment to older Americans. The following are some examples.

- *Higher gross income threshold for filing.* You must be age 65 or older at the end of the year to get this benefit. You are considered 65 on the day before your 65th birthday. Therefore, you are considered 65 at the end of the year if your 65th birthday is on or before January 1 of the following year.
- *Higher standard deduction.* If you do not itemize deductions, you are entitled to a higher standard deduction if you are age 65 or older at the end of the year. You are considered 65 at the end of the year if your 65th birthday is on or before January 1 of the following year.
- Credit for the elderly or the disabled. If you qualify, you may benefit from the credit for the elderly or the disabled. To determine if you qualify and how to figure this credit, see Credit for the Elderly or the Disabled, later.

Return preparation assistance. The IRS wants to make it easier for you to file your federal tax return. You may find it helpful to visit a Volunteer Income Tax Assistance (VITA), Tax Counseling for the Elderly (TCE), or American Association of Retired Persons (AARP) site near you.

Volunteer Income Tax Assistance and Tax Counseling for the Elderly. These programs provide free help for low-income taxpayers and taxpayers age 60 or older to fill in and file their returns. For the VITA/TCE site nearest you, contact your local IRS office.

For the location of an AARP Tax-Aide site in your community, call 1-888-227-7669. When asked, be ready to press in or speak your 5-digit zip code. Or, you can visit their website on the Internet at *www.aarp.org/taxaide*.

Comments and suggestions. We welcome your comments about this publication and your suggestions for future editions.

You can write to us at the following address:

Internal Revenue Service Individual Forms and Publications Branch SE:W:CAR:MP:T:I 1111 Constitution Ave. NW, IR-6406 Washington, DC 20224

We respond to many letters by telephone. Therefore, it would be helpful if you would include your daytime phone number, including the area code, in your correspondence.

You can email us at **taxforms@irs.gov.* (The asterisk must be included in the address.) Please put "Publications Comment" on the subject line. Although we cannot respond individually to each email, we do appreciate your feedback and will consider your comments as we revise our tax products.

Ordering forms and publications. Visit *www.irs.gov/ formspubs* to download forms and publications, call 1-800-829-3676, or write to the address below and receive a response within 10 business days after your request is received.

National Distribution Center P.O. Box 8903 Bloomington, IL 61702-8903

Tax questions. If you have a tax question, visit *www. irs.gov* or call 1-800-829-1040. We cannot answer tax questions sent to either of the above addresses.

1.

2006 Filing Requirements

If income tax was withheld from your pay, or if you qualify for the earned income credit, the additional child tax credit, or the health coverage tax credit (see your tax package), you should file a return to get a refund even if you are not required to do so.

General Requirements

If you are a U.S. citizen or resident, you must file a return if your gross income for the year was at least the amount shown on the appropriate line in Table 1-1. For more information, see the instructions for Form 1040, 1040A, or 1040-EZ, and Publication 501, Exemptions, Standard Deduction, and Filing Information. If you were a nonresident alien at any time during the year, the filing requirements that apply to you may be different from those that apply to U.S. citizens. See Publication 519, U.S. Tax Guide for Aliens.

Gross income. Gross income is all income you receive in the form of money, goods, property, and services that is not exempt from tax. If you are married and live with your spouse in a community property state, half of any income defined by state law as community income may be considered yours. The community property states are Arizona, California, Idaho, Louisiana, Nevada, New Mexico, Texas, Washington, and Wisconsin. For more information about community property, see Publication 555, Community Property.

For more information on what to include in gross income, see chapter 2.

Self-employed persons. If you are self-employed in a business that provides services (where the production, purchase, or sale of merchandise is not an income-producing factor), gross income from that business is the gross receipts.

If you are self-employed in a business involving manufacturing, merchandising, or mining, gross income from that business is the total sales minus the cost of goods sold. Then, to this figure, you add any income from investments and from incidental or outside operations or sources. See Publication 334, Tax Guide for Small Business, for more information.

Dependents. If you could be claimed as a dependent by another taxpayer (that is, you meet the dependency tests in Publication 501), special filing requirements apply. See Publication 501.

Decedents

A personal representative of a decedent's estate can be an executor, administrator, or anyone who is in charge of the decedent's property.

If you are acting as the personal representative of a person who died during the year, you may have to file a final return for that decedent. You also have other duties, such as notifying the IRS that you are acting as the personal representative. Form 56, Notice Concerning Fiduciary Relationship, is available for this purpose.

When you file a return for the decedent, either as the personal representative or as the surviving spouse, you should write "DECEASED," the decedent's name, and the date of death across the top of the tax return.

If no personal representative has been appointed by the due date for filing the return, the surviving spouse (on a joint return) should sign the return and write in the signature area "Filing as surviving spouse."

For more information, see Publication 559, Survivors, Executors, and Administrators.

Surviving spouse. If you are the surviving spouse, the year your spouse died is the last year for which you can file a joint return with that spouse. After that, if you do not remarry, you must file as a qualifying widow(er) with dependent child, head of household, or single. For more

information about each of these filing statuses, see Publication 501.

If you remarry before the end of the year in which your spouse died, a final joint return with the deceased spouse cannot be filed. You can, however, file a joint return with your new spouse. In that case, the filing status of your deceased spouse for his or her final return is married filing separately.

The level of income that requires you to file an income tax return changes when your filing status changes. Even if you and your deceased spouse were not required to file a return for several years, you may have to file a return for tax years **after** the year of death. For example, if your filing status changes from filing jointly in 2005 to single in 2006 because of the death of your spouse, and your gross income is \$16,000 for both years, you must file a return for 2006 even though you did not have to file a return for 2005.

2.

Taxable and Nontaxable Income

Generally, income is taxable unless it is specifically exempt (not taxed) by law. Your taxable income may include compensation for services, interest, dividends, rents, royalties, income from partnerships, estate or trust income, gain from sales or exchanges of property, and business income of all kinds.

Table 1-1. 2006 Filing Requirements Chart for Most Taxpayers

Note. You must file a return if your gross income was at least the amount shown in the last column.

IF your filing status is	AND at the end of 2006 you were [*]	THEN file a return if your gross income** was at least
Single	under 65	\$ 8,450
	65 or older	9,700
Head of household	under 65	10,850
	65 or older	12,100
Married filing jointly***	under 65 (both spouses)	16,900
	65 or older (one spouse)	17,900
	65 or older (both spouses)	18,900
Married filing separately	any age	3,300
Qualifying widow(er)	under 65	13,600
with dependent child	65 or older	14,600

^{*} If you were born before January 2, 1942, you are considered to be 65 or older at the end of 2006.

" Gross income means all income you received in the form of money, goods, property, and services that is not exempt from tax, including any income from sources outside the United States (even if you may exclude part or all of it). Do not include social security benefits unless you are married filing a separate return and you lived with your spouse at any time in 2006.

^{***} If you did not live with your spouse at the end of 2006 (or on the date your spouse died) and your gross income was at least \$3,300, you must file a return regardless of your age.

Under special provisions of the law, certain items are partially or fully exempt from tax. Provisions that are of special interest to older taxpayers are discussed in this chapter.

Compensation for Services

Generally, you must include in gross income everything you receive in payment for personal services. In addition to wages, salaries, commissions, fees, and tips, this includes other forms of compensation such as fringe benefits and stock options.

You need not receive the compensation in cash for it to be taxable. Payments you receive in the form of goods or services generally must be included in gross income at their fair market value.

Volunteer work. Do not include in your gross income amounts you receive for supportive services or reimbursements for out-of-pocket expenses under any of the following volunteer programs.

- Retired Senior Volunteer Program (RSVP).
- Foster Grandparent Program.
- Senior Companion Program.
- Service Corps of Retired Executives (SCORE).

Unemployment compensation. You must include in your income all unemployment compensation you receive.

More information. See Publication 525, Taxable and Nontaxable Income, for more detailed information on specific types of income.

Retirement Plan Distributions

This section summarizes the tax treatment of amounts you receive from traditional individual retirement arrangements, employee pensions or annuities, and disability pensions or annuities. A traditional IRA is any IRA that is not a Roth or SIMPLE IRA. A Roth IRA is an individual retirement plan that can be either an account or an annuity and that features nondeductible contributions and tax-free distributions. A SIMPLE IRA is a tax-favored retirement plan that certain small employers (including self-employed individuals) can set up for the benefit of their employees. More detailed information can be found in Publication 590, Individual Retirement Arrangements (IRAs), and Publication 575, Pension and Annuity Income.

Individual Retirement Arrangements (IRAs)

In general, distributions from a traditional IRA are taxable in the year you receive them. Exceptions to the general rule are rollovers, tax-free withdrawals of contributions, and the return of nondeductible contributions. These are discussed in Publication 590.



If you made nondeductible contributions to a traditional IRA, you must file Form 8606, Nondeductible IRAs. If you do not file Form 8606 with your return, you may have to pay a \$50 penalty. Also, when

you receive distributions from your traditional IRA, the amounts will be taxed unless you can show, with satisfactory evidence, that nondeductible contributions were made.

Early distributions. Generally, early distributions are amounts distributed from your traditional IRA account or annuity before you are age 59¹/₂, or amounts you receive when you cash in retirement bonds before you are age 59¹/₂. You must include early distributions of taxable amounts in your gross income. These taxable amounts are also subject to an additional 10% tax unless the distribution qualifies for an exception. See Tax on Early Distributions, later.

After age 591/2 and before age 701/2. After you reach age 59¹/₂, you can receive distributions from your traditional IRA without having to pay the 10% additional tax. Even though you can receive distributions after you reach age 59¹/₂, distributions are not required until April 1 of the year following the year in which you reach age $70^{1/2}$.

Required distributions. If you are the owner of a traditional IRA, you must receive the entire balance in your IRA or start receiving periodic distributions from your IRA by April 1 of the year following the year in which you reach age 701/2. See When Must You Withdraw Assets? (Required Minimum Distributions) in Publication 590. If distributions from your traditional IRA(s) are less than the required minimum distribution for the year, you may have to pay a 50% excise tax for that year on the amount not distributed as required. See Tax on Excess Accumulations, later. See also Excess Accumulations (Insufficient Distributions) in Publication 590.

Pensions and Annuities

Generally, if you did not pay any part of the cost of your employee pension or annuity, and your employer did not withhold part of the cost of the contract from your pay while you worked, the amounts you receive each year are fully taxable.

If you paid part of the cost of your pension or annuity plan (see Cost, later), you can exclude part of each annuity payment from income as a recovery of your cost (investment in the contract). This tax-free part of the payment is figured when your annuity starts and remains the same each year, even if the amount of the payment changes. The rest of each payment is taxable.

You figure the tax-free part of the payment using one of the following methods.

- Simplified Method. You generally must use this method if your annuity is paid under a qualified plan (a qualified employee plan, a qualified employee annuity, or a tax-sheltered annuity plan or contract). You cannot use this method if your annuity is paid under a nonqualified plan.
- General Rule. You must use this method if your annuity is paid under a nonqualified plan. You generally cannot use this method if your annuity is paid under a qualified plan.



Contact your employer or plan administrator to find out if your pension or annuity is paid under a qualified or nonqualified plan.

You determine which method to use when you first begin receiving your annuity, and you continue using it each year that you recover part of your cost.

Exclusion limit. If you contributed to your pension or annuity and your annuity starting date is before 1987, you can continue to take your monthly exclusion for as long as you receive your annuity. If you chose a joint and survivor annuity, your survivor can continue to take the survivor's exclusion figured as of the annuity starting date. The total exclusion may be more than your cost.

If your annuity starting date is after 1986, the total amount of annuity income you can exclude over the years as a recovery of the cost cannot exceed your total cost.

In either case, any unrecovered cost at your (or the last annuitant's) death is allowed as a miscellaneous itemized deduction on the final return of the decedent. This deduction is not subject to the 2%-of-adjusted-gross-income limit on miscellaneous deductions.

Cost. Before you can figure how much, if any, of your pension or annuity benefits are taxable, you must determine your cost in the plan (your investment in the contract). Your total cost in the plan includes everything that you paid. It also includes amounts your employer contributed that were taxable to you when paid.

From this total cost, subtract any refunded premiums, rebates, dividends, unrepaid loans, or other tax-free amounts you received by the later of the annuity starting date or the date on which you received your first payment.

The annuity starting date is the later of the first day of the first period for which you received a payment from the plan or the date on which the plan's obligations became fixed.

The amount of your contributions to the plan may be shown in box 9b of any Form 1099-R, Distributions From Pensions, Annuities, Retirement or Profit-Sharing Plans, IRAs, Insurance Contracts, etc., that you receive.

Foreign employment contributions. If you worked abroad, certain amounts your employer paid into your retirement plan that were not includible in your gross income may be considered part of your cost. For details, see *Foreign employment contributions* in Publication 575.

Withholding. The payer of your pension, profit-sharing, stock bonus, annuity, or deferred compensation plan will withhold income tax on the taxable part of amounts paid to you. However, you can choose not to have tax withheld on the payments you receive, unless they are eligible rollover distributions. See *Withholding Tax and Estimated Tax* and *Rollovers* in Publication 575 for more information.

For payments other than eligible rollover distributions, you can tell the payer how to withhold by filing a Form W-4P, Withholding Certificate for Pension or Annuity Payments.

Simplified Method. Under the Simplified Method, you figure the tax-free part of each annuity payment by dividing your cost by the total number of anticipated monthly payments. For an annuity that is payable over the lives of the annuitants, this number is based on the annuitants' ages on the annuity starting date and is determined from a table. For any other annuity, this number is the number of monthly annuity payments under the contract.

Who must use the Simplified Method. You must use the Simplified Method if your annuity starting date is after November 18, 1996, and you receive your pension or

annuity payments from a qualified plan or annuity, unless you were at least 75 years old and entitled to at least 5 years of guaranteed payments (defined next).

In addition, if your annuity starting date is after July 1, 1986, and before November 19, 1996, you could have chosen to use the Simplified Method for payments from a qualified plan, unless you were at least 75 years old and entitled to at least 5 years of guaranteed payments. If you chose to use the Simplified Method, you must continue to use it each year that you recover part of your cost.

Guaranteed payments. Your annuity contract provides guaranteed payments if a minimum number of payments or a minimum amount (for example, the amount of your investment) is payable even if you and any survivor annuitant do not live to receive the minimum. If the minimum amount is less than the total amount of the payments you are to receive, barring death, during the first 5 years after payments begin (figured by ignoring any payment increases), you are entitled to less than 5 years of guaranteed payments.

Who cannot use the Simplified Method. You cannot use the Simplified Method and must use the General Rule if you receive pension or annuity payments from:

- A nonqualified plan, such as a private annuity, a purchased commercial annuity, or a nonqualified employee plan, or
- A qualified plan if you are age 75 or older on your annuity starting date and you are entitled to at least 5 years of guaranteed payments (defined above).

In addition, you had to use the General Rule for either circumstance described above if your annuity starting date is after July 1, 1986, and before November 19, 1996. If you did not have to use the General Rule, you could have chosen to use it. You also had to use the General Rule for payments from a qualified plan if your annuity starting date is before July 2, 1986, and you did not qualify to use the Three-Year Rule.

If you had to use the General Rule (or chose to use it), you must continue to use it each year that you recover your cost.

Complete information on the General Rule, including the tables you need, is contained in Publication 939, General Rule for Pensions and Annuities.

How to use the Simplified Method. Complete the Simplified Method Worksheet in the Form 1040, Form 1040A, or Form 1040NR instructions or in Publication 575 to figure your taxable annuity for 2006. If your annuity is payable only over your life, use your age on the annuity starting date to determine the total number of expected monthly payments for your annuity. For annuity starting dates beginning in 1998, if your annuity is payable over your life and the lives of other individuals, use the combined ages of you and the youngest survivor annuitant at the annuity starting date. If the annuity does not depend on anyone's life expectancy, use the total number of monthly annuity payments under the contract.



Be sure to keep a copy of the completed worksheet; it will help you figure your taxable annuity in later years.

Example. Bill Smith, age 65, began receiving retirement benefits in 2006, under a joint and survivor annuity.

Worksheet 2-A. Simplified Method Worksheet—Illustrated

 Enter the total pension or annuity payments received this year. Also, add this amount to the to line 16a of Form 1040, line 12a of Form 1040A, or line 17a of Form 1040NR Enter your cost in the plan (contract) at the annuity starting date Note. If your annuity starting date was before this year and you completed this worksheet last skip line 3 and enter the amount from line 4 of last year's worksheet on line 4 below. Otherwist to line 3. 	1. <u>9</u> 2 t year,	· · · · · · · · · · · · · · · · · · ·
Enter the appropriate number from Table 1 below. But if your annuity starting date was after 1 and the payments are for your life and that of your beneficiary, enter the appropriate number		
Table 2 below	3	310
4. Divide line 2 by the number on line 3	4	100
5. Multiply line 4 by the number of months for which this year's payments were made. If your an starting date was before 1987, enter this amount on line 8 below and skip lines 6, 7, 10, and		
Otherwise, go to line 6	5	1,200
6. Enter any amount previously recovered tax free in years after 1986	6.	0
7. Subtract line 6 from line 2	7.	31,000
8. Enter the smaller of line 5 or line 7		1,200
9. Taxable amount for year. Subtract line 8 from line 1. Enter the result, but not less than zero.		
add this amount to the total for line 16b of Form 1040, line 12b of Form 1040A, or line 17b of		
1040NR. Note. If your Form 1099-R shows a larger taxable amount, use the amount on this li		* 40.000
instead		
10. Add lines 6 and 8		1,200
11. Balance of cost to be recovered. Subtract line 10 from line 2	11.	\$ 29,800

Table 1 for Line 3 Above

AND your annuity starting date was—

IF your age on your annuity starting date was	<i>before</i> November 19, 1996, THEN enter on line 3	<i>after</i> November 18, 1996, THEN enter on line 3
55 or under	300	360
56-60	260	310
61-65	240	260
66-70	170	210
71 or over	120	160
IF the annuitants' combined	Table 2 for Line 3 Above	
ages on your annuity starting	Table 2 for Line 3 Above THEN enter on line 3	_
ages on your annuity starting date were 110 or under	THEN enter on line 3 410	-
ages on your annuity starting date were 110 or under 111-120	THEN enter on line 3 410 360	_
ages on your annuity starting date were 110 or under 111-120 121-130	THEN enter on line 3 410 360 310	_
ages on your annuity starting date were 110 or under 111-120	THEN enter on line 3 410 360	_



Bill's annuity starting date is January 1, 2006. The benefits are to be paid over the joint lives of Bill and his wife, Kathy, age 65. Bill had contributed \$31,000 to a qualified plan and had received no distributions before the annuity starting date. Bill is to receive a retirement benefit of \$1,200 a month, and Kathy is to receive a monthly survivor benefit of \$600 upon Bill's death.

Bill must use the Simplified Method to figure his taxable annuity because his payments are from a qualified plan and he is under age 75. See the illustrated Worksheet 2-A, Simplified Method Worksheet, later.

His annuity is payable over the lives of more than one annuitant, so Bill uses his and Kathy's combined ages and Table 2 at the bottom of the worksheet in completing line 3 of the worksheet. Bill's tax-free monthly amount is \$100 (\$31,000 ÷ 310 as shown on line 4 of the worksheet). Upon Bill's death, if Bill has not recovered the full \$31,000 investment, Kathy will also exclude \$100 from her \$600 monthly payment. The full amount of any annuity payments received after 310 payments are paid must be included in gross income.

If Bill and Kathy die before 310 payments are made, a miscellaneous itemized deduction will be allowed for the unrecovered cost on the final income tax return of the last to die. This deduction is not subject to the 2%-of-adjusted-gross-income limit.

Survivors of retirees. Benefits paid to you as a survivor under a joint and survivor annuity must be included in your gross income in the same way the retiree would have included them in gross income.

If you receive a survivor annuity because of the death of a retiree who had reported the annuity under the Three-Year Rule, include the total received in your income. The retiree's cost has already been recovered tax free.

If the retiree was reporting the annuity payments under the General Rule, you must apply the same exclusion percentage the retiree used to your initial payment called for in the contract. The resulting tax-free amount will then remain fixed. Any increases in the survivor annuity are fully taxable.

If the retiree was reporting the annuity payments under the Simplified Method, the part of each payment that is tax free is the same as the tax-free amount figured by the retiree at the annuity starting date. See Simplified Method, earlier.

How to report. If you file Form 1040, report your total annuity on line 16a, and the taxable part on line 16b. If your pension or annuity is fully taxable, enter it on line 16b. Do not make an entry on line 16a. For example, if you received monthly payments totaling \$1,200 during 2006 from a pension plan that was completely financed by your employer, and you had paid no tax on the payments that your employer made to the plan, the entire \$1,200 is taxable. You include \$1,200 only on Form 1040, line 16b.

If you file Form 1040A, report your total annuity on line 12a, and the taxable part on line 12b. If your pension or annuity is fully taxable, enter it on line 12b. Do not make an entry on line 12a.

If you file Form 1040NR, report your total annuity on line 17a, and the taxable part on line 17b. If your pension or annuity is fully taxable, enter it on line 17b. Do not make an entry on line 17a.

Joint return. If you file a joint return and you and your spouse each receive one or more pensions or annuities,

report the total of the pensions and annuities on line 16a of Form 1040, line 12a of Form 1040A, or line 17a of Form 1040NR. Report the total of the taxable parts on line 16b of Form 1040, line 12b of Form 1040A, or line 17b of Form 1040NR.

Form 1099-R. You should receive a Form 1099-R for your pension or annuity. Form 1099-R shows your pension or annuity for the year and any income tax withheld. You should receive a Form W-2 if you receive distributions from certain nonqualified plans.



You must attach Forms 1099-R or Forms W-2 to your 2006 tax return if federal income tax was withheld. Generally, you should be sent these forms by January 31, 2007.

Nonperiodic Distributions

If you receive a nonperiodic distribution from your retirement plan, you may be able to exclude all or part of it from your income as a recovery of your cost. Nonperiodic distributions include cash withdrawals, distributions of current earnings, and certain loans. For information on how to figure the taxable amount of a nonperiodic distribution, see Taxation of Nonperiodic Payments in Publication 575.



The taxable part of a nonperiodic distribution may be subject to an additional 10% tax. See Tax on Early Distributions, *later*.

Lump-sum distributions. If you receive a lump-sum distribution from a qualified employee plan or qualified employee annuity and the plan participant was born before January 2, 1936, you may be able to elect optional methods of figuring the tax on the distribution. The part from active participation in the plan before 1974 may qualify as capital gain subject to a 20% tax rate. The part from participation after 1973 (and any part from participation before 1974 that you do not report as capital gain) is ordinary income. You may be able to use the 10-year tax option to figure tax on the ordinary income part.

Form 1099-R. If you receive a total distribution from a plan, you should receive a Form 1099-R. If the distribution qualifies as a lump-sum distribution, box 3 shows the capital gain part of the distribution. The amount in box 2a minus the amount in box 3 is the ordinary income part.

More information. For more detailed information on lump-sum distributions, see Publication 575 or Form 4972, Tax on Lump-Sum Distributions.

Tax on Early Distributions

Most distributions you receive from your qualified retirement plan and nonqualified annuity contracts before you reach age $59^{1/2}$ are subject to an additional tax of 10%. The tax applies to the taxable part of the distribution.

For this purpose, a qualified retirement plan is:

- A qualified employee plan,
- A qualified employee annuity plan,
- A tax-sheltered annuity plan (403(b) plan),
- An IRA, or
- An eligible state or local government section 457 deferred compensation plan (to the extent that any

distribution is attributable to amounts the plan received in a direct transfer or rollover from one of the other plans listed here).

General exceptions to tax. The early distribution tax does not apply to any distributions that are:

- Made as part of a series of substantially equal periodic payments (made at least annually) for your life (or life expectancy) or the joint lives (or joint life expectancies) of you and your designated beneficiary (if from a qualified employee plan, the payments must begin after separation from service),
- Made because you are totally and permanently disabled, or
- Made on or after the death of the plan participant or contract holder.

Exception for qualified hurricane distributions. The tax on early distributions also does not apply to distributions that are qualified hurricane distributions received by persons affected by Hurricanes Katrina, Wilma, or Rita. See *Hurricane-Related Relief* in Publication 575 for a definition of qualified hurricane distributions and the requirements that must be met for the application of this exception to the early distribution tax.

Additional exceptions. There are additional exceptions to the early distribution tax for certain distributions from qualified retirement plans and nonqualified annuity contracts. See Publication 575 for details.

Reporting tax. If you owe only the tax on early distributions and distribution code 1 (early distribution, no known exception) is correctly shown in Form 1099-R, box 7, multiply the taxable part of the early distribution by 10% (.10) and enter the result on Form 1040, line 60 or Form 1040NR, line 55. See the instructions for line 60 of Form 1040 or line 55 of Form 1040NR for more information about reporting the early distribution tax.

Tax on Excess Accumulation

To make sure that most of your retirement benefits are paid to you during your lifetime, rather than to your beneficiaries after your death, the payments that you receive from qualified retirement plans generally must begin no later than your required beginning date (unless the rule for 5% owners applies). This is April 1 of the year that follows the later of:

- The calendar year in which you reach age 701/2, or
- The calendar year in which you retire from employment with the employer maintaining the plan.

For this purpose, a qualified retirement plan includes:

- A qualified employee plan,
- A qualified employee annuity plan,
- An eligible section 457 deferred compensation plan, or
- A tax-sheltered annuity plan (403(b) plan) (for benefits accruing after 1986).



An excess accumulation is the undistributed remainder of the required minimum distribution that was left in your qualified retirement plan. **5% owners.** If you own (or are considered to own under section 318 of the Internal Revenue Code) more than 5% of the company maintaining your qualified retirement plan, you must begin to receive distributions by April 1 of the year after the calendar year in which you reach age $70\frac{1}{2}$ even if you have not retired. See Publication 575 for more information.

Amount of tax. If you do not receive the required minimum distribution, you are subject to an additional tax. The tax equals 50% of the difference between the amount that must be distributed and the amount that was distributed during the tax year. You can get this excise tax excused if you establish that the shortfall in distributions was due to reasonable error and that you are taking reasonable steps to remedy the shortfall.

Form 5329. You must file a Form 5329 if you owe a tax because you did not receive a minimum required distribution from your qualified retirement plan.

Additional information. For more detailed information on the tax on excess accumulation, see Publication 575.

Railroad Retirement Benefits

Benefits paid under the Railroad Retirement Act fall into two categories. These categories are treated differently for income tax purposes.

Social security equivalent benefits. The first category is the amount of tier 1 railroad retirement benefits that equals the social security benefit that a railroad employee or beneficiary would have been entitled to receive under the social security system. This part of the tier 1 benefit is the social security equivalent benefit (SSEB) and is treated (for tax purposes) like social security benefits. (See Social Security and Equivalent Railroad Retirement Benefits, later.)

Non-social security equivalent benefits. The second category consists of the rest of the tier 1 benefits, called the non-social security equivalent benefit (NSSEB), and any tier 2 benefit, vested dual benefit (VDB), and supplemental annuity benefit. This category of benefits is treated as an amount received from a qualified employee plan. This allows for the tax-free (nontaxable) recovery of employee contributions from the tier 2 benefits and the NSSEB part of the tier 1 benefits. Vested dual benefits and supplemental annuity benefits are fully taxable.

More information. For more information about railroad retirement benefits, see Publication 575.

Military Retirement Pay

Military retirement pay based on age or length of service is taxable and must be included in income as a pension on Form 1040, lines 16a and 16b or on Form 1040A, lines 12a and 12b. But, certain military and government disability pensions that are based on a percentage of disability from active service in the Armed Forces of any country generally are not taxable. For more information, including information about veterans' benefits and insurance, see Publication 525.

Social Security and Equivalent Railroad Retirement Benefits

This discussion explains the federal income tax rules for social security benefits and equivalent tier 1 railroad retirement benefits.

Social security benefits include monthly retirement, survivor, and disability benefits. They do not include supplemental security income (SSI) payments, which are not taxable.

Equivalent tier 1 railroad retirement benefits are the part of tier 1 benefits that a railroad employee or beneficiary would have been entitled to receive under the social security system. They commonly are called the social security equivalent benefit (SSEB) portion of tier 1 benefits.

If you received these benefits during 2006, you should have received a Form SSA-1099 or Form RRB-1099 (Form SSA-1042S or Form RRB-1042S if you are a nonresident alien), showing the amount of the benefits.

Note. When the term "benefits" is used in this section, it applies to both social security benefits and equivalent tier 1 railroad retirement benefits.

Are Any of Your Benefits Taxable?

To find out whether any of your benefits may be taxable, compare the base amount for your filing status (explained later) with the total of:

- One-half of your benefits, plus
- All your other income, including tax-exempt interest.

When making this comparison, do not reduce your other income by any exclusions for:

- Interest from qualified U.S. savings bonds,
- Employer-provided adoption benefits,
- Foreign earned income or foreign housing, or
- Income earned in American Samoa or Puerto Rico by bona fide residents.

Figuring total income. To figure the total of one-half of your benefits plus your other income, use Worksheet 2-B. If that total amount is more than your base amount, part of your benefits may be taxable.

If you are married and file a joint return for 2006, you and your spouse must combine your incomes and your benefits to figure whether any of your combined benefits are taxable. Even if your spouse did not receive any benefits, you must add your spouse's income to yours to figure whether any of your benefits are taxable.



If the only income you received during 2006 was your social security or the SSEB portion of tier 1 railroad retirement benefits, your benefits genernot taxable and you probably do not have to file a

ally are not taxable and you probably do not have to file a return. If you have income in addition to your benefits, you may have to file a return even if none of your benefits are taxable.

Base Amount

Your base amount is:

- \$25,000 if you are single, head of household, or qualifying widow(er),
- \$25,000 if you are married filing separately and lived apart from your spouse for all of 2006,
- \$32,000 if you are married filing jointly, or
- \$0 if you are married filing separately and lived with your spouse at any time during 2006.

Repayment of Benefits

Any repayment of benefits you made during 2006 must be subtracted from the gross benefits you received in 2006. It does not matter whether the repayment was for a benefit you received in 2006 or in an earlier year. If you repaid more than the gross benefits you received in 2006, see *Repayments More Than Gross Benefits*, later.

Your gross benefits are shown in box 3 of Form SSA-1099 or Form RRB-1099. Your repayments are shown in box 4. The amount in box 5 shows your net benefits for 2006 (box 3 minus box 4). Use the amount in box 5 to figure whether any of your benefits are taxable.

Tax Withholding and Estimated Tax

You can choose to have federal income tax withheld from your social security and/or the SSEB portion of your tier 1 railroad retirement benefits. If you choose to do this, you must complete a Form W-4V, Voluntary Withholding Request. You can choose withholding at 7%, 10%, 15%, or 25% of your total benefit payment.

If you do not choose to have income tax withheld, you may have to request additional withholding from other income, or pay estimated tax during the year. For details, see Publication 505, Tax Withholding and Estimated Tax, or the instructions for Form 1040-ES, Estimated Tax for Individuals.

How Much Is Taxable?

If part of your benefits is taxable, how much is taxable depends on the total amount of your benefits and other income. Generally, the higher that total amount, the greater the taxable part of your benefits.

Maximum taxable part. The taxable part of your benefits usually cannot be more than 50%. However, up to 85% of your benefits can be taxable if either of the following situations applies to you.

- The total of one-half of your benefits and all your other income is more than \$34,000 (\$44,000 if you are married filing jointly).
- You are married filing separately and lived with your spouse at any time during 2006.

If you are a nonresident alien, 85% of your benefits are taxable. However, this income is exempt under some tax treaties.

Which worksheet to use. A worksheet to figure your taxable benefits is in the instructions for your Form 1040 or 1040A. However, you will need to use a different worksheet(s) if any of the following situations applies to you.

- 1. You contributed to a traditional individual retirement arrangement (IRA) and you or your spouse were covered by a retirement plan at work. In this situation, you must use the special worksheets in Appendix B of Publication 590 to figure both your IRA deduction and your taxable benefits.
- 2. Situation (1) does not apply and you take an exclusion for interest from gualified U.S. savings bonds (Form 8815), for employer-provided adoption benefits (Form 8839), for foreign earned income or housing (Form 2555 or Form 2555-EZ), or for income earned in American Samoa (Form 4563) or Puerto Rico by bona fide residents. In this situation, you must use Worksheet 1 in Publication 915, Social Security and Equivalent Railroad Retirement Benefits, to figure your taxable benefits.
- 3. You received a lump-sum payment for an earlier year. In this situation, also complete Worksheet 2 or 3 and Worksheet 4 in Publication 915. See Lump-Sum Election, later.

How To Report Your Benefits

If part of your benefits are taxable, you must use Form 1040, Form 1040A, or Form 1040NR. You cannot use Form 1040EZ.

Reporting on Form 1040. Report your net benefits (the amount in box 5 of your Form SSA-1099 or Form RRB-1099) on line 20a and the taxable part on line 20b. If you are married filing separately and you lived apart from your spouse for all of 2006, also enter "D" to the right of the word "benefits" on line 20a.

Reporting on Form 1040A. Report your net benefits (the amount in box 5 of your Form SSA-1099 or Form RRB-1099) on line 14a and the taxable part on line 14b. If you are married filing separately and you lived apart from your spouse for all of 2006, enter "D" to the right of the word "benefits" on line 14a.

Reporting on Form 1040NR. Report 85% of the total amount of your benefits (box 5 of your Form SSA-1042S or Form RRB-1042S) in the appropriate column of line 83.

Benefits not taxable. If none of your benefits are taxable, do not report any of them on your tax return. However, if you are married filing separately and you lived apart from your spouse for all of 2006, make the following entries: On Form 1040, enter "D" to the right of the word "benefits" on line 20a and "-0-" on line 20b. On Form 1040A, enter "D" to the right of the word "benefits" on line 14a and "-0-" on line 14b.

Lump-Sum Election

You must include the taxable part of a lump-sum (retroactive) payment of benefits received in 2006 in your 2006 income, even if the payment includes benefits for an earlier vear.

Worksheet 2-B. Are Any of Your Benefits Taxable?

1	£	Varia	Decerde
neep	IOF	rour	Records

ords	

Α.	Enter the amount from box 5 of all your Forms SSA-1099 and RRB-1099. Include the full amount of any lump-sum benefit payments received in 2006, for 2006 and earlier years. (If you received more than one form, combine the amounts from box 5 and enter the total.)	Α
	Note. If the amount on line A is zero or less, stop here; none of your benefits are taxable this year.	
В.	Enter one-half of the amount on line A	В
C.	Add your taxable pensions, wages, interest, dividends, and other taxable income and enter the total	C
D.	 Enter any tax-exempt interest income (such as interest on municipal bonds) plus any exclusions from income for: Interest from qualified U.S. savings bonds, Employer-provided adoption benefits, Foreign earned income or foreign housing, or Income earned in American Samoa or Puerto Rico by bona fide residents 	D
Е.	Add lines B, C, and D and enter the total	Е
F.	 If you are: Married filing jointly, enter \$32,000 Single, head of household, qualifying widow(er), or married filing separately and you lived apart from your spouse for all of 2006, enter \$25,000 Married filing separately and you lived with your spouse at any time during 2006, enter -0 	F
G.	 Is the amount on line F less than or equal to the amount on line E? No. None of your benefits are taxable this year. Yes. Some of your benefits may be taxable. To figure how much of your benefits are taxable, see Which worksheet to use under How Much Is Taxable, later. 	



This type of lump-sum benefit payment should not be confused with the lump-sum death benefit that both the SSA and RRB pay to many of their beneficiaries. No part of the lump-sum death benefit is subject to tax.

Generally, you use your 2006 income to figure the taxable part of the total benefits received in 2006. However, you may be able to figure the taxable part of a lump-sum payment for an earlier year separately, using your income for the earlier year. You can elect this method if it lowers your taxable benefits. See Publication 915 for more information.

Repayments More Than Gross Benefits

In some situations, your Form SSA-1099 or Form RRB-1099 will show that the total benefits you repaid (box 4) are more than the gross benefits (box 3) you received. If this occurred, your net benefits in box 5 will be a negative figure (a figure in parentheses) and none of your benefits will be taxable. If you receive more than one form, a negative figure in box 5 of one form is used to offset a positive figure in box 5 of another form for that same year.

If you have any questions about this negative figure, contact your local Social Security Administration office or your local U.S. Railroad Retirement Board field office.

Joint return. If you and your spouse file a joint return, and your Form SSA-1099 or RRB-1099 has a negative figure in box 5 but your spouse's does not, subtract the amount in box 5 of your form from the amount in box 5 of your spouse's form. You do this to get your net benefits when figuring if your combined benefits are taxable.

Repayment of benefits received in an earlier year. If the total amount shown in box 5 of all of your Forms SSA-1099 and RRB-1099 is a negative figure, you can take an itemized deduction for the part of this negative figure that represents benefits you included in gross income in an earlier year.

If this deduction is \$3,000 or less, it is subject to the 2%-of-adjusted-gross-income limit that applies to certain miscellaneous itemized deductions. Claim it on Schedule A (Form 1040), line 22.

If this deduction is more than \$3,000, you have to follow some special instructions. See Publication 915 for those instructions.

Sickness and **Injury Benefits**

Generally, you must report as income any amount you receive for personal injury or sickness through an accident or health plan that is paid for by your employer. If both you and your employer pay for the plan, only the amount you receive that is due to your employer's payments is reported as income. However, certain payments may not be taxable to you. Some of these payments are discussed later in this section. Also, see Military and Government Disability Pensions in Publication 525.

Cost paid by you. If you pay the entire cost of an accident or health plan, do not include any amounts you receive

from the plan for personal injury or sickness as income on your tax return. If your plan reimbursed you for medical expenses you deducted in an earlier year, you may have to include some, or all, of the reimbursement in your income.

Disability Pensions

If you retired on disability, you must include in income any disability pension you receive under a plan that is paid for by your employer. You must report your taxable disability payments as wages on line 7 of Form 1040 or Form 1040A or on line 8 of Form 1040NR until you reach minimum retirement age. Minimum retirement age generally is the age at which you can first receive a pension or annuity if you are not disabled.

If you were 65 or older by the end of 2006, or you TIP were retired on permanent and total disability and received taxable disability income, you may be able to claim the credit for the elderly or the disabled. See Credit for the Elderly or the Disabled, later. For more information on this credit, see Publication 524, Credit for the Elderly or the Disabled.

Beginning on the day after you reach minimum retirement age, payments you receive are taxable as a pension or annuity. Report the payments on lines 16a and 16b of Form 1040, on lines 12a and 12b of Form 1040A, or on lines 17a and 17b of Form 1040NR. For more information on pensions and annuities, see Publication 575.

Retirement and profit-sharing plans. If you receive payments from a retirement or profit-sharing plan that does not provide for disability retirement, do not treat the payments as a disability pension. The payments must be reported as a pension or annuity.

Accrued leave payment. If you retire on disability, any lump-sum payment you receive for accrued annual leave is a salary payment. The payment is not a disability payment. Include it in your income in the tax year you receive it.

Long-Term Care Insurance Contracts

Long-term care insurance contracts generally are treated as accident and health insurance contracts. Amounts you receive from them (other than policyholder dividends or premium refunds) generally are excludable from income as amounts received for personal injury or sickness. However, the amount you can exclude may be limited. Long-term care insurance contracts are discussed in more detail in Publication 525.

Workers' Compensation

Amounts you receive as workers' compensation for an occupational sickness or injury are fully exempt from tax if they are paid under a workers' compensation act or a statute in the nature of a workers' compensation act. The exemption also applies to your survivors. The exemption, however, does not apply to retirement plan benefits you receive based on your age, length of service, or prior contributions to the plan, even if you retired because of an occupational sickness or injury.



If part of your workers' compensation reduces your social security or equivalent railroad retirement benefits received, that part is considered social security (or equivalent railroad retirement) benefits and may be taxable. For a discussion of the taxability of these benefits, see Social Security and Equivalent Railroad Retirement Benefits, earlier.

Return to work. If you return to work after qualifying for workers' compensation, salary payments you receive for performing light duties are taxable as wages.

Other Sickness and Injury Benefits

In addition to disability pensions and annuities, you may receive other payments for sickness or injury.

Federal Employees' Compensation Act (FECA). Payments received under this Act for personal injury or sickness, including payments to beneficiaries in case of death, are not taxable. However, you are taxed on amounts you receive under this Act as continuation of pay for up to 45 days while a claim is being decided. Report this income on line 7 of Form 1040 or Form 1040A or on line 1 of Form 1040EZ. Also, pay for sick leave while a claim is being processed is taxable and must be included in your income as wages.



If part of the payments you receive under FECA reduces your social security or equivalent railroad retirement benefits received, that part is considered social security (or equivalent railroad retirement) benefits and may be taxable.

Other compensation. Many other amounts you receive as compensation for sickness or injury are not taxable. These include the following amounts.

- Benefits you receive under an accident or health insurance policy on which either you paid the premiums or your employer paid the premiums but you had to include them in your income.
- Disability benefits you receive for loss of income or earning capacity as a result of injuries under a no-fault car insurance policy.
- Compensation you receive for permanent loss or loss of use of a part or function of your body, for your permanent disfigurement, or for such loss or disfigurement suffered by your spouse or dependents. This compensation must be based only on the injury and not on the period of your absence from work. These benefits are not taxable even if your employer pays for the accident and health plan that provides these benefits.

Life Insurance Proceeds

Life insurance proceeds paid to you because of the death of the insured person are not taxable unless the policy was turned over to you for a price. This is true even if the proceeds were paid under an accident or health insurance policy or an endowment contract.

Proceeds not received in installments. If death benefits are paid to you in a lump sum or other than at regular intervals, include in your income only the benefits that are more than the amount payable to you at the time of the insured person's death. If the benefit payable at death is not specified, you include in your income the benefit payments that are more than the present value of the payments at the time of death.

Proceeds received in installments. If you receive life insurance proceeds in installments, you can exclude part of each installment from your income.

To determine the excluded part, divide the amount held by the insurance company (generally the total lump sum payable at the death of the insured person) by the number of installments to be paid. Include anything over this excluded part in your income as interest.

Installments for life. If, as the beneficiary under an insurance contract, you are entitled to receive the proceeds in installments for the rest of your life without a refund or period-certain guarantee, you figure the excluded part of each installment by dividing the amount held by the insurance company by your life expectancy. If there is a refund or period-certain guarantee, the amount held by the insurance company for this purpose is reduced by the actuarial value of the guarantee.

Surviving spouse. If your spouse died before October 23, 1986, and insurance proceeds paid to you because of the death of your spouse are received in installments, you can exclude up to \$1,000 a year of the interest included in the installments. If you remarry, you can continue to take the exclusion.

Surrender of policy for cash. If you surrender a life insurance policy for cash, you must include in income any proceeds that are more than the cost of the life insurance policy. In general, your cost (or investment in the contract) is the total of premiums that you paid for the life insurance policy, less any refunded premiums, rebates, dividends, or unrepaid loans that were not included in your income. You should receive a Form 1099-R showing the total proceeds and the taxable part. Report these amounts on lines 16a and 16b of Form 1040, lines 12a and 12b of Form 1040A, or lines 17a and 17b of Form 1040NR.

Endowment Contract Proceeds

An endowment contract is a policy under which you are paid a specified amount of money on a certain date unless you die before that date, in which case, the money is paid to your designated beneficiary. Endowment proceeds paid in a lump sum to you at maturity are taxable only if the proceeds are more than the cost of the policy. To determine your cost, subtract any amount that you previously received under the contract and excluded from your income from the total premiums (or other consideration) paid for the contract. Include the part of the lump-sum payment that is more than your cost in your income.

Endowment proceeds that you choose to receive in installments instead of a lump-sum payment at the maturity of the policy are taxed as an annuity. This is explained in Publication 575. For this treatment to apply, you must choose to receive the proceeds in installments before receiving any part of the lump sum. This election must be made within 60 days after the lump-sum payment first becomes payable to you.

Accelerated Death Benefits

Certain amounts paid as accelerated death benefits under a life insurance contract or viatical settlement before the insured's death are excluded from income if the insured is terminally or chronically ill. However, see *Exception*, later. For a chronically ill individual, accelerated death benefits paid on the basis of costs incurred for qualified long-term care services are fully excludable. Accelerated death benefits paid on a per diem or other periodic basis without regard to the costs are excludable up to a limit.

In addition, if any portion of a death benefit under a life insurance contract on the life of a terminally or chronically ill individual is sold or assigned to a viatical settlement provider, the amount received also is excluded from income. Generally, a viatical settlement provider is one who regularly engages in the business of buying or taking assignment of life insurance contracts on the lives of insured individuals who are terminally or chronically ill.

To report taxable accelerated death benefits made on a per diem or other periodic basis, you must file Form 8853, Archer MSAs and Long-Term Care Insurance Contracts, with your return.

Terminally or chronically ill defined. A terminally ill person is one who has been certified by a physician as having an illness or physical condition that reasonably can be expected to result in death within 24 months from the date of the certification. A chronically ill person is one who is not terminally ill but has been certified (within the previous 12 months) by a licensed health care practitioner as meeting either of the following conditions.

- The person is unable to perform (without substantial help) at least two activities of daily living for a period of 90 days or more because of a loss of functional capacity.
- The person requires substantial supervision to protect himself or herself from threats to health and safety due to severe cognitive impairment.

Exception. The exclusion does not apply to any amount paid to a person other than the insured if that other person has an insurable interest in the life of the insured because the insured:

- Is a director, officer, or employee of the other person, or
- Has a financial interest in the business of the other person.

Sale of Home

You may be able to exclude from income any gain up to \$250,000 (\$500,000 on a joint return in most cases) on the sale of your main home. Generally, if you can exclude all of the gain, you do not need to report the sale on your tax return. You can choose not to take the exclusion by including the gain from the sale in your gross income on your tax return for the year of the sale.

Main home. Usually, your main home is the home you live in most of the time and can be a:

- House,
- Houseboat,
- Mobile home,

- Cooperative apartment, or
- Condominium.

Maximum Amount of Exclusion

You can exclude up to \$250,000 of the gain on the sale of your main home if all of the following are true.

- You meet the ownership test.
- You meet the use test.
- During the 2-year period ending on the date of the sale, you did not exclude gain from the sale of another home.

You can exclude up to \$500,000 of the gain on the sale of your main home if all of the following are true.

- You are married and file a joint return for the year.
- Either you or your spouse meets the ownership test.
- Both you and your spouse meet the use test.
- During the 2-year period ending on the date of the sale, neither you nor your spouse excluded gain from the sale of another home.

Ownership and Use Tests

To claim the exclusion, you must meet the ownership and use tests. This means that during the 5-year period ending on the date of the sale, you must have:

- Owned the home for at least 2 years (the ownership test), and
- Lived in the home as your main home for at least 2 years (the use test).

Exception to ownership and use tests. If you owned and lived in the property as your main home for less than 2 years, you still can claim an exclusion in some cases. Generally, you must have sold the home due to a change in place of employment, health, or unforeseen circumstances. The maximum amount you can exclude will be reduced. See Publication 523, Selling Your Home, for more information.

Exception to use test for individuals with a disability.

There is an exception to the use test if, during the 5-year period before the sale of your home:

- You become physically or mentally unable to care for yourself, and
- You owned and lived in your home as your main home for a total of at least 1 year.

Under this exception, you are considered to live in your home during any time that you own the home and live in a facility (including a nursing home) that is licensed by a state or political subdivision to care for persons in your condition.

If you meet this exception to the use test, you still have to meet the 2-out-of-5-year ownership test to claim the exclusion.

Exception to ownership test for property acquired in a like-kind exchange. You must have owned your main home for at least 5 years to qualify for the exclusion if you acquired your main home in a like-kind exchange. This special 5-year ownership rule continues to apply to a home

you acquired in a like-kind exchange and gave to another person. A like-kind exchange is an exchange of property held for productive use in a trade or business or for investment. See Publication 523 for more information.

Married Persons

In the special situations discussed below, if you and your spouse file a joint return for the year of sale, you can exclude gain if either spouse meets the ownership and use tests. However, see *Maximum Amount of Exclusion*, earlier.

Death of spouse before sale. If your spouse died and you did not remarry before the date of sale, you are considered to have owned and lived in the property as your main home during any period of time when your spouse owned and lived in it as a main home.

Home transferred from spouse. If your home was transferred to you by your spouse (or former spouse if the transfer was incident to divorce), you are considered to have owned it during any period of time when your spouse owned it.

Use of home after divorce. You are considered to have used property as your main home during any period when:

- You owned it, and
- Your spouse or former spouse is allowed to live in it under a divorce or separation instrument and uses it as his or her main home.

Business Use or Rental of Home

You may be able to exclude gain from the sale of a home that you have used for business or to produce rental income. But, you must meet the ownership and use tests. See Publication 523 for more information.

Depreciation after May 6, 1997. If you were entitled to take depreciation deductions because you used your home for business purposes or as rental property, you cannot exclude the part of your gain equal to any depreciation allowed or allowable as a deduction for periods after May 6, 1997. See Publication 523 for more information.

Reporting the Sale

Do not report the 2006 sale of your main home on your tax return unless:

- You have a gain and you do not qualify to exclude all of it, or
- You have a gain and you choose not to exclude it.

If you have any taxable gain on the sale of your main home that cannot be excluded, report the entire gain on Schedule D (Form 1040). If you used your home for business or to produce rental income, you may have to use Form 4797, Sales of Business Property, to report the sale of the business or rental part. See Publication 523 for more information.

Other Items

The following items generally are excluded from taxable income. You should not report them on your return, unless otherwise indicated as taxable or includable in income.

Gifts and inheritances. Generally, property you receive as a gift, bequest, or inheritance is not included in your income. However, if property you receive this way later produces income such as interest, dividends, or rents, that income is taxable to you. If property is given to a trust and the income from it is paid, credited, or distributed to you, that income also is taxable to you. If the gift, bequest, or inheritance is the income from property, that income is taxable to you.

Veterans' benefits. Do not include in your income any veterans' benefits paid under any law, regulation, or administrative practice administered by the Department of Veterans Affairs (VA). See Publication 525.

Public assistance benefits. Other items that are generally excluded from taxable income also include the following public assistance benefits.

Welfare benefits. Do not include in your income benefit payments from a public welfare fund, such as payments due to blindness. However, you must include in your income any welfare payments that are compensation for services or that are obtained fraudulently.

Payments from a state fund for victims of crime. These payments should not be included in the victims' incomes if they are in the nature of welfare payments. Do not deduct medical expenses that are reimbursed by such a fund.

Mortgage assistance payments. Payments made under section 235 of the National Housing Act for mortgage assistance are not included in the homeowner's income. Interest paid for the homeowner under the mortgage assistance program cannot be deducted.

Payments to reduce cost of winter energy use. Payments made by a state to qualified people to reduce their cost of winter energy use are not taxable.

Nutrition Program for the Elderly. Food benefits you receive under the Nutrition Program for the Elderly are not taxable. If you prepare and serve free meals for the program, include in your income as wages the cash pay you receive, even if you also are eligible for food benefits.

Alternative trade adjustment assistance (ATAA) payments. Payments you receive from a state agency under the Demonstration Project for Alternative Trade Adjustment Assistance for Older Workers (ATAA) must be included in your income. The state must send you Form 1099-G to advise you of the amount you should include in income. The amount should be reported on Form 1040, line 21.

Persons with disabilities. If you have a disability, you must include in income compensation you receive for services you perform unless the compensation is otherwise excluded. However, you do not include in income the value of goods, services, and cash that you receive, not in return for your services, but for your training and rehabilitation because you have a disability. Excludable amounts include payments for transportation and attendant care,

such as interpreter services for the deaf, reader services for the blind, and services to help mentally retarded persons do their work.

Medicare. Medicare benefits received under title XVIII of the Social Security Act are not includible in the gross income of the individuals for whom they are paid. This includes basic (part A (Hospital Insurance Benefits for the Aged)) and supplementary (part B (Supplementary Medical Insurance Benefits for the Aged)).

Old-age, survivors, and disability insurance benefits (OASDI). OASDI payments under section 202 of title II of the Social Security Act are not includible in the gross income of the individuals to whom they are paid. This applies to old-age insurance benefits, and insurance benefits for wives, husbands, children, widows, widowers, mothers and fathers, and parents, as well as the lump-sum death payment.

Cancellation of indebtedness because of Hurricane Katrina. If you were relieved of nonbusiness debt on or after August 25, 2005, and before January 1, 2007, and your main home was in the Hurricane Katrina disaster area on August 25, 2005, you may not have to include the cancelled debt in income. If your main home was located outside the core disaster area, you also must have suffered an economic loss because of Hurricane Katrina. See Publication 4492 for more information.

Adjustments to Income

You may be able to subtract amounts from your total income (Form 1040, line 22 or Form 1040A, line 15) or total effectively connected income (Form 1040NR, line 23) to get your adjusted gross income (Form 1040, line 37; Form 1040A, line 21; or Form 1040NR, line 35). Some adjustments to income follow.

- Contributions to your individual retirement arrangement (IRA) (Form 1040, line 32; Form 1040A, line 17; or Form 1040NR, line 31), explained later in this publication.
- Certain moving expenses (line 26 of Form 1040 or Form 1040NR) if you changed job locations or started a new job in 2006. See Publication 521, Moving Expenses, or see Form 3903, Moving Expenses, and its instructions.
- Some health insurance costs (Form 1040, line 29 or Form 1040NR, line 28) if you were self-employed and had a net profit for the year, or if you received wages in 2006 from an S corporation in which you were a more than 2% shareholder. For more details, see Publication 535, Business Expenses.
- Payments to your self-employed SEP, SIMPLE, or qualified plan (Form 1040, line 28 or Form 1040NR, line 27). For more information, including limits on how much you can deduct, see Publication 560, Retirement Plans for Small Business.

- Penalties paid on early withdrawal of savings (Form 1040, line 30; Form 1040A, line 16; or Form 1040NR, line 29). Form 1099-INT, Interest Income, or Form 1099-OID, Original Issue Discount, will show the amount of any penalty you were charged.
- Alimony payments (Form 1040, line 31a). For more information, see Publication 504, Divorced or Separated Individuals.

There are other items you can claim as adjustments to income. These adjustments are discussed in your tax return instructions.

Individual Retirement **Arrangement (IRA) Contributions and Deductions**

This section explains the tax treatment of amounts you pay into traditional IRAs. A traditional IRA is any IRA that is not a Roth or SIMPLE IRA. Roth and SIMPLE IRAs are defined earlier in the IRA discussion under *Retirement Plan* Distributions. For more detailed information, see Publication 590.

Contributions. An IRA is a personal savings plan that offers you tax advantages to set aside money for your retirement. Two advantages of a traditional IRA are:

- You may be able to deduct some or all of your contributions to it, depending on your circumstances, and
- Generally, amounts in your IRA, including earnings and gains, are not taxed until distributed.



Although interest earned from your traditional IRA generally is not taxed in the year earned, it is not tax-exempt interest. Do not report this interest on your tax return as tax-exempt interest.

General limit. The most that can be contributed for any year to your traditional IRA is the lesser of the following amounts.

- Your compensation that you must include in income for the year, or
- \$4,000 (\$5,000 if you were age 50 or older by the end of 2006).

Contributions to spousal IRAs. In the case of a married couple filing a joint return, up to \$4,000 (\$5,000 for each spouse age 50 or older by the end of 2006) can be contributed to IRAs on behalf of each spouse, even if one spouse has little or no compensation.

For more information on the general limit and the spousal IRA limit, see How Much Can Be Contributed? in Publication 590.

Deductible contribution. Generally, you can deduct the lesser of the contributions to your traditional IRA for the year or the general limit (or spousal IRA limit, if applicable) just explained. However, if you or your spouse was covered by an employer retirement plan at any time during the year for which contributions were made, you may not be able to deduct all of the contributions. Your deduction may be reduced or eliminated, depending on your filing status and the amount of your income.

Nondeductible contribution. The difference between your total permitted contributions and your IRA deduction, if any, is your nondeductible contribution. You must file Form 8606, Nondeductible IRAs, to report nondeductible contributions even if you do not have to file a tax return for the year.

4. Deductions

Most taxpayers have a choice of taking a standard deduction or itemizing their deductions. You benefit from the standard deduction if your standard deduction is more than the total of your allowable itemized deductions. If you have a choice, you should use the method that gives you the lower tax.

Standard Deduction

The standard deduction is a dollar amount that reduces the amount of income on which you are taxed. It is a benefit that eliminates the need for many taxpayers to itemize actual deductions. The standard deduction is higher for taxpayers who are age 65 or older or blind.

The standard deduction amounts for most taxpayers under age 65 are shown in Table 4-1.

Persons not eligible for the standard deduction. Your standard deduction is zero and you should itemize any deductions you have if:

- You are married and filing a separate return, and your spouse itemizes deductions,
- You are filing a tax return for a short tax year because of a change in your annual accounting period, or
- You are a nonresident or dual-status alien during the year. You are considered a dual-status alien if you were both a nonresident alien and a resident alien during the year.

If you are a nonresident alien who is married to a U.S. citizen or resident alien at the end of the year, you can choose to be treated as a U.S. resident. See Publication 519, U.S. Tax Guide for Aliens. If you make this choice, you can take the standard deduction.

Higher standard deduction for age 65 or older. You are entitled to a higher standard deduction if you are age 65 or older at the end of the year. You are considered 65 on the day before your 65th birthday. Therefore, you can take the higher standard deduction for 2006 if you were born before January 2, 1942.

Use Table 4-2 to find the amount of your standard deduction.

Higher standard deduction for blindness. If you are blind on the last day of the year and you do not itemize deductions, you are entitled to a higher standard deduction. Use Table 4-2 to find the amount. You qualify for this benefit if you are totally or partly blind.

Partly blind. If you are partly blind, you must get a certified statement from an eye physician or registered optometrist that:

- You cannot see better than 20/200 in the better eye with glasses or contact lenses, or
- Your field of vision is not more than 20 degrees.

If your eye condition will never improve beyond these limits, the statement should include this fact. You must keep the statement in your records.

If your vision can be corrected beyond these limits only by contact lenses that you can wear only briefly because of pain, infection, or ulcers, you can take the higher standard deduction for blindness if you otherwise qualify.

Spouse 65 or older or blind. You can take a higher standard deduction if your spouse is age 65 or older or blind and:

- You file a joint return, or
- You file a separate return and can claim an exemption for your spouse because your spouse had no gross income and an exemption for your spouse could not be claimed by another taxpayer.



You cannot claim the higher standard deduction for an individual other than yourself and your spouse.

Decedents. The amount of the standard deduction for a decedent's final return is the same as it would have been had the decedent continued to live. However, if the decedent was not 65 or older at the time of death, the higher standard deduction for age cannot be claimed.

Examples. The following examples illustrate how to determine your standard deduction using Tables 4-1 and 4-2.

Example 1. Larry, 66, and Donna, 67, are filing a joint return for 2006. Neither is blind. They decide not to itemize their deductions. They use Table 4-2. Their standard deduction is \$12,300.

Example 2. Assume the same facts as in Example 1 except that Larry is blind at the end of 2006. They use Table 4-2. Larry and Donna's standard deduction is \$13,300.

Example 3. Susan, 67, who is blind, qualifies as head of household in 2006. She has no itemized deductions. She uses Table 4-2. Her standard deduction is \$10,050.

Additional exemption amount for housing individuals displaced by Hurricane Katrina. In 2005 and 2006, you may be able to take an additional \$500 exemption, up to \$2,000, for each displaced person you shelter because of Hurricane Katrina. See Publication 4492 for more information about the requirements and limitations.

Standard Deduction for Dependents

The standard deduction for an individual for whom an exemption can be claimed on another person's tax return generally is limited to the greater of:

- \$850, or
- The individual's earned income for the year plus \$300 (but not more than the regular standard deduction amount, generally \$5,150).

However, if the individual is age 65 or older or blind, his or her standard deduction may be higher. See Table 4-3 to determine his or her standard deduction. Also, see Table 4-3 for a definition of earned income.

2006 Standard Deduction Tables



If you are married filling a separate return and your spouse itemizes deductions, or if you are a dual-status alien, you cannot take the standard deduction even if you were born before January 2, 1942, or you are blind.

Table 4-1. **Standard Deduction Chart for** Most People*

IF your filing status is	THEN your standard deduction is
Single or Married filing separately	\$ 5,150
Married filing jointly or Qualifying widow(er) with dependent child	10,300
Head of household	7,550

* Do not use this chart if you were born before January 2, 1942, or you are blind, or if someone else can claim an exemption for you (or your spouse if married filing jointly). Use Table 4-2 or 4-3 instead.

Table 4-2. **Standard Deduction Chart for** People Born Before January 2, 1942, or Who are Blind*

Check the correct number of boxes below. Then go to the chart.			
You	Born before January 2, 1942	Blind	
Your spouse, if claiming spouse's exemption	Born before January 2, 1942	Blind 🗌	
Total number of boxes y	ou checked		
IF your filing status is	AND the number in the box above is	THEN your standard deduction is	
Single	1 2	\$ 6,400 7,650	
Married filing identity or			
Married filing jointly or Qualifying widow(er) with dependent child	1 2 3 4	11,300 12,300 13,300 14,300	
Qualifying widow(er)	2 3	12,300 13,300	

* If someone can claim an exemption for you (or your spouse if married filing jointly), use Table 4-3 instead.

Table 4-3. Standard Deduction Worksheet for Dependents

Use this worksheet only if someone else can claim an exemption for you (or your spouse if married filing jointly).

che	ou were born before January 2, 1942, or ck the correct number of boxes below. The ksheet.	
Υοι	January 2, 1942	Blind
	ur spouse, if claiming Born before use's exemption January 2, 1942	Blind
Tot	al number of boxes you checked]
1.	Enter your earned income (defined below). If none, enter -0	1
2.	Additional amount	2. \$300
3.	Add lines 1 and 2.	3
4.	Minimum standard deduction.	4. \$850
5.	Enter the larger of line 3 or line 4.	5
	 Enter the amount shown below for your filing status. Single or Married filing separately—\$5,150 Married filing jointly or Qualifying widow(er) with dependent child—\$10,300 Head of household—\$7,550 	6
7. :	Standard deduction.	
	 a. Enter the smaller of line 5 or line 6. If born after January 1, 1942, and not blind, stop here. This is your standard deduction. Otherwise, go on to line 7b. b. If born before January 2, 1942, or blind multiple \$1,050 (\$1,000 if 	7a
	blind, multiply \$1,250 (\$1,000 if married or qualifying widow(er) with dependent child) by the number in the box above.	7b
	c. Add lines 7a and 7b. This is your standard deduction for 2006.	7c

Earned income includes wages, salaries, tips, professional fees, and other compensation received for personal services you performed. It also includes any amount received as a scholarship that you must include in your income.

Itemized Deductions

Some individuals should itemize their deductions because it will save them money. Others should itemize because they do not qualify for the standard deduction. See the discussion under Standard Deduction, earlier, to decide if it would be to your advantage to itemize deductions.

Medical and dental expenses, some taxes, certain interest expenses, charitable contributions, casualty and theft losses, and certain other miscellaneous expenses may be itemized as deductions on Schedule A (Form 1040 or Form 1040NR).



You may be subject to a limit on some of your itemized deductions if your adjusted gross income (AGI) is more than \$150,500 (\$75,250 if you file married filing separately).

You may benefit from itemizing your deductions on Schedule A (Form 1040 or Form 1040NR) if you:

- Cannot take the standard deduction,
- Had uninsured medical or dental expenses that are more than 7.5% of your adjusted gross income (see Medical and Dental Expenses, next),
- Paid interest and taxes on your home,
- Had large unreimbursed employee business expenses or other miscellaneous deductions,
- Had large uninsured casualty or theft losses,
- Made large contributions to qualified charities (see Publication 526, Charitable Contributions), or
- Have total itemized deductions that are more than the standard deduction to which you otherwise are entitled.

See the Schedule A (Form 1040 or Form 1040NR) instructions for more information.

Medical and Dental Expenses

You can deduct certain medical and dental expenses you paid for yourself, your spouse, and your dependents, if you itemize your deductions on Schedule A (Form 1040).

Table 4-4 shows items that you can or cannot include in figuring your medical expense deduction. For more information, see the following discussions of selected items, which are presented in alphabetical order. More information can also be found in Publication 502, Medical and Dental Expenses.



You can deduct only the amount of your medical and dental expenses that is more than 7.5% of CAUTION your adjusted gross income shown on Form 1040. line 38.

What to include. Generally, you can include only the medical and dental expenses you paid this year, regardless of when the services were provided. If you pay medical expenses by check, the day you mail or deliver the check generally is the date of payment. If you use a pay-by-phone or online account to pay your medical expenses, the date reported on the statement of the financial institution showing when payment was made is the date of payment. You can include medical expenses you charge to your credit card in the year the charge is made. It does not matter when you actually pay the amount charged.

Home Improvements

You can include in medical expenses amounts you pay for home improvements if their main purpose is medical care for you, your spouse, or your dependent.

Only reasonable costs to accommodate a home to your disabled condition (or that of your spouse or your dependents who live with you) are considered medical care. Additional costs for personal motives, such as for architectural or aesthetic reasons, are not medical expenses. Publication 502 contains additional information and examples, including a capital expense worksheet, to assist you in figuring the amount of the capital expense that you can include in your medical expenses. Also, see Publication 502 for information about deductible operating and upkeep expenses related to such capital expense items, and for information about improvements, for medical reasons, to property rented by a person with disabilities.

Household Help

You cannot include in medical expenses the cost of household help, even if such help is recommended by a doctor. This is a personal expense that is not deductible. However, you may be able to include certain expenses paid to a person providing nursing-type services. For more information, see Nursing Services, later. Also, certain maintenance or personal care services provided for qualified long-term care can be included in medical expenses. For more information, see Qualified long-term care services, later.

Hospital Services

You can include in medical expenses amounts you pay for the cost of inpatient care at a hospital or similar institution if a principal reason for being there is to receive medical care. This includes amounts paid for meals and lodging. Also, see *Meals and Lodging*, later.

Long-Term Care

You can include in medical expenses amounts paid for qualified long-term care services and premiums paid for gualified long-term care insurance contracts.

Qualified long-term care services. Qualified long-term care services are necessary diagnostic, preventive, therapeutic, curing, treating, mitigating, rehabilitative services, and maintenance and personal care services (defined later) that are:

- 1. Required by a chronically ill individual, and
- 2. Provided pursuant to a plan of care prescribed by a licensed health care practitioner.

Chronically ill individual. An individual is chronically ill if, within the previous 12 months, a licensed health care practitioner has certified that the individual meets either of the following descriptions.

1. He or she is unable to perform at least two activities of daily living without substantial assistance from another individual for at least 90 days, due to a loss of functional capacity. Activities of daily living are eating, toileting, transferring, bathing, dressing, and continence.

Table 4-4. Medical and Dental Expenses Checklist

ou can include:		You cannot include:	
 Bandages Birth control pills prescribed by your doctor Capital expenses for equipment or improvements to your home needed for medical care (see Publication 502) Certain fertility enhancement procedures (see Publication 502) Certain weight-loss expenses for obesity Diagnostic devices Expenses of an organ donor Eye surgery—to promote the correct function of the eye Guide dogs or other animals aiding the blind, deaf, and disabled Hospital services fees (lab work, therapy, nursing services, surgery, etc.) Lead-based paint removal (see Publication 502) Legal abortion Legal operation to prevent having children such as a vasectomy or tubal ligation Long-term care contracts, qualified (see Publication 502) Meals and lodging provided by a hospital during medical treatment 	 Medical and hospital insurance premiums Medical services fees (from doctors, dentists, surgeons, specialists, and other medical practitioners) Oxygen equipment and oxygen Part of life-care fee paid to retirement home designated for medical care Prescription medicines (prescribed by a doctor) and insulin Psychiatric and psychological treatment Social security tax, Medicare tax, FUTA, and state employment tax for worker providing medical care (see Publication 502) Special items (artificial limbs, false teeth, eyeglasses, contact lenses, hearing aids, crutches, wheelchair, etc.) Special school or home for mentally or physically disabled persons (see Publication 502) Stop-smoking programs Transportation for needed medical care Treatment at a drug or alcohol center (includes meals and lodging provided by the center) Wages for nursing services (see Publication 502) 	 Contributions to Archer MSAs (see Publication 969) Baby sitting and childcare Bottled water Diaper service Expenses for your general health (even if following your doctor's advice) such as: Health club dues Household help (even if recommended by a doctor) Social activities, such as dancing or swimming lessons Trip for general health improvement Flexible spending account reimbursements for medical expenses (if contributions were on a pretax basis) (see Publication 502) Funeral, burial, or cremation expenses Health savings account payments for medical expenses (see Publication 502) Illegal operation or treatment Life insurance or income protection policies, or policies providing payment for loss of life, limb, sight, etc. Maternity clothes 	 Medical insurance included in a car insurance policy covering all persons injured in or by your ca Medicine you buy without a prescription Nursing care for a healthy baby Prescription drugs you brought in (or ordered shipped) from another country, in most cases (see Publication 502) Nutritional supplements, vitamins herbal supplements, "natural medicines," etc., unless recommended by a medical practitioner as a treatment for a specific medical condition diagnosed by a physician Surgery for purely cosmetic reasons (see Publication 502) Toothpaste, toiletries, cosmetics, etc. Teeth whitening Weight-loss expenses not for the treatment of obesity or other disease

2. He or she requires substantial supervision to be protected from threats to health and safety due to severe cognitive impairment.

Maintenance and personal care services. Maintenance or personal care services is care which has as its primary purpose the providing of a chronically ill individual with needed assistance with his or her disabilities (including protection from threats to health and safety due to severe cognitive impairment).

Qualified long-term care insurance contracts. A qualified long-term care insurance contract is an insurance contract that provides only coverage of qualified long-term care services. The contract must:

- 1. Be guaranteed renewable,
- Not provide for a cash surrender value or other money that can be paid, assigned, pledged, or borrowed,
- Provide that refunds, other than refunds on the death of the insured or complete surrender or cancellation of the contract, and dividends under the contract must be used only to reduce future premiums or increase future benefits, and
- 4. Generally not pay or reimburse expenses incurred for services or items that would be reimbursed under Medicare, except where Medicare is a secondary payer, or the contract makes *per diem* or other periodic payments without regard to expenses.

The amount of qualified long-term care premiums you can include is limited. You can include the following as medical expenses on Schedule A (Form 1040).

- 1. Qualified long-term care premiums up to the amounts shown below.
 - a. Age 40 or under \$280.
 - b. Age 41 to 50 \$530.
 - c. Age 51 to 60 \$1,060.
 - d. Age 61 to 70 \$2,830.
 - e. Age 71 or over \$3,530.
- 2. Unreimbursed expenses for qualified long-term care services.

Note. The limit on premiums is for each person.

Meals and Lodging

You can include in medical expenses the cost of meals and lodging at a hospital or similar institution if your main reason for being there is to receive medical care.

You may be able to include in medical expenses the cost of lodging (but not meals) not provided in a hospital or similar institution. You can include the cost of such lodging while away from home if all of the following requirements are met.

- The lodging is primarily for, and essential to, medical care.
- The medical care is provided by a doctor in a licensed hospital or in a medical care facility related to, or the equivalent of, a licensed hospital.
- The lodging is not lavish or extravagant under the circumstances.
- There is no significant element of personal pleasure, recreation, or vacation in the travel away from home.

The amount you include in medical expenses for lodging cannot be more than \$50 per night for each person. You can include lodging for a person traveling with the person receiving the medical care. For example, if a parent is traveling with a sick child, up to \$100 per night can be included as a medical expense for lodging. (Meals are not included.)

Nursing home. You can include in medical expenses the cost of medical care in a nursing home or a home for the aged for yourself, your spouse, or your dependents. This includes the cost of meals and lodging in the home if a main reason for being there is to get medical care.

Do not include the cost of meals and lodging if the reason for being in the home is personal. However, you can include in medical expenses the part of the cost that is for medical or nursing care.

Medical Insurance Premiums

You can include in medical expenses insurance premiums you pay for policies that cover medical care. Policies can provide payment for:

- Hospitalization, surgical fees, X-rays, etc.,
- Prescription drugs,
- Replacement of lost or damaged contact lenses,

- Qualified long-term care insurance contracts (subject to the additional limits discussed under *Qualified long-term care insurance contracts*, earlier), or
- Membership in an association that gives cooperative or so-called free-choice medical service, or group hospitalization and clinical care.

You cannot deduct insurance premiums paid with pretax dollars because the premiums are not included in box 1 of Form W-2.

If you have a policy that provides more than one kind of payment, you can include the premiums for the medical care part of the policy if the charge for the medical part is reasonable. The cost of the medical portion must be separately stated in the insurance contract or given to you in a separate statement.

Medicare Part A. If you are covered under social security (or if you are a government employee who paid Medicare tax), you are enrolled in Medicare Part A. The payroll tax paid for Medicare Part A is not a medical expense. If you are not covered under social security (or were not a government employee who paid Medicare tax), you can enroll voluntarily in Medicare Part A. In this situation you can include the premiums you paid for Medicare Part A as a medical expense on your tax return.

Medicare Part B. Medicare Part B is a supplemental medical insurance. Premiums you pay for Medicare Part B are a medical expense. If you applied for it at age 65 or after you became disabled, you can include in medical expenses the monthly premiums you paid. If you were over age 65 or disabled when you first enrolled, check the information you received from the Social Security Administration to find out your premium.

Medicare Part D. Medicare Part D is a voluntary prescription drug insurance program for persons with Medicare Part A or Part B. It went into effect on January 1, 2006. You can include as a medical expense, premiums you pay for Medicare D. You can also include as a medical expense any yearly deductible you pay for your prescription drugs before your prescription drug coverage begins, and any part of the cost of prescription drugs that you pay as co-payments or coinsurance. You cannot include in medical expenses the cost of prescription drugs that is paid for by insurance.

Prepaid insurance premiums. Insurance premiums you pay before you are age 65 for medical care for yourself, your spouse, or your dependents, after you reach age 65 are medical care expenses in the year paid if they are:

- Payable in equal yearly installments, or more often, and
- Payable for at least 10 years, or until you reach age 65 (but not for less than 5 years).

Medicines

You can include in medical expenses amounts you pay for prescribed medicines and drugs. A prescribed drug is one that requires a prescription by a doctor for its use by an individual. You can also include amounts you pay for insulin. Except for insulin, you cannot include in medical expenses amounts you pay for a drug that is not prescribed. **Note.** This rule applies only to the deduction for medical expenses. It does not limit reimbursements of medical expenses by employer-sponsored health plans that reimburse the cost of both prescription and nonprescription medicines.

Imported medicines and drugs. If you imported medicines or drugs from other countries, see *Medicines and Drugs From Other Countries*, under *What Expenses Are Not Includible*, in Publication 502.

Nursing Services

You can include in medical expenses wages and other amounts you pay for nursing services. The services need not be performed by a nurse as long as the services are of a kind generally performed by a nurse. This includes services connected with caring for the patient's condition, such as giving medication or changing dressings, as well as bathing and grooming the patient. These services can be provided in your home or another care facility.

Generally, only the amount spent for nursing services is a medical expense. If the attendant also provides personal and household services, amounts paid to the attendant must be divided between the time spent performing household and personal services and the time spent for nursing services. However, certain maintenance or personal care services provided for qualified long-term care can be included in medical expenses. See *Maintenance and personal care services* under *Qualified long-term care services*, earlier. Additionally, certain expenses for household services or for the care of a qualifying individual incurred to allow you to work may qualify for the child and dependent care credit. See *Child and Dependent Care Credit*, later, and Publication 503, Child and Dependent Care Expenses.

You can also include in medical expenses part of the amount you pay for that attendant's meals. Divide the food expense among the household members to find the cost of the attendant's food. Then divide that cost in the same manner as in the preceding paragraph. If you had to pay additional amounts for household upkeep because of the attendant, you can include the extra amounts with your medical expenses. This includes extra rent or utilities you pay because you moved to a larger apartment to provide space for the attendant.

Employment taxes. You can include as a medical expense social security tax, FUTA, Medicare tax, and state employment taxes you pay for a nurse, attendant, or other person who provides medical care. If the attendant also provides personal and household services, you can include as a medical expense only the amount of employment taxes paid for medical services as explained earlier under *Nursing Services*. For information on employment tax responsibilities of household employers, see Publication 926, Household Employer's Tax Guide.

Transportation

Amounts paid for transportation primarily for, and essential to, medical care qualify as medical expenses.

Car expenses. You can include out-of-pocket expenses, such as the cost of gas and oil, when you use a car for medical reasons. You cannot include depreciation, insurance, general repair, or maintenance expenses.

Instead of deducting the actual expenses, for 2006, you can deduct a standard rate of 18 cents a mile for use of your car for medical reasons.

You can also include parking fees and tolls. You can add these fees and tolls to your medical expenses whether you use actual expenses or use the standard mileage rate.

You can also include:

- Bus, taxi, train, or plane fares or ambulance service, and
- Transportation expenses of a nurse or other person who can give injections, medications, or other treatment required by a patient who is traveling to get medical care and is unable to travel alone.

Do not include transportation expenses if, for purely personal reasons, you choose to travel to another city for an operation or other medical care prescribed by your doctor.

5.

Credits

This chapter briefly discusses the credit for the elderly or disabled, the child and dependent care credit, and the earned income credit. You may be able to reduce your federal income tax by claiming one or more of these credits.

Credit for the Elderly or the Disabled

This section explains who qualifies for the credit for the elderly or the disabled and how to figure this credit. For more information, see Publication 524, Credit for the Elderly or the Disabled.



You can take the credit only if you file Form 1040 or Form 1040A. You cannot take the credit if you file Form 1040EZ.

Can You Take the Credit?

You can take the credit for the elderly or the disabled if:

- You are a qualified individual, and
- Your income is not more than certain limits.

See Figures 5-A and 5-B, later.

Qualified Individual

You are a qualified individual for this credit if you are a U.S. citizen or resident alien, and either of the following applies.

1. You were age 65 or older at the end of 2006.

- 2. You were under age 65 at the end of 2006 and all three of the following statements are true.
 - a. You retired on permanent and total disability (explained later).
 - b. You received taxable disability income for 2006.
 - c. On January 1, 2006, you had not reached mandatory retirement age (defined later under Disability income).



Age 65. You are considered to be age 65 on the day before your 65th birthday. Therefore, you are age 65 at the end of the year if you were born before January 2, 1942.

U.S. citizen or resident alien. You must be a U.S. citizen or resident alien (or be treated as a resident alien) to take the credit. Generally, you cannot take the credit if you were a nonresident alien at any time during the tax year.

Exceptions. You may be able to take the credit if you are a nonresident alien who is married to a U.S. citizen or resident alien at the end of the tax year and you and your spouse choose to treat you as a U.S. resident alien. If you make that choice, both you and your spouse are taxed on your worldwide income.

If you were a nonresident alien at the beginning of the year and a resident alien at the end of the year, and you were married to a U.S. citizen or resident alien at the end of the year, you may be able to choose to be treated as a U.S. resident alien for the entire year. In that case, you may be allowed to take the credit.

For information on these choices, see chapter 1 of Publication 519, U.S. Tax Guide for Aliens.

Married persons. Generally, if you are married at the end of the tax year, you and your spouse must file a joint return to take the credit. However, if you and your spouse did not live in the same household at any time during the tax year, you can file either a joint return or separate returns and still take the credit.

Head of household. You can file as head of household and qualify to take the credit even if your spouse lived with you during the first 6 months of the year if you meet certain tests. See Publication 524 and Publication 501.

Under age 65. If you are under age 65 at the end of the year, you can qualify for the credit only if you are retired on permanent and total disability and have taxable disability income (discussed later under *Disability income*). You are considered to be under age 65 at the end of 2006 if you were born after January 1, 1942. You are retired on permanent and total disability if:

- You were permanently and totally disabled when you retired, and
- You retired on disability before the end of the tax year.

Even if you do not retire formally, you may be considered retired on disability when you have stopped working because of your disability. If you retired on disability before 1977 and were not permanently and totally disabled at the time, you can qualify for the credit if you were permanently and totally disabled on January 1, 1976, or January 1, 1977.

Permanent and total disability. You are permanently and totally disabled if you cannot engage in any substantial gainful activity because of your physical or mental condition. A physician must certify that the condition has lasted or can be expected to last continuously for 12 months or more, or that the condition can be expected to result in death. See Physician's statement, later.

Substantial gainful activity. Substantial gainful activity is the performance of significant duties over a reasonable period of time while working for pay or profit, or in work generally done for pay or profit.

Full-time work (or part-time work done at the employer's convenience) in a competitive work situation for at least the minimum wage conclusively shows that you are able to engage in substantial gainful activity.

Substantial gainful activity is not work you do to take care of yourself or your home. It is not unpaid work on hobbies, institutional therapy or training, school attendance, clubs, social programs, and similar activities. However, doing this kind of work may show that you are able to engage in substantial gainful activity.

The fact that you have not worked for some time is not, of itself, conclusive evidence that you cannot engage in substantial gainful activity.

Physician's statement. If you are under 65, you must have your physician complete a statement certifying that you were permanently and totally disabled on the date you retired.

You do not have to file this statement with your Form 1040 or Form 1040A, but you must keep it for your records. The instructions for either Schedule R (Form 1040) or Schedule 3 (Form 1040A) include a statement your physician can complete and that you can keep for your records.

If you got a physician's statement in an earlier year and, due to your continued disabled condition, you were unable to engage in any substantial gainful activity during 2006, you may not need to get another physician's statement for 2006. For a detailed explanation of the conditions you must meet, see the instructions for Part II of Schedule R (Form 1040) or of Schedule 3 (Form 1040A). If you meet the required conditions, you must check the box in Part II, line 2 of Schedule R (Form 1040) or of Schedule 3 (Form 1040A).

If you checked box 4, 5, or 6 in Part I of either Schedule R or Schedule 3, print in the space above the box in Part II, line 2, the first name(s) of the spouse(s) for whom the box is checked.

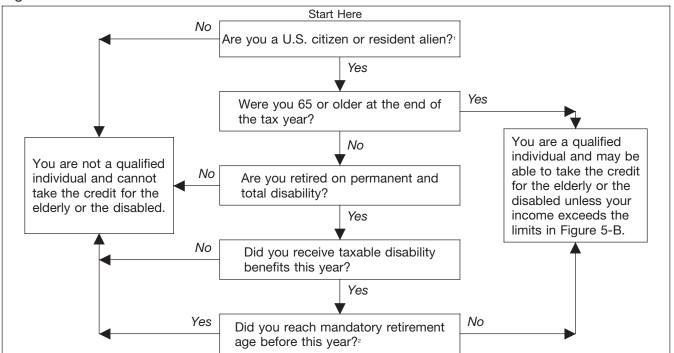
Disability income. If you are under age 65, you must also have taxable disability income to qualify for the credit.

Disability income must meet the following two requirements.

- It must be paid under your employer's accident or health plan or pension plan.
- It must be included in your income as wages (or payments in lieu of wages) for the time you are absent from work because of permanent and total disability.

Payments that are not disability income. Any payment you receive from a plan that does not provide for disability retirement is not disability income. Any lump-sum payment for accrued annual leave that you receive when you retire on disability is a salary payment and is not disability income.

Figure 5-A. Are You a Qualified Individual?



¹If you were a nonresident alien at any time during the tax year and were married to a U.S. citizen or resident alien at the end of the tax year, see *U.S. citizen or resident alien* under *Qualified Individual*. If you and your spouse choose to treat you as a U.S. resident alien, answer "yes" to this question.

²Mandatory retirement age is the age set by your employer at which you would have been required to retire, had you not become disabled.

Figure	5-B.	Income	Limits
--------	------	--------	--------

	THEN even if you qualify (see Figure 5-A), you cannot take the credit if:		
IF your filing status is	Your adjusted gross income (AGI)* is equal to or more than	OR the total of your nontaxable social security and other nontaxable pension(s) is equal to or more than	
Single, Head of household, or Qualifying widow(er) with dependent child	\$17,500	\$5,000	
Married filing a joint return and both spouses qualify in Figure 5-A	\$25,000	\$7,500	
Married filing a joint return and only one spouse qualifies in Figure 5-A	\$20,000	\$5,000	
Married filing a separate return and you did not live with your spouse at any time during the year	\$12,500	\$3,750	

*AGI is the amount on Form 1040A, line 21, or Form 1040, line 37

For purposes of the credit for the elderly or the disabled, disability income does not include amounts you receive after you reach mandatory retirement age. Mandatory retirement age is the age set by your employer at which you would have had to retire had you not become disabled.

Figuring the Credit

You can figure the credit yourself, or the IRS will figure it for you.

Figuring the credit yourself. If you figure the credit yourself, fill out the front of either Schedule R (if you are filing Form 1040) or Schedule 3 (if you are filing Form 1040A). Next, fill out Part III of either Schedule R or Schedule 3.

Credit figured for you. If you can take the credit and choose to have the IRS figure the credit for you, see Publication 524 or the Instructions for Schedule R (Form 1040) or Schedule 3 (Form 1040A). If you want the IRS to figure your tax, see Publication 967, The IRS Will Figure Your Tax.

Child and Dependent **Care Credit**

You may be able to claim this credit if you pay someone to care for your dependent who is under age 13 or for your spouse or dependent who is not able to care for himself or herself. The credit can be up to 35% of your expenses. To qualify, you must pay these expenses so you can work or look for work.



If you claim this credit, you must include on your return the name and taxpayer identification number (generally the social security number) of each qualifying person. If the correct information is not shown, the credit may be reduced or disallowed.

You also must show on your return the name, address, and the taxpayer identification number of the person(s) or organization(s) that provided the care.

For more information, see Publication 503, Child and Dependent Care Expenses.

Earned Income Credit

The earned income credit (EIC) is a tax credit for certain people who work and have earned income under \$38,348. The EIC is available to persons with or without a qualifying child.

Credit has no effect on certain welfare benefits. The EIC and any advance EIC payments you receive generally will not be used to determine whether you are eligible for the following benefit programs, or how much you can receive from the programs.

- Medicaid and supplemental security income (SSI).
- Food stamps.
- Low-income housing.
- Temporary Assistance for Needy Families (TANF) benefits may be affected. Please check with your state.

Self-employed persons. If you are self-employed and your net earnings are \$400 or more, be sure to correctly fill out Schedule SE (Form 1040), Self-Employment Tax, and pay the proper amount of self-employment tax. If you do not, you may not get all the credit to which you are entitled.

Do You Qualify for the Credit?

To qualify to claim the EIC, you must first meet Rules 1 through 7 in Part A of Table 5-1, Rules for Everyone. Then you must meet Rules 8 through 10 in Part B of Table 5-1, Rules If You Have a Qualifying Child, or Rules 11 through 14 in Part C of Table 5-1, Rules If You Do Not Have a Qualifying Child. There is one final rule you must meet, Rule 15, in Part D of Table 5-1, Figuring and Claiming the EIC. You qualify for the credit if you meet all the rules in each part that applies to you.

- If you have a qualifying child, the rules in Parts A, B, and D apply to you.
- If you do not have a qualifying child, the rules in Parts A, C, and D apply to you.

Table 5-1, Earned Income Credit in a Nutshell. Use Table 5-1 as a guide to *Parts A, B, C,* and *D*. The table is a summary of all the rules in each part. After you have read the rules in the table, if you think you may qualify for the credit, see Publication 596, Earned Income Credit, for more details. You also can find more information in the instructions for Form 1040 (line 66a), Form 1040A (line 40a), or Form 1040EZ (line 8a).

Adjusted gross income (AGI). Under Rule 1, you cannot claim the EIC unless your AGI is less than the applicable limit. Your AGI is the amount on line 38 (Form 1040), line 22 (Form 1040A), or line 4 (Form 1040EZ).

Social security number. Under Rule 2, you (and your spouse if filling a joint return) must have a valid SSN issued by the Social Security Administration (SSA). Any qualifying child listed on Schedule EIC also must have a valid SSN. (See Rule 8 if you have a qualifying child.)

If your social security card (or your spouse's if filing a joint return) says "Not valid for employment" and your SSN was issued so that you (or your spouse) could get a federally funded benefit, you cannot get the EIC. An example of a federally funded benefit is Medicaid.

Investment income. Under Rule 6, you cannot claim the EIC unless your investment income is \$2,800 or less. If your investment income is more than \$2,800, you cannot claim the credit. For most people, investment income is the total of the following amounts.

- Taxable interest (line 8a of Form 1040 or 1040A).
- Tax-exempt interest (line 8b of Form 1040 or 1040A).
- Dividend income (line 9a of Form 1040 or 1040A).
- Capital gain net income (line 13 of Form 1040, if more than zero, or line 10 of Form 1040A).

If you file Form 1040EZ, your investment income is the total of the amount of line 2 and the amount of any tax-exempt interest you wrote to the right of the words "Form 1040EZ" on line 2.

Table 5-1. Earned Income Credit in a Nutshell

First, you must meet all the rules in this column.		Second, you must meet all the rules in <i>one</i> of these columns, whichever applies.		Third, you must meet the rule in this column.	
Part A. Rules for Everyone		Part B. Rules If You Have a Qualifying Child	Part C. Rules If You Do Not Have a Qualifying Child	Part D. Figuring and Claiming the EIC	
 Your adjusted gross income (AGI) must be less than: \$36,348 (\$38,348 for married filing jointly) if you have more than one qualifying child, \$32,001 (\$34,001 for married filing jointly) if you have one qualifying child, or \$12,120 (\$14,120 for married filing jointly) if you do not have a qualifying child. 	 You must have a valid social security number. Your filing status cannot be "Married filing separately." You must be a U.S. citizen or resident alien all year. You cannot file Form 2555 or Form 2555-EZ (relating to foreign earned income). Your investment income must be \$2,800 or less. You must have earned income. 	 8. Your child must meet the relationship, age, and residency tests. 9. Your qualifying child cannot be used by more than one person to claim the EIC. 10. You cannot be a qualifying child of another person. 	 11. You must be at least age 25 but under age 65. 12. You cannot be the dependent of another person. 13. You cannot be a qualifying child of another person. 14. You must have lived in the United States more than half of the year. 	 15. Your earned income must be less than: \$36,348 (\$38,348 for married filing jointly) if you have more than one qualifying child, \$32,001 (\$34,001 for married filing jointly) if you have one qualifying child, or \$12,120 (\$14,120 for married filing jointly) if you do not have a qualifying child. 	

Earned income. Under Rule 7, you must have earned income to claim the EIC. Under Rule 15, you cannot claim the EIC unless your earned income is less than the applicable limit. Earned income includes all of the following types of income.

- 1. Wages, salaries, tips, and other taxable employee pay. Employee pay is earned income only if it is taxable. Nontaxable employee pay, such as certain dependent care benefits and adoption benefits, is generally not earned income.
- 2. Net earnings from self-employment.
- 3. Gross income received as a statutory employee.

Disability benefits. If you retired on disability, benefits you receive under your employer's disability retirement plan are considered earned income until you reach minimum retirement age. Minimum retirement age generally is the earliest age at which you could have received a pension or annuity if you were not disabled. Beginning on the day after you reach minimum retirement age, payments you receive are taxable as a pension and are not considered earned income.

Payments you received from a disability insurance policy that you paid the premiums for are not earned income. It does not matter whether you have reached minimum retirement age. If this policy is through your employer, the amount may be shown in Box 12 of your Form W-2 with code "J."

Income that is not earned income. Examples of items that are not earned income under Rule 7 include interest and dividends, pensions and annuities, social security and railroad retirement benefits (including disability benefits), alimony and child support, welfare benefits, workers' compensation benefits, unemployment compensation (insurance), nontaxable foster care payments, and veterans' benefits, including VA rehabilitation payments. Do not include any of these items in your earned income.

Workfare payments. Nontaxable payments are not earned income for the EIC. These are cash payments certain people receive from a state or local agency that administers public assistance programs funded under the federal Temporary Assistance for Needy Families (TANF) program in return for certain work activities such as (1) work experience activities (including remodeling or repairing public housing) if sufficient private sector employment is not available, or (2) community service program activities. **Qualifying child.** Under Rule 8, your child is a qualifying child if your child meets three tests. The three tests are:

- 1. Relationship,
- 2. Age, and

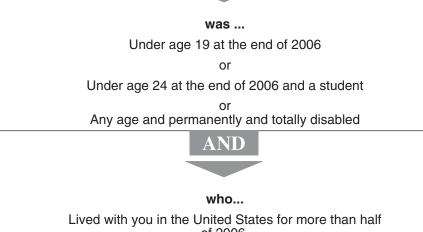
Table 5-2. Tests for Qualifying Child

3. Residency.

The three tests are illustrated in Table 5-2. See Publication 596 for more information about each test.

A qualifying child for the EIC is a child who is your...

Son, daughter, stepchild, foster child, brother, sister, stepbrother, stepsister, or a descendant of any of them (for example, your grandchild, niece, or nephew)



Lived with you in the United States for more than half of 2006. If the child did not live with you for the required time, see Publication 596 for more information.

If the child meets the conditions to be a qualifying child of any other person (other than your spouse if filing a joint return) for 2006, or the child was married, see Publication 596 for more information.

Figuring the EIC

To figure the amount of your credit, you have two choices.

- 1. Have the IRS figure the EIC for you. If you want to do this, see *IRS Will Figure the EIC for You* in Publication 596.
- 2. Figure the EIC yourself. If you want to do this, see *How To Figure the EIC Yourself* in Publication 596.

Advance Earned Income Credit Payments

If you have a qualifying child and expect to qualify for the EIC in 2007, you can choose to receive advance payments of part of the credit in your regular paycheck.

You can request advance payments of the credit for 2007 by completing a 2007 Form W-5. See Publication 596 or the Form W-5 instructions for more information on the advance EIC.



If you received advance payments of EIC in 2006, you must file a 2006 return to report payments and to get any additional earned income credit for



You must have at least one qualifying child and qualify for the EIC to get the advance payment of the credit in your pay.

6.

Estimated Tax

Estimated tax is a method used to pay tax on income that is not subject to withholding. This income includes self-employment income, interest, dividends, alimony, rent, gains from the sale of assets, prizes, and awards.

Income tax generally is withheld from pensions and annuity payments you receive. However, if the tax withheld is not enough, you may have to pay estimated tax. If you do not pay enough tax through withholding, by making estimated tax payments, or both, you may be charged a penalty.

Who Must Make Estimated Tax Payments

If you had a tax liability for 2006, you may have to pay estimated tax for 2007. Generally, you must make estimated tax payments for 2007 if you expect to owe at least \$1,000 in tax for 2007 after subtracting your withholding and credits, and you expect your withholding and credits to be less than the smaller of:

- 90% of the tax to be shown on your 2007 tax return, or
- 100% of the tax shown on your 2006 tax return. The 2006 tax return must cover all 12 months.

If all of your income will be subject to income tax withholding, you probably do not need to make estimated tax payments.

For more information on estimated tax, see Publication 505.

7.

How To Get Tax Help

You can get help with unresolved tax issues, order free publications and forms, ask tax questions, and get information from the IRS in several ways. By selecting the method that is best for you, you will have quick and easy access to tax help.

Contacting your Taxpayer Advocate. The Taxpayer Advocate Service is an independent organization within the IRS whose employees assist taxpayers who are experiencing economic harm, who are seeking help in resolving tax problems that have not been resolved through normal channels, or who believe that an IRS system or procedure is not working as it should.

You can contact the Taxpayer Advocate Service by calling toll-free 1-877-777-4778 or TTY/TDD 1-800-829-4059 to see if you are eligible for assistance. You can also call or write to your local taxpayer advocate, whose phone number and address are listed in your local telephone directory and in Publication 1546, The Taxpayer Advocate Service of the IRS - How to Get Help With Unresolved Tax Problems. You can file Form 911, Application for Taxpayer Assistance Order, or ask an IRS employee to complete it on your behalf. For more information, go to *www.irs.gov/advocate*.

Low income tax clinics (LITCs). LITCs are independent organizations that provide low income taxpayers with representation in federal tax controversies with the IRS for free or for a nominal charge. The clinics also provide tax education and outreach for taxpayers with limited English proficiency or who speak English as a second language. Publication 4134, Low Income Taxpayer Clinic List, provides information on clinics in your area. It is available at *www.irs.gov* or at your local IRS office.

Free tax services. To find out what services are available, get Publication 910, IRS Guide to Free Tax Services. It contains a list of free tax publications and describes other free tax information services, including tax education and assistance programs and a list of TeleTax topics.



Internet. You can access the IRS website at *www.irs.gov* 24 hours a day, 7 days a week to:

- *E-file* your return. Find out about commercial tax preparation and *e-file* services available free to eligible taxpayers.
- Check the status of your 2006 refund. Click on *Where's My Refund*. Wait at least 6 weeks from the date you filed your return (3 weeks if you filed electronically). Have your 2006 tax return available because you will need to know your social security number, your filing status, and the exact whole dollar amount of your refund.
- Download forms, instructions, and publications.
- Order IRS products online.
- Research your tax questions online.
- Search publications online by topic or keyword.
- View Internal Revenue Bulletins (IRBs) published in the last few years.
- Figure your withholding allowances using our withholding calculator.
- Sign up to receive local and national tax news by email.
- Get information on starting and operating a small business.



Phone. Many services are available by phone.

- Ordering forms, instructions, and publications. Call 1-800-829-3676 to order current-year forms, instructions, and publications, and prior-year forms and instructions. You should receive your order within 10 days.
- Asking tax questions. Call the IRS with your tax questions at 1-800-829-1040.
- Solving problems. You can get face-to-face help solving tax problems every business day in IRS Taxpayer Assistance Centers. An employee can explain IRS letters, request adjustments to your account, or help you set up a payment plan. Call your local Taxpayer Assistance Center for an appointment. To find the number, go to www.irs.gov/localcontacts or look in the phone book under United States Government, Internal Revenue Service.

- TTY/TDD equipment. If you have access to TTY/ TDD equipment, call 1-800-829-4059 to ask tax questions or to order forms and publications.
- TeleTax topics. Call 1-800-829-4477 to listen to pre-recorded messages covering various tax topics.
- Refund information. To check the status of your 2006 refund, call 1-800-829-4477 and press 1 for automated refund information or call 1-800-829-1954. Be sure to wait at least 6 weeks from the date you filed your return (3 weeks if you filed electronically). Have your 2006 tax return available because you will need to know your social security number, your filing status, and the exact whole dollar amount of your refund.

Evaluating the quality of our telephone services. To ensure IRS representatives give accurate, courteous, and professional answers, we use several methods to evaluate the quality of our telephone services. One method is for a second IRS representative to listen in on or record random telephone calls. Another is to ask some callers to complete a short survey at the end of the call.



Walk-in. Many products and services are available on a walk-in basis.

- Products. You can walk in to many post offices, libraries, and IRS offices to pick up certain forms, instructions, and publications. Some IRS offices, libraries, grocery stores, copy centers, city and county government offices, credit unions, and office supply stores have a collection of products available to print from a CD or photocopy from reproducible proofs. Also, some IRS offices and libraries have the Internal Revenue Code, regulations, Internal Revenue Bulletins, and Cumulative Bulletins available for research purposes.
- Services. You can walk in to your local Taxpayer Assistance Center every business day for personal, face-to-face tax help. An employee can explain IRS letters, request adjustments to your tax account, or help you set up a payment plan. If you need to resolve a tax problem, have questions about how the tax law applies to your individual tax return, or you're more comfortable talking with someone in person, visit your local Taxpayer Assistance Center where you can spread out your records and talk with an IRS representative face-to-face. No appointment is necessary, but if you prefer, you can call your local Center and leave a message requesting an appointment to resolve a tax account issue. A representative will call you back within 2 business days to schedule an in-person appointment at your convenience. To find the number, go to www.irs.gov/localcontacts or look in the phone book under United States Government, Internal Revenue Service.

Mail. You can send your order for forms, instructions, and publications to the address below. You should receive a response within 10 business days after your request is received.

National Distribution Center P.O. Box 8903 Bloomington, IL 61702-8903



CD for tax products. You can order Publication 1796, IRS Tax Products CD, and obtain:

- A CD that is released twice so you have the latest products. The first release ships in January and the final release ships in March.
- Current-year forms, instructions, and publications.
- Prior-year forms, instructions, and publications.
- Bonus: Historical Tax Products DVD Ships with the final release.
- Tax Map: an electronic research tool and finding aid.
- Tax law frequently asked questions.
- Tax Topics from the IRS telephone response system.
- Fill-in, print, and save features for most tax forms.
- Internal Revenue Bulletins.
- Toll-free and email technical support.

Buy the CD from National Technical Information Service (NTIS) at *www.irs.gov/cdorders* for \$25 (no handling fee) or call 1-877-CDFORMS (1-877-233-6767) toll free to buy the CD for \$25 (plus a \$5 handling fee). Price is subject to change.

CD for small businesses. Publication 3207, The Small Business Resource Guide CD for 2006, is a must for every small business owner or any taxpayer about to start a business. This year's CD includes:

- Helpful information, such as how to prepare a business plan, find financing for your business, and much more.
- All the business tax forms, instructions, and publications needed to successfully manage a business.
- Tax law changes for 2006.
- Tax Map: an electronic research tool and finding aid.
- Web links to various government agencies, business associations, and IRS organizations.
- "Rate the Product" survey—your opportunity to suggest changes for future editions.
- A site map of the CD to help you navigate the pages of the CD with ease.
- An interactive "Teens in Biz" module that gives practical tips for teens about starting their own business, creating a business plan, and filing taxes.

An updated version of this CD is available each year in early April. You can get a free copy by calling 1-800-829-3676 or by visiting www.irs.gov/smallbiz.

Index

To help us develop a more useful index, please let us know if you have ideas for index entries. See "Comments and Suggestions" in the "Introduction" for the ways you can reach us.

Α

Accelerated death benefits 14
Accrued leave payment:
Disability retirement and 12
Adjusted gross income
(AGI) 16
Adjustments to income 16
Advance earned income
credit 27
Age 65 23
American Association of Retired
Persons (AARP) 3
Annuities
Assistance (See Tax help)

-`@

B

Base amount, social security benefits	
Benefits:	
Accident or health 13	
Long-term care 12	
No-fault insurance	
Sickness and injury 12	
Social security	
Veterans'	
Bequests 15	

С

Child and dependent care
credit 25
Chronically ill persons 19
Chronically ill, defined 14
Comments on publication 3
Compensation:
For services 5
Loss or disfigurement 13
Contributions:
Foreign employment 6
Pension or annuity 6
Cost, pension or annuity 6
Credit:
Child and dependent care 25
Earned income
The elderly or the disabled 22
Credit for the elderly or the
disabled 22

D

Death benefit, accelerated	14
Decedents	. 4
Deductions:	
Generally	
Insurance premiums	21
Itemized	19

Meals and lodging
Disabilities, individuals with:
Ownership and use test 14
Disability:
Person with 15
Physician's statement
Total and permanent
Disability income
Distributions, retirement plan 5
Drugs (See Medicines)

E

Early distributions, tax	3
Earned income credit	;
Elderly or disabled credit 22)
Employment tax withholding 2)
Employment taxes 22)
Endowment proceeds 13	3
Estimated tax 10, 27, 28	3
Excess accumulation, tax on 9)
Exclusion, gain on sale of	
home	r

F

Federal Employees:
Compensation Act (FECA)
payments 13
Filing requirements:
Decedents 4
General requirements 3
Surviving spouse 4
Form:
1099-R 8
5329 9
8853 14
Schedule 3 (1040A) 22, 23
Schedule R 22, 23
W-4P 6
Free tax services

G

Gain on sale of home (See Sale of
home)
General rule, pension or
annuity 5
Gifts 15
Gross income 3

Н

Help (See Tax help)

Home care (See Nursing services)

Home improvements	19
Home, sale of	14
Hospital services	19
Household help	19
Hurricane Katrina 16,	17

Income:

L

Adjustments	
Disability 12	, 23
Gross, defined	3
Nontaxable	4
Sale of home	. 14
Self-employment	
Taxable	4
Individual retirement arrangeme	nt
(IRA):	
Adjustments to income	. 16
Contributions	. 16
Deductible contribution	. 16
Distributions	5
Inheritances	. 15
Injury benefits	. 12
Insurance:	
Accident and health 13	, 21
Benefits, long-term care	. 12
Benefits, no-fault insurance	
Life insurance proceeds	. 13
Proceeds paid after death	. 13
Proceeds paid before death	. 14
Itemized deductions	. 19

L

—	
Life insurance proceeds	13
Long-term care	19
Chronically ill individuals	19
Maintenance and personal care	
services	20
Qualified insurance	
contracts	20
Qualified services	19
Long-term care insurance	12
Loss or disfigurement	
compensation	13
Lump-sum distributions	8
Lump-sum election, social	
security	11

Μ

Medicines
Military retirement pay9
Minimum distributions
Minimum wage 23
Missing children 2
More information (See Tax help)
Mortgage assistance
payments 15

N

Nonperiodic distributions 8 Nontaxable income:
Accident or health insurance benefits
Mortgage assistance payments15No-fault insurance benefits13Nutrition program for elderly15Public assistance payments15Sickness and injury benefits12Veterans' benefits15Winter energy use15Workers' compensation12Nursing home21Nursing services22Chronically ill individuals19
Nutrition program for elderly15

0

Old-age, survivors, and disability	
insurance benefits	
(OASDI) 16	3
Other items 15	5

P

Payments, estimated tax 27 Pensions 5
Pensions, disability 12
Photographs, missing
children 2
Physician's statement,
disability 23

Prepaid insurance
premiums 21
Preparer, paid 2
Preparing your return 3
Profit-sharing plan 12
Public assistance payments 15
Publications (See Tax help)

Q

Qualified retirement plan 8

R

Railroad retirement benefits9, 10
Repayments:
Social security benefits 10
Reporting pension income 8
Residence, sale of 14
Retirement plans,
distributions 5
Returns:
Decedent 4
Executors and administrators 4
Filing requirements 3
Surviving spouse 4

S

Salaries (See Compensation)
· · · · · ·
Sale of home 14
Self-employed 3
Sickness and injury benefits 12
Simplified method 5
Social security benefits 10
Standard deduction 17
Starting date, annuity 6
State fund for victims of
crime 15
Substantial gainful activity 23
Suggestions for publication 3
Surrender of life insurance 13
Surviving spouse 4
Surviving spouse,
insurance 13
Survivors of retirees 8

Т

U

U.S. citizen or resident	23
Unemployment	
compensation	. 5

V
Veterans' benefits 15
Viatical settlement 14
Victims of crime 15
Voluntary withholding 2
Volunteer income tax assistance
(VITA) 3
Volunteer work 5

W

vv
Wages (See Compensation)
What's new:
Medicare Part D 1
Winter energy use
payments 15
Withholding:
Employment tax 2
Pensions and annuities 6
Voluntary 2
Workers' compensation 12
Worksheets, social security 10
· -

Order Blank for Forms and **Publications**

The most frequently ordered forms and publications are listed on the order blank below. We will mail you two copies of each form and one copy of each publication you order. To help reduce waste, please order only the items you need to prepare your return.



For faster ways of getting the items you need, such as by Internet, see How to Get Tax Help.

How To Use the Order **Blank**

Circle the items you need on the order blank below. Use the blank spaces to order items not listed. If you need more space, attach a separate sheet of paper.

Print or type your name and address accurately in the space provided below. An accurate address will ensure delivery of your order. Cut the order blank on the dotted line. Enclose the order blank in your own envelope and send it to the IRS address shown on this page. You should receive your order within 10 days after we receive your request.

Do not send your tax return to the address listed on this page. Instead, see the instructions of your tax return.

Mail Your Order Blank To:

Internal Revenue Service National Distribution Center P.O. Box 8903 Bloomington, IL 61702-8903

Order Blank	Name				
Fill in your name and address.	Postal mailing address	Apt./Suite/Room			
	City	State	ZIP code		
	Foreign country		International postal code		
	Daytime phone number				

The items in bold can be picked up at many IRS offices, post offices, and libraries.

Circle the forms and publications you need. The instructions for any form you order will be included.

1040	Schedule F (1040)	Schedule 3 (1040A)	4506	8822	Pub. 501	Pub. 550	Pub. 972
Schedules A&B (1040)	Schedule H (1040)	1040EZ	4562	8829	Pub. 502	Pub. 554	
Schedule C (1040)	Schedule J (1040)	1040-ES (2005)	4868	8863	Pub. 505	Pub. 575	
Schedule C-EZ (1040)	Schedule R (1040)	1040-V	6251	9465	Pub. 523	Pub. 590	
Schedule D (1040)	Schedule SE (1040)	1040X	8283	Pub. 1	Pub. 525	Pub. 596	
Schedule D-1 (1040)	1040A	2106	8582	Pub. 17	Pub. 527	Pub. 910	
Schedule E (1040)	Schedule 1 (1040A)	2106-EZ	8606	Pub. 334	Pub. 529	Pub. 926	
Schedule EIC (1040A or 1040)	Schedule 2 (1040A)	2441	8812	Pub. 463	Pub. 535	Pub. 970	

Ν