


Department of the Treasury

Internal Revenue Service Publication 521 Cat. No. 15040E

## Moving Expenses

For use in preparing **1996** Returns



Get forms and other information faster and easier by: COMPUTER

- World Wide Web ► http://www.irs.ustreas.gov
- FTP ftp.irs.ustreas.gov
- IRIS at FedWorld ► (703) 321-8020

FAX
From your FAX machine, dial ► (703) 487-4160.
See How To Get More Information in this publication.

## Contents

Introduction	2
Who Can Deduct Moving	
Expenses	2
Related to Start of Work	2
Distance Test	2
Time Test	2
Members of the Armed Forces	5
Retirees or Survivors Who Move to	_
the United States	5
Deductible Moving Expenses	5
Moves Within or to the United	•
States	6
Moves Outside the United States	
	6
Nondoductible Functions	~
Nondeductible Expenses	6
Tax Withholding and Estimated	
Тах	7
	-
How To Report	7
Reimbursements	7
When To Deduct Expenses	9
Moving Within the United States	9
Moving to a Foreign Country	10
How To Get More Information	15

## Important Change for 1996

**Standard mileage rate.** The standard mileage rate allowed for moving expenses has been increased to 10 cents a mile. See *Travel by car*, under *Deductible Moving Expenses*.

## **Important Reminders**

No deduction allowed for certain moving expenses. You cannot deduct as moving expenses amounts you pay for:

- Meals while moving from your old residence to your new residence,
- Travel expenses, meals, and lodging for pre-move househunting trips,
- Meals and lodging while occupying temporary quarters in the area of your new job, and
- Qualified residence sale, purchase, and lease expenses.

**Distance test.** To deduct moving expenses, your new main job location must be at least 50 miles farther from your former home than your old main job location.

Moving expenses no longer an itemized deduction. Allowable moving expenses are no longer an itemized deduction. You can deduct these expenses when figuring your adjusted gross income.

**Reimbursements.** If you are reimbursed by your employer for allowable moving expenses, your employer should exclude these reimbursements from your income. You can only deduct allowable moving expenses that were not reimbursed by your employer, or that were reimbursed but the reimbursement was included in your income.

**Change of address.** If you change your mailing address, be sure to notify the IRS using Form 8822, *Change of Address.* Mail it to the Internal Revenue Service Center for your old address. Addresses for the Service Centers are on the back of the form.

## Introduction

This publication explains the deduction of certain expenses of moving to a new home because you changed job locations or started a new job. This includes:

- Who can deduct moving expenses,
- · What moving expenses are deductible,
- · What moving expenses are not deductible,
- Tax withholding and estimated tax, and
- · How to report your moving expenses.

The publication also illustrates two examples—a move within the United States and a move to a foreign country.

You may qualify for the deduction whether you are self-employed or an employee. The expenses must be related to starting work at your new job location. However, certain retirees and survivors may qualify to claim the deduction even if they are not starting work at a new job location. See *Who Can Deduct Moving Expenses.* 

Home defined. Your *home* means your main home (residence). It can be a house, apartment, condominium, houseboat, house trailer, or similar dwelling. It does not include other homes owned or kept up by you or members of your family. It also does not include a seasonal home, such as a summer beach cottage. Your *former home* means your home before you left for your new job location. Your *new home* means your home within the area of your new job location.

#### **Useful Items**

You may want to see:

#### Publication

□ 523 Selling Your Home

#### Form (and Instructions)

- □ 2119 Sale of Your Home
- □ **3903** Moving Expenses
- □ 3903–F Foreign Moving Expenses
- □ 8822 Change of Address
- □ 4782 Employee Moving Expense Information

See *How To Get More Information*, near the end of this publication for information

about getting the publication and the forms listed.

## Who Can Deduct Moving Expenses

You can deduct your allowable moving expenses if your move is closely related to the start of work. You also must meet the distance test and the time test. These two tests are discussed later.

**Retirees or survivors.** If you work outside the United States or are a survivor of someone who worked outside the United States, you may be able to deduct the expenses of moving to the United States or its possessions even if the move is not related to a new job. See *Retirees or Survivors Who Move to the United States*, later.

### **Related to Start of Work**

Your move must be closely related, both in time and in place, to the start of work at your new job location.

**Closely related in time.** In general, moving expenses incurred within one year from the date you first reported to work are considered closely related in time to the start of work at the new location. It is not necessary that you arrange to work before moving to a new location, as long as you actually do go to work.

If you do not move within one year, you ordinarily cannot deduct the expenses unless you can show that circumstances existed that prevented the move within that time.

**Example.** Your family moved more than a year after you started work at a new location. Their move was delayed because you allowed your child to complete high school. You can deduct your allowable moving expenses.

**Closely related in place.** A move is generally considered closely related in place to the start of work if the distance from your new home to the new job location is not more than the distance from your former home to the new job location. A move that does not meet this requirement may qualify if you can show that:

- A condition of employment requires you to live at your new home, or
- You will spend less time or money commuting from your new home to your new job.

## **Distance Test**

Your move will meet the distance test if your new main job location is **at least 50 miles** farther from your former home than your old main job location. For example, if your old job was 3 miles from your former home, your new job must be at least 53 miles from that former home. The distance between a job location and your home is the shortest of the more commonly traveled routes between them. The distance test considers only the location of your former home. It does not apply to the location of your new home.

**Example.** You moved to a new home less than 50 miles from your former home because you changed job locations. Your old job was 3 miles from your former home. Your new job is 60 miles from that home. Because your new job is 57 miles farther from your former home than the distance from your former home to your old job, you meet the 50-mile distance test.

**First job or return to full-time work.** If you go to work full time for the first time, your place of work must be at least 50 miles from your former home to meet the distance test. If you go back to full-time work after a substantial period of part-time work or unemployment, your place of work must also be at least 50 miles from your former home.

**TIP Exception for Armed Forces.** If you are in the Armed Forces and you moved because of a permanent change of station, you do not have to meet the distance test. See Members of the Armed Forces, later.

Main job location. Your main job location is usually the place where you spend most of your working time. A new job location is a new place where you will work permanently or indefinitely rather than temporarily. If there is no one place where you spend most of your working time, your main job location is the place where your work is centered—for example, where you report for work or are otherwise required to "base"your work.

**Union members.** If you work for a number of employers on a short-term basis and you get work under a union hall system (such as a construction or building trades worker), your main job location is the union hall.

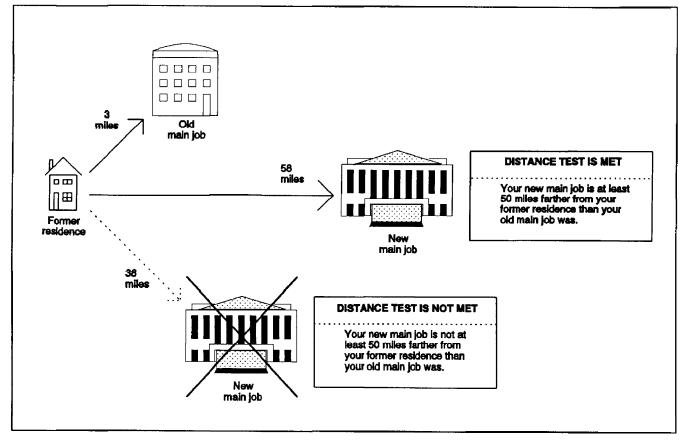
*More than one job.* If you have more than one job at any time, your main job location depends on the facts in each case. The more important factors to be considered are:

- The total time you spend at each place,
- The amount of work you do at each place, and
- The money you earn from each place.

## Time Test

To deduct your moving expenses, you also must meet one of the following time tests.

Time test for employees. If you are an employee, you must work full time for at least **39** *weeks during the first 12 months* after you arrive in the general area of your new job location. For this time test, count only your full-time work as an employee; do not count any work you do as a self-employed person. You do not have to work for the same employer for the 39 weeks. You do not have to work 39 weeks in a



row. However, you must work full time within the same general commuting area. Full-time employment depends on what is usual for your type of work in your area.

**Temporary absence from work.** You are considered to be working full time during any week you are temporarily absent from work because of illness, strikes, lockouts, layoffs, natural disasters, or similar causes. You are also considered to be a full-time employee during any week you are absent from work for leave or vacation that is provided for in your work contract or agreement.

**Seasonal work.** If your work is seasonal, you are considered to be working full time during the off-season only if your work contract or agreement covers an off-season period and that period is less than 6 months. For example, a school teacher on a 12-month contract who teaches on a full-time basis for more than 6 months is considered a full-time employee for 12 months.

Time test for self-employed persons. If you are self-employed, you must work full time for at least 39 weeks during the first 12 months AND for a total of at least 78 weeks during the first 24 months after you arrive in the area of your new job location. For this time test, count any full-time work you do as an employee or as a self-employed person. You do not have to work for the same employer or be self-employed in the same trade or business for the 78 weeks.

**Self-employment.** You are self-employed if you work as the sole owner of an unincorporated business or as a partner in a partnership carrying on a business. You are not considered self-employed if you are semiretired, are a part-time student, or work only a few hours each week.

*Full-time work.* Whether you perform services full time during any week depends on what is usual for your type of work in your area. For example, you are a self-employed dentist and maintain office hours 4 days a week. You are considered to perform services full time if it is not unusual for other self-employed dentists in the area to maintain office hours 4 days a week.

**Temporary absence from work.** You are considered to be self-employed on a full-time basis during any week you are temporarily absent from work because of illness, strikes, natural disasters, or similar causes.

Seasonal trade or business. If your trade or business is seasonal, the off-season weeks when no work is required or available may be counted as weeks of performing services full time. The off season must be less than 6 months and you must work full time before and after the off season.

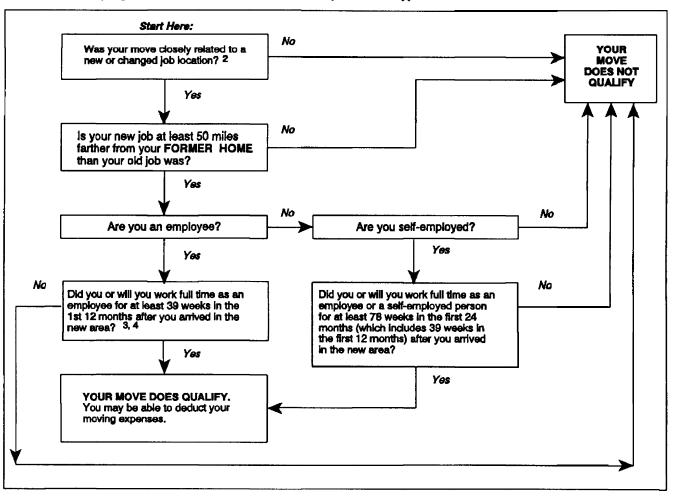
For example, you own and operate a motel at a beach resort. You are considered self-employed on a full-time basis during the weeks of the off season if the motel is closed for less than 6 months and you work as a full-time operator of the motel before and after the off season.

If you are an employee and become self-employed before satisfying the 39-week test for employees, you meet the time test if you satisfy the 78-week test for self-employed persons. Under the 78-week test, you still have to work full time for 39 weeks during the first 12 months; however, you can count any full-time work you do as an employee or as a self-employed person.

If you are self-employed and become an employee before satisfying the 78-week test, but you work as an employee for at least 39 weeks during the first 12 months after you arrived at the new job location, you will satisfy the time test for employees. If you cannot satisfy that time test, you can use the time spent as a full-time employee to satisfy the 78-week test. Under the 78-week test, you still have to work full time for 39 weeks during the first 12 months; however, you can count any full-time work you do as an employee or as a self-employed person.

If you are both self-employed and an employee, the amount of time you spend as each determines whether you must meet the 78-week test for self-employed persons or the 39-week test for employees. If you spend most of your working time as a self-employed person, you must meet the 78-week test





- 1 Military persons should see Members of the Armed Forces for special rules that apply to them.
- 2 Your move must be closely related to the start of work at your new job location. See Related to Start of Work.
- 3 If you deduct expenses and do not meet this test later, you must either file an amended tax return or report your moving expense deduction as other income. See Time test not yet met.
- If you became self-employed during the first twelve months, answer YES if your combined time as a full-time employee and self-employed person equals or will equal at least 78 weeks in the first 24 months (including 39 weeks in the first 12 months) after you arrived in the new area.

(which includes a requirement to work 39 weeks during the first 12 months). If you spend most of your working time as an employee, you must meet the 39-week test.



Joint return. If you are married and file a joint return and both you and your spouse work full time, either of you can satisfy the full-time work test. However, you cannot combine the weeks your spouse worked with the weeks you worked to satisfy that test.

Time test not yet met. You can deduct your moving expenses on your 1996 tax return even if you have not yet met the time test by the date your 1996 return is due. You can do this if you expect to meet the 39-week test in 1997, or the 78-week test in 1997 or 1998. If you deduct moving expenses but do not meet the time test by 1997 or 1998, you must either:

- 1) Report your moving expense deduction as other income on your Form 1040 for the year you cannot meet the test, or
- 2) Amend your 1996 return.

Use Form 1040X, Amended U.S. Individual Income Tax Return, to amend your return.

If you do not deduct your moving expenses on your 1996 return, and you later meet the time test, you can file an amended return for 1996 to take the deduction.

Example. You arrive in the general area of your new job on September 15, 1996. You deduct your moving expenses on your 1996 return, the year of the move, even though you have not yet met the time test by the date your return is due. If you do not meet the 39-week test by September 15, 1997, you must either:

- 1) Report as income on your 1997 return the amount you had deducted as moving expenses on your 1996 return, or
- 2) Amend your 1996 return.

Exceptions to the time test. You do not have to meet the time test if one of the following applies:

- 1) You are in the Armed Forces and you moved because of a permanent change of station-see Members of the Armed Forces. later.
- 2) You moved to the United States because you retired-see Retirees or Survivors Who Move to the United States, later,
- 3) You are the survivor of a person whose main job location at the time of death was outside the United States-see Retirees

or Survivors Who Move to the United States, later,

- 4) Your job at the new location ends because of death or disability, or
- 5) You are transferred for your employer's benefit or laid off for a reason other than willful misconduct. For this exception, you must have obtained full-time employment, and you must have expected to meet the test at the time you started the job.

## Members of the Armed Forces

If you are a member of the Armed Forces on active duty and you move because of a permanent change of station, you do not have to meet the *distance and time tests*, discussed earlier. You can deduct your unreimbursed allowable moving expenses.

- A permanent change of station includes:
- A move from your home to the area of your first post of duty when you begin active duty,
- 2) A move from one permanent post of duty to another, or
- 3) A move from your last post of duty to your home or to a nearer point in the United States. The move must occur within one year of ending your active duty or within the period allowed under the Joint Travel Regulations.

**Spouse and dependents.** If a member of the Armed Forces deserts, is imprisoned, or dies, a permanent change of station for the spouse or dependent includes a move to the place of enlistment or to the member's, spouse's, or dependent's home of record or to a nearer point in the United States.

If the military moves you and your spouse and dependents to or from separate locations, the moves are treated as a single move to your new main job location.

Services or reimbursements provided by government. Do not include in income the value of moving and storage services provided by the government in connection with a permanent change of station. If the total reimbursements or allowances you receive from the government in connection with the move are more than your actual moving expenses, the excess should be included in your wages on Form W–2. However, the excess portion of a dislocation allowance, a temporary lodging allowance, a temporary lodging expense, or a move-in housing allowance is not included in income. Do not attach Form 3903 or Form 3903–F to your Form 1040.

If your reimbursements or allowances are less than your actual moving expenses, do not include the reimbursements or allowances in income. You can deduct the expenses that exceed your reimbursements. See *Deductible Moving Expenses*, later.

How to complete Form 3903 for members of the Armed Forces. Take the following steps:

- Complete lines 4 through 6, using your actual expenses. Do not reduce your expenses by any reimbursements or allowances you received from the government in connection with the move. Also, do not include any expenses for moving services provided by the government.
- Enter on line 7 the total reimbursements and allowances you received from the government for the expenses in step 1. Do not include the value of moving services provided by the government. Also do not include any portion of a dislocation allowance, a temporary lodging allowance, a temporary lodging expense, or a move-in housing allowance.
- Complete line 8. If line 6 is more than line 7, subtract line 7 from line 6 and enter the result on line 8 and on Form 1040, line 24. This is your moving expense deduction. If line 6 is equal to or less than line 7, enter zero on line 8 (you do not have a moving expense deduction). Subtract line 6 from line 7 and, if the result is more than zero, enter it on Form 1040, line 7.

*Form 3903–F.* To complete Form 3903–F, see the instructions for Form 3903–F.

If the military moves you and your spouse and dependents to or from different locations, treat these moves as a single move. Unless they exceed actual expenses, do not include in income reimbursements, allowances, or the value of moving and storage services provided by the government to move you, your spouse, and your dependents to and from the separate locations.



Do not deduct any expenses for moving services provided by the government.

## Retirees or Survivors Who Move to the United States

You may be able to deduct your allowable moving expenses if you move to the United States or to a possession of the United States. You do not have to meet the *time test*, discussed earlier, but you must meet the requirements discussed below.

**Retirees.** You can deduct moving expenses for a move to a new home in the United States when you permanently retire. However, both your former main job location and your former home must have been outside the United States.

**Permanently retired.** You are considered permanently retired when you cease gainful full-time employment or self-employment. If at the time you retire, you intend your retirement to be permanent, you will be considered retired even though you later return to work. Your intention to retire permanently will be determined by:

1) Your age and health,

- The customary retirement age for people who do similar work,
- Whether you receive retirement payments from a pension or retirement fund, and
- 4) The length of time before you return to full-time work.

**Survivors.** You can deduct moving expenses for a move to a home in the United States if you are the spouse or the dependent of a person whose main job location at the time of death was outside the United States. The move must begin within 6 months after the decedent's death. It must be from the decedent's former home outside the United States. That home must also have been your home.

- A move begins when:
- You contract for your household goods and personal effects to be moved to your home in the United States, but only if the move is completed within a reasonable time,
- Your household goods and personal effects are packed and on the way to your home in the United States, or
- 3) You leave your former home to travel to your new home in the United States.

## Deductible Moving Expenses

If you meet the requirements discussed earlier, you can deduct the reasonable expenses of:

- Moving your household goods and personal effects (including in-transit or foreign-move storage expenses), and
- 2) Traveling (including lodging) to your new home.

However, you cannot deduct any part of these expenses that is for meals.

**Reasonable expenses.** You can deduct only those expenses that are reasonable for the circumstances of your move. For example, the cost of traveling from your former home to your new one should be by the shortest, most direct route available by conventional transportation. If, during your trip to your new home, you make side trips for sightseeing, the additional expenses for your side trips are not deductible as moving expenses.

**Travel by car.** If you use your car to take yourself, members of your household, or your things to your new home, you can figure your expenses by deducting either:

- Your *actual expenses*, such as gas and oil for your car, if you keep an accurate record of each expense, or
- 2) 10 cents a mile.

You can deduct parking fees and tolls you pay in moving. You cannot deduct any part of general repairs, general maintenance, insurance, or depreciation for your car.

**Member of your household.** You can deduct moving expenses you pay for yourself and members of your household. A member of your household is anyone who has both your former and new home as his or her home. It does not include a tenant or employee, unless you can claim that person as a dependent.

**Location of move.** There are different rules for moving within or to the United States than for moving outside the United States. These rules are discussed separately.

## Moves Within or to the United States

If you meet the requirements under *Who Can Deduct Moving Expenses*, earlier, you can deduct allowable expenses for a move to the area of a new main job location within the United States or its possessions. Your move may be from one United States location to another or from a foreign country to the United States.

Form 3903. Use Form 3903 to deduct your moving expenses if you moved within or to the United States or one of its possessions. An example of a filled-in Form 3903 is shown later.

Household goods and personal effects. You can deduct the cost of packing, crating, and transporting your household goods and personal effects and those of the members of your household from your former home to your new home. If you use your own car to move your things, see *Travel by car*, earlier. You can include the cost of storing and insuring household goods and personal effects within **any period of 30 consecutive days** after the day your things are moved from your former home and before they are delivered to your new home.

You can deduct any costs of connecting or disconnecting utilities required because you are moving your household goods, appliances, or personal effects.

You can deduct the cost of shipping your car and your household pets to your new home.

You can deduct the cost of moving your household goods and personal effects from a place other than your former home. Your deduction is limited to the amount it would have cost to move them from your former home.

**Example.** Paul Brown is a resident of North Carolina and has been working there for the last 4 years. Because of the small size of his apartment, he stored some of his furniture in Georgia with his parents. Paul got a job in Washington, DC. It cost him \$300 to move his furniture from North Carolina to Washington and \$1,100 to move his furniture from Georgia to Washington. If Paul shipped his furniture in Georgia from North Carolina (his former home), it would have cost \$600. He can deduct \$900 (300 + 600).



You cannot deduct the cost of moving furniture you buy on the way to your new home.

**Travel expenses.** You can deduct the cost of transportation and lodging for yourself and members of your household while traveling from your former home to your new home. This includes expenses for the day you arrive. You can include any lodging expenses you had in the area of your former home within one day after you could not live in your former home because your furniture had been moved. You can deduct expenses for only one trip to your new home for yourself and members of your household. However, all of you do not have to travel together. If you use your own car, see *Travel by car*, earlier.

## Moves Outside the United States

To deduct allowable expenses for a move outside the United States, you must be a United States citizen or resident alien who moves to the area of a new place of work outside the United States or its possessions. You must meet the requirements under *Who Can Deduct Moving Expenses*, earlier.

Form 3903–F. Use Form 3903–F if you moved outside the United States or its possessions. A filled-in Form 3903–F is shown later.

For an explanation of expenses that you can deduct, see the discussion *Moves Within or to the United States,* earlier. The following discussion gives additional information on expenses that you can deduct on Form 3903–F.

**Storage expenses.** You can deduct the reasonable expenses of moving your personal effects to and from storage. You can also deduct the reasonable expenses of storing your personal effects for all or part of the time the new job location remains your main job location. The new job location must be outside the United States.

*Move in an earlier year.* If you moved in an earlier year and are deducting only storage fees while you are gone from the United States, do not use Form 3903–F. Enter the net amount (after the reduction for the part that is allocable to excluded income) on line 24, Form 1040, and write "Storage Fees" to the left of the entry space.

Moving expenses allocable to excluded foreign income. If you live and work outside the United States, you may be able to exclude from income part of the income you earn in the foreign country. You may also be able to claim a foreign housing exclusion or deduction. If you claim the foreign earned income or foreign housing exclusions, you cannot deduct the part of your allowable moving expenses allocable to the excluded income.

Publication 54, Tax Guide for U.S. Citizens and Resident Aliens Abroad, discusses the foreign earned income exclusion, the foreign housing exclusion, and the foreign housing deduction. It also explains how to figure the part of your moving expenses that are allocable to excluded income. You can get the publication from most United States Embassies and consulates, or by writing to the IRS Forms Distribution Center for your area as shown in your income tax package.

## Nondeductible Expenses

You cannot deduct the following items as moving expenses.

- · Pre-move househunting expenses,
- Temporary living expenses,
- Meal expenses,
- Expenses of buying or selling a home,
- Expenses of getting or breaking a lease,
- Security deposits (including any given up due to the move),
- Home improvements to help sell your home,
- Loss on the sale of your home,
- Mortgage penalties,
- Losses from disposing of memberships in clubs,
- Any part of the purchase price of your new home,
- Real estate taxes,
- Cartags,
- Driver's license,
- Refitting carpets and draperies, and
- Storage charges except those incurred intransit and for foreign moves.

Temporary employment. You cannot take a moving expense deduction and a business expense deduction for the same expenses. You must determine if your expenses are deductible as moving expenses or as business expenses. For example, expenses you have for travel, meals, and lodging while temporarily working at a place away from your regular place of work are deductible as business expenses if you are considered away from home on business. Generally, your work at a single location is considered temporary if it is realistically expected to last (and does in fact last) for one year or less.

See Publication 463, Travel, Entertainment, and Gift Expenses, for information on deducting your expenses.

## Tax Withholding and Estimated Tax

Your employer must withhold income tax, social security tax, and Medicare tax from reimbursements and allowances paid to you that are included in your income (see Reimbursements included in income, later).

Reimbursements excluded from income. Your employer should not include in your wages reimbursements under an accountable plan (explained later) for moving expenses that you:

- 1) Could deduct if you had paid or incurred them, and
- 2) Did not deduct in an earlier year.

These reimbursements are fringe benefits excludable from your income as gualified moving expense reimbursements. Your employer should report these reimbursements in box 13 of Form W-2.

You cannot claim a moving expense deduction for these reimbursed expenses (see Reimbursements under How To Report, later).

Expenses deducted in earlier year. If you receive reimbursement this year for moving expenses deducted in an earlier year, and the reimbursement is not included as wages in box 1 of your Form W-2, you must include the amount of the reimbursement on line 21 of your Form 1040. Your employer should show the amount of your reimbursement in box 13 of your Form W-2.

Reimbursements included in income. Your employer must include in your income any reimbursements made (or treated as made) under a nonaccountable plan, even if they are for deductible moving expenses. See Reimbursements under How To Report, later. Your employer must also include in your gross income as wages any reimbursements of, or payments for, nondeductible moving expenses. This includes amounts your employer reimbursed you under an accountable plan (explained later) for meals, househunting trips, and real estate expenses. It also includes reimbursement amounts that exceed your deductible expenses and that you do not return to your employer.

Reimbursement for deductible and nondeductible expenses. If your employer reimburses you for both deductible and nondeductible moving expenses, your employer must determine the amount of the reimbursement that is not taxable and not subject to withholding. Your employer must treat any remaining amount as taxable wages, and withhold income tax, social security tax, and Medicare tax.

Amount of income tax withheld. If the reimbursements or allowances you receive are

taxable, the amount of income tax your employer will withhold depends on several factors. It depends in part on whether or not income tax is withheld from your regular wages, on whether or not the reimbursements and allowances are combined with your regular wages, and on any information you have given to your employer on Form W-4, Employee's Withholding Allowance Certificate.

#### Limit on social security tax (but not on

Medicare tax) to be withheld. Your employer must withhold social security tax and Medicare tax from reimbursements and allowances paid to you that are included in your income as wages (see Reimbursements included in income, earlier). In 1996, your employer must withhold these taxes until the reimbursements or allowances plus your regular wages reach a combined maximum of \$62,700 for social security tax and an unlimited amount for Medicare tax.

Estimated tax. If you must make estimated tax payments, you need to take into account any taxable reimbursements and deductible moving expenses in figuring your estimated tax. For details about estimated tax, see Publication 505.

## How To Report

The following discussions explain how to report your moving expenses and any reimbursements or allowances you received for your move.

Form 3903. Use Form 3903 to report TIP your moving expenses if your move was within or to the United States or its possessions.

Form 3903–F. Use Form 3903–F to TIP report your moving expenses if your move was outside the United States or its possessions.

Expenses incurred before 1994. If you were reimbursed in 1996 for moving expenses incurred before 1994, and you did not deduct those expenses in an earlier year, you must use Parts II and III of the 1994 Form 3903 to deduct these expenses. You can get the 1994 form by calling 1-800-TAX-FORM (1-800-829-3676).

Where to deduct. Deduct your moving expenses on line 24 of Form 1040. The amount of moving expenses you can deduct is shown on line 8 of Form 3903, or line 7 of Form 3903-F.



You cannot deduct moving expenses if you file Form 1040EZ or Form 1040A.

## Reimbursements

This section explains what to do when you receive a reimbursement (includes advances and allowances) for any of your moving expenses discussed in this publication.

If you received a reimbursement for your allowable moving expenses, how you report this amount and your expenses depends on whether the reimbursement was paid to you under an accountable plan or a nonaccountable plan. These plans are discussed later. For a quick overview of how to report the reimbursement, see Table 1.

Your employer should tell you what method of reimbursement is used and what records your employer requires.

Employers. If you are an employer and you reimburse employee moving expenses, how you treat this reimbursement on your employee's Form W-2 depends in part on whether you have an accountable plan. Reimbursements treated as paid under an accountable plan are reported in box 13 with code P. For more information, see Publication 535, Business Expenses.

Reimbursements treated as paid under nonaccountable plans, as explained later, are reported as pay. See Publication 15, Circular E, Employer's Tax Guide, for information on employee pay.

Accountable plans. To be an accountable plan, your employer's reimbursement arrangement must require you to meet all three of the following rules:

- 1) Your expenses must be of the type for which a deduction would be allowed had you paid them yourself-that is, the reasonable expenses of moving your possessions from the former residence to the new residence, and traveling from the former residence to the new place of residence.
- 2) You must adequately account to your employer for these expenses within a reasonable period of time, and
- 3) You must return any excess reimbursement or allowance within a reasonable period of time.

An excess reimbursement includes any amount you are paid or allowed that is more than the moving expenses that you adequately accounted for to your employer. See Returning excess reimbursements, later, for information on how to handle these excess amounts.

Adequate accounting. You adequately account by giving your employer documentary evidence of your moving expenses, along with a statement of expense, an account book, a diary, or a similar record in which you entered each expense at or near the time you had it. Documentary evidence includes receipts, canceled checks, and bills.

Returning excess reimbursements. You must be required to return any excess reimbursement for your moving expenses to the

#### Table 1. Reporting Employee Moving Expenses and Reimbursements

Type of Reimbursement Arrangement	Employer Reports on Form W–2	Employee Shows on Form 3903 or 3903–F
Accountable		
Actual allowable expense re- imbursement Adequate accounting and ex-	Reimbursement reported only in box 13—it is not re- ported in box 1	All allowable expenses and reimbursements if excess ex- penses are claimed. <sup>1</sup> Other- wise, form is not filed.
cess returned		
Actual allowable expense re- imbursement	Excess reported as wages in box 1. Amount adequately accounted for is reported only in box 13—it is <i>not</i> re- ported in box 1.	All allowable expenses (and reimbursements reported on Form W–2, box 13) if ex- penses in excess of the reim- bursement reported in box 13 of Form W–2 are claimed. Otherwise, form is not filed.
Adequate accounting and re- turn of excess both required but excess not returned.		
Actual allowable expense re- imbursement with mileage al- lowance (up to standard mileage rate)	Reimbursment reported only in box 13—it is not reported in box 1	All allowable expenses and reimbursements if excess ex- penses are claimed. <sup>1</sup> Other- wise, form is not filed.
Adequate accounting and ex- cess returned		
Actual allowable expense re- imbursement with mileage al- lowance (exceeds standard mileage rate)	Excess reported as wages in box 1. Amount up to the stan- dard mileage rate and other reimbursement is reported only in box 13—it is <i>not</i> re- ported in box 1.	All allowable expenses (and reimbursements reported on Form W–2, box 13) if ex- penses in excess of the reim- bursement reported in box 13 of Form W–2 are claimed. Otherwise, form is not filed.
Adequate accounting up to the standard mileage rate only and excess not returned		
<ul> <li>Nonaccountable</li> </ul>		
Either adequate accounting or return of excess, or both not required by plan	Entire amount is reported as wages in box 1.	All allowable expenses <sup>1</sup>
No reimbursement	Normal reporting of wages, etc.	All allowable expenses <sup>1</sup>

<sup>1</sup> Any allowable moving expense is carried to line 24 of Form 1040 and deducted as an adjustment to gross income.

person paying the reimbursement. *Excess reimbursement* includes any amount for which you did not adequately account within a reasonable period of time. For example, if you received an advance and you did not spend all the money on deductible moving expenses, or you do not have proof of all your expenses, you have an excess reimbursement.

**Reasonable period of time.** What constitutes a "reasonable period of time" depends on the facts of your situation. The IRS will consider it reasonable for you to:

- 1) Receive an advance within 30 days of the time you have an expense,
- Adequately account for your expenses within 60 days after they were paid or incurred, and
- Return any excess reimbursement within 120 days after the expense was paid or incurred.

If you are given a periodic statement (at least quarterly) that asks you to either return or adequately account for outstanding advances and you comply within 120 days of the statement, the IRS will consider the amount adequately accounted for or returned within a reasonable period of time.

**Employee meets accountable plan rules.** If for all reimbursements you meet the three rules for an accountable plan, your employer should not include any reimbursements of allowable expenses in your income in box 1 of your Form W–2. Instead, your employer should include the reimbursements in box 13 of your Form W–2.

**Example.** You lived in Boston and accepted a job in Atlanta. You sold your home at a loss and bought a new one in Atlanta. Under an accountable plan, your employer reimbursed you for your actual traveling expenses from Boston to Atlanta and the cost of moving your furniture to Atlanta.

Your employer will include the reimbursement in box 13 of your Form W–2. If your allowable expenses are more than your reimbursement, show all of your expenses on lines 4 and 5 of Form 3903. Include the reimbursement on line 7 of Form 3903.

*Employee does not meet accountable plan rules.* You may be reimbursed by your employer, but for part of your expenses you may not meet all three rules.

If your deductible expenses are reimbursed under an otherwise accountable plan but you do not return, within a reasonable period of time, any reimbursement of expenses for which you did not adequately account, then only the amount for which you did adequately account is considered as paid under an accountable plan. The remaining expenses are treated as having been reimbursed under a nonaccountable plan (discussed later).

**Reimbursement of nondeductible expenses.** You may be reimbursed by your employer for moving expenses, some of which are deductible expenses and some of which are not deductible. The reimbursements received for the nondeductible expenses are treated as paid under a nonaccountable plan.

Nonaccountable plans. A *nonaccountable plan* is a reimbursement arrangement that does not meet the three rules listed earlier under *Accountable plans*.

In addition, the following payments will be treated as being paid under a nonaccountable plan:

- 1) Excess reimbursements you fail to return to your employer, and
- Reimbursements of nondeductible expenses. See Reimbursement of nondeductible expenses, earlier.

If an arrangement pays for your moving expenses by reducing your wages, salary, or other pay, the amount of the reduction will be treated as a payment made under a nonaccountable plan. This is because you are entitled to receive the full amount of your pay regardless of whether you incurred any moving expenses.

If you are not sure if the moving expense reimbursement arrangement is an accountable or nonaccountable plan, see your employer.

Your employer will combine the amount of any reimbursement paid to you under a nonaccountable plan with your wages, salary, or other pay. Your employer will report the total in box 1 of your Form W–2.

**Example.** To get you to work in another city, your new employer reimburses you under an accountable plan for the \$7,500 loss on the sale of your home. Since this is a reimbursement of a nondeductible expense, it is treated as being paid under a nonaccountable plan and must be included as pay on your Form W–2.

**Completing Form 3903.** Complete lines 1 - 3 to see whether you meet the distance test. If so, complete lines 4 - 6 using your actual expenses (except, if you use your own car, you

can figure expenses based on a mileage rate of 10 cents a mile, instead of on actual amounts for gas and oil). Enter on line 7 the total amount of your moving expense reimbursement that was excluded from your wages. This excluded amount should be identified with code **P** in box 13 of Form W–2.

If line 6 is more than line 7, subtract line 7 from line 6 and enter the result on line 8 and on Form 1040, line 24. This is your moving expense deduction. If line 6 is equal to or less than line 7, enter zero on line 8 (you have no moving expense deduction). Subtract line 6 from line 7 and, if the result is more than zero, include it on Form 1040, line 7.

*Form 3903–F.* To complete Form 3903–F, see the instructions for that form.

Form 4782. Your employer must give you an itemized list of reimbursements, payments, or allowances that have been paid to you for moving expenses. Form 4782, *Employee Moving Expense Information*, shown later, may be used for this purpose. This form shows the amount of any reimbursement, payment, or allowance made to you or to a third party for your benefit. It also shows the value of any services provided in kind to you. Your employer must provide a separate form or statement for each move for which you were reimbursed.

Uniform Relocation Assistance and Real Property Acquisition Policies Act of 1970. Do not include in income any moving expense payment you received under the Uniform Relocation Assistance and Real Property Acquisition Policies Act of 1970. These payments are made to persons displaced from their homes, businesses, or farms by federal projects.

### When To Deduct Expenses

If you were not reimbursed, deduct your allowable moving expenses in the year you had them or paid them.

*Example.* In December 1996, your employer transferred you to another city in the United States, where you still work. You are single and were not reimbursed for your moving expenses. In 1996 you paid for moving your furniture. You deducted these expenses in 1996. In January 1997, you paid for travel to the new city. You can deduct these additional expenses in 1997.

**Reimbursed expenses.** If you are reimbursed for your expenses, you can also deduct your allowable expenses in the year you had them or paid them. If you use the cash method of accounting, you can choose to deduct the expenses in the year you are reimbursed even though you paid the expenses in a different year. See *Choosing when to deduct*, later.

If you are reimbursed for your expenses in a later year than you paid the expenses, you may want to delay taking the deduction until the year you receive the reimbursement. If you do not choose to delay your deduction until the year you are reimbursed, you must include the reimbursement in your income, even if you are reimbursed under an accountable plan. See *Reimbursements excluded from income*, and its discussion *Expenses deducted in earlier year* under *Tax Withholding and Estimated Tax*, earlier.

**Choosing when to deduct.** If you use the cash method of accounting, which is used by most individuals, you can choose to deduct moving expenses in the year your employer reimburses you if:

- 1) You paid the expenses in a year before the year of reimbursement, or
- You paid the expenses in the year immediately after the year of reimbursement but by the due date, including extensions, for filing your return for the reimbursement year.

*How to make the choice.* You can choose to deduct moving expenses in the year you received reimbursement by taking the deduction on your return, or amended return, for that year.

You cannot deduct any moving expenses for which you received a reimbursement that was excluded from your income. (Reimbursements excluded from, or included in, income are discussed under Tax Withholding and Estimated Tax, earlier.)

# Moving Within the United States

Tom Smith is married and has two children. He owned his home in Detroit where he worked. His employer told him on February 8, 1996, that he would be transferred to San Diego as of April 10, 1996. His wife, Peggy, flew to San Diego on March 1 to look for a new home. She put down \$25,000 on a house being built and came back to Detroit on March 4. The Smiths sold their Detroit home for \$1,500 less than they paid for it. They contracted to have their personal effects moved to San Diego on April 3. The family drove to San Diego where they found that their new home was not finished. They stayed in a nearby motel until the house was ready on May 1. On April 10, Tom went to work in the San Diego plant where he still works.

His records for the move show:

1)	Peggy's pre-move househunting trip:         Travel and lodging       \$ 449         Meals       75	\$ 524
2)	Down payment on San Diego home	25,000
3)	Real estate commission paid on sale of Detroit home	3,500
4)	Loss on sale of Detroit home (not including real estate commission)	1,500
5)	Amount paid for moving personal effects (furniture, other household goods, etc.)	8,000

6) Expenses of driving to San Die Mileage (Start 14,278; End 16,478) 2,200 miles at 10 cents a mile Lodging Meals	go: \$ 220 180 <u>320</u>	720
<ol> <li>Cost of temporary living expensions</li> <li>San Diego:</li> </ol>	ses in	
Motel rooms	\$1,450	
Meals	2,280	3,730
	Total	\$42,974

Tom was reimbursed \$10,599 under an accountable plan as follows:

Moving personal effects	\$ 6,800
Travel (and lodging) to San Diego	400
Travel (and lodging) for househunting trip	449
Lodging for temporary quarters	1,450
Loss on sale of home	1,500
Total reimbursement	\$10,599

Tom's employer gave him Form 4782 to show him a breakdown of the amount of reimbursement. This form is shown later.

The employer included this reimbursement on Tom's Form W–2 for 1996. The reimbursement of deductible expenses, \$7,200 for moving household goods and travel to San Diego, was included in box 13 of Form W–2. His employer identified this amount with code **P**.

The employer included the balance, \$3,399 reimbursement of nondeductible expenses, in box 1 of Form W–2 with Tom's other wages. He must include this amount on line 7 of Form 1040. The employer withholds taxes from the \$3,399, as discussed under *Nondeductible expenses*, later. Also, Tom's employer could have given him a separate Form W–2 for his moving reimbursement.

Tom figures his deduction for moving expenses as follows:

Item 5, moving personal effects	\$ 8,000
Item 6, driving to San Diego (\$220 + \$180)	 400
Total deductible moving expenses	\$ 8,400
Minus: Reimbursement included in box 13 of Form W-2	 7,200
Deduction for moving expenses	\$ 1,200

Tom enters these amounts on Form 3903 to figure his deduction. His Form 3903 is shown later. He also enters his deduction, \$1,200, on line 24, Form 1040.

**Nondeductible expenses.** Of the \$42,974 moving expenses that Tom incurred, the following items cannot be deducted:

- Item 1, pre-move househunting expenses.
- Item 2, the down payment on the San Diego home. If any part of it were for payment of deductible taxes or interest on the mortgage on the house, that part would be deductible as an itemized deduction.

- Item 3, the real estate commission paid on the sale of the Detroit home. The commission is used to figure the gain or loss on the sale.
- Item 4, the loss on the sale of the Detroit home. The Smiths cannot deduct it even though Tom's employer reimbursed him for it.
- Item 6, the meals expense while driving to San Diego. (However, the lodging and car expenses are deductible.)
- Item 7, temporary living expenses.

# Moving to a Foreign Country

Mark Green is married and has two children. He and his wife, Mary, owned their home in the Washington, D.C., area where he worked. He was told by his employer on January 19, 1996, that he would be transferred to London, England, as of March 20, 1996. The Greens sold their Washington home for more than they paid for it. Mary and the children stayed in the home until the children finished the school year. Mark flew to London on March 19 and moved into a hotel. He stayed in the hotel through June 16. On March 20, Mark went to work in the London office where he still works. On May 5, Mark paid \$3,000 as a security deposit on a furnished home in the London area that he could move into on June 17. Their personal effects were moved out of their old home on June 15. Most of their possessions were put in storage in Washington; the rest were shipped to London. Mary and the children stayed in a nearby motel on June 15 and flew to London on June 16, where they stayed in a hotel that night. Mark and his family moved into their leased home on June 17.

His records for the move show:

1)	Expenses paid on sale of Washington home	\$ 7,850
2)	Mark's traveling expenses to London: Travel \$ 392 Meals 19 Lodging (in London on March	
	19) 90	501
3)	Security deposit on lease of London home	3,000
4)	Mark's temporary living expenses in London from March 20 through June 16 (89 days):	
	Hotel room         \$7,920           Meals         3,080	11,000

5) Amount paid in 1996 for movin storing personal effects (furnitu other household goods, etc.):	0	
Moving Storage	\$5,200 2,900	8,100

#### 6) Family's traveling expenses to

Lodging 160 1,426		Meals 90	Lodging	160	1,426
Lodging 160 1,426	Lodging 160 1		Total		\$31,877
Travel \$1,176 Meals 90	Travel \$1,176		London:		

Mark was reimbursed under his employer's accountable plan \$17,793 as follows:

Moving and storage of personal effects	\$	7,000
Travel (and lodging) to London		1,793
Temporary living expenses		9,000
Total reimbursement	\$1	17,793

Mark's employer gave him Form 4782 to show him a breakdown of the amount of reimbursement. This form is shown later.

The employer included this reimbursement on Mark's Form W–2 for 1996. The reimbursement of deductible expenses, \$8,793 for moving and storing household goods and travel to London, was included in box 13 of Form W–2. His employer identified this amount with code **P.** 

The employer included the balance, \$9,000 reimbursement of nondeductible temporary living expenses, in box 1 of Form W–2 with Mark's other wages. He must include this amount on line 7 of Form 1040. The employer withholds income tax, social security tax, and Medicare tax from the \$9,000. Also, Mark's employer could have given him a separate Form W–2 for his moving reimbursement.

Mark figures his deduction for moving expenses as follows:

Item 5, moving and storing personal effects	\$ 8,100
Items 2 and 6, expenses of travel to London (\$392 + \$90 + \$1,176 +	
\$160)	1,818
Total deductible moving expenses	\$ 9,918
Minus: Reimbursement included in box 13	
of Form W–2	8,793
Deduction for moving expenses before	
allocation	\$ 1,125

Mark enters these amounts on Form 3903–F to figure the deduction. The Form 3903–F is shown at the end of this publication. Mark also enters the deduction, \$1,125, on

line 24, Form 1040. He enters the amount of any moving expenses allocable to excluded income or the housing exclusion on Form 2555. Mark's Form 2555 is not illustrated here. Publication 54 shows how to make this allocation.

**Tax treatment of expenses.** The following items correspond to those in the first list of expenses (Total: \$31,877) in this example. These items explain how each expense is treated.

- Item 1, expenses paid on the sale of the Washington home, is used to figure the gain or loss on the sale. The expenses are not deductible as a moving expense.
- Item 2, Mark's travel expenses to London includes the cost of meals, which is not deductible as a moving expense; this also applies to the cost of his family's meals in item 6. However, Mark's other travel expenses, including lodging in London on March 19, the day he arrived, are deductible moving expenses. Mark adds Items 2 and 6 together (except meals) and enters the amount on line 4 of Form 3903–F.
- Item 3, the \$3,000 security deposit on the lease of the London home, is not a moving expense. See Nondeductible Expenses, earlier.
- Item 4, Mark's 89 days of temporary living expenses, from March 20 to June 16, is not deductible as a moving expense.
- Item 5, moving and storage expenses for personal effects (furniture, other household goods, etc.) was \$8,100. Mark enters this amount on line 3, Form 3903–F. Of that amount, \$2,900 was paid for storing their things in Washington in 1996. As long as Mark stays on his London job, he can deduct the amount he pays each year to store their things.
- Item 6, Mary's and the children's travel expenses to London includes the cost of their meals, which is not a deductible moving expense. However, their other travel expenses are deductible. This includes lodging in the Washington area on June 15, the day their things were moved out of their home. The other travel expenses also include the cost of their lodging in London on June 16, the day they arrived. Mark has already added Items 2 and 6 together (except meals) and entered the amount on line 4 of Form 3903–F.

<b>c</b>	390	3 Moving	Expenses		OMB No. 1545-0	062
1.75(14)		➡	o Form 1040.		1996	
	ment of the Tro- I Revenue Bervi		ctions on back.		Attachment Sequence No. (	62
Name	(a) shown on	Form 1040 TOM and Pegav	Smith		Your social security num	mber
Caul		) are a member of the armed forces, see the in pleting this form.	structions before			
1	Enter the	number of miles from your old home to your ne	w workplace 1	<b>2,200</b> miles		
2	Enter the	number of miles from your old home to your ol	d workplace 2	<u>5 miles</u>		
3	Subtract	line 2 from line 1. Enter the result but not less th	an zero	2,195 miles		
	is line 3 :	at least 50 miles?				
	Yes 🕨	Go to line 4. Also, see Time Test in the instruc	tions.			
	No 🕨	You cannot deduct your moving expenses. Do	not complete the rest of	this form.		
4	Transport	ation and storage of household goods and perso	onal effects (see instructio	ons)	<u> 8,000</u>	-
5		d lodging expenses of moving from your old hom e Instructions),	te to your new home. Do		<u>s 400</u>	_
6	Add lines	4 and 5			• 8,400	-
7	in kind) th	total amount your employer paid for your move (in hat is not included in the wages box (box 1) of your with code P in box 13 of your W-2 form.		nt should be 🔊	, <u>7,200</u>	-
	ls line 6	mare then line 7?				
	Yes 🕨	Go to line 8.				
	No 🕨	You <b>cannot</b> deduct your moving expenses. If it 6 from line 7 and include the result in income o	-	subtract line		
8		line 7 from line 6. Enter the result here and on Fo	rm 1040, line 24. This is y		s 1,200	_
For	Paperwor	k Reduction Act Notice, see back of form.	Cat.	No. 12490K	Form 3903	(1998)

Form 4782 Employee Movi			-	-	OMB No. 1545-0182					
(Rev. September 1994) Payments made Department of the Treasury Internal Revenue Service			ng the calenda structions on be		Do not file. Keep for your records.					
Name	of employee	Tom Smith	4				8ocial security numbe 325 : 00 : 6	_		
	Moving Expense Payments			(a) Amount pai to employee		(b) Amount paid to a third party for employee's benefit and value of services furnished in kind	(c) Total (Add columns (a) an	(c) Total (Add columns (a) and (b).)		
Par	t Expense	s Incurred After 1993	_							
1	Transportation a and personal ef	nd storage of household goods fects	1	6,800	<u> </u>		6,800			
2	moving from ok	ing payments for expenses of to new home. Do not include	2	400	_		400			
3	amounts must income ► 49	ayments (specify). Note: These be included in the employee's 55 ON Jake of Neme 81,500 Jodging - Househunting 9 449 Temporary guarters								
	Lodging-	Temporary guarters \$ 1,450	3	3.399	_		3399	-		
4	Total payments lines 1 through	s for moving expenses incurrents.	d aft	er 1993. Add ti	he an	nounts in column (c) of	4 10,599			
Pau		a Incurred Before 1994								
Sec	tion A—Transpo	rtation of Household Goods			].					
1	Transportation a and personal ef	and storage of household goods fects	1							
Sec	tion BExpense New Ho	es of Moving From Old To me								
2	meals	lging payments not including	2							
3		for travel	3		<u> </u>			- <u> </u>		
Şec	and Ten Days in	ve Househunting Expenses hporary Quarters for any 30 a Row After Obtaining ment (90 Days for a Move)								
4		el and lodging payments not	4							
5	Temporary qua	arters payments not including	6							
•		ayments for both pre-move ind temporary quarters	6							
Sec	tion D—Qualifie	d Real Estate Expenses								
7		ises of selling, buying, or renting	7							
Sec	tion E-Miscell	sneous Payments								
8	•	ayments (specify)								
					•		1			
		· · · · · · ·	8							
9	Total payment	a for moving expenses incurred 8. Note: This amount must be it	i bei ociuc	lore 1994. Add led in the emok	the a	mounts in column (c) of	9			

For Paperwork Reduction Act Notice, see back of form.

_	3903-F	<b>GA3_F</b> Foreign Moving Expenses				
Form <b>UullUU</b> Department of the Treasury Internat Revenue Service		► Attach to Form 1040.	1996 Attachment Sequence No. 63			
Name	(s) shown on Form 104(	Mulmur		eosiel escurity num		
	·	Mark and Mary Green	12	<u>3 100 75</u>	<u>'00'</u>	
Cau	tion: If you are a m	ember of the armed forces, see the instructions before completing this form.				
1		n which your old workplace was located $\blacktriangleright$ . (1) a shing ton I				
2	City and country i Also, see Time Te	n which your new workplace is located ►	<u>E</u>	ngland.		
3	Transportation an	d storage of household goods and personal effects (see instructions)	3	8,100		
4	Travel and lodging meals (see instruc	expenses of moving from your old home to your new home. Do not include	4	1,8/8	-	
5	Add lines 3 and 4	· · · · · · · · · · · · · · · · · · ·	5	9918	-	
6	in kind) that is no	sunt your employer paid for your move (including the value of services furnished t included in the wages box (box 1) of your W-2 form. This amount should be the P in box 13 of your W-2 form	6	8793	_	
	ie line 5 more the	an line 67				
	Yes 🕨 Go to li	ne 7.				
		nnot deduct your moving expenses. If tine 5 is less than line 6, subtract rom line 6 and include the result in income on Form 1040, line 7.		-		
7		m line 5. Enter the result here and on Form 1040, line 24. This is your moving	7	1.125	_	

## Paperwork Reduction Act Notice

We ask for the information on this form to carry out the internal Revenue laws of the United States. You are required to give us the information. We need it to ensure that you are complying with these laws and to allow us to figure and collect the right amount of tax.

You are not required to provide the information requested on a form that is subject to the Paperwork Reduction Act unless the form displays a valid OMB control number. Books or records relating to a form or its instructions must be retained as long as their contents may become material in the administration of any Internal Revenue law. Generally, tax returns and return information are confidential, as required by Internal Revenue Code section 6103.

The time needed to complete and file this form will vary depending on individual circumstances. The estimated average time is:

Recordkeeping		• '					20 min.
Learning about							
or the form 🔒	•	•	•	•	•	•	6 min.

Preparing the form. . . . 13 min. Copying, essembling, and sending the form to the IRS . 20 min.

If you have comments concerning the accuracy of these time estimates or suggestions for making this form simpler, we would be happy to hear from you. You can write or call the IRS. See the Instructions for Form 1040.

### General Instructions Purpose of Form

Use Form 3903-F to figure your moving expense deduction if you are a U.S. citizen or resident alien who moved to a new principal place of work (workplace) outside the United States or its possessions. If you qualify to deduct expenses for more than one move, use a separate Form 3903-F for each move, For more details, see Pub. 521, Moving Expenses.

Note: Use Form 3903, Moving Expenses, instead of this form If you moved from a foreign country to the United States or its possessions because of a change in the location of your job. Form 3903 should also be used by

Cet. No. 12493R

retiress and survivors who qualify to deduct their expenses for moving from a foreign country to the United States or its possessions.

#### Another Form You May Have To File

if you sold your main home in 1996, you must file Form 2119, Sale of Your Home, to report the sale.

#### Who May Deduct Moving Expenses

if you moved to a different home because of a change in job location outside the United States or its possessions, you may be able to deduct your moving expenses. You may be able to take the deduction whether you are self-employed or an employee. But you must meet certain tests explained next.

Distance Test.—Your new principal workplace must be at least 50 miles farther from your old home than your old workplace was. For example, if your old workplace was 3 miles from your old home, your new workplace must be at least 53 miles from that home. If you did not have an old workplace, your new

Form 3903-F (1995)

	4782	Employee Mov		•				OMB No. 1545-	01 <b>62</b>
(Rev. September 1994) Payments made				-	ar 19 <i><u>40</u></i>		Do not file.		
	A Revenue Service	<u>► 8</u>	ee ir	structions on ba	ck.		Social security number		
1468114	or an ployee	Mark G	re	en					
	Moving	g Expense Payments		(a) Amount pai to employee	d	(b) Amount paid to a third party for employee's benefit and value of services furnished in kind			
Pa	Expense	s Incurred After 1993							
1	Transportation a and personal ef	nd storage of household goods	1	7,000	-			7,000	
2	moving from ok	ing payments for expenses of to new home. Do not include	2	1,793	-			1,793	_
3	amounts must i income ► T¢mpor Ary	ayments (specify). Note: These be included in the employee's Jiving expenses \$ 9,000	3						
	**************	•••••••••••••••••••••••••	Ē	9,000				9,000	
4	lines 1 through		l aft	er 1993. Add th	ne am	Nounts in column (c) of	4	<u>17,793</u>	-
		s Incurred Before 1994	1			· · · ·	T		<u> </u>
1	-	rtation of Household Goods and storage of household goods fects	1						
Sec		s of Moving From Old To					1		<sup>-</sup>
2	meais , , ,	ging payments not including	2						
3		for travel	3		<u> </u>				
Sec	and Terr Days in	re Househunting Expenses uporary Quarters for any 30 a Row After Obtaining ment (90 Days for a Move)							
4		and lodging payments not	4					<u></u>	
6		rters payments not including	6						
6	Total meal pa	ayments for both pre-move nd temporary quarters	6						
Sec	tion D—Qualifie	d Reel Estate Expenses							
7		ses of selling, buying, or renting	,						
Sec		neous Paymenta	Γ				1		
8		yments (specify) 🕨							
		••••••	e						
9		s for moving expenses incurred 8. Note: This amount must be in	bef						

For Paperwork Reduction Act Notice, see back of form.

# How To Get More Information



You can get help from the IRS in several ways.

**Free publications and forms.** To order free publications and forms, call 1–800–TAX–FORM (1–800–829–3676). You can also write to the IRS Forms Distribution Center nearest you. Check your income tax package for the address. Your local library or post office also may have the items you need.

For a list of free tax publications, order Publication 910, *Guide to Free Tax Services*. It also contains an index of tax topics and related publications and describes other free tax information services available from IRS, including tax education and assistance programs.

If you have access to a personal computer and modem, you also can get many forms and publications electronically. See *Quick and Easy Access to Tax Help and Forms* in your income tax package for details. If space permitted, this information is at the end of this publication. **Tax questions.** You can call the IRS with your tax questions. Check your income tax package or telephone book for the local number, or you can call 1–800–829–1040.

**TTY/TDD equipment.** If you have access to TTY/TDD equipment, you can call 1–800–829–4059 to ask tax questions or to order forms and publications. See your income tax package for the hours of operation.