

Departmen of the Treasury

Internal Revenue Service


Publication 517

Cat No 15021X

Social Security and Other Information for Members of the Clergy and Religious Workers

For use in preparing

2008 Returns



Get forms and other information faster and easier by:

Internet www.irs.gov

Contents

What's New
Reminder
Introduction
Social Security Coverage
Exemption From Self-Employment (SE) Tax 4
Qualified Services 6
Self-Employment Tax: Figuring Net Earnings
Income Tax: Income and Expenses
Filing Your Return
Retirement Savings Arrangements
Earned Income Credit
Comprehensive Example 11
Worksheets
How To Get Tax Help 26
Index

What's New

Increased earnings subject to social security. For 2008, the maximum wages and self-employment income subject to social security tax (6.2%) is increased to \$102,000. All wages and self-employment income are subject to Medicare tax (1.45%).

Modified AGI limit for retirement savings contribution credit increased. For 2008, you may be able to claim the retirement savings contribution credit if your modified adjusted gross income (AGI) is not more than:

- \$53,000 if your filing status is married filing jointly,
- \$39,750 if your filing status is head of household, or
- \$26,500 if your filing status is single, married filing separately, or qualifying widow(er).

See Publication 590, Individual Retirement Arrangements (IRAs), for more information.

Increased contribution limits for traditional and Roth IRAs. Generally, your maximum contribution for 2008 to either of these plans (or to a combination of the two) is the smaller of your taxable compensation, or \$5,000 (\$6,000 if you are age 50 or older). This is an increase of \$1,000 from 2007.

Modified AGI limit for traditional IRA contributions increased. For 2008, you may be able to take an IRA deduction if you were covered by a retirement plan at work and your modified AGI is:

- Less than \$105,000 if married filing jointly or qualifying widow(er), or
- Less than \$63,000 if single or head of household.

If you file a joint return and either you or your spouse was not covered by a retirement plan at work, you may be able to take an IRA deduction if your modified AGI is less than \$169,000.

Modified AGI limit for Roth IRA contributions increased. For 2008, you may be able to contribute to your Roth IRA if your modified AGI is:

- Less than \$169,000 if married filing jointly or qualifying widow(er), or
- Less than \$116,000 if single, head of household, or married filing separately and did not live with your spouse at any time during the year.

Reminder

Photographs of missing children. The Internal Revenue Service is a proud partner with the National Center for Missing and Exploited Children. Photographs of missing children selected by the Center may appear in this publication on pages that would otherwise be blank. You can help bring these children home by looking at the photographs and calling 1-800-THE-LOST (1-800-843-5678) if you recognize a child.

Introduction

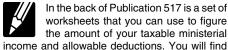
Social security and Medicare taxes are collected under two systems. Under the Self-Employment Contributions Act (SECA), the self-employed person pays all the taxes. Under the Federal Insurance Contributions Act (FICA), the employee and the employer each pay half of the taxes. No earnings are subject to both systems.

This publication covers the following topics about the collection of social security and Medicare taxes from members of the clergy and religious workers.

- Which earnings are taxed under FICA and which under SECA. (See Table 1 to determine whether FICA or SECA applies.)
- How a member of the clergy (minister, member of a religious order, or Christian Science practitioner) can apply for an exemption from self-employment tax.
- · How to figure net earnings from self-employment.

This publication also covers certain income tax rules of interest to the clergy.

A comprehensive example shows filled-in forms for a minister who has income taxed under SECA, other income taxed under FICA, and income tax reporting of items specific to the clergy.



In the back of Publication 517 is a set of worksheets that you can use to figure the amount of your taxable ministerial

Table 1. Are You Covered Under FICA or SECA?

Find your occupation in the left column and read across the table to find if you are covered under FICA or SECA. Do not rely on this table alone. Also read the discussion for your occupation in the following pages.

Occupation	Covered under FICA?	Covered under SECA?
Minister	NO. You are exempt.*	YES, if you do not have an approved exemption from the IRS.
		NO, if you have an approved exemption.*
Member of a religious order who has not taken a vow of poverty	NO. You are exempt.*	YES, if you do not have an approved exemption from the IRS.
		NO, if you have an approved exemption.*
Member of a religious order who has taken a vow of poverty	YES, if: • Your order elected FICA coverage for its members, or • You worked outside the order and the work was not required by, or done on behalf of, the order. NO, if neither of the above applies.*	NO. You are exempt.*
Christian Science	NO. You are exempt.*	YES, if you do not have an
practitioner or reader	·	approved exemption from the IRS.
		NO, if you have an approved exemption.*
Religious worker (church employee)	YES, if your employer did not elect to exclude you.	YES, if your employer elected to exclude you from FICA.
	NO, if your employer elected to exclude you.	NO, if you are covered under FICA.
Member of a recognized religious sect	YES, if you are an employee and do not have an approved exemption from the IRS.	YES, if you are self-employed and do not have an approved exemption from the IRS.
	NO, if you have an approved exemption.	NO, if you have an approved exemption.

^{*} The exemption applies only to qualified services, as defined later under Qualified Services.

these worksheets right after the Comprehensive Example.

Note. In this publication, the term "church" is generally used in its generic sense and not in reference to any particular religion.

Comments and suggestions. We welcome your comments about this publication and your suggestions for future editions.

You can write to us at the following address:

Internal Revenue Service Individual Forms and Publications Branch SE:W:CAR:MP:T:I 1111 Constitution Ave. NW, IR-6526 Washington, DC 20224

We respond to many letters by telephone. Therefore, it would be helpful if you would include your daytime phone number, including the area code, in your correspondence.

You can email us at *taxforms@irs.gov. (The asterisk must be included in the address.) Please put "Publications Comment" on the subject line. Although we cannot respond individually to each email, we do appreciate your feedback and will consider your comments as we revise our tax products.

Ordering forms and publications. Visit www.irs.gov/formspubs to download forms and publications, call 1-800-829-3676, or write to the address below and receive a response within 10 days after your request is received.

Internal Revenue Service 1201 N. Mitsubishi Motorway Bloomington, IL 61705-6613

Tax questions. If you have a tax question, check the information available on www.irs.gov or call 1-800-829-1040. We cannot answer tax questions sent to either of the above addresses.

Useful Items

You may want to see:

Publication

- ☐ 54 Tax Guide for U.S. Citizens and Resident Aliens Abroad
- ☐ 525 Taxable and Nontaxable Income
- ☐ 529 Miscellaneous Deductions
- ☐ 535 Business Expenses
- ☐ 590 Individual Retirement Arrangements (IRAs)
- □ 596 Earned Income Credit (EIC)

Form (and Instructions)

- ☐ SS-8 Determination of Worker Status for Purposes of Federal Employment Taxes and Income Tax Withholding
- □ SS-16 Certificate of Election of Coverage
 Under the Federal Insurance
 Contributions Act
- □ Schedule SE (Form 1040) Self-Employment Tax
- ☐ 1040-ES Estimated Tax for Individuals
- ☐ 1040X Amended U.S. Individual Income Tax Return
- 4029 Application for Exemption From Social Security and Medicare Taxes and Waiver of Benefits
- 4361 Application for Exemption From Self-Employment Tax for Use by Ministers, Members of Religious Orders and Christian Science Practitioners
- □ 8274 Certification by Churches and Qualified Church-Controlled Organizations Electing Exemption From Employer Social Security and Medicare Taxes

Ordering publications and forms. See *How To Get Tax Help*, near the end of this publication, for information about getting these publications and forms.

Social Security Coverage

The services you perform in the exercise of your ministry are covered by social security and Medicare under SECA. Your earnings for these services are subject to self-employment (SE) tax unless one of the following applies.

- You are a member of a religious order who has taken a vow of poverty.
- You ask the Internal Revenue Service (IRS) for an exemption from SE tax for your services and the IRS approves your request. See Exemption From Self-Employment (SE) Tax, later.
- You are subject only to the social security laws of a foreign country under the provisions of a social security agreement between the United States and that country.

For more information, see *Binational Social Security (Totalization) Agreements* in Publication 54.

Your earnings that are not from the exercise of your ministry may be subject to social security tax under FICA or SECA according to the rules that apply to taxpayers in general. See *Qualified Services*, later.

Ministers

If you are a minister of a church, your earnings for the services you perform in your capacity as a minister are subject to SE tax unless you have requested and received an exemption. See *Exemption From Self-Employment (SE) Tax*, later. These earnings are subject to SE tax whether you are an employee of your church or a self-employed person under the common law rules. For the specific services covered, see *Qualified Services*, later.

Ministers Defined

Ministers are individuals who are duly ordained, commissioned, or licensed by a religious body constituting a church or church denomination. They are given the authority to conduct religious worship, perform sacerdotal functions, and administer ordinances or sacraments according to the prescribed tenets and practices of that church or denomination.

If a church or denomination ordains some ministers and licenses or commissions others, anyone licensed or commissioned must be able to perform substantially all the religious functions of an ordained minister to be treated as a minister for social security purposes.

Employment Status for Other Tax Purposes

Even though, for social security tax purposes, you are considered a self-employed individual in performing your ministerial services, you may be considered an employee for income tax or retirement plan purposes. For income tax or retirement plan purposes, some of your income may be considered self-employment income and other income may be considered wages.

Common-law employee. Depending on all the facts and circumstances, under common-law rules you are considered either an employee or a self-employed person. Generally, you are an employee if your employer has the legal right to control both what you do and how you do it, even if you have considerable discretion and freedom of action. For more information about the common-law rules, see Publication 15-A, Employer's Supplemental Tax Guide.

If you are employed by a congregation for a salary, you are generally a common-law employee and income from the exercise of your ministry is considered wages for income tax purposes. However, amounts received directly from members of the congregation, such as fees for performing marriages, baptisms, or other personal services, are considered self-employment income.

Example. A church hires and pays you a salary to perform ministerial services subject to

its control. Under the common-law rules, you are an employee of the church while performing those services.

Form SS-8. If you are not certain whether you are an employee or a self-employed person, you can get a determination from the IRS by filing Form SS-8.

Members of Religious Orders

If you are a member of a religious order who has not taken a vow of poverty, your earnings for qualified services you performed as a member of the order are subject to SE tax. See *Qualified Services*, later. This does not apply if you have requested and received an exemption as discussed under *Exemption From Self-Employment (SE) Tax*, later.

Vow of poverty. If you are a member of a religious order who has taken a vow of poverty, you are exempt from paying SE tax on your earnings for qualified services (defined later) you perform as an agent of your church or its agencies. For income tax purposes, the earnings are tax free to you. Your earnings are considered the income of the religious order.

Services covered under FICA at the election of the order. Even if you have taken a vow of poverty, the services you perform for your church or its agencies may be covered under social security. Your services are covered if your order, or an autonomous subdivision of the order, elects social security coverage for its current and future vow-of-poverty members.

The order or subdivision elects coverage by filing Form SS-16. It can elect coverage for certain vow-of-poverty members for a retroactive period of up to 20 calendar quarters before the quarter in which it files the certificate. If the election is made, the order or subdivision pays both the employer's and employee's share of the tax. You do not pay any of the FICA tax.

Services performed outside the order. Even if you are a member of a religious order who has taken a vow of poverty and are required to turn over to the order amounts you earn, your earnings are subject to federal income tax withholding and employment (FICA) tax if you:

- Work for an organization outside your religious community, and
- Perform work that is not required by, or done on behalf of, the order.

In this case, you are considered an employee of that outside organization. You may, however, be able to take a charitable deduction for the amount you turn over to the order. See Publication 526, Charitable Contributions.

Lay employees. Lay employees generally are covered by social security. However, see *Election by Church To Exclude Their Employees From FICA Coverage*, later, under *Religious Workers (Church Employees)*.

Rulings. Organizations and individuals may request rulings from the IRS on whether they are religious orders, or members of a religious order, respectively, for FICA tax, SE tax, and federal income tax withholding purposes. To

request a ruling, follow the procedures in Revenue Procedure 2008-1, 2008-1 I.R.B. 1, available at www.irs.gov/irb/2008-01_IRB/ar06.html.

Christian Science Practitioners and Readers

Your earnings from services you performed in your profession as a Christian Science practitioner or reader are generally subject to SE tax. However, you can request an exemption as discussed under *Exemption From Self-Employment (SE) Tax*, on this page.

Practitioners. Christian Science practitioners are members in good standing of the Mother Church, The First Church of Christ, Scientist, in Boston, Massachusetts, who practice healing according to the teachings of Christian Science. Christian Science practitioners are specifically exempted from licensing by state laws.

Some Christian Science practitioners also are Christian Science teachers or lecturers. Income from teaching or lecturing is considered the same as income from their work as practitioners.

Readers. Christian Science readers are considered the same as ordained, commissioned, or licensed ministers.

Religious Workers (Church Employees)

If you are a religious worker (a church employee) and are not in one of the classes already discussed, your wages are generally subject to social security and Medicare tax (FICA) and not to SE tax. Some exceptions are discussed next.

Election by Church To Exclude Their Employees From FICA Coverage

Churches and qualified church-controlled organizations (church organizations) that are opposed for religious reasons to the payment of social security and Medicare taxes can elect to exclude their employees from FICA coverage. If you are an employee of a church or church organization that makes this election and pays you \$108.28 or more in wages during the tax year, you must pay SE tax on those wages.

Churches and church organizations make this election by filing two copies of Form 8274. For more information about making this election, see Form 8274.

Election by Church Employees Who Are Opposed to Social Security and Medicare

You may be able to choose to be exempt from social security and Medicare taxes, including the SE tax, if you work for a church (or church-controlled nonprofit division) that does not pay the employer's part of the social security tax on wages. You can make the choice if you are a member of a religious sect or division opposed to social security and Medicare. This exemption does not apply to your service, if any, as a minister of a church or as a member of a religious order.

You can make this choice by filing Form 4029. See Requesting Exemption—Form 4029, later, under Members of Recognized Religious Sects.

U.S. Citizens and Resident and Nonresident Aliens

To be covered under the SE tax provisions (SECA), individuals generally must be citizens or resident aliens of the United States. Nonresident aliens are not covered under SECA.

To determine your alien status, see Publication 519, U.S. Tax Guide for Aliens.

Residents of Puerto Rico, the U.S. Virgin Islands, Guam, the CNMI, and American Samoa. If you are a resident of one of these U.S. possessions but not a U.S. citizen, for SE tax purposes you are treated the same as a citizen or resident alien of the United States. For information on figuring the tax, see *Self-Employment Tax: Figuring Net Earnings*, later.

Exemption From Self-Employment (SE) Tax

You can request an exemption from SE tax if you are one of the following.

- A minister.
- A member of a religious order who has not taken a vow of poverty.
- A Christian Science practitioner.
- A member of a recognized religious sect.



Generally, members of religious orders who have taken a vow of poverty are exempt from paying SE tax, as dis-

cussed earlier under Members of Religious Orders. They do not have to request the exemption.

Who cannot be exempt. You cannot be exempt from SE tax if you made one of the following elections to be covered under social security. These elections are irrevocable.

- You elected to be covered under social security by filing Form 2031, Revocation of Exemption From Self-Employment Tax for Use by Ministers, Members of Religious Orders, and Christian Science Practitioners, for your 1986, 1987, 2000, or 2001 tax year.
- You elected before 1968 to be covered under social security for your ministerial services.

Requesting exemption. Table 2 briefly summarizes the procedure for requesting exemption from the SE tax. More detailed explanations follow.



If you are a minister, member of a religious order, or Christian Science practitioner, an approved exemption only

applies to earnings you receive for qualified services, discussed later. It does not apply to any other self-employment income.

Ministers, Members of Religious Orders, and Christian Science Practitioners

To claim the exemption from SE tax, you must meet all of the following conditions.

- You file Form 4361, described later under Requesting Exemption—Form 4361.
- You are conscientiously opposed to public insurance because of your individual religious considerations (not because of your general conscience), or you are opposed because of the principles of your religious denomination.
- You file for other than economic reasons.
- You inform the ordaining, commissioning, or licensing body of your church or order that you are opposed to public insurance if

Table 2. The Self-Employment Tax Exemption Application and Approval Process

	Who Can Apply					
	Ministers, Members of Religious Orders, and Christian Science Practitioners	Members of Recognized Religious Sects				
How	File Form 4361	File Form 4029				
When	File by the due date (including extensions) of your income tax return for the second tax year in which you had at least \$400 of net earnings from self-employment (at least part from qualified services)	File anytime				
Approval	If approved, you will receive an approved copy of Form 4361	If approved, you will receive an approved copy of Form 4029				
Effective Date	For all tax years after 1967 in which you have at least \$400 of net earnings from self-employment	First day of first quarter after the quarter in which Form 4029 was filed				

Page 4 Publication 517 (2008)

you are a minister or a member of a religious order (other than a vow-of-poverty member). This requirement does not apply to Christian Science practitioners.

- You establish that the organization that ordained, commissioned, or licensed you, or your religious order, is a tax-exempt religious organization.
- You establish that the organization is a church or a convention or association of churches.
- You did not make an election discussed earlier under *Who cannot be exempt*.
- You sign and return the statement the IRS mails to you to certify that you are requesting an exemption based on the grounds listed on the statement.

Requesting Exemption—Form 4361

To request exemption from SE tax, file Form 4361 in triplicate (original and two copies) with the IRS.



The IRS will return to you a copy of the Form 4361 that you filed indicating whether your exemption has been ap-

proved. If it is approved, keep the approved copy in your permanent records.

When to file. File Form 4361 by the date your income tax return is due, including extensions, for the second tax year in which you have net earnings from self-employment of at least \$400. This rule applies if any part of your net earnings for each of the 2 years came from your services as a:

- Minister,
- Member of a religious order, or
- Christian Science practitioner.

The 2 years do not have to be consecutive tax years.



The approval process can take some time, so you should file Form 4361 as soon as possible.

Example 1. Rev. Lawrence Jaeger, a clergyman ordained in 2008, has net self-employment earnings of \$450 in 2008 and \$500 in 2009. He must file his application for exemption by the due date, including extensions, for his 2009 income tax return. However, if Rev. Jaeger does not receive IRS approval for an exemption by April 15, 2010, his SE tax for 2009 is due by that date.

Example 2. Rev. Louise Wolfe has \$300 in net self-employment earnings as a minister in 2008, but earned more than \$400 in both 2007 and 2009. She must file her application for exemption by the due date, including extensions, for her 2009 income tax return. However, if she does not receive IRS approval for an exemption by April 15, 2010, her SE tax for 2009 is due by that date.

Example 3. In 2006, Rev. David Moss was ordained a minister and had \$700 in net self-employment earnings as a minister. In

2007, he received \$1,000 as a minister, but his related expenses were over \$1,000. Therefore, he had no net self-employment earnings as a minister in 2007. Also in 2007, he opened a book store and had \$8,000 in net self-employment earnings from the store. In 2008, he had net earnings of \$1,500 as a minister and \$10,000 net self-employment earnings from the store.

Rev. Moss had net earnings from self-employment in 2006 and 2008 that were \$400 or more each year, and part of the earnings in each of those years was for his services as a minister, so he must file his application for exemption by the due date, including extensions, for his 2008 income tax return.

Death of individual. The right to file an application for exemption ends with an individual's death. A surviving spouse, executor, or administrator cannot file an exemption application for a deceased clergy member.

Effective date of exemption. An approved exemption is effective for all tax years after 1967 in which you have \$400 or more of net earnings from self-employment and any part of the earnings is for services as a member of the clergy. Once the exemption is approved, it is irrevocable.

Example. Rev. Trudy Austin, ordained in 2005, had \$400 or more in net self-employment earnings as a minister in both 2005 and 2008. She files an application for exemption on February 19, 2009. If an exemption is granted, it is effective for 2005 and the following years.

Refunds of SE tax. If, after receiving an approved Form 4361, you find that you overpaid SE tax, you can file a claim for refund on Form 1040X before the period of limitations ends. This is generally within 3 years from the date you filed the return or within 2 years from the date you paid the tax, whichever is later. A return you filed, or tax you paid, before the due date is considered to have been filed or paid on the due date

If you file a claim after the 3-year period but within 2 years from the time you paid the tax, the credit or refund will not be more than the tax you paid within the 2 years immediately before you file the claim.

Members of Recognized Religious Sects

If you are a member of a recognized religious sect, or a division of a recognized religious sect, you can apply for an exemption from payment of social security and Medicare taxes on both your wages and self-employment income.

Exception. If you received social security benefits or payments, or anyone else received these benefits or payments based on your wages or self-employment income, you cannot apply. However, if you pay your benefits back, you may be considered for exemption. Contact your local Social Security Administration office to find out the amount to be paid back.

Eligibility requirements. To claim this exemption from SE tax, all the following requirements must be met.

- You must file Form 4029, discussed below under Requesting Exemption—Form 4029
- As a follower of the established teachings of the sect or division, you must be conscientiously opposed to accepting benefits of any private or public insurance that makes payments for death, disability, old age, retirement, or medical care, or provides services for medical care.
- You must waive all rights to receive any social security payment or benefit and agree that no benefits or payments will be made to anyone else based on your wages and self-employment income.
- 4. The Commissioner of Social Security must determine that:
 - a. Your sect or division has the established teachings as in (2) above,
 - b. It is the practice, and has been for a substantial period of time, for members of the sect or division to provide for their dependent members in a manner that is reasonable in view of the members' general level of living, and
 - c. The sect or division has existed at all times since December 31, 1950.

Requesting Exemption—Form 4029

To request the exemption, file Form 4029 in triplicate with the Social Security Administration at the address shown on the form. The sect or division must complete part of the form.



The IRS will return to you a copy of the Form 4029 that you filed indicating whether your exemption has been ap-

proved. If it is approved, keep the approved copy in your permanent records.

When to file. You can file Form 4029 at any time.

If you have an approved exemption from SE tax and for some reason that approved exemption ended, you must file a new Form 4029 if you subsequently meet the eligibility requirements, discussed earlier. See *Effective date of exemption*, below, for information on when the newly approved exemption would become effective.

If you have a previously approved exemption from SE tax and you change membership to another recognized religious sect, without any change to your eligibility requirements, then you do not need to file a new Form 4029.

Effective date of exemption. An approved exemption generally is effective on the first day of the first quarter after the quarter in which Form 4029 is filed. For example, if you meet all eligibility requirements and file Form 4029 on January 30, 2009, and your exemption is approved, it will become effective on April 1, 2009.

The exemption does not apply to any tax year beginning before you meet the eligibility requirements discussed earlier.

The exemption will end if you fail to meet the eligibility requirements or if the Commissioner of Social Security determines that the sect or division fails to meet them. You must notify the IRS

within 60 days if you are no longer a member of the religious group, or if you no longer follow the established teachings of this group. The exemption will end on the date you notify the IRS.

Refunds of SE tax paid. To get a refund of any SE tax you paid while the exemption was in effect, file Form 1040X. For information on filing this form, see *Refunds of SE tax* under *Requesting Exemption—Form 4361*, earlier.

Exemption From FICA Taxes

Generally, under FICA, the employer and the employee each pay half of the social security and Medicare tax. Both the employee and the employer, if they meet the eligibility requirements discussed earlier, can apply to be exempt from their share of FICA taxes on wages paid by the employer to the employee.

A partnership in which each partner holds a religious exemption from social security and Medicare is an employer for this purpose.



If the employer's application is approved, the exemption will apply only to FICA taxes on wages paid to employ-

ees who also received an approval of identical applications.

Information for employers. If you have an approved Form 4029 and you have an employee who has an approved Form 4029, do not report wages you paid to the employee as social security and Medicare wages.

If you have an employee who does not have an approved Form 4029, you must withhold the employee's share of social security and Medicare taxes and pay the employer's share.

Form W-2. When preparing a Form W-2 for an employee with an approved Form 4029, enter "Form 4029" in box 14, "Other." Do not make any entries in boxes 3, 4, 5, or 6.

Forms 941, 943, and 944. If both you and your employee have received approved Forms 4029, do not include these exempt wages on Form 941, Employer's QUARTERLY Federal Tax Return; Form 943, Employer's Annual Federal Tax Return for Agricultural Employees; or Form 944, Employer's ANNUAL Federal Tax Return.

On Form 941, check the box on line 4 and enter "Form 4029" in the empty space below the check box.

On Form 943, enter "Form 4029" to the right of the wage entry spaces on lines 2 and 4.

On Form 944, check the box on line 3 and enter "Form 4029" in the empty space below the check box.

Effective date. An approved exemption from FICA becomes effective on the first day of the first calendar quarter after the quarter in which Form 4029 is filed. The exemption will end on the last day of the calendar quarter before the quarter in which the employer, employee, sect, or division fails to meet the requirements.

Qualified Services

Qualified services, in general, are the services you perform in the exercise of your ministry or in the exercise of your duties as required by your religious order. Income you receive for performing qualified services is subject to SE tax unless you have an exemption as explained earlier. If you have an exemption, only the income you receive for performing qualified services is exempt. The exemption does not apply to any other self-employment income.

The following discussions provide more detailed information on qualified services of ministers, members of religious orders, and Christian Science practitioners and readers.

Ministers

Most services you perform as a minister, priest, rabbi, etc., are qualified services. These services include:

- · Performing sacerdotal functions,
- · Conducting religious worship, and
- Controlling, conducting, and maintaining religious organizations (including the religious boards, societies, and other integral agencies of such organizations) that are under the authority of a religious body that is a church or denomination.

You are considered to control, conduct, and maintain a religious organization if you direct, manage, or promote the organization's activities

A religious organization is under the authority of a religious body that is a church or denomination if it is organized for and dedicated to carrying out the principles of a faith according to the requirements governing the creation of institutions of the faith.

Services for nonreligious organizations. Your services for a nonreligious organization are qualified services if the services are assigned or designated by your church. Assigned or designated services qualify even if they do not involve performing sacerdotal functions or conducting religious worship.

If your services are not assigned or designated by your church, they are qualified services only if they involve performing sacerdotal functions or conducting religious worship.

Services that are not part of your ministry. Income from services that are not qualified services is generally subject to social security and Medicare tax withholding (not self-employment tax) under the rules that apply to employees in general. The following are not qualified services.

- Services you perform for nonreligious organizations other than the services stated earlier.
- Services you perform as a duly ordained, commissioned, or licensed minister of a church as an employee of the United States, the District of Columbia, a foreign government, or any of their political subdivisions. This is true even if you are performing sacerdotal functions or conducting religious worship. (For example, if you perform services as a chaplain in the Armed Forces of the United States, those services are not qualified services.)
- Services you perform in a governmentowned and operated hospital. (These services are considered performed by a government employee, not by a minister

as part of the ministry.) However, services that you perform at a church-related hospital or health and welfare institution, or a private nonprofit hospital, are considered to be part of the ministry and are considered qualified services.

Books or articles. Writing religious books or articles is considered to be in the exercise of your ministry and is considered a qualified service.

This rule also applies to members of religious orders and to Christian Science practitioners.

Members of Religious Orders

Services you perform as a member of a religious order in the exercise of duties required by the order are qualified services. The services are qualified because you perform them as an agent of the order.

For example, if you are directed to perform services for another agency of the supervising church or an associated institution, you are considered to perform the services as an agent of the order.

However, if you are directed to work outside the order, the employment will not be considered a duty required by the order unless:

- Your services are the kind that are ordinarily performed by members of the order, and
- Your services are part of the duties that must be exercised for, or on behalf of, the religious order as its agent.

Effect of employee status. Ordinarily, if your services are not considered directed or required of you by the order, you and the outside party for whom you work are considered employee and employer. In this case, your earnings from the services are taxed under the rules that apply to employees in general, not under the rules for services provided as agent for the order. This is true even if you have taken a vow of poverty.

Example. Pat Brown and Chris Green are members of a religious order and have taken vows of poverty. They renounce all claims to their earnings. The earnings belong to the order.

Pat is a licensed attorney. The superiors of the order instructed her to get a job with a law firm. Pat joined a law firm as an employee and, as she requested, the firm made the salary payments directly to the order.

Chris is a secretary. The superiors of the order instructed him to accept a job with the business office of the church that supervises the order. Chris took the job and gave all his earnings to the order.

Pat's services are not duties required by the order. Her earnings are subject to social security and Medicare tax under FICA and to federal income tax

Chris' services are considered duties required by the order. He is acting as an agent of the order and not as an employee of a third party. He does not include the earnings in gross income, and they are not subject to income tax

Page 6 Publication 517 (2008)

withholding, social security and Medicare tax, or SE tax.

Christian Science Practitioners and Readers

The exemption from SE tax, discussed earlier, applies only to the services a Christian Science practitioner or reader performs in the exercise of his or her profession. If you do not have an exemption, amounts you receive for performing these qualified services are subject to SE tax.

Self-Employment Tax: Figuring Net Earnings

There are two methods for figuring your net earnings from self-employment as a minister, member of a religious order, Christian Science practitioner, or church employee.

- · Regular method.
- · Nonfarm optional method.



You may find Worksheets 1 through 4 helpful in figuring your net earnings from self-employment. Blank work-

sheets are in the back of this publication, after the Comprehensive Example.

Regular Method

Most people use the regular method. Under this method, figure your net earnings from self-employment by totaling your gross income for services you performed as a minister, a member of a religious order who has not taken a vow of poverty, or a Christian Science practitioner. Then, subtract your allowable business deductions and multiply the difference by 92.35% (.9235). Use Schedule SE (Form 1040) to figure your net earnings and SE tax.

If you are an employee of a church that elected to exclude you from FICA coverage, figure net earnings by multiplying your church wages shown on Form W-2 by 92.35% (.9235). Do not reduce your wages by any business deductions when making this computation. Use Schedule SE (Form 1040), Section B, to figure your net earnings and SE tax.



If you have an approved exemption, or you are automatically exempt, do not include the income or deductions from

qualified services in figuring your net earnings from self-employment.

Amounts included in gross income. To figure your net earnings from self-employment (on Schedule SE (Form 1040)), include in gross income:

- Salaries and fees for your qualified services (discussed earlier),
- 2. Offerings you receive for marriages, baptisms, funerals, masses, etc.,
- The value of meals and lodging provided to you, your spouse, and your dependents for your employer's convenience,

- The fair rental value of a parsonage provided to you (including the cost of utilities that are furnished) and the rental allowance (including an amount for payment of utilities) paid to you, and
- Any amount a church pays toward your income tax or SE tax, other than withholding the amount from your salary. This amount is also subject to income tax.

For the income tax treatment of items (2) and (4), see *Income Tax: Income and Expenses*, later.

Example. Pastor Roger Adams receives an annual salary of \$39,000 as a full-time minister. The \$39,000 includes \$5,000 that is designated as a rental allowance to pay utilities. His church owns a parsonage that has a fair rental value of \$12,000 per year. Pastor Adams is given the use of the parsonage. He is not exempt from SE tax. He must include \$51,000 (\$39,000 plus \$12,000) when figuring net earnings from self-employment.

The results would be the same if, instead of the use of the parsonage and receipt of the rental allowance for utilities, Pastor Adams had received an annual salary of \$51,000 of which \$17,000 (\$5,000 plus \$12,000) per year was designated as a rental allowance.

Overseas duty. Your net earnings from self-employment are determined without any foreign earned income exclusion or the foreign housing exclusion or deduction if you are a U.S. citizen or resident alien serving abroad and living in a foreign country.

For information on excluding foreign earned income or the foreign housing amount, see Publication 54.

Example. Paul Jones was the minister of a U.S. church in Mexico. He earned \$35,000 in that position and was able to exclude it all for income tax purposes under the foreign earned income exclusion. However, Mr. Jones must include \$35,000 when figuring net earnings from self-employment.

Specified U.S. possessions. The exclusion from gross income for amounts derived from American Samoa or Puerto Rico does not apply in computing net earnings from self-employment. Also see Residents of Puerto Rico, the U.S. Virgin Islands, Guam, the CNMI, and American Samoa, earlier, under U.S. Citizens and Resident and Nonresident Aliens.

Amounts not included in gross income. Do not include the following amounts in gross income when figuring your net earnings from self-employment.

- Offerings that others made to the church.
- Contributions by your church to a tax-sheltered annuity plan set up for you, including any salary reduction contributions (elective deferrals) that are not included in your gross income.
- Pension payments or retirement allowances you receive for your past qualified services.
- The rental value of a parsonage or a parsonage allowance provided to you after you retire.

Allowable deductions. When figuring your net earnings from self-employment, deduct all your nonemployee ministerial expenses. Also, deduct all your allowable unreimbursed trade or business expenses that you incur in performing ministerial services as a common-law employee of the church. Include this net amount on Schedule SE (Form 1040), Section A, line 2, or Section B, line 2. Attach an explanation.

Nonemployee ministerial expenses. These are qualified expenses you incurred while not working as a common-law employee of the church. They include expenses incurred in performing marriages and baptisms, and in delivering speeches.

Reimbursement arrangements. If you received an advance, allowance, or reimbursement for your expenses, how you report this amount and your expenses depends on whether the reimbursement was paid to you under an accountable plan or a nonaccountable plan. If you are not sure if you are reimbursed from an accountable plan or a nonaccountable plan, ask your employer.

Accountable plans. To be an accountable plan, your employer's reimbursement arrangement must include all three of the following rules.

- Your expenses must have a business connection—that is, you must have paid or incurred deductible expenses while performing services as an employee of your employer.
- You must adequately account to your employer for these expenses within a reasonable period of time.
- You must return any excess reimbursement or allowance within a reasonable period of time.

Generally, if your expenses equal your reimbursement, you have no deduction and the reimbursement is not reported on your Form W-2. If your expenses are more than your reimbursement, you can deduct your excess expenses for SE tax and income tax purposes.

Nonaccountable plan. A nonaccountable plan is a reimbursement arrangement that does not meet all three of the rules listed under *Accountable plans*. In addition, even if your employer has an accountable plan, the following payments will be treated as being paid under a nonaccountable plan.

- Excess reimbursements you fail to return to your employer.
- Reimbursement of nondeductible expenses related to your employer's business.

Your employer will combine any reimbursement paid to you under a nonaccountable plan with your wages, salary, or other compensation and report the combined total in box 1 of your Form W-2. You can deduct your related expenses (for SE tax and income tax purposes) regardless of whether they are more than, less than, or equal to your reimbursement.

For more information on accountable and nonaccountable plans, see Publication 463, Travel, Entertainment, Gift, and Car Expenses.

Husband and Wife Missionary Team

If a husband and wife are both duly ordained, commissioned, or licensed ministers of a church and have an agreement that each will perform specific services for which they are paid jointly or separately, they must divide the self-employment income according to the agreement.

If the agreement is with one spouse only and the other spouse is not paid for any specific duties, amounts received for their services are included in only the self-employment income of the spouse having the agreement.

Maximum Earnings Subject to SE Tax

For 2008, the maximum net earnings from self-employment subject to social security (old age, survivors, and disability insurance) tax is \$102,000 minus any wages and tips you earned that were subject to social security tax. The tax rate for the social security part is 12.4%. In addition, all of your net earnings are subject to the Medicare (hospital insurance) part of the SE tax. This tax rate is 2.9%. The combined self-employment tax rate is 15.3%.

Nonfarm Optional Method

You may be able to use the nonfarm optional method for figuring your net earnings from self-employment. In general, the nonfarm optional method is intended to permit continued coverage for social security and Medicare purposes when your income for the tax year is low.

You may use the nonfarm optional method if you meet all the following tests.

- You are self-employed on a regular basis.
 This means that your actual net earnings from self-employment were \$400 or more in at least 2 of the 3 tax years before the one for which you use this method. The net earnings can be from either farm or nonfarm earnings or both.
- You have used this method less than 5 years. (There is a 5-year lifetime limit.) The years do not have to be one after another.
- 3. Your net nonfarm profits were:
 - a. Less than \$4,548, and
 - b. Less than 72.189% of your gross non-farm income.

If you meet the three tests, use Table 3 to figure your net earnings from self-employment under the nonfarm optional method.

Table 3. Figuring Nonfarm Net Earnings

IF your gross nonfarm income is	THEN your net earnings are equal to
\$6,300 or less	Two-thirds of your gross nonfarm income.
More than \$6,300	\$4,200.

Actual net earnings. Multiply your total earnings subject to SE tax by 92.35% (.9235) to get actual net earnings. Actual net earnings are equivalent to net earnings under the "Regular Method."

More information. For more information on the nonfarm optional method, see Publication 334 and the Schedule SE (Form 1040) instructions.

Income Tax: Income and Expenses

Some income and expense items are treated the same for both income tax and SE tax purposes and some are treated differently.

Income Items

The tax treatment of offerings and fees, outside earnings, rental allowances, rental value of parsonage, earnings of members of religious orders, and foreign earned income is discussed bere.

Offerings and Fees

If you are a member of the clergy, you must include in your income offerings and fees you receive for marriages, baptisms, funerals, masses, etc., in addition to your salary. If the offering is made to the religious institution, it is not taxable to you.

Outside Earnings

If you are a member of a religious organization and you give your outside earnings to the organization, you still must include the earnings in your income. However, you may be entitled to a charitable contribution deduction for the amount paid to the organization. For more information, see Publication 526.

Exclusion of Rental Allowance and Fair Rental Value of a Parsonage

Ordained, commissioned, or licensed ministers of the gospel may be able to exclude the rental allowance or fair rental value of a parsonage that is provided to them as pay for their services. Services include:

- Qualified services, discussed earlier,
- Administrative duties and teaching at theological seminaries, and
- The ordinary duties of a minister performed as an employee of the United
 States (other than as a chaplain in the Armed Forces), a state, possession, political subdivision, or the District of Columbia.

This exclusion applies only for income tax purposes. It does not apply for SE tax purposes, as discussed earlier under *Self-Employment Tax: Figuring Net Earnings*.

Designation requirement. The church or organization that employs you must officially designate the payment as a housing allowance before the payment is made. A definite amount must be designated. The amount of the housing allowance cannot be determined at a later date.

If you are employed and paid by a local congregation, a resolution by a national church agency of your denomination does not effectively designate a housing allowance for you. The local congregation must officially designate the part of your salary that is to be a housing allowance. However, a resolution of a national church agency can designate your housing allowance if you are directly employed by the agency. If no part has been officially designated, you must include your total salary in your income.

Rental allowances. If you receive in your salary an amount officially designated as a rental allowance (including an amount to pay utility costs), you can exclude the allowance from your gross income if:

- The amount is used to provide or rent a home, and
- The amount is not more than reasonable pay for your services.

The amount you exclude cannot be more than the fair rental value of the home, including furnishings, plus the cost of utilities.

Fair rental value of parsonage. You can exclude from gross income the fair rental value of a house or parsonage, including utilities, furnished to you as part of your earnings. However, the exclusion cannot be more than the reasonable pay for your services. If you pay for the utilities, you can exclude any allowance designated for utility costs, up to your actual cost.

Example. Rev. Joanna Baker is a full-time minister. The church allows her to use a parsonage that has an annual fair rental value of \$24,000. The church pays her an annual salary of \$67,000, of which \$7,500 is designated for utility costs. Her actual utility costs during the year were \$7,000.

For income tax purposes, Rev. Baker excludes \$31,000 from gross income (\$24,000 fair rental value of the parsonage plus \$7,000 from the allowance for utility costs). She will report \$60,000 (\$59,500 salary plus \$500 of unused utility allowance). Her income for SE tax purposes, however, is \$91,000 (\$67,000 salary + \$24,000 fair rental value of the parsonage).

Home ownership. If you own your home and you receive as part of your salary a housing or rental allowance, you may exclude from gross income the smallest of:

- The amount actually used to provide a home,
- The amount officially designated as a rental allowance, or
- The fair rental value of the home, including furnishings, utilities, garage, etc.

Excess rental allowance. You must include in gross income the amount of any rental allowance that is more than the smallest of:

Your reasonable salary,

- The fair rental value of the home plus utilities, or
- The amount actually used to provide a home.

Include in the total on Form 1040, line 7. On the dotted line next to line 7, enter "Excess allowance" and the amount.



You may deduct the home mortgage interest and real estate taxes you pay on your home even though all or part of

the mortgage is paid with funds you get through a tax-free rental or parsonage allowance. However, these expenses can be deducted only as itemized deductions on Schedule A (Form 1040).

Retired ministers. If you are a retired minister, you can exclude from your gross income the rental value of a home (plus utilities) furnished to you by your church as a part of your pay for past services, or the part of your pension that was designated as a rental allowance. However, a minister's surviving spouse cannot exclude the rental value unless the rental value is for ministerial services he or she performs or performed.

Teachers or administrators. If you are a minister employed as a teacher or administrator by a church school, college, or university, you are performing ministerial services for purposes of the housing exclusion. However, if you perform services as a teacher or administrator on the faculty of a nonchurch college, you cannot exclude from your income a housing allowance or the value of a home that is provided to you.



If you live in faculty lodging as an employee of an educational institution or academic health center, all or part of

the value of that lodging may be nontaxable under a different rule. In Publication 525, see Faculty lodging in the discussion on meals and lodging under Fringe Benefits.

If you serve as a minister of music or minister of education, or serve in an administrative or other function of your religious organization, but are not authorized to perform substantially all of the religious duties of an ordained minister in your church (even if you are commissioned as a minister of the gospel), the housing exclusion does not apply to you.

Theological students. If you are a theological student serving a required internship as a part-time or assistant pastor, you cannot exclude a parsonage or rental allowance from your income unless you are ordained, commissioned, or licensed as a minister.

Traveling evangelists. You can exclude a designated rental allowance from out-of-town churches if you meet all of the following requirements.

- You are an ordained minister.
- You perform qualified services at churches located away from your community.
- You actually use the rental allowance to maintain your permanent home.

Cantors. If you have a bona fide commission and your congregation employs you on a full-time basis to perform substantially all the religious functions of the Jewish faith, you can

exclude a rental allowance from your gross income.

Earnings — Members of Religious Orders

Your earnings may be exempt from both income tax and SE tax if you are a member of a religious order who:

- Has taken a vow of poverty.
- Receives earnings for services performed as an agent of the order and in the exercise of duties required by the order, and
- Renounces the earnings and gives them to the order.

See *Members of Religious Orders*, earlier, under *Social Security Coverage*.

Foreign Earned Income

Certain income may be exempt from income tax if you work in a foreign country or in a specified U.S. possession. Publication 54 discusses the foreign earned income exclusion. Publication 570, Tax Guide for Individuals With Income From U.S. Possessions, covers the rules for taxpayers with income from U.S. possessions. You can get these free publications from the Internal Revenue Service or from most U.S. Embassies or consulates.

Expense Items

The tax treatment of ministerial trade or business expenses, expenses allocable to tax-free income, and health insurance costs is discussed here.

Ministerial Trade or Business Expenses as an Employee

When you figure your income tax, you must itemize your deductions on Schedule A (Form 1040) to claim allowable deductions for ministerial trade or business expenses incurred while working as an employee. You also may have to file Form 2106, Employee Business Expenses (or Form 2106-EZ, Unreimbursed Employee Business Expenses).

These expenses are claimed as miscellaneous itemized deductions and are subject to the 2%-of-adjusted-gross-income (AGI) limit. See Publication 529 for more information on this limit.

However, any of your employee business expenses that are allocable to tax-free income will not be deductible (discussed next).

Expenses Allocable to Tax-Free Income

If you receive a rental or parsonage allowance that is exempt from income tax (tax free), you must allocate a portion of the expenses of operating your ministry to that tax-free income. You cannot deduct the portion of your expenses that is allocated to your tax-free rental or parsonage allowance.

Exception. This rule does not apply to your deductions for home mortgage interest or real estate taxes on your home.

Figuring the allocation. Figure the portion of your otherwise deductible expenses that you cannot deduct (because that portion must be allocated to tax-free income) by multiplying the expenses by the following fraction:

Tax-free rental or parsonage allowance

All income (taxable and tax free) earned from your ministry

When figuring the allocation, include the income and expenses related to the ministerial duties you perform both as an employee and as a self-employed person.



Reduce your otherwise deductible expenses only in figuring your income tax, not your SE tax.

Example. Rev. Charles Ashford received \$40,000 in ministerial earnings consisting of a \$28,000 salary for ministerial services, \$2,000 for weddings and baptisms, and a \$10,000 tax-free parsonage allowance. He incurred \$4,000 of unreimbursed expenses connected with his ministerial earnings. \$3,500 of the \$4,000 is related to his ministerial salary, and \$500 is related to the weddings and baptisms he performed as a self-employed person.

The nondeductible (tax-free) portion of expenses related to Rev. Ashford's ministerial salary is figured as follows:

 $(\$10,000 \div \$40,000) \times \$3,500 = \875

The nondeductible (tax-free) portion of expenses related to Rev. Ashford's wedding and baptism income is figured as follows:

 $(\$10,000 \div \$40,000) \times \$500 = \125

Required statement. If you receive a tax-free rental or parsonage allowance and have ministerial expenses, attach a statement to your tax return. The statement must contain all of the following information.

- A list of each item of taxable ministerial income by source (such as wages, salary, weddings, baptisms, etc.) plus the amount.
- A list of each item of tax-free ministerial income by source (parsonage allowance) plus the amount.
- A list of each item of otherwise deductible ministerial expenses plus the amount.
- How you figured the nondeductible part of your otherwise deductible expenses.
- A statement that the other deductions claimed on your tax return are not allocable to your tax-free income.

See the attachments prepared for the *Comprehensive Example*, later. Following the example, you will find blank worksheets for your own use.

Health Insurance Costs of Self-Employed Ministers

If you are self-employed, you may be able to deduct the amount you paid in 2008 for medical and dental insurance and qualified long-term care insurance for you, your spouse, and your dependents.

If you qualify, you can take this deduction as an adjustment to income on Form 1040, line 29. See the instructions for Form 1040 to figure your deduction.

The following special rules apply to the self-employed health insurance deduction.

- The expenses taken into account for purposes of this deduction are not allowed as a medical expense deduction on Schedule A
- The deduction is not allowed for any month you are eligible to participate in a subsidized plan of your (or your spouse's) employer.
- The deduction is not used to reduce your net earnings for SE tax.
- The deduction cannot exceed your net earnings from the business under which the insurance plan is established. Your net earnings under this rule do not include the income you earned as a common-law employee (discussed earlier) of a church.

More information. For more information about the self-employed health insurance deduction, see chapter 6 in Publication 535.

Deduction for SE Tax

You can deduct one-half of your SE tax in figuring adjusted gross income. This is an income tax deduction only, on Form 1040, line 27.



This is not a deduction in figuring net earnings from self-employment subject to SE tax.

Income Tax Withholding and Estimated Tax

The federal income tax is a pay-as-you-go tax. You must pay the tax as you earn or receive income during the year. An employee usually has income tax withheld from his or her wages or salary. However, your salary generally is not subject to federal income tax withholding if both of the following conditions apply.

- You are a duly ordained, commissioned, or licensed minister, a member of a religious order (who has not taken a vow of poverty), or a Christian Science practitioner.
- Your salary is for qualified services (see *Qualified Services*, earlier).

If your salary is not subject to withholding, or if you do not pay enough tax through withholding, you may need to make estimated tax payments to avoid penalties for not paying enough tax as you earn your income.

You generally must make estimated tax payments if you expect to owe taxes, including SE tax, of \$1,000 or more, when you file your return.

Determine your estimated tax by using the worksheet in Form 1040-ES. Then, using the Form 1040-ES payment voucher, pay the entire estimated tax for 2009 or the first installment by April 15, 2009. The April 15 date applies whether or not your tax home and your abode are outside the United States and Puerto Rico. For more information, see chapter 2 of Publication 505, Tax Withholding and Estimated Tax.

If you perform your services as a common-law employee of the church and your salary is not subject to income tax withholding, you can enter into a voluntary withholding agreement with the church to cover any income and SE tax that may be due.

Filing Your Return

You must file an income tax return for 2008 if your gross income was at least the amount shown in the third column of Table 4.

Additional requirements. Even if your income was less than the amount shown in Table 4, you must file an income tax return on Form 1040, and attach a completed Schedule SE (Form 1040), if:

- You are not exempt from SE tax, and you have net earnings from self-employment (discussed earlier under Self-Employment Tax: Figuring Net Earnings) of \$400 or more in the tax year,
- You are exempt from SE tax on earnings from qualified services and you have \$400 or more of other net earnings subject to SE tax, or
- You had wages of \$108.28 or more from an electing church or church-controlled organization (see Religious Workers

(Church Employees), earlier, under Social Security Coverage).

Self-employment tax. If you are liable for SE tax, you must file Schedule SE (Form 1040) with your return.

Exemption from SE tax. If you filed Form 4361 and received IRS approval not to be taxed on those earnings, and you do not have any other income subject to SE tax, do not file Schedule SE (Form 1040). Instead, enter "Exempt—Form 4361" on the dotted line next to Form 1040, line 57.

If you filed Form 4029 and received IRS approval not to be taxed on those earnings, and you do not have any other income subject to SE tax, do not file Schedule SE (Form 1040). Instead, enter "Exempt—Form 4029" on the dotted line next to Form 1040, line 57.

More information. For more information on filing your return, including when and where to file it, see the instructions for Form 1040.

Retirement Savings Arrangements

Retirement savings arrangements are plans that offer you a tax-favored way to save for your retirement. You generally can deduct your contributions to the plan. Your contributions and the earnings on them are not taxed until they are distributed.

Retirement plans for the self-employed. To set up a qualified retirement plan (also called a Keogh or H.R. 10 plan), a simplified employee pension (SEP) plan, or a SIMPLE plan, you must be self-employed.

The common-law rules determine whether you are an employee or a self-employed person for purposes of setting up a retirement plan. See *Employment Status for Other Tax Purposes*, earlier, under *Social Security Coverage*. This is

Table 4. **2008 Filing Requirements for Most Taxpayers**

IF your filing status is	AND at the end of 2008 you were*	THEN file a return if your gross income was at least**		
single	under age 65 65 or older	\$ 8,950 10,300		
married filing jointly***	under 65 (both spouses) 65 or older (one spouse) 65 or older (both spouses)	\$17,900 18,950 20,000		
married filing separately	any age	\$ 3,500		
head of household	under 65 65 or older	\$11,500 12,850		
qualifying widow(er) with dependent child	under 65 65 or older	\$14,400 15,450		

^{*} If you were born on January 1, 1944, you are considered to be age 65 at the end of 2008.

Page 10 Publication 517 (2008)

^{**} Gross income means all income you received in the form of money, goods, property, and services that is not exempt from tax, including any income from sources outside the United States (even if you can exclude part or all of it). **Do not** include any social security benefits unless (a) you are married filing a separate return and you lived with your spouse at any time in 2008 or (b) one-half of your social security benefits plus your other gross income is more than \$25,000 (\$32,000 if married filing jointly). If (a) or (b) applies, see the instructions for Form 1040, lines 20a and 20b, to figure the taxable part of social security benefits you must include in gross income.

^{***} If you did not live with your spouse at the end of 2008 (or on the date your spouse died) and your gross income was at least \$3,500, you must file a return regardless of your age.

true even if your compensation for qualified services (discussed earlier) is subject to SE tax.

For example, if a congregation pays you a salary for performing qualified services, and you are subject to the congregation's control, you are a common-law employee. You are not a self-employed person for purposes of setting up a retirement plan. This is true even if your salary is subject to SE tax.

On the other hand, amounts received directly from members of the congregation, such as fees for performing marriages, baptisms, or other personal services that are reported on Schedule C or C-EZ, are earnings from self-employment for all tax purposes.

For more information on establishing a SEP, SIMPLE, or qualified retirement plan, see Publication 560, Retirement Plans for Small Business.

Individual retirement arrangements (IRAs).

The traditional IRA and the Roth IRA are two individual retirement arrangements you can use to save money for your retirement. Generally, your maximum contribution for 2008 to either of these plans (or to a combination of the two) is the smaller of your taxable compensation, or \$5,000 (6,000 if you are age 50 or older).

However, your contributions to a Roth IRA may be further limited if your adjusted gross income is above a certain amount. Roth IRA contributions are not deductible, but if you satisfy certain requirements, all earnings in the Roth IRA are tax free and neither your nondeductible contributions nor any earnings on them are taxable when withdrawn.

If you contribute to a traditional IRA, your deduction may be reduced or eliminated if you or your spouse is covered by an employer retirement plan (including, but not limited to, a SEP, SIMPLE, or qualified retirement plan).

For more information on IRAs, see Publication 590.

Tax-sheltered annuity plans. Church employees, members of religious orders, and duly ordained, commissioned, or licensed ministers working as ministers or chaplains can participate in tax-sheltered annuity (403(b)) plans. For more information, see Publication 571, Tax-Sheltered Annuity Plans (403(b) Plans) For Employees of Public Schools and Certain Tax-Exempt Organizations.

Deducting contributions to tax-sheltered annuity plans. If you are an employee, your employer may exclude allowable contributions to a 403(b) plan from your income. These contributions will not be included in your total wages on your Form W-2, but you will pay tax on distributions from your plan. However, if you choose to have contributions made to a Roth contribution program, they will not be excluded from your income, but will be distributed tax free.

An exception to the above applies if you are a minister or chaplain and, in the exercise of your ministry, you are either self-employed or employed by an organization that is not exempt from tax under section 501(c)(3) of the Internal Revenue Code. If the exception applies to you, you can deduct your contributions to a 403(b) plan as explained next.

 If you are self-employed, deduct your contributions on Form 1040, line 28. If you are not self-employed and your employer does not exclude your contributions from your earned income, deduct your contributions on Form 1040, line 36. Enter the amount of your deduction and "403(b)" on the dotted line next to line 36.

Retirement savings contributions credit. You may be able to take a tax credit of up to \$1,000 (up to \$2,000 if filing jointly) for certain contributions you make to any of the retirement plans or IRAs discussed above. The credit is based on the contributions you make and your credit rate. The credit rate can be as low as 10%

plans or IRAs discussed above. The credit is based on the contributions you make and your credit rate. The credit rate can be as low as 10% or as high as 50%, depending on your adjusted gross income. Figure the credit on Form 8880, Credit for Qualified Retirement Savings Contributions

You cannot take the credit if any of the following apply.

- 1. You were born after January 1, 1991.
- 2. You were a full-time student in 2008.
- Someone, such as your parent(s), claims an exemption for you on his or her 2008 tax return.
- 4. Your adjusted gross income for 2008 is more than:
 - a. \$53,000, if your filing status is married filing jointly,
 - b. \$39,750, if your filing status is head of household, or
 - \$26,500, if your filing status is single, married filing separately, or qualifying widow(er) with dependent child.

When figuring adjusted gross income, you must add back any exclusion or deduction claimed for the year for:

- 1. Foreign earned income,
- 2. Foreign housing costs,
- Income of bona fide residents of American Samoa, and
- Income of bona fide residents of Puerto Rico.

More information. For more information about the credit, see Publication 590.

Earned Income Credit

The earned income credit is a credit for certain people who work. If you qualify for it, the earned income credit reduces the tax you owe. Even if you do not owe tax, you can get a refund of the credit. Also, you may be able to get part of the credit added to your wages or salary instead of waiting until after the end of the year.

You cannot take the credit if your earned income (or adjusted gross income) is:

- \$12,880 or more (\$15,880 or more if married filing jointly) and you do not have a qualifying child,
- \$33,995 or more (\$36,995 or more if married filing jointly) and you have one qualifying child, or

 \$38,646 or more (\$41,646 or more if married filing jointly) and you have more than one qualifying child.

Earned income. Earned income includes your:

- Wages, salaries, tips, and
- Net earnings from self-employment minus the amount you claimed (or should have claimed) on Form 1040, line 27, for one-half of your SE tax.

Earned income for a minister with an approved Form 4361. If you have earnings from qualified services that are exempt from SECA (because you have an approved Form 4361), amounts you received for performing ministerial duties as an employee are earned income. This includes wages, salaries, tips, and other taxable employee compensation.

Amounts you received for nonemployee ministerial duties are not earned income. This includes fees for performing marriages and baptisms, and honoraria for delivering speeches.

If you had nonministerial duties, any net earnings from self-employment, minus one-half of your SE tax, and any compensation received as an employee is earned income.

Earned income for a minister whose income from qualified services is not exempt from SECA. Earned income includes your net earnings from self-employment plus any compensation you received for nonministerial duties minus your Form 1040, line 27, amount for one-half of SE tax.

Your net earnings from self-employment include those net earnings from qualified services. See *Self-Employment Tax: Figuring Net Earnings*, earlier. Net earnings also include net earnings from self-employment related to nonministerial duties.

Earned income for a member of a recognized religious sect with an approved Form 4029. If you have an approved Form 4029, all wages, salaries, tips, and other taxable employee compensation are earned income. Amounts you received as a self-employed individual are not earned income. Also, in figuring earned income, losses from Schedules C, C-EZ, or F cannot be subtracted from wages on Form 1040. Jine 7.

More information. For detailed rules on this credit, see Publication 596. To figure the amount of your credit, you can either fill out a worksheet or have the IRS compute the credit for you. You may need to complete Schedule EIC and attach it to your tax return. For details on getting part of the credit added to your wages or salary, get Form W-5, Earned Income Credit Advance Payment Certificate, from your employer or the IRS.

Comprehensive Example

Rev. John White is the minister of the First United Church. He is married and has one child. The child is considered a qualifying child for the child tax credit. Mrs. White is not employed

outside the home. Rev. White is a common-law employee of the church, and he has not applied for an exemption from SE tax.

The church paid Rev. White a salary of \$31,000. In addition, as a self-employed person, he earned \$4,000 during the year for weddings, baptisms, and honoraria. He made estimated tax payments during the year totaling \$8,400. He taught a course at the local community college, for which he was paid \$3,400.

Rev. White owns a home next to the church. He makes a \$650 per month mortgage payment of principal and interest only. He paid \$1,800 in real estate taxes for the year on the home. The church paid him \$800 per month as his parsonage allowance (excluding utilities). The home's fair rental value for the year (excluding utilities) is \$9,840. The utility bills for the year totaled \$960. The church paid him \$100 per month designated as an allowance for utility costs.

The parts of Rev. and Mrs. White's income tax return are explained in the order they are completed. They are illustrated in the order that Rev. White will assemble the return to send it to the IRS

Form W-2 From Church

The church completed its Form W-2 for Rev. White as follows.

Box 1. The church entered Rev. White's \$31,000 salary.

Box 2. The church left this box blank because Rev. White did not request federal income tax withholding.

Boxes 3 through 6. Rev. White is considered a self-employed person for purposes of social security and Medicare tax withholding, so the church left these boxes blank.

Box 14. The church entered Rev. White's total parsonage and utilities allowance for the year and identified them.

Form W-2 From College

The community college gave Rev. White a Form W-2 that showed the following.

Box 1. The college entered Rev. White's \$3,400 salary.

Box 2. The college withheld \$272 in federal income tax on Rev. White's behalf.

Boxes 3 and 5. As an employee of the college, Rev. White is subject to social security and Medicare withholding on his full salary from the college.

Box 4. The college withheld \$210.80 in social security taxes.

Box 6. The college withheld \$49.30 in Medicare taxes.

Schedule C-EZ (Form 1040)

Some of Rev. White's entries on Schedule C-EZ are explained here.

Line 1. Rev. White reports the \$4,000 from weddings, baptisms, and honoraria.

Line 2. Rev. White reports his expenses related to the line 1 amount. He paid \$87 for marriage and family booklets and drove his car

445 miles (250 from January through June and 195 from July through December) for business, mainly in connection with honoraria. Rev. White used the standard mileage rate to figure his car expense, as follows.

250 miles
$$\times$$
 50.5 cents = \$126
195 miles \times 58.5 cents = \$114
\$240

These expenses total \$327 (\$240 + \$87). However, he cannot deduct the part of his expenses allocable to his tax-free parsonage allowance.

First, Rev. White uses Worksheet 1 (see page 20) to figure what percentage of his business expenses are not deductible. Then he completes Worksheet 2 (see page 21) to show that 23% (or \$75) of his business expenses are not deductible because they are allocable to his tax-free allowance. He subtracts the \$75 from the \$327, enters the \$252 difference on line 2, and adds a note at the bottom of the page to see the attached statement.

Rev. White attaches Worksheets 1 and 2 to his return. This is part of his required statement, Attachment 1 (see pages 20 and 21).

Line 3. He enters his net profit of \$3,748 on both line 3 and Form 1040, line 12.

Lines 4 through 8b. Rev. White fills out these lines to report information about his car.

Form 2106-EZ

Rev. White fills out Form 2106-EZ to report the unreimbursed business expenses he had as a common-law employee of First United Church.

Line 1. Before completing line 1, Rev. White fills out Part II because he used his car for church business. His records show that he drove 2,521 business miles, which he reports in Part II. Then, he figures his car expense for his line 1 entry.

Line 4. He enters \$231 for his professional publications and booklets.

Line 6. Before entering the total expenses on line 6, Rev. White must reduce them by the amount allocable to his tax-free parsonage allowance. After completing Worksheet 3 (see page 21), he finds that \$369 (23%) of his employee business expenses are not deductible. He subtracts \$369 from \$1,606 and enters the result, \$1,237, on line 6, adding a note at the bottom of the page about the attached statement. He also enters \$1,237 on Schedule A (Form 1040), line 21.

Schedule A (Form 1040)

Rev. White fills out Schedule A as explained here.

Line 6. Rev. White deducts \$1,800 in real estate taxes.

Line 10. He deducts \$5,572 of home mortgage interest.

Line 16. Rev. and Mrs. White contributed \$4,800 in cash during the year to various qualifying charities. Each individual contribution was

less than \$250 and they have the required records for all donations.

Line 21. Rev. White enters his unreimbursed employee business expenses from Form 2106-EZ, line 6.

Lines 25, 26, and 27. He can deduct only the part of his employee business expenses that exceeds 2% of his adjusted gross income. He fills out these lines to figure the amount he can deduct.

Line 29. The total of all the Whites' itemized deductions is \$12,703, which they enter here and on Form 1040, line 40.

Schedule SE (Form 1040)

After Rev. White prepares Schedule C-EZ and Form 2106-EZ, he fills out Schedule SE (Form 1040). He reads the chart on page 1 of the schedule and determines that he can use *Section A—Short Schedule SE* to figure his self-employment tax. Rev. White is a minister, so his salary from the church is not considered church employee income. Thus, he does not have to use *Section B—Long Schedule SE*. He fills out the following lines in Section A.

Line 2. Rev. White attaches a statement (see Attachment 2, Worksheet 4, on page 22) that explains how he figures the amount (\$43,867) to enter.

Line 4. He multiplies \$43,867 by .9235 to get his net earnings from self-employment (\$40,511).

Line 5. The amount on line 4 is less than \$102,000, so Rev. White multiplies the amount on line 4 (\$40,511) by .153 to get his self-employment tax of \$6,198. He enters that amount here and on Form 1040, line 57.

Line 6. Rev. White multiplies the amount on line 5 by 50% (.5) to get his deduction for one-half of self-employment tax of \$3,099. He enters that amount here and on Form 1040, line 27.

Form 1040

After Rev. White prepares Form 2106-EZ and the other schedules, he fills out Form 1040. He files a joint return with his wife. First, he fills out the address area and completes the appropriate lines for his filing status and exemptions. Then, he fills out the rest of the form as follows:

Line 7. Rev. White reports \$34,640. This amount is the total of his \$31,000 church salary, \$3,400 college salary, and \$240, his excess allowance. The two salaries were reported to him in box 1 of the Forms W-2 he received.

Line 12. He reports his net profit of \$3,748 from Schedule C-EZ, line 3.

Line 27. He enters \$3,099, half his SE tax from Schedule SE, line 6.

Line 40. He enters the total itemized deductions from Schedule A, line 28.

Line 52. The Whites can take the child tax credit for their daughter, Jennifer. Rev. White figures the credit by completing the Child Tax Credit Worksheet (not shown) in the instructions for Form 1040. He enters \$1,000 credit on line 52.

Line 57. He enters the self-employment tax from Schedule SE, line 5.

Line 62. He enters the federal income tax withheld, as shown in box 2 of his Form W-2 from the college.

Line 63. He enters the \$8,400 estimated tax payments he made for the year.

Line 74. He wants to have any overpayment of tax applied to his 2009 estimated tax.

Attachment 1

Attachment 1 (Worksheets 1, 2, and 3) shows the computation of expenses that are nondeductible because they are allocable to tax-free

ministerial income and the allowance deductions.

Attachment 2

Attachment 2 (Worksheet 4) shows the computation of net self-employment income.

22222	a Employee's social security number O11-OO-2222	OMB No. 1545-000	Safe, accurate, FAST! Use	Visit the IRS website at www.irs.gov/efile.
b Employer identification number 00-0246810	(EIN)	1	Wages, tips, other compensation 31000.00	2 Federal income tax withheld
c Employer's name, address, and First United Churc		3	Social security wages	4 Social security tax withheld
1042 Main Street Hometown, TX 770		5	Medicare wages and tips	6 Medicare tax withheld
		7	Social security tips	8 Allocated tips
d Control number		9	Advance EIC payment	10 Dependent care benefits
e Employee's first name and initia	l Last name	Suff. 11	Nonqualified plans	12a See instructions for box 12
John E. White 1040 Main Stree Hometown, TX 77			atutory Retirement Third-party sick pay	12b
f Employee's address and ZIP co	ode.	P2 90 U1	Other Irsonage Allowance 600.00 Illities Allowance 00.00	12c
15 State Employer's state ID num		17 State income tax	18 Local wages, tips, etc.	19 Local income tax 20 Locality name

Form W-2 Wage and Tax
Statement

5009

Department of the Treasury—Internal Revenue Service

Copy B—To Be Filed With Employee's FEDERAL Tax Return. This information is being furnished to the Internal Revenue Service.

55555	a Employee's social security number 011-00-2222	OMB No. 154	5-0008	Safe, accurate, FAST! Use	e ~	T	Visit the IRS website at www.irs.gov/efile.
b Employer identification number <i>OO-</i> 1357913	(EIN)	-		ges, tips, other compensation 3400.00	on 2	Federal in 272.00	come tax withheld
c Employer's name, address, and				cial security wages 400.00	4	Social sec 210.80	curity tax withheld
Hometown Colleg 40 Honor Road Hometown, TX 7				edicare wages and tips 400.00	6	Medicare 49.30	tax withheld
Thomasown, 1X 7	7000		7 So	cial security tips	8	Allocated	tips
d Control number			9 Ad	vance EIC payment	10	Depender	nt care benefits
e Employee's first name and initia	al Last name	Suff.	11 No	nqualified plans	12a	See instru	ections for box 12
John E. White 1040 Main Str Hometown, TX 7			13 Statuto employ	ory Retirement Third-part yee plan sick pay	ty 12k		
Tiomozowii, 1X			14 Oth	her	120 0 0 0		
					120 0 0 0	i 	
f Employee's address and ZIP co	ode						
15 State Employer's state ID nun	nber 16 State wages, tips, etc.	17 State incom	ne tax	18 Local wages, tips, etc.	. 19 Lo	ocal income	tax 20 Locality name

Wage and Tax Statement

2008

Department of the Treasury-Internal Revenue Service

Copy B—To Be Filed With Employee's FEDERAL Tax Return. This information is being furnished to the Internal Revenue Service.

Exemptions b	½ 104	J		5. Individual Income 1		U))// \\■■	8	(99)	IRS Use	Only—Do r	ot write or	staple in this space.	
See instructions on page 14.3 Last name use the IRS Last name Spouse's social security must not page 14.3 Last name Spouse's social security must not page 14.4 Last name Spouse's social security must not page 15.5 Last name Spouse's social security must not page 15.5 Last name Collecting a box below will in Check not page 14.5 Collecting a box below will in Check not page 14.5 Collecting a box below will in Check not page 15.5 Collecting a box below will in Check not page 15.5 Collecting a box below will in Check not page 16.5 Collecting a box below will in Check not page 17.5 Collecting a box below will in Check not page 17.5 Collecting a box below will in Check not page 17.5 Collecting a box below will in Check not page 17.5 Collecting a box below will in Check not page 17.5 Collecting a box below will in Check not page 17.5 Collecting a box below will in Check not page 17.5 Collecting a box below will in Check not page 17.5 Collecting a box below will in Check not page 17.5 Collecting a box below will in Check not page 17.5 Collecting a box below will in Check not page 17.5 Collecting a box below will in Check not page 17.5 Collecting a box below will in Check not page 17.5 Collecting a box below will in Check not page 17.5 Collecting a box below will in the call bying pages in Check not page 17.5 Collecting a box below will in the call bying page 18.5 Collecting a box below will in the call bying page 18.5 Collecting a box below will in the call bying page 18.5 Collecting a box below will in the call bying page 18.5 Collecting a box below will in the call by a			_				2008, end	ling					
If a joint return, spoose's first name and initial Last name Spouse's social security number Spouse	Label		You	ur first name and initial		Last name					Your s	ocial security num	ber
Use the IRS Sepuse's secolal security number Sepuse's sepage Sepuse's sepage Sepuse's secolal security number Sepuse's sepage Sepuse's secolal security number Sepuse's sepage				John E.		White					C	11 00 222:	2
Use the IRS label. Otherwise, please print of the seed (unber and street). If you have a P.O. box, see page 14. CAG Main Street.		В	If a	joint return, spouse's first name ar	nd initial	Last name					Spous	e's social security ı	number
Otherwise, please print or type. Total number of oxemptions Page 1 Color Col											C	<u> 111 : 00 : 1111</u>	
please print or type. City, town or post office, state, and ZIP code. If you have a foreign address, see page 14. Checking a box below will in Change your tax or refund.		н	Ho	me address (number and street). If	you have a	P.O. box, see page	14.		Apt. n	ο.			
or type. Fellotto Campaign Check here if you, or your spouse if filing jointly, want \$3 to go to this fund (see page 14). Check here if you, or your spouse if filing jointly, want \$3 to go to this fund (see page 14). Vou Spouse	, ,										— y	our SSN(s) above	e. A
Check here if you, or your spouse if filing jointly, want \$3 to go to this fund (see page 14)			City			ou have a foreign a	ddress, s	see pa	ge 14.				
Filing Status 1		_	<u> </u>					ulata 6					
Filing Status Check only one box. and full name here. ▶ and full	Election Camp	aign			se it tiling j	ointly, want \$3 to		1					
Check only one box. A	Filing State	16	=				4 _						
and full name here. ▶ S	-	13	- 7	3,4 , (4 4	-	•			. ,			t not your depender	nt, enter
Exemptions 6a			3 ∟		iter spouse	e's SSN above	5	7				dent child (see par	ge 16)
Exemptions b	0.10 20/11		6a		claim voi	ı as a denendent			, ,	. ,)	Boxes checked	2
c Dependents	Exemption	S		=		•				, .	: :}		
If more than four dependents, see page 17. Jernifer White	•		С				t's						1
If more than four dependents, see page 17. Total number of exemptions claimed				(1) First name Last name		social security nu	ımber	reiati				-	
Income Attach Form(s) W-2 here. Also Business income or (loss). Attach Schedule B if required Attach Forms W-20 and 1099-R if tax was withheld. If you did not get a W-2, see page 21. If you did not get a W-2, see page 21. If you did not get a W-2, see page 21. If you find not attach, any payment. Also, please use, please use, promote attach, any payment. Also, please use, promote attach see page 28. Adjusted Gross Income Attach Form(s) ### Add unimber of exemptions claimed ### Attach Form(s) W-2				Jennifer White		111 00 1	113	da	ıughter	V			•
Total number of exemptions claimed Success allowance \$240 7 34,640						1 1]	(see page 18)	
Total number of exemptions claimed		00		-		1 1							
Income 7 Wages, salaries, tips, etc. Attach Form(s) W-2 7 Taxable interest. Attach Schedule B if required 8a Attach Form(s) W-2 here. Also attach Forms W-2G and 1099-R if tax was withheld. 10 Tax-exempt interest. Do not include on line 8a 9a Ordinary dividends. Attach Schedule B if required 10 Uaulified dividends (see page 21) 11 Alimony received 12 Business income or (loss). Attach Schedule C or C-EZ 12 Capital gain or (loss). Attach Schedule D if required. If not required, check here 13 Capital gain or (loss). Attach Schedule D if required. If not required, check here 14 Other gains or (losses). Attach Form 4797 see page 21. 15a Pensions and annuities 16a Pensions and annuities 17 Rental real estate, royalties, partnerships, S corporations, trusts, etc. Attach Schedule E not attach, any payment. Also, please use Form 1040-V. 20a Social security benefits 21 Other income. List type and amount (see page 28) 22 Add the amounts in the far right column for lines 7 through 21. This is your total income 23 Educator expenses (see page 28) 24 Certain business expenses of reservists, performing artists, and fee-basis government officials. Attach Form 889. 25 Self-employed SEP, SIMPLE, and qualified plans 27 One-half of self-employment tax. Attach Schedule S. 28 Self-employed SEP, SIMPLE, and qualified plans 29 Self-employed health insurance deduction (see page 29) 30 Penalty on early withdrawal of savings 31 Alimony paid b Recipient's SSN ▶ 32 IRA deduction (see page 30) 33 Student loan interest deduction (see page 33) 34 Student loan interest deduction (see page 33)						1 1						Add numbers on	3
Income			d	Total number of exemptions of	claimed		-			<u></u>			<u> </u>
Attach Form(s) W-2 here. Also attach Forms W-2G and 1099-R if tax was withheld. 10 Tax-exempt interest. Do not include on line 8a	Income			0 , , , ,	,	-,	. Exce	•	owance	ΦZ4U		34,640	+
We2 here, Also attach Forms 9a Ordinary dividends. Attach Schedule B if required 9b	IIICOIIIE		8a			·	1				8a		
b Qualified dividends (see page 21) Taxable refunds, credits, or offsets of state and local income taxes (see page 22) Taxable refunds, credits, or offsets of state and local income taxes (see page 22) Taxable refunds, credits, or offsets of state and local income taxes (see page 22) Taxable refunds, credits, or offsets of state and local income taxes (see page 22) Taxable refunds, credits, or offsets of state and local income taxes (see page 22) Taxable refunds, credits, or offsets of state and local income taxes (see page 22) Taxable refunds, credits, or offsets of state and local income taxes (see page 22) Taxable refunds, credits, or offsets of state and local income taxes (see page 22) Taxable refunds, credits, or offsets of state and local income taxes (see page 22) Taxable refunds, credits, or offsets of state and local income taxes (see page 22) Taxable refunds, credits, or offsets of state and local income taxes (see page 22) Taxable refunds, credits, or offsets of state and local income taxes (see page 22) Taxable refunds, credits, or offsets of state and local income taxes (see page 22) Taxable refunds, credits, or offsets of state and local income taxes (see page 22) Taxable amount (see page 23) Taxable amount (see page 23) Taxable amount (see page 24) Taxable amount (see page 26) Taxable amount (see page 27) Taxable amount (see page 28) Taxable am			_	•			. 80)			00		
M-26 and 109-R if tax was withheld. 10		0				-	 Oh				9a		+
Mas withheld.	W-2G and				-				0	0)	10		
12 Business income or (loss). Attach Schedule C or C-EZ 12 3,748								•		,			
13	was withincia.			•								3,748	
14				, ,						. —		,	
get a W-2, see page 21. 15a	If you did not			,							14		
Income 16a Pensions and annuities 16a b Taxable amount (see page 24) 16b 17 Rental real estate, royalties, partnerships, S corporations, trusts, etc. Attach Schedule E Farm income or (loss). Attach Schedule F 18 Farm income or (loss). Attach Schedule F 19 Unemployment compensation 19 Other income. List type and amount (see page 28) 20b 21 Other income. List type and amount (see page 28) 21 Other income. List type and amount (see page 28) 22 38,388 Adjusted Gross Income 23 Educator expenses (see page 28) 23 Educator expenses (see page 28) 24 Certain business expenses of reservists, performing artists, and fee-basis government officials. Attach Form 2106 or 2106-EZ 19 Health savings account deduction. Attach Form 8889. 26 Moving expenses. Attach Form 3903 26 27 One-half of self-employment tax. Attach Schedule SE 28 Self-employed SEP, SIMPLE, and qualified plans 29 Self-employed health insurance deduction (see page 29) 30 Penalty on early withdrawal of savings 30 31a Alimony paid b Recipient's SSN ▶ 31a 31a 31 IRA deduction (see page 30) 32 Student loan interest deduction (see page 33) 33 Student loan interest deduction (see page 33) 33 Student loan interest deduction (see page 33) 34	get a W-2,			` ' 4=	1						15b		
not attach, any payment. Also, please use Form 1040-V. 18 Farm income or (loss). Attach Schedule F. 19 Unemployment compensation 20a Social security benefits . 20a	see page 21.		16a	Pensions and annuities 16	а					,	16b		
payment. Also, please use Form 1040-V. 20a Social security benefits 20a b Taxable amount (see page 28) 21 Other income. List type and amount (see page 28) 22 Add the amounts in the far right column for lines 7 through 21. This is your total income 22 38,388 Adjusted Gross Income 23 Educator expenses (see page 28) 24 Certain business expenses of reservists, performing artists, and fee-basis government officials. Attach Form 2106 or 2106-EZ Beautiful Savings account deduction. Attach Form 8889 . 26 Moving expenses. Attach Form 3903 . 27 One-half of self-employment tax. Attach Schedule SE . 28 Self-employed SEP, SIMPLE, and qualified plans . 29 Self-employed health insurance deduction (see page 29) 30 Penalty on early withdrawal of savings . 31 Alimony paid b Recipient's SSN 31 Alimony paid b Recipient's SSN 31 Student loan interest deduction (see page 33) . 33 Student loan interest deduction (see page 33) . 31 Alimony paid b Recipient's SSN 32 Student loan interest deduction (see page 33) .	Enclose, but o	lo	17	Rental real estate, royalties, pa	artnerships	s, S corporations,	trusts,	etc. A	tach Sch	edule E	17		
please use Form 1040-V. 20a Social security benefits 20a			18	Farm income or (loss). Attach	Schedule	F							
21 Other income. List type and amount (see page 28) 22 Add the amounts in the far right column for lines 7 through 21. This is your total income ▶ 22 38,388 Adjusted Gross Income 23 Educator expenses (see page 28) 24 Certain business expenses of reservists, performing artists, and fee-basis government officials. Attach Form 2106 or 2106-EZ 25 Health savings account deduction. Attach Form 8889 26 Moving expenses. Attach Form 3903 27 One-half of self-employment tax. Attach Schedule SE 28 Self-employed SEP, SIMPLE, and qualified plans 29 Self-employed health insurance deduction (see page 29) 30 Penalty on early withdrawal of savings 31 Alimony paid b Recipient's SSN ▶ 31a Alimony paid b Recipient's SSN ▶ 31b Student loan interest deduction (see page 33) 31 Student loan interest deduction (see page 33) 31 Student loan interest deduction (see page 33) 32 IRA deduction (see page 33) 33 Student loan interest deduction (see page 33)		,	19		1	, . ,							+
Adjusted Gross Income 22 Add the amounts in the far right column for lines 7 through 21. This is your total income ▶ 22 38,388 23 Educator expenses (see page 28)	Form 1040-V.				-			able am	ount (see p	page 26)			+
Adjusted Gross 23 Educator expenses (see page 28) 24 Certain business expenses of reservists, performing artists, and fee-basis government officials. Attach Form 2106 or 2106-EZ Income 25 Health savings account deduction. Attach Form 8889. 26 Moving expenses. Attach Form 3903. 27 One-half of self-employment tax. Attach Schedule SE. 28 Self-employed SEP, SIMPLE, and qualified plans. 29 Self-employed health insurance deduction (see page 29) 30 Penalty on early withdrawal of savings. 31a Alimony paid b Recipient's SSN 31a IRA deduction (see page 30). 31 Student loan interest deduction (see page 33). 31 Student loan interest deduction (see page 33).									r total in			70700	
Adjusted Gross Income 24 Certain business expenses of reservists, performing artists, and fee-basis government officials. Attach Form 2106 or 2106-EZ 25 Health savings account deduction. Attach Form 8889. 26 Moving expenses. Attach Form 3903. 27 One-half of self-employment tax. Attach Schedule SE. 28 Self-employed SEP, SIMPLE, and qualified plans. 29 Self-employed health insurance deduction (see page 29) 30 Penalty on early withdrawal of savings. 31a Alimony paid b Recipient's SSN 31a Student loan interest deduction (see page 33). 31a Student loan interest deduction (see page 33).									totariii	Joine P	22	50,500	+
Gross fee-basis government officials. Attach Form 2106 or 2106-EZ Income 25 Health savings account deduction. Attach Form 8889. 26 Moving expenses. Attach Form 3903. 27 One-half of self-employment tax. Attach Schedule SE. 28 Self-employed SEP, SIMPLE, and qualified plans. 29 Self-employed health insurance deduction (see page 29) 30 Penalty on early withdrawal of savings. 31a Alimony paid b Recipient's SSN ▶ 31a Alimony paid b Recipient's SSN ▶ 31a Student loan interest deduction (see page 33). 31 Student loan interest deduction (see page 33).	Adjusted			· · · · · · · · · · · · · · · ·									
Health savings account deduction. Attach Form 8889 . 25	-		24	•				.					
26 Moving expenses. Attach Form 3903	_		25	=									
27 One-half of self-employment tax. Attach Schedule SE				-									
28 Self-employed SEP, SIMPLE, and qualified plans				= :					3,0	99			
30 Penalty on early withdrawal of savings								3					
31a Alimony paid b Recipient's SSN ► 31a 32 IRA deduction (see page 30)			29	Self-employed health insurance	ce deducti	ion (see page 29	29)					
32 IRA deduction (see page 30)			30	Penalty on early withdrawal o	f savings		. 30)			_		
33 Student loan interest deduction (see page 33)			31a	Alimony paid b Recipient's SSN	N ▶	1 1					_		
otation four interest deduction (see page 60)			32	IRA deduction (see page 30)									
24 Tuition and food deduction Attach Form 9017													
Tulidori dila 1003 doddolioni. Attabili olim 0017.			34					_					
35 Domestic production activities deduction. Attach Form 8903 35 36 Add lines 23 through 31a and 32 through 35 3.099				·				<u> </u>			26	Z 000	
36 Add lines 23 through 31a and 32 through 35					_			ne					+
rivacy Act, and Paperwork Reduction Act Notice, see page 88. Cat. No. 11320B Form 1040 (2		r							Cat N	11320₽			(2008)

Page 14 Publication 517 (2008)

Form 1040 (2008)				Pag	ge 🛂
Tax	38	Amount from line 37 (adjusted gross income)	38	35,289	
and	39a	Check [You were born before January 2, 1944, Blind.] Total boxes			
Credits	oou	if: Spouse was born before January 2, 1944, ☐ Blind. Checked ▶ 39a ☐			
Ordano	b	If your spouse itemizes on a separate return or you were a dual-status alien, see page 34 and check here ▶ 39b □	╡		
Standard	c	Check if standard deduction includes real estate taxes or disaster loss (see page 34) ▶ 39c □	7		
Deduction	40	Itemized deductions (from Schedule A) or your standard deduction (see left margin)	40	12,703	
for—	41	Subtract line 40 from line 38	41	22,586	
 People who checked any 	42	If line 38 is over \$119,975, or you provided housing to a Midwestern displaced individual, see			
box on line	42	page 36. Otherwise, multiply \$3,500 by the total number of exemptions claimed on line 6d.	42	10,500	
39a, 39b, or 39c or who	43	Taxable income. Subtract line 42 from line 41. If line 42 is more than line 41, enter -0-	43	12,086	
can be	44	Tax (see page 36). Check if any tax is from: a Form(s) 8814 b Form 4972.	44	1,208	
claimed as a dependent,	45	Alternative minimum tax (see page 39). Attach Form 6251	45		
see page 34.	46	Add lines 44 and 45	46	1,208	
All others:	47	Foreign tax credit. Attach Form 1116 if required			
Single or Married filing	48	Credit for child and dependent care expenses. Attach Form 2441			
separately, \$5,450	49	Credit for the elderly or the disabled. Attach Schedule R			
	50	Education credits. Attach Form 8863			
Married filing jointly or	51	Retirement savings contributions credit. Attach Form 8880 . 51			
Qualifying widow(er),	52	Child tax credit (see page 42). Attach Form 8901 if required . 52 1,000			
\$10,900	53	Credits from Form: a □ 8396 b □ 8839 c □ 5695 . 53			
Head of	54	Other credits from Form: a 3800 b 8801 c 54			
household,	55	Add lines 47 through 54. These are your total credits	55	1,000	
\$8,000	56	Subtract line 55 from line 46. If line 55 is more than line 46, enter -0	56	208	
041	57	Self-employment tax. Attach Schedule SE	57	6,198	
Other	58	Unreported social security and Medicare tax from Form: a 4137 b 8919	58		
Taxes	59	Additional tax on IRAs, other qualified retirement plans, etc. Attach Form 5329 if required	59		
	60	Additional taxes: a AEIC payments b Household employment taxes. Attach Schedule H	60		
	61	Add lines 56 through 60. This is your total tax	61	6,406	
Payments	62	Federal income tax withheld from Forms W-2 and 1099 62 272			
	63	2008 estimated tax payments and amount applied from 2007 return 63 8,400			
If you have a	64a	Earned income credit (EIC)			
qualifying child, attach	b	Nontaxable combat pay election 64b			
Schedule EIC.	65	Excess social security and tier 1 RRTA tax withheld (see page 61)	_		
	66	Additional child tax credit. Attach Form 8812 66			
	67	Amount paid with request for extension to file (see page 61) 67			
	68	Credits from Form: a 2439 b 4136 c 8801 d 8885 68	_		
	69	First-time homebuyer credit. Attach Form 5405 69	_		
	70	Recovery rebate credit (see worksheet on pages 62 and 63).			
	71	Add lines 62 through 70. These are your total payments	71	8,672	
Refund	72	If line 71 is more than line 61, subtract line 61 from line 71. This is the amount you overpaid	72	2,266	
Direct deposit?	73a		73a		
See page 63 and fill in 73b,	► b	Routing number			
73c, and 73d,	► d	Account number			
or Form 8888.	74	Amount of line 72 you want applied to your 2009 estimated tax 74 2,266			
Amount	75 76	Amount you owe. Subtract line 71 from line 61. For details on how to pay, see page 65 Estimated tax penalty (see page 65) 76	75		
You Owe		Estimated tax penalty (see page 65) 76 vou want to allow another person to discuss this return with the IRS (see page 66)?	Comp	lote the following	□ No
Third Party				nete the following.] 140
Designee	De nar	signee's Phone Personal identifi me ► no. ► () number (PIN)	cation	•	
Sign		der penalties of perjury, I declare that I have examined this return and accompanying schedules and statements, ar ief, they are true, correct, and complete. Declaration of preparer (other than taxpayer) is based on all information of v			
Here	Yo	ur signature Date Your occupation	Day	time phone number	
Joint return? See page 15.	. 1	ohn E. White 3/1/2009 Minister	()	
Keep a copy		ouse's signature. If a joint return, both must sign. Date Spouse's occupation	(,	
for your records.		rusan R. White 3/1/2009 Homemaker			
		Date	Pre	parer's SSN or PTIN	
Paid	sig	nature Check if self-employed			
Preparer's		m's name (or EIN	1		
Use Only		urs if self-employed), dress, and ZIP code Phone no.	()	
		·		Form 1040 (2	2008

Printed on recycled paper

SCHEDULES A&B (Form 1040)

Schedule A—Itemized Deductions

(Schedule B is on back)

OMB No. 1545-0074

Attachment Sequence No. Department of the Treasury ► Attach to Form 1040. ► See Instructions for Schedules A&B (Form 1040). Internal Revenue Service Your social security number Name(s) shown on Form 1040 John E. White and Susan R. White 011 : 00 : 2222 Medical Caution. Do not include expenses reimbursed or paid by others. 1 Medical and dental expenses (see page A-1). and **Dental** Enter amount from Form 1040, line 38 3 **Expenses** Subtract line 3 from line 1. If line 3 is more than line 1, enter -0-4 **Taxes You** State and local (check only one box): Paid 5 a Income taxes. or **b** General sales taxes (See 1,800 page A-2.) 6 Real estate taxes (see page A-5). 7 Personal property taxes Other taxes. List type and amount ▶ 1.800 Add lines 5 through 8 9 5,572 Interest Home mortgage interest and points reported to you on Form 1098 You Paid Home mortgage interest not reported to you on Form 1098. If paid to the person from whom you bought the home, see page A-6 (See page A-5.) and show that person's name, identifying no., and address 11 Note. Personal Points not reported to you on Form 1098. See page A-6 interest is 12 not 13 deductible. 13 Qualified mortgage insurance premiums (see page A-6) Investment interest. Attach Form 4952 if required. (See 14 Add lines 10 through 14 5,572 15 Gifts to Gifts by cash or check. If you made any gift of \$250 or 4,800 Charity 16 more, see page A-7 If you made a 17 Other than by cash or check. If any gift of \$250 or more, gift and got a 17 see page A-8. You must attach Form 8283 if over \$500 benefit for it, 18 see page A-7. 4,800 Add lines 16 through 18. 19 Casualty and Theft Losses Casualty or theft loss(es). Attach Form 4684. (See page A-8.) 20 Job Expenses 21 Unreimbursed employee expenses—job travel, union dues, job education, etc. Attach Form 2106 or 2106-EZ if required. (See page and Certain 1,237 21 Miscellaneous A-9.) ▶ **Deductions** 22 (See Other expenses—investment, safe deposit box, etc. List type and page A-9.) amount ▶..... 23 1,237 24 24 Add lines 21 through 23 . . 25 25 Enter amount from Form 1040, line 38 26 Multiply line 25 by 2% (.02) Subtract line 26 from line 24. If line 26 is more than line 24, enter -0-531 27 27 Other Other—from list on page A-10. List type and amount ▶ Miscellaneous **Deductions** 28 **Total** Is Form 1040, line 38, over \$159,950 (over \$79,975 if married filing separately)? **Itemized** Your deduction is not limited. Add the amounts in the far right column for 12,703 **Deductions** lines 4 through 28. Also, enter this amount on Form 1040, line 40. 29 ☐ **Yes.** Your deduction may be limited. See page A-10 for the amount to enter. If you elect to itemize deductions even though they are less than your standard

For Paperwork Reduction Act Notice, see Form 1040 instructions.

Cat. No. 11330X

Schedule A (Form 1040) 2008

SCHEDULE C-EZ (Form 1040)

Net Profit From Business

(Sole Proprietorship)

▶ Partnerships, joint ventures, etc., generally must file Form 1065 or 1065-B. ► Attach to Form 1040, 1040NR, or 1041. ► See instructions on back.

OMB No. 1545-0074 Attachment Sequence No. **09A**

Department of the Treasury Internal Revenue Service (99) Name of proprietor

Social security number (SSN)

	John E. White	<i>O</i> 11	00 2222	2
Par	t I General Information			
Sche Inste Sche	less. Use the cash method of accounting. Did not have an inventory at any time during the year. Did not have a net loss from your business. Had only one business as either a	equired to fition and Amness. See the dule C, line and out if you educt experuse of your ave prior yelectivity losses	nses for	
Α	Principal business or profession, including product or service	B Enter co	de from pages C-9,	
	Minister Business name. If no separate business name, leave blank.	D Employ	<u>5 </u>	9 0
O	business fiame. If no separate business fiame, leave blank.	:		
E	Business address (including suite or room no.). Address not required if same as on page 1 of your tax real 1042 Main Street City, town or post office, state, and ZIP code Hometown, TX 77099	eturn.		
Par	t II Figure Your Net Profit			
1	Gross receipts. Caution. See the instructions for Schedule C, line 1, on page C-4 and check the box if: This income was reported to you on Form W-2 and the "Statutory employee" box on that form was checked, or You are a member of a qualified joint venture reporting only rental real estate income not subject to self-employment tax.	1	4,000	
3	Net profit. Subtract line 2 from line 1. If less than zero, you must use Schedule C. Enter of both Form 1040, line 12, and Schedule SE, line 2, or on Form 1040NR, line 13. (If you checked the box on line 1, do not report the amount from line 3 on Schedule SE, line 2.) Estates are trusts, enter on Form 1041, line 3	on ed	252* 3,748	
Par	*		,	line 2.
4 5 a	When did you place your vehicle in service for business purposes? (month, day, year) ▶	you used y	your vehicle f	or:
6	Was your vehicle available for personal use during off-duty hours?		. 🗹 Yes	□ No
7	Do you (or your spouse) have another vehicle available for personal use?		. 🗹 Yes	□ No
8a	Do you have evidence to support your deduction?			☐ No
	If "Yes," is the evidence written?			□ No
For F	Paperwork Reduction Act Notice, see page 2. Cat. No. 14374D	Schedule '	C-EZ (Form 10	040) 2008

* See attached statement.

Department of the Treasury

(Form 1040)

Self-Employment Tax

► Attach to Form 1040. ► See Instructions for Schedule SE (Form 1040).

OMB No. 1545-0074

2008
Attachment
Sequence No. 17

Internal Revenue Service (99)

Name of person with self-

Name of person with **self-employment** income (as shown on Form 1040)

John E. White

Social security number of person with **self-employment** income ▶

011:00:2222

Who Must File Schedule SE

You must file Schedule SE if:

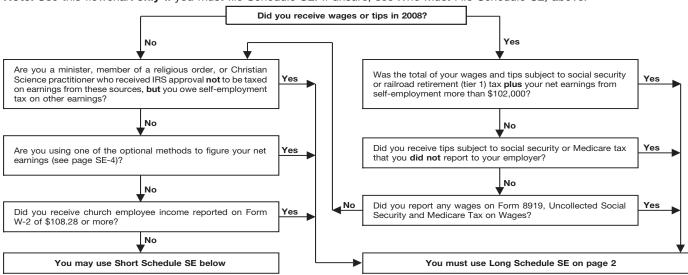
- You had net earnings from self-employment from other than church employee income (line 4 of Short Schedule SE or line 4c of Long Schedule SE) of \$400 or more, or
- You had church employee income of \$108.28 or more. Income from services you performed as a minister or a member of a religious order is **not** church employee income (see page SE-1).

Note. Even if you had a loss or a small amount of income from self-employment, it may be to your benefit to file Schedule SE and use either "optional method" in Part II of Long Schedule SE (see page SE-4).

Exception. If your only self-employment income was from earnings as a minister, member of a religious order, or Christian Science practitioner **and** you filed Form 4361 and received IRS approval not to be taxed on those earnings, **do not** file Schedule SE. Instead, write "Exempt—Form 4361" on Form 1040, line 57.

May I Use Short Schedule SE or Must I Use Long Schedule SE?

Note. Use this flowchart only if you must file Schedule SE. If unsure, see Who Must File Schedule SE, above.



Section A-Short Schedule SE. Caution. Read above to see if you can use Short Schedule SE.

1a	Net farm profit or (loss) from Schedule F, line 36, and farm partnerships, Schedule K-1 (Form 1065), box 14, code A	1a		
b	If you received social security retirement or disability benefits, enter the amount of Conservation Reserve Program payments included on Schedule F, line 6b, or listed on Schedule K-1 (Form 1065), box 20, code X	1b	()
2	Net profit or (loss) from Schedule C, line 31; Schedule C-EZ, line 3; Schedule K-1 (Form 1065), box 14, code A (other than farming); and Schedule K-1 (Form 1065-B), box 9, code J1. Ministers and members of religious orders, see page SE-1 for types of income to report on this line. See page SE-3 for other income to report	2	43,867*	
3	Combine lines 1a, 1b, and 2	3	43,867	
4	Net earnings from self-employment. Multiply line 3 by 92.35% (.9235). If less than \$400, do not file this schedule; you do not owe self-employment tax	4	40,511	
5	Self-employment tax. If the amount on line 4 is: ● \$102,000 or less, multiply line 4 by 15.3% (.153). Enter the result here and on Form 1040, line 57. ● More than \$102,000, multiply line 4 by 2.9% (.029). Then, add \$12,648 to the result. Enter the total here and on Form 1040, line 57	5	6,198	
6	Deduction for one-half of self-employment tax. Multiply line 5 by 50% (.5). Enter the result here and on Form 1040, line 27 6 3,099			

For Paperwork Reduction Act Notice, see Form 1040 instructions.

Cat. No. 11358Z

Schedule SE (Form 1040) 2008

*See attached statement.

Form **2106-EZ**

Unreimbursed Employee Business Expenses

► Attach to Form 1040 or Form 1040NR.

Attachment Sequence No. 129A

OMB No. 1545-0074

Department of the Treasury Internal Revenue Service (99)

· /		
Your name	Occupation in which you incurred expenses	Social security number
John E. White	Minister	011 00 2222

You	May	Use	This	Form	Only	if	ΑII	of	the	Fol	llowi	ing	App	ly.
-----	-----	-----	------	------	------	----	-----	----	-----	-----	-------	-----	-----	-----

- You are an employee deducting ordinary and necessary expenses attributable to your job. An ordinary expense is one that is common and accepted in your field of trade, business, or profession. A necessary expense is one that is helpful and appropriate for your business. An expense does not have to be required to be considered necessary.
- You **do not** get reimbursed by your employer for any expenses (amounts your employer included in box 1 of your Form W-2 are not considered reimbursements for this purpose).
- If you are claiming vehicle expense, you are using the standard mileage rate for 2008.

Caution: You can use the standard mileage rate for 2008 only if: (a) you owned the vehicle and used the standard mileage rate for the first year you placed the vehicle in service, or (b) you leased the vehicle and used the standard mileage rate for the portion of the lease period after 1997.

Par	t I Figure Your Expenses		
1	Vehicle expense using the standard mileage rate. Complete Part II and then go to line 1a below.		
	Multiply business miles driven before July 1, 2008, by 50.5¢ (.505) . 1a 631 Multiply business miles driven after June 30, 2008, by 58.5¢ (.585) . 1b 744		
С	Add lines 1a and 1b	1c	1,375
2	Parking fees, tolls, and transportation, including train, bus, etc., that did not involve overnight travel or commuting to and from work	2	
3	Travel expense while away from home overnight, including lodging, airplane, car rental, etc. Do not include meals and entertainment	3	
4	Business expenses not included on lines 1c through 3. Do not include meals and entertainment	4	231
5	Meals and entertainment expenses: $\ \ \ \ \ \ \ \ \ \ \ \ \ $	5	
6	Total expenses. Add lines 1c through 5. Enter here and on Schedule A (Form 1040), line 21 (or on Schedule A (Form 1040NR, line 9)). (Armed Forces reservists, fee-basis state or local government officials, qualified performing artists, and individuals with disabilities: See the instructions for special rules on where to enter this amount.)	6	1,237*
Par	Information on Your Vehicle. Complete this part only if you are claiming vehicle.	cle ex	pense on line 1.
7	When did you place your vehicle in service for business use? (month, day, year) ▶7	/15	/ 2005
8	Of the total number of miles you drove your vehicle during 2008, enter the number of miles you	u used	d your vehicle for:
	a Business 2,521 b Commuting (see instructions) -O- c C	Other	5,171
9	Was your vehicle available for personal use during off-duty hours?		. 🗹 Yes 🗌 No
10	Do you (or your spouse) have another vehicle available for personal use?		. 🗹 Yes 🗆 No
	Do you have evidence to support your deduction?		
b	If "Yes," is the evidence written?		
	Paperwork Reduction Act Notice, see page 4. Cat. No. 20604Q e attached statement.		Form 2106-EZ (2008)

Attachment 1—John E. White 011-00-2222

Worksheet 1. Figuring the Percentage of Tax-Free Income

Note. For each line, enter the appropriate amount in all boxes that are not shaded.

	Source of Income		(a) Taxable	(b) Tax-free	(c) Total
1	W-2 salary as a minister (from box 1 of Form W-2)	1	31,000		31,000
2	Gross income from weddings, baptisms, writing, lecturing, etc. (from line 1 of Schedule C or C-EZ)	2	4,000		4,000

Note. Complete either lines 3a-3e or lines 4a-4i.

- If your church provides you with a parsonage, complete lines 3a-3e.
- If, instead of providing a parsonage, your church provides you with a rental or parsonage allowance, complete lines 4a-4i.

3a	FRV* of parsonage provided by church	3a				
b	Utility allowance, if any	3b				
С	Actual expenses for utilities	3с				
d	Enter the smaller of line 3b or 3c	3d				
е	Excess utility allowance (subtract line 3d from line 3b)	3e				
4a	Parsonage or rental allowance	4a	9,600			
b	Utility allowance, if separate	4b	1,200			
С	Total allowance (add lines 4a and 4b)	4c	10,800			
d	Actual expenses for parsonage	4d	9,600			
е	Actual expenses for utilities	4e	960			
f	Total actual expenses for parsonage and utilities (add lines 4d and 4e)	4f	10,560			
g	FRV* of home, plus the cost of utilities	4g	10,800			
h	Enter the smaller of line 4c, 4f, or 4g	4h			10,560	10,560
i	Excess allowance (Subtract line 4h from line 4c)	4i		240		240
5	Ministerial income (for columns (a), (b), and (c), add lines 1 through 4i)	5		35,240	10,560	45,800
6	Percentage of tax-free income:	Total	tax-free income \$ Total income \$	- /	=	23 %**

^{*} FRV (Fair Rental Value): As determined objectively and between unrelated parties, what it would cost to rent a comparable home (including furnishings) in a similar location.

Page 20 Publication 517 (2008)

^{**} This percentage of your ministerial expenses will not be deductible. Use Worksheets 2 and 3 to figure your allowable deductions.

Attachment 1—John E. White 011-00-2222 (continued)

Worksheet 2. Figuring the Allowable Deduction for Schedule C or C-EZ Expenses

1	Percentage of expenses that are nondeductible (from Worksheet 1, line 6):	<i>23</i> %		
2a	Business use of car (Jan. 1 – June 30): <u>250</u> miles × 50.5¢ (.505)	2a	126	
b	Business use of car (July 1 – Dec. 31): miles × 58.5¢ (.585)	2b	114	
С	Total business use of car (add lines 2a and 2b)	2c		240
3	Meals and entertainment: \$ × 50% (.50)	3		
4	Other expenses (list item and amount)	•		
а	Marriage and family booklets	4a	87	
b		4b		
С		4c		
d		4d		
е		4e		
f	Total other expenses (add lines 4a through 4e)	4f		87
5	Total Schedule C or C-EZ expenses (add lines 2c, 3, and 4f)	5		327
6	Nondeductible part of Schedule C or C-EZ expenses (multiply line 5 by the percent in line 1)	6		75
7	Deduction allowed.* Subtract line 6 from line 5. Enter the result here and on Schedule C, line 27, or Schedule C-EZ, line 2.	7		252

^{*} None of the other deductions claimed in this return are allocable to tax-free income.

Worksheet 3. Figuring the Allowable Deduction for Form 2106 or 2106-EZ Expenses

1	Percentage of expenses that are nondeductible (from Worksheet 1, line 6):	23 %		
2a	Use of car for church business (Jan. 1 – June 30): $\underline{1,250}$ miles \times 50.5¢ (.505)	2a	631	
b	Use of car for church business use of car (July 1 – Dec. 31): $\underline{}$ miles \times 58.5¢ (.585)	2b	744	
С	Total use of car for church business (add lines 2a and 2b)	2c		1,375
3	Meals and entertainment: \$×50% (.50)	3		
4	Other expenses (list item and amount)			
а	Professional publications and booklets	4a	231	
b		4b		
С		4c		
d		4d		
е		4e		
f	Total other expenses (add lines 4a through 4e)	4f		231
5	Total Form 2106 or 2106-EZ expenses (add lines 2c, 3, and 4f)	5		1,606
6	Reimbursement not included in box 1 of Form W-2	6		
7	Total unreimbursed Form 2106 or 2106-EZ expenses (subtract line 6 from line 5)	7		1,606
8	Nondeductible part of Form 2106 or 2106-EZ expenses (multiply line 7 by the percent in line 1)	8		369
9	Ministerial employee business expense deduction allowed.* Subtract line 8 from line 7. Enter the result here and on Form 2106, line 10, or Form 2106-EZ, line 6.	9		1,237

^{*} None of the other deductions claimed in this return are allocable to tax-free income.

Attachment 2—John E. White 011-00-2222

Worksheet 4. Figuring Net Self-Employment Income for Schedule SE (Form 1040)

1	W-2 salary as a minister (from box 1 of Form W-2)	1		31,000
2	Net profit from Schedule C, line 31, or Schedule C-EZ, line 3	2		3,748
За	Parsonage allowance (from Worksheet 1, line 3a or 4a)	3a	9,600	
b	Utility allowance (from Worksheet 1, line 3b or 4b)	3b	1,200	
С	Total allowance (add lines 3a and 3b)	3с		10,800
4	Add lines 1, 2, and 3c	4		45,548
5	Schedule C or C-EZ expenses allocable to tax-free income (from Worksheet 2, line 6)	5	75	
6	Unreimbursed ministerial employee business expenses (from Worksheet 3, line 7)	6	1,606	
7	Total business expenses not deducted in lines 1 and 2 above (add lines 5 and 6)	7		1,681
8	Net self-employment income. Subtract line 7 from line 4. Enter here and on Schedule SE, Section A, line 2, or Section B, line 2.	8		43,867

Page 22 Publication 517 (2008)

Worksheets

These worksheets are provided to help you figure your taxable ministerial income, your allowable deductions, and your net self-employment income.

Worksheet 1. Figuring the Percentage of Tax-Free Income

Note. For each line, enter the appropriate amount in all boxes that are not shaded.

	Source of Income			(a) Taxable	(b) Tax-free	(c) Total
1	W-2 salary as a minister (from box 1 of Form W-2)	1				
2	Gross income from weddings, baptisms, writing, lecturing, etc. (from line 1 of Schedule C or C-EZ)	2				
• If y • If,	Complete either lines 3a-3e or lines 4a-4i. Four church provides you with a parsonage, complete lines 3 instead of providing a parsonage, your church provides you resonage allowance, complete lines 4a-4i.		rental or			
За	FRV* of parsonage provided by church	3a				
b	Utility allowance, if any	3b				
С	Actual expenses for utilities	3с				
d	Enter the smaller of line 3b or 3c	3d				
е	Excess utility allowance (subtract line 3d from line 3b)	3е				
4a	Parsonage or rental allowance	4a				
b	Utility allowance, if separate	4b				
С	Total allowance (add lines 4a and 4b)	4c				
d	Actual expenses for parsonage	4d				
е	Actual expenses for utilities	4e				
f	Total actual expenses for parsonage and utilities (add lines 4d and 4e)	4f				
g	FRV* of home, plus the cost of utilities	4g				
h	Enter the smaller of line 4c, 4f, or 4g	4h				
i	Excess allowance (Subtract line 4h from line 4c)	4i				
5	Ministerial income (for columns (a), (b), and (c), add lines 1 through 4i)	5				
6	Percentage of tax-free income:		I tax-free income \$		=	%**

^{*} FRV (Fair Rental Value): As determined objectively and between unrelated parties, what it would cost to rent a comparable home (including furnishings) in a similar location.

^{**} This percentage of your ministerial expenses will not be deductible. Use Worksheets 2 and 3 to figure your allowable deductions.

Worksheet 2. Figuring the Allowable Deduction for Schedule C or C-EZ Expenses

1	Percentage of expenses that are nondeductible (from Worksheet 1, line 6):	%	
2a	Business use of car (Jan. 1-June 30): miles × 50.5¢ (.505)	2a		
b	Business use of car (July 1 – Dec. 31): miles × 58.5¢ (.585)	2b		
С	Total business use of car (add lines 2a and 2b)	2c		
3	Meals and entertainment: \$×50% (.50)	3		
4	Other expenses (list item and amount)			•
а		4a		
b		4b		
С		4c		
d		4d		
е		4e		
f	Total other expenses (add lines 4a through 4e)	4f		
5	Total Schedule C or C-EZ expenses (add lines 2c, 3, and 4f)	5		
6	Nondeductible part of Schedule C or C-EZ expenses (multiply line 5 by the percent in line 1)	6		
7	Deduction allowed.* Subtract line 6 from line 5. Enter the result here and on Schedule C, line 27, or Schedule C-EZ, line 2.	7		

^{*} None of the other deductions claimed in this return are allocable to tax-free income.

Worksheet 3. Figuring the Allowable Deduction for Form 2106 or 2106-EZ Expenses

1	Percentage of expenses that are nondeductible (from Worksheet 1, line 6	6):	%	
2a	Use of car for church business (Jan. 1–June 30): miles × 50.5¢ (.505)	2a		
b	Use of car for church business (July 1–Dec. 31): miles × 58.5¢ (.585)	2b		
С	Total use of car for church business (add line 2a and 2b)	2c		
3	Meals and entertainment: \$×50% (.50)	3		
4	Other expenses (list item and amount)			
а		4a		
b		4b		
С		4c		
d		4d		
е		4e		
f	Total other expenses (add lines 4a through 4e)	4f		
5	Total Form 2106 or 2106-EZ expenses (add lines 2c, 3, and 4f)	5		
6	Reimbursement not included in box 1 of Form W-2	6		
7	Total unreimbursed Form 2106 or 2106-EZ expenses (subtract line 6 from line 5)	7		
8	Nondeductible part of Form 2106 or 2106-EZ expenses (multiply line 7 by the percent in line 1)	8		
9	Ministerial employee business expense deduction allowed.* Subtract line 8 from line 7. Enter the result here and on Form 2106, line 10, or Form 2106-EZ, line 6.	9		
9		9		

^{*} None of the other deductions claimed in this return are allocable to tax-free income.

Page 24 Publication 517 (2008)

Worksheet 4. Figuring Net Self-Employment Income for Schedule SE (Form 1040)

1	W-2 salary as a minister (from box 1 of Form W-2)	1	
2	Net profit from Schedule C, line 31, or Schedule C-EZ, line 3	2	
За	Parsonage allowance (from Worksheet 1, line 3a or 4a)	3a	
b	Utility allowance (from Worksheet 1, line 3b or 4b)	3b	
С	Total allowance (add lines 3a and 3b)	3с	
4	Add lines 1, 2, and 3c	4	
5	Schedule C or C-EZ expenses allocable to tax-free income (from Worksheet 2, line 6)	5	
6	Unreimbursed ministerial employee business expenses (from Worksheet 3, line 7)	6	
7	Total business expenses not deducted in lines 1 and 2 above (add lines 5 and 6)	7	
8	Net self-employment income. Subtract line 7 from line 4. Enter here and on Schedule SE, Section A, line 2, or Section B, line 2.	8	

How To Get Tax Help

You can get help with unresolved tax issues, order free publications and forms, ask tax questions, and get information from the IRS in several ways. By selecting the method that is best for you, you will have quick and easy access to tax help.

Contacting your Taxpayer Advocate. The Taxpayer Advocate Service (TAS) is an independent organization within the IRS whose employees assist taxpayers who are experiencing economic harm, who are seeking help in resolving tax problems that have not been resolved through normal channels, or who believe that an IRS system or procedure is not working as it should.

You can contact the TAS by calling the TAS toll-free case intake line at 1-877-777-4778 or TTY/ TDD 1-800-829-4059 to see if you are eligible for assistance. You can also call or write your local taxpayer advocate, whose phone number and address are listed in your local telephone directory and in Publication 1546, Taxpayer Advocate Service-Your Voice at the IRS. You can file Form 911, Request for Taxpayer Advocate Service Assistance (And Application for Taxpayer Assistance Order), or ask an IRS employee to complete it on your behalf. For more information, go to www.irs.gov/advocate.

Low Income Taxpayer Clinics (LITCs). LITCs are independent organizations that provide low income taxpayers with representation in federal tax controversies with the IRS for free or for a nominal charge. The clinics also provide tax education and outreach for taxpayers who speak English as a second language. Publication 4134, Low Income Taxpayer Clinic List, provides information on clinics in your area. It is available at www. irs.gov or your local IRS office.

Free tax services. To find out what services are available, get Publication 910, IRS Guide to Free Tax Services. It contains lists of free tax information sources, including publications, services, and free tax education and assistance programs. It also has an index of over 100 TeleTax topics (recorded tax information) you can listen to on your telephone.

Accessible versions of IRS published products are available on request in a variety of alternative formats for people with disabilities.

Free help with your return. Free help in preparing your return is available nationwide from IRS-trained volunteers. The Volunteer Income Tax Assistance (VITA) program is designed to help low-income taxpayers and the Tax Counseling for the Elderly (TCE)

program is designed to assist taxpayers age 60 and older with their tax returns. Many VITA sites offer free electronic filing and all volunteers will let you know about credits and deductions you may be entitled to claim. To find the nearest VITA or TCE site, call 1-800-829-1040.

As part of the TCE program, AARP offers the Tax-Aide counseling program. To find the nearest AARP Tax-Aide site, call 1-888-227-7669 or visit AARP's website at

www.aarp.org/money/taxaide.

For more information on these programs, go to

www.irs.gov and enter keyword "VITA" in the upper right-hand corner.



Internet. You can access the IRS website at www. irs.gov 24 hours a day, 7 days a week to:

• E-file your return. Find out about commercial tax preparation and e-file services available free to eligible taxpayers.

- Check the status of your 2008 refund. Go to www.irs.gov and click on Where's My Refund. Wait at least 72 hours after the IRS acknowledges receipt of your e-filed return, or 3 to 4 weeks after mailing a paper return. If you filed Form 8379 with your return, wait 14 weeks (11 weeks if you filed electronically). Have your 2008 tax return available so you can provide your social security number, your filing status, and the exact whole dollar amount of your refund.
- · Download forms, instructions, and publications.
- · Order IRS products online.
- Research your tax questions online.
- Search publications online by topic or keyword.
- View Internal Revenue Bulletins (IRBs) published in the last few years.
- Figure your withholding allowances using the withholding calculator online at www. irs.gov/individuals.
- Determine if Form 6251 must be filed by using our Alternative Minimum Tax (AMT) As-
- Sign up to receive local and national tax news by email.
- · Get information on starting and operating a small business.



Phone. Many services are available by phone.

- · Ordering forms, instructions, and publications. Call 1-800-829-3676 to order current-year forms, instructions, and publications, and prior-year forms and instructions. You should receive your order within 10 days.
- Asking tax questions. Call the IRS with your tax questions at 1-800-829-1040.
- Solving problems. You can get face-to-face help solving tax problems every business day in IRS Taxpayer Assistance Centers. An employee can explain IRS letters, request adjustments to your account, or help you set up a payment plan. Call your local Taxpayer Assistance Center for an appointment. To find the number, go to www.irs. gov/localcontacts or look in the phone book under United States Government, Internal Revenue Service.
- TTY/TDD equipment. If you have access to TTY/TDD equipment, call 1-800-829-4059 to ask tax questions or to order forms and publications.
- TeleTax topics. Call 1-800-829-4477 to listen to pre-recorded messages covering various tax topics.
- · Refund information. To check the status of your 2008 refund, call 1-800-829-1954 during business hours or 1-800-829-4477 (automated refund information 24 hours a day, 7 days a week). Wait at least 72 hours after the IRS acknowledges receipt of your e-filed return, or 3 to 4 weeks after mailing a paper return. If you filed Form 8379 with your return, wait 14 weeks (11 weeks if you filed electronically). Have your 2008 tax return available so you can provide your social security number, your filing status, and the exact whole dollar amount of your refund. Refunds are sent out weekly on Fridays. If you check the status of your refund and are not given the date it will be issued, please wait until the next week before checking
- Other refund information. To check the status of a prior year refund or amended return refund, call 1-800-829-1954.

Evaluating the quality of our telephone services. To ensure IRS representatives give accurate, courteous, and professional answers, we use several methods to evaluate the quality of our telephone services. One method is for a second IRS representative to listen in on or record random telephone calls. Another is to ask some callers to complete a short survey at the end of the call.



Walk-in. Many products and services are available on a walk-in basis.

- Products. You can walk in to many post offices, libraries. and IRS offices to pick up certain forms, instructions, and publications. Some IRS offices, libraries, grocery stores, copy centers, city and county government offices, credit unions, and office supply stores have a collection of products available to print from a CD or photocopy from reproducible proofs. Also, some IRS offices and libraries have the Internal Revenue Code, regulations, Internal Revenue Bulletins, and Cumulative Bulletins available for research purposes.
- Services. You can walk in to your local Taxpayer Assistance Center every business day for personal, face-to-face tax help. An employee can explain IRS letters, request adjustments to your tax account, or help you set up a payment plan. If you need to resolve a tax problem, have questions about how the tax law applies to your individual tax return, or you are more comfortable talking with someone in person, visit your local Taxpayer Assistance Center where you can spread out your records and talk with an IRS representative face-to-face. No appointment is necessary—just walk in. If you prefer, you can call your local Center and leave a message requesting an appointment to resolve a tax account issue. A representative will call you back within 2 business days to schedule an in-person appointment at your convenience. If you have an ongoing, complex tax account problem or a special need, such as a disability, an appointment can be requested. All other issues will be handled without an appointment. To find the number of your local office, go to

Page 26

www.irs.gov/localcontacts or look in the phone book under United States Government, Internal Revenue Service.



Mail. You can send your order for forms, instructions, and publications to

the address below. You should receive a response within 10 days after your request is received.

> Internal Revenue Service 1201 N. Mitsubishi Motorway Bloomington, IL 61705-6613



DVD for tax products. You can order Publication 1796, IRS Tax Products DVD, and obtain:

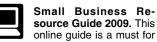
- · Current-year forms, instructions, and publications.
- · Prior-year forms, instructions, and publications.

- Tax Map: an electronic research tool and finding aid.
- · Tax law frequently asked questions.
- · Tax Topics from the IRS telephone response system.
- Internal Revenue Code—Title 26 of the U.S. Code.
- Fill-in, print, and save features for most tax forms.
- Internal Revenue Bulletins.
- Toll-free and email technical support.
- Two releases during the year. The first release will ship the beginning of January
 - The final release will ship the beginning of March 2009.

Purchase the DVD from National Technical Information Service (NTIS) at www.irs.gov/cdorders for

Exemption:

\$30 (no handling fee) or call 1-877-233-6767 toll free to buy the DVD for \$30 (plus a \$6 handling fee). The price is discounted to \$25 for orders placed prior to December 1, 2008.



every small business owner or any taxpayer about to start a business. This year's guide includes:

- · Helpful information, such as how to prepare a business plan, find financing for your business, and much more.
- · All the business tax forms, instructions, and publications needed to successfully manage a business.
- Tax law changes for 2009.
- Tax Map: an electronic research tool and finding aid.

- Web links to various government agencies, business associations, and IRS organizations.
- "Rate the Product" survey your opportunity to suggest changes for future editions.
- · A site map of the guide to help you navigate the pages with ease.
- An interactive "Teens in Biz" module that gives practical tips for teens about starting their own business, creating a business plan, and filing taxes.

The information is updated during the year. Visit www.irs.gov and enter keyword "SBRG" in the upper right-hand corner for more information.

Index



To help us develop a more useful index, please let us know if you have ideas for index entries. See "Comments and Suggestions" in the "Introduction" for the ways you can reach us.

A 7 Accountable plan 7 Administrators 9 American Samoa 4, 7 Assistance (See Tax help)
Cantors
Comprehensive example
D Deduction for self-employment tax
E Earned income credit
income 9

From FICA taxes
F Federal Insurance Contributions Act (See FICA) FICA:
Are you covered?
Filing requirements for most taxpayers
$\begin{array}{cccccccccccccccccccccccccccccccccccc$
Gross income, amounts included and not included in
-'-

Health insurance costs, deductibility
I Income tax: Estimated tax
Keogh (H.R.10) plans <u>10-11</u>
L Lay employees
Lay employees 3

O Offerings and fees
P Parsonage allowance 7, 8-9 Publications (See Tax help) Puerto Rico
Q Qualified retirement plan
-

Sects, members of recognized
religious <u>2</u> , <u>5</u>
Self-Employment Contributions
Act (See SECA)
Self-employment tax:
Deduction 10
Exemption 4-6, 10
Maximum earnings 8
Nonfarm optional method 8
Refunds of
Regular method 7-8

Self-employment, net earnings from
SIMPLE plan
Simplified employee pension
(SEP) plan
Social security
coverage 3-4
Suggestions for
publication 2

Т
Tax help 20
Tax-free income, deductibility o expenses
Taxpayer Advocate 2
Tax-sheltered annuity
plans <u>1</u>
Teachers
Theological students
Traveling evangelists
TTY/TDD information

	· · · · · · · · · · · · · · · · · · ·
U.S. Virgin Is	slands <u>4</u> ,
V	

Page 28 Publication 517 (2008)