World Oil Markets: A Comparison of Forecasts

John J. Conti, Director
Office of Integrated Analysis & Forecasting
Energy Information Administration
2005 EIA Midterm Analysis and Forecasting Conference
Washington, DC

April 12, 2005



The Midterm Outlook for Conventional International Oil Supply, Demand, and Prices: Have the Fundamentals Changed?

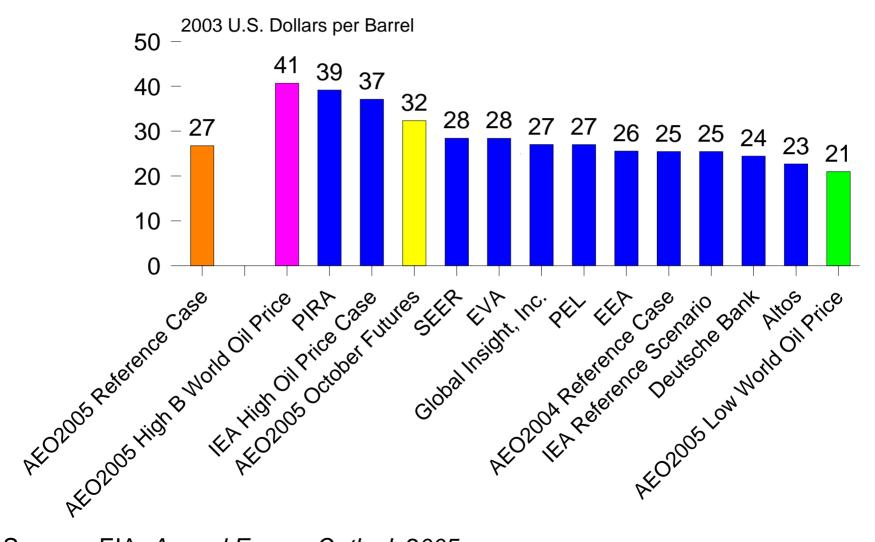
- Peaks, Shortages, and Other Oil Market Myths Speaker: G. Daniel Butler, EIA
- Recent Trends in Exploration Results and The Implications for Future Liquids Supply

Speaker: Michael Rodgers, PFC Energy

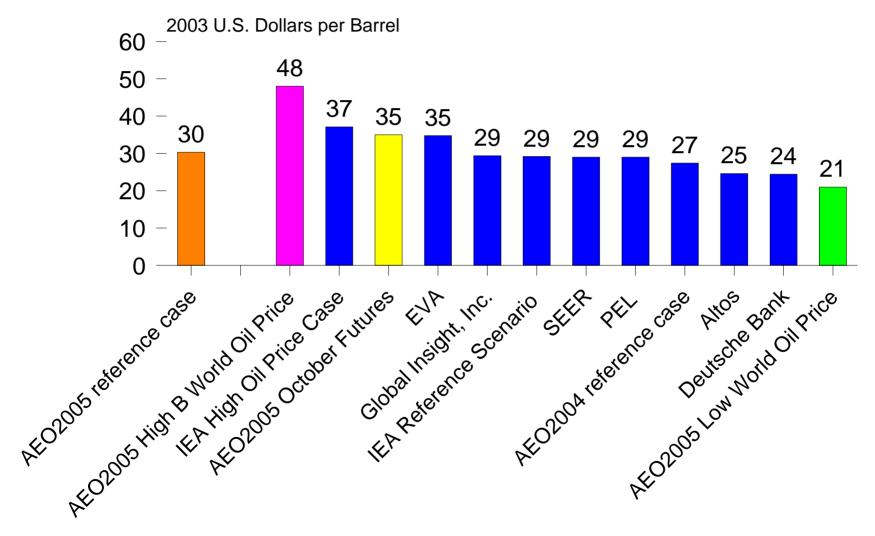
The Outlook for Oil

Speaker: Todd W. Onderdonk, ExxonMobil Corporation

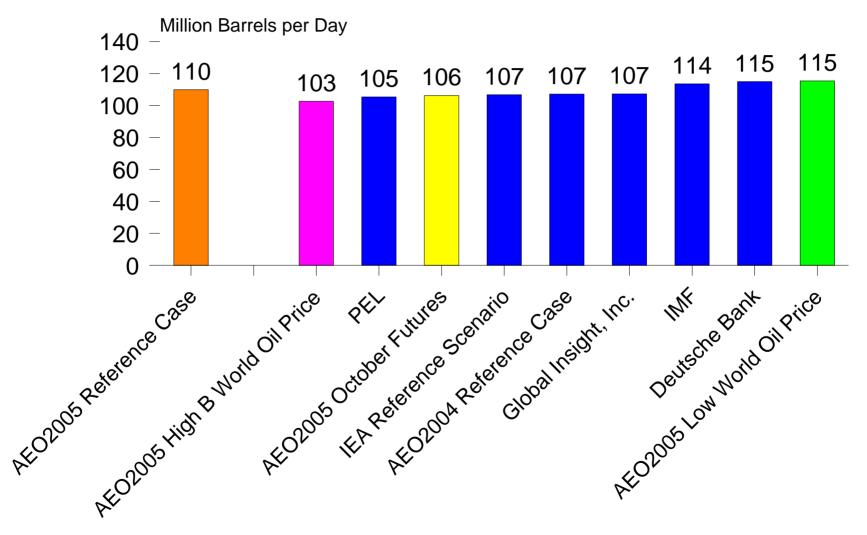
World Oil Prices by Forecaster, 2015



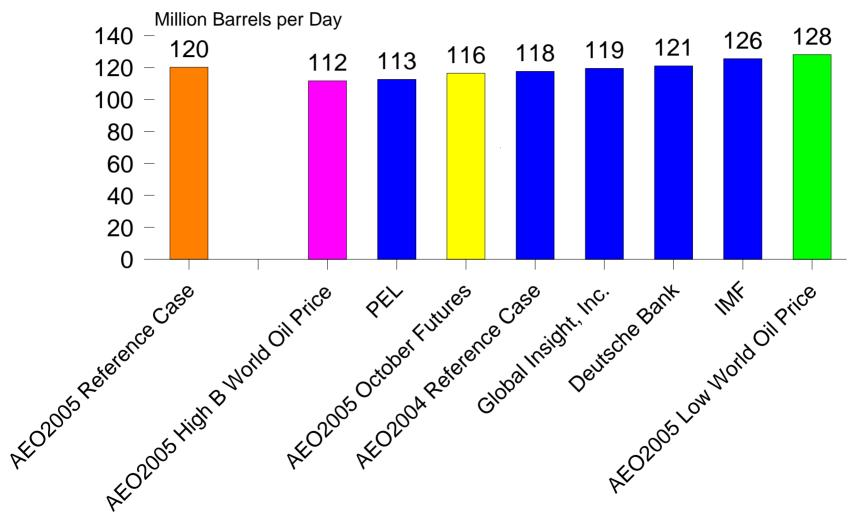
World Oil Prices by Forecaster, 2025



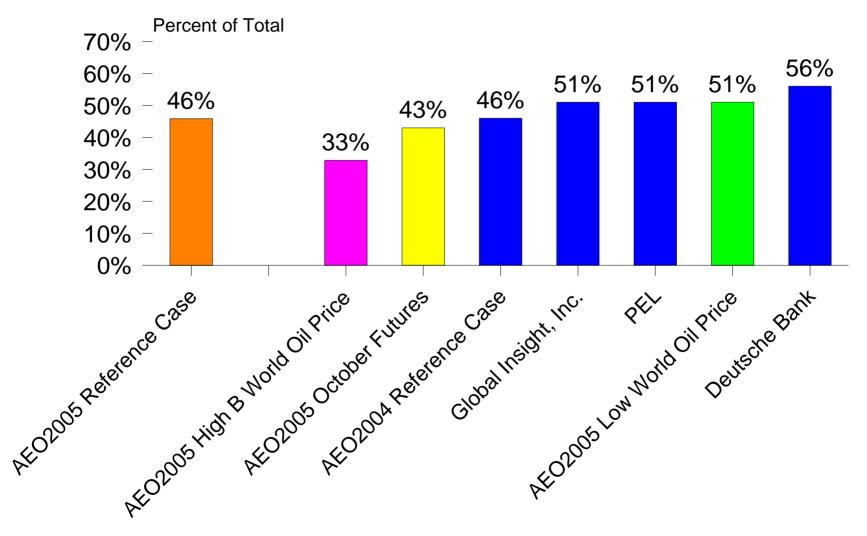
World Oil Production by Forecaster, 2020



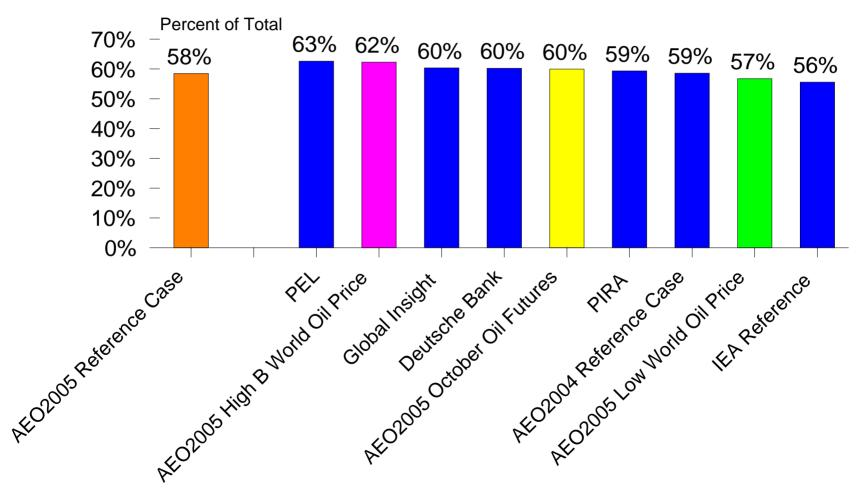
World Oil Production by Forecaster, 2025



OPEC's Share of Production by Forecast, 2025



Percent of Growth Attributed to the United States and Developing Asia, 2002-2025*



^{*} Note that IEA Reference is from 2002-2020; PIRA from 2002-2015

A Comparison of World Oil Market Forecasts

- AEO2005 reference case prices lie in the middle of the forecasts in the mid- to long-term; however, the scenarios included in the AEO2005 cover the spectrum of world oil price forecasts.
- World oil production forecasts for 2025 range from 113 mb/d to 126 mb/d (the AEO2005 reference case expects 120 mb/d).
- There is wide variation in expectations for OPEC's share of world oil production in the mid-term.
- Most forecasts expect the United States and developing Asia to account for the largest share of the world's increase in oil demand over the forecast period.