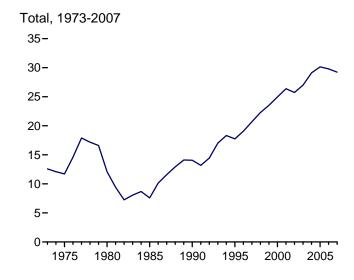
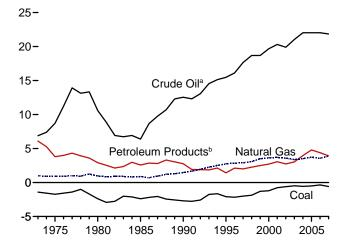
Figure 1.4b Primary Energy Net Imports

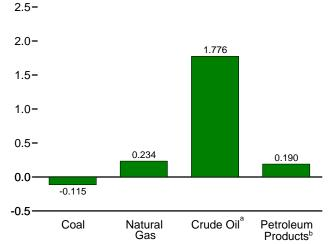
(Quadrillion Btu, Except as noted)





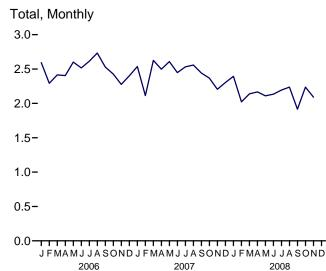


By Major Sources, November 2008

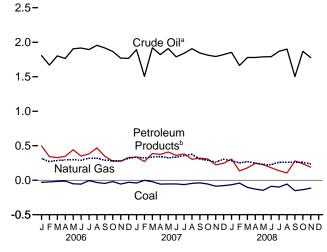


^aCrude oil and lease condensate. Includes imports into the Strategic Petroleum Reserve, which began in 1977.

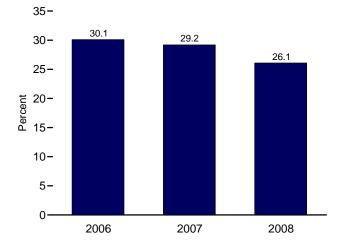
^bPetroleum products, unfinished oils, pentanes plus, and gasoline blending components. Does not include fuel ethanol.



By Major Sources, Monthly



As Share of Consumption, January-November



Note: Because vertical scales differ, graphs should not be compared. Web Page: http://www.eia.doe.gov/emeu/mer/overview.html. Sources: Tables 1.3, 1.4a, and 1.4b.