#### November 1, 2005

## MTI Usage



*Cliff Gay* Indexing 2015 Meeting

# **MTI Production**

3,038,752 citations indexed Since September 2002

1,082,000 in the last year

YEP reprocessing not included "Pre-Medline" included



## **Articles Seen**

Unique citations – recommendations seen daily Indexers: January-May: 493 June-September: 513 Revisors: January-May: 9.3 June-September: 4.8



# **Article Frequency**

Number of times the same recommendations were seen:

- Median 1
- Mean 1.3
- Range 1-9

Just 5% seen more than once.



# Article Frequency (2)

Accesses	Articles
9	13
8	35
7	71
б	213
5	629
4	1790



5

# Article Frequency (3)

#### Example 1 – seen 9 times

One article with 9 accesses had all occur within about 1/2 hour. The last time there were 10 terms in the indexing that matched MTI recommendations.

#### Example 2

The indexer had 7 matching terms one day but they were cut back to 4 the next day. The revisor removed 2 of the MTI terms and later added them back or picked two other MTI terms.

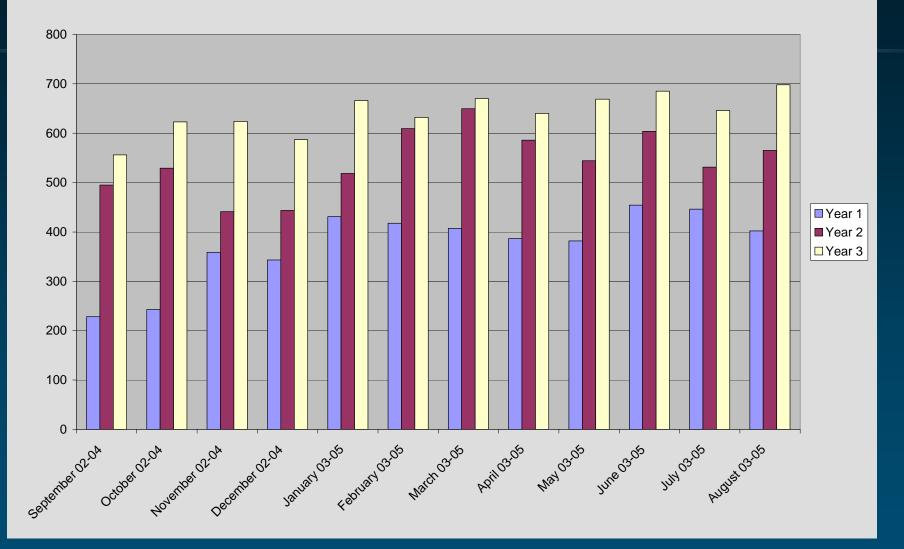


#### Timeliness

Only 223 (0.2%) came in for articles that had not yet been indexed by MTI. 99.85% availability



#### Medical Text Indexer Daily Average Articles Requested



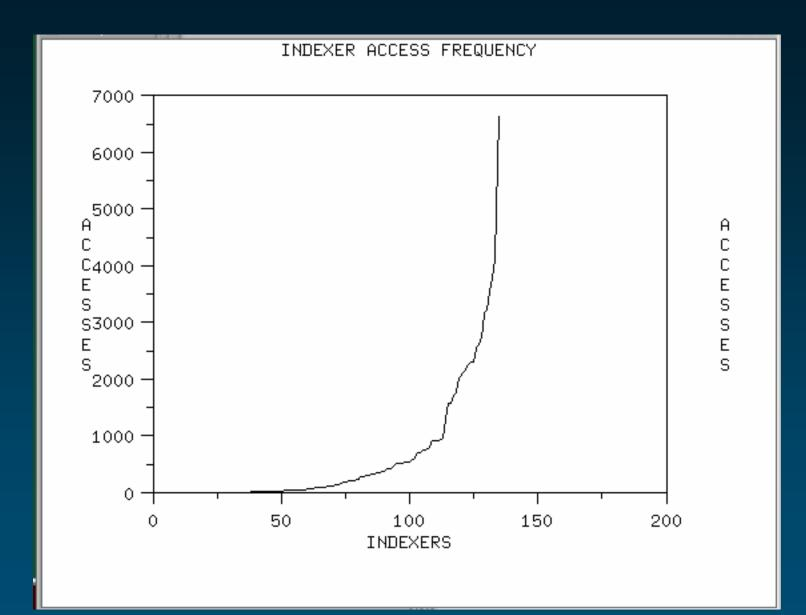


Lister Hill National Center for Biomedical Communications

# Indexer Usage of MTI

Count	Jan-May	June-Sept
Indexers using at least once	124	135
Indexers using more than once a day	60	65
Mean number of accesses	38/week	35/week
Median number of accesses	7.5/week	6.2/week
Range of accesses	0-350/wk	380/week





# Changing Use of MTI

Comparing monthly access rates for three similar periods in the last year.

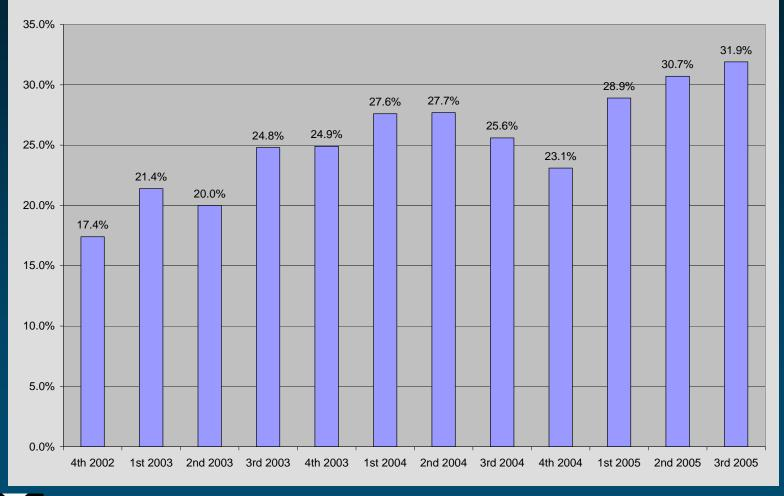
- Sept-December 2004 (4 months)
- January to May 2005 (5 months)
- June to September 2005
- (4 months)

	Jan-May		Jun-Sep	
Increased	65	56%	55	47%
Decreased	52	44%	61	53%
Average increase	39		37	
Average decrease	30			23



# MTI Usage

Quarterly MTI Usage





## **Revisor Use of MTI**

Number of Revisors using MTI at least once while revising: January – May: 23 June – September: 21 (There are 25 active revisors.) Only one used MTI more than once a day. Collectively they access MTI January – May: 51.6/week

June – September: 17.4/week



# **Revisor Use for Indexing**

Count	Jan-May	June-Sept
Revisors using at least once	15	23
Revisors using more than once a day	5	9
Mean number of accesses	10.5/week	17.4/week
Median number of accesses	3.7/week	3.4/week
Range of accesses	0-43/week	0-62/week



## **Revisor Use Patterns**

#### Observations:

The heaviest user in indexing used MTI only once during revision.

A heavy user during revision use MTI only lightly during indexing.

