Epidemiologic Studies of Nuclear Workers

Ethel S. Gilbert Radiation Epidemiology Branch National Cancer Institute

Radiation Epidemiology Course May 16, 2007

Radiation workers

- Nuclear industry workers
- Chernobyl clean-up workers
- Airline and aerospace employees
- Medical and dental occupational exposures

What is a Nuclear Worker?

Involved in the

- production of nuclear power
- manufacture of nuclear weapons
- enrichment and processing of nuclear fuel
- reactor or weapons research

Does <u>not</u> include medical and dental workers or underground miners



Nuclear Worker Studies

- Workers exposed to low doses of external radiation
- Mayak workers
 - Exposed to high protracted external doses
 - Plutonium

Why study workers exposed to low doses of external radiation?

- Current risk estimates based on A-bomb survivors and others exposed at high dose rates
- For risk assessment, interest is primarily in low doses and dose rates
- Uncertainty in the extrapolation process

Why study workers?

- Dose estimates obtained from personal dosimeters worn by workers
- Exposures deliberately limited as a protection to the worker
- Provide a direct assessment of risks at low doses and dose rates
- Limitations, but worker studies can detect serious underestimation of risk

Magnitude of Doses

Current risk estimates: Driven by doses of 0.5+ Gy Worker-based estimates: Driven by doses 0.1-0.5 Gy Of interest for risk assessment: 0 - 0.1 Gy

Predicted relative risks* for adult male exposed at low dose rate

| Dose | Solid cancers | Leukemia |
|---------|---------------|----------|
| 1 Sv | 1.2 | 2.4 |
| 0.5 Sv | 1.1 | 1.7 |
| 0.2 Sv | 1.03 | 1.3 |
| 0.1 Sv | 1.02 | 1.1 |
| 0.01 Sv | 1.002 | 1.01 |

*Based on BEIR VII models developed from Abomb survivor data

History of Studies of Workers at Individual Facilities

| Population | Country | Publication Date(s) |
|-----------------------|------------|---------------------|
| Hanford Site | US | 1978,, 1993 |
| Oak Ridge Nat'l Lab. | US | 1985, 1991 |
| Atomic Energy Authori | ty UK | 1985, 1993 |
| Sellafield Plant | UK | 1986, 1994, 1999 |
| Rocky Flats Weapons I | Plant US | 1987 |
| Atomic Energy of Can | ada Canada | 1987 |
| Atomic Weapons Estat | olish. UK | 1988 |
| Savannah River Plant | US | 1988, 1999 |
| Mound Laboratory | US | 1991 |
| Los Alamos Nat'l Lab. | US | 1994 |
| Rocketdyne | US | 1999, 2006 |
| Mallinckrodt Chemical | US | 2000 |

History of Studies of Workers

| Population | Country | Publication Date |
|--------------------------------|-----------|------------------|
| National Registry of Radiation | | |
| Workers | UK | 1992, 1999 |
| National Dose Registry | Canada | 1998, 2001 |
| Nuclear reactor workers | Finland | 2002 |
| Nuclear industry workers | Japan | 1997, 2003 |
| Nuclear power workers | US | 2004 |
| Nuclear power workers | Canada | 2004 |
| Atomic Energy Commission | France | 2004 |
| National Electricity Co. | France | 2005 |
| Nuclear workers | Belgium | 2005 |
| daho National Engineering and | 1 | |
| Environmental Lab. | US | 2005 |
| Nuclear industry workers | Australia | 2005 |

Approaches to Analyses

External Comparisons:

Compare cause-specific death rates with national rates (SMRs)

Internal comparisons:

Compare cause specific death rates by level of cumulative radiation dose

| Standardized Mortality Ratios (Numbers of Deaths) | | |
|--|--------------|--------------|
| opulation | All Causes | All Cancers |
| Inited States: | | |
| Hanford Site | 0.82 (9,452) | 0.86 (2,195) |
| Oak Ridge | 0.74 (1,524) | 0.79 (346) |
| Rocky Flats | 0.62 (409) | 0.71 (95) |
| Mound | 0.79 (309) | 0.88 (66) |
| os Alamos | 0.63 (3,196) | 0.64 (732) |
| Savannah River | 0.78 (1,722) | 0.82 (413) |
| Rocketdyne | 0.68 (844) | 0.79 (248) |
| Mallinckrodt | 0.90 (1,013) | 1.05 (283) |

Approaches to Analyses

External Comparisons:

Compare cause-specific death rates with national rates (SMRs)

Internal comparisons: Compare cause-specific death rates by level of cumulative radiation dose

Internal comparisons

- Linear relative risk model:
 RR = 1 + B dose, where B = ERR/Sv
- Choice of models driven by findings from A-bomb and other high dose studies

Results of Dose-Response Analyses for Studies of Individual Facilities

- All cancers: Most studies consistent both with no risk and risks several times those predicted from high dose studies
- Leukemia: Significant dose-response in some but not all studies.
- Site-specific cancers: No consistent pattern across studies

Combined Analyses

- Obtain more precise estimates of risk
- Opportunity for understanding differences and similarities in studies
 - Comparable statistical methods
 - Results in comparable format
- Best overview or summary of studies

Combined Studies of Workers

| Population | Country | Publications |
|---------------------|---------------------|--------------|
| Hanford/Oak | | |
| Ridge/Rocky Fla | ts US | 1989, 1993 |
| AEA/AWE/Sellafield | UK | 1994 |
| IARC* 3-country | US/UK/Canada | 1994, 1995 |
| • 96,000 workers in | the US, UK, and Can | ada |
| | | |

IARC 15-Country Study

- Main findings published in British Medical Journal (Cardis et al. 2005)
- 3 papers published in Radiation Research
 - Cancer risks (Cardis et al. 2007)
 - Methods (Vrijheid et al. 2007)
 - Dosimetry (Thierry-Chef et al. 2007)

IARC* 15-Country Nuclear Worker Study

Nearly 600,000 workers employed in 154 facilities in 15 countries

Exclusions

- Employed < 1 year (113,711 workers)</p>
- Not monitored for external radiation (38,521 workers)
- Potential for internal contamination (39,720 workers)
- Potential for substantial neutron dose (19,041 workers)
 Main study population includes 407,291 workers
 - Largest worker study ever conducted

*International Agency for Research on Cancer Cardis et al. 2005

IARC* 15-Country Nuclear Worker Study

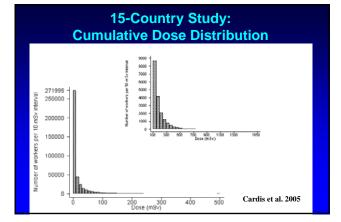
- 407,391 workers (after exclusions)
 - 90% male
 - Includes most workers in previous studies in US, UK, and Canada
 - Several new studies in US and other countries
- Mean cumulative dose of 19.4 mSv
- Collective dose of 7892 person-Sv

*International Agency for Research on Cancer Cardis et al. 2005

Dosimetry for 15-Country Study

- Extensive attention given to dosimetry
 - Dosimetry subcommittee
 - Questionnaires on dosimetry practices and radiation environments
 - Special studies of representative facilities
 - Testing of several representative dosimeters
- Objective: Develop factors for converting recorded doses to organ doses and evaluate uncertainties in these factors

Thierry-Chef et al. 2007



15-Country Study (Cancer deaths)

| United States (2,841) |
|------------------------|
| United Kingdom (2,273) |
| Japan* (432) |
| Canada (417) |
| France (348) |
| Sweden (194) |
| |

Belgium (90) Hungary (40) Finland (34) Lithuania (25) Spain (25) Korea (21) Switzerland (24) Australia (20) Slovakia (10)

*Included only in leukemia analyses

Cardis et al. 2005

15-Country Study (Cancer deaths)

- United States Studies (2,841)
 - Hanford (1,279)
 - Idaho National Engineering Laboratory* (886)
 - Nuclear Power Plant Workers (314)
 - Oak Ridge National Laboratory (225)

*Included only in leukemia analyses

Cardis et al. 2005

Excess Relative Risk (ERR) per Gy for All Cancers Excluding Leukemia

| 3-country study: | -0.07 (-0.29, 0.30) |
|-------------------|---------------------|
| 15-country study: | 0.97 (0.14, 1.97 |

*Estimates for males exposed at ages 20-60

A-bomb survivors*:

0.32 (0.01, 0.50)

Cardis et al. 2005

| Excess Relative Risk (ERR) per Gy for Leukemia excluding CLL | | |
|---|-------------------------------------|--|
| 3-country study: | 2.2 (0.13, 5.7) | |
| 15-country study | : 1.9 (< 0, 8.5) | |
| A-bomb survivors*: | | |
| Linear | 3.2 (1.6, 5.7) | |
| Linear-quadratic | 1.5 (<0, 5.3) | |
| *Estimates for males expose | d at ages 20-60 Cardis et al. 20 | |

Number of leukemias (excluding CLL) by 2-year lagged cumulative dose

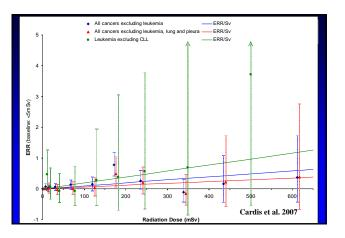
| Cumulative | IARC | IARC |
|------------|-----------|----------------------|
| Dose (mSv) | 3-country | 15-country |
| 0- | 60 | 135 |
| 10- | 19 | 23 |
| 20- | 14 | 19 |
| 50- | 8 | 9 |
| 100- | 8 | 6 |
| 200- | 4 | 3 |
| 400+ | 6 | 1 |
| Total | 119 | 196 Cardis et al. 20 |

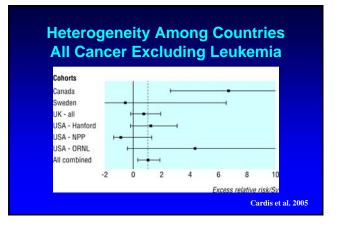
Number of cancers excluding leukemia by 10-year lagged cumulative dose

| Cumulative | IARC | IARC |
|------------|-----------|--------------------------------|
| Dose (mSv) | 3-country | 15-country |
| 0- | 2234 | 3547 |
| 10- | 462 | 500 |
| 20- | 445 | 476 |
| 50- | 276 | 249 |
| 100- | 196 | 165 |
| 200- | 161 | 75 |
| 400+ | 56 | 12 |
| Total | 3830 | 5024 Cardis et al. 2007 |

Excess Relative Risk (ERR) per Gy for 15-Country Study

| All solid cancers (4770) | 0.87 (0.02, 1.9) |
|-------------------------------|---------------------|
| Solid cancers unrelated | |
| to smoking (2033) | 0.62 (-0.5, 2.2) |
| Smoking related cancers (2737 | r) 0.91 (–0.1, 2.2) |
| Lung cancer | 1.85 (0.26, 4.0) |
| Other smoking-related | 0.21 (< 0, 2.0) |
| cancers | |
| | Cardis et al. 2005 |





Heterogeneity Among Countries All Cancer Excluding Leukemia

- p-value for heterogeneity = 0.18
- Estimate with all countries: 0.97 (0.14, 2.0) Estimate with Canada excluded: 0.58 (-0.2, 1.6)
- Estimate remained statistically significant when other studies were excluded individually

Cardis et al. 2005

| | All cancer excluding | Leukemia excluding |
|--------------------------------|--------------------------|-----------------------|
| | leukemia | CLL |
| Standard* | 0.97 (0.27, 1.8) | 1.9 (<0, 7.1) |
| No SES | 1.24 (0.52, 2.1) | 2.2 (<0, 7.6) |
| No employment | | |
| duration | 0.31 (-0.2, 0.9) | 0.8 (<0, 4.6) |
| *Adjusted for age, duration | calendar year, sex, SES, | and employment |
| | | Cardis et al. 2 |

IARC 3-Country Study: Site-specific cancers

- 31 site-specific cancers evaluated
- Dose-response relationships suggested for
 - Lung cancer: 0 = 0.01
 - Multiple myeloma: p = 0.06
 - III defined and secondary cancers: p =0.06

Cardis et al. 2007

Number of leukemias multiple myelomas by 10-year lagged cumulative dose

| Cumulative | IARC | IARC |
|------------|-----------|------------------------------|
| Dose (mSv) | 3-country | 15-country |
| 0- | 28 | 68 |
| 10- | 3 | 4 |
| 20- | 1 | 3 |
| 50- | 5 | 4 |
| 100- | 3 | 3 |
| 200- | 2 | 1 |
| 400+ | 2 | 0 |
| Total | 44 | 83 Cardis et al. 2007 |

IARC 15-Country Study Modifying Factors

- Little evidence that risks modified by
 - Sex
 - Type of facility
 - Attained age
 - Age at exposure
- Statistical power for detecting such modification limited

Limitations of Low Dose Worker Studies

- Increase in risk likely to be at most a few percent
- Low statistical power and imprecisely estimated risks
- Strong potential for confounding

What is the Role of Low-Dose Nuclear Worker Studies?

- Most informative of studies of persons exposed at low doses and dose rates
- Statistical uncertainties and high potential confounding impose important limitations

Radiation workers

- Nuclear industry workers
- Chernobyl clean-up workers
- Airline and aerospace employees
- Medical and dental occupational exposures

Medical Radiation Workers

| Population | Number of workers |
|---------------------------------|-------------------|
| US radiologists | 6500 |
| UK radiologists | 2700 |
| US technologists | 146,000 |
| US Army technologists | 6600 |
| Chinese x-ray workers | 27,000 |
| Danish radiation therapy worker | s 4200 |
| Japanese technologists | 12,200 |
| Canadian radiation workers | 73,100 |

Yoshinaga et al. 2004

US Radiologic Technologist Cohort

• 146,000 radiologic technologists 1926-82 – 73% females

Health endpoints

- Cancer mortality
- Non-cancer mortality
- Cancer incidence
- Some benign diseases
 Cataracts

Collaborative study – NCI and U. of Minnesota

US Radiologic Technologist Cohort

- Fractionated external exposure – Doses quite high in early calendar years
- (before 1950)
 Excesses for early years identified for – Breast cancer
 - Thyroid cancer
 - Melanoma
 - Basal cell carcinoma
 - Non-CLL leukemia

Collaborative study - NCI and U. of Minnesota

US Radiologic Technologist Cohort

- 3 surveys conducted
- Provide information on
 Disease incidence
 - Disease incluence
 - Work history and practices
 - Cancer risk factors
 smoking
 - physical activity
 - weight
 - several factors

Collaborative study – NCI and U. of Minnesota

US Radiologic Technologist Cohort

- Estimates of dose (and uncertainties) have recently been developed
- · Make use of
 - Monitoring data
 - Survey data on work histories and practices
 - Historical information on occupational doses
- Dose-response analyses underway

Collaborative study - NCI and U. of Minnesota

Nuclear Worker Studies

 Workers exposed to low doses of external radiation

Mayak workers

- Exposed to high protracted external doses
- Plutonium

Mayak Nuclear Facility

- Located in the town of Ozyorsk (formerly Chelyabinsk-65) in the Chelyabinsk region of the Russian Federation
- Began operations in 1948
- Mission was to produce plutonium for USSR nuclear weapons program
- Large exposures to both workers and general public, mostly in the 1940's and 1950's



Mayak Worker Mortality: Risks of Lung, Liver, and Bone Cancer



Important Features of Mayak Cohort

- Large protracted external doses
- Both male and female workers exposed
- Substantial exposure from internally deposited plutonim

Mayak Nuclear Facility

- 21,800 workers hired 1948-72
- 24% female

| Plant | Workers | Exposure |
|--------------|---------------|----------------------|
| Reactor | 4400 | External |
| Radiochemica | i 7900 | External + Plutonium |
| Plutonium | 6500 | External + Plutonium |
| Auxiliary | 2700 | Little potential |

Mayak Dosimetry

External exposure

 Monitored for external exposure with individual film badges

Plutonium exposure

- Dose estimates based on urine monitoring data
- Initial models and methods developed by Russian scientists

Plutonium Dosimetry

- Urine monitoring data available for only 40% of those with potential for plutonium exposure
- Plutonium surrogate based on work history developed
 - Not used for quantifying the plutonium doseresponse
 - Used to adjust analyses addressing external dose

Mayak Dosimetry

- Extensive collaborative effort of US and Russian scientists to improve both external and internal dose estimates
- Improved doses known as Doses 2005

| | Mayak Workers: Mean External Lung Dose (Gy) | | |
|------------------------|--|--|--|
| All main plant workers | 0.54 | | |
| · | | | |
| Males | 0.57 | | |
| Females | 0.44 | | |
| | | | |
| Hired 1948-58 | 0.74 | | |
| Hired 1959-72 | 0.18 | | |
| | | | |
| IARC 15-country study | 0.02 | | |
| | | | |
| | | | |

| | Mayak Workers: Number with External Lung Doses Exceeding 1 Gy | | |
|------------------------|--|--|--|
| All main plant workers | 3174 | | |
| Males Females | 2491 688 | | |
| Hired 1948-58 | 3052 | | |
| Hired 1959-72 | 127 | | |

Results: External Dose

Reference:

- Shilnikova et al. Cancer mortality risk among workers at the Mayak nuclear complex (Radiat. Res. 2003)
- Not based on most recent dose estimates (Doses 2005)
- · Analyses adjusted for plutonium exposure

Solid Cancer and External Dose

- Statistically significant increase in solid cancer risk with dose (p < .001)
- Remained statistically significant when lung, liver, and bone cancers were excluded

Shilnikova et al. 2003

Leukemia and External Dose

- Statistically significant increase in leukemia risk with dose (p < .001)
- No evidence of modification by sex or age at hire
- Strong evidence (p < .001) of dependence on time since exposure with larger risks for more recent doses
 Shilnikova et al. 2003

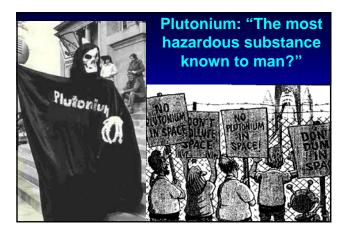
Leukemia and External Dose

| Years since dose received | ERR* per Gy |
|---------------------------|-----------------|
| 3 - 5 years | 7.6 (3.2, 17) |
| 5 + years | 0.45 (0.1, 1.1) |
| 5 - 10 | 0.3 |
| 10 - 20 | 0.8 |
| 20+ | 0.4 |
| *Excess relative risk | |

Shilnikova et al. 2003

Results: External Dose

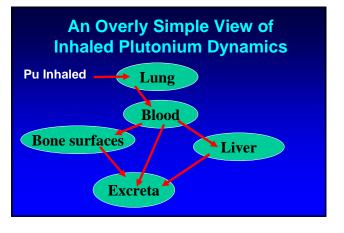
- Analyses based on improved dose estimates (Doses 2005) underway
- Includes evaluation of site-specific cancer risks
 - External dose
 - Plutonium exposure



Plutonium Concerns

- Occupational Exposure
 - Plutonium production
 Nuclear Fuel
 - Reprocessing – Clean-up operations
- General Public
 - Reactor accidents
 - Nuclear wastes
 - Space accidents





Studies of Workers Exposed to Low Doses from Plutonium

- US: Los Alamos, Rocky Flats Mound, Hanford
- UK: Sellafield



Studies of Workers Exposed to Low Doses from Plutonium: Summary

- Strong "healthy worker effect" (US)
- No clear evidence of adverse effects
- Sample sizes and exposures too small for meaningful risk assessment



Mayak Workers: Previous analyses of lung, liver and bone cancer risks

- Lung cancer risks evaluated by
 - Tokarskaya et al. (1997)
 - Koshurnikova et al. (1998)
 - Kreisheimer et al. (2000)
 - Gilbert et al. (2003)
- Bone and liver cancer risks evaluated by
 - Koshurnikova et al. (2000)
 - Gilbert et al. (2000)
 - Tokarskaya et al. (2006)

Plutonium doses for Mayak and Sellafield workers

| | Mayak | Sellafield |
|-------------------|-------|------------|
| Mean dose (Gy) to | | |
| Lung | 0.19 | 0.010 |
| Liver | 0.27 | 0.005 |
| Bone surfaces | 0.98 | 0.036 |

Plutonium body burdens for Mayak and US workers

| Exposure | Number of Mayak workers |
|----------------|-------------------------|
| 1.5 – 3.7 kBq | 446 |
| 3.7 – 7.4 kBq | 172 |
| 7.4 – 18.5 kBq | 107 |
| 18.5 – 173 kBq | 94 |
| 1.5+ kBq | 819 |

 Highest burden among US workers: 3.2 kBq

Features of Mayak plutonium analyses

- Analyses adjusted for
 - sex
 - attained age
 - birth cohort
 - smoking status (lung cancer)
 - external dose
- Based on Doses 2005

Limitations in Mayak Data

- For liver and bone cancer
 - Number of excess cases is small
 - Risk at low doses very uncertain
- Limited data on confounders
- Dosimetry
 - Uncertainties could affect both magnitude of risk and shape of dose-response

Uncertainties in Plutonium Dosimetry

- · Imprecision in urine measurements
- Uncertainties in when plutonium exposure occurred and form of plutonium
- Uncertainties in biokinetic models and parameter values used to estimate deposition and clearance in organs of the body
- Models can only approximate behavior of plutonium in a given individual

Summary Comments

- Mayak worker cohort is a unique resource for evaluating the risk of cancer from
 - Protracted external exposure
 - Plutonium exposure
- Recognize limitations

Acknowledgements

Work funded by the US National Cancer Institute (NCI) and US Department of Energy (DOE)

Collaborators in Mayak Worker Study Southern Urals Biophysics Institute: Principal investigator: Nina Koshurnikova Other investigators: Natalia Shilnikova Mikhail Sokolnikov HIrosoft Corporation: Dale Preston National Cancer Institute: Elaine Ron