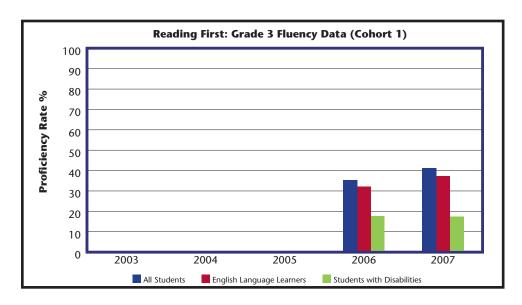
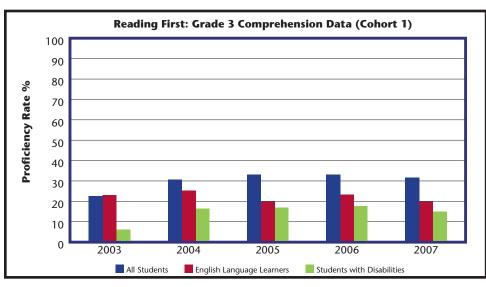
Reading First State Profile: MICHIGAN





Fluency Assessments						
Grade	Assessment	Subtest	Benchmark	LEA Gains*		
Grade 1	DIBELS	Oral Reading Fluency	40 WPM	N/A		
Grade 2	DIBELS	Oral Reading Fluency	90 WPM	N/A		
Grade 3	DIBELS	Oral Reading Fluency	110 WPM	N/A		



Comprehension Assessments						
Grade	Assessment	Subtest	Benchmark	LEA Gains*		
Grade 1	ITBS	Comprehension	50th %ile	83.3%		
Grade 2	ITBS	Comprehension	50th %ile	66.7%		
Grade 3	ITBS	Comprehension	50th %ile	66.7%		

Source: Annual Performance Report. These graphs represent the data that the state provided. Proficiency rates where the number of students tested is 10 or fewer or where the proficiency rate is 0% or 100% are not shown. In some instances, data were not provided by the state.

^{*} LEA Gains indicates the percentage of LEAs that showed a gain of at least 5 percentage points from the state's first year of implementation to 2007.

Reading First State Profile: MICHIGAN

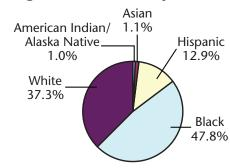


Reading First Participation

2006-2007: 36,800 students

Funded Districts and Schools						
Year	Districts	Schools				
2003	10	49				
2004	25	117				
2005	23	108				
2006	44	167				
2007	45	165				

Reading First Students by Race/Ethnicity



Sources: Annual Performance Report and Common Core of Data. Actual 2006–2007 participation data are not available. Enrollment figures are estimated based on 2005–2006 CCD data for students enrolled in grades K–3 in Reading First Schools for 2006–2007.

Online Resources

State Reading First Website http://www.mireadingfirst.org/

Annual Performance Report Data http://www.ed.gov/programs/readingfirst/ data.html

Reading First Awards Database http://readingfirstdataonline.org

2007 State Evaluation Report http://www.ed.gov/programs/readingfirst/ evaluationreports/index.html

Selected State Evaluation Findings

- According to June 2007 ITBS results, 60% of Reading First schools showed an increase of students reading at or above grade level; 61% showed a decrease in students significantly underachieving in reading.
- According to 2007 ITBS results, about one third of Reading First fourth graders met grade-level expectations. This suggests that reading achievement levels are generally sustained from the end of third to the end of the fourth grade.

Source: Joanne F. Carlisle, University of Michigan

Total Reading First Allocation

- ☐ Total state funding to date: **\$189,233,684**
- ☐ Amount of Yearly Funding

 2008
 \$13,098,894

 2007
 \$32,117,585

 2006
 \$29,316,990

 2005
 \$29,886,224

 2004
 \$28,494,263

 2003
 \$26,898,636

2002 \$29,421,092

Source: U.S. Department of Education Budget Service