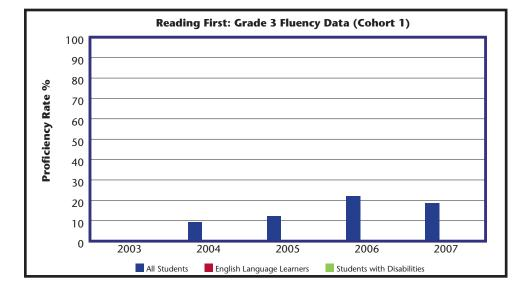
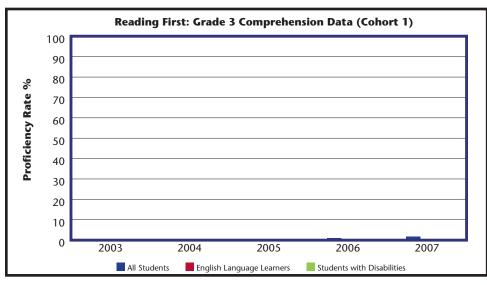
# Reading First State Profile: **AMERICAN SAMOA**







Source: Annual Performance Report. These graphs represent the data that the state provided. Proficiency rates where the number of students tested is 10 or fewer or where the proficiency rate is 0% or 100% are not shown. In some instances, data were not provided by the state.

	F	luency Assessm	ients	
Grade	Assessment	Subtest	Benchmark	LEA Gains*
Grade 1	DIBELS	Oral Reading Fluency	40 WPM	100.0%
Grade 2	DIBELS	Oral Reading Fluency	90 WPM	100.0%
Grade 3	DIBELS	Oral Reading Fluency	110 WPM	100.0%

	Comj	prehension Ass	essments	
Grade	Assessment	Subtest	Benchmark	LEA Gains*
Grade 1	N/A	N/A	N/A	N/A
Grade 2	N/A	N/A	N/A	N/A
Grade 3	SAT-10	Total Reading	50th Percentile	N/A

\* LEA Gains indicates the percentage of LEAs that showed a gain of at least 5 percentage points from the state's first year of implementation to 2007.

# Reading First State Profile: **AMERICAN SAMOA**

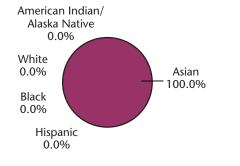


### **Reading First Participation**

2006-2007: 4,379 students

Funded Districts and Schools				
Year	Districts	Schools		
2003	N/A	N/A		
2004	1	19		
2005	1	20		
2006	1	22		
2007	1	22		

### Reading First Students by Race/Ethnicity



Sources: Annual Performance Report and Common Core of Data. Actual 2006–2007 participation data are not available. Enrollment figures are estimated based on 2005–2006 CCD data for students enrolled in grades K–3 in Reading First Schools for 2006–2007.

#### **Selected State Evaluation Findings**

□ Based on end-of-year data from 2004–2007, across all levels and all measures there has been a decrease in the percentage of students needing intensive support and an increase in the number of students on track.

Source: Technical Assistance and Consulting Services at the University of Oregon

# Online Resources

State Reading First Website http://www.doe.as/

Annual Performance Report Data http://www.ed.gov/programs/readingfirst/ data.html

Reading First Awards Database http://readingfirstdataonline.org

2007 State Evaluation Report http://www.ed.gov/programs/readingfirst/ evaluationreports/index.html

### **Total Reading First Allocation**

- □ Total state funding to date: **\$10,172,775**
- □ Amount of Yearly Funding

