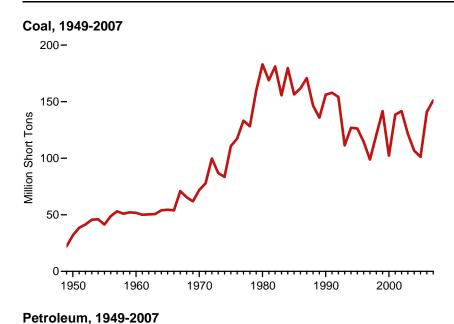
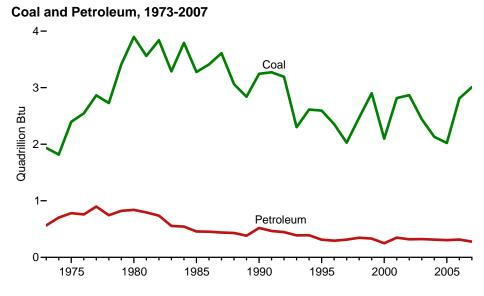
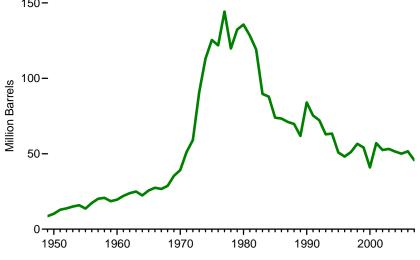
Stocks of Coal and Petroleum: Electric Power Sector Figure 8.8

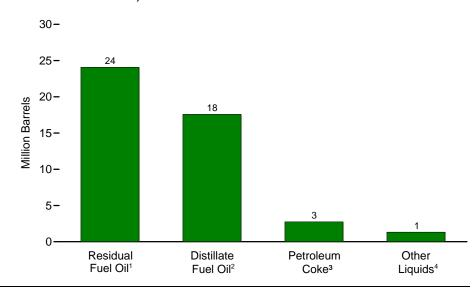




## 150-



## Petroleum Products, 2007



<sup>&</sup>lt;sup>1</sup> Fuel oil nos. 5 and 6.

<sup>&</sup>lt;sup>2</sup> Fuel oil nos. 1, 2, and 4.

<sup>&</sup>lt;sup>3</sup> Petroleum coke, which is reported in short tons, is converted at a rate of 5 barrels per short ton.

<sup>&</sup>lt;sup>4</sup>Jet fuel and kerosene.

Notes: • Stocks are at end of year. • Because vertical scales differ, graphs should not be compared.

Sources: Tables 8.8, A3, and A5.