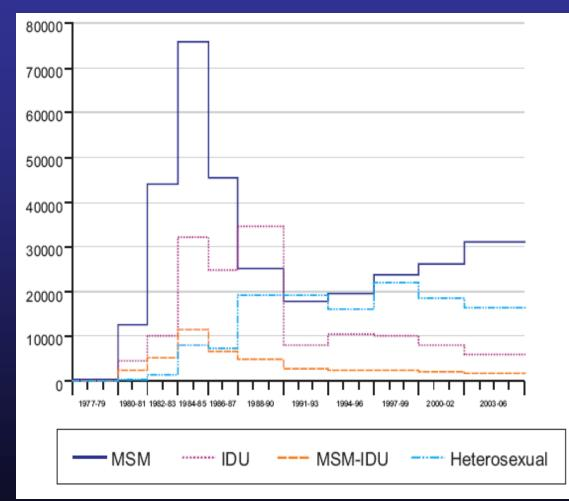
Figure 1: Estimated Number of New HIV Infections by Transmission Category, Extended Back-Calculation Model, United States, 1977-2006



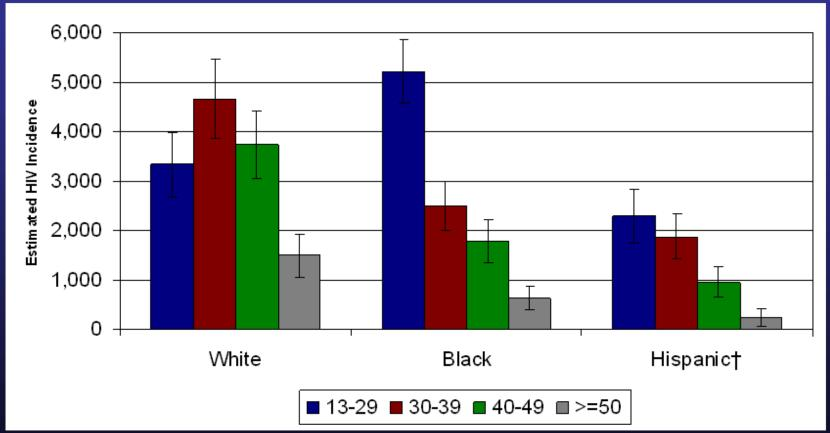


Hall et al. JAMA. 2008; 300: 520-529.

Note: MSM refers to men who have sex with men; IDU refers to injection drug users



Figure 2: Estimated Number* of New HIV Infections among MSM, by Race/Ethnicity and Age Group, United States, 2006

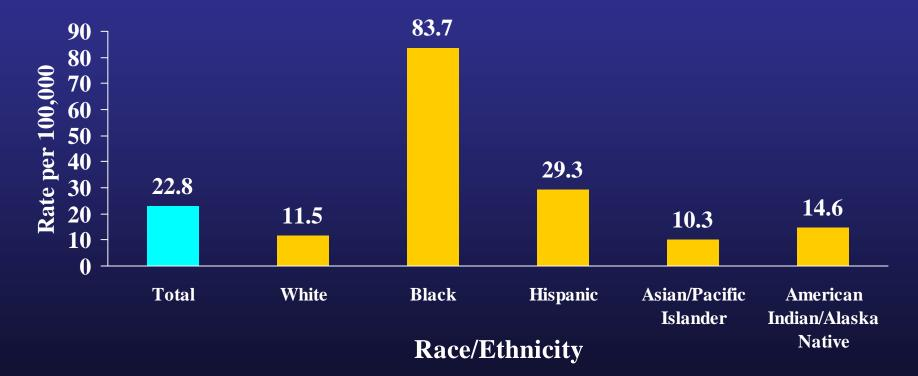




*Incidence estimates are adjusted for reporting delays and reclassification of cases reported without information regarding an HIV transmission category, but not for underreporting. † Might be of any race. Note: MSM refers to men who have sex with men.



Figure 3: Estimated Rates of New HIV Infections, United States, 2006





Total Male: 34.3 per 100,000

Total female: 11.9 per 100,000

