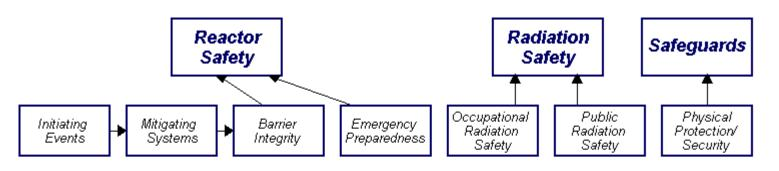

## **Braidwood 2 2Q/2008 Performance Summary**





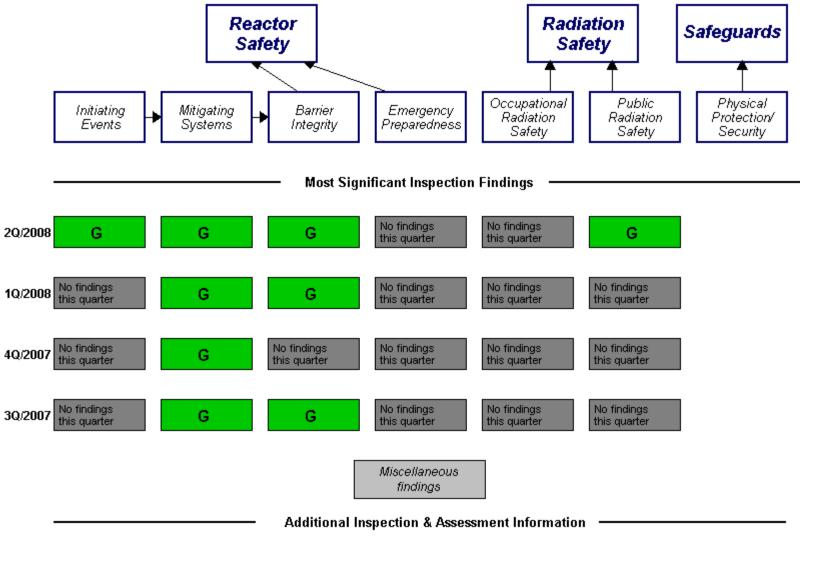
## Performance Indicators



Last Modified: August 4, 2008

Cooling Water Systems (G)

N=Not Applicable V=Vnique Design Legend: R=Red W=White T=Thresholds under development I=Insufficient data to calculate PI Y=Yellow G=Green



Assessment Reports/Inspection Plans:

2Q/2008

1Q/2008

40/2007

30/2007

Cross Reference Of Assessment Reports

- List of Inspection Reports (IR)
  - List of Security IR Cover Letters
  - List of Assessment Letters/Inspection Plans
  - **♦** Baseline Inspection Completion Information

Last Modified: August 29, 2008