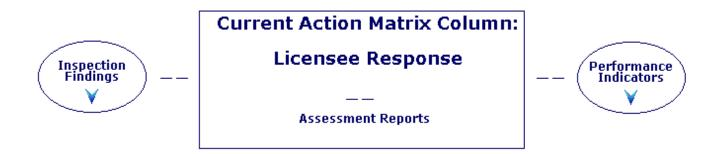
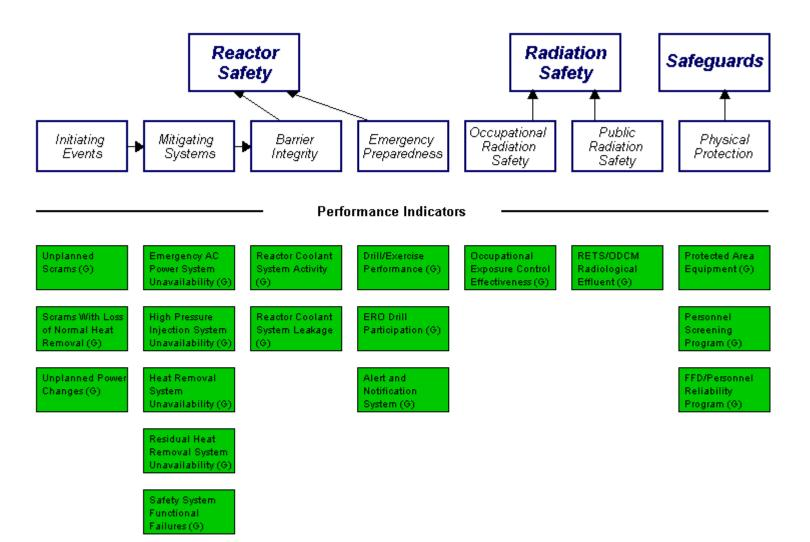
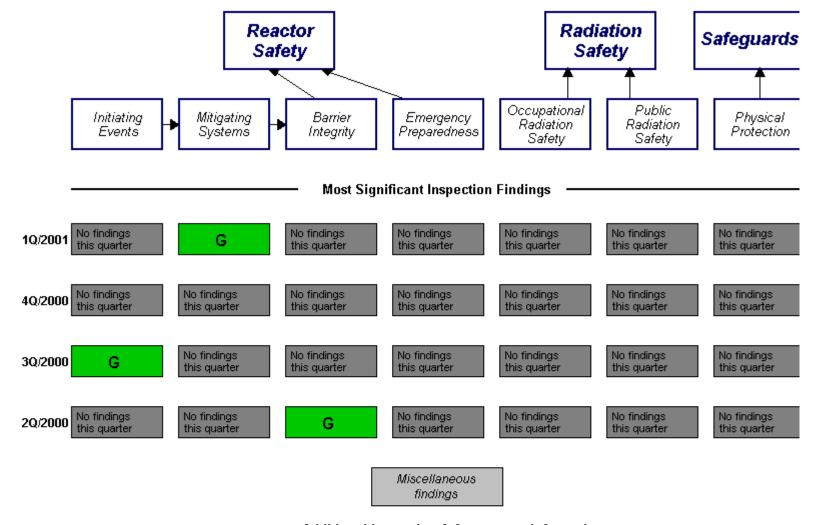
Browns Ferry 2 1Q/2001 Performance Summary





Last Modified: April 9, 2002

Legend: R=Red W=White Y=Yellow G=Green T=Thresholds under development I=Insufficient data to calculate PI N=Not Applicable V=Unique Design



Additional Inspection & Assessment Information

- Assessment Reports/Inspection Plans:
 - 1Q/2001
 - 4Q/2000
 - 3Q/2000
 - 2Q/2000
- Cross Reference Of Assessment Reports

List of Inspection Reports

List of Assessment Letters/Inspection Plans

Last Modified: April 9, 2002