1 2 3 4 5 6 7 8 9 10 11 12 13 14 15 16 17 18 19 20 21 22 23 24 25 26 27 28 29 33 33 34 34 34 34 34 34 34 34 34 34 34	HIGHLIGHTS OF PRESCRIBING INFORMATION These highlights do not include all the information needed to use VELCADE safely and effectively. See full prescribing information for VELCADE. VELCADE (bortezomib) for Injection Initial US Approval: 2003 ——————————————————————————————————	 • Hypotension can occur. Caution should be used when treating patients receiving antihypertensives, those with a history of syncope, and those who are dehydrated. (5.3) • Patients with risk factors for, or existing heart disease, should be closely monitored. (5.4) • Acute diffuse infiltrative pulmonary disease has been reported. (5.5) • Nausea, diarrhea, constipation, and vomiting have occurred and may require use of antiemetic and antidiarrheal medications or fluid replacement. (5.7) • Thrombocytopenia or neutropenia can occur; complete blood counts should be regularly monitored throughout treatment. (5.8) • Tumor Lysis Syndrome (5.9), Reversible Posterior Leukoencephalopathy Syndrome (5.6), and acute hepatic failure (5.10) have been reported. ———————————————————————————————————
67 68 69 70 71 72 73 74 75 76 77 78 80 81 82 83 84 85 86 87 89 91 92 93 95	FULL PRESCRIBING INFORMATION: CONTENTS* 1 INDICATIONS AND USAGE 1.1 Multiple Myeloma 1.2 Mantle Cell Lymphoma 2 DOSAGE AND ADMINISTRATION 2.1 Dosage in Previously Untreated Multiple Myeloma 2.2 Dose Modification Guidelines for Combination Therapy with VELCADE, Melphalan and Prednisone 2.3 Dosage in Relapsed Multiple Myeloma and Mantle Cell Lymphoma 2.4 Dose Modification Guidelines for Relapsed Multiple Myeloma and Mantle Cell Lymphoma 2.5 Administration Precautions 2.6 Reconstitution/Preparation for Intravenous Administration 3 DOSAGE FORMS AND STRENGTHS 4 CONTRAINDICATIONS 5 WARNINGS AND PRECAUTIONS 5.1 Use in Pregnancy 5.2 Peripheral Neuropathy 5.3 Hypotension 5.4 Cardiac Disorders 5.5 Pulmonary Disorders 5.6 Reversible Posterior Leukoencephalopathy Syndrome 5.7 Gastrointestinal Events 5.8 Thrombocytopenia/Neutropenia 5.9 Tumor Lysis Syndrome 5.10 Hepatic Events 6 ADVERSE REACTIONS 6.1 Clinical Trials Experience	96 6.2 Postmarketing Experience 97 7 DRUG INTERACTIONS 98 8 USE IN SPECIFIC POPULATIONS 99 8.1 Pregnancy 100 8.3 Nursing Mothers 101 8.4 Pediatric Use 102 8.5 Geriatric Use 103 8.6 Patients with Renal Impairment 104 8.7 Patients with Hepatic Impairment 105 8.8 Patients with Diabetes 106 10 OVERDOSAGE 107 11 DESCRIPTION 108 12 CLINICAL PHARMACOLOGY 12.1 Mechanism of Action 110 12.2 Pharmacodynamics 111 12.3 Pharmacokinetics 112 13 NONCLINICAL TOXICOLOGY 13.1 Carcinogenesis, Mutagenesis, Impairment of Fertility 13.2 Animal Toxicology 115 14 CLINICAL STUDIES 116 14.1 Multiple Myeloma 117 14.2 Mantle Cell Lymphoma 118 15 REFERENCES 119 16 HOW SUPPLIED/STORAGE AND HANDLING 120 17 PATIENT COUNSELING INFORMATION *Sections or subsections omitted from the full prescribing information are not listed.

FULL PRESCRIBING INFORMATION

1 INDICATIONS AND USAGE

1.1 Multiple Myeloma

- 127 VELCADE® (bortezomib) for Injection is indicated for the treatment of patients with multiple
- 128 myeloma.

125

126

129

133

139

140

141

142143

144

145

146 147

1.2 Mantle Cell Lymphoma

- VELCADE (bortezomib) for Injection is indicated for the treatment of patients with mantle cell
- lymphoma who have received at least 1 prior therapy.

132 2 DOSAGE AND ADMINISTRATION

2.1 Dosage in Previously Untreated Multiple Myeloma

- VELCADE (bortezomib) is administered as a 3-5 second bolus IV injection in combination with
- oral melphalan and oral prednisone for nine 6-week treatment cycles as shown in Table 1. In
- Cycles 1-4, VELCADE is administered twice weekly (days 1, 4, 8, 11, 22, 25, 29 and 32). In
- 137 Cycles 5-9, VELCADE is administered once weekly (days 1, 8, 22 and 29). At least 72 hours
- should elapse between consecutive doses of VELCADE

Table 1-Dosage Regimen for Patients with Previously Untreated Multiple Myeloma

	Twice Weekly VELCADE (Cycles 1-4)											
Week	1		2 3		3	4	4	4	5	6		
VELCADE (1.3 mg/m ²)	Day 1			Day 4	Day 8	Day 11	rest period	Day 22	Day 25	Day 29	Day 32	rest period
Melphalan(9 mg/m ²) Prednisone(60 mg/m ²)	Day 1	Day 2	Day 3	Day 4			rest period					rest period

Once Weekly VELCADE (Cycles 5-9 when used in combination with Melphalan and Prednisone)

Week		1	1		2	2	3	4	1	4	5	6
VELCADE (1.3 mg/m ²)	Day 1				Day 8		rest period	Day 22		Day 29		rest period
Melphalan(9 mg/m ²) Prednisone(60 mg/m ²)	Day 1	Day 2	Day 3	Day 4			rest period					rest period

2.2 Dose Modification Guidelines for Combination Therapy with VELCADE, Melphalan and Prednisone

- Prior to initiating any cycle of therapy with VELCADE in combination with melphalan and prednisone:
 - Platelet count should be $\ge 70 \times 10^9 / L$ and the ANC should be $\ge 1.0 \times 10^9 / L$
 - Non-hematological toxicities should have resolved to Grade 1 or baseline

Table 2-Dose Modifications During Cycles of Combination VELCADE, Melphalan and **Prednisone Therapy**

Toxicity	Dose modification or delay
Hematological toxicity during a cycle: If prolonged Grade 4 neutropenia or thrombocytopenia, or thrombocytopenia with bleeding is observed in the previous cycle	Consider reduction of the melphalan dose by 25% in the next cycle
If platelet count $\leq 30 \times 10^9 / L$ or ANC $\leq 0.75 \times 10^9 / L$ on a VELCADE dosing day (other than day 1)	VELCADE dose should be withheld
If several VELCADE doses in consecutive cycles are withheld due to toxicity	VELCADE dose should be reduced by 1 dose level (from 1.3 mg/m ² to 1 mg/m ² , or from 1 mg/m ² to 0.7 mg/m ²)
Grade ≥ 3 non-hematological toxicities	VELCADE therapy should be withheld until symptoms of the toxicity have resolved to Grade 1 or baseline. Then, VELCADE may be reinitiated with one dose level reduction (from 1.3 mg/m² to 1 mg/m², or from 1 mg/m² to 0.7 mg/m²). For VELCADE-related neuropathic pain and/or peripheral neuropathy, hold or modify VELCADE as outlined in Table 3.

For information concerning melphalan and prednisone, see manufacturer's prescribing information.

151 152 153

150

148

149

2.3 Dosage in Relapsed Multiple Myeloma and Mantle Cell Lymphoma

- VELCADE (1.3 mg/m²/dose) is administered as a 3 to 5 second bolus intravenous injection 154
- twice weekly for 2 weeks (Days 1, 4, 8, and 11) followed by a 10-day rest period (Days 12-21). 155
- For extended therapy of more than 8 cycles, VELCADE may be administered on the standard 156
- schedule or on a maintenance schedule of once weekly for 4 weeks (Days 1, 8, 15, and 22) 157
- followed by a 13-day rest period (Days 23 to 35) [see Clinical Studies section (14) for a 158
- 159 description of dose administration during the trials]. At least 72 hours should elapse between
- consecutive doses of VELCADE. 160

161 2.4 Dose Modification Guidelines for Relapsed Multiple Myeloma and Mantle Cell Lymphoma

- 162
- VELCADE therapy should be withheld at the onset of any Grade 3 non-hematological or Grade 163
- 4 hematological toxicities excluding neuropathy as discussed below [see Warnings and 164
- **Precautions (5)**]. Once the symptoms of the toxicity have resolved, VELCADE therapy may be 165
- reinitiated at a 25% reduced dose (1.3 mg/m²/dose reduced to 1 mg/m²/dose; 1 mg/m²/dose 166
- reduced to 0.7 mg/m²/dose). 167
- 168 For the management of patients who experience VELCADE related neuropathic pain and/or
- peripheral neuropathy see Table 3. Patients with preexisting severe neuropathy should be treated 169
- with VELCADE only after careful risk-benefit assessment. 170

Table 3: Recommended Dose Modification for VELCADE related Neuropathic Pain and/or Peripheral Sensory or Motor Neuropathy

Severity of Peripheral Neuropathy Signs and Symptoms	Modification of Dose and Regimen
Grade 1 (paresthesias, weakness and/or loss of reflexes) without pain or loss of function	No action
Grade 1 with pain or Grade 2 (interfering with function but not with activities of daily living)	Reduce VELCADE to 1 mg/m ²
Grade 2 with pain or Grade 3 (interfering with activities of daily living)	Withhold VELCADE therapy until toxicity resolves. When toxicity resolves reinitiate with a reduced dose of VELCADE at 0.7 mg/m² and change treatment schedule to once per week.
Grade 4 (sensory neuropathy which is disabling or motor neuropathy that is life threatening or leads to paralysis)	Discontinue VELCADE

173 Grading based on NCI Common Toxicity Criteria CTCAE v3.0

2.5 Administration Precautions

- The drug quantity contained in one vial (3.5 mg) may exceed the usual dose required. Caution
- should be used in calculating the dose to prevent overdose.
- 177 VELCADE is an antineoplastic. Procedures for proper handling and disposal should be
- 178 considered. See *How Supplied/Storage and Handling (16)* for specific recommendations and
- 179 guidelines.

171 172

174

- In clinical trials, local skin irritation was reported in 5% of patients, but extravasation of
- VELCADE was not associated with tissue damage.

2.6 Reconstitution/Preparation for Intravenous Administration

- Proper aseptic technique should be used. Reconstitute with 3.5 mL of 0.9% Sodium Chloride
- resulting in a final concentration of 1 mg/mL of bortezomib. The reconstituted product should
- be a clear and colorless solution.
- Parenteral drug products should be inspected visually for particulate matter and discoloration
- prior to administration whenever solution and container permit. If any discoloration or
- particulate matter is observed, the reconstituted product should not be used.
- Stability: Unopened vials of VELCADE are stable until the date indicated on the package when
- stored in the original package protected from light.
- 191 VELCADE contains no antimicrobial preservative. Reconstituted VELCADE should be
- administered within 8 hours of preparation. When reconstituted as directed, VELCADE may be
- stored at 25°C (77°F). The reconstituted material may be stored in the original vial and/or the
- syringe prior to administration. The product may be stored for up to 8 hours in a syringe;
- however total storage time for the reconstituted material must not exceed 8 hours when exposed
- to normal indoor lighting.

3 DOSAGE FORMS AND STRENGTHS

- Each single use vial of VELCADE contains 3.5 mg of bortezomib as a sterile lyophilized
- 199 powder.

200 4 CONTRAINDICATIONS

- VELCADE is contraindicated in patients with hypersensitivity to bortezomib, boron, or
- 202 mannitol.

203 **5 WARNINGS AND PRECAUTIONS**

- VELCADE should be administered under the supervision of a physician experienced in the use
- of antineoplastic therapy. Complete blood counts (CBC) should be monitored frequently during
- treatment with VELCADE.
- 207 Use in Pregnancy
- 208 Pregnancy Category D
- 209 Women of childbearing potential should avoid becoming pregnant while being treated with
- 210 VELCADE. Bortezomib administered to rabbits during organogenesis caused post-implantation
- loss and a decreased number of live fetuses. [See Use in Specific Populations (8.1)]
- 212 **5.1 Peripheral Neuropathy**
- VELCADE treatment causes a peripheral neuropathy that is predominantly sensory. However,
- cases of severe sensory and motor peripheral neuropathy have been reported. Patients with pre-
- existing symptoms (numbness, pain or a burning feeling in the feet or hands) and/or signs of
- peripheral neuropathy may experience worsening peripheral neuropathy (including ≥Grade 3)
- during treatment with VELCADE. Patients should be monitored for symptoms of neuropathy,
- such as a burning sensation, hyperesthesia, hypoesthesia, paresthesia, discomfort, neuropathic
- 219 pain or weakness. Patients experiencing new or worsening peripheral neuropathy may require
- change in the dose and schedule of VELCADE [see *Dosage and Administration (2.2, 2.4)*].
- Following dose adjustments, improvement in or resolution of peripheral neuropathy was reported
- in 51% of patients with ≥Grade 2 peripheral neuropathy in the relapsed multiple myeloma study.
- Improvement in or resolution of peripheral neuropathy was reported in 73% of patients who
- discontinued due to Grade 2 neuropathy or who had ≥Grade 3 peripheral neuropathy in the phase
- 225 2 multiple myeloma studies [see *Adverse Reactions* (6)]. The long-term outcome of peripheral
- neuropathy has not been studied in mantle cell lymphoma.

5.2 Hypotension

227

- The incidence of hypotension (postural, orthostatic, and hypotension NOS) was 13%. These
- events are observed throughout therapy. Caution should be used when treating patients with a
- 230 history of syncope, patients receiving medications known to be associated with hypotension, and
- patients who are dehydrated. Management of orthostatic/postural hypotension may include
- 232 adjustment of antihypertensive medications, hydration, and administration of mineralocorticoids
- and/or sympathomimetics. [see Adverse Reactions(6)]

234 **5.3 Cardiac Disorders**

- Acute development or exacerbation of congestive heart failure and new onset of decreased left
- ventricular ejection fraction have been reported, including reports in patients with no risk factors
- for decreased left ventricular ejection fraction. Patients with risk factors for, or existing heart
- 238 disease should be closely monitored. In the relapsed multiple myeloma study, the incidence of
- any treatment-emergent cardiac disorder was 15% and 13% in the VELCADE and
- dexamethasone groups, respectively. The incidence of heart failure events (acute pulmonary
- edema, cardiac failure, congestive cardiac failure, cardiogenic shock, pulmonary edema) was

- similar in the VELCADE and dexamethasone groups, 5% and 4%, respectively. There have
- been isolated cases of QT-interval prolongation in clinical studies; causality has not been
- established.

245 **5.4 Pulmonary Disorders**

- 246 There have been reports of acute diffuse infiltrative pulmonary disease of unknown etiology such
- 247 as pneumonitis, interstitial pneumonia, lung infiltration and Acute Respiratory Distress
- 248 Syndrome (ARDS) in patients receiving VELCADE. Some of these events have been fatal.
- In a clinical trial, the first two patients given high-dose cytarabine (2g/m² per day) by continuous
- infusion with daunorubicin and VELCADE for relapsed acute myelogenous leukemia died of
- 251 ARDS early in the course of therapy.
- 252 There have been reports of pulmonary hypertension associated with VELCADE administration
- in the absence of left heart failure or significant pulmonary disease.
- In the event of new or worsening cardiopulmonary symptoms, a prompt comprehensive
- 255 diagnostic evaluation should be conducted.

256 **5.5 Reversible Posterior Leukoencephalopathy Syndrome (RPLS)**

- There have been reports of RPLS in patients receiving VELCADE. RPLS is a rare, reversible,
- 258 neurological disorder which can present with seizure, hypertension, headache, lethargy,
- confusion, blindness, and other visual and neurological disturbances. Brain imaging, preferably
- MRI (Magnetic Resonance Imaging), is used to confirm the diagnosis. In patients developing
- 261 RPLS, discontinue VELCADE. The safety of reinitiating VELCADE therapy in patients
- previously experiencing RPLS is not known.

263 **5.6 Gastrointestinal Adverse Events**

- VELCADE treatment can cause nausea, diarrhea, constipation, and vomiting [see Adverse
- 265 **Reactions (6)** sometimes requiring use of antiemetic and antidiarrheal medications. Ileus can
- occur. Fluid and electrolyte replacement should be administered to prevent dehydration.

267 **5.7 Thrombocytopenia/Neutropenia**

- VELCADE is associated with thrombocytopenia and neutropenia that follow a cyclical pattern
- 269 with nadirs occurring following the last dose of each cycle and typically recovering prior to
- 270 initiation of the subsequent cycle The cyclical pattern of platelet and neutrophil decreases and
- 271 recovery remained consistent over the 8 cycles of twice weekly dosing, and there was no
- evidence of cumulative thrombocytopenia or neutropenia. The mean platelet count nadir
- 273 measured was approximately 40% of baseline. The severity of thrombocytopenia related to
- 274 pretreatment platelet count is shown in **Table 4.** In the relapsed multiple myeloma study, the
- incidence of significant bleeding events (\geq Grade 3) was similar on both the VELCADE (4%) and
- dexamethasone (5%) arms. Platelet count should be monitored prior to each dose of VELCADE.
- 277 Patients experiencing thrombocytopenia may require change in the dose and schedule of
- VELCADE [see Table 2 and Dosage and Administration (2.4)]. There have been reports of
- 279 gastrointestinal and intracerebral hemorrhage in association with VELCADE. Transfusions may
- be considered. The incidence of febrile neutropenia was <1%.

290

Pretreatment Platelet Count*	Number of Patients (N=331)**	Number (%) of Patients with Platelet Count <10,000/μL	Number (%) of Patients with Platelet Count 10,000-25,000/μL
≥75,000/µL	309	8 (3%)	36 (12%)
≥50,000/µL- <75,000/µL	14	2 (14%)	11 (79%)
≥10,000/µL- <50,000/µL	7	1 (14%)	5 (71%)

^{*} A baseline platelet count of 50,000/μL was required for study eligibility.

5.8 Tumor Lysis Syndrome

- Because VELCADE is a cytotoxic agent and can rapidly kill malignant cells, the complications
- of tumor lysis syndrome may occur. Patients at risk of tumor lysis syndrome are those with high
- tumor burden prior to treatment. These patients should be monitored closely and appropriate
- precautions taken.

5.9 Hepatic Events

- Cases of acute liver failure have been reported in patients receiving multiple concomitant
- medications and with serious underlying medical conditions. Other reported hepatic events
- include increases in liver enzymes, hyperbilirubinemia, and hepatitis. Such changes may be
- reversible upon discontinuation of VELCADE. There is limited re-challenge information in
- these patients.
- 296 **Patients with Hepatic Impairment:** Bortezomib is metabolized by liver enzymes and
- bortezomib clearance may decrease in patients with hepatic impairment. These patients should
- be closely monitored for toxicities when treated with VELCADE. [Use In Specific Populations
- 299 (8.7)]

300

302

303

305

306307

308

309

310

311

6 ADVERSE REACTIONS

- The following adverse reactions are also discussed in other sections of the labeling:
 - Peripheral Neuropathy [see Warnings and Precautions (5.2); Dosage and Administration (Table 3)]
- Hypotension [see Warnings and Precautions (5.3)]
 - Cardiac Disorders [see Warnings and Precautions (5.4)]
 - Pulmonary Disorders [see Warnings and Precautions (5.5)]
 - Reversible Posterior Leukoencephalopathy Syndrome (RPLS) [see Warnings and *Precautions* (5.6)]
 - Gastrointestinal Adverse Events [see Warnings and Precautions (5.7)]
 - Thrombocytopenia/Neutropenia [see Warnings and Precautions (5.8)]
 - Tumor Lysis Syndrome [see Warnings and Precautions (5.9)]
 - Hepatic Events [see Warnings and Precautions (5.10)]

^{**} Data were missing at baseline for 1 patient.

315 316 317	Because clinical trials are conducted under widely varying conditions, adverse reaction rates observed in the clinical trials of a drug cannot be directly compared to rates in the clinical trials of another drug and may not reflect the rates observed in practice.
318 319	Summary of Clinical Trial in Patients with Previously Untreated Multiple Myeloma:
320 321 322	Table 5 describes safety data from 340 patients with previously untreated multiple myeloma who received VELCADE (1.3 mg/m²) in combination with melphalan (9 mg/m²) and prednisone (60 mg/m²) in a prospective randomized study.
323 324	The safety profile of VELCADE in combination with melphalan/prednisone is consistent with the known safety profiles of both VELCADE and melphalan/prednisone.

6.1 Clinical Trials Safety Experience

Table 5-Most Commonly Reported Adverse Events (≥ 10% in VELCADE, Melphalan and Prednisone arm) with Grades 3 and ≥4 Intensity in the Previously Untreated Multiple Myeloma Study

	Multiple Mycloma Study						
	VELC	ADE, Melph Prednison		Melphalan and Prednisone			
		(N=340)			(N=337)		
MedDRA System Organ Class	Total	Toxicity (Grade, n (%)	Total	Toxicity G	rade, n (%)	
Preferred Term	n (%)	3	≥4	n (%)	3	≥4	
Blood and Lymphatic System							
Disorders							
Thrombocytopenia	178 (52)	68 (20)	59 (17)	159 (47)	55 (16)	47 (14)	
Neutropenia	165 (49)	102 (30)	35 (10)	155 (46)	79 (23)	49 (15)	
Anemia	147 (43)	53 (16)	9 (3)	187 (55)	66 (20)	26 (8)	
Leukopenia	113 (33)	67 (20)	10 (3)	100 (30)	55 (16)	13 (4)	
Lymphopenia	83 (24)	49 (14)	18 (5)	58 (17)	30 (9)	7 (2)	
Gastrointestinal Disorders							
Nausea	164 (48)	14 (4)	0	94 (28)	1 (<1)	0	
Diarrhea	157 (46)	23 (7)	2 (1)	58 (17)	2 (1)	0	
Constipation	125 (37)	2 (1)	0	54 (16)	0	0	
Vomiting	112 (33)	14 (4)	0	55 (16)	2 (1)	0	
Abdominal Pain	49 (14)	7 (2)	0	22 (7)	1 (<1)	0	
Abdominal Pain Upper	40 (12)	1 (<1)	0	29 (9)	0	0	
Dyspepsia	39 (11)	0	0	23 (7)	0	0	
Nervous System Disorders							
Peripheral Neuropathy	159 (47)	43 (13)	2 (1)	18 (5)	0	0	
Neuralgia	121 (36)	28 (8)	2 (1)	5 (1)	1 (<1)	0	
Dizziness	56 (16)	7 (2)	0	37 (11)	1 (<1)	0	
Headache	49 (14)	2 (1)	0	35 (10)	4 (1)	0	
Paresthesia	45 (13)	6 (2)	0	15 (4)	0	0	
General Disorders and							
Administration Site Conditions							
Pyrexia	99 (29)	8 (2)	2 (1)	64 (19)	6 (2)	2 (1)	
Fatigue	98 (29)	23 (7)	2 (1)	86 (26)	7 (2)	0	
Asthenia	73 (21)	20 (6)	1 (<1)	60 (18)	9 (3)	0	
Edema Peripheral	68 (20)	2 (1)	0	34 (10)	0	0	
Infections and Infestations							
Pneumonia	56 (16)	16 (5)	13 (4)	36 (11)	13 (4)	9 (3)	
Herpes Zoster	45 (13)	11 (3)	0	14 (4)	6 (2)	0	
Bronchitis	44 (13)	4 (1)	0	27 (8)	4 (1)	0	
Nasopharyngitis	39 (11)	1 (<1)	0	27 (8)	0	0	

58 (17)	9 (3)	1 (<1)	62 (18)	11 (3)	1 (<1)
47 (14)	8 (2)	0	32 (9)	3 (1)	1 (<1)
37 (11)	7 (2)	1 (<1)	35 (10)	7 (2)	0
36 (11)	4 (1)	0	50 (15)	2 (1)	1 (<1)
77 (23)	9 (3)	1 (<1)	34 (10)	4 (1)	0
44 (13)	19 (6)	3 (1)	25 (7)	8 (2)	2 (1)
66 (19)	2 (1)	0	24 (7)	1 (<1)	0
35 (10)	3 (1)	0	18 (5)	0	0
71 (21)	0	0	45 (13)	2 (1)	0
50 (15)	11 (3)	2 (1)	44 (13)	5 (1)	4 (1)
69 (20)	1 (<1)	0	43 (13)	0	0
45 (13)	8 (2)	1 (<1)	25 (7)	2 (1)	0
41 (12)	4 (1)	3 (1)	10 (3)	2 (1)	2 (1)
	47 (14) 37 (11) 36 (11) 77 (23) 44 (13) 66 (19) 35 (10) 71 (21) 50 (15) 69 (20) 45 (13)	47 (14) 8 (2) 37 (11) 7 (2) 36 (11) 4 (1) 77 (23) 9 (3) 44 (13) 19 (6) 66 (19) 2 (1) 35 (10) 3 (1) 71 (21) 0 50 (15) 11 (3) 69 (20) 1 (<1) 45 (13) 8 (2)	47 (14) 8 (2) 0 37 (11) 7 (2) 1 (<1)	47 (14) 8 (2) 0 32 (9) 37 (11) 7 (2) 1 (<1)	47 (14) 8 (2) 0 32 (9) 3 (1) 37 (11) 7 (2) 1 (<1)

Relapsed Multiple Myeloma Randomized Study

Musculoskalatal and Connective

The safety data described below and in Table 6 reflect exposure to either VELCADE (n=331) or dexamethasone (n=332) in a study of patients with multiple myeloma. VELCADE was administered intravenously at doses of 1.3 mg/m² twice weekly for 2 out of 3 weeks (21 day cycle). After eight 21-day cycles patients continued therapy for three 35-day cycles on a weekly schedule. Duration of treatment was up to 11 cycles (9 months) with a median duration of 6 cycles (4.1 months). For inclusion in the trial, patients must have had measurable disease and 1 to 3 prior therapies. There was no upper age limit for entry. Creatinine clearance could be as low as 20 mL/min and bilirubin levels as high as 1.5 times the upper limit of normal. The overall frequency of adverse events was similar in men and women, and in patients <65 and ≥65 years of age. Most patients were Caucasian. [see Clinical Studies (14.1)]

Among the 331 VELCADE treated patients, the most commonly reported events overall were asthenic conditions (61%), diarrhea and nausea (each 57%), constipation (42%), peripheral neuropathy NEC (36%), vomiting, pyrexia, thrombocytopenia, and psychiatric disorders (each 35%), anorexia and appetite decreased (34%), paresthesia and dysesthesia (27%), anemia and headache (each 26%), and cough (21%). The most commonly reported adverse events reported among the 332 patients in the dexamethasone group were psychiatric disorders (49%), asthenic conditions (45%), insomnia (27%), anemia (22%), and diarrhea and lower respiratory/lung infections (each 21%). Fourteen percent (14%) of patients in the VELCADE treated arm experienced a Grade 4 adverse event; the most common toxicities were thrombocytopenia (4%),

- neutropenia (2%) and hypercalcemia (2%). Sixteen percent (16%) of dexamethasone treated
- patients experienced a Grade 4 adverse event; the most common toxicity was hyperglycemia
- 353 (2%).
- 354 Serious Adverse Events (SAEs) and Events Leading to Treatment Discontinuation in the
- 355 **Relapsed Multiple Myeloma Study**
- Serious adverse events are defined as any event, regardless of causality, that results in death, is
- life-threatening, requires hospitalization or prolongs a current hospitalization, results in a
- significant disability, or is deemed to be an important medical event. A total of 144 (44%)
- patients from the VELCADE treatment arm experienced an SAE during the study, as did 144
- 360 (43%) dexamethasone-treated patients. The most commonly reported SAEs in the VELCADE
- treatment arm were pyrexia (6%), diarrhea (5%), dyspnea and pneumonia (4%), and vomiting
- 362 (3%). In the dexamethasone treatment group, the most commonly reported SAEs were
- pneumonia (7%), pyrexia (4%), and hyperglycemia (3%).
- A total of 145 patients, including 84 (25%) of 331 patients in the VELCADE treatment group
- and 61 (18%) of 332 patients in the dexamethasone treatment group were discontinued from
- treatment due to adverse events assessed as drug-related by the investigators. Among the
- 331 VELCADE treated patients, the most commonly reported drug-related event leading to
- discontinuation was peripheral neuropathy (8%). Among the 332 patients in the dexamethasone
- group, the most commonly reported drug-related events leading to treatment discontinuation
- were psychotic disorder and hyperglycemia (2% each).
- Four deaths were considered to be VELCADE related in this relapsed multiple myeloma study: 1
- case each of cardiogenic shock, respiratory insufficiency, congestive heart failure and cardiac
- arrest. Four deaths were considered dexamethasone-related: 2 cases of sepsis, 1 case of
- bacterial meningitis, and 1 case of sudden death at home.
- 375 Most Commonly Reported Adverse Events in the Relapsed Multiple Myeloma Study
- The most common adverse events from the relapsed multiple myeloma study are shown in
- **Table 6**. All adverse events with incidence \ge 10% in the VELCADE arm are included.

			Treatmen	it Group		
	VELCA	ADE (n=331)	[n (%)]	Dexameth	asone (n=33	32) [n (%)]
	All	Grade 3	Grade 4	All	Grade 3	Grade 4
	Events	Events	Events	Events	Events	Events
Adverse Event	331 (100)	203 (61)	45 (14)	327 (98)	146 (44)	52 (16)
Asthenic conditions	201 (61)	39 (12)	1 (<1)	148 (45)	20 (6)	0
Diarrhea	190 (57)	24 (7)	0	69 (21)	6 (2)	0
Nausea	190 (57)	8 (2)	0	46 (14)	0	0
Constipation	140 (42)	7 (2)	0	49 (15)	4(1)	0
Peripheral neuropathy	120 (36)	24 (7)	2 (<1)	29 (9)	1 (<1)	1 (<1)
Vomiting	117 (35)	11 (3)	0	20 (6)	4(1)	0
Pyrexia	116 (35)	6 (2)	0	54 (16)	4(1)	1 (<1)
Thrombocytopenia	115 (35)	85 (26)	12 (4)	36 (11)	18 (5)	4(1)
Psychiatric disorders	117 (35)	9 (3)	2 (<1)	163 (49)	26 (8)	3 (<1)
Anorexia and	117 (33)	9 (3)	0	31 (9)	1 (<1)	0
appetite decreased						
Paresthesia and dysesthesia	91 (27)	6 (2)	0	38 (11)	1 (<1)	0
Anemia	87 (26)	31 (9)	2 (<1)	74 (22)	32 (10)	3 (<1)
Headache	85 (26)	3 (<1)	0	43 (13)	2 (<1)	0
Cough	70 (21)	2 (<1)	0	35 (11)	1 (<1)	0
Dyspnea	65 (20)	16 (5)	1 (<1)	58 (17)	9 (3)	2 (<1)
Neutropenia	62 (19)	40 (12)	8 (2)	5 (2)	4(1)	0
Rash	61 (18)	4(1)	0	20 (6)	0	0
Insomnia	60 (18)	1 (<1)	0	90 (27)	5 (2)	0
Abdominal pain	53 (16)	6 (2)	0	12 (4)	1 (<1)	0
Bone pain	52 (16)	12 (4)	0	50 (15)	9 (3)	0
Lower respiratory/ lung infections	48 (15)	12 (4)	2 (<1)	69 (21)	24 (7)	1 (<1)
Pain in limb	50 (15)	5 (2)	0	24 (7)	2 (<1)	0
Back pain	46 (14)	10 (3)	0	33 (10)	4(1)	0
Arthralgia	45 (14)	3 (<1)	0	35 (11)	5 (2)	0
Dizziness (excl. vertigo)	45 (14)	3 (<1)	0	34 (10)	0	0
Nasopharyngitis	45 (14)	1 (<1)	0	22 (7)	0	0
Herpes zoster	42 (13)	6 (2)	0	15 (5)	4(1)	1 (<1)
Muscle cramps	41 (12)	0 (2)	0	50 (15)	3 (<1)	0
Myalgia	39 (12)	1 (<1)	0	18 (5)	1 (<1)	0
Rigors	37 (11)	0	0	8 (2)	0	0
Edema lower limb	35 (11)	0	0	43 (13)	1 (<1)	0
Lacina lower fillio	33 (11)	U	U	73 (13)	1 (\1)	U

- 382 Safety Experience from the Phase 2 Open-Label Extension Study in Relapsed Multiple
- 383 *Myeloma*
- In the phase 2 extension study of 63 patients, no new cumulative or new long-term toxicities
- were observed with prolonged VELCADE treatment. These patients were treated for a total of
- 5.3 to 23 months, including time on VELCADE in the prior VELCADE study. [see Clinical
- 387 **Studies (14)**]
- Integrated Summary of Safety (Relapsed Multiple Myeloma and Mantle Cell Lymphoma)
- Safety data from phase 2 and 3 studies of single agent VELCADE 1.3 mg/m²/dose twice weekly
- for 2 weeks followed by a 10-day rest period in 1163 patients with previously treated multiple
- myeloma (N=1008) and previously treated mantle cell lymphoma (N=155) were integrated and
- tabulated. In these studies, the safety profile of VELCADE was similar in patients with multiple
- myeloma and mantle cell lymphoma. [see Clinical Studies (14)]
- In the integrated analysis, the most commonly reported adverse events were asthenic conditions
- (including fatigue, malaise, and weakness) (64%), nausea (55%), diarrhea (52%), constipation
- 396 (41%), peripheral neuropathy NEC (including peripheral sensory neuropathy and peripheral
- neuropathy aggravated) (39%), thrombocytopenia and appetite decreased (including anorexia)
- 398 (each 36%), pyrexia (34%), vomiting (33%), and anemia (29%). Twenty percent (20%) of
- patients experienced at least 1 episode of ≥Grade 4 toxicity, most commonly thrombocytopenia
- 400 (5%) and neutropenia (3%).
- Serious Adverse Events (SAEs) and Events Leading to Treatment Discontinuation in the
- 402 Integrated Summary of Safety
- A total of 50% of patients experienced SAEs during the studies. The most commonly reported
- SAEs included pneumonia (7%), pyrexia (6%), diarrhea (5%), vomiting (4%), and nausea,
- dehydration, dyspnea and thrombocytopenia (each 3%).
- Adverse events thought by the investigator to be drug-related and leading to discontinuation
- occurred in 22% of patients. The reasons for discontinuation included peripheral neuropathy
- 408 (8%), asthenic conditions (3%) and thrombocytopenia and diarrhea (each 2%).
- In total, 2% of the patients died and the cause of death was considered by the investigator to be
- 410 possibly related to study drug: including reports of cardiac arrest, congestive heart failure,
- 411 respiratory failure, renal failure, pneumonia and sepsis.
- 412 Most Commonly Reported Adverse Events in the Integrated Summary of Safety
- The most common adverse events are shown in Table 7. All adverse events occurring at $\geq 10\%$
- are included. In the absence of a randomized comparator arm, it is often not possible to
- distinguish between adverse events that are drug-caused and those that reflect the patient's
- 416 underlying disease. Please see the discussion of specific adverse reactions that follows.

	Mantl	le Cell				
	All Patients (N=1163) Multiple Myeloma (N=1008)			homa		
	All	≥Grade	All	≥Grade	All	≥Grade
Adverse Events	Events	3	Events	3	Events	3
Asthenic conditions	740 (64)	189 (16)	628 (62)	160 (16)	112 (72)	29 (19)
Nausea	640 (55)	43 (4)	572 (57)	39 (4)	68 (44)	4 (3)
Diarrhea	604 (52)	96 (8)	531 (53)	85 (8)	73 (47)	11 (7)
Constipation	481 (41)	26 (2)	404 (40)	22 (2)	77 (50)	4 (3)
Peripheral neuropathy	457 (39)	134 (12)	372 (37)	114 (11)	85 (55)	20 (13)
Thrombocytopenia	421 (36)	337 (29)	388 (38)	320 (32)	33 (21)	17 (11)
Appetite decreased	417 (36)	30 (3)	357 (35)	25 (2)	60 (39)	5 (3)
Pyrexia	401 (34)	36 (3)	371 (37)	34 (3)	30 (19)	2(1)
Vomiting	385 (33)	57 (5)	343 (34)	53 (5)	42 (27)	4 (3)
Anemia	333 (29)	124 (11)	306 (30)	120 (12)	27 (17)	4(3)
Edema	262 (23)	10 (<1)	218 (22)	6 (<1)	44 (28)	4(3)
Paresthesia and dysesthesia	254 (22)	16(1)	240 (24)	14 (1)	14 (9)	2(1)
Headache	253 (22)	17(1)	227 (23)	17 (2)	26 (17)	0
Dyspnea	244 (21)	59 (5)	209 (21)	52 (5)	35 (23)	7 (5)
Cough	232 (20)	5 (<1)	202 (20)	5 (<1)	30 (19)	0
Insomnia	232 (20)	7 (<1)	199 (20)	6 (<1)	33 (21)	1 (<1)
Rash	213 (18)	10 (<1)	170 (17)	6 (<1)	43 (28)	4(3)
Arthralgia	199 (17)	27 (2)	179 (17)	25 (2)	20 (13)	2(1)
Neutropenia	195 (17)	143 (12)	185 (18)	137 (14)	10 (6)	6 (4)
Dizziness (excluding	195 (17)	18 (2)	159 (16)	13 (1)	36 (23)	5 (3)
vertigo)	173 (17)	10 (2)	137 (10)	13 (1)	30 (23)	3 (3)
Pain in limb	179 (15)	36 (3)	172 (17)	36 (4)	7 (5)	0
Abdominal pain	170 (15)	30 (3)	146 (14)	22 (2)	24 (15)	8 (5)
Bone pain	166 (14)	37 (3)	163 (16)	37 (4)	3 (2)	0
Back pain	151 (13)	39 (3)	150 (15)	39 (4)	1 (<1)	0
Hypotension	147 (13)	37 (3)	124 (12)	32 (3)	23 (15)	5 (3)
Herpes zoster	145 (12)	22 (2)	131 (13)	21 (2)	14 (9)	1 (<1)
Nasopharyngitis	139 (12)	2 (<1)	126 (13)	2 (<1)	13 (8)	0
Upper respiratory tract infection	138 (12)	2 (<1)	114 (11)	1 (<1)	24 (15)	1 (<1)
Myalgia	136 (12)	9 (<1)	121 (12)	9 (<1)	15 (10)	0
Pneumonia	134 (12)	72 (6)	120 (12)	65 (6)	14 (9)	7 (5)
Muscle cramps	125 (11)	1 (<1)	118 (12)	1 (<1)	7 (5)	0
Dehydration Dehydration	120 (11)	40 (3)	109 (11)	33 (3)	11 (7)	7 (5)
Anxiety	118 (10)	6 (<1)	111 (11)	6 (<1)	7 (5)	0

- Description of Selected Adverse Events from the Phase 2 and 3 Relapsed Multiple Myeloma
- 422 and Phase 2 Mantle Cell Lymphoma Studies
- 423 Gastrointestinal Events
- 424 A total of 87% of patients experienced at least one GI disorder. The most common GI disorders
- included nausea, diarrhea, constipation, vomiting, and appetite decreased. Other GI disorders
- included dyspepsia and dysgeusia. Grade 3 GI events occurred in 18% of patients; Grade 4
- events were 1%. GI events were considered serious in 11% of patients. Five percent (5%) of
- patients discontinued due to a GI event. Nausea was reported more often in patients with
- multiple myeloma (57%) compared to patients with mantle cell lymphoma (44%). [see
- 430 Warnings and Precautions (5.7)

431 Thrombocytopenia

- Across the studies, VELCADE associated thrombocytopenia was characterized by a decrease in
- platelet count during the dosing period (days 1 to 11) and a return toward baseline during the 10-
- day rest period during each treatment cycle. Overall, thrombocytopenia was reported in 36% of
- patients. Thrombocytopenia was Grade 3 in 24%, ≥Grade 4 in 5%, and serious in 3% of
- patients, and the event resulted in VELCADE discontinuation in 2% of patients [see Warnings
- 437 and Precautions (5.8). Thrombocytopenia was reported more often in patients with multiple
- myeloma (38%) compared to patients with mantle cell lymphoma (21%). The incidence of
- 439 ≥Grade 3 thrombocytopenia also was higher in patients with multiple myeloma (32%) compared
- to patients with mantle cell lymphoma (11%). [see Warnings and Precautions (5.8)]

441 **Peripheral Neuropathy**

- Overall, peripheral neuropathy NEC occurred in 39% of patients. Peripheral neuropathy was
- Grade 3 for 11% of patients and Grade 4 for <1% of patients. Eight percent (8%) of patients
- discontinued VELCADE due to peripheral neuropathy. The incidence of peripheral neuropathy
- was higher among patients with mantle cell lymphoma (55%) compared to patients with multiple
- 446 myeloma (37%).
- In the relapsed multiple myeloma study, among the 87 patients who experienced ≥ Grade 2
- peripheral neuropathy, 51% had improved or resolved with a median of 3.5 months from first
- 449 onset.
- Among the patients with peripheral neuropathy in the phase 2 multiple myeloma studies that was
- Grade 2 and led to discontinuation or was ≥Grade 3, 73% (24 of 33) reported improvement or
- resolution following VELCADE dose adjustment, with a median time to improvement of one
- Grade or more from the last dose of VELCADE of 33 days. [see Warnings and Precautions
- **454 (5.2)**]

455 **Hypotension**

- 456 The incidence of hypotension (postural hypotension, orthostatic hypotension and hypotension
- NOS) was 13% in patients treated with VELCADE. Hypotension was Grade 1 or 2 in the
- majority of patients and Grade 3 in 3% and \geq Grade 4 in <1%. Three percent (3%) of patients
- had hypotension reported as an SAE, and 1% discontinued due to hypotension. The incidence of
- hypotension was similar in patients with multiple myeloma (12%) and those with mantle cell
- lymphoma (15%). In addition, 2% of patients experienced hypotension and had a syncopal
- event. Doses of antihypertensive medications may need to be adjusted in patients receiving
- VELCADE. [see Warnings and Precautions (5.3)]

- 464 Neutropenia
- Neutrophil counts decreased during the VELCADE dosing period (days 1 to 11) and returned
- 466 toward baseline during the 10-day rest period during each treatment cycle. Overall, neutropenia
- occurred in 17% of patients and was Grade 3 in 9% of patients and ≥Grade 4 in 3%.
- Neutropenia was reported as a serious event in <1% of patients and <1% of patients discontinued
- due to neutropenia. The incidence of neutropenia was higher in patients with multiple myeloma
- 470 (18%) compared to patients with mantle cell lymphoma (6%). The incidence of ≥Grade 3
- neutropenia also was higher in patients with multiple myeloma (14%) compared to patients with
- mantle cell lymphoma (4%). [see Warnings and Precautions (5.8)]
- 473 Asthenic conditions (Fatigue, Malaise, Weakness)
- Asthenic conditions were reported in 64% of patients. Asthenia was Grade 3 for 16% and
- 25 ≥Grade 4 in <1% of patients. Four percent (4%) of patients discontinued treatment due to
- asthenia. Asthenic conditions were reported in 62% of patients with multiple myeloma and 72%
- of patients with mantle cell lymphoma.
- 478 *Pyrexia*
- Pyrexia (>38°C) was reported as an adverse event for 34% of patients. The event was Grade 3 in
- 480 3% and ≥Grade 4 in <1%. Pyrexia was reported as a serious adverse event in 6% of patients and
- led to VELCADE discontinuation in <1% of patients. The incidence of pyrexia was higher
- among patients with multiple myeloma (37%) compared to patients with mantle cell lymphoma
- 483 (19%). The incidence of ≥Grade 3 pyrexia was 3% in patients with multiple myeloma and 1% in
- patients with mantle cell lymphoma.
- 485 **Herpes Virus Infection**
- Physicians should consider using antiviral prophylaxis in subjects being treated with VELCADE.
- In the randomized studies in previously untreated and relapsed multiple myeloma, herpes zoster
- reactivation was more common in subjects treated with VELCADE (13%) than in the control
- groups (4-5%). Herpes simplex was seen in 2-8% in subjects treated with VELCADE and 1-5%
- 490 in the control groups. In the previously untreated multiple myeloma study, herpes zoster virus
- reactivation in the VELCADE, melphalan and prednisone arm was less common in subjects
- receiving prophylactic antiviral therapy (3%) than in subjects who did not receive prophylactic
- antiviral therapy (17%). In the postmarketing experience, rare cases of herpes
- 494 meningoencephalitis and ophthalmic herpes have been reported.
- 495 Additional Adverse Events from Clinical Studies
- The following clinically important SAEs that are not described above have been reported in
- clinical trials in patients treated with VELCADE administered as monotherapy or in combination
- with other chemotherapeutics. These studies were conducted in patients with hematological
- 499 malignancies and in solid tumors.
- 500 Blood and lymphatic system disorders: Disseminated intravascular coagulation, lymphopenia,
- 501 leukopenia
- 502 Cardiac disorders: Angina pectoris, atrial fibrillation aggravated, atrial flutter, bradycardia,
- sinus arrest, cardiac amyloidosis, complete atrioventricular block, myocardial ischemia,
- myocardial infarction, pericarditis, pericardial effusion, Torsades de pointes, ventricular
- 505 tachycardia

- 507 Ear and labyrinth disorders: Hearing impaired, vertigo
- 508 Eye disorders: Diplopia and blurred vision, conjunctival infection, irritation
- 609 Gastrointestinal disorders: Ascites, dysphagia, fecal impaction, gastroenteritis, gastritis
- 510 hemorrhagic, hematemesis, hemorrhagic duodenitis, ileus paralytic, large intestinal obstruction,
- paralytic intestinal obstruction, peritonitis, small intestinal obstruction, large intestinal
- perforation, stomatitis, melena, pancreatitis acute, oral mucosal petechiae, gastroesophageal
- 513 reflux
- General disorders and administration site conditions: Injection site erythema, neuralgia,
- 515 injection site pain, irritation, phlebitis
- Hepatobiliary disorders: Cholestasis, hepatic hemorrhage, hyperbilirubinemia, portal vein
- 517 thrombosis, hepatitis, liver failure
- Immune system disorders: Anaphylactic reaction, drug hypersensitivity, immune complex
- mediated hypersensitivity, angioedema, laryngeal edema
- Infections and infestations: Aspergillosis, bacteremia, urinary tract infection, herpes viral
- infection, listeriosis, septic shock, toxoplasmosis, oral candidiasis, sinusitis, catheter related
- 522 infection
- Injury, poisoning and procedural complications: Catheter related complication, skeletal
- fracture, subdural hematoma
- 525 *Metabolism and nutrition disorders:* Hypocalcemia, hyperuricemia, hypokalemia,
- 526 hyperkalemia, hyponatremia, hypernatremia
- 527 Nervous system disorders: Ataxia, coma, dysarthria, dysautonomia, encephalopathy, cranial
- palsy, grand mal convulsion, hemorrhagic stroke, motor dysfunction, spinal cord compression,
- paralysis, postherpetic neuralgia, transient ischemic attack, reversible posterior
- leukoencephalopathy syndrome
- 531 **Psychiatric disorders:** Agitation, confusion, mental status change, psychotic disorder, suicidal
- 532 ideation
- Renal and urinary disorders: Calculus renal, bilateral hydronephrosis, bladder spasm,
- hematuria, hemorrhagic cystitis, urinary incontinence, urinary retention, renal failure (acute and
- chronic), glomerular nephritis proliferative
- 836 **Respiratory, thoracic and mediastinal disorders:** Acute respiratory distress syndrome,
- aspiration pneumonia, atelectasis, chronic obstructive airways disease exacerbated, dysphagia,
- dyspnea, dyspnea exertional, epistaxis, hemoptysis, hypoxia, lung infiltration, pleural effusion,
- 539 pneumonitis, respiratory distress, pulmonary hypertension
- 540 **Skin and subcutaneous tissue disorders:** Urticaria, face edema, rash (which may be pruritic),
- 541 leukocytoclastic vasculitis
- Vascular disorders: Cerebrovascular accident, cerebral hemorrhage, deep venous thrombosis,
- peripheral embolism, pulmonary embolism, pulmonary hypertension
- **6.2 Postmarketing Experience**
- The following adverse drug reactions have been identified from the worldwide post-marketing
- experience with VELCADE. Because these reactions are reported voluntarily from a population
- of uncertain size, it is not always possible to reliably estimate their frequency or establish a

- causal relationship to drug exposure: atrioventricular block complete, cardiac tamponade,
- ischemic colitis, encephalopathy, dysautonomia, deafness bilateral, disseminated intravascular
- coagulation, hepatitis, acute pancreatitis, acute diffuse infiltrative pulmonary disease, toxic
- epidermal necrolysis, herpes meningoencephalitis and ophthalmic herpes.

552 7 DRUG INTERACTIONS

- 7.1 **Ketoconazole:** Co-administration of ketoconazole, a potent CYP3A inhibitor, increased the
- exposure of bortezomib. [see Pharmacokinetics (12.3)] Therefore, patients should be closely
- monitored when given bortezomib in combination with potent CYP3A4 inhibitors (e.g.
- ketoconazole, ritonavir). [see Pharmacokinetics (12.3)]
- 7.2 Melphalan-Prednisone: Co-administration of melphalan-prednisone increased the exposure
- of bortezomib. However, this increase is unlikely to be clinically relevant. [see
- 559 *Pharmacokinetics* (12.3)]
- 7.3 Omeprazole: Co-administration of omeprazole, a potent inhibitor of CYP2C19, had no
- effect on the exposure of bortezomib. [see Pharmacokinetics (12.3)]
- 562 **7.4 Cytochrome P450:** Patients who are concomitantly receiving VELCADE and drugs that are
- inhibitors or inducers of cytochrome P450 3A4 should be closely monitored for either toxicities
- or reduced efficacy. [see Pharmacokinetics (12.3)]
- 565 **8 USE IN SPECIFIC POPULATIONS**
- 566 **8.1 Pregnancy**
- Pregnancy Category D [see Warnings and Precautions (5.1)]
- Bortezomib was not teratogenic in nonclinical developmental toxicity studies in rats and rabbits
- at the highest dose tested (0.075 mg/kg; 0.5 mg/m² in the rat and 0.05 mg/kg; 0.6 mg/m² in the
- rabbit) when administered during organogenesis. These dosages are approximately half the
- clinical dose of 1.3 mg/m² based on body surface area.
- Pregnant rabbits given bortezomib during organogenesis at a dose of 0.05mg/kg (0.6 mg/m²)
- experienced significant post-implantation loss and decreased number of live fetuses. Live
- fetuses from these litters also showed significant decreases in fetal weight. The dose is
- approximately 0.5 times the clinical dose of 1.3 mg/m² based on body surface area.
- 576 There are no adequate and well-controlled studies in pregnant women. If VELCADE is used
- during pregnancy, or if the patient becomes pregnant while receiving this drug, the patient should
- be apprised of the potential hazard to the fetus.
- 579 **8.3 Nursing Mothers**
- It is not known whether bortezomib is excreted in human milk. Because many drugs are
- excreted in human milk and because of the potential for serious adverse reactions in nursing
- infants from VELCADE, a decision should be made whether to discontinue nursing or to
- discontinue the drug, taking into account the importance of the drug to the mother.
- 584 **8.4 Pediatric Use**
- The safety and effectiveness of VELCADE in children have not been established.

586 **8.5 Geriatric Use**

- Of the 669 patients enrolled in the relapsed multiple myeloma study, 245 (37%) were 65 years of
- age or older: 125 (38%) on the VELCADE arm and 120 (36%) on the dexamethasone arm.
- Median time to progression and median duration of response for patients \geq 65 were longer on
- VELCADE compared to dexamethasone [5.5 mo versus 4.3 mo, and 8.0 mo versus 4.9 mo,
- respectively]. On the VELCADE arm, 40% (n=46) of evaluable patients aged ≥65 experienced
- response (CR+PR) versus 18% (n=21) on the dexamethasone arm. The incidence of Grade 3 and
- 4 events was 64%, 78% and 75% for VELCADE patients \leq 50, 51-64 and \geq 65 years old,
- respectively. [see Adverse Reactions (6.1); Clinical Studies (14)]
- No overall differences in safety or effectiveness were observed between patients \geq age 65 and
- younger patients receiving VELCADE; but greater sensitivity of some older individuals cannot
- 597 be ruled out.

598 **8.6 Patients with Renal Impairment**

- The pharmacokinetics of VELCADE are not influenced by the degree of renal impairment.
- Therefore, dosing adjustments of VELCADE are not necessary for patients with renal
- insufficiency. Since dialysis may reduce VELCADE concentrations, the drug should be
- administered after the dialysis procedure. For information concerning dosing of melphalan in
- patients with renal impairment see manufacturer's prescribing information. [see Clinical
- 604 *Pharmacology* (12.3)]

8.7 Patients with Hepatic Impairment

- No pharmacokinetic studies were conducted with bortezomib in patients with hepatic
- 607 impairment. [see Warnings and Precautions (5.10)]

8.8 Patients with Diabetes

- During clinical trials, hypoglycemia and hyperglycemia were reported in diabetic patients
- receiving oral hypoglycemics. Patients on oral antidiabetic agents receiving VELCADE
- treatment may require close monitoring of their blood glucose levels and adjustment of the dose
- of their antidiabetic medication.

10 OVERDOSAGE

- There is no known specific antidote for VELCADE overdosage [see Warnings and Precautions
- (5.3) and Dosage and Administration (2.5). In humans, fatal outcomes following the
- administration of more than twice the recommended therapeutic dose have been reported, which
- were associated with the acute onset of symptomatic hypotension and thrombocytopenia. In the
- event of an overdosage, the patient's vital signs should be monitored and appropriate supportive
- care given.

- Studies in monkeys and dogs showed that IV bortezomib doses as low as 2 times the
- recommended clinical dose on a mg/m² basis were associated with increases in heart rate,
- decreases in contractility, hypotension, and death. In dog studies, a slight increase in the
- corrected QT interval was observed at doses resulting in death. In monkeys, doses of 3.0 mg/m²
- and greater (approximately twice the recommended clinical dose) resulted in hypotension
- starting at 1 hour post-administration, with progression to death in 12 to 14 hours following drug
- 626 administration.

11 DESCRIPTION

627

- VELCADE® (bortezomib) for Injection is an antineoplastic agent available for intravenous
- 629 injection (IV) use only. Each single use vial contains 3.5 mg of bortezomib as a sterile
- 630 lyophilized powder. Inactive ingredient: 35 mg mannitol, USP.
- Bortezomib is a modified dipeptidyl boronic acid. The product is provided as a mannitol boronic
- ester which, in reconstituted form, consists of the mannitol ester in equilibrium with its
- 633 hydrolysis product, the monomeric boronic acid. The drug substance exists in its cyclic
- anhydride form as a trimeric boroxine.
- The chemical name for bortezomib, the monomeric boronic acid, is [(1R)-3-methyl-1-[[(2S)-1-
- 636 oxo-3-phenyl-2-[(pyrazinylcarbonyl) amino]propyl]amino]butyl] boronic acid.
- Bortezomib has the following chemical structure:

The molecular weight is 384.24. The molecular formula is $C_{19}H_{25}BN_4O_4$ The solubility of

bortezomib, as the monomeric boronic acid, in water is 3.3 to 3.8 mg/mL in a pH range of 2 to

641 6.5.

638

642643

653

660

12 CLINICAL PHARMACOLOGY

12.1 Mechanism of Action

- Bortezomib is a reversible inhibitor of the chymotrypsin-like activity of the 26S proteasome in
- mammalian cells. The 26S proteasome is a large protein complex that degrades ubiquitinated
- proteins. The ubiquitin-proteasome pathway plays an essential role in regulating the intracellular
- concentration of specific proteins, thereby maintaining homeostasis within cells. Inhibition of
- the 26S proteasome prevents this targeted proteolysis, which can affect multiple signaling
- cascades within the cell. This disruption of normal homeostatic mechanisms can lead to cell
- death. Experiments have demonstrated that bortezomib is cytotoxic to a variety of cancer cell
- 651 types *in vitro*. Bortezomib causes a delay in tumor growth *in vivo* in nonclinical tumor models.
- 652 including multiple myeloma.

12.2 Pharmacodynamics

- Following twice weekly administration of 1 mg/m² and 1.3 mg/m² bortezomib doses (n=12 per
- each dose level), the maximum inhibition of 20S proteasome activity (relative to baseline) in
- whole blood was observed 5 minutes after drug administration. Comparable maximum
- inhibition of 20S proteasome activity was observed between 1 and 1.3 mg/m² doses. Maximal
- inhibition ranged from 70% to 84% and from 73% to 83% for the 1 mg/m² and 1.3 mg/m² dose
- 659 regimens, respectively.

12.3 Pharmacokinetics

- Following intravenous administration of 1 mg/m² and 1.3 mg/m² doses to 24 patients with
- multiple myeloma (n=12, per each dose level), the mean maximum plasma concentrations of
- bortezomib (C_{max}) after the first dose (Day 1) were 57 and 112 ng/mL, respectively. In

- subsequent doses, when administered twice weekly, the mean maximum observed plasma
- concentrations ranged from 67 to 106 ng/mL for the 1 mg/m² dose and 89 to 120 ng/mL for the
- 1.3 mg/m² dose. The mean elimination half-life of bortezomib upon multiple dosing ranged
- from 40 to 193 hours after the 1 mg/m² dose and 76 to 108 hours after the 1.3mg/m² dose. The
- mean total body clearances was 102 and 112 L/h following the first dose for doses of 1 mg/m²
- and 1.3 mg/m², respectively, and ranged from 15 to 32 L/h following subsequent doses for doses
- of 1 and 1.3 mg/m², respectively.
- *Distribution*: The mean distribution volume of bortezomib ranged from approximately 498 to
- 1884 L/m² following single- or repeat-dose administration of 1 mg/m² or 1.3mg/m² to patients
- with multiple myeloma. This suggests bortezomib distributes widely to peripheral tissues. The
- 674 binding of bortezomib to human plasma proteins averaged 83% over the concentration range of
- 675 100 to 1000 ng/mL.
- 676 *Metabolism*: *In vitro* studies with human liver microsomes and human cDNA-expressed
- 677 cytochrome P450 isozymes indicate that bortezomib is primarily oxidatively metabolized via
- 678 cytochrome P450 enzymes 3A4, 2C19, and 1A2. Bortezomib metabolism by CYP 2D6 and 2C9
- enzymes is minor. The major metabolic pathway is deboronation to form 2 deboronated
- 680 metabolites that subsequently undergo hydroxylation to several metabolites. Deboronated
- bortezomib metabolites are inactive as 26S proteasome inhibitors. Pooled plasma data from 8
- patients at 10 min and 30 min after dosing indicate that the plasma levels of metabolites are low
- 683 compared to the parent drug.
- *Elimination:* The pathways of elimination of bortezomib have not been characterized in humans.
- 685 Age: Analyses of data after the first dose of Cycle 1 (Day 1) in 39 multiple myeloma patients
- who had received intravenous doses of 1 mg/m² and 1.3 mg/m² showed that both dose-
- normalized AUC and C_{max} tend to be less in younger patients. Patients < 65 years of age (n=26)
- had about 25% lower mean dose-normalized AUC and C_{max} than those \geq 65 years of age (n=13).
- 689 *Gender:* Mean dose-normalized AUC and C_{max} values were comparable between male (n=22)
- and female (n=17) patients after the first dose of Cycle 1 for the 1 and 1.3 mg/m² doses.
- Race: The effect of race on exposure to bortezomib could not be assessed as most of the patients
- 692 were Caucasian.
- 693 *Hepatic Impairment*: No pharmacokinetic studies were conducted with bortezomib in patients
- with hepatic impairment. [See Warnings and Precautions (5.10)]
- 695 **Renal Impairment**: A pharmacokinetic study was conducted in patients with various degrees of
- renal impairment who were classified according to their creatinine clearance values (CrCl) into
- the following groups: Normal (CrCl \geq 60 mL/min/1.73 m², N=12), Mild (CrCl=40-59)
- $mL/min/1.73 \text{ m}^2$, N=10), Moderate (CrCl=20-39 mL/min/1.73 m², N=9), and Severe (CrCl < 20
- 699 mL/min/1.73 m², N=3). A group of dialysis patients who were dosed after dialysis was also
- included in the study (N=8). Patients were administered intravenous doses of 0.7 to 1.3 mg/m²
- of bortezomib twice weekly. Exposure of bortezomib (dose-normalized AUC and C_{max}) was
- comparable among all the groups. [See Use in Specific Populations (8.6)]
- 703 *Pediatric*: There are no pharmacokinetic data in pediatric patients.
- 704 Effect of Ketoconazole: Co-administration of ketoconazole, a potent CYP3A inhibitor, showed a
- 705 35% increase in mean bortezomib AUC, based on data from 12 patients. [see Drug Interactions
- 706 **(7.1)**]

- 707 *Effect of Melphalan-Prednisone*: Co-administration of melphalan-prednisone on VELCADE
- showed a 17% increase in mean bortezomib AUC based on data from 21 patients. This increase
- is unlikely to be clinically relevant. [see Drug Interactions (7.2)]
- 710 Effect of Omeprazole: Co-administration of omeprazole, a potent inhibitor of CYP2C19, had no
- significant effect on the pharmacokinetics of bortezomib, based on data from 17 patients [see
- 712 *Drug Interactions* (7.3)].
- 713 *Cytochrome P450*: Bortezomib is a poor inhibitor of human liver microsome cytochrome P450
- 1A2, 2C9, 2D6, and 3A4, with IC_{50} values of $>30\mu M$ ($>11.5\mu g/mL$). Bortezomib may inhibit
- 2C19 activity (IC₅₀ = 18 μM, 6.9 μg/mL) and increase exposure to drugs that are substrates for
- this enzyme. Bortezomib did not induce the activities of cytochrome P450 3A4 and 1A2 in
- 717 primary cultured human hepatocytes. [see Drug Interactions (7.4)]

718 13 NONCLINICAL TOXICOLOGY

719 13.1 Carcinogenesis, Mutagenesis, Impairment of Fertility

- 720 Carcinogenicity studies have not been conducted with bortezomib.
- Bortezomib showed clastogenic activity (structural chromosomal aberrations) in the in vitro
- chromosomal aberration assay using Chinese hamster ovary cells. Bortezomib was not
- genotoxic when tested in the in vitro mutagenicity assay (Ames test) and in vivo micronucleus
- assay in mice.
- 725 Fertility studies with bortezomib were not performed but evaluation of reproductive tissues has
- been performed in the general toxicity studies. In the 6-month rat toxicity study, degenerative
- effects in the ovary were observed at doses $\ge 0.3 \text{ mg/m}^2$ (one-fourth of the recommended clinical
- dose), and degenerative changes in the testes occurred at 1.2 mg/m². VELCADE could have a
- 729 potential effect on either male or female fertility.

730 **13.2 Animal Toxicology**

- 731 Cardiovascular Toxicity: Studies in monkeys showed that administration of dosages
- approximately twice the recommended clinical dose resulted in heart rate elevations, followed by
- profound progressive hypotension, bradycardia, and death 12 to 14 hours post dose. Doses
- $\geq 1.2 \text{ mg/m}^2$ induced dose-proportional changes in cardiac parameters. Bortezomib has been
- shown to distribute to most tissues in the body, including the myocardium. In a repeated dosing
- toxicity study in the monkey, myocardial hemorrhage, inflammation, and necrosis were also
- observed.
- 738 Chronic Administration: In animal studies at a dose and schedule similar to that recommended
- for patients (twice weekly dosing for 2 weeks followed by 1-week rest), toxicities observed
- included severe anemia and thrombocytopenia, and gastrointestinal, neurological and lymphoid
- 741 system toxicities. Neurotoxic effects of bortezomib in animal studies included axonal swelling
- and degeneration in peripheral nerves, dorsal spinal roots, and tracts of the spinal cord.
- Additionally, multifocal hemorrhage and necrosis in the brain, eye, and heart were observed.

744 **14 CLINICAL STUDIES**

- 745 **14.1 Multiple Myeloma**
- Randomized, Open-Label Clinical Study in Patients with Previously Untreated Multiple
- 747 *Myeloma*:

- A prospective, international, randomized (1:1), open-label clinical study of 682 patients was
- conducted to determine whether VELCADE (1.3 mg/m²) in combination with melphalan
- 750 (9 mg/m²) and prednisone (60 mg/m²) resulted in improvement in time to progression (TTP)
- when compared to melphalan (9 mg/m²) and prednisone (60 mg/m²) in patients with previously
- untreated multiple myeloma. Treatment was administered for a maximum of 9 cycles
- (approximately 54 weeks) and was discontinued early for disease progression or unacceptable
- toxicity. Antiviral prophylaxis was recommended for patients on the VELCADE study arm.
- The median age of the patients in the study was 71 years (48;91), 50% were male, 88% were
- Caucasian and the median Karnofsky performance status score for the patients was 80 (60;100).
- Patients had IgG/IgA/Light chain myeloma in 63%/25%/8% instances, a median hemoglobin of
- 758 105 g/L (64;165), and a median platelet count of 221,500 /microliter (33,000;587,000).
- Efficacy results for the trial are presented in Table 8. Median follow-up was 16.3 months. At a
- pre-specified interim analysis, the primary endpoint, time to progression, was found to be
- significantly superior, and patients in the Melphalan and Prednisone arm were offered
- VELCADE, Melphalan and Prednisone treatment.

Table 8: Summary of Efficacy Analyses in the Previously Untreated Multiple Myeloma Study

	VELCADE,	
	Melphalan and	Melphalan and
	Prednisone	Prednisone
Efficacy Endpoint	n=344	n=338
Time to Progression –		
Events n (%)	101 (29)	152 (45)
Median ^a (95% CI)	20.7 mo	15.0 mo
Median (95% CI)	(17.6, 24.7)	(14.1, 17.9)
Hazard ratio ^b	0.	54
(95% CI)	(0.42	, 0.70)
p-value ^c	0.00	0002
Progression-free Survival		
Events n (%)	135 (39)	190 (56)
Median ^a (95% CI)	18.3 mo	14.0 mo
	(16.6, 21.7)	(11.1, 15.0)
Hazard ratio ^b	0.	61
(95% CI)	(0.49)	, 0.76)
p-value ^c	0.00	0001
Overall Survival		
Events (deaths) n (%)	45 (13)	76 (23)
Hazard ratio ^b	0.	61
(95% CI)	(0.42	, 0.88)
_p-value ^c	0.00	0782
Response Rate		
CR n (%)	102 (30)	12 (4)
PR ^d n (%)	136 (40)	103 (30)
nCR n (%)	5 (1)	0
$CR + PR^d n (\%)$	238 (69)	115 (34)
p-value ^e	<1	0-10

^a Kaplan-Meier estimate.

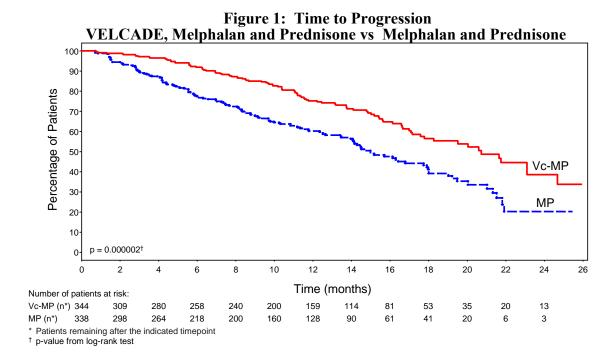
^b Hazard ratio estimate is based on a Cox proportional-hazard model adjusted for stratification factors: beta2-microglobulin, albumin, and region. A hazard ratio less than 1 indicates an advantage for VELCADE, Melphalan and Prednisone

^c p-value based on the stratified log-rank test adjusted for stratification factors: beta2-microglobulin, albumin, and region

^d EBMT criteria

^e p-value for Response Rate (CR + PR) from the Cochran-Mantel-Haenszel chi-square test adjusted for the stratification factors

TTP was statistically significantly longer on the VELCADE, Melphalan and Prednisone arm (see **Figure 1**).



Randomized, Clinical Study in Relapsed Multiple Myeloma

A prospective phase 3, international, randomized (1:1), stratified, open-label clinical study enrolling 669 patients was designed to determine whether VELCADE resulted in improvement in time to progression (TTP) compared to high-dose dexamethasone in patients with progressive multiple myeloma following 1 to 3 prior therapies. Patients considered to be refractory to prior high-dose dexamethasone were excluded as were those with baseline grade \geq 2 peripheral neuropathy or platelet counts <50,000/ μ L. A total of 627 patients were evaluable for response.

Stratification factors were based on the number of lines of prior therapy the patient had previously received (1 previous line versus more than 1 line of therapy), time of progression relative to prior treatment (progression during or within 6 months of stopping their most recent therapy versus relapse >6 months after receiving their most recent therapy), and screening β_2 -microglobulin levels (\leq 2.5 mg/L versus >2.5 mg/L).

Baseline patient and disease characteristics are summarized in **Table 9**.

Table 9: Summary of Baseline Patient and Disease Characteristics in the Relapsed Multiple Myeloma Study

	VELCADE	Dexamethasone
Patient Characteristics	N=333	N=336
Median age in years (range)	62.0 (33, 84)	61.0 (27, 86)
Gender: Male/female	56% / 44%	60% / 40%
Race: Caucasian/black/other	90% / 6% / 4%	88% / 7% / 5%
Karnofsky performance status score ≤70	13%	17%
Hemoglobin <100 g/L	32%	28%
Platelet count $<75 \times 10^9/L$	6%	4%
Disease Characteristics		
Type of myeloma (%): IgG/IgA/Light chain	60% / 23% / 12%	59% / 24% / 13%
Median β_2 -microglobulin (mg/L)	3.7	3.6
Median albumin (g/L)	39.0	39.0
Creatinine clearance ≤30 mL/min [n (%)]	17 (5%)	11 (3%)
Median Duration of Multiple Myeloma Since		
Diagnosis (Years)	3.5	3.1
Number of Prior Therapeutic Lines of Treatment		
Median	2	2
1 prior line	40%	35%
>1 prior line	60%	65%
Previous Therapy		
Any prior steroids, e.g., dexamethasone, VAD	98%	99%
Any prior anthracyclines, e.g., VAD, mitoxantrone	77%	76%
Any prior alkylating agents, e.g., MP, VBMCP	91%	92%
Any prior thalidomide therapy	48%	50%
Vinca alkaloids	74%	72%
Prior stem cell transplant/other high-dose therapy	67%	68%
Prior experimental or other types of therapy	3%	2%

Patients in the VELCADE treatment group were to receive eight 3-week treatment cycles followed by three 5-week treatment cycles of VELCADE. Patients achieving a CR were treated for 4 cycles beyond first evidence of CR. Within each 3-week treatment cycle, VELCADE 1.3 mg/m²/dose alone was administered by IV bolus twice weekly for 2 weeks on Days 1, 4, 8, and 11 followed by a 10-day rest period (Days 12 to 21). Within each 5-week treatment cycle, VELCADE 1.3 mg/m²/dose alone was administered by IV bolus once weekly for 4 weeks on Days 1, 8, 15, and 22 followed by a 13-day rest period (Days 23 to 35). [see Dosage and Administration(2.1)]

Patients in the dexamethasone treatment group were to receive four 5-week treatment cycles followed by five 4-week treatment cycles. Within each 5-week treatment cycle, dexamethasone 40 mg/day PO was administered once daily on Days 1 to 4, 9 to 12, and 17 to 20 followed by a 15-day rest period (Days 21-35). Within each 4-week treatment cycle, dexamethasone 40 mg/day PO was administered once daily on Days 1 to 4 followed by a 24-day rest period (Days 5 to 28). Patients with documented progressive disease on dexamethasone were offered VELCADE at a standard dose and schedule on a companion study. Following a preplanned

- interim analysis of time to progression, the dexamethasone arm was halted and all patients
- randomized to dexamethasone were offered VELCADE, regardless of disease status.
- In the VELCADE arm, 34% of patients received at least one VELCADE dose in all 8 of the
- 3-week cycles of therapy, and 13% received at least one dose in all 11 cycles. The average
- number of VELCADE doses during the study was 22, with a range of 1 to 44. In the
- dexamethasone arm, 40% of patients received at least one dose in all 4 of the 5-week treatment
- cycles of therapy, and 6% received at least one dose in all 9 cycles.
- The time to event analyses and response rates from the relapsed multiple myeloma study are
- presented in **Table 10**. Response and progression were assessed using the European Group for
- Blood and Marrow Transplantation (EBMT) criteria. Complete response (CR) required <5%
- plasma cells in the marrow, 100% reduction in M-protein, and a negative immunofixation test
- 822 (IF). Partial response (PR) requires $\geq 50\%$ reduction in serum myeloma protein and $\geq 90\%$
- reduction of urine myeloma protein on at least 2 occasions for a minimum of at least 6 weeks
- along with stable bone disease and normal calcium. Near complete response (nCR) was defined
- as meeting all the criteria for complete response including 100% reduction in M-protein by
- protein electrophoresis, however M-protein was still detectable by immunofixation (IF⁺).

		-	1 Prior Line of > 1 Prior Line of		r Line of	
	All Patie	ents	Therapy		Therapy	
	VELCADE	Dex	VELCADE		VELCADI	
Efficacy Endpoint	n=333	n=336	n=132	n=119	n=200	n=217
Time to Progression						
Events n (%)	147 (44)	196 (58)	55 (42)	64 (54)	92 (46)	132 (61)
	6.2 mo	3.5 mo	7.0 mo	5.6 mo	4.9 mo	2.9 mo
Median ^a	(4.9, 6.9)	(2.9,	(6.2, 8.8)	(3.4,	(4.2, 6.3)	(2.8,
(95% CI)		4.2)		6.3)		3.5)
Hazard ratio b	0.55		0.55		0.54	
(95% CI)	(0.44, 0.	69)	(0.38, 0.81)		(0.41, 0.72)	
p-value ^c	< 0.0001		0.0019		< 0.0001	
Overall Survival						
Events (deaths) n (%)	51 (15)	84 (25)	12 (9)	24 (20)	39 (20)	60 (28)
Hazard ratio b	0.57		0.39		0.65	
(95% CI)	(0.40, 0.81)		(0.19, 0.81)		(0.43, 0.97)	
p-value ^{c,d}	< 0.05		< 0.05		< 0.05	
Response Rate						
Population e n = 627	n=315	n=312	n=128	n=110	n=187	n=202
CR f n (%)	20 (6)	2 (<1)	8 (6)	2(2)	12 (6)	0 (0)
PR f n(%)	101 (32)	54 (17)	49 (38)	27 (25)	52 (28)	27 (13)
$nCR^{1,g} n(\%)$	21 (7)	3 (<1)	8 (6)	2(2)	13 (7)	1 (<1)
$CR + PR^{f} n (\%)$	121 (38)	56 (18)	57 (45)	29 (26)	64 (34)	27 (13)
p-value h	< 0.000)1	0.0035 <0.000		0001	

⁸²⁸ a Kaplan-Meier estimate.

b Hazard ratio is based on Cox proportional-hazard model with the treatment as single independent variable. A hazard ratio less than 1 indicates an advantage for VELCADE.

c p-value based on the stratified log-rank test including randomization stratification factors.

⁸³² d Precise p-value cannot be rendered.

^e Response population includes patients who had measurable disease at baseline and received at least 1 dose of study drug.

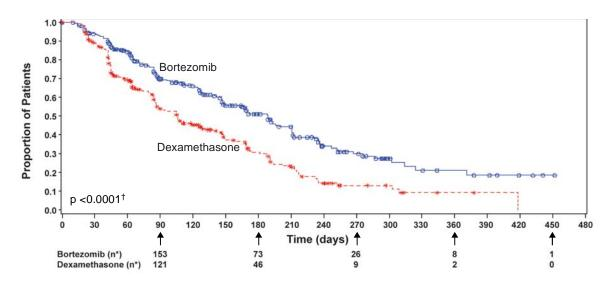
Fig. 1. 6 EBMT criteria 1; nCR meets all EBMT criteria for CR but has positive IF. Under EBMT criteria nCR is in the PR category.

^{837 &}lt;sup>g</sup> In 2 patients, the IF was unknown.

b p-value for Response Rate (CR + PR) from the Cochran-Mantel-Haenszel chi-square test adjusted for the stratification factors;

TTP was statistically significantly longer on the VELCADE arm (see Figure 2).

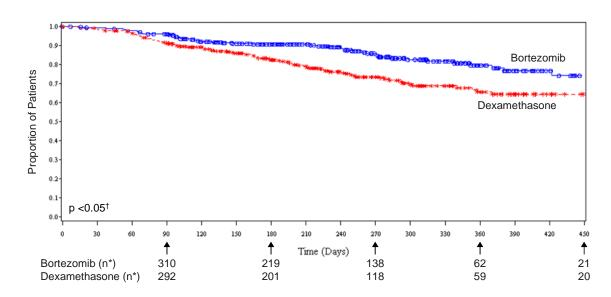
Figure 2: Time to Progression Bortezomib vs. Dexamethasone (relapsed multiple myeloma study)



^{*} Patients remaining after the indicated timepoint

As shown in **Figure 3** VELCADE had a significant survival advantage relative to dexamethasone (p<0.05). The median follow-up was 8.3 months.

Figure 3: Overall Survival Bortezomib vs. Dexamethasone (relapsed multiple myeloma study)



^{*} Patients remaining after the indicated timepoint

852

840

841

842

843844

845

846

847848

849

[†] p-value from log-rank test

[†] p-value from log-rank test

- For the 121 patients achieving a response (CR or PR) on the VELCADE arm, the median
- duration was 8.0 months (95% CI: 6.9, 11.5 months) compared to 5.6 months (95% CI: 4.8, 9.2
- months) for the 56 responders on the dexamethasone arm. The response rate was significantly
- higher on the VELCADE arm regardless of β_2 -microglobulin levels at baseline.

857 A Randomized Phase 2 Dose-Response Study in Relapsed Multiple Myeloma

- An open-label, multicenter study randomized 54 patients with multiple myeloma who had
- progressed or relapsed on or after front-line therapy to receive VELCADE 1 mg/m² or 1.3 mg/m²
- IV bolus twice weekly for 2 weeks on Days 1, 4, 8, and 11 followed by a 10-day rest period
- (Days 12 to 21). The median duration of time between diagnosis of multiple myeloma and first
- dose of VELCADE on this trial was 2.0 years, and patients had received a median of 1 prior line
- of treatment (median of 3 prior therapies). A single complete response was seen at each dose.
- 864 The overall response rates (CR + PR) were 30% (8/27) at 1 mg/m² and 38% (10/26) at 1.3
- mg/m^2 .

866

877

878

A Phase 2 Open-Label Extension Study in Relapsed Multiple Myeloma

- Patients from the two phase 2 studies who in the investigators' opinion would experience
- additional clinical benefit continued to receive VELCADE beyond 8 cycles on an extension
- study. Sixty-three (63) patients from the phase 2 multiple myeloma studies were enrolled and
- received a median of 7 additional cycles of VELCADE therapy for a total median of 14 cycles
- (range 7 to 32). The overall median dosing intensity was the same in both the parent protocol
- and extension study. Sixty-seven percent (67%) of patients initiated the extension study at the
- same or higher dose intensity at which they completed the parent protocol, and 89% of patients
- maintained the standard 3-week dosing schedule during the extension study. No new cumulative
- or new long-term toxicities were observed with prolonged VELCADE treatment. [see Adverse]
- **Reactions**(**6.1**)]

14.2 Mantle Cell Lymphoma

A Phase 2 Single-arm Clinical Study in Relapsed Mantle Cell Lymphoma After Prior Therapy

- The safety and efficacy of VELCADE in relapsed or refractory mantle cell lymphoma were
- evaluated in an open-label, single-arm, multicenter study of 155 patients with progressive disease
- who had received at least 1 prior therapy. The median age of the patients was 65 years (42, 89),
- 882 81% were male, and 92% were Caucasian. Of the total, 75% had one or more extra-nodal sites of
- disease, and 77% were stage 4. In 91% of the patients, prior therapy included all of the
- following: an anthracycline or mitoxantrone, cyclophosphamide, and rituximab. A total of thirty
- seven percent (37%) of patients were refractory to their last prior therapy. An IV bolus injection
- of VELCADE 1.3 mg/m²/dose was administered twice weekly for 2 weeks on Days 1, 4, 8, and
- 11 followed by a 10-day rest period (Days 12 to 21) for a maximum of 17 treatment cycles.
- Patients achieving a CR or CRu were treated for 4 cycles beyond first evidence of CR or CRu.
- The study employed dose modifications for toxicity. [see Dosage and Administration (2.4)]
- Responses to VELCADE are shown in Table 11. Response rates to VELCADE were determined
- according to the International Workshop Response Criteria (IWRC)² based on independent
- radiologic review of CT scans. The median number of cycles administered across all patients
- was 4; in responding patients the median number of cycles was 8. The median time to response
- was 40 days (range 31 to 204 days). The median duration of follow-up was more than 13
- months.

Table 11: Response Outcomes in a Phase 2 Mantle Cell Lymphoma Study

Response Analyses (N = 155)	N (%)	95% CI
Overall Response Rate (IWRC) (CR + CRu + PR)	48 (31)	(24, 39)
Complete Response (CR + CRu)	12 (8)	(4, 13)
CR	10 (6)	(3, 12)
CRu	2(1)	(0, 5)
Partial Response (PR)	36 (23)	(17, 31)
Duration of Response	Median	95% CI
CR + CRu + PR (N = 48)	9.3 months	(5.4, 13.8)
CR + CRu (N = 12)	15.4 months	(13.4, 15.4)
PR (N=36)	6.1 months	(4.2, 9.3)

898 15 REFERENCES

- 1. Bladé J, Samson D, Reece D, Apperley J, Bjorkstrand B, Gahrton G et al. Criteria for
- evaluating disease response and progression in patients with multiple myeloma treated by high-
- dose therapy and haematopoietic stem cell transplantation. Myeloma Subcommittee of the
- EBMT. European Group for Blood and Marrow Transplant. British Journal of Haematology
- 903 1998;102(5):1115-1123.
- 2. Cheson BD, Horning SJ, Coiffier B, Shipp MA, Fisher RI, Connors JM et al. Report of an
- international workshop to standardize response criteria for non-Hodgkin's lymphomas. NCI
- Sponsored International Working Group. *Journal of Clinical Oncology* 1999; 17 (4):1244.
- 3. Preventing Occupational Exposures to Antineoplastic and Other Hazardous Drugs in Health
- 908 Care Settings. NIOSH Alert 2004-165.
- 4. OSHA Technical Manual, TED 1-0.15A, Section VI: Chapter 2. Controlling Occupational
- 910 Exposure to Hazardous Drugs. OSHA,
- 911 1999.http://www.osha.gov/dts/osta/otm/otm_vi/otm_vi_2.html.
- 5. American Society of Health-System Pharmacists. ASHP guidelines on handling hazardous
- 913 drugs. *Am J Health-Syst Pharm.* 2006;63:1172-1193.
- 6. Polovich, M., White, J. M., & Kelleher, L.O. (eds.) 2005. Chemotherapy and biotherapy
- guidelines and recommendations for practice (2nd. ed.) Pittsburgh, PA: Oncology Nursing
- 916 Society.

917

918

16 HOW SUPPLIED/STORAGE AND HANDLING

- VELCADE® (bortezomib) for Injection is supplied as individually cartoned 10 mL vials
- ontaining 3.5 mg of bortezomib as a white to off-white cake or powder.
- 921 NDC 63020-049-01
- 922 3.5 mg single use vial
- Unopened vials may be stored at controlled room temperature 25°C (77°F); excursions permitted
- 924 from 15 to 30°C (59 to 86°F) [see USP Controlled Room Temperature]. Retain in original
- package to protect from light.
- Consider handling and disposal of VELCADE according to guidelines issued for cytotoxic
- drugs, including the use of gloves and other protective clothing to prevent skin contact³⁻⁶.

928

929 Caution: R_x only

930 U.S. Patents: 5,780,454; 6,083,903; 6,297,217 B1; 6,617,317 B1; 6,713, 446 B2; 6,958,319 B2

- 931 Distributed and Marketed by:
- 932 Millennium Pharmaceuticals, Inc.
- 933 40 Landsdowne Street
- 934 Cambridge, MA 02139

935 MILLENNIUM®

- VELCADE, /// and MILLENNIUM are registered trademarks of Millennium
- 937 Pharmaceuticals, Inc.
- 938 ©2008 Millennium Pharmaceuticals, Inc. All rights reserved. Printed in USA.
- 939 Issued June 2008
- 940 Rev 8:

941	
942	17 PATIENT COUNSELING INFORMATION
943	Physicians are advised to discuss the following with patients prior to treatment with VELCADE:
944 945 946	Ability to Drive or Operate Machinery or Impairment of Mental Ability : VELCADE may cause fatigue, dizziness, syncope, orthostatic/postural hypotension. Patients should be advised not to drive or operate machinery if they experience any of these symptoms.
947 948 949 950	Dehydration/Hypotension: Since patients receiving VELCADE therapy may experience vomiting and/or diarrhea, patients should be advised regarding appropriate measures to avoid dehydration. Patients should be instructed to seek medical advice if they experience symptoms of dizziness, light headedness or fainting spells.
951 952 953 954 955 956	Pregnancy/Nursing: Patients should be advised to use effective contraceptive measures to prevent pregnancy during treatment with VELCADE. If a patient becomes pregnant during treatment she should be instructed to inform her physician immediately. Patients should also be advised not to take VELCADE treatment while pregnant or breast-feeding. If a patient wishes to restart breastfeeding after treatment, she should be advised to discuss the appropriate timing with her physician.
957 958	Concomitant Medications: Patients should be advised to speak with their physician about any other medication they are currently taking.
959 960	Diabetic Patients: Patients should be advised to check their blood sugar frequently if using an oral antidiabetic medication and notify their physician of any changes in blood sugar level.
961 962 963	Peripheral Neuropathy: Patients should be advised to contact their physician if they experience new or worsening symptoms of peripheral neuropathy such as tingling, numbness, pain, a burning feeling in the feet or hands, or weakness in the arms or legs.
964 965 966 967	Other: Patients should be instructed to contact their physician if they develop a rash, experience shortness of breath, cough, or swelling of the feet, ankles, or legs, convulsion, persistent headache, reduced eyesight, an increase in blood pressure or blurred vision.
968	Millennium Pharmaceuticals, Inc.
969 970 971	40 Landsdowne Street Cambridge, MA 02139
972 973 974	VELCADE, AND and MILLENNIUM are registered trademarks of Millennium Pharmaceuticals, Inc.
975 976 977	©2008 Millennium Pharmaceuticals, Inc. All rights reserved. Printed in USA.

Rev 8

Issued June 2008