MONTANA 2008 Partnership Booklet

Dear Montana Business Taxpayer:

REVENUE

Your Montana Department of Revenue is committed to providing the best possible tax services to the citizens and businesses of our great state. We promise to do the best we can

- to provide you with the most accurate and timely assistance to help your business file its tax returns, and
- to ensure that all citizens and businesses pay their fair share of Montana taxes—no more and no less.

We strongly encourage you to file electronically if possible. You can now e-file your Montana partnership tax return, as part of the joint federal/state electronic filing program. Please visit our website at mt.gov/revenue for more details and a listing of approved software vendors. If your tax professional is an Authorized E-file Provider, he or she can submit both your federal and state tax returns electronically.

We thank you for filing and paying Montana taxes. By paying taxes, your business supports public services that help make Montana a great place to live, work and conduct commerce. Inside this booklet you'll find charts that show how your tax dollars contribute to Montana's quality of life through education at all levels, modern infrastructure, public order, community health and safety, and other important public services. We also recognize that businesses like yours help make Montana a great state through your support for a wide range of community projects and services, both public and private.

Finally, we continue to work for you. Please let us know how we are doing—so that we can do an even better job for you—by completing the improvement survey attached to the instruction booklet. For your convenience, it is addressed with postage paid. In addition, you may contact us with any questions or requests by sending an email message to DORFormsDesignTeam@ mt.gov or by calling us toll free at (866) 859-2254 (in Helena 444-6900).

Thank you for helping make our tax system work for all Montanans and for all the businesses that participate in our economy!

Sincerely,

Dan Bucks, Director Montana Department of Revenue

Important Numbers

Tax Questions and Assistance	. toll free (866) 859-2254 (in Helena, 444-6900)
Forms Request	. toll free (866) 859-2254 (in Helena, 444-6900)
For the Hearing Impaired	. (406) 444-2830
Fax	. (406) 444-6642

Table of Contents		Page
General:		-
Instructions		1-14
Forms includ	led in this booklet:	
PR-1	Montana Partnership Information and Composite Tax Return	Form pages 1-2
Schedule I	Multi-State Partnership Apportionment Factors	Form page 3
Schedule II	Montana Partnership Tax Credits	Form page 4
Schedule III	Montana Partnership Information	Form page 5
Schedule IV	Montana Partnership Composite Income Tax Schedule	Form page 6
Schedule V	Pass-Through Entity Withholding Payment Schedule	Form page 7
Schedule VI	Reporting of Special Transactions	Form page 8
Listed below are addit	tional forms that are not included in this booklet that we may require	e vou to file with vour Montana

Listed below are additional forms that are not included in this booklet that we may require you to file with your Montana Form PR-1:

PT-WH	2008 Backup Withholding Statement
PT-AGR	Montana Pass-Through Entity Owner Tax Agreement

PT-STM Montana Second Tier Pass-Through Entity Owner Statement

You may download the forms and instructions from *mt.gov/revenue*. To request paper forms and instructions, please call us toll free at (866) 859-2254 (in Helena, 444-6900), e-mail us at *dorforms@mt.gov* or write us at Montana Department of Revenue, PO Box 5805, Helena, Montana 59604-5805.

Fiscal Year Filers - Please Note:

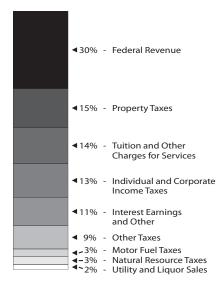
This booklet contains your Montana Partnership Information and Composite Return forms for the tax year beginning in 2008. Retain it for your 2008 filing purposes.

Your Tax Dollars at Work

The table to the right shows where your individual and corporate income tax dollars (about 13% of total state and local revenues) were spent in 2007. For the charts below, the left chart shows the sources of revenue for both state and local governments in Montana for 2006, the most recent year for which totals are compiled. The right chart shows state and local spending.

What are Montana's Public Revenues?

Total Montana State and Local Revenue, Fiscal Year Ending 2006

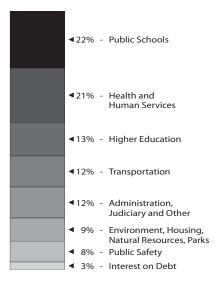


Where Your Income Tax Dollar Goes

Education	49%
Health and Human Services	20%
Public Safety and Corrections	11%
Transfers to Local Governments	6%
General Government Operations	9%
Other	5%
Total Spending	100%

Where Do Your Public Dollars Go?

Total State and Local Spending in Montana, Fiscal Year Ending 2006



What's New for 2008

Electronic Filing Now Available – Did you know that you can now electronically file your Montana Form PR-1? Montana participates in the joint federal/state electronic filing program. Please visit our website at mt.gov/revenue for more details and a listing of approved software vendors. Tax professionals who are Authorized E-file Providers can submit both your federal and state tax return at the same time.



Montana Mineral Royalty Tax Withholding – Effective January 1, 2008, royalty payments made to owners of Montana mineral rights are subject to state income tax withholding if applicable thresholds are met. For those eligible nonresident partners who elect to participate in a composite filing, the mineral royalty tax withholding will be applied against the composite tax. Resident partners will report their share of the withholding on their income tax return. Please see page 5 for additional information.

Temporary Emergency Lodging Credit – For tax years beginning on or after January 1, 2008, a refundable tax credit is available for licensed establishments that provide short-term emergency lodging under the Temporary Emergency Lodging Program. The program helps provide lodging for individuals or families who have been displaced from their residence and have been referred to the establishment by a charitable organization approved by the Montana Department of Public Health and Human Services. The credit is equal to \$30 for each day of lodging provided in Montana, and is limited to five nights' lodging for each individual. Please see page 11 for additional information.

Extension of Time to File – The extension of time available to file the Montana Form PR-1 is now five months instead of six months. This change is based on Internal Revenue Service regulations that reduced the extension of time to file Form 1065, U.S. Return of Partnership Income. This is effective for extension requests with respect to tax returns due on or after January 1, 2009 and applies to business entities that have a tax year ending on or after September 30, 2008. This does not change the process for requesting an extension of time to file.

Economic Stimulus Act of 2008 – This federal act provided a significant tax incentive for businesses to make capital investments by adding a special 50% depreciation allowance for qualifying purchases. This special "bonus depreciation" allowance is available to all businesses and applies to most types of tangible personal property and computer software acquired and placed in service after December 31, 2007, and before January 1, 2009. The Montana tax provisions, with respect to the additional 50% special depreciation allowance for qualified property, incorporate Section 167, IRC. Therefore, the special depreciation allowance on federal Form 4562 is an allowable deduction in determining the ordinary income or loss for Montana.

Please Note As Well...

Interest on Unpaid Income Tax Liabilities – The current interest rate of 8% for individual income tax and composite income tax will continue to be in effect through December 31, 2009. Under Montana law, the daily accrual interest rate for all unpaid income taxes depends on the rate set by the Internal Revenue Service and may fluctuate each year, but will not be less than 8%.

Schedule III Montana Partner Information – Based on your comments, we have revised Schedule III to separate the resident partner information from the nonresident partner information.

General Information

Who Has to File Form PR-1?

A partnership that is engaged in business in Montana and has Montana source income has to file an annual Montana Partnership Information Tax Return (Form PR-1). When you file Form PR-1, please attach a complete copy of your federal Form 1065, including all federal Schedule K-1(s).

Tax Year or Accounting Method Covered by the Tax Return

The 2008 Form PR-1 must be filed for the calendar year 2008, or the fiscal year beginning in 2008. If the tax return is for a fiscal year or a short tax year (less than 12 months) enter the taxable year in the space at the top of Form PR-1.

The taxable year and accounting method for Montana must be the same as the year and accounting method used for federal income tax purposes. If the partnership changes its federal taxable year or accounting method, it must change its Montana taxable year and accounting method accordingly. A copy of the approval from the Internal Revenue Service to change your accounting period or method must accompany the first tax return that reflects the change.

Check the box "Final Return" on Form PR-1, page 1 if the partnership ceased to exist during the 2008 tax year.

What Forms Have to be Filed?

Montana Resident Partners

If the ownership of the partnership consists only of Montana resident partners, you are required to complete Form PR-1, pages 1 and 2; Schedule II, Montana Partnership Tax Credits, if applicable; Schedule III, Montana Partnership Information; and Schedule VI, Reporting of Special Transactions, if applicable. We cannot accept copies of federal Schedule K-1 in place of a completed Schedule III. If Schedule III is not completed, we will return Form PR-1 for you to complete.

Nonresident Partners

Additional filing requirements are listed below for those partnerships that have a partner who is a nonresident individual, a foreign C corporation or a pass-through entity at any time during the tax year. A nonresident individual is a person who did not consider Montana as home at any time during the tax year even though they may have lived and worked in Montana temporarily during the tax year. A foreign C corporation is a C corporation that is not engaged in or doing business in Montana. A pass-through entity is an S corporation, partnership, or disregarded entity. These filing requirements are:

- Form PT-AGR (Montana Pass-Through Entity Owner Tax Agreement) is executed by the nonresident individual or foreign C corporation that agrees to timely file a Montana tax return, pay all taxes and be subject to personal jurisdiction of Montana. The partnership is not required to attach a new Form PT-AGR each year, but it has to attach currently effective agreements for each new nonresident partner. It also needs to retain these agreements along with its tax records.
- Schedule IV (Montana Partnership Composite Income Tax Schedule) is completed for eligible partners who have elected to participate in a composite filing.
- Schedule V (Pass-Through Entity Backup Withholding Schedule) is completed for a partner who is not participating in the partnership's composite tax return or who has not provided the partnership with a signed Form PT-AGR.

A partnership that has a partner who is a pass-through entity (partnership, S corporation, or disregarded entity) that itself has a nonresident individual, foreign C corporation or another pass-through entity as an owner at any time during the tax year has to include with its filing:

> • Form PT-STM (Montana Second Tier Pass-Through Entity Owner Statement) is executed by the second tier pass-through entity that identifies the owners of the second tier pass-through entity and establishes that its Montana source income will be fully accounted for in Montana individual or corporation tax returns that are filed by the owners of the second tier pass-through entity.

We require Form PT-STM to be filed each year that the partnership has a partner that is a pass-through entity that has as an owner, a nonresident individual, pass-through entity or foreign C corporation.

2008 Montana Form PR-1 Instructions

Montana Source Income

Montana source income includes the separately and nonseparately stated income, gain, loss, deduction or credit, or items of income, gain, loss, deduction or credit that you have derived from a trade, business, occupation or profession carried on in Montana or that was derived from the sale or other transfer, or the rental, lease, or other commercial exploitation of property located in Montana.

A partnership doing business only in Montana will source 100% of its income to Montana.

A partnership is requested to ensure that its nonresident partners file a Montana income tax return to report their share of Montana source income earned by the partnership. This is accomplished in one of three ways:

- File a composite return (Form PR-1, Schedule IV) on behalf of the nonresident members. Please see 15-30-1112, MCA.
- Provide a completed Form PT-AGR (Montana Pass-Through Entity Owner Tax Agreement) for each nonresident partner establishing that he/ she will timely file a Montana tax return, pay all taxes and be subject to the personal jurisdiction of Montana. Please see 15-30-1113, MCA, or
- Withhold income tax (Form PR-1, Schedule V) for each nonresident partner who has not met one of the other filing requirements. Please see 15-30-1113, MCA.

Apportionment of Income

A partnership doing business in more than one state must apportion its income to any states in which the entity is doing business. This ensures income is reported to the state in which the income is earned and taxable.

Montana source income apportioned under the Multistate Tax Compact is computed using three factors: the property factor, the payroll factor and the sales factor. Business income is apportioned using the three factors. Nonbusiness income is directly allocated to the appropriate state. Complete and attach Schedule I of the return if you use this three factor apportionment method.

Allocation of Income

A partnership doing business in more than one state must determine nonbusiness income allocated to Montana and outside Montana. All income that arises from the conduct of the trade or business operations of a partnership is business income.

Nonbusiness income means all income other than business income and will be narrowly construed. Intangible income must be properly classified and based upon factual evidence. The burden of proof is on the partnership to justify the manner in which the income is claimed on the return. Interest income is business income where the intangible, with respect to which the interest was received, arises out of, or was created in the regular course of, the taxpayer's trade or business operations.

Dividends are business income where the stock, with respect to which the dividends are received, arises out of, or was acquired in the regular course of, the taxpayer's trade or business operations. Because of the regularity with which most noncorporate taxpayers engage in investment activities, income arising from the ownership, sale or other disposition of investments is presumptively business income.

Gain or loss from the sale, exchange or other disposition of real, tangible or intangible personal property constitutes business income if the property, while owned by the taxpayer, was used in the taxpayer's trade or business.

Rental income from real and tangible property is business income if the property, with respect to which the rental income was received, is used in the taxpayer's trade or business or includable in the property factor.

Composite Tax Returns

A partnership may file a composite tax return on Form PR-1, Schedule IV, for its nonresident partners as a simplified way of paying the income tax owed by those taxpayers. This replaces the preparation of a separate Montana income tax return for each taxpayer. Each nonresident partner may elect to be included or excluded from the composite filing. The tax paid will range from 1% to 6.9% of the Montana taxable income.

Taxpayers should not be included in a composite return if they have other Montana source income that will require the filing of a separate Montana income tax return.

Nonresident partners who are eligible for inclusion in a composite return must elect whether to be included in such return. This election is an agreement between the taxpayer and the pass-through entity and can be done in any manner the parties agree upon. A written or signed agreement is not required.

A nonresident partner who elects not to be included in the composite tax return can complete Form PT-AGR (Montana Pass-Through Entity Owner Tax Agreement). This establishes that the taxpayer is required to file a Montana income tax return, will report the Montana source income and pay any Montana tax due, and will be subject to Montana Department of Revenue enforcement and collection procedures. The form is executed by the nonresident partner and returned to the partnership. The partnership needs to retain these agreements along with its tax records. The partnership is not required to attach a new Form PT-AGR each year, but is required to attach currently effective agreements for each new nonresident partner. The Montana filing period is the same as your federal filing period. For a calendar year partnership, Form PR-1 is due on or before April 15 following the close of the taxable year. For a fiscal year partnership, Form PR-1 is due on or before the 15th day of the 4th month following the close of the tax year. If the due date falls on a weekend or a holiday, the tax return is due on the next business day.

Extension of Time to File

For partnership returns due on or after January 1, 2009, the automatic extension is now five months instead of six months. This extends the time for filing Form PR-1 with its supporting schedules, and Forms PT-AGR and PT-STM, if applicable.

You must check the extension indicator box on Form PR-1, page 2, and attach a copy of your federal extension Form 7004 to your completed Montana income tax return. Do not send copies of the federal extension prior to filing your tax return.

Important: An extension of time to file is NOT an extension to pay. If you do not pay the amount of tax due by the original due date, you will owe interest and penalties on any balance due.

Where to File

NEW Electronic filing now available: Montana participates in the joint federal/state electronic filing program. Please visit our website at *mt.gov/revenue* for more details and a listing of approved software vendors. Tax professionals who are Authorized E-file Providers can submit both your federal and state tax return at the same time.

If you file electronically, you do not have to mail any paper copies of your return. When you file electronically, you represent that you have kept all documents required as your tax record and will provide copies to the department if we ask for them. The act of completing and filing electronically is considered an authorized signature.

If you choose not to file electronically, please mail your Partnership Information and Composite Tax Return to:

Montana Department of Revenue PO Box 8021 Helena, MT 59604-8021

Who Has to Sign the Tax Return?

Form PR-1 has to be signed and dated by a general partner or limited liability company member. Form PR-1 is not considered to be complete unless it is signed. Unsigned tax forms may be returned to you for completion. If your partnership has an outside accounting firm or an individual prepare Form PR-1, the name, address and telephone number of the tax preparer has to be included on your tax return.

Tax Preparer Contact Box

You can authorize the department to discuss your Form PR-1 tax return with your tax preparer by checking the "Yes" box at the bottom of page 2 below the signature block on the tax return. If you check this box, we may contact your tax preparer or you for additional information for this year only. It does not authorize us to discuss another tax return or tax issue with your preparer. We will inform you, not your tax preparer, if any formal tax adjustments are made.

Amended Tax Return

If you discover that your income tax return was incorrect, you have five years from the due date of the original tax return to file an amended Montana partnership tax return and to correct any mistake on your previous tax return. Use Form PR-1 to amend an original tax return. Check the box at the top of the tax return that this represents an amended filing and check one or more of the boxes below indicating the reason(s) for amending your tax return. Attach the applicable forms and statements that will explain all of your adjustments in detail. Complete the entire Form PR-1 and its applicable schedules using the corrected amounts. If your amended tax return results in a change to income or a change in the distribution of any income or other information provided to any partner, you will also need to file an amended federal Schedule K-1 along with your amended Form PR-1. You will need to give a copy of the amended tax return to each partner.

Please Note: If you file an amended tax return that reflects an increased tax liability, you may have the late payment penalty waived. In order to request the waiver, simply check the "Amended Return" box on the tax form and pay the tax and applicable interest in full. By checking this box, you are requesting a waiver of the late payment penalty.

If the Internal Revenue Service changes or makes corrections to your federal Form 1065 or if your partnership amends its federal tax return, you must file an amended Form PR-1 within 90 days of receiving the Internal Revenue Service's notification of the corrections made to your federal Form 1065 or filing your amended federal tax return.

Net Operating Losses

Losses are passed through to the individual partners and are not available for carry forward or carry back on Form PR-1.

Form PR-1 Instructions

Lines 1 through 11 – Enter the amounts reported on your federal Form 1065, Schedule K, Partners' Distributive Share Items, lines 1 through 11.

Line 6 – Ordinary Dividends. Enter the total amount of ordinary dividends that you reported on your federal Form 1065, Schedule K, line 6a. Montana taxes dividends as ordinary income and does not recognize the federal qualified dividend tax rate.

Lines 13 and 14 – Enter the amount of deductions that you reported on your federal Form 1065, Schedule K, lines 12 and 13, Partners' Distributive Share Items.

Line 16 – Partnerships' Distributive Share of Montana Additions to Income. To compute Montana income taxable to partners, certain items have to be added to income. A detailed schedule is required to be attached to the tax return.

- 16a. State, county, and municipal interest and dividends not taxable under the Internal Revenue Code are added when computing Montana income taxable to partners. Interest and dividends from Montana bonds are not taxable.
- 16b. State, local and foreign income taxes based on income or profits have to be added back to income.
- 16c. Report all other additions. Examples are:
 - Compensation and expenditures used to compute the film production credit have to be included in the income of the year that the compensation and expenditures were incurred.
 - If you were the owner of a business that received a tax credit from the Insure Montana Small Business Health Insurance program, you are not allowed a deduction for the premiums used to calculate the credit. Because the credit cannot exceed 50% of the premiums, multiply the amount of credit you are claiming by two and enter the result on this line.

Line 17 – Partners' Distributive Share of Montana Deductions to Income. To compute Montana income taxable to partners, certain items are deducted from income. A detailed schedule is required to be attached to the tax return.

17a. Interest on United States government obligations and mutual fund dividends attributable to that interest are exempt from Montana income tax. In addition, interest on obligations from U.S. territory or government agency obligations that are specifically exempt by federal law, and any mutual fund dividends attributable to this interest, are exempt from Montana income tax.

> Obligations that are guaranteed by the United States government are not tax exempt. If you have received interest or mutual fund dividends attributable to Government National Mortgage Association (Ginnie Mae) bonds, Federal National Mortgage Association (Fannie Mae) bonds, or Federal Home Loan Mortgage Corporation (Freddie MAC) securities, you cannot subtract these interest or mutual fund dividends because they are not exempt under federal law.

- Series E, EE, F, G and H savings bonds
- U.S. treasury bills
- U.S. government notes
- U.S. government certificates

Please refer to your federal Form 1099-DIV to determine what percentage of your dividends qualifies for this exemption.

- 17b. Deduct an additional amount equal to 10% of the expenditures for the purchase of recycled material that was otherwise deductible as business-related expenses in Montana as computed on Form RCYL, Part IV. Form RCYL has to be attached to your tax return.
- 17c. Report other deductions on line 17c and attach a detailed schedule reconciling the amount of other deductions including the following:
 - A deduction equal to fair market value, not to exceed 30% of the net income, of a computer or other sophisticated technological equipment or apparatus intended for use with the computer donated to an elementary, secondary, or accredited postsecondary school located in Montana.
 - The amount of contributions made by a small business to its independent liability fund.
 - A portion of an investment made in a building for the purpose of conserving energy. To qualify, the building has to be used in the entity's business and the result of the investment has to be a substantial reduction in the amount of energy needed to render the building usable.
 - Documented expenses for the donation of mineral exploration information to the Montana Tech Foundation.

Line 19 – Income Apportioned to Montana. For a multistate partnership, multiply the amount that is reported on line 18 by the apportionment percentage that you reported on line 5 of Schedule I, Apportionment Factors for Multistate Partnerships. See instructions for Schedule I on page 8.

Line 20 – Income Allocated Directly to Montana. For a multi-state partnership, any income that is determined to be Montana allocable income should be reported on this line. According to the Multistate Tax Compact adopted by Montana, income should be allocated to Montana only to the extent that it constitutes nonbusiness income. Otherwise, all business income should be apportioned to Montana using the standard three-factor apportionment formula of property, payroll and sales. See instructions for "allocation of income" on page 2.

In addition to completing line 20, the partnership must attach the following to Form PR-1:

- A statement showing each item of nonbusiness income, along with its related expenses.
- A statement explaining the basis for treating the item of income as nonbusiness income subject to allocation.
- If an item of nonbusiness income is allocated to a state other than Montana, a copy of that other state's income tax return must be attached. If the partnership is not required to file an income tax return with the other state, the partnership must indicate this in the attached statement.

Line 21 – Total Montana Source Income for Multi-State Taxpayers. Add the amounts on lines 19 and 20.

Line 22 – Partnership Information Tax Return Late Filing Penalty. A partnership is charged a late filing penalty if Form PR-1 is filed after the due date, including the automatic five month extension, unless the entity can show reasonable cause for not filing on time. The penalty is \$10 multiplied by the number of partners at the close of the tax year for each month or fraction of a month that the entity does not file the partnership information tax return. This penalty is calculated for up to five months.

Please Note: A late filing penalty is not imposed on an entity that has ten or fewer partners if the partners have filed the required tax returns or other required reports timely and have paid all taxes when due.

Line 23 – Total Montana Composite Income Tax. Enter the total amount of composite tax reported on Schedule IV, column J. See instructions on page 13.

Line 24 – Partnership Montana Mineral Royalty Tax Withheld. Effective January 1, 2008, royalty payments made to owners of Montana mineral rights are subject to state income tax withholding if certain thresholds are met. This withholding should not be confused with the amounts deducted from your royalty payments for production taxes. For more information, please visit the "Mineral Royalty Withholding" icon at *mt.gov/revenue*.

- a. Total Montana mineral royalty tax withheld Enter the total amount of mineral royalty tax withheld as reported on your federal Form(s) 1099.
- b. Mineral royalty tax withheld attributable to Montana residents Enter the total amount attributable to Montana residents.
- c. Mineral royalty tax withheld attributable to nonresidents not reporting on Schedule IV – Enter the total amount attributable to nonresidents who are not reporting on Schedule IV.
- d. Add lines 24b and 24c. This is the total mineral royalty tax withheld reported by the partners on their income tax returns.

e. Subtract line 24d from line 24a. This is the mineral royalty tax withheld attributable to nonresidents reporting on Schedule IV.

Line 25 – Return Payments.

- a. 2007 overpayment applied to 2008 Enter any overpayments from 2007 that were credited to 2008.
- b. 2008 estimated tax payments Enter the total Montana estimated tax payments that you made for 2008.
- c. 2008 extension payment If you made an extension payment for 2008 on or before April 15, 2009, enter that amount on this line.
- d. Other payments Include any of your payments that you did not report above.
- e. Previously issued refunds (for amended tax returns only) – If you received a refund when you filed your original tax return or a previously amended tax return, include the amount of the refund.
- f. Add lines 25a through 25e. This is the total of your return payments.

Line 26 – Net Montana Composite Tax Due or

(Overpaid). Add lines 24e and 25f and subtract the amount from line 23.

Line 27 – Interest on Underpayment of Estimated Taxes. Please see 15-30-1112, MCA. The partnership is required to make estimated tax payments throughout the year if it expects to owe an income tax liability of at least \$500. If the partnership was required to make estimated composite tax payments and it did not remit the required amounts, you will have to pay interest on any underpayment. Calculate the amount of the underpayment interest using Worksheet I below.

Worksheet I – Calculation of Underpayment Interest

In 2008, the partnership was required to pay through estimated installments, the smaller of:

- 90% of the current year's total composite tax liability, after applying mineral royalty tax withheld (line 24e) and payments (lines 25a and 25b), or
- an amount equal to 100% of the previous year's total composite tax liability.

If your partnership does not meet one of the above two requirements, the composite tax is subject to underpayment interest.

Payments made with extensions are not considered estimated payments.

Short Method

- 1. Enter your total 2008 composite tax reported on Form PR-1, line 23.
- 2. Enter 90% of line 1 above.
- 3. Enter the amount credited from previous year and reported on Form PR-1, line 25a.
- 4. Subtract line 3 from line 1. If the result is \$500 or less, you do not need to complete the rest of the form. You do not owe interest on your underpayment.
- 5. Enter your 2007 composite tax from Form PR-1, line 22.
- 6. Enter the smaller of line 2 or line 5.
- 7. Enter the amount from line 3 plus any estimated payments made and reported on Form PR-1, line 25b.
- 8. Subtract line 7 from line 6. This is your total underpayment for the year. If zero or less, stop here. You do not owe interest on your underpayment.
- 9. Multiply line 8 by 0.05320 and enter the result.
- 10. If the amount on line 8 was paid on or after the due date of your PR-1, enter zero. If the amount on line 8 was paid before the due date of your PR-1, multiply the amount on line 8 times the number of days paid before the due date of the information tax return x 0.0002192.
- 11. Subtract line 10 from line 9. This is your underpayment interest. Enter the result here and on Form PR-1, line 27.

Line 28 – Late Filing Penalty. If you are late in filing your Partnership Information and Composite Tax Return (Form PR-1), a late filing penalty of \$50 or the amount of composite tax owing (line 26), whichever is smaller, will be charged. There is no late filing penalty for the composite tax return if there was an overpayment of composite tax (line 26) and you are receiving a refund.

Line 29 – Late Payment Penalty. If you haven't paid your tax liability (line 26) by the due date of your partnership tax return, you will have to pay a late payment penalty. This penalty is 1.2% per month or fraction of a month on the composite tax that was not paid by the original due date of the tax return. This penalty cannot exceed 12% of your composite tax on line 26.

Please Note: If you file an amended tax return that reflects an increased composite tax liability, you may have the late payment penalty waived. In order to request the waiver, simply check the "Amended Return" box on the tax form and pay the tax and applicable interest in full. By checking this box, you are requesting a waiver of the late payment penalty. Line 30 – Interest. Interest will be charged on any composite tax (line 26) that you have not paid by the due date of your tax return.

If 100% of your tax liability is not paid by April 15, 2009 (for a calendar year tax return), interest is due at a rate of 8% per year, computed daily on your unpaid balance.

To calculate your interest, multiply line 26 by 0.02192% (0.0002192) times the number of days after April 15, 2009 your tax is paid.

Please remember that a valid extension of time to file your tax return does not extend the due date to pay your income tax liability after April 15, 2009.

Line 31 – Montana Composite Penalties and Interest. Add lines 27 through 30 and enter the total.

Line 32 - Add lines 22, 26 and 31; enter the result here.

Line 33 – Amount You Owe. If the amount on line 32 is greater than zero, enter it on this line. This is the amount due with your tax return in addition to any back-up withholding due.

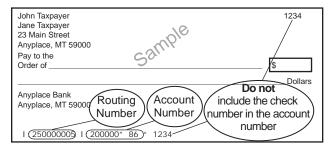
Line 34 – Overpayment. If the amount on line 32 is less than zero, enter it on this line. This is the amount of your tax return overpayment before any back-up withholding that may be due.

Line 35 – 2009 Estimated Tax Payments. All or part of the refund that you reported on line 34 can be refunded, or carried over as your 2009 estimated tax payment. Enter the amount of the refund reported on line 34 that you want to be applied to your 2009 estimated tax.

Line 36 – Refund. Subtract line 35 from line 34 and enter the result here. This is the amount of the refund that will be issued.

If you are requesting a refund, please check the box located in the top portion of Form PR-1, page 1.

NEW If you wish to use direct deposit, enter your financial institution's routing number (RTN#) and account number (ACCT#) in the space provided, and indicate whether this is your checking or savings account. Your routing number will be nine digits and your account can be up to 17 characters (both numeric and alpha). If your financial institution is unable to accept the direct deposit, we will mail you a refund check. A sample of a personal check is provided for your convenience.



Line 37 – Montana Corporation License Tax Withheld. If a partner is a foreign C corporation and did not sign an agreement to file a Montana tax return and did not give the partnership permission to pay composite tax on its Montana source income, the partnership is required to withhold tax at the rate of 6.75% on the corporation's Montana source income. Enter the amounts withheld for each partner and reported on Schedule V. See instructions on page 13.

Line 38 – Montana Individual Income Tax Withheld. If a partner is a nonresident individual who did not sign an agreement to file a Montana tax return and did not give the partnership permission to pay composite tax on the individual's Montana source income, the partnership is required to withhold tax at the rate of 6.9% on that individual's Montana source income.

If a partner is a pass-through entity (referred to as a second tier pass-through entity) and the owners of the second tier pass-through entity did not sign a Form PT-AGR (Montana Pass-Through Entity Owner Tax Agreement) agreeing to file a Montana income tax return, or give the partnership permission to pay composite tax on the partner's Montana source income, the partnership is required to withhold tax at the rate of 6.9% on the partner's Montana source income. Enter the amounts withheld for each partner and reported on Schedule V. See instructions on page 13.

Line 39 – Payments Previously Made for Tax Withheld. Include on this line any payments that you previously submitted for taxes withheld from the partners' Montana source income. If this is an amended tax return, you should include withholding payments that were made on the partners' behalf when you filed the original tax return.

Line 40 – Total Partnership Backup Withholding Due. Add lines 37 through line 39 and enter the result.

Line 41 – Total Amount Due. Add lines 33 and 40. This is the total amount that you should remit with your tax return.

You can use the following methods to submit your payment.

- Pay the amount due to the Montana Department of Revenue and include the completed Montana Pass-Through Entity Tax Payment Voucher that is inserted in this booklet. Send your payment and voucher with your tax return to: Montana Department of Revenue, PO Box 8021, Helena, MT 59604-8021.
- File your tax return electronically and pay the amount due to the Montana Department of Revenue and include the completed Montana Pass-Through Entity Tax Payment Voucher that is inserted in this booklet. Send your payment and voucher to: Montana Department of Revenue, PO Box 8021, Helena, MT 59604-8021
- You can visit our website at *mt.gov/revenue* to print a voucher to submit with your payment (look for downloadable forms under Forms & Resources).

This will ensure the payment is properly credited to your account.

Schedule I Instructions

Schedule I applies only to multi-state partnerships.

In most cases, multi-state partnerships have to compute their income taxable to partners by means of the apportionment factor calculated on Schedule I. The apportionment factor is the standard UDITPA (Uniform Division of Income for Tax Purposes Act) three-factor formula of property, payroll and sales.

When a partnership is engaged in a unitary business within and without Montana, the net income assignable to Montana has to be determined using the apportionment factor. A partnership is unitary when the operations of that business within the state depend on or contribute to the operations of that business outside the state. Schedule I has to be completed fully by every partnership that carries on a unitary business within and without the state.

If you have determined the income that you attribute to Montana on some basis other than the apportionment method, you will need to include a full and detailed description of your business operation along with an explanation of the method that you proposed. If you use an alternative method of determining your Montana taxable income, you will still need to complete and submit Schedule I.

The following is a detailed explanation of how to calculate the apportionment factor. To calculate each of the factors, use the following formula: column B divided by column A, multiplied by 100. Round out to the fourth decimal (example: 25.5555%).

Property Factor (Line 1, Schedule I) – Please see 15-31-306, MCA. The property factor is a fraction. The numerator is the average value of the partnership's real and tangible personal property owned, leased or rented and used in Montana in the production of business income during the tax period. Enter the numerator values in column B of Schedule I. The denominator is the average value of all of the partnership's real and tangible personal property owned, leased or rented and used in the production of business income during the tax period. Enter the denominator values in column A of Schedule I.

Property owned by the partnership is valued at its original cost. Real and tangible personal property that is used in the business includes land, building, machinery, equipment, stocks of goods, inventories, and other tangible property actually used in connection with the production of the business income to be apportioned. It does not include money, accounts receivable, or other intangible property, real property that is held for investment or non-business purposes, or idle property of any nature.

To the extent that it is utilized in Montana, migratory property has to be included in the numerator.

Unless we otherwise require it, the average value of owned property has to be determined by averaging the values at the beginning and ending of the tax period.

All property that you rent has to be valued at eight times the net annual rental rate. Rental expense cannot be averaged. You have to use your rental expense for the current year in the property factor.

Payroll Factor (Line 2, Schedule I) – Please see 15-31-308, MCA. The payroll factor is a fraction. The numerator is the total amount that you paid for compensation attributable to the production of business income during the tax period in Montana. Enter the numerator values in column B of Schedule I. The denominator is the total amount that you paid for compensation attributable to the production of business income during the tax period. Enter the denominator values in column A of Schedule I.

Payroll is considered to be paid in Montana if:

- the base of operations is in Montana.
- there is no base of operations and the place from which the service is directed or controlled is in Montana.
- the base of operations or the place from which the service is directed or controlled is not in a state where some part of the service is performed but the person who provides the service is located in Montana.

Sales Factor (Line 3, Schedule I) – Please see 15-31-310, MCA. Sales means all gross receipts of the partnership exclusive of non-business income and intercompany transactions. The sales factor is a fraction. The numerator is the partnership's total sales in Montana during the tax period. Enter the numerator values in column B of Schedule I. The denominator is the partnership's total sales everywhere during the tax period. Enter the denominator values in column A of Schedule I.

Sales of tangible personal property are in Montana if:

- the property is delivered or shipped to a purchaser, other than the United States government, or
- the partnership is not taxable in Montana of the purchaser.

Sales other than sales of tangible personal property are in the state if:

- the income-producing activity is performed in Montana, or
- the income-producing activity is performed both inside and outside Montana and a greater proportion of the income-producing activity is performed in Montana than in any other state, based on costs of performance.

Sum of Factors (Line 4, Schedule I) – Add lines 1, 2 and 3 in column C. Enter the result on line 4 in column C.

Apportionment Factor (Line 5, Schedule I) – Divide line 4 by the number of factors present. A factor is present if you have a value in column A for property, payroll or sales. Enter the apportionment factor on line 5 of Schedule I and also insert it on line 19, page 1 of Form PR-1, rounding it out to the fourth decimal (example: 25.5555%).

Schedule II Instructions

A tax credit claimed by a partnership has to be attributable to its partners using the same proportion that was used to report the partnership's income or loss for Montana income tax purposes. Please provide a detailed breakdown to each partner that shows how the credit is proportioned, and a copy of the credit form and/or schedule that was used to calculate the credit.

Montana credits are passed through from a partnership to the partners. Partners determine any necessary limitations when reporting the credit on their income tax returns. Unused credits may not be redistributed to other partners. For example, if the ownership of the partnership consisted of a resident partner and a nonresident partner, the nonresident partner's share of the credit could not be claimed by the resident partner even though the nonresident partner is not allowed to use it.

The tax credits listed below cannot be taken as a credit against your composite tax reported on this Form PR-1.

For detailed instructions and forms, please visit our website at *mt.gov/revenue*. If you are eligible to claim a credit, please attach the form, if applicable, to the tax return. If you file electronically, you do not have to send the form but should keep a copy for your records.

Line 1 – Dependent Care Assistance Credit (Form DCAC). Please see 15-30-186 and 15-31-131, MCA. An employer can claim a credit for amounts paid or incurred for dependent care assistance provided to employees.

This assistance can be in the form of:

- acquiring, constructing, reconstructing, renovating, or improving real property for primary use as a day care facility;
- providing dependent care assistance to employees that meet the requirements of IRS code 26 USC 129(d)(2) through (d)(6);
- providing information and referral services to assist employees within the state in obtaining dependent care.

Line 2 – College Contribution Credit (Form CC). Please see 15-30-163, MCA. Partners in a partnership who make charitable contributions to the general endowment funds of the Montana University System foundations, or to the general endowment funds of a Montana private college, or its foundation during the year are allowed a credit. This credit is allowed in the amount of 10% of the aggregate of these contributions. The maximum amount of credit that can be claimed is \$500 per year with no provision for carryback or carryover.

Line 3 – Health Insurance for Uninsured Montanans Credit (Form HI). Please see 15-30-185, MCA. An employer can claim a credit for the health insurance premiums that are paid by that employer for its employees. If you are using insurance premiums to calculate the Insure Montana credit (line 18), these premium payments cannot be used to calculate the Health Insurance for Uninsured Montanans credit.

Line 4 – Recycle Credit/Deduction (Form RCYL). Please see 15-32-602 and 15-32-603, MCA. A business is entitled to a credit for investments in equipment or machinery used to collect, process or manufacture a product from reclaimed material or depreciable property that treats soil contaminated by hazardous wastes. The credit is a percentage (5% to 25%) of the cost of the property, before consideration of trade-in equipment. An exception to this is that the basis will be reduced by any trade-in for which this credit has been previously taken.

Line 5 – Alternative Energy Production Credit (Form AEPC). Please see 15-32-402, MCA. A credit is available for a qualified investment of \$5,000 or more in depreciable property for the use of a commercial system or a net metering system that is located in Montana and that generates energy by means of an alternative renewable energy source. The credit is 35% of the eligible costs associated with the purchase, installation, or upgrading of generating equipment, safety devices and storage equipment, transmission lines necessary to connect with existing transmission facilities, and transmission lines necessary to connect directly to the purchaser of the electricity when no other transmission facilities are available. The credit is further limited, in that it can only be applied against the tax liability due as a consequence of the alternative energy system generating taxable or net income. The credit can be carried forward for seven succeeding years. An exception to the seven year carry forward period applies when the investment is located within the exterior boundaries of a Montana Indian reservation.

Line 6 – Contractor's Gross Receipts Tax Credit. Please see 15-50-207, MCA. A business is entitled to a credit for the public contractor's gross receipts tax paid. The credit is the gross receipts tax paid throughout the year after the personal property taxes are deducted. If the business reports its income on a percentage-of-completion basis, the credit has to be prorated proportionately. To support the credit that you claim, attach a schedule or statement including the contract name (and number, if any); location; general description (for example: building, road, bridge, etc.); name of awarding agency; name of prime contractor and the amount of gross receipts tax paid, as well as the amount that has been applied to personal property taxes. The credit cannot exceed the tax liability and any credit balance remaining can be carried forward by the partners expense conduct for five succeeding tax years.

Line 7 – Alternative Fuel Credit (Form AFCR). Please see 15-30-164, MCA. There is a credit for equipment and labor costs that you incur in order to convert a motor vehicle licensed in Montana to operate on alternative fuel. The maximum credit is equal to 50% of the equipment and labor costs incurred but cannot exceed \$500 for conversion of a motor vehicle with a gross weight of 10,000 pounds or less, or \$1,000 for conversion of a motor vehicle with a gross vehicle weight more than 10,000 pounds. You have to apply this credit in the year in which the conversion was made. It cannot be carried back or carried forward.

Line 8 – Infrastructure Users Fee Credit. Please see 17-6-316, MCA. You can claim a credit for the infrastructure users fee paid to a local government. To claim this credit, you have to meet the criteria set forth in 17-6-309(2), MCA, and pay the infrastructure users fee. This form has to be certified by the county, verifying the amount of the infrastructure users fee paid and the timeliness of your payment. This credit can be carried forward for seven years or carried back for three years.

Line 9 – Qualified Endowment Credit (Form QEC).

Please see 15-31-162, MCA. Partners are entitled to a credit for 40% of the present value of a planned gift made during the tax year to a qualified Montana endowment or for 20% of a direct contribution to a qualified endowment. The maximum amount of the credit that a partner may claim is \$10,000 with no provision for carryback or carryforward. The value of the gift that you used when you calculated the credit cannot be claimed as a charitable contribution. To learn more about the endowments statewide, visit the Governor's Task Force on Endowed Philanthropy website at *www.endowmontana.org*.

If a charitable gift is recovered in the current year by the partnership, the partners may have to recapture in the current year the amount of the credit that they previously claimed on Montana tax returns. The recapture is reported on line 9a of Schedule II.

Line 10 – Historic Property Preservation Credit (Federal Form 3468). Please see 15-30-180, MCA. A credit equal to 25% of the federal rehabilitation credit provided for in IRC section 47(a)(2) for the preservation of certain historic buildings located in Montana is allowed. If this credit is claimed, attach a copy of the federal Form 3468 to the tax return.

As an alternative to the percentage of the federal rehabilitation credit, a credit equal to 20% of the cost of creating a conservation easement and for the diminishing value of the historic property, including its building and structure, that resulted from placing a conservation easement on the property may be claimed.

Line 11 – Increasing Research Activities Credit (Form RSCH). Please see 15-30-168 and 15-31-150, MCA. A credit is available for increases in qualified research

expenses and basic research payments for research conducted in Montana. The credit is determined in accordance with IRC Section 41, with the exception that the applicable rate is 5% for Montana purposes. This credit can be carried back two years and carried forward for 15 succeeding years.

Line 12 – Mineral Exploration Incentive Credit (Form MINE-CRED). Please see 15-32-503, MCA. A credit can be claimed for certified expenditures of mining exploration activities. Certified expenditures are the costs that are incurred for activities that directly support the exploration activity conducted at a specific exploration site. This credit applies to activities associated with both new mines and mines that are being reopened. To obtain this credit, you will first have to submit a request that details the work done and the expenses incurred. This has to be done within 60 days following the end of the calendar year and reported on a form provided by the Montana Department of Revenue. The department has until September 30 to certify whether expenses qualify for the credit.

Line 13 – Empowerment Zone Credit. Please see 15-30-182, MCA. An employer who has a business in an empowerment zone is entitled to a credit for each new employee at this business. The Montana Department of Labor and Industry has to certify the business before that business can qualify for this credit. The credit can be carried back three years and carried forward for seven years.

Line 14 – Film Production Credit (Form FPC). Please see 15-31-907 and 15-31-908, MCA. You can claim a credit for employing residents of Montana in a state-certified production. The credit is equal to the sum of 14% of the first \$50,000 or less that was compensated to each Montana resident who was employed in a state-certified production. You can elect to have this credit refunded or you can carry the credit forward for four years.

You can claim a refundable credit for qualified expenditures made in Montana in connection with a state-certified film production. The credit is equal to 9% of the total qualified expenses incurred in connection with the production. The qualified expenditures credit must be refunded if your tax liability is less than the amount of the credit.

The qualified compensation and expenditures used to calculate the credit cannot be taken as deductions that are used to calculate Montana taxable income. Please see instructions for line 16c (Other Additions) on page 4.

If your production company's certification is revoked after you take the credit, you will need to recapture the credit on line 14a.

Line 15 – Biodiesel Blending and Storage Credit (Form BBSC). Please see 15-32-703, MCA. A credit can be claimed for the cost of investments in depreciable property used for storing or blending biodiesel made from Montana products with petroleum diesel for sale. This credit can be

carried forward for seven tax years if the facility is blending or storing biodiesel for blending.

If the facility ceases blending biodiesel for sale for a period of 12 consecutive months within five years of claiming the credit, the credit is subject to recapture. If the facility's biodiesel sales are not at least 2% of all diesel sales by the end of the third year after the credit is initially claimed, the credit is subject to recapture. The recapture is reported on line 15a of Schedule II.

Line 16 – Oilseed Crushing and Biodiesel/Biolubricant Production Credit (Form OSC). Please see 15-32-701 and 15-32-702, MCA. A credit can be claimed for the cost of investments in qualifying depreciable property used to crush oilseed crops for the purpose of making biodiesel fuel or biolubricant, or used to construct or equip a facility in Montana to be used for producing biodiesel or biolubricant. This credit can be carried forward for seven years if the facility is crushing oilseed during that tax period.

If the facility for which the credit is claimed ceases operations for a period of 12 consecutive months within five years of claiming the credit, the credit is subject to recapture. The recapture is reported on line 16a.

Line 17 - Geothermal System Credit (Form ENRG-A).

Please see 15-32-115, MCA. A credit can be claimed for a portion of the installation costs of a geothermal system in the taxpayer's principal dwelling or in a residence constructed by the taxpayer. Only one credit may be claimed for a residence. The credit of \$1,500 can be carried forward for seven succeeding tax years.

Line 18 – Insure Montana Small Business Health

Insurance Credit. If you were the owner of a business that received a tax credit from the Insure Montana Small Business Health Insurance program, enter the amount of credit to which you are entitled. The amount of credit you may claim is the total credit amount issued to the business multiplied by your ownership percentage. For example, if you were a 50% owner and the business received \$6,000 in tax credit, you are entitled to claim \$3,000 (\$6,000 x 50% (0.50)).

If you are using insurance premiums to calculate the Health Insurance for Uninsured Montanans credit (line 3) these premium payments cannot be used to calculate the Insure Montana credit.

Enter the federal employer identification number (FEIN) of the business which received the credit in the space provided. If you were the owner of more than one business receiving the credit, enter the FEIN of the company that received the highest amount of credit. Attach a copy of the most recent certificate from the State Auditor's Office providing the amount of tax credit the business received.

Additionally, the premiums paid for these policies are not allowed as a deduction. Please see instructions for PR-1, line 16c (Other Additions), on page 4. Line 19 – Temporary Emergency Lodging Credit (Form TELC). Please see 15-30-196, MCA. For tax years beginning on or after January 1, 2008, a refundable tax credit is available for licensed establishments that provide short-term emergency lodging under the Temporary Emergency Lodging Program. The program helps provide lodging for individuals or families who have been displaced from their residence and have been referred to the establishment by a charitable organization approved by the Montana Department of Public Health and Human Services. Please visit their website at *http://www.dphhs. mt.gov/PHSD/Food-consumer/emergency-lodging.shtml* for additional information regarding participation in this program.

The credit is equal to \$30 for each day of lodging provided by the establishment and is limited to five nights' lodging for each individual.

Individuals may claim the credit if they are the owners of the establishment or they have an ownership interest in the partnership or S corporation that owns the establishment.

Schedule III Instructions

Montana Partnership Information

Include all partners on this form. If you need additional space, you may make copies of Schedule III, or you may use a document formatted similar to Schedule III as a substitute for Schedule III. We cannot accept copies of federal Schedule K-1 in place of a completed Schedule III. If Schedule III is not completed, we will return Form PR-1 for you to complete.

Partner Information. Complete Section A, columns A through D, for all resident partners of the partnership.

Complete Section B, columns A through G, for each partner who is a nonresident individual or a second tier pass-through entity.

Check Boxes

Check all applicable boxes, as follows:

Partner Withholding. Check this box if backup withholding applies.

Composite Income Tax. Check this box if one or more nonresident partners have elected to be included in a composite tax return.

Number of Partners. Complete the partner information located on the top right hand corner of Schedule III. Enter the number of resident partners in the first box and the number of nonresident partners in the second box. Enter the total number of partners in the third box.

Section A. Resident Partners

Column A – Name and Address of Partner. Enter the name and complete mailing address of each partner. Include the street address, city, state and zip code.

Column B – Identification Number. If the partner is an individual, enter the social security number (SSN) of the individual as it appears on the federal Schedule K-1 in the appropriate box. If the partner is an S corporation, disregarded entity, trust or estate, enter the federal employer identification number (FEIN) of the partner as it appears on the federal Schedule K-1 in the appropriate box.

Column C – Percentage of Ownership Used to Calculate Profit or (Loss). Enter each partner's percentage of ownership in the partnership that is used to calculate the partner's share of income.

Column D – Income. Section A, Column D is to be used by Montana resident partners. Enter each partner's share of the partnership's income, as reported on line 18.

Section B. Nonresident Partners

Column A – Name and Address of Partner. Enter the name and complete mailing address of each partner. Include the street address, city, state and zip code.

Column B – Identification Number. If the partner is an individual, enter the social security number (SSN) of the individual as it appears on the federal Schedule K-1 in the appropriate box. If the partner is an S corporation, disregarded entity, trust or estate, enter the federal employer identification number (FEIN) of the partner as it appears on the federal Schedule K-1 in the appropriate box.

Column C – Percentage of Ownership Used to Calculate Profit or (Loss). Enter each partner's percentage of ownership in the partnership that is used to calculate the partner's share of Montana source income.

The total ownership percentage for both Section A and Section B should equal 100%.

Column D – Montana Source Income. Enter each partner's share of the partnership's Montana source income. Montana source income is the aggregate of the partner's share of income, gain, losses or deductions or other expenses of the partnership, which are deductible only by the partnership and which are attributable to Montana.

Column E – Federal Income from Entity. Enter the participating partner's share of the partnership's total federal income from all sources that you reported on your federal Schedule K-1. This includes the aggregate of the partner's share of income, gain, losses, deductions or other expenses of the partnership for federal income tax purposes.

Column F – Composite Income Tax. Enter the amount of composite income tax for each partner that you calculated on Schedule IV, column J.

Column G – Partner Withholding. Enter the amount of backup withholding for each partner that you calculated on Schedule V, column D or E.

Column H – Consent Agreement or Statement. The information supplied in this column is for nonresident partners who will be filing a Montana tax return. A partner is considered a nonresident if the individual partner is not a Montana resident. A partnership is not required to complete and attach a new agreement each year as long as we have an up-to-date Form PT-AGR for that owner. You only need to provide Form PT-STM for a second tier pass-through entity that has a nonresident owner. If the partner is a second tier pass-through entity, we have to receive a new Form PT-STM each year. In column H, enter the year that the form was provided to us or attach copies of up-to-date, signed agreements and statements and enter "2008" in column H.

Schedule IV Instructions

Montana Partnership Composite Income Tax Schedule

If you need additional space, you may make copies of Schedule IV, or you may use a document formatted similarly to Schedule IV as a substitute for Schedule IV.

A partnership can elect to file a composite tax return and pay a composite tax on behalf of a participating eligible partner. Nonresident partners properly electing to participate in the composite tax return will be relieved of the obligation to file a Montana individual income tax return.

The tax credits from Schedule II cannot be applied to reduce your composite tax. The tax credits may be used only to offset income tax that was reported on the partner's Montana individual or corporation income tax return.

To be eligible to file a composite tax return, a partner has to:

- be a nonresident individual, or
- be a foreign C corporation that is a corporation not engaged in or doing business in Montana as provided in 15-31-101, MCA, or
- be a pass-through entity, also referred to as a second tier pass-through entity, and
- have only Montana source income from the partnership or from other partnerships or S corporations in which an election has been made to participate in the filing of a composite tax return.

A partnership can include a partner in filing a composite tax return only upon receipt of a power of attorney executed and signed by an eligible partner. The power of attorney authorizes the partnership to act on behalf of the participating partner. Do not submit the power of attorney with the tax return but retain it as authorization from the partner and for use in subsequent years.

Upon receipt of a signed power of attorney and filing of the composite tax return, the partnership is responsible for:

- remitting the composite tax to the department,
- paying any additional tax, penalty and interest associated with the composite tax return,

- representing the participants in any appeals, claims for refunds, hearing or court proceeding, and
- making quarterly estimated payments.

Column A – Name of Eligible Participating Partner. List the name of the participating partner as it appears on your Form PR-1, Schedule III.

Column B – Social Security Number or Federal Employer Identification Number. Enter the social security number or federal employer identification number of the participating partner as it appears on your Form PR-1, Schedule III.

Column C – Federal Income from Entity. Enter the participating partner's share of the partnership's total federal income from all sources that you reported on your federal Schedule K-1. This includes the aggregate of the partner's share of income, gain, losses, deductions or other expenses of the partnership for federal income tax purposes.

Column D – Standard Deduction. Each eligible participating partner is allowed one standard deduction equal to 20% of column C, but not less than \$1,780 or more than \$4,010 . An individual partner who has filed a joint federal tax return with a spouse is entitled to only one standard deduction.

Column E – Exemption. Each participating partner is allowed one exemption of \$2,140. An individual partner who has filed a joint federal tax return with a spouse is entitled to only one exemption.

Column F – Taxable Income. Subtract column D from column C, then subtract column E from the result. Enter this amount in this column.

Column G – Tax from Tax Table. Use the tax table at the bottom of Schedule IV to calculate the tax on the amount in column F. Enter the result in this column. This amount cannot be less than \$0.

Column H – Montana Source Income. Enter the participating partner's share of the partnership's Montana source income. The share of Montana source income is the aggregate of the partner's share of income, gain, losses, deductions or other expenses of the partnership, which are deductible only by the partnership and which are attributable to Montana.

Column I – Ratio. Divide Montana source income in column H by the federal income from the partnership reported in column C. Carry to four decimal places. Do not enter more than 1.0000.

Column J – Montana Composite Income Tax Liability. Multiply the amount in column G, tax from tax table, by the ratio in column I and enter the result. This is the participant's Montana composite tax liability and it has to be a positive number. A net operating loss is not created when you compute composite tax.

Schedule V Instructions

Pass-Through Entity Backup Withholding Schedule

The partnership will have to withhold tax for those nonresident partners who did not file a consent agreement or statement and did not elect to have the partnership pay composite income tax.

If the partnership has a nonresident individual, foreign C corporation, or second tier pass-through entity owner at any time during the year, the partnership is required to remit amounts to the Montana Department of Revenue on behalf of the partner as provided in 15-30-1113, MCA. For a nonresident individual and a second tier pass-through entity, the amount withheld is 6.9% of the Montana source income. For a foreign C corporation, the amount withheld is 6.75% of the Montana source income. Payments made by the partnership on the partner's behalf will be reported to the partner on Form PT-WH and must be included as Montana estimated tax payments on the partner's Montana individual or corporation income tax return.

Schedule V is used to report the withholding payment(s) made for nonresident partners who have not signed the Form PT-AGR (Montana Pass-Through Entity Owner Tax Agreement) or who are not included on Schedule IV (Montana Partnership Composite Income Tax Schedule).

Form PT-WH no longer needs to be submitted with Schedule V. Form PT-WH has to be completed and sent to the partner listed in column A of Schedule V. Keep a copy for your records.

Column A – Name and Address of Partner. List the name and address of the partner as it appears on Form PR-1, Schedule III.

Column B – Social Security Number or Federal Employer Identification Number. Enter the social security number or federal employer identification number of the partner as it appears on Form PR-1, Schedule III.

Column C – Total Montana Source Income. Enter the partner's share of the partnership's Montana source income that was reported on Form PT-WH, line 1. The share of Montana source income is the aggregate of the partner's share of income, gain, losses, deductions or other expenses of the partnership, which are deductible only by the partnership and which are attributable to Montana.

Column D – Montana Corporation Tax Withheld. If the partner is a foreign C corporation, multiply the amount in column C by 6.75% and enter the result in this column.

Column E – Montana Individual Tax Withheld. If the partner is a nonresident individual or a second tier pass-through entity, multiply the amount in column C by 6.9% and enter the result in this column.

Schedule VI Instructions

Check the appropriate boxes indicating which forms were required to be filed with your federal income tax return. If any statements are answered "Yes," you will have to attach a copy of the applicable form.

For purposes of statement 5, "related party" has the same meaning given the term in Section 267(b) or Section 707(b) of the Internal Revenue Code; 26 USC 267(b) or 26 USC 707(b).

Montana Department of **REVENUE**

2008 Montana Partnership Information and Composite Tax Return Attach a copy of federal Form 1065 and Schedule K-1(s)

MONTANA PR-1

For calendar year 2008 or tax year beginning (M	IM-DD) <u>08</u> and ending (MM-DD-YY) _	Rev. 8-08
Name	Check box if this is a change of address.	FEIN: Federal Business Code:
Mailing Address		
		Date Registered in
City	State Zip + 4	Montana:
 Check here, if you <u>do not</u> need the Montana Partn Check here, if you are filing Schedule V, Backup V Check here, if you are requesting a refund with this 		next year.
Check if this is a final returnIf youReason for final returnaa. Withdrawnbb. Dissolvedcc. Mergeddd. Reorganizede	 c here if this is an amended return check the box above, check all that apply below: Federal Revenue Agent Report (a complete copy of Apportionment factor changes (attach a statement e. Amended federal return Amended composite return Other (attach a statement explaining all adjustments 	xplaining adjustments)
Partners' Distributive Share Items (Form	1065, Schedule K)	
	eral Form 8825)	2.
3. a. Other gross rental income (loss)		
b. Expenses from other rental activities (attacl		
	other net rental income or loss	
4. Guaranteed payments		4.
		-
•		
•		
	al Schedule D, Form 1065)	
	I Schedule D, Form 1065)	
10. Net section 1231 gain (loss) (attach federal Fo	rm 4797)	
-	s your total share of income or loss.	
Partners' Shares of Deduction (Form 106	•	
13. Section 179 deduction (attach federal Form 45		13.
14. a. Contributions		14a.
b. Investment interest expense		14b.
c. Section 59(e)(2) expenditures. (attach deta	iled schedule)	14c.
d. Other deductions (attach detailed schedule)	14d.
15. Add lines 13 through 14d and enter result. Thi	s is your total share of deductions.	15.
Partners' Distributive Shares of Montana 16. a. Interest and dividends not taxable under the (see instructions)	e Internal Revenue Code	
b. Taxes based on income or profits		
c. Other additions (attach detailed breakdown)	
Add lines 16a, 16b, and 16c; enter result. This	is your total Montana additions to income.	
17. a. Interest on U.S. government obligations (at	tach schedule)17a.	
b. Deduction for purchasing recycled material	(attach Form RCYL) 17b.	
c. Other deductions (attach detailed breakdow	/n)17c.	
Add lines 17a, 17b, and 17c; enter result. This	is your total Montana deductions to income	
	line 16, then subtract line 17 from that result	
Partners' Distributive Shares of Multi-Sta	te Apportionment and Allocation	
	18 X % from Schedule I, line 5 and enter the resu	ılt19.
	e or loss allocated directly to Montana	
21. Add lines 19 and 20; enter result. This is the t	otal Montana source income for multi-state taxpay	rers21.

Form PR-1 Page 2		
Entity Name	Tax period ending	FEIN
Calculation of Net Amount Due		
Partnership Information Return Late Filing P	Penalty	
22. Partnership information return late filing	penalty (see instructions)	
Partnership Composite Return Tax		
	from Schedule IV, column J	23.
Partnership Montana Mineral Royalty Tax Wi		
	hheld as reported on federal Form 1099(s) 24a.	
	ble to Montana residents 24b.	
	tal mineral royalty tax withheld reported by 24d.	
	e mineral royalty tax withheld attributable to	
· •	V	24e.
Return Payments		
	return only - see instructions)	
	the result here. This is your total return payme	
	amount from line 23. This is your Montana co	
Composite Return Penalties and Interest (se		
	axes	· []
	penalty	
· · · · · ·	ent penalty	
	30	
	Iontana composite penalties and interest	1
Refund or Amount Owed		
	t here	
	r it here. This is the amount you owe	
	erpayment, enter it here. This is your overpaym	
	plied to your 2009 composite estimated tax 35	
	he amount here. This is your refund	
Partnership Backup Withholding Payment fr		
37. Enter your Montana corporation license	tax withheld from Schedule V, column D 37	
38. Enter your Montana individual income ta	ax withheld from Schedule V, column E	
39. Payments previously made for tax withh	eld	. ()
40. Add lines 37 through 39. This is your to	otal partnership backup withholding due	
41. Add lines 33 and 40. This is your total	due.	
If you wish to use direct deposit, enter y	our RTN# and ACCT# below.	
		Check this box and
		attach a copy of federal Form 7004 to
If using direct deposit, you are required	-	receive your Montana
This return has to be signed by a general partne	Declaration	extension.
	which this return is made, hereby declare that this	
	knowledge and belief a true, correct and complet	e return, made in good faith for the
income period stated, pursuant to the Montana	statutes and regulations.	
Signature of partner		Date
Print name	Title	Telephone number, ext.
Name of person or firm preparing return		Date

Check here to authorize the Montana Department of Revenue to discuss your tax return with the individual/preparer listed above.

Preparer's identification number

Questions? Call us toll free at (866) 859-2254 (in Helena, 444-6900), or TDD (406) 444-2830 for hearing impaired.

Telephone number

Apprisonment Factors for Multi-State Partnerships Enter amounts in columma C. Mereywhere B. Montana C. Factor 1. Property Factor: Use average value for real and tangible personal property A. A. <t< th=""><th>Entity</th><th>name Tax period ending</th><th></th><th></th><th> FEIN</th><th></th></t<>	Entity	name Tax period ending			FEIN	
1. Property Factor: Use average value for real and tangble personal property 1a. Land 1a. 1b. Buildings 1b. 1c. Machinery 1c. 1c. Machinery 1c. 1c. Machinery 1c. 1c. Functionery 1c. 1c. Functionery 1c. 1c. Functionery 1d. 1c. Functionery 1d. 1c. Property of north statistic statis						
1a. Land. 1a. 1b. Buildings 1b. 1c. Machinery 1c. 1d. Equipment 1d. 1d. Eventure and Botures 1a. 1f. Property of breign subsidiaries included in combined unitary group 1t. 1f. Property of breign subsidiaries included in combined unitary group 1t. 1f. Property of pass-through entities included in combined unitary group 1t. 1f. Nutpits and divide it by the total in column A. Multiply the result by 100. This is your property factor: 2a. 2a. Compensation of officers 2a. 2b. Salaries and wages 2b. 2c. Costs of goods sold 2c. 2c. Costs of goods sold 2c. 2b. Rayroll of foreign subsidiaries included in combined unitary group 2d. 2b. Payroll of low consolidates buildiaries included in combined unitary group 2d. 2b. Payroll of low consolidates buildiaries included in combined unitary group 2d. 2c. Costs of goods sold 2c. 2d. 2b. Payroll of low consolidates buildiaries included in combined unitary	4			A. Everywhere	B. Montana	C. Factor
1b. Buildings 1b. 1c. Machinery 1c. 1d. Equipment 1c. 1d. Equipment 1c. 1d. Equipment 1c. 1f. Leased property 1f. 1f. Leased property 1f. 1f. Leased property 1f. 1f. Property of nonsolidated subsidiaries included in combined unitary group1i. 1 1f. Property of pass-through entities included in combined unitary group.t. 1 1f. Property of pass-through entities included in combined unitary group.t. 1 1f. Nutliply amount of rents by 8 and enter result. 11 Total Property Value add lines 1 a through 11. 1 1c. 1 1 72a. Compensation of officers. 2a. 2a. Constro and and and an add and and and and and	1.		-			
1c. Machinery 1c. 1d. Equipment 1d. 1d. Equipment 1d. 1d. Furniture and fixtures 1e. 11. Leased property 1f. 12. Inventiones 1p. 13. Property of foreign subsidiaries included in combined unitary group 1i. 14. Property of foreign subsidiaries included in combined unitary group 1i. 15. Property of puscess through entities included in combined unitary group 1i. 16. Not poperty factor. 1i. 27. Payroll Factor: 2a. 28. Salaries and wages 2b. 29. Other deductions 2d. 20. Costs of goods sold. 2c. 20. Costs of goods sold. 2c. 29. Payroll foreign subsidiaries included in combined unitary group. 2f. 29. Payroll of foreign subsidiaries included in combined unitary group. 2f. 29. Payroll of oreign subsidiaries included in combined unitary group. 2f. 29. Payroll of oreign subsidiaries included in combined unitary group. 2f. 29. Payroll of drogen subsidiaries included in combined unitary group. 2f. 16 Tayle foreign subsidiaries included in combined unitary group. 2f. 16 Toross sale, les						
1d. Equipment 1d. 1e. Furniture and futures. 1e. 1f. Leased property. 1f. 1g. Inventories. 1g. 1h. Supplies and other. 1g. 1h. Supplies and other. 1g. 1h. Supplies and other. 1g. 1h. Property of prosest-through entities included in combined unitary group. 1g. 1k. Property of pass-through entities included in combined unitary group. 1g. 1k. Property of pass-through entities included in combined unitary group. 1g. 1k. Property of pass-through entities included in combined unitary group. 1g. 7 Payroll Factor: 2a. 2a. 2a. Compensation of officers. 2a. 2a. 2b. Salaries and wages. 2b. 2b. Payroll factor: 2c. 2a. 2b. Costs of goods sold. 2c. 2b. 2c. Obter deductions 2d. 2d. 2g. Payroll of unconsolidated subsidiaries included in combined unitary group. 2d. 2g. Payroll of origon subsidiaries included in combined unitary group. 2d. 2g. Payroll of origon subsidiaries included in combined unitary group. 2d. 2g. Payroll of orises ubsidiaries in		0				
te Furnisure and fixtures. 1e 11 Leased property. 1f 12 Inventories. 1g 13 Inventories. 1g 14 Inventories. 1g 15 Property of trongin subsidiaries included in combined unitary group. 1i. 14 Property of unconsolidated subsidiaries included in combined unitary group. 1i. 16 Hyperperty of progen subsidiaries included in combined unitary group. 1i. 16 Hyperperty of progen subsidiaries included in combined unitary group. 1i. 17 Take the total in column B and divide it by the total in column A. Multiply the result by 100. This is your property factor. 1. 26 Compensation of officers. 2a. 2a. 27 Payroll Factor: 2a. 2a. 28 Salaries and wages 2b. 2d. 29 Compensation of officers. 2a. 2a. 20 Compensation of officers. 2a. 2a. 29 Payroll factor. 2d. 2d. 20 Compensation of officers. 2a. 2a. 21 Payroll of toriegn						
11 Leased property						
10. Invantories 19. 1h. Supplies and other						
th. Supplies and other. 1. 11. Property of foreign subsidiaries included in combined unitary group. 1. 12. Property of pass-through entities included in combined unitary group. 1. 14. Property of pass-through entities included in combined unitary group. 1. 15. Property of pass-through entities included in combined unitary group. 1. 16. Nulliply amount of reits by 8 and enter result. 1. 17. Total Property Value add lines 1 as through 1. 1. 17. Total Property Value add lines 1 as through 1. 1. 18. Compensation of officers. 2a. 1. 29. Description of the compensation of officers. 2a. 1. 20. Costs of goods sold. 2c. 1. 2d. 20. Costs of goods sold. 2c. 1. 1. 1. 20. Payroll of unconsolided subsidiaries included in combined unitary group. 2d. 1. 1. 1. 20. Payroll of unconsolided subsidiaries included in combined unitary group. 2d. 1. 1. 1. 21. Sales delivered or shipped to Montana sinclude in column A. </td <td></td> <td></td> <td></td> <td></td> <td></td> <td></td>						
1. Property of unconsolidated subsidiaries included in combined unitary group1i. 1. Property of unconsolidated subsidiaries included in combined unitary group.1k. 1. Multiply amount of rents by 8 and enter result. Take the total in column B and divide it by the total in column A. Multiply the result by 100. This is your property factor. 1. 2. Payroll Factor: 2. 2. 2. 2. 2. 2. 2. 2. 2. 2. 2. 2. 2. 2. 2. 2. 2. 2. 2. 2. 2. 2. 2. 2. 2. 2. 2. 2. 2. 2. 2. 2. 2. 2. 2. 2. 2. 3. 3. 3. 3. 3. 3. 3. 3. 3. 3. 3. 3. 3. 3. 3. 3. 3. 3. 3. 3. 3. 3		-	-			
1). Property of unconsolidated subsidiaries included in combined unitary group. 1k. 1k. Property of pass-through entities included in combined unitary group. 1k. 1k. Multiply amount of rents by 8 and enter result. 11. Total Property Value add lines 1a through 11. 11. Take the total in column B and divide it by the total in column A. Multiply the result by 100. This is your property factor. 1. 2a. Compensation of officers. 2a. 2a. Compensation of officers. 2a. 2b. Stalaries and wages 2b. Payroll Factor: 2c. 2c. Costs of goods sold. 2c. 2b. Stalaries and wages 2b. Payroll of proteing subsidiaries included in combined unitary group 2f. 2c. 2c. Osts of goods sold. 2e. 2b. Payroll of pass-through entities included in combined unitary group. 2g. 2c. Total Payroll Value addines 2a through 2h. 11. Total Payroll Value addines 2a through 2h. 11. Take the total in column B and divide it by the total in column A. Multiply the result by 100. This is your payroll form outside Montana purchasers: 3b. (1) 3d. Gross sales, less returns and allowances 3a. 3a. 3d. Sales diverse in a sate where the taxpayer is not taxable. 3c. (1) </td <td></td> <td></td> <td></td> <td></td> <td></td> <td></td>						
11. Multiply amount of renis by 8 and enter result. 11. Take the total in column B and divide it by the total in column A. Multiply the result by 100. This is your property factor. 1. 2. Payroll Factor: 2a. 2. Solaries and wages 2b. 2. Solaries and wages 2c. 2. Compensation of officers. 2a. 2. Solaries and wages 2c. 2. Costs of goods sold 2c. 2. Costs of goods sold 2c. 2. Costs of goods sold 2c. 2. Payroll of toreign subsidiaries included in combined unitary group. 2f. 2. Payroll of unconsolidated subsidiaries included in combined unitary group. 2g. 2. Payroll of pass-through entities included in combined unitary group. 2h. 2. Total Payroll Value add lines 2 at through 2h. 1. Total Payroll Value add lines 2 at through 2h. 2. Sales (Gross Receipts) Factor: 2. 3. Sales delivered or shipped to Montana purchasers: 3a. 3. Sales delivered or shipped to Montana 20. 3d. (1) United States government. 3c.(1) (2) Purchasers in a state where the taxpayer is not taxable. 3c.(2) 3d. Sales other than aste of targible personal property		1j. Property of unconsolidated subsidiaries included in combined unitary	,			
Total Property Value add lines 1a through 11.		1k. Property of pass-through entities included in combined unitary group	.1k.			
Take the total in column B and divide it by the total in column A. Multiply the result by 100. This is your 1. 2. Payroll Factor: 2a. 2a. Compensation of officers		11. Multiply amount of rents by 8 and enter result	1I.			
property factor. 1. 2. Payroll Factor: 2a. 2a. Compensation of officers. 2a. 2b. Salaries and wages 2b. Payroll included in: 2c. 2c. Costs of goods sold. 2c. 2d. Repairs. 2d. 2e. Other deductions 2d. 2e. Other deductions 2e. 2g. Payroll of tronsolidated subsidiaries included in combined unitary group. 2f. 2g. Payroll of pass-through entities included in combined unitary group. 2g. 2h. Payroll of pass-through entities included in combined unitary group. 2g. 2h. Payroll of pass-through entities included in combined unitary group. 2g. 2h. Payroll of pass-through entities included in combined unitary group. 2g. 2a. Gross sales, less returns and allowances. 3a. 3a. Gross sales, less returns and allowances: 3a. 3b. Sales delivered or shipped to Montana purchasers: (1) On the States government. (1) Dinted States government. 3c.(1) (2) Shipped from Montana to: (1) (1) (1) United States government. 3c.(2) 3d. Sales (receipts) of foreign subsidiaries included in combined unitary group. 3d.		Total Property Value add lines 1a through 11				
2a. Compensation of officers. 2a. 2b. Salaries and wages. 2b. Payroll included in: 2c. 2c. Costs of goods sold. 2c. 2d. Repairs. 2d. 2e. Other deductions 2e. 2. Payroll of foreign subsidiaries included in combined unitary group. 2f. 2. Payroll of pass-through entities included in combined unitary group. 2f. 2h. Payroll of pass-through entities included in combined unitary group. 2f. Total Payroll Value add lines 2a through 2h.	•	property factor.				%
2b. Salaries and wages 2b. Payroll included in: 2c. Costs of goods sold 2c. 2c. Costs of goods sold 2c. 2d. 2d. Repairs 2d. 2d. 2e. Other deductions 2d. 2d. 2f. Payroll of toreign subsidiaries included in combined unitary group. 2f. 2g. 2g. Payroll of unconsolidated subsidiaries included in combined unitary group. 2f. 2g. 2h. Payroll of pass-through entities included in combined unitary group. 2f. 2g. 2h. Payroll of pass-through entities included in combined unitary group. 2f. 2g. 2h. Payroll of pass-through entities included in combined unitary group. 2f. 2g. Take the total in column B and divide it by the total in column A. Multiply the result by 100. This is your payroll factor. 2. 3a. Gross sales, less returns and allowances 3a. 3b. (1) (2) Shipped from within Montana. 3b. (2) 3c. 3d. Sales other than sales of tangible personal property (i.e. service income) 3d 3d. Sales other than sales of tangible personal property (i.e. service income) 3d 3d. Sales (receipts) of foreign subsidiaries included in combined unitary group. 3d. 3d. Sales (receipts)	۷.		20			
Payroll included in: 2c. Costs of goods sold 2c. 2c. Repairs 2d. 2d. 2e. Other deductions 2e. 2e. 2f. Payroll of torosinolidated subsidiaries included in combined unitary group. 2f. 2g. 2g. Payroll of pass-through entities included in combined unitary group. 2f. 2g. 2h. Payroll of pass-through entities included in combined unitary group. 2f. 2f. Total Payroll Value add lines 2a through 2h. 7f. 7f. Take the total in column B and divide it by the total in column A. Multiply the result by 100. This is your payroll factor. 2. 3a. Gross sales, less returns and allowances 3a. 3a. 3b. Sales delivered or shipped to Montana purchasers: 3b. (1) 2. (1) United States government. 3c.(1) 2. (2) Purchasers in a state where the taxpayer is not taxable. 3c.(2) 3d. 3e. Less: Intercompany sales. 3e. (1) (1) 3f. Net gains reported on federal Schedule D and federal Form 4797 3f. 3g. 3g. Other gross receipts) of foreign subsidiaries included in combined unitary group. 3h. 3k. 3k. 3f. Sales (receipts) of toring nubsidiaries included in combined un		•				
2c. Costs of goods sold			20.			
2d. Repairs 2d. 2e. Other deductions 2e. 2f. Payroll of foreign subsidiaries included in combined unitary group. 2f. 2g. Payroll of unconsolidated subsidiaries included in combined unitary group. 2g. 2h. Payroll of pass-through entities included in combined unitary group. 2g. 2h. Payroll of pass-through entities included in combined unitary group. 2h. Take the total in column B and divide it by the total in column A. Multiply the result by 100. This is your payroll factor. 2 3. Sales (Gross Receipts) Factor: 3a. 3b. 3a. Gross sales, less returns and allowances. 3a. 3b. Sales delivered or shipped to Montana purchasers: (1) (1) Shipped from outside Montana 3b.(2) 3c. Sales shipped from Montana to: (1) (1) United States government. 3c.(1) (2) Purchasers in a state where the taxpayer is not taxable. 3c.(2) 3d. Sales other than sales of tangible personal property (i.e. service income) 3d 3c. Less: Intercompany sales. 3e. 3g. Other gross receipts (rents, royalties, interest, etc) 3g. 3d. Sales (receipts) of foreign subsidiaries included in combined unitary group. 3h. 3i. Sales (receipts) of foreign subsidia		•	20			
2e. Other deductions 2e. 2f. Payroll of foreign subsidiaries included in combined unitary group. 2f. 2g. Payroll of unconsolidated subsidiaries included in combined unitary group. 2g. 2h. Payroll of pass-through entities included in combined unitary group. 2g. Total Payroll Value add lines 2a through 2h. 2g. Take the total in column B and divide it by the total in column A. Multiply the result by 100. This is your payroll factor. 2. 3a. Gross sales, less returns and allowances 3a. 3b. Sales delivered or shipped to Montana purchasers: 1 (1) Shipped from outside Montana 3b.(1) (2) Purchasers in a state where the taxpayer is not taxable. 3c.(2) 3d. Sales other than sales of tangible personal property (i.e. service income) 3d 3e. Less: Intercompany sales. 3e. 3b. Sales (receipts) of foreign subsidiaries included in combined unitary group. 3h. 3g. Other gross receipts (rents, royalties, interest, etc). 3g. 3g. Sales (receipts) of pass-through entities included in combined unitary group. 3h. 3g. Sales (receipts) of foreign subsidiaries included in combined unitary group. 3h. 3g. Sales (receipts) of pass-through entities included in combined unitary group. 3h. 3g. Sales						
2f. Payroll of toreign subsidiaries included in combined unitary group		•				
2g. Payroll of unconsolidated subsidiaries included in combined unitary group 2g. 2h. Payroll of pass-through entities included in combined unitary group2h.						
group 29 2h. Payroll of pass-through entities included in combined unitary group. 21 Total Payroll Value add lines 2 a through 2h			. 21.			
2h. Payroll of pass-through entities included in combined unitary group 2h. Take the total in column B and divide it by the total in column A. Multiply the result by 100. This is your payroll factor. 3. Sales (Gross Receipts) Factor: 3a. Gross sales, less returns and allowances		+ · ·	2a.			
Total Payroll Value add lines 2a through 2h Image: Column A Multiply the result by 100. This is your payroll factor. 3. Sales (Gross Receipts) Factor: 3a. Gross sales, less returns and allowances 3a. 3b. Sales delivered or shipped to Montana purchasers: (1) Shipped from outside Montana 3b. (1) (2) Shipped from outside Montana 3b. (2) (2) 3c. Sales shipped from Within Montana 3b. (2) (2) 3c. Sales shipped from Wontana to: (1) United States government. 3c. (1) (2) Purchasers in a state where the taxpayer is not taxable. 3c. (2) 3d. Sales other than sales of tangible personal property (i.e. service income) 3d 3e. Less: Intercompany sales. 3e. 3g. Other gross receipts (ents, royalties, interest, etc). 3g. 3h. Sales (receipts) of foreign subsidiaries included in combined unitary group. 3h. 3i. Sales (receipts) of pass-through entities included in combined unitary group. 3h. 3i. Sales (receipts) of pass-through entities included in combined unitary group. 3i. 3j. Sales (receipts) of pass-through entities included in combined unitary group. 3i. 3k. Less: Other intercompany transactions. 3k. 3k. Less: Other intercompany transactions. 3k. 3k. Less						
Take the total in column B and divide it by the total in column A. Multiply the result by 100. This is your payroll factor. 2. 3. Sales G(ross Receipts) Factor: 3a. Gross sales, less returns and allowances 3a. [
3. Sales (Gross Receipts) Factor: 3a. Gross sales, less returns and allowances 3b. Sales delivered or shipped to Montana purchasers: (1) Shipped from outside Montana (2) Shipped from within Montana (2) Shipped from Wontana to: (1) United States government. (2) Purchasers in a state where the taxpayer is not taxable. (3c. Sales other than sales of tangible personal property (i.e. service income) 3d. Sales other than sales of tangible personal property (i.e. service income) 3d. Sales other than sales of tangible personal property (i.e. service income) 3d. Sales other than sales of tangible personal property (i.e. service income) 3d. Sales other than sales of tangible personal property (i.e. service income) 3d. Sales (receipts) of oneign subsidiaries included in combined unitary group 3g. Other gross receipts (rents, royalties, interest, etc) 3i. Sales (receipts) of unconsolidated subsidiaries included in combined unitary group 3j. Sales (receipts) of unconsolidated subsidiaries included in combined unitary group 3k. Less: Other intercompany transactions 3k. Less: Other intercompany tr					is your	
3a. Gross sales, less returns and allowances 3a. 3b. Sales delivered or shipped to Montana purchasers:					2.	9
3b. Sales delivered or shipped to Montana purchasers: (1) Shipped from outside Montana (2) Shipped from within Montana (2) Shipped from within Montana (2) Shipped from Montana to: (1) United States government. (2) Purchasers in a state where the taxpayer is not taxable. (3c. Sales other than sales of tangible personal property (i.e. service income) 3d. Sales other than sales of tangible personal property (i.e. service income) 3d. Sales other than sales of tangible personal property (i.e. service income) 3d. Sales other than sales of tangible personal property (i.e. service income) 3d. Sales other than sales of tangible personal property (i.e. service income) 3d. Sales intercompany sales 3e. Less: Intercompany sales 3g. Other gross receipts (rents, royalties, interest, etc). 3g. Other gross receipts) of foreign subsidiaries included in combined unitary group 3i. Sales (receipts) of unconsolidated subsidiaries included in combined unitary group 3j. Sales (receipts) of pass-through entities included in combined unitary group 3g. Sales (receipts) of pass-through attributes included in combined unitary group 3g. Sales (receipts) of pass-through attributes included in combined unitary group 3g. Sales (receipts) of pass-through attributes included in combined unitary group 3g. Sales (rec	3.					
(1) Shipped from outside Montana			За.			
(2) Shipped from within Montana						
3c. Sales shipped from Montana to:						
(1) United States government			•••••	3b.(2)		
 (2) Purchasers in a state where the taxpayer is not taxable				a (1)		
3d. Sales other than sales of tangible personal property (i.e. service income) 3d 3e. Less: Intercompany sales 3e. 3f. Net gains reported on federal Schedule D and federal Form 4797 3f. 3g. Other gross receipts (rents, royalties, interest, etc) 3g. 3h. Sales (receipts) of foreign subsidiaries included in combined unitary group 3h. 3i. Sales (receipts) of unconsolidated subsidiaries included in combined unitary group 3h. 3j. Sales (receipts) of pass-through entities included in combined unitary group 3i. 3j. Sales (receipts) of pass-through entities included in combined unitary group 3j. 3k. Less: Other intercompany transactions 3k. 1ke the total in column B and divide it by the total in column A. Multiply the result by 100. This is your sales factor. 3. 3. 4. Add the percentages on lines 1, 2, and 3 in column C. This is the sum of your factors. 4. 5. Divide the total percentage on line 4, column C, by the number of factors that can be included in the calculation. If there is a value in column A for a factor category (Property, Payroll, or Sales) you should include this factor as part of the calculation (see instructions). Enter the results here and also insert in line 19,		· · · · · · · · · · · · · · · · · · ·				
3e. Less: Intercompany sales						
3f. Net gains reported on federal Schedule D and federal Form 47973f. 3g. 3g. Other gross receipts (rents, royalties, interest, etc)						
 3g. Other gross receipts (rents, royalties, interest, etc)				· · · · · · · · · · · · · · · · · · ·	()	
 3h. Sales (receipts) of foreign subsidiaries included in combined unitary group						
group 3h. 3i. Sales (receipts) of unconsolidated subsidiaries included in combined unitary group 3i. 3j. Sales (receipts) of pass-through entities included in combined unitary group 3i. 3k. Less: Other intercompany transactions 3k. Total Sales Value add lines 3a through 3k ()) Take the total in column B and divide it by the total in column A. Multiply the result by 100. This is your sales factor. 3. 3. 4. Add the percentages on lines 1, 2, and 3 in column C. This is the sum of your factors. 4. 5. Divide the total percentage on line 4, column C, by the number of factors that can be included in the calculation. If there is a value in column A for a factor category (Property, Payroll, or Sales) you should include this factor as part of the calculation (see instructions). Enter the results here and also insert in line 19,			3g.			
 3i. Sales (receipts) of unconsolidated subsidiaries included in combined unitary group			3h			
 3j. Sales (receipts) of pass-through entities included in combined unitary group		3i. Sales (receipts) of unconsolidated subsidiaries included in combined				
 3k. Less: Other intercompany transactions						
 Total Sales Value add lines 3a through 3k						
 Take the total in column B and divide it by the total in column A. Multiply the result by 100. This is your sales factor					()	
 factor						
5. Divide the total percentage on line 4, column C, by the number of factors that can be included in the calculation. If there is a value in column A for a factor category (Property, Payroll, or Sales) you should include this factor as part of the calculation (see instructions). Enter the results here and also insert in line 19,					· ·	%
calculation. If there is a value in column A for a factor category (Property, Payroll, or Sales) you should include this factor as part of the calculation (see instructions). Enter the results here and also insert in line 19,	4.	Add the percentages on lines 1, 2, and 3 in column C. This is the sum α	of yo	our factors	4. [9
include this factor as part of the calculation (see instructions). Enter the results here and also insert in line 19,	5.					
						9

Montana Partnership Tax Credits					
Туре	of Credit	Amount of Credit			
1.	Montana Dependent Care Assistance Creditattach Form DCAC				
2.	Montana College Contribution Creditattach Form CC				
3.	Health Insurance for Uninsured Montanans Creditattach Form HI				
4.	Montana Recycle Creditattach Form RCYL				
5.	Alternative Energy Production Creditattach Form AEPC				
6.	Contractor's Gross Receipts Tax Creditattach supporting schedule				
7.	Alternative Fuel Creditattach Form AFCR				
8.	Infrastructure Users Fee Credit				
9.	Qualified Endowment Creditattach Form QEC				
9a.	Qualified Endowment Credit Recapture	(
10.	Historical Buildings Preservation Creditattach federal Form 3468				
10a	Historical Buildings Preservation Credit Recapture	(
11.	Increase Research and Development Activities Creditattach Form RSCH				
12.	Mineral Exploration Incentive Creditattach Form MINE-CERT				
13.					
14.	Film Production Creditattach Form FPC				
14a	Film Production Credit Recapture	(
15.	Biodiesel Blending and Storage Creditattach Form BBSC				
15a.	Biodiesel Blending and Storage Credit Recapture	(
16.	Oilseed Crushing and Biodiesel/Biolubricant Production Creditattach Form OSC				
16a	Oilseed Crushing and Biodiesel/Biolubricant Production Credit Recapture	(
17.	Geothermal System Creditattach Form ENRG-A				
18.	Insure Montana Small Business Health Insurance Credit. Business FEIN:				
19.	Temporary Emergency Lodging Creditattach Form TELC				
Add I	ines 1 through 19 and enter result. This is the amount of your total credits.				

Any credit allowed to a partnership has to be attributable to its partners using the same proportion that is used when it reported that partnership's income or loss for Montana income tax purposes. Please provide a detailed breakdown that shows each partner's share of the credit.

In order to receive these credits, all partners will have to attach their applicable credit forms to their individual income or corporation license tax returns.

Schedule	Entity name

Tax period ending

Montana Partnership Information

FEIN

Summary Schedule of Income and Supplemental Information

2 2 **-**

□ yes

Partner Withholding: Composite Income Tax: Number of Resident Partners Number of Nonresident Partners Total Number of Partners

Section A: Resident Partners

D	Income (See Instructions)									
С	Ownership %									
В	Identification Number	SSN	FEIN	SSN	FEIN	SSN	FEIN	SSN	FEIN	
Α	Name Street Address City State Zip Code	1.		2.		3.		4.		Section A Totals

	۵	ပ	۵	ш	Ŀ	G	т
	dentification Number SSN/FEIN	Ownership %	Ownership Montana Source % (See Instructions)	Federal Income from Entity (from federal Schedule K-1)		Composite Income Partner Withholding Consent Tax (from Schedule (from Schedule V, Agreement IV, column J) column D or E) (year)	Consent Agreement (year)
SSN							
FEIN							
SSN							
FEIN							
NSS							

Nonresident Individual Partners or Second Tier Pass-Through Entity Partners

Section B:

Use additional sheets if necessary or you may use a document formatted similarly to Schedule III as a substitute.

Total of Sections A and B, column C only

Section B Totals

LEIN

2	
Schedule	Entity name

Tax period ending

FEIN

Montana Partnership Composite Income Tax Schedule

participating partner. The entity must retain an executed power of attorney signed by the eligible participating partner, authorizing the partnership to file a composite return and act on the partner's behalf. Eligible Participating Partners: An eligible participant is a partner who is a nonresident individual, a foreign C corporation, or a pass-through entity whose only Montana source income for the tax year is from this entity and from other pass-through entities who have elected to file a composite return and pay a composite tax on behalf of the eligible

Enter the number of participating	Enter below i	Enter below in columns A through J the required information and amounts for each eligible participating partner.	h J the requi	ired informa	tion and amount	s for each elig	jible participat	ing partner.	
partners.									
А	Ш	U	D	ш	ш	9	т	_	J
Name	Social Security Number or Federal Employer Identification Number	Federal income from entity	Standard deduction	Exemption \$2,140	Calculate Montana taxable income. Subtract column D from column C then subtract column E from the result.	Enter the appropriate tax from the tax table below.	Montana source income	Ratio. Divide column H by column C and enter result.	Montana composite income tax. Multiply column G times column I and enter result.
1.									
2.									
3.									
4.									
5.									
6.									
7.									
8.									
9.									
10.									
11.									
12.									
13.									
Column J Total									
					Transfer the total from column J to PR-2, page 2, line 23.	tal from colum	n J to PR-2, p	age 2, line 2	3.

you may use a document formatted similarly to Schedule IV as a substitute. Use additional sheets if necessary or

Column J must agree with Schedule III, Section B, column F.

If Your Taxable Income Is More Than	But Not More Than	Multiply Your Taxable Income By	And This Is Subtract Your Tax	This Is Your Tax	If Your Taxable Income Is More Than	But Not More Than	Multiply Your Taxable Income By	And Subtract	This Is Your Tax
\$0	\$2,600	1% (0.010)	\$0		\$9,500	\$12,200	5% (0.050)	\$237	
\$2,600	\$4,600	2% (0.020)	\$26		\$12,200	\$15,600	6% (0:060)	\$359	
\$4,600	\$7,000	3% (0.030)	\$72		More Tha	More Than \$15,600	6.9% (0.069)	\$499	
\$7,000	\$9,500	4% (0.040)	\$142						

L. L. M S

6.

7.

Schedule V Entity name Ta	x period ending	FEIN		
	Entity Backup Withho		le	
Total number of partners subject to Schedule V				
А	В	С	D	E
		Income	and backup with	olding
Name and address of nonresident individual or second tier pass-through entity	Identification number	Montana source income reported	Montana corporation tax withheld	Montana individual tax withheld
		on Form PT-WH, line 1	Multiply column C by 6.75% and enter result.	Multiply column C by 6.9% and enter result.
1.				
	SSN			
	FEIN			
2.				
]		
	SSN	_		
	FEIN			
3.				
	SSN			
	FEIN			
4.				
	SSN			
	FEIN			
5.				
		1		
	SSN	1		
	FEIN			

Add totals from column D and column E; enter the result here. This is your total backup withholding.

Column totals (transfer to Form PR-1, page 2, lines 37 and 38)

Column E total must agree with Schedule III, Section B, column G.

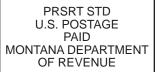
Use additional sheets if necessary or you may use a document formatted similarly to Schedule V as a substitute.

SSN FEIN

SSN FEIN

	dule VI name	_ Tax period ending	FEIN	
	Re	porting of Special Trar	sactions	
below	blete Schedule VI only if your partners . Check the appropriate box indicating to one or more of these forms, you wi	which form(s) you filed with	your federal income tax return. If	your answer is
1.	l filed federal Form 8918 – Materia Revenue Service.			□ Yes
	Form 8918 is required to be filed by			
2.	l filed federal Form 8824 – Like-Ki	•		Yes
	NOTE: Check this box if your like-kir have to report a like-kind exchange i			
	Form 8824 is used to report each ex like-kind.	change of business or invest	ment property for property of a	
3	I filed federal Form 8865 – Return Partnerships with the Internal Rev		ect to Certain Foreign	Yes
	Form 8865 is used to report the infort to controlled foreign partnerships), S or Section 6046A (reporting of acqui interest).	ection 6038B (reporting of tra	ansfers to foreign partnerships),	
4.	I filed federal Form 8886 – Reporta Revenue Service.	able Transaction Disclosure	e Statement with the Internal	Yes
	Form 8886 is used to disclose inform participated.	nation for each reportable tra	nsaction in which you	
	Complete this sect	ion if you made a disbur	sement to a related party	
5.	During this tax year I have made p compensation) that exceed \$100,0		(excluding salary	Yes
	If your answer is "Yes" to this question identification number of each related party:			
	Name	FEIN	Amount of Payment	

Montana Department of Revenue Post Office Box 8021 Helena, MT 59604-8021



No Return

Important Numbers

Tax Questions and Assistance	. toll free (866) 859-2254 (in Helena, 444-6900)
Forms Request	. toll free (866) 859-2254 (in Helena, 444-6900)
For the Hearing Impaired	. (406) 444-2830
Fax	. (406) 444-6642