

Prescription Drug User Fee Act III – Initiatives & Evaluations

Contract No. 223-04-8100 Task No. 3

Independent Evaluation of FDA's First Cycle Review Performance – Final Report

July 16, 2008

Booz | Allen | Hamilton

TABLE OF CONTENTS

EXECUTIVE SUMMARY	1
STUDY OVERVIEW	5
Objectives and Scope	5
Study Cohorts	7
Methodology	8
FINDINGS	12
Product and Disease Characteristics	12
GRMPs Compliance	
Issues and Communication	20
Sponsor Characteristics	39
FDA Characteristics	45
RECOMMENDATIONS	51
APPENDIX A: GRMPS IMPLEMENTATION STATUS	54
GRMPs Compliance Baseline	54
GRMPs Compliance for FY 2005 to FY 2007 Products	54
APPENDIX B: SPONSOR AND FDA FOCUS GROUP FINDINGS	57
APPENDIX C: STUDY HYPOTHESES	60

EXHIBITS

Exhibit 1. Study Objectives	6
Exhibit 2. Overview of Study Cohorts and Data Sources	8
Exhibit 3. Data Gathering and Analysis Methodology	8
Exhibit 4. Drivers and Hypotheses of Multi-Cycle Reviews	9
Exhibit 5. Overview of Data Sources	10
Exhibit 6. Product Application Cohorts, Data Sources, and Analyses	12
Exhibit 7. Cohort Product Status and Approval Rates	13
Exhibit 8. First Cycle Approval Rate for Overall Study Cohort by Year	13
Exhibit 9. Approval Rate vs. Novelty and Indication	
Exhibit 10. Special Development and Review Programs	15
Exhibit 11. First-Cycle Approval Rate by Application Type	17
Exhibit 12. GRMPs Phases and Activities	18
Exhibit 13. First Cycle Approval Rate by GRMPs Compliance	19
Exhibit 14. First Cycle Approval Rate by GRMPs Compliance and Review Designation	19
Exhibit 15. GRMPs Compliance and FDA-Sponsor Communication Frequency and Early Communication Timing	20
Exhibit 16. Overview of FDA-Sponsor Communications	21
Exhibit 17. Effect of End of Phase 2 Meetings on Approval Rate for FY2005-FY2007 Cohor	t22
Exhibit 18. Effect of Pre-NDA/BLA Meetings and Timing on Approval Rate for FY2005-FY2007 Cohort	23
Exhibit 19. Incidence of Pre-NDA/BLA and EOP2 Meetings	24
Exhibit 20. Filing Review Issues Identified by Year	25
Exhibit 21. Impact of Issue Identification in Filing Review Notification for FY2002-FY2007 Cohort	25
Exhibit 22. Applications with All Filing Review Issues Resolved by Action Date for FY2005-FY2007 Cohort	26
Exhibit 23. Approvability Impact of 74-Day Letter Issues	27
Exhibit 24. FDA-Sponsor Communications for FY2005-FY2007 Cohort	
Exhibit 25. Communication Type for FY2005-FY2007 Cohort	29
Exhibit 26. Amendments Submitted for Applications for FY2005 Products	30
Exhibit 27. Types of Amendments Submitted for FY2005 Applications	30
Exhibit 28. Advisory Committee Meetings and Review Designation	31
Exhibit 29. Advisory Committee Meeting Timing and Priority/Standard Designation	32
Exhibit 30. Impact of Major Issues Identified on Approval Rate in FY2005-FY2007 Cohort	33
Exhibit 31. Major Deficiencies Cited in First Action Letter of Multi-Cycle Applications by Category for FY2002-FY2007 Cohort	34
Exhibit 32. Major Deficiencies Cited in First-Cycle Action Letter of Multi-Cycle Applications by Area for FY2002-FY2007 Cohort	35
Exhibit 33. Examples of Issues Observed by Category	35
Exhibit 34. Products with Postmarketing Study Commitments in FY2002-FY2007 Cohort	37
Exhibit 35. Distribution of PMCs for Single- and Multi-Cycle Approvals	
Exhibit 36. Focus Area of Postmarketing Study Commitments for FY2002-FY2007 Cohort.	39
Exhibit 37. Single-Cycle Approval Rate by Sponsor Experience	40

Exhibit 38. Sponsor Experience and Impact of Pre-Submission Meetings	41
Exhibit 39. Cumulative Average First Cycle Communications During Review Period by	
Sponsor Experience	41
Exhibit 40. Approval Rate vs. Sponsor Type and Origin	42
Exhibit 41. First Cycle Approval Rate by Review Designation and Company Size	43
Exhibit 42. Deficiencies in Multi-Cycle Products by Sponsor Size in FY2005-2007	44
Exhibit 43. Cumulative Average First-Cycle Communications During Review Period by Company Size	44
Exhibit 44. Cohort Applications by Office and Review Designation	
Exhibit 45. Submission Timing and First Cycle Approval Rates	
Exhibit 46. Staffing Changes Between Pre-Submission and Review	
Exhibit 47. Impact of Foreign or Domestic Manufacturing Site	49
Exhibit 48. Summary Overview of Recommendations	51
Exhibit 49. Baseline of GRMPs Practices Adopted by Divisions - January 2006 Snapshot	54
Exhibit 50. GRMPs Compliance by Product	55
Exhibit 51. CDER and CBER GRMPs Compliance by Office	55
Exhibit 52. GRMPs Compliance in Review Phase	56
Exhibit 53. GRMPs Compliance in Filing and Action Phases	56
Exhibit 54. Review Communication Practices Preferred by Industry and FDA Focus Group Participants	58
Exhibit 55. Industry and FDA Focus Group Feedback on GRMPs Filing and Planning and Review Activities	59
Exhibit 56. Industry and FDA Focus Group Feedback on GRMPs Advisory Committee, Action and Post-Action Phases	59

EXECUTIVE SUMMARY

In conjunction with the 2002 Prescription Drug User Fee Act (PDUFA) Reauthorization Performance Goals and Procedures (PDUFA III Goals), the Food and Drug Administration (FDA) agreed to meet specific performance goals to improve the effectiveness and efficiency of FDA review of New Drug Applications (NDAs) and Biologic License Applications (BLAs). Several of these goals are focused on improving the review process activities occurring between initial submission of the application and subsequent FDA action regarding the application (i.e., first-cycle review). The focus of this study is to identify and examine what factors contribute to and detract from FDA's ability to make an approval decision during the first-cycle review for products that are ultimately approved without major new data submissions. This evaluation contract was to determine the impact of FDA's initiatives to enhance first-cycle review performance during the five-year period of PDUFA III. The scientific merit of an application, while of critical importance to approval decisions, was not within the scope of this study; nonetheless, a significantly deficient application cannot be expected to attain first-cycle approval, even if the product is ultimately found to be safe and effective.

Booz Allen conducted a two-part study of first-cycle review initiatives: a Retrospective Analysis and a Prospective Analysis. The studies focused on the first-cycle review processes that are conducted on NDAs for new molecular entities (NMEs) and BLAs. The Overall Study Cohort included 185 NME NDAs and BLAs that were received during fiscal years 2002-2007 and reached first action by September 30, 2007. The first-cycle approval rate for the 185 applications was 50%. The FY2002 – FY2007 cohort was comprised of 74% NDAs and 26% BLAs. The NDAs had a 43% first-cycle approval rate, while the BLAs rate was higher for both Center for Drug Evaluation and Research (CDER) (86%) and Center for Biologics Evaluation and Research (CBER) (66%).

Product and Disease Characteristics

The study examined several product and disease characteristics, including review designation, condition severity and mechanism of action. Priority review designation, which is given to applications for products that offer major advances in treatment or provide a treatment where no adequate therapy exists, had the most significant impact on first-cycle approval rates. Within this FY2002 – FY2007 cohort, 45% had Priority designation. Applications with a Priority designation had a higher first-cycle approval rate (68%) than products with Standard review designation (36%) (Note that Priority reviews have a six month goal for initial action, while Standard reviews have a ten month goal for initial action). Booz Allen speculates that this higher first-cycle approval rate for Priority approval drugs reflects a greater effort to resolve issues during the first cycle, which is consistent with FDA's commitment to provide access to therapies for unmet medical needs. Products with a novel mechanism of action (MOA) targeting life-threatening conditions had a greater first-cycle approval rate (62%) compared to that of products with non-novel MOAs addressing non-life-threatening conditions (39%).

Good Review Management Principles and Practices Compliance

We observed that applications that complied with most or all of the assessed Good Review Management Principles and Practices (GRMPs) activities had the highest first-cycle approval

¹ Independent Evaluation of FDA's First Cycle Review Performance – Retrospective Analysis Final Report, Booz Allen Hamilton Inc., January 2006 http://www.fda.gov/ope/pdufa/PDUFA1stCycle/default.htm rates. For applications assessed after the FY2005 GRMPs rollout, application reviews that complied with 80% of assessed GRMPs activities and timeframes² or more had a first-cycle approval rate of 71% compared to the first-cycle approval rate of 50% for those application reviews that complied with 20% of GRMPs assessed activities. In conducting a closer examination of the assessed GRMPs activities and timeframes, there was no single factor that contributed to the higher first-cycle approval rate.

Recommendation: Booz Allen recommends that FDA continue with

GRMPs implementation, ensuring adoption of both GRMPs activities and timeframes. Also, Booz Allen recommends a quality system approach for process improvement and feedback through evaluating quantitative metrics and staff

perceptions.

Issue Identification

The resolution of major application issues was critical to first-cycle approval. In many instances issues identified early in the review process by FDA were not addressed by the sponsor in a timely manner or were not resolved during the first cycle. Applications with major deficiencies identified and documented by FDA either pre-submission or during the review were less likely to be approved in a single cycle than those applications that did not have a major deficiency identified during the same timeframe. However, applications were more likely to be approved in the first cycle if a major deficiency was identified pre-submission (40%) than if major deficiencies were identified during the review (19%). Applications for which no major deficiency was identified either pre-submission or during the review had a high first-cycle approval rate (92%). The majority of multi-cycle applications have major deficiencies in one or two key categories; these were in the critical areas of safety, efficacy or chemistry manufacturing and controls (CMC).

Communication Characteristics

Sponsors continue to take advantage of the pre-submission meeting opportunities: End of Phase 2 (EOP2) and Pre-NDA/BLA. There was a significant increase in the number of applications that had an EOP2 and/or Pre-NDA/BLA meeting from FY2002 to FY2007. In the Prospective Analysis Cohort, 78% of sponsors participated in EOP2 meetings and 93% participated in Pre-NDA/BLA meetings. In addition, sponsors who submitted their application to FDA within six months of the Pre-NDA/BLA meeting had a 71% first-cycle approval rate, as compared to a 39% first-cycle approval rate for those that submitted their application more than six months from the date of the meeting.

The Filing Review Notification, or 74-Day Letter, is an effective tool in communicating deficiencies to sponsors. For applications submitted FY2005 – FY2007, 62% of these applications had all potential review issues³ that were listed in the 74-Day Letter resolved by the action date. Of those that resolved the potential review issues conveyed in the letter, 62% were

.

² For the purposes of evaluating GRMPs compliance and impact, five key activities and associated timelines were considered based on the importance of the activity, as well as the availability of information to assess compliance with these activities: hold filing meeting, communicate filing review issues to applicant, hold mid-cycle meeting, complete primary review, and hold labeling discussions (for approval and approvable actions).

³ Review issues are those issues identified during the filing of an application that may potentially impact approval.

approved in the first cycle, indicating that FDA successfully identified and communicated important review issues to the sponsor in the Filing Review Notification..

Throughout the review cycle, the FDA and sponsors frequently engage in informal communications (email, telephone, and fax) in addition to face-to-face meetings. Analysis of Action Packages⁴ and FDA systems demonstrated that the frequency of FDA-sponsor communications was similar for single-cycle and multi-cycle reviews for the first three-quarters of the application review cycle. In the final quarter of the review cycle, however there was a significant increase in communications for single cycle approvals compared to multiple cycle applications. Approximately 70% of these additional communications were related to labeling and postmarketing study commitments (PMC) issues, which is not surprising since these communications are needed in the final stages of an approval action.

Recommendation:

Booz Allen recommends a continued shift in emphasis of discussing data in addition to application format issues in key pre-submission meetings so as to promote earlier issue identification and resolution. Booz Allen also recommends that FDA should continue to use the 74-Day Letter to communicate application deficiencies early in the review process. To improve the efficiency and the effectiveness of the review process, Booz Allen recommends that FDA and sponsors agree on an application review communication protocol during filing determination, which would set expectations for sponsors about appropriate methods (e.g., secure email) and timeframes for FDA communication.

Sponsor Characteristics

Sponsor size was a contributing factor to first-cycle approval rates, with large companies receiving first-cycle approval 58% of the time, compared to only 41% for small companies. Large companies were more likely to have prior FDA experience than small companies, a factor which is also correlated with higher first-cycle approval rates. These larger, more experienced companies often took advantage of opportunities to discuss product development issues in presubmission meetings than smaller companies. Further, large companies on average had more communications with FDA throughout the application review cycle than smaller companies, which may have helped them to more rapidly identify and address potential review issues. Even for multi-cycle applications, smaller sponsors tended to have deficiencies covering a wider spectrum included in the action letter compared to larger sponsors, further suggesting that larger companies have fewer review issues and are able to leverage their experience and resources to identify and resolve issues in a timely manner. Booz Allen speculates inexperienced sponsors would probably benefit from additional FDA-initiated efforts to clarify review processes and guidances on product development.

Recommendation:

Booz Allen recommends that sponsors should maximize the efficiency and the effectiveness of the review process by tracking and resolving the issues identified during presubmission meetings (e.g., EOP2, Pre-NDA/BLA), and actively resolving those issues identified during the review phase to the extent practicable.

⁴ Action packages are a collection of important documents generated during the review of an application.

FDA Characteristics

The FDA received a significantly higher number of NDAs for NMEs and BLA submissions in the fourth quarter (44% of annual total) compared to any other quarter in the calendar year (19% of total per quarter, on average). These applications had the lowest rate of first-cycle approvals. Examination of other factors (e.g., review designation, sponsor size, sponsor experience) did not provide any insight regarding the significant differences with these applications in comparison to applications submitted in other quarters. Booz Allen speculates that application quality may contribute to the lower first-cycle approval rate of fourth quarter submissions; however, the quality of an application was not within the scope of this study.

STUDY OVERVIEW

PDUFA IV), authorizes FDA to collect fees from companies that produce certain human drug and biological products. These revenues provide FDA with additional resources to expedite and improve the review of human drug and biologic product applications. In conjunction with the PDUFA III Goals, FDA agreed to meet specific performance goals to improve the effectiveness and efficiency of FDA review of NDAs and BLAs.⁵ Several of these goals are focused on improving the review process activities occurring between initial submission of the application and subsequent FDA action regarding the application (i.e., first-cycle review). The focus of this study is to identify and examine factors, excluding scientific merit, that contribute to and detract from FDA's ability to approve an application during the first-cycle review.

FDA, industry and the public benefit when a well-managed application review process allows sponsors with applications that meet the safety and efficacy standards for approval to resolve all issues (e.g., clarification of, or additional analyses, negotiation of labeling, and postmarketing study commitments) within a single review cycle. Efficient review allows FDA to fulfill its public health mission to ensure that safe and effective products are available to the public in a timely manner and allows for efficient use of resources. The public benefit from timely access to safe and effective therapies and first cycle approval allows the sponsoring company to market the product sooner and capture revenues. Yet, not all products should or can be approved in a single cycle. If FDA uncovers substantial deficiencies during an application's first-cycle review or a sponsor does not respond to requests for information in a timely manner, then additional review cycles may be necessary to address all deficiencies in an application.

The PDUFA goals specify that FDA will retain an independent expert consultant to evaluate the application review process improvement initiatives and the impact of GRMPs. FDA has contracted Booz Allen to perform the independent program evaluation of the application review process.

Objectives and Scope

The goal of the evaluation was to identify factors that contributed to or detracted from first-cycle Approvals, as well as determine the impact of FDA's implementation of two initiatives to enhance first-cycle review processes and performance during the five-year period of PDUFA III. In the first initiative, CDER and CBER created a joint guidance, *Good Review Management Principles and Practices (GRMPs)*, which describes a well-managed process for review of NDAs, BLAs and efficacy supplements, particularly during the first-cycle review. One of the goals of the GRMPs was to improve the rate of first cycle approvals without altering the approval standards. FDA believes that it is in everyone's best interest, FDA, the sponsor, and society if an otherwise approvable drug is approved during the first cycle. For the second initiative, FDA agreed to provide applicants with early notification of potential NDA and BLA review issues identified during the filing review (i.e., the 74-Day letter). The scientific merit of an application, while of critical importance to the regulatory action, was beyond the scope of this study.

_

⁵ The PDUFA III goals can be found at http://www.fda.gov/oc/pdufa/PDUFAIIIGoals.html. As of September 2007, FDA began operating under PDUFA IV. PDUFA IV goals can be found at http://www.fda.gov/oc/pdufa4/pdufa4goals.html

Booz Allen conducted a two-part study of first-cycle review initiatives: a Retrospective Analysis and a Prospective Analysis. The studies focused on the first-cycle review processes for marketing applications for NMEs and BLAs. The Retrospective Analysis, published in January 2006⁶, represented an interim analysis of first-cycle approval factors for NME applications submitted between FY2002 and FY2004. The Prospective Analysis analyzed the remaining PDUFA III applications. Specific objectives of the two Analyses are discussed in Exhibit 1.

Exhibit 1. Study Objectives

Study	Objectives
Retrospective Analysis	 Conduct a retrospective review of the Action Packages for completed application reviews for NDAs for NMEs and BLAs submitted from FY2002 through FY2004 (October 1, 2001 through September 30, 2004) and categorize applications by the number of review cycles.
	 Review the available documentation for FDA review activities associated with each of these applications including the Action Package (e.g., discipline reviews, summary memoranda, meeting minutes, action letters, records of Advisory Committee meeting, if any, correspondence, and amendments) and resubmissions that address FDA's requests for the applicant to respond to application deficiencies.
	Document FDA's requests for additional clinical data, clarifications, re-analyses, and other similar and related requests made prior to an Action Letter, along with the applicant's responses and identify any extensive requests.
	 Identify reasons for multiple-cycle reviews, including deficiencies cited by FDA for each application not approved on any given cycle. Where possible, determine when each deficiency was first noted and when the sponsor was notified.
	 Identify those cases where there was a significant deficiency that could not have been resolved during the first-cycle regardless of when the applicant had been notified. To the extent possible, identify deficiencies listed in an action letter that might have been resolved with earlier notification.
Prospective	Use the findings of the Retrospective Analysis as the basis for the Prospective Analysis
Analysis	Conduct a Prospective Analysis of PDUFA III NMEs and BLAs from FY2005 to FY2007 while they are under review, or immediately after review had been completed.
	Examine best practices that lead to first-cycle approvals, the underlying characteristics that result in multiple cycle reviews, and the impact that GRMPs have had on the review process.
	Determine whether there are correlations between review activities and the outcome of the first review cycle for NDAs for NMEs, and BLAs, submitted during PDUFA III.
	Solicit feedback from industry and FDA review staff about key concerns and challenges in obtaining first-cycle approvals and preventing multiple-cycle reviews.
	Gather information about the effect on review of implementing the GRMPs, including changes in workload, level of staff experience, opportunity cost of training, and other obligations.
	 Determine the impact of the implementation of the GRMPs on the process of first-cycle reviews of NDAs for NMEs and BLAs submitted during PDUFA III. Performance before and after implementation of the first-cycle initiatives, including notification of filing issues, use of GRMPs, and training on GRMPs, will be evaluated.

This report reflects integrated findings from the entire first-cycle review initiative evaluation study (Retrospective and Prospective Analyses). This report also includes an assessment of GRMPs impact (Appendix A) and the sponsor perspective gained through interviews and focus groups (Appendix B).

⁶ Independent Evaluation of FDA's First Cycle Review Performance – Retrospective Analysis Final Report, Booz Allen Hamilton Inc., Jan. 2006 http://www.fda.gov/ope/pdufa/PDUFA1stCycle/default.htm

Study Cohorts

The total product applications evaluated for this study included 185 NME NDAs and BLAs that were received during fiscal years 2002-2007 and reached first action by September 30, 2007⁷. The 185 products were divided into two cohorts, the Retrospective Analysis and Prospective Analysis.

- Retrospective Analysis Cohort includes 77 products submitted between FY2002 and FY2004 that received action by December 1, 2004.
- Prospective Analysis Cohort includes 85 applications submitted between FY2005 and FY2007. This group includes 79 products that reached first action by September 30, 2007 and six additional products that were received in FY2006 - FY2007 but were delayed in reaching first action. For 41 products in the FY2006 - FY2007 cohort additional data was collected by attending review meetings and soliciting Regulatory Project Manager (RPM) input. In addition, for 20 products in the FY2006 - FY2007 cohort sponsor interviews were conducted post-action.
- Overall Study Cohort includes 185 applications submitted between FY2002 and FY2007.
 This cohort included the entire Retrospective Analysis and Prospective Analysis Cohorts. In addition, 23 products, submitted in FY2004 that reached first action after December 1, 2004, missing the cutoff for inclusion for in the Retrospective Analysis Report, were included.

For the Retrospective Cohort, Booz Allen's primary source of information was FDA documented summaries of the application review outcomes, commonly referred to as Action Packages. For the Prospective Analysis Cohort, Booz Allen supplemented this information with additional FDA data, as well as solicited sponsor perspectives. A summary of the timeframes and data associated with each cohort is presented in Exhibit 2.

7

⁷ Six of the 185 applications did not reach action until January 2008

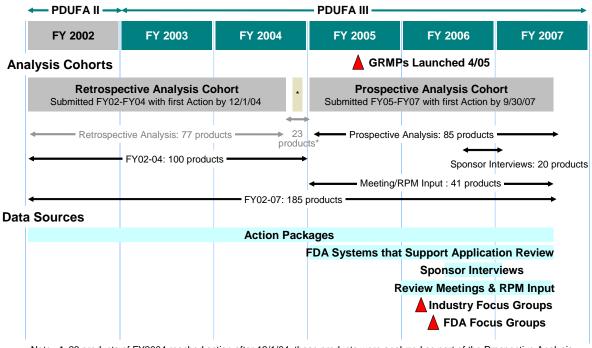


Exhibit 2. Overview of Study Cohorts and Data Sources

Note: *. 23 products of FY2004 reached action after 12/1/04; these products were analyzed as part of the Prospective Analysis.

A more detailed discussion of our approach and sources for data collection is discussed in the following section.

Methodology

Booz Allen followed a systematic methodology for conducting both the Retrospective and Prospective Analyses (Exhibit 3). The predominant difference between the Retrospective and Prospective Analyses were the data sources available for analysis.

Exhibit 3. Data Gathering and Analysis Methodology

1. Identify Potential 3. Analyze Data and 4. Develop Findings **Drivers of Multi-**2. Gather Data **Test Hypotheses** & Recommendations **Cycle Review Leverage FDA Documents** Product/Disease Perform Identify factors that and Systems Characteristics quantitative contribute to, or detract from, the analysis by Review Action Packages **GRMPs** calculating basic first-cycle approval Compliance Search CDER and CBER of submissions statistics (e.g., Issues and systems* mean, frequency, Identify areas for communication and range) **Observe the Review** improvement and Process* Sponsor Conduct additional recommendations Characteristics qualitative Attend meetings and analyses review internal communications* Characteristics Conduct post-action sponsor interviews* **Conduct Focus Groups on GRMPs** and the Review

Experience* • Hold sponsor focus groups * • Hold FDA focus groups*

Note: Asterisk(*) denotes activities performed only in the Prospective Analysis

The following sections provide additional details of our four step methodology, with particular focus on the specific factors analyzed and the data sources used to support the analysis.

Step 1: Identify Potential Drivers of Multi-Cycle Review

The first step consisted of generating hypotheses of potential drivers of single/multiple review cycles and identifying the indicators and/or metrics appropriate for hypothesis testing (Appendix C contains a complete list of hypotheses generated). Booz Allen generated the initial study hypotheses based on our knowledge of the FDA review process and industry experience with the process, as well as consultation with FDA leadership. These hypotheses evolved throughout the duration of the study based on observations, additional analysis, as well as feedback from industry focus groups and FDA leadership. In addition, there were several hypotheses (e.g., application quality, reviewer/division workload) that were not evaluated based on the absence of appropriate indicators or metrics. The hypotheses can be categorized in five major categories: Product and Disease Characteristics, GRMPs Compliance, Issues and Communication, Sponsor Characteristics and FDA Characteristics (Exhibit 4). The full list of hypotheses identified is included in Appendix C: Study Hypotheses.

Exhibit 4. Drivers and Hypotheses of Multi-Cycle Reviews

Factors Key Analysis Areas Sample Hypotheses **Review Designation** Implementing GRMPs will contribute to Product/Disease Mechanism of Action an increase in the first-cycle approval Characteristics Life Threatening Disease rate and an increase in the Licensing Status transparency of the review process Regulatory Project Manager turnover will result in lower first-cycle approval **GRMPs** Impact of GRMPs Compliance Products developed by experienced companies are less likely to require multiple review cycles Application Quality Issues/Deficiencies and Resolution Submissions designated Priority are Issues and Postmarketing Commitments less likely to require more than one Communication Communication review cycle as compared to those Effectiveness/Timing designated as Standard Company Size/Type Sponsor Country of Origin **Characteristics** Experience with FDA Experience in Therapeutic Area Reviewer/Division Workload **FDA** Reviewer Experience Characteristics Staff Turnover Inspections

Note: Red Italics indicate hypothesis categories that were not tested because appropriate test indicators or metrics could not be identified or insufficient data existed.

Step 2: Gather Data

In conducting this study, Booz Allen used multiple sources of data: FDA systems, Action Packages, review observation during FDA internal meetings, sponsor interviews, FDA focus groups and sponsor focus groups. Specific data sources are summarized in Exhibit 5.

Exhibit 5. Overview of Data Sources

Data Source	Description of Data Source and Use
FDA Action Packages	A primary source of data for both the Retrospective and Prospective Analyses was FDA-compiled product Action Packages which contain records of FDA internal and FDA-sponsor communications and application review documents.
Systems that Support Application Review	During the Prospective Analysis, FDA systems that support NDA and BLA application review were used as a supplementary source of information on review communications, timelines, and issues.
Observation of Application Review Meetings	Since data available in FDA documents and systems were insufficient to test some hypotheses, additional data were gathered by observing the specific aspects of the application review process during the Prospective Analysis. Booz Allen observers attended review meetings (e.g., mid-cycle meetings, pre-approval safety conferences, and labeling meetings) that represented a broad spectrum of activities, including milestones as specified in GRMPs. Multiple divisions and offices were represented in the observed meetings. Beginning mid-2006, forty-one application reviews were observed for this activity,
Review Team Input	Where feasible and not available through other sources, input from FDA Regulatory Project Managers and other review team members was solicited regarding: application review activities, FDA-sponsor interactions (format, frequency and timing), nature and timing of issues identified.
Sponsor Interviews	Booz Allen conducted 20 sponsor interviews post-action, to gather data and industry perspectives on the FDA review processes. Interviews were held post-action to ensure the evaluation activities did not disrupt or potentially influence the review. Sponsors with applications submitted during FY2006 and FY2007, which reached action by June 2007 (33 products) were invited to participate in a post-action interview with Booz Allen. Of the invitees, 20 sponsors accepted and were interviewed; these included: 7 large pharmaceutical companies (35%), 3 medium pharmaceutical companies (15%), 5 small pharmaceutical companies (25%), 2 large biotechnology companies (10%), 2 small biotechnology companies (10%), and 1 research institution (5%). Interview discussions focused on FDA-sponsor communication, GRMPs impact, and specific application experiences.
Industry Focus Groups	Booz Allen conducted two, one day focus group meetings with industry to gather perceptions of the GRMPs and perspectives on the root causes for multi-cycle review. Communication effectiveness between sponsors and FDA was also discussed.
FDA Focus Groups	Booz Allen conducted two, half-day focus group meetings with FDA review divisions to gather perspectives on GRMPs implementation status, challenges with implementation, effectiveness of GRMPs training, and perspectives on root causes of multi-cycle review.
Publicly Available Data Sources	Data sources such as company websites were used to supplement product and sponsor company background information such as product/disease characteristics and sponsor profiles (e.g., company size, previous experiences with FDA).

Step 3: Analyze Data and Test Hypotheses

Data were analyzed using both quantitative and qualitative methods to test hypotheses developed. However, the small numbers of product applications limited the ability to demonstrate statistically significant analyses. In addition, the number of product applications meeting the test criteria was even further limited (for example, novel mechanism of action coupled with product origin: in-house vs. acquired technology). As such, most quantitative analyses were limited to basic statistics (e.g., mean, frequency, range). Qualitative analyses

were used to assess factors such as GRMPs impact and effectiveness of FDA/Sponsor communications. Where possible and practical, the study draws logical inferences based on Booz Allen observations and discussions with FDA, however, the small number of product applications (and subsets of applications) impacted the ability to generalize conclusions in some instances. In the process of testing hypothesis through data collection and analysis, we eliminated some hypothesis based on inadequate data quality or insufficient data.

Step 4: Develop Findings and Identify Recommendations

While many hypotheses were identified, only those hypotheses that had notable findings were retained. Using both qualitative and quantitative analyses, Booz Allen generated findings consistent with the study objectives, focusing on the following areas:

- · Best practices that lead to first-cycle approval
- Relationship between review activities and the first-cycle review outcome
- Industry feedback on concerns and challenges in obtaining first-cycle review
- GRMPs impact on the review process overall and first-cycle approval specifically.

Based on these findings, Booz Allen developed recommendations focused on activities that FDA and/or industry could perform to address our findings, particularly to improve first review cycle outcomes. Recommendations were categorized based on the review phases (i.e., presubmission, filing and planning, review, Advisory Committee, action, post-action).

FINDINGS

The following sections present the analysis and implications from the five-year study of factors that contribute to or detract from FDA's ability to make a decision regarding the product application on first-cycle. Major findings are described by hypothesis categories: Product and Disease Characteristics, GRMPs Compliance, Issues and Communication, Sponsor Characteristics and FDA Characteristics. In most instances, our findings are representative of the Overall Study Cohort. However, when there was a notable difference between the findings from the FY2002– FY2004 and FY2005 – FY2007 cohorts, we present these findings by cohort. In addition, there are some analyses that were conducted using a subset of the Overall Study Cohort, based on availability and quality of data (Exhibit 6).

Exhibit 6. Product Application Cohorts, Data Sources, and Analyses⁸

			Dat	a Collection Met	thod
Cohort	Number of Applications	Analyses	Action Packages	Public Data Sources	FDA Application Review Systems
Overall Study	185	Review Designation			
Cohort		Sponsor Characteristics			
		Product Characteristics			
		Pre-Submission Meetings			
		Filing Review Notification	1	1	
		Advisory Committee Meetings	•	· ·	
		Major Review Deficiencies			
		Postmarketing Commitments			
		Review Office Characteristics			
		Manufacturing Inspection			
Prospective	85	Total Review Communications			
Analysis Cohort		GRMPs Impact	✓	✓	\checkmark
		FDA Staffing Changes			

The quantitative and qualitative data collected through observation of application review team meetings, review team input, sponsor interviews, industry focus groups, and FDA focus groups were used in the development of findings and recommendations. Detailed findings for the five categories of hypotheses tested are listed in the following sections.

Product and Disease Characteristics

The first-cycle approval rate for the Overall Study Cohort was 50%. Of the 92 multi-cycle applications, 37 were approved in a subsequent review cycle. At the time of study completion on January 19, 2008, 38 of the multi-cycle applications had received an Approvable letter (Exhibit 7).

⁸ The 77 products analyzed in "The Independent Evaluation of FDA's First Cycle Review Performance – Retrospective Analysis Final Report" are included in the Overall Study Cohort.

Current Status First-Cycle Status 34 Approved (18%) ▶ 8 BLA First-Cycle 93 Approved (50%) Additional ▶ 26 NDA ▶ 35 BLA Cycles ▶ 58 NDA 6 Complete Response (3%) ▶ 6 BLA 14 Complete Response 32 Approvable (17%) 185 Products ▶ 14 BLA ▶ 32 NDA ▶ 49 BLA ▶ 136 NDA 2 NDA 61 Approvable (33%) 1 Not Approvable (1%) withdrawn ▶1 NDA ▶ 61 NDA 17 Not Approvable (9%) 3 Approved (2%) 3 NDA ▶ 17 NDA 13 Not Approvable (7%) ▶ 13 NDA 1 NDA withdrawn

Exhibit 7. Cohort Product Status and Approval Rates

The first-cycle approval rate for individual years throughout the FY2002 - FY2007 cohort ranged from 45% to 53%, with the overall Retrospective Analysis Cohort having a first-cycle approval rate (49%) similar to the Prospective Analysis Cohort (52%).

The FY2002 - FY2007 cohort was comprised of 74% NDAs and 26% BLAs (Exhibit 8). The NDAs had a 43% first-cycle approval rate, while the BLAs rate was higher for both CDER (86%) and CBER (66%). Of the FY2002 - FY2007 cohort applications, products with Priority designation (45%) had a higher approval rate (68%) than products with Standard designation (36%).

Exhibit 8. First Cycle Approval Rate for Overall Study Cohort by Year

Fiscal Year

		Fiscal Year					
	2002	2003	2004	2005	2006	2007	Overall
Total Product Applications	29	35	36	38	32	15	185
Approval Rate	45%	51%	50%	50%	53%	53%	50%
			Ар	plication T	уре		
NDAs	21	29	28	29	21	8	136
Approval Rate	52%	45%	36%	41%	43%	38%	43%
BLAs	8	6	8	9	11	7	49
Approval Rate	25%	83%	100%	78%	73%	71%	71%
			Revi	ew Design	ation		
Standard	20	19	18	17	19	9	102
Approval Rate	35%	42%	39%	24%	37%	44%	36%
Priority	9	16	18	21	13	6	83

				Fiscal Year			
	2002	2003	2004	2005	2006	2007	Overall
Approval Rate	67%	63%	61%	71%	77%	67%	67%
		Appli	ication Typ	e and Rev	iew Desigr	nation	
				NDA			
Standard	13	17	13	14	15	6	78
Approval Rate	38%	35%	15%	14%	33%	33%	28%
Priority	8	12	15	15	6	2	58
Approval Rate	75%	58%	53%	67%	67%	50%	62%
				BLA			
Standard	7	2	5	3	4	3	24
Approval Rate	29%	100%	100%	67%	50%	67%	63%
Priority	1	4	3	6	7	4	25
Approval Rate	0%	75%	100%	83%	86%	75%	80%

The higher first-cycle approval rate for Priority-designated drugs, suggesting greater effort to resolve outstanding issues during that cycle, is consistent with FDA's commitment to provide access to therapies for unmet medical needs. Given the pronounced effect of review designation (e.g., Priority vs. Standard), Booz Allen reviewed the impact of the review designation on all analyses presented. When the review designation resulted in a significant finding for the analyses, the data were presented.

Condition Severity and Mechanism of Action

Life-threatening conditions are those conditions that affect a patient's survival or if left untreated would increase in severity. Mechanism of action describes how an active substance affects the body and its systems. These product characteristics were deemed as significant since products treating life-threatening conditions may have a different risk/benefit assessment than those products for non-life threatening conditions. However, these characteristics did not demonstrate notable effects on the rate of first-cycle approval.

In Exhibit 9, products with a novel mechanism of action and indication for a life-threatening condition had a slightly higher rate of first-cycle approval (62%) compared to products that met none of these criteria. Product applications for life threatening indications had a first-cycle approval rate of 53% and novel mechanism of action applications had a first-cycle approval rate of 59%. Non-novel products for non-life threatening conditions had a first-cycle approval rate of 39%. Booz Allen speculates the severity of the medical conditions addressed, the different levels of acceptable risk, and the urgency for new products might explain these findings.

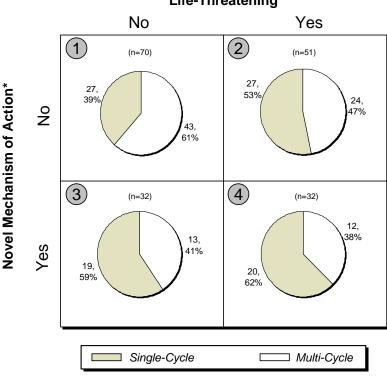


Exhibit 9. Approval Rate vs. Novelty and Indication Life-Threatening

Source: Public Sources, Action Packages; FY02-07 Cohort

Review Designation and Fee Waivers

FDA has developed several programs to expedite review and facilitate product development (Exhibit 10). Fast Track and Priority review programs are used to facilitate the sponsor-FDA interactions and expedite the review processes for products that address serious diseases with significant unmet medical needs. For products that qualify for Fast Track, which is granted during the Investigational New Drug (IND) phase, the FDA may engage in more pre-submission meetings and communications with the sponsors, as well as consider reviewing portions of the application submitted prior to complete submission of the NDA/BLA. Many Fast Track-designated products also qualify for Priority review, which is granted after the NDA/BLA is submitted, and sets the target date to complete application review at six months (standard reviews have a ten-month target date for completion). Orphan product status, as well as other fee waiver opportunities (e.g. small business waiver), provide financial incentives to sponsors but do not impact the review process independently of a Priority review designation.

Exhibit 10. Special Development and Review Programs

Fast Track	Priority Review	Orphan Status	Fee Waivers

	Fast Track	Priority Review	Orphan Status	Fee Waivers
Program Benefits	 Frequent presubmission meetings and correspondence with FDA to discuss development plan Rolling review (i.e., submit sections of application to FDA) 	Faster application review goal (6 months vs. 10 months for Standard review)	 User fee waived Seven year marketing exclusivity Tax credit for up to 50% of clinical testing expenses 	User fee waived
	which is dependent upon availability of FDA resources			
Eligibility Requirements	Treat serious conditionUnmet need	 Unmet need, or Significant improvement over current treatments 	Treat rare disease or condition	 Small business submitting first application, or Public health/ innovation issues⁹

These expedited development and review programs seemed effective in driving single-cycle approvals, as 67% of applications with Priority reviews received first-cycle approval, compared to only 36% for non-Priority applications (Exhibit 11). Similarly, higher first-cycle approval rates were observed for Fast Track and Orphan product applications. Qualification for a fee waiver, however, did not impact first-cycle outcomes, with similar approval rates for applications with or without the fee waiver (48% vs. 51%, respectively). Notably, many Orphan product applications also received Fast Track and/or Priority review designation. Out of the 51 products with Fast Track designation, 32 of the products were submitted by large companies, and 27 (84%) of these products were approved in a single review cycle. Of the Priority review applications, 29 also had Orphan designation, with 21 (72%) of these applications achieving first-cycle approval. Of the 54 remaining Priority review applications, 35 (65%) achieved first-cycle approval. A lack of sponsor's regulatory experience may be a compounding factor in the first-cycle approval rates for the applications that qualified for a fee waiver since most of these products were developed by small companies with no previously approved products (see Sponsor Characteristics).

_

⁹ A user fee waiver may be granted for a small business submitting its first application. Also, a waiver may be granted where: it is necessary to protect the public health; assessment of the user fees would present a significant barrier to innovation due to limited resources; fees will exceed the anticipated costs incurred by FDA for conducting the application review; assessment of the fee for an application filed under section 505(b)(1) pertaining to a drug product would be inequitable because an application for a product containing the same active ingredient filed by another person under section 505(b)(2) could not be assessed user fees. (Section 736(d) of the Federal Food, Drug & Cosmetic Act (FDCA))

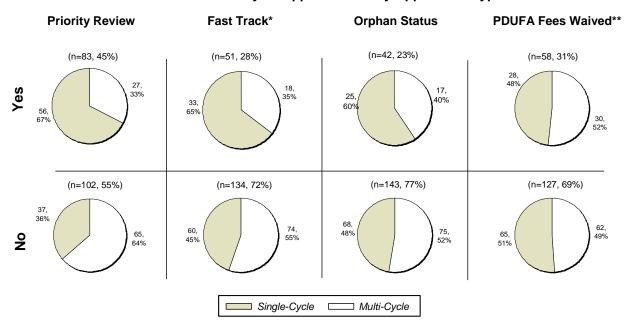


Exhibit 11. First-Cycle Approval Rate by Application Type

Notes: *. 43 of the 51 (84%) products designated as fast track were priority applications; **. Of the 58 that had PDUFA fees waived, 38 had orphan status and 29 were small companies

Source: Booz Allen Analysis, Action Packages, FDA Systems; FY02-07 Cohort

Other Product/Disease Characteristics

Several additional product and disease characteristics were analyzed in the study, but did not have an impact on first-cycle approval rates. There was no significant difference in approval rates for products addressing chronic or acute conditions. Similarly, differences in product origin (in-house or in-licensed) did not have any effect on the approval rate in the first cycle. Finally, products with data from international clinical sites or that had prior foreign regulatory approval had similar first-cycle approval rates as those products that did not.

GRMPs Compliance

In April 2005, FDA formalized GRMPs through the issuance of *Guidance for Review Staff and Industry – Good Review Management Principles and Practices for PDUFA Products* as agreed upon in the PDUFA III goals. This guidance is intended for industry and review staff and focuses on good review management principles and practices as they apply to the first-cycle review of NDAs, BLAs, and efficacy supplements. The GRMPs guidance is based on the collective experience of CDER and CBER with review of applications for PDUFA products. The guidance is intended to promote the practice of good review management based on sound fundamental values and principles. Adoption of GRMPs is intended to improve the quality, efficiency, transparency and consistency of the application review process.¹⁰ The draft GRMPs guidance was published June 28, 2003, and the final guidance in April 2005.

The GRMPs divide the NDA/BLA review process into five distinct phases: filing determination and review planning, review, Advisory Committee meeting preparation and conduct, action, and

¹⁰ Guidance for Review Staff and Industry: Good Review Management Principles and Practices for PDUFA products. April 2005.

post-action. Within these phases, the guidance further identifies 42 review activities and associated timelines for completion within the phases of the review (Exhibit 12).

By End Application By End PDUFA Goal of Month 8 (5) of Month10 (6) Receipt Day 74 Date Review Phase (II)/ AC Phase (III) Post-Action Phase (V) Filing and planning Phase (I) Action Phase (IV) Receive Application 30. Wrap up Meeting 20. Conduct Review 41. Conduct Lessons Learned 2. 3. Assign RPM Begin Regulatory Filing Review Internal Briefings for Signatory 42. Clarify Deficiencies and 21. Mid-Cycle Meeting Authority (as needed) Expected Outcomes 22. Complete Primary Review 32 Preapproval Safety Conference (for NMEs in Acknowledge Application Receipt in Writing 23. Secondary Sign-Off Assign Review Team 24. Issue DR Letters, as appropriate Schedule Filing Meeting 33. Initiate Compliance Check Request Consults (most frequently used) Request (BLAs) Identify Inspection Actions Labeling Discussions (for Applicant Orientation Presentation (optional) Approval and Approvable Actions)
Compile Action Package 11. Conduct Filing Review 25. Plan Advisory Committee (AC) 12. Convey Potential RTF Issues to Applicant Draft Action Letter with Meeting 13. Identify Signatory Authority Conditions for Approval 14. Hold Filing Meeting15. Make Filing Decision 26. Disseminate and disclose applicant 37. Draft Action Letter with List of and FDA background mater 16. Conduct Planning Meeting 27. Conduct AC Meeting 38. Circulate and Review Action 17. Inform Applicant of a Priority Designation in 28. Internal meeting to integrate AC input Package and Letter Writing

18. Communicate Filing Determination to 39. Letter to Signatory Authority 29. Confidential memo to AC to 40 Action announce action Applicant, if RTF 19. Communicate Filing Review Issues to Applicant

Exhibit 12. GRMPs Phases and Activities

Note: Red boxes indicate GRMPs activities assessed to measure compliance

In 2006, Booz Allen analyzed the status of GRMPs implementation, the impact of GRMPs, and the sponsor perception of GRMPs on the review process (Appendix A: GRMPs Implementation Status, Appendix B: Sponsor and FDA Focus Group Findings). For the FY2005 - FY2007 cohort, Booz Allen evaluated GRMPs compliance and impact by examining five key activities and their associated timelines as they applied to product application reviews:

- Hold filing meeting
- Communicate filing review issues to applicant
- Hold mid-cycle meeting
- Complete primary review
- Hold labeling discussions (for approval and approvable actions)

The choice of these five activities was based on the importance of the activity, as well as the availability of information to assess compliance with these activities. Specifically, these activities provided consistent documentation (e.g., meeting minutes, correspondence) to determine the timing and existence of these activities. In determining compliance rates, Booz Allen assessed whether the activity was conducted within the timeframes. For example, if a review team conducted three of the five assessed activities within the prescribed GRMPs timeframes, the compliance rate was captured as 60% (3 of 5 tasks).

We observed that applications that complied with most or all of the assessed GRMPs activities had the highest first-cycle approval rates (Exhibit 13).

Increasing Compliance 20% or less1 80% or more 2 40% 60% (n=14)(n=34)(n=20)(n=17)11, 5, 55% 29% 50% 41% 20, 12, 59% 9. 50% 71% 45% Single-Cycle Multi-Cycle n=85 products

Exhibit 13. First Cycle Approval Rate by GRMPs Compliance

Notes: 1. One product with 0% GRMPs compliance was not approved in the first cycle; 2. Five products with 100% GRMPs compliance had 60% first-cycle approval rate.

Source: Booz Allen Analysis, Action Packages, FDA Systems; FY05-07 Cohort

For the standard review products that had 20%, 40%, or 60% compliance, the overall first-cycle approval rate was similar (Exhibit 14).

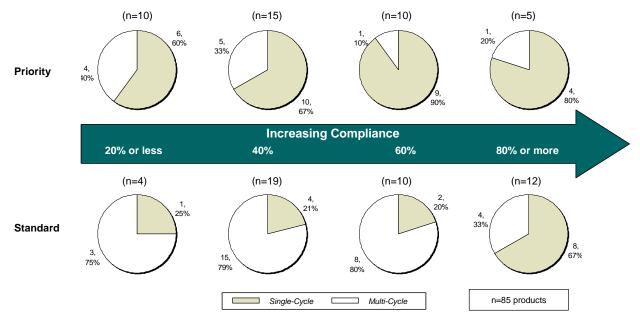


Exhibit 14. First Cycle Approval Rate by GRMPs Compliance and Review Designation

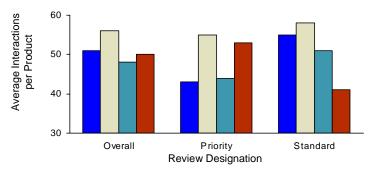
Source: Booz Allen Analysis, Action Packages, FDA Systems; FY05-07 Cohort

Booz Allen further examined first-cycle approval rates associated with increased GRMPs compliance to identify other factors (e.g., early communication, communication frequency) that may be related to or responsible for higher first-cycle approval rates. However, the improved rates associated with GRMPs compliance could not be attributed to any specific aspect of GRMPs. With the limited data, Booz Allen did not perform a multi-variable analysis of GRMPs and other non-GRMPs factors that might affect first-cycle approval rates (e.g., application quality).

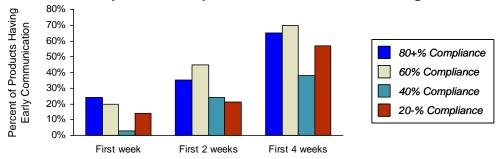
Compliance with assessed activities was not associated with earlier FDA communication with sponsors (Exhibit 15). Overall, GRMPs compliance had no association with the frequency of communications between the FDA and the sponsor during a product review. However, for Standard review designated applications, greater GRMPs compliance may have been associated with a slight increase in communication frequency.

Exhibit 15. GRMPs Compliance and FDA-Sponsor Communication Frequency and Early Communication Timing

GRMPs Compliance vs. Sponsor Communication Frequency



GRMPs Compliance vs. Sponsor Communication Timing



Weeks Since Submission

Note: Interactions with sponsor counted all documented communications between review team and the sponsor (e.g., meeting, phone call, email, fax, and etc.)

Source: Booz Allen Analysis, Action Packages, FDA Systems; FY05-07 Cohort

While observing internal review meetings for the 41 FY2006 - FY2007 products Booz Allen noted that review teams that captured post-meeting action items tended to spend less time revisiting issues in subsequent meetings, especially when action was needed by a discipline reviewer that did not participate full-time in the application review. While the observed sample size was too small to generalize, the structured meeting and documentation practice appeared beneficial. These observed activities were not required by GRMPs. The activities included scheduling regular team meetings, briefly summarizing team meeting minutes and action items, and consistently documenting information requests sent to sponsors.

Issues and Communication

Application issue identification and communication were key factors analyzed given the existence and severity of unresolved issues that result in multi-cycle reviews. Booz Allen examined interactions between FDA and sponsors prior to application submission and then during the review phase (Exhibit 16). Specific variables evaluated included the timing and frequency of meetings, timing of communication of application issues, and use of postmarketing

commitments. Our analysis was limited to those communications and issues that were documented, reported, or observed. For pre-submission meetings, documentation was not available for all pre-submission events, but most significant milestone meetings (e.g., End of Phase 2) were included in the Action Packages or FDA systems, and comprised the basis for the pre-submission analyses. For review communications, we relied on Action Packages and FDA systems in combination with observations at review meetings and review team input.

Submission Action Date Phase 1 Phase 2 Phase 3 Application Review Phase 4 or Pre-IND NDA/BL/ 2nd Cycle 1 仓 EOP2 Meeting Pre-NDA/BLA 74-Day Filing Letter (2) 3

Exhibit 16. Overview of FDA-Sponsor Communications

	Type of Communication	Timing	Expected Outcomes	
1	End-of-Phase 2 Meeting	 After completion of Phase 2 clinical trials 	 Discuss number and types of studies for Phase 3 clinical trial, including plans and protocols 	
	•	20.0.0	Reach an agreement on primary endpoints	
		Phase 3 trials	 Identify and address any safety and/or scientific issues 	
2	Pre-NDA/BLA	After completion of	Reach agreement on:	
	Meeting	Phase 3 clinical trial	 Data presentation 	
		Prior to submission of	Format	
		NDA/BLA	– Index	
			 Statistics analysis plan 	
			Discuss electronic submission structure	
			 Discuss any potential filing issues 	
3	Filing Review Issues	 On or before 74 days 	FDA communicates potential review issues	
	(74-Day Filing) Letter		after receipt date of application	 Sponsor responds to FDA's concerns through amendments to the application
4	Information Requests (e.g., letter, fax,	 As required during the application review 	 FDA provides sponsors with a chance to address concerns or issues with their application 	
email, phone)	email, phone)		 Sponsors respond to information requests in a timely manner 	
5	Amendments	 As required based on FDA requests during the application review 	 FDA receives requested information in a timely manner so that review of application is not disrupted 	
			 Sponsor addresses FDA's requests through submission of data, analysis, and conclusions 	

Pre-Submission Meetings

Pre-submission meetings between the FDA and sponsors provide an opportunity to review and discuss the status of the product in development and to agree on the planning for the subsequent stages of product testing and filing. The two main meetings that occur prior to

application submission are the End of Phase 2 meeting(s) and Pre-NDA/BLA meeting. End of Phase 2 meetings are held after Phase 1 and Phase 2 clinical trials have been completed. These meetings are intended to determine whether a product is safe to proceed to Phase 3 clinical efficacy trials and agree on pivotal trial design. Pre-NDA/BLA meetings are conducted after the completion of all clinical studies that will be included in the submission.

EOP2 Meeting Timing of Major Issue Identification for Multi-Cycle Products with EOP2 Meeting (n=66)(n=37)37, 56% Yes 15, EOP2 41% 29 Pre-NDA/BLA During Review 6. 16% (n=19)No 15, 79% □ Single-Cycle □ Multi-Cycle

Exhibit 17. Effect of End of Phase 2 Meetings on Approval Rate for FY2005-FY2007 Cohort

Source: Booz Allen Analysis, Action Packages, FDA Systems; FY05-07 Cohort

In the FY2005 - FY2007 cohort, ¹¹ EOP2 meetings, perhaps surprisingly, did not appear to have a positive impact on first-cycle approval rate. Of the 66 products with EOP2 meetings, 44% received first-cycle approval, while 79% of products that did not have EOP2 meetings were approved in the first cycle (Exhibit 17). Of the 37 multi-cycle application reviews that had EOP2 meetings, the deficiency that led to the failure to achieve approval was identified in the EOP2 meeting 43% of the time. However, this observation stands in contrast to the data from the FY2002- FY2004 cohort, in which 52% of the 46 products that had an EOP2 meeting were approved in the first cycle vs. 29% for the 21 products that did not. Booz Allen notes that there was a significant increase in the number of applications that had EOP2 (78%) or Pre-NDA/BLA meetings (93%) in the FY2005 - FY2007 cohort compared to the FY2002 - FY2004 cohort.

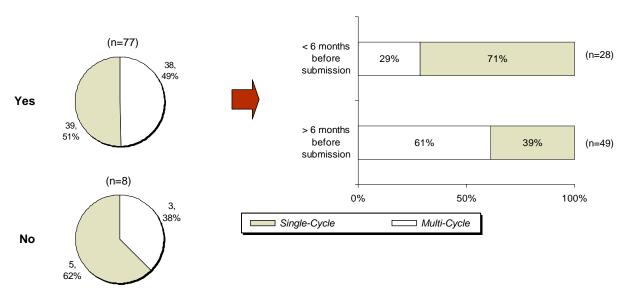
The main purposes of the Pre-NDA/BLA meeting are to discuss the efficacy evidence from the Phase 3 trials, identify unresolved issues and agree on the format for the submission, including data presentation methods. In the FY2005-FY2007 cohort, Pre-NDA/BLA meetings were held for virtually all applications, so the approval rate nearly matches that of all products in the Overall Study Cohort (Exhibit 18).

¹¹ Only the FY2005-FY2007 cohort could be analyzed, since the data source for earlier products was limited to Action Packages, which contain limited if any information regarding pre-submission meetings.

Exhibit 18. Effect of Pre-NDA/BLA Meetings and Timing on Approval Rate for FY2005-FY2007
Cohort

Pre-NDA/BLA Meeting Held?

Timing of Pre-NDA/BLA Meeting



Source: Booz Allen Analysis, Action Packages, FDA Systems; FY05-07 Cohort

There appeared to be a difference observed in the first-cycle approval rate for products that submitted their application within six months of the Pre-NDA/BLA (71%) vs. those that waited more than six months (39%). Additionally, this higher first-cycle approval rate (71%) for applications submitted within six months was in contrast to the data in the FY2002- FY2004 cohort, in which only 46% were approved in the first cycle. Based on interviews with sponsors, Booz Allen speculates this improvement may be explained by a shift in emphasis by FDA on the data review, rather than application format issues, during the Pre-NDA/BLA meetings.

Nearly three-quarters (73%) of product applications had both a Pre-NDA/BLA and EOP2 meeting in the Prospective Analysis Cohort, which was a significant increase from the Retrospective Analysis Cohort (57%). Interestingly, products that had both meetings had a lower first-cycle approval rate (44%) than products that had only one or neither meeting (Exhibit 19). Further analysis regarding sponsor experience and impact on first-cycle approval is discussed in Sponsor Characteristics.

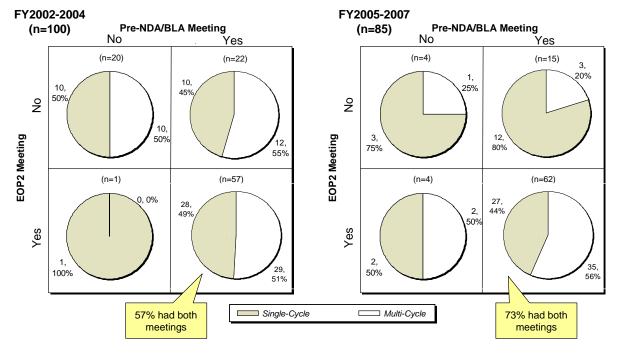


Exhibit 19. Incidence of Pre-NDA/BLA and EOP2 Meetings

Source: Booz Allen Analysis, Action Packages, FDA Systems; FY02-07 Cohort

Filing Review Notification (74-Day Letter)

FDA evaluates the application within the first 60 days of its receipt to determine if it is sufficiently complete to conduct a full review. If FDA determines that the application can be filed (i.e., the application is sufficiently complete), the application review continues. Under PDUFA III, FDA agreed to communicate to applicants any significant review deficiencies identified during the filing review by day 74 of the review cycle. Sending the Filing Review Notification was also specified as an activity in the Filing Review phase of the GRMPs. FDA considers the Filing Review Notification, commonly referred to as the 74-Day Letter, a preliminary review. FDA does not consider this review to be comprehensive nor indicative of deficiencies that may be identified later in the review cycle¹². Similarly, FDA may not necessarily communicate deficiencies previously identified prior to the Filing Review (e.g., issues previously communicated during EOP2 or Pre-NDA/BLA meetings).

The 74-Day Letter was implemented to comply with PDUFA III goals in early 2003¹³ (Exhibit 20). The 74-Day Letter was evaluated for effectiveness as a tool to provide earlier communication of issues to sponsors.

¹² SOPP 8401.3. Filing Action – Communication Options. Version #1. May 11, 2003

¹³ PDUFA III goals were to provide the sponsor a notification of deficiencies prior to the goal date for 50% of applications in FY 2003, 70% in FY 2004, and 90% in FY 2005, FY2006, and FY 2007.

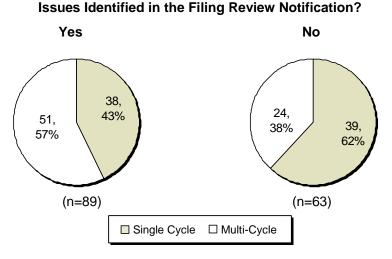
29 35 36 38 32 15 100% Percent of Applications 75% Issues Identified ■ No Issues Identified ■ No Filing Review Notification Sent 50% 28 8 25% 13 12 17 12 0% 2002 2003 2004 2005 2006 2007 Fiscal Year

Exhibit 20. Filing Review Issues Identified by Year

Source: Booz Allen Analysis, Action Packages, FDA Systems; FY02-07 Cohort

Since implementation of the 74-Day Letter, the number of letters with no issues identified has remained fairly constant. This suggests that upon adoption, FDA immediately began using this new tool for its intended goal of early sponsor communication, instead of sending a letter (e.g., with no issues identified) primarily to comply with the PDUFA III goals. Significant deficiencies were identified in 59% (89 of 152) of the applications for which a 74-Day Letter was sent to the sponsor (Exhibit 21). Although the filing review is a preliminary and non-comprehensive review, it appears to provide early identification of applications that are at risk for not being approved in the first cycle.

Exhibit 21. Impact of Issue Identification in Filing Review Notification for FY2002-FY2007 Cohort



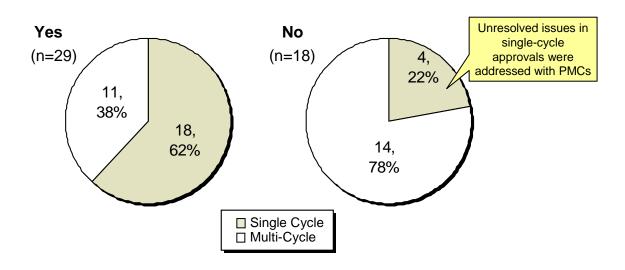
Note: Of the 185 applications, 33 did not have a Filing Review Notification. The total products included in this analysis is 152.

Source: Booz Allen Analysis, Action Packages, FDA Systems, FY02-07 Cohort

Of the 89 applications that had deficiencies identified in the 74-Day Letter, only 43% were approved in the first cycle, whereas 62% of applications with no significant deficiencies identified during the review were approved in the first cycle. Of the 24 multi-cycle applications that did not have any issues documented in the 74-Day Letter, 10 had issues identified in EOP2 or Pre-NDA/BLA meetings, and 14 had issues identified during the review.

The 74-Day Letter was an effective tool for early communication and issue resolution for those applications approved in a single cycle as well as those applications that were not approved in the first cycle. In the Prospective Analysis Cohort, 62% (29 of 47) of applications had all their potential review issues identified in the 74-Day Letter resolved by the action date (Exhibit 22). Of those that resolved all potential review issues identified in the 74-Day Letter, 62% were approved in the first cycle, indicating that the filing review successfully identified and communicated most of the major review issues to the sponsor in time to resolve them. As expected, a much smaller percentage (22%) of those applications with issues remaining unresolved from the 74-Day Letter at the action date were approved in the first cycle. For these approved applications, the unresolved review issues were not significant enough to negate the overall finding that the product was safe and effective, and were addressed as postmarketing study commitments.

Exhibit 22. Applications with All Filing Review Issues Resolved by Action Date for FY2005-FY2007 Cohort



Note: Of 85 prospective products, 1 didn't have 74 day letter and 37 had no potential review issue identified, hence this analysis is based on 47 applications that had issues identified Source: Booz Allen Analysis, Action Packages, FDA Systems; FY05-07 Cohort

Many of the issues identified in the 74-Day Letter can impact approvability. As the data on 74-Day Letters indicate, the resolution of potential approvability issues during the review process is related to higher levels of first-cycle approval. The case study below, which evaluates the potential for an increase in the first-cycle approval rate, further illustrates the importance of addressing these issues during the review cycle when feasible. (Exhibit 23)

74-day Issues Issue Addressed Issue Impact to Were Issues Issue Reported? **During Review?** Approvability* Resolvable?* Descriptions 3 products 6 products 29 Multi-10 No Unresolved issues were All issues CMC - stability test Cycle 2 products not the approvability resolved Approvability issues Products Safety - need short-term issues seem to be animal toxicity study 19 Yes resolvable by the sponsor 6 products 13 products Unresolved issues were Issues Efficacy - lack of part of the approvability remained 6 products evidence failure to meet unresolved issues Approvability issues pre-specified p-value or could not be non-inferiority margins resolved during Safety - serious dosereview period Unresolved issues were related adverse event the approvability issues 2 products Approvability issues stability/acceptance test, seem to be facility inspection resolvable by the sponsor

Exhibit 23. Approvability Impact of 74-Day Letter Issues

Note: Approvability analysis was based exclusively on Booz Allen high level analysis of summary documents; this analysis was generated solely for the purposes of illustration regarding overall process, rather than any specific application

Source: Booz Allen Analysis, Action Packages, FDA Systems; Subset of FY05-06 Cohort

A subset of 29 multi-cycle applications from FY2005 and FY2006 was analyzed to illustrate the impact of 74-Day Letter issues that were not resolved. In this case study group, 19 of the applications had issues reported on the 74-Day Letter, and 13 of the applications did not resolve the issue by the Action Date. In 10 of these cases, the issue directly impacted the approvability of the application, which included CMC, efficacy, and safety issues. This case study is not necessarily quantitatively representative of the Overall Study Cohort, but rather illustrates that the 74-Day Letter often identifies important issues that impact approvability, and that many of these issues could be addressed during the timeframe of the first-cycle review.

General Communication

The FDA and sponsors frequently engage in informal communications (e.g., email, telephone, and fax) in addition to face-to-face meetings during review of a product application. Sponsors generally contact FDA to determine the status of their product's review or to respond to an information request while FDA contacts sponsors to request critical information and provide sponsors with opportunities to justify their findings and conclusions.

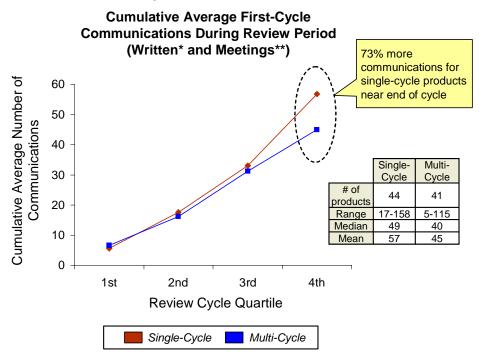


Exhibit 24. FDA-Sponsor Communications for FY2005-FY2007 Cohort

Notes: *. Written include letters, faxes, and emails; **. Meetings include face-to-face meetings and telecons Source: Booz Allen Analysis, Action Packages, FDA Systems; FY05-07 Cohort

Analysis of Action Packages and FDA systems revealed that the frequency of FDA-sponsor communications was similar for single-cycle and multi-cycle reviews for the first three-quarters of the cycle (Exhibit 24). However, in the final quarter of the review cycle, there was a significant increase in communications for single-cycle approvals compared to multiple-cycle applications. Approximately 70% of these additional communications were related to labeling and PMC issues, suggesting that likelihood of approval drives the additional communications, rather than the reverse. This pattern was similar for both Standard and Priority review applications.

Further analysis of the FDA-sponsor communications showed that the overwhelming majority of communications used teleconference or written formats (Exhibit 25). According to an FDA guidance, FDA minimizes the use of resource-intensive face-to-face meetings during the review, which are instead reserved for products with specific issues as outlined in the relevant guidance.¹⁴

28

¹⁴ Formal Meetings with Sponsors and Applicants for PDUFA Products Guidance

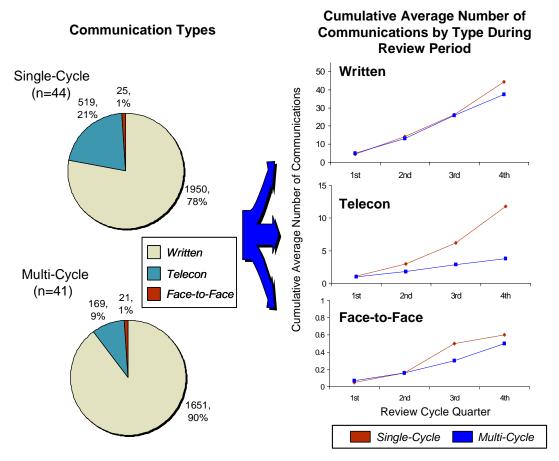


Exhibit 25. Communication Type for FY2005-FY2007 Cohort

Source: Booz Allen Analysis, Action Packages, FDA Systems; FY05-07 Cohort

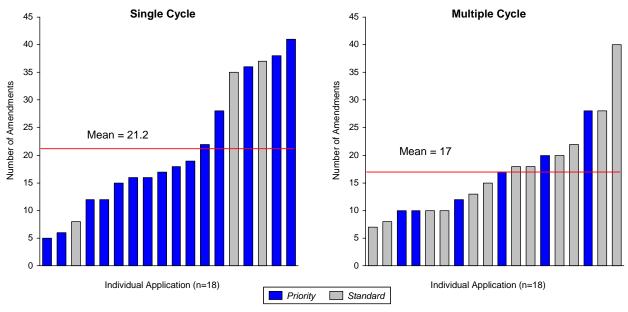
Most product applications (61%) did not have any face-to-face meetings during the review cycle. Booz Allen speculates the review teams focus on quickly resolving the outstanding issues for potential single-cycle products toward the end of the review by using teleconferences.

Amendments

When sponsors respond to FDA's information requests, they submit written amendments to the NDA or BLA application. Sponsors also submit amendments to provide the FDA with additional safety (120-day safety update) and efficacy information that may have been agreed upon in earlier discussions. FDA generally asks for timely submission of these amendments to avoid disruption of the application review.

Booz Allen performed a case study on those sponsors that submitted amendments in FY 2005. Sponsors submitted more amendments, on average, for first-cycle approval products (21.2 per application) than for those that were not approved in the first cycle (17 per application), for all product applications submitted in FY2005 (Exhibit 26). There was no discernible difference between the number of amendment submissions for Priority or Standard review applications. The difference in the number of amendments submitted was almost entirely due to submissions in the fourth quarter of the review cycle. Booz Allen speculates that as with FDA-Sponsor communications and meetings, more amendments are also submitted when a product is nearing the approval Action Date.

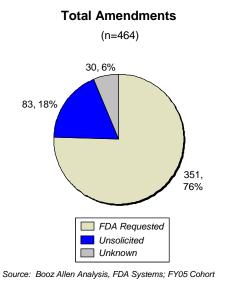
Exhibit 26. Amendments Submitted for Applications for FY2005 Products

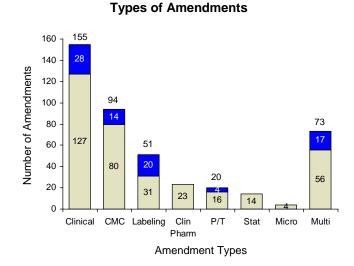


Source: Booz Allen Analysis, FDA Systems; FY05 Cohort

While amendments submitted by sponsors are typically in response to specific requests from FDA, sponsors may also submit amendments without prompting from FDA in order to supplement their application. In the FY2005 cohort of applications analyzed, 18% of all documented amendments were submitted without an FDA request for information. The largest proportion of amendments were related to clinical issues, followed by those regarding CMC and labeling issues.

Exhibit 27. Types of Amendments Submitted for FY2005 Applications





Advisory Committee Meetings

Advisory Committee meetings provide FDA with an additional opportunity to discuss deficiencies of an application by soliciting independent, external advice from experts knowledgeable in specific areas related to drug and biologic products. Although the committee members provide advice to FDA and may recommend approval or disapproval of the application, the FDA is not bound to follow the recommendations of the Advisory Committee (Exhibit 28).

Advisory Committee Meeting Yes No (n=19) (n=64) 20. Priority 37% Review Designation 12, (n=14) (n=88) Standard 36% 36% 56, Single-Cycle ☐ Multi-Cycle

Exhibit 28. Advisory Committee Meetings and Review Designation

Source: Booz Allen Analysis; Action Packages, FDA Systems; FY02-07 Cohort

In the FY2002-FY2007 cohort, only 18% of the product applications had Advisory Committee meetings. The presence of an Advisory Committee meeting did not seem to impact the likelihood of an application being approved in the first cycle, regardless of whether it was a Priority or Standard review application.

Most Advisory Committee meetings took place in the latter half of the review cycle (Exhibit 29). The timing of the Advisory Committee meeting did not impact the first-cycle approval rate for Priority review applications. With the limited data, a slightly greater proportion of Standard review applications with an Advisory Committee meeting in the fourth quarter were not approved in the first cycle than those with the meeting in the third quarter of the review cycle.

Timing of Advisory Committee Meetings for Timing of Advisory Committee Meetings for Priority Applications Standard Applications 15 15 Number of Applications 12 10 10 9 5 5 5 7 5 5 2 2 7 3 3 2 0 1st 2nd 3rd 4th 1st 2nd 3rd 4th Review Cycle Quarter* **Review Cycle Quarter*** Single-Cycle □ Multi-Cycle

Exhibit 29. Advisory Committee Meeting Timing and Priority/Standard Designation

Note: The timeframe of review cycle quarter for a priority review is 0-1.5, 1.5-3, 3-4.5, and 4.5-6 months individually and that for a standard review is 0-2.5, 2.5-5, 5-7.5, and 7.5-10 months separately

Source: Booz Allen Hamilton Analysis, Action Packages, FDA Systems; FY02-07 Cohort

Issue Identification

Applications with major deficiencies¹⁵ identified and documented either pre-submission or during the review were less likely to be approved in a single-cycle than those applications that did not have a major deficiency identified during the same timeframe (Exhibit 30).¹⁶

¹⁵ A major deficiency is defined as a product- or application-related issue that would contribute to preventing first-cycle approval if not adequately addressed.
¹⁶ Issues identified in either the EOP2 or Pre-NDA/BLA meeting are grouped in one pre-submission

¹⁶ Issues identified in either the EOP2 or Pre-NDA/BLA meeting are grouped in one pre-submission category because sponsors can take as much time as needed to resolve an issue before submitting the application, but must resolve them by the Action Date for issues identified during the review.

Were Deficiencies Identified For Applications with No Deficiencies **Documented Pre-Submission, Were Major Pre-Submission? Issues Identified During Review?** (n=43)(n=42)(n=16)(n=26) 100% 100% 3 Percent of Applications Percent of Applications 17 75% 75% 27 24 50% 50% 13 26 25% 25% 15 0% 0% Yes Yes No No ☐ Single-Cycle ☐ Multi-Cycle

Exhibit 30. Impact of Major Issues Identified on Approval Rate in FY2005-FY2007 Cohort

Note: Regarding the two applications with no documented deficiencies prior to the Action Letter, a serious adverse event was discovered for one, while sufficient efficacy for approval was not demonstrated for the other. Both deficiencies were first documented in the Action Letter.

Source: Booz Allen Analysis; FY05-07 Cohort

However, applications were more likely to be approved in the first-cycle if a major deficiency was identified pre-submission (40%) than if major deficiencies were only found during the review (19%). Applications for which no major deficiency was identified either pre-submission or during the review had a higher first-cycle approval rate (92%). The two multi-cycle products that did not have deficiencies identified pre-submission or during review had either marginal therapeutic benefit or a greater risk/benefit profile at the end of the review cycle.

The majority of multi-cycle applications have major deficiencies in only one or two categories (Exhibit 31), however, these were in the critical areas of safety, efficacy or chemistry, manufacturing and controls.

100 **One Category Two Categories** 92 10% 9 80 6 1 **Number of Applications** 9 35% 60 51 15 13 40 32 19 55% 20 19 0 100% CMC Efficacy + Efficacy Safety Efficacy + Safety + Safety + CMC + >2 Total Safety CMC CMC Format Format Categories

Exhibit 31. Major Deficiencies Cited in First Action Letter of Multi-Cycle Applications by Category for FY2002-FY2007 Cohort

Note: A major deficiency is defined as an issue that prevented approval Source: Booz Allen Analysis; FY02-07 Cohort

Of the 92 applications requiring multiple cycles, 51 (55%) were cited for a single significant deficiency in the safety, efficacy or CMC categories. Thirty-two applications failed due to deficiencies in a combination of two of these categories, and two for a combination of application format and either CMC or safety. The nine remaining multiple cycle applications failed with significant deficiencies in more than two categories.

These deficiencies were further categorized into the areas of design (e.g., trial or manufacturing process design), execution (e.g., unacceptable clinical execution), or failure to meet study objectives (e.g., clinical endpoints) (Exhibit 32).

140 5%_ 120 14 Number of Major Deficiencies 20% 100 11 14 80 23 44% 124 60 16 40 18 20 31% 17 0 100% Trial Design Execution **Endpoints** Application Total (Format) Efficacy Safety Application CMC

Exhibit 32. Major Deficiencies Cited in First-Cycle Action Letter of Multi-Cycle Applications by Area for FY2002-FY2007 Cohort

Source: Booz Allen Analysis, Action Packages, FDA Systems; FY02-07 Cohort

Of the 124 major deficiencies cited in 92 first-cycle action letters, 39 were related to trial design, 54 to execution and 25 to endpoints. The remaining six application format deficiencies were related to inconsistent documentation or record keeping, inability to locate information, or failure to translate from foreign languages into English. Exhibit 33 provides examples of the types of application issues that were identified by category type.

Exhibit 33. Examples of Issues Observed by Category

Issue Category	Design	Execution
Efficacy	 Study design was inadequate to provide assurance in enrolling desired patients Additional well-controlled study needed to support effectiveness of the product since only one adequate and well-controlled study was conducted Justification for selecting the non-inferiority margin used in the statistical analysis plan was inadequate Patient population was not appropriately characterized 	 Data analysis did not follow pre-specified statistical plan Treatment effects were small with no meaningful benefit Comparator performance was too variable for a fair assessment of study agent

Issue Category	Design	Execution
Safety	 Comparability data for the pre-clinical studies needed Pharmacokinetic data missing from safety profile Three-month animal toxicity study final report needed Potential drug-drug interactions need further evaluation Potential tumor promoter activity not ruled out 	 Unclear reason for higher accidental injury incidence in treatment group Significant changes in safety profile Too few data to make a reasonable assessment of clinical risk Disagreement on trade name
СМС	Pilot program (excluded from this assessment)	 Characterization information of drug substance inadequate Impurity control of drug substance failed stability test Drug product acceptance testing needs to be tightened in specification Need dissolution profile for batches Manufacturing facility needs to be ready for pre-approval inspection
Format (primarily in missing data)	 List of discontinued patients and all AEs by patient needed List of all AEs reported within 60 days of study discontinuation Full reports from all neurological evaluations/consultations Details for patients who experienced psychiatric events or evaluations needed List of all serious AEs, links to the appropriate case report form, and patient narrative needed 	

Postmarketing Study Commitments

Postmarketing study commitments (PMCs), also referred to as Phase 4 commitments, are studies that are conducted by a sponsor after FDA has approved a product for marketing. FDA requires PMCs for products in certain situations, such as those approved under the accelerated approval provision, based on animal efficacy data, or not sufficiently labeled for pediatric use¹⁷.

¹⁷ Title IX, Subtitle A, Section 901 of the Food and Drug Administration Amendments Act of 2007 (FDAAA) amends the FDCA to authorize FDA to require holders of approved drug and biological product applications to conduct postmarketing studies and clinical trials for certain purposes (section 505(o)(3)(A), 21 U.S.C. 355(o)(3)(A)). This provision took effect on March 25, 2008. The description in this report refers to policies in place prior to FDAAA implementation.

First-Cycle (n=93) (n=37)

13,
14%
80,
86%
80,
86%
84%

Exhibit 34. Products with Postmarketing Study Commitments in FY2002-FY2007 Cohort

Note: Analysis cohort was 130, reflecting 55 multi-cycle products had not been

approved

Source: Booz Allen Analysis, Action Packages, FDA Systems; FY02-07 Cohort

Agreed-upon PMCs are intended to further characterize the safety, efficacy, or optimal use of a product, or to ensure consistency and reliability of product quality. Agreed-Upon PMCs can be used to resolve important issues that do not override the determination that the product is effective and safe for marketing. For the FY2002-FY2007 cohort products, nearly the same proportion of single-cycle (86%) and multi-cycle (84%) applications were approved with PMCs (Exhibit 34). While the percentage of applications with PMCs was similar between single and multi-cycle, there was a significant difference in the number of PMCs assigned.

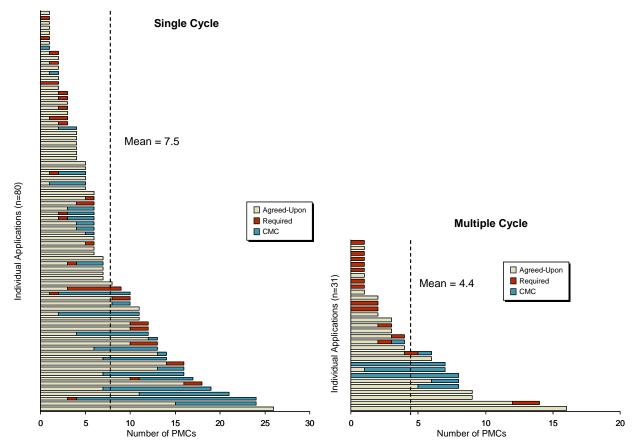


Exhibit 35. Distribution of PMCs for Single- and Multi-Cycle Approvals

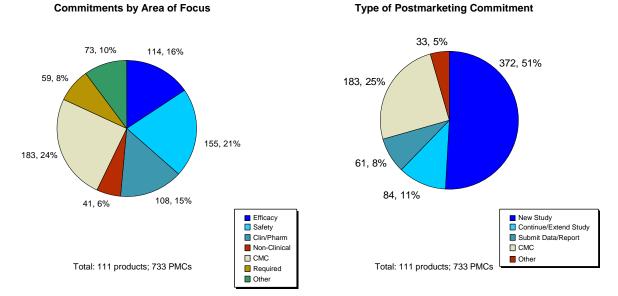
Notes: Required PMCs include Accelerated Approval, PREA, and Animal Efficacy Rule studies; Includes only those products that have PMCs Source: Booz Allen Analysis, Action Packages, FDA Systems; FY02-07 Cohort

The average number of PMCs associated with applications that had PMCs was significantly different for single (7.5) and multiple cycle (4.4) review products (Exhibit 35). This difference was primarily due to a greater number of required and CMC PMCs associated with single-cycle applications. There were a similar number of agreed-upon PMCs for single (5.4) and multiple (4.6) cycle review applications. 18.

Exhibit 36 shows that the greatest proportion of PMCs are related to CMC issues (24%), followed by clinical safety (21%), clinical efficacy (16%) and clinical pharmacology (15%). A new clinical study request constituted 51% of PMCs. A detailed analysis of agreed-upon PMCs and their associated development and tracking processes was conducted in a separate study commissioned by FDA and completed in 2007.

¹⁸ Analysis not shown.

Exhibit 36. Focus Area of Postmarketing Study Commitments for FY2002-FY2007 Cohort



Notes: Studies were classified by their primary focus area from the PMC description; Required PMCs include PREA and Accelerated Approval studies; "Other" PMC includes assay development, surveillance plans, literature reports, and RiskMAPs; New studies are those that were not initiated prior to approval; Continue/extend study refers to those that were ongoing but not complete; Submit data/report is refers to completed studies for which a final report or data had not been submitted to FDA prior to approval. Source: Booz Allen Analysis. Action Packages. FDA Systems: FY02-07 Cohort

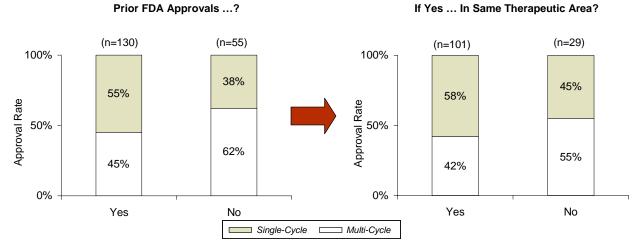
Sponsor Characteristics

Booz Allen investigated sponsor characteristics as factors for influence on first-cycle review rates. Sponsors were characterized by their experience (e.g., prior approvals with FDA in general and in same therapeutic class), the size of the company based on market capitalization, the type of company (pharmaceutical or biotechnology only), and origin based on location of headquarters. Based on observations during the study, many of these factors tended to have a direct or indirect impact on the sponsor's ability to respond to FDA information requests, either through resource availability or knowledge of FDA policies and procedures. In turn, the sponsor's ability to respond to FDA's information requests can impact approvability.

Sponsor Experience

Sponsor experience with the FDA approval processes appears to contribute to first-cycle approvals. Experienced sponsors had first-cycle approval rates of 55% compared to 38% for sponsors with no prior approved products (Exhibit 37).

Exhibit 37. Single-Cycle Approval Rate by Sponsor Experience



Source: Booz Allen Analysis, Public Sources; FY02-07 Cohort

For those sponsors that had prior experience, the first-cycle approval rate was greater if that experience was in the same therapeutic area (58%) than if it was in a different area (45%). This result is consistent with feedback from FDA focus groups, which suggested that unfamiliarity with FDA regulations and the drug/biologic application process is a key problem for inexperienced sponsors and results in poor quality submissions.

Of sponsors with no prior FDA approval experience, 52% opted not to hold an EOP2 meeting compared to 28% of experienced sponsors. For the Pre-NDA/BLA meeting, 20% of inexperienced sponsors did not have the meeting, compared to 14% of experienced sponsors. Despite lower overall approval rates, inexperienced sponsors did not take advantage of opportunities to meet with FDA, where they might have been able to learn and resolve key application issues prior to submission (Exhibit 38).

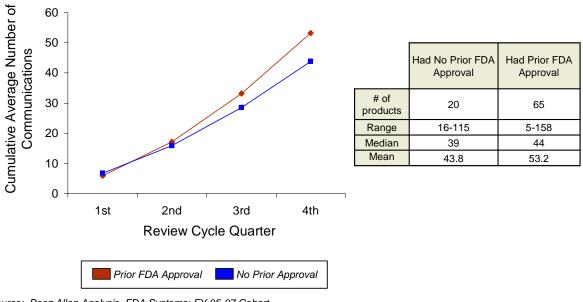
EOP2 Meeting Pre-NDA/BLA Meeting Yes No Yes No (n=94) (n=36)(n=112) (n=18) 12, 61, 33% 48 39% Yes 51, Prior FDA Approval 46, 46% 24, 67% 61% (n=25) (n=11) (n=30)(n=44)11, 10, 44% 16, 33% 36% S 45% 28, 6, 20, 14, 67% □ Single-Cycle □ Multi-Cycle

Exhibit 38. Sponsor Experience and Impact of Pre-Submission Meetings

Source: Booz Allen Analysis, Action Packages, FDA Systems; FY02-07 Cohort

Booz Allen also examined the amount of communication based on sponsor experience. Sponsors differed in the amount of documented communication they had with FDA throughout the review cycle, depending on their level of experience.

Exhibit 39. Cumulative Average First Cycle Communications During Review Period by Sponsor Experience



Source: Booz Allen Analysis, FDA Systems; FY 05-07 Cohort

Sponsors that had prior FDA approvals averaged more communications during the review cycle, with the increase occurring primarily during the last half of the review. These findings are consistent with previous findings that sponsors with applications moving towards approval have more communication with FDA at the end of review to discuss labeling and postmarketing commitments.

Sponsor Size

Large sponsors have usually experienced a successful FDA application submission in the past, so it is not surprising that large sponsors had higher first-cycle approval rates. Applications submitted by large sponsors (i.e., market capitalization greater than \$5 billion) were more likely to gain first-cycle approval for both traditional pharmaceutical and biotechnology companies than were medium- or small-sized (i.e., market capitalization under \$5 billion) pharmaceutical or biotechnology companies (Exhibit 40). Booz Allen speculates that the larger companies have more resources and processes dedicated to supporting the FDA review process than smaller companies.

First-Cycle Approvals by Sponsor Location First-Cycle Approvals by Type of Sponsor Average First-Cvcle 100% 100% Approval Rate = 50% Percent of products with Pharma Biotech (n=19)Percent of products with first-cycle approval 80% 80% first-cycle approval 60% (n=25)60% (n=112)(n=83)(n=9) (n=73) (n=26)40% 40% 54% (n=19)45% 20% 20% 0% 0% Small Med Small Med Large Large US based Foreign based Pharma Pharma Biotech Pharma Biotech Biotech Sponsor Type and Size* Sponsor Location

Exhibit 40. Approval Rate vs. Sponsor Type and Origin

Note: Sponsor Size was based on market cap: Large: > \$5B; Medium: < \$5B and > \$1B and Small: < \$1B; Does not include institutions and non-profit organizations Source: Booz Allen Analysis; FY02-07 Cohort

Overall, biotechnology companies in the study had higher rates of first-cycle approval for their products than did pharmaceutical companies. This difference appears to be largely due to the fact that biotechnology companies in the Overall Study Cohort had a greater proportion of Priority review applications (55%) among their total applications than did pharmaceutical companies (40%). The first-cycle approval rates were also slightly higher for US-based sponsors (54%) than foreign sponsors (45%).

While there were differences in review designations between pharmaceutical and biotechnology companies that impacted the first-cycle review rates, both large and small companies had approximately equal proportions of Priority and Standard review applications in the full cohort (Exhibit 41).

Exhibit 41. First Cycle Approval Rate by Review Designation and Company Size

Review Designation

Priority Standard

(n=50) (n=52)

11, 20, 20, 200

38% 22% Large Company Size* 39, 78% 32. 62% (n=21)(n=23)8. 35% 10, 48% Small 11, 15, 52% 65% Single-Cycle □ Multi-Cycle

Note: *. Does not include institutions and non-profit organizations

Source: Booz Allen Analysis, Action Packages, FDA Systems, Public Sources; FY02-07 Cohort

The approval rate for Standard review applications was similar regardless of company size (38% for large vs. 35% for small). However, the difference in approval rate on Priority applications was much more significant (78% for large vs. 48% for small), and accounts for the greater first-cycle success for large companies. Booz Allen speculates that this substantial difference may indicate that smaller companies have more deficiencies in their applications and have difficulty managing the compressed, six-month review timeframe of the Priority review, while larger companies with more resources are better able to respond to FDA concerns and issues in a timely fashion.

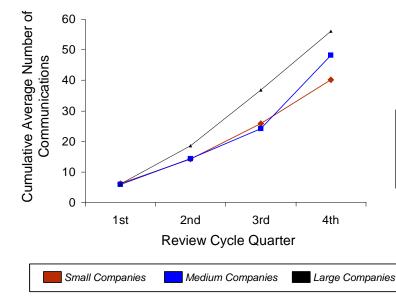
Further analysis of a company's size and application deficiencies revealed a noticeable trend in the number of categories of deficiencies identified and documented in the first action letter of multi-cycle products (Exhibit 42). Small company applications were divided nearly evenly between those with deficiencies in one, two or more than two categories. Medium companies had deficiencies in two categories in just over half of their multi-cycle application Action Letters and did not have any action letters citing more than two categories of deficiencies. Finally, nearly two-thirds of large company action letters of multi-cycle products had only one category of deficiency and there were no action letters with more than two categories. This illustrates that within the Prospective Analysis Cohort, even among applications that were not approved in the first cycle, larger companies had fewer areas with significant outstanding issues, suggesting that they either had better quality submissions or were more successful at resolving issues prior to the Action Date.

Exhibit 42. Deficiencies in Multi-Cycle Products by Sponsor Size in FY2005-2007

Company Size	One Category	Two Categories	More Than Two Categories
Small (n=11)	4 products 3 Efficacy 1 CMC	4 products2 Efficacy and Safety1 Efficacy and CMC1 Safety and CMC	3 Products
Medium (n=8)	3 Products2 Safety1 CMC	5 Products2 Efficacy and Safety2 Efficacy and CMC1 Safety and CMC	None
Large (n=22)	14 Products6 Efficacy6 Safety2 CMC	8 Products5 Efficacy and Safety3 Efficacy and CMC	None

When further examining the differences between small and large companies, there appear to be differences in the number of communications initiated by either FDA or sponsors. Larger companies average more communications with FDA regarding their applications during the first-cycle review than either small or medium companies (Exhibit 43), particularly in the first half of the review cycle.

Exhibit 43. Cumulative Average First-Cycle Communications During Review Period by Company Size



	Small Companies	Medium Companies	Large Companies
# of products	18	14	52
Range	5-115	26-118	18-158
Median	36	39.5	49.5
Mean	40.2	48.5	56.1

Source: Booz Allen Analysis, Action Packages, FDA Systems; FY05-07 Cohort

In addition to the findings already discussed concerning end-of-review communication (i.e., labeling and PMC discussion), Booz Allen speculates that this greater amount of early communication may help larger companies respond to FDA concerns and resolve issues more rapidly. Booz Allen hypothesizes that an increase in resources available to communicate with FDA may explain the higher rate of first-cycle approval observed for large companies than in small or medium companies. In particular, Booz Allen speculates this may help facilitate better

outcomes in compressed Priority review schedules, which is consistent with the higher first-cycle approval for larger companies with Priority applications.

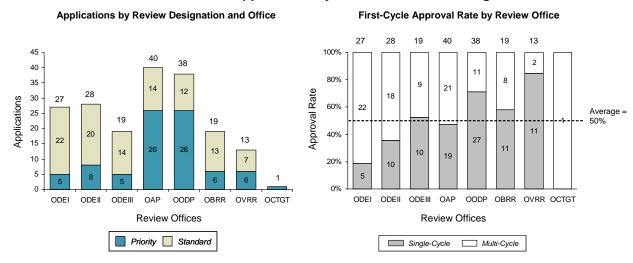
FDA Characteristics

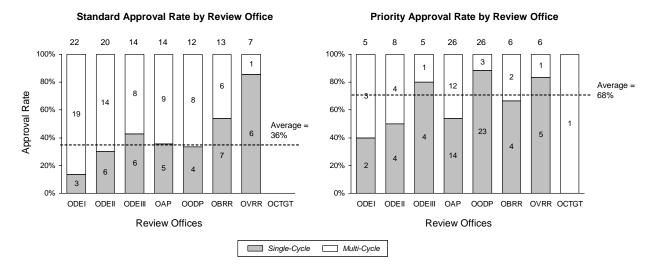
Booz Allen analyzed first-cycle approval rates by Offices (along with other factors) to identify best practices in application review. Booz Allen also studied the number of applications by office, staffing changes and manufacturing inspections to determine their effects on first-cycle approval rates. These factors were analyzed independently without other potential factors that might affect first-cycle approval (e.g., application quality)

Approval by Division

Product approval was analyzed by review office to identify trends. The total number of applications was analyzed as well as the total number of Priority and Standard review designated applications. The first-cycle average approval rate by review office was analyzed and compared to the average overall cohort first-cycle approval rate. Additional analyses of average first-cycle approval rates by office for Priority and Standard designations were conducted (Exhibit 44).

Exhibit 44. Cohort Applications by Office and Review Designation





Source: Booz Allen Analysis, Action Packages, FDA Systems; FY02-07 Cohort

The analysis of application distribution by review offices revealed a range from 1 application to 40 applications per office over the FY2002-FY2007 cohort. The Office of Antimicrobial Products (OAP) and the Office of Oncology Drug Products (OODP) had the largest number of applications (40 and 38, respectively). OAP and OODP also had the largest overall number of Priority-designated applications, with each having 26 applications.

The overall first-cycle approval rate by review office analysis showed that three of the four offices with more than 20 products in the FY2002-FY2007 timeframe had average approval rates lower than the overall cohort average of 50% (Office of Drug Evaluation(ODE) I, ODE II, OAP were lower, OODP was higher than average). The highest overall first-cycle approval levels were found in OODP and Office of Vaccines Research and Review (OVRR), while the lowest were found in ODE I, ODE II, and Office of Cellular, Tissue, and Gene Therapies (OCTGT).

The average overall first-cycle approval rate for Standard applications was 36% for FY2002-FY2007; for Priority approval products it was 68%. In general, the first-cycle approval rate in an office was correlated with the proportion of Priority review applications in the office. The only notable exceptions were ODE III and OVRR, which had higher approval rates than would be expected based on the number of Priority applications, and OAP, which had a lower approval rate than would be indicated by the proportion of Priority applications.

FDA Workload

The number and timing of application submissions were evaluated as indicators of workload since FDA does not utilize 100% time reporting to track the duration of time spent reviewing a particular application and supporting activities.

Number of Submissions by First-Cycle Approval Rate by Quarter **Quarter Submitted** 90 (n=82)100% 80 Number of Applications First Cycle Approval Rate 70 (n=26)80% 60 (n=15)Overall cohort 50 60% (n=21) (n=40)first-cycle approval (n=36)40 rate = 51% (n=31)(n=27)40% 30 20 20% 10 0% 2 3 2 3 4 1 4 Standard Submission Quarter Submission Quarter Priority

Exhibit 45. Submission Timing and First Cycle Approval Rates

Source: Booz Allen Analysis, Action Packages, FDA Systems; FY02-07 Cohort

Forty-four percent of all applications were submitted in the fourth quarter of the fiscal year throughout the cohort period, more than twice as many as the next highest frequency quarter (Exhibit 45). The first-cycle approval rate was also the lowest for applications submitted in the fourth quarter, and the only quarter that was below the study average (38% in the fourth quarter vs. 51% overall). Examination of other factors (e.g., review designation, sponsor size, sponsor experience) did not provide any insight regarding the significant differences with these applications in comparison to applications submitted in other quarters.

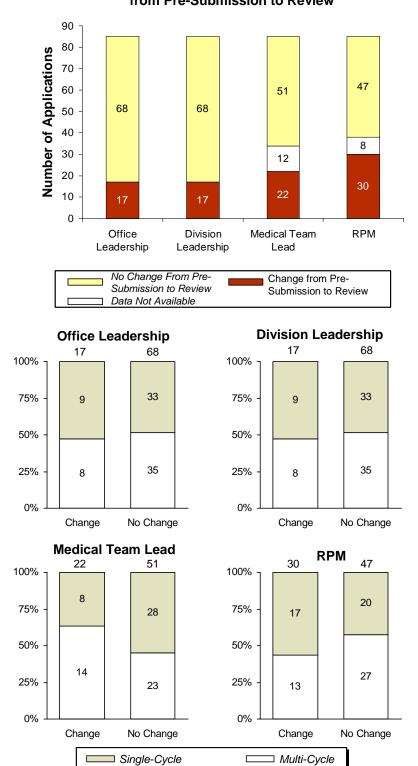
FDA Staffing Changes

Feedback in focus groups with FDA review staff suggested that staffing changes in the management or review team could cause inefficiencies in the review process. This hypothesis was tested in the FY2002-FY2005 cohort, by analyzing first-cycle approval rates as a function of staff changes of Office leadership, Division leadership, Medical team lead, and RPM.¹⁹

¹⁹ Pre-submission documentation of RPM and Medical team lead were not available for all products.

Exhibit 46. Staffing Changes Between Pre-Submission and Review

Applications with Staff Changes
from Pre-Submission to Review



Source: Booz Allen Analysis, Action Packages, FDA Systems; FY05-07 Cohort

Across the cohort, the same staff member was generally involved with the application from presubmission through the review. When staff turnover occurred the RPM was the most common position change (38% RPM change for applications where information was available). Changes in staff between pre-submission and review did not seem to impact the first-cycle approval rate, except for the Medical team lead turnover (56% with no change, 38% with change). Based on limited data, staff turnover did not impact first-cycle approval rates.

Manufacturing Inspection Process

Current Good Manufacturing Practice (cGMP) compliance is integral to the review process and action. For an efficient review, FDA reviewers stressed the importance of effective internal communication with divisions overseeing manufacturing compliance. Interviewees stated that delays in cGMP inspections can slow the review process and/or result in multi-cycle reviews. Manufacturing deficiencies uncovered late in the review cycle may not allow sponsors sufficient time to correct issues before the Action Date. This concern was particularly pronounced for applications requiring inspections at foreign locations which, due to increased administrative requirements as well as field inspector resource constraints, generally have longer lead times.

There was no significant difference observed in the first-cycle approval rate between applications requiring foreign manufacturing site inspection and those with only domestic manufacturing inspections, as shown in Exhibit 47.

Review Designation Manufacturing Site Inspections Priority Standard (n=37)(n=35)n=109 n=72 10, 100% Domestic 9. 29% Manufacturing Site Location 24% 53 75% 38 28. 76% 50% (n=45)(n=64)26 56 25% 34 41% Foreign 18, 40% 0% Foreign Domestic-only 27, Inspections Inspections 60% 38. Single-Cycle Multi-Cvcle

Exhibit 47. Impact of Foreign or Domestic Manufacturing Site

Note: Four products (3 NDAs and 1 BLA) did not have manufacturing site inspections Source: Booz Allen Analysis, Action Packages, FDA Systems; FY02-07 Cohort

These data suggest that despite the potential for delay due to logistical challenges of foreign inspection, FDA manages this process efficiently, without significant delay that impacts first-cycle approval. However, the long lead times for the planning and execution of site inspections (up to four months, with additional vulnerabilities for foreign inspections) can place single cycle approvals at risk for applications with Priority designation, which have compressed review times.

Among Priority review products, the first-cycle approval rate for applications requiring a foreign inspection was lower (60%) than for those with only domestic site inspections (76%), suggesting that the compressed review time may impact first-cycle approval when foreign manufacturing inspections are needed. Indeed, either an inability to conduct or failure of a manufacturing site inspection contributed to the lack of first-cycle approval for one-third of the multi-cycle Priority review applications that required a foreign manufacturing site inspection.²⁰

²⁰ Contributing factor was determined by reviewing deficiencies noted on the first-cycle Action Letter.

RECOMMENDATIONS

Booz Allen developed recommendations based on the analysis and findings for the Overall Study Cohort combined with insights gained during our interviews and focus groups with FDA and Sponsors. In general, our recommendations can be classified as either those that are designed to improve the quality of the submission or those designed to improve the quality of the review process (Exhibit 48).

Exhibit 48. Summary Overview of Recommendations 10 11 4 5 Pre-NDA/BLA Phase 1 Phase 2 Phase 3 Application Review Phase 4 or Pre-IND 2nd Cycle 飠 Û **1** EOP2 Meeting Submission Filing (Clock begins) Meeting Mid-Cycle Meeting 3 Opportunities for improving Opportunities for review process submission quality improvement

		Recommendation
Pre-Submission	1.	Meeting Focus: FDA should continue its recent shift in emphasis on Pre-NDA/BLA meetings to include content in addition to format of product application.
	2.	Quality Measures : FDA should develop application quality measures to encourage future submission quality by offering sponsors an application checklist.
During Review and Post-Action	3.	Communications Protocol : Sponsors and FDA should develop and obtain agreement on an application review communication protocol upon submission (e.g., communication format).
	4.	GRMPs Implementation: FDA should continue to implement GRMPs activities and timeframes for application review.
	5.	Quality System : FDA should supplement the GRMPs guidance with a quality system approach to continuously monitor and refine the process.
Overall	6.	Early Issue Communication: FDA should continue early communication of issues through pre-submission meetings (e.g., EOP2, Pre-NDA/BLA) and during review (e.g., information requests, 74-Day letter).
	7.	Tracking and Resolution of Issues: Sponsors should continue to take advantage of opportunities for FDA feedback on potential and actual application issues such as EOP2, Pre-NDA/BLA, and 74-Day Letter Review Issues; sponsors should actively track and resolve these issues prior to application submission.
	8.	FDA Outreach: FDA should proactively initiate workshops with sponsors to outline communication methods, guidances, and FDA tools available throughout product development.
	9.	FDA Website : FDA should display a prominent tab on the FDA home page that organizes critical information and guidance for sponsors of new drugs and biologics.

Recommendation

- **10. Documentation Manual of Policies and Procedures (MaPP)**: FDA should develop a MaPP outlining best practices for documenting internal meetings and sponsor interactions.
- **11. Documentation of Sponsor Interactions:** FDA should consistently document sponsor interactions that are likely to impact product approvability (e.g., information requests, presubmission conversations).
- **12. Knowledge Sharing Tool:** FDA should develop/use an internal FDA knowledge sharing repository to assist reviewers with approaches to resolve review issues.

Note: Some Offices already have some of these concepts in place.

Pre-submission

FDA provides many opportunities for sponsors to interact with and obtain feedback from FDA prior to and during the application review process. These interactions represent valuable opportunities for the sponsor to obtain feedback regarding potential issues. Sponsors should continue to participate in these meetings. Booz Allen observed higher first-cycle approval rates in applications submitted within six months of having the Pre-NDA/BLA meeting for the FY05 – 07 cohort than in the FY02 – 04 cohort. FDA should continue its shift in emphasis of discussing data, in addition to application format issues.

Developing approaches for improving application quality will be the next challenge for FDA and sponsors after structured review processes have been successfully adopted. Activities such as developing quality measures based on post-action application assessment and development of a quality checklist for sponsors to self-evaluate prior to submission may improve application quality.

During Review

Based on the findings, there is a significant difference in the frequency of communication associated with first-cycle vs. multi-cycle applications. However, interviews with FDA staff indicate many sponsors engage FDA in non-productive communication via phone and email to determine the status of application. To improve the efficiency and the effectiveness of the review process, Booz Allen recommends that FDA and sponsors agree on an application review communication protocol during filing determination. Such a communication protocol would set expectations for sponsors about appropriate methods (e.g., secure email) and timeframes for FDA communication.

Although GRMPs have not yet been fully implemented, preliminary findings indicate that application reviews with high levels of compliance with assessed GRMPs activities had high first-cycle approval rates. As such, Booz Allen recommends that FDA continue forward with GRMPs implementation, ensuring adoption of important milestones and timeframes. Based on an initial 2006 assessment of GRMPs adoption and ongoing implementation, the impact of GRMPs should be assessed after rollout is completed. Additionally, GRMPs need a mechanism for process improvement and feedback through quantitative metrics and staff perception, which could be provided through a quality system approach. The objective of the quality system is to develop the mechanisms needed to sustain and improve the GRMPs. The quality system would include methods to evaluate the effectiveness of the GRMPs and provide processes and procedures to monitor, maintain, and refine the GRMPs.

Overall

Pre-submission meetings identified significant issues that ultimately impacted application approvability. FDA should continue to encourage sponsors to request these meetings and

resolve the issues prior to application submission. Booz Allen findings indicate that the 74-Day Letter is an effective tool for FDA to communicate application issues. As indicated previously, the presence and severity of application issues was a major factor in multi-cycle review. The proactive identification of application issues through the 74-Day Letter allowed applicants in many cases to address application issues prior to action. The FDA should continue to use the 74-Day Letter as an effective tool to communicate application issues.

Sponsors should maximize the efficiency and the effectiveness of the review process by tracking and resolving the issues identified during pre-submission meetings (e.g., EOP2, Pre-NDA/BLA) prior to application submission and actively resolving those issues identified during the review phase to the extent practicable. Sponsors should continue to acknowledge and address the issues presented in the 74-Day Letter. Further, sponsors need to recognize that the 74-Day Letter does not represent a comprehensive listing of all application issues identified previously (e.g., EOP2 or Pre-NDA/BLA) or those that may be identified subsequently during the review process.

Inexperienced sponsors were less likely to hold key pre-submission meetings and had fewer FDA interactions throughout the review. These sponsors would likely benefit from FDA-initiated efforts to clarify review processes and delineate tools and guidances available from FDA during product and application development. One way to obtain this information is to engage in early and open dialog employing FDA-preferred methods (e.g. appropriate forms and correct submission procedures), and develop processes to rapidly respond to FDA requests. The FDA can facilitate these activities with workshops and updated and streamlined guidance portfolios, as well as improving the utility of the website, which includes sections targeted to these sponsors. FDA could also update their website to better organize tools and guidances needed by sponsors during product development. Implementing and maintaining these recommendations may require additional FDA resources, but the cost of these additional resources could be offset, in the long-term, by reducing the incidence of multi-cycle reviews.

Booz Allen recommends that FDA develop a structured approach in the form of a MaPP for identifying and documenting FDA-sponsor interactions. FDA should consider using Customer Relationship Management (CRM) software to document interactions. Based on the importance of issue resolution in achieving first-cycle approval, FDA should develop a knowledge repository or sharing tool to identify, collect, and share successful experiences where issues were resolved during review. More disciplined internal documentation practices will help maintain the FDA's knowledge of issues communicated and information requested regardless of staff transition or long product development timeframes (e.g., multi-cycle review). Developing a knowledge sharing capacity (e.g., cross application search capability to quickly locate information, location for knowledge exchange forums) among review staff will assist reviewers with identifying tested approaches and effective communication methods for issues across therapeutic areas. Many commercial off-the-shelf knowledge management products (e.g., Documentum, Vignette, and FileNet) offer a set of features (e.g., content authoring, content storage, publication management) that could meet FDA's business needs.

APPENDIX A: GRMPS IMPLEMENTATION STATUS

GRMPs implementation began with the publication of guidance in April 2005 and is still continuing. Given this timing, only applications reviewed in the Prospective Analysis Cohort (FY2005-FY2007) were considered in measuring GRMPs compliance.

GRMPs Compliance Baseline

A baseline level for GRMPs implementation was collected through interviews with Division Directors and review staff held in January 2006. Changes in GRMPs adoption were assessed over time as each product in the Prospective Analysis Cohort was reviewed (FY2005-FY2007). Interview data was required because many of the GRMPs steps do not result in documentation that can be analyzed. The baseline assessment of FDA's practices could be used to assess future levels of improvement in compliance (Exhibit 49). The baseline analysis showed that while the majority of GRMPs activities were adhered to, FDA Divisions were challenged to consistently meet timelines after the filing and review planning phase. FDA interviewees cited insufficient staffing to address the review workload as a primary factor in failure to meet GRMPs deadlines.

Post-Action AC Meeting Action Phase Filing Determination and Review Planning Phase Review Phase Phase % implemented3: 12 2 3 4 5 6 7 8 9 10 11 12 13 14 15 16 17 18 19 20 21 22 23 24 25 26 27 28 29 30 31 32 33 34 35 36 37 38 39 40 41 42 Post Division Prior to GRMPs GRMPs 88% 90% Α В 89% 93% С 79% 88% D 84% 92% Е 81% 86% 71% 67% F 86% 86% G 74% 76% н 71% 71% ī 76% 76% Not done for all applications; not all sub activities performed Data Not Available Not Implemented

Exhibit 49. Baseline of GRMPs Practices Adopted by Divisions – January 2006 Snapshot

Notes: 1. Only a sample of the divisions (10) had in-depth interviews on the GRMPs practices; 2. The GRMPs activities of the associated numbers were referred in Exhibit 12; 3. % computed was based on available data

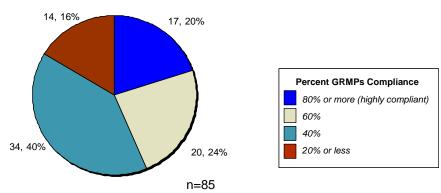
Source: Booz Allen Analysis; FDA Interviews

GRMPs Compliance for FY 2005 to FY 2007 Products

A product-by-product assessment of GRMPs adoption for the FY05 to FY07 cohort showed GRMPs adoption progressed at different rates across offices. For this cohort, 20% of the

reviews (17 of 85) complied with 80% or more of the five assessed activities (Exhibit 50).²¹ More than half (56%) of the reviews of products in the cohort complied with two or less of the measured activities²².

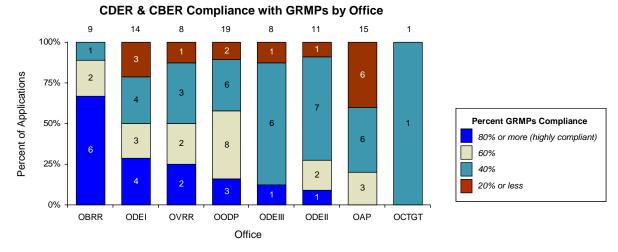
Exhibit 50. GRMPs Compliance by Product



Source: Booz Allen Analysis, Action Packages, FDA systems, FY05-07 Cohort

Most offices had started implementing GRMPs. However, the extent to which they had implemented them varies considerably. One office was highly compliant with 57% of its reviews. Of the remaining offices, high GRMPs compliance was not achieved with more than 25% of the application reviews (Exhibit 51).

Exhibit 51. CDER and CBER GRMPs Compliance by Office



Source: Booz Allen Analysis, Action Packages, FDA systems, FY05-07 Cohort

Improvement in compliance was analyzed for the period following GRMPs rollout (FY 2005- FY 2007). As GRMPs were developed from existing best practices in offices, some offices had

²¹ Review teams that performed each activity within one week of the guideline were considered fully compliant. "Highly compliant" review teams performed at least 4 out of the 5 activities within one week of the guideline (80% compliant).

The activities include: hold filing meeting, communicate filing review issues to applicant, mid-cycle meeting, complete primary review, and labeling discussions (for approval and approvable actions).

high levels of initial compliance with activities. Compliance with GRMPs activities in the Review Phase increased substantially between FY05 and FY07. Mid-cycle meetings were conducted on time for just 8% of reviews in FY05, but for 63% of reviews in FY07 (Exhibit 52). Completion of the primary clinical review within the specified timeline also improved, from 16% in FY05 to 38% in FY07.

n=38 n=31 n=16 70% Percent of Product Compliant 60% n=16 50% n=38 n=31 40% 30% 2005 20% 2006 10% 2007 0% Held mid-cycle meeting Completed primary clinical review **Key Activities** 2005 2006 2007

Exhibit 52. GRMPs Compliance in Review Phase

Source: Booz Allen Analysis, Action Packages, FDA systems; FY05-07 Cohort

Yet, compliance with measured GRMPs activities in the filing and action phases had remained constant throughout the three-year period. Compliance with sending out the 74-Day letter was consistently over 90% throughout the assessed time period (Exhibit 53). The filing meeting was held within the specified timeline for approximately 60% of applications throughout the cohort period. Similarly, labeling discussions took place during the action phase in approximately 45% of application reviews in each of the three years.

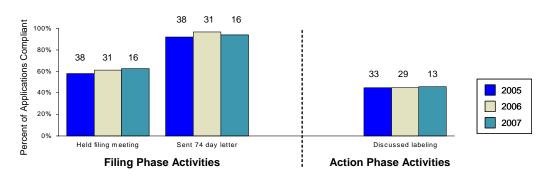


Exhibit 53. GRMPs Compliance in Filing and Action Phases

Source: Booz Allen Analysis, Action Packages, FDA systems; FY05-07 Cohort

APPENDIX B: SPONSOR AND FDA FOCUS GROUP FINDINGS

In March 2006, two industry focus groups were convened that represented 19 companies with recent product submissions. The objective of the industry focus group was to capture industry reaction to GRMPs and factors that contribute to or detract from first-cycle approval. The focus group participants spanned the pharmaceutical and biotechnology sectors with 47% representing large pharmaceutical companies, 21% representing large biotechnology, 16% representing small biotechnology and 16% representing small to medium Pharma.²³ The average self-reported regulatory experience of the participants was 14 years and in total spanned all CBER/CDER product divisions. Following the sponsor focus groups, two FDA focus groups were held to collect comparative perspectives from discipline reviewers, Medical team leads, chief Regulatory Project Managers, Regulatory Project Managers, branch chiefs and policy analysts.

Industry participants indicated they found varying levels of GRMPs compliance across Divisions. Few sponsors had made any internal process changes in response to the GRMPs issuance and even fewer had provided input to the draft GRMPs. The industry participants reported the GRMPs guidance and principles were valued. Further, the industry participants anticipated the GRMPs would enhance standardization of review communication practices across Divisions. Finally, industry participants felt it was too soon to assess the impact of GRMPs as the rollout is underway but some had used the guidance for internal education of management regarding FDA review practices.

Sponsors agreed that an effective communication plan with FDA is important and would help establish expectations, promote consistency across Divisions, and allow for needed review updates without adversely impacting FDA reviewers workloads (Exhibit 54).

²³ Note: Large pharmaceutical companies had a market capitalization over \$5B; large biotechnology had capitalization over \$1B; small biotechnology had capitalization under \$1B, small-medium pharma had less than \$5B.

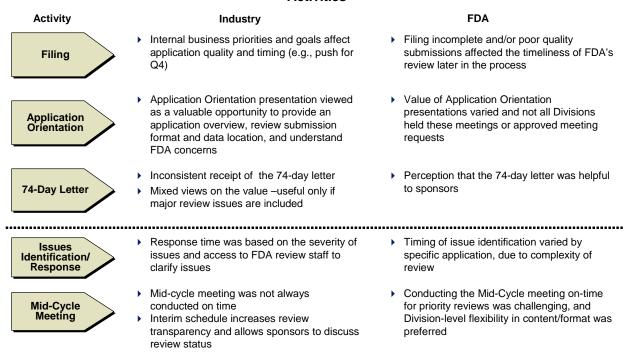
Exhibit 54. Review Communication Practices Preferred by Industry and FDA Focus Group Participants

Not Preferred Potential Benefits of **Preferred Preferred Method** Defined Sponsor/FDA ▶ Communication preferences Managed expectations **Planning** communication strategy at not defined at review start Improved FDA Division review start consistency Managed communication Ad hoc communications Clear definition of when direct through the RPM with direct with different members of reviewer access is acceptable Interface reviewer access, as the review team and appropriate appropriate Ongoing and frequent Communication limited to Defined status updates without communication throughout key milestones or issues adversely impacting FDA's Frequency/ review workload, and provide Proactive and early issue **Status** sponsors helpful updates identification ▶ Review status updates provided routinely Source: Booz Allen Analysis, Sponsor and FDA Focus Groups

Industry participants believed review team consistency contributed to a good review and that Regulatory Project Manager experience was critical; they believed RPM changes (e.g., staff turnover) were detrimental to the review. When considering the filing and planning and review phases, sponsors saw value in the Application Orientation meeting²⁴ but believed the 74-Day letter was useful only if it contains major review issues. Industry participants believed their response time to identified issues took into consideration the severity of the issues and sometime was impacted by the need for FDA staff to clarify issues or needed actions (Exhibit 55).

At the Application Orientation meeting, sponsors can walk the FDA through the format of their product application. However, discussion of data, results, and conclusions is not the focus of this meeting.

Exhibit 55. Industry and FDA Focus Group Feedback on GRMPs Filing and Planning and Review Activities



Source: Booz Allen Analysis, Sponsor and FDA Focus Groups

When considering the Advisory Committee, action and post-action phases, both FDA and sponsors agreed Advisory Committee meetings are resource intensive and especially challenging for the six-month, Priority reviews.

Exhibit 56. Industry and FDA Focus Group Feedback on GRMPs Advisory Committee, Action and Post-Action Phases



Source: Booz Allen Analysis, Sponsor and FDA Focus Groups

APPENDIX C: STUDY HYPOTHESES

The metrics captured for hypotheses developed and tested in the First Cycle Approval Evaluation are detailed below by the following categories:

- Product/ disease characteristics
- Good Review Management Practices and Principles Compliance
- Review process issues and communication
- Sponsor characteristics
- FDA characteristics

Each hypothesis is accompanied by the anticipated metrics for assessment, as well as the data sources that were used or evaluated for testing. Some hypotheses were tested, of these some had significant findings and others did not. Some hypotheses could not be tested, either because appropriate data did not exist or the quality and quantity of such data was insufficient. Each analysis is marked with a status that details the analysis outcome:

- Analyzed with Findings (AF)
- Analyzed with no Findings (ANF)
- Not Analyzed (NA) due to insufficient data

Product/Disease Characteristic Hypotheses

	Hypotheses	Metric(s)	Data Source	Status
1.	Products in the Fast-Track program have higher first-cycle approval rates	Approval rate* Drug development designation	Action PackagesData systems	AF
2.	Products with Priority review have higher first-cycle approval rates	Approval rate* Review designation	Action PackagesData systems	AF
3.	Products with Orphan status designation have higher first-cycle approval rates	Approval rate* Review designation	Action PackagesData systems	AF
4.	Products with fee waived have higher first-cycle approval rates	Approval rate* Review designation	Action PackagesData systems	AF
5.	Products with novel mechanism of action (MOA) have higher first-cycle approval rates	Approval rate* Novel MOA	Action Packages Data systems	ANF
6.	Products for indications classified as life- threatening or for unmet medical needs have greater first-cycle approval rates	Approval rate* Indication characteristics	Action Packages Data systems	ANF
7.	Products that have a novel MOA and are for life-threatening conditions have higher first-cycle approval rate	Approval rate* Review designation	Action Packages Data systems	AF
8.	In-licensed drugs have greater approval rates	Approval rate*Drug originTiming of acquisition	Action Packages Web research	ANF

	Hypotheses	Metric(s)	Data Source	Status
9.	Novel MOA under In-licensed have greater	Approval rate*	Action Packages	ANF
	approval rates	Review designation	 Data systems 	
10.	Products with significant public benefits are	Available treatments	Web research	NA
	less likely to require multiple review cycles (treating life threatening disease?)	Affected population	Review team	
	(acating ine uncatering disease:)	 Others 	interviews	
		Note – the indicator of public benefits will be further explored and defined	Sponsor interviews	
11.	Products for chronic conditions are more	Chronic / Acute (based)	Action Packages	ANF
	likely to require more than one review cycle	on indication)	Web research	
12.	Products with more therapeutic areas	Select from therapeutic	Action Packages	NA
	involved are likely to require multi-cycle reviews	area list	Web research	
13.	Products addressing conditions with higher	Affected US population	Action Packages	NA
	disease incidence are less likely to require multiple review cycles	(appropriate ranges will be defined when data is	Web research	
		analyzed)		
14.	Products with international approval are	Number of years	Action Packages	ANF
	less likely to require multiple review cycles	approved	 Web research 	
		Country or organizations that approved the drug		
15.	Applications with more Indications	List indication(s)	Action Packages	NA
	submitted are less likely to have single review cycle		Web research	
16.	Increasing disease severity is likely to	Disease severity	Action Packages	NA
	decrease the likelihood of multiple review	Note – the severity scale will	Web research	
	cycles	be further explored and defined		
17.	Products preceded by FDA approvals in	Number of products in	Action Packages	NA
	same drug class are less likely to require multiple review cycles	same drug class	Web research	
10	Products treating conditions with strong	approved Based on disease	Action Postcores	NA
10.	public advocacy are less likely to require	condition or therapeutic	Action Packages Web research	INA
	multi-review cycles for approval (e.g.,	area	Web research	
	HIV/AIDS)	Note – the rating of public advocacy will be further		
		explored and defined		
19.	NDAs are less likely to require multi-cycle	NDA/BLA historical	Action Packages	AF
	reviews than BLAs	approval rate	Web research	
		Center approval philosophy	Review team interviews	
20.	Products that have secondary endpoints fail	• Y/N	Action Packages	NA
	are more likely to require multiple review		Data systems	
	cycles		Sponsor	
			interviews	

Hypotheses	Metric(s)	Data Source	Status
21. Applications with international clinical trial sites will increase the likelihood of multiple review cycles	Y/N Number of international sites used Counts of all non-US sites Percentage of non-US sites relative to total	Action PackagesData systemsSponsor interviews	ANF
22. Applications with more clinical trial sites increase the likelihood of multiple review cycles	Total number of sites	Action PackagesData systemsSponsor interviews	NA

GRMPs Compliance

Hypotheses	Metric(s)	Data Source	Status
23. Implementing GRMPs will contribute to an increase in the first-cycle approval rate	Approval rate GRMPs implementation status within and across divisions	Action PackagesData systemsReview team interviews	AF
24. Product reviews that adopt all activities and timeframes in the first phase (filing and review planning) of GRMPs Guidance have greater first-cycle approval rate	 Approval rate Activities done/not done in the first phase Timing compliant/delayed Phase-specific Best Practices 	Action PackagesData systemsReview team interviews	ANF
25. Product reviews that adopt all activities and timeframes in the second phase (review) of GRMPs guidance have greater first-cycle approval rate	 Approval rate Activities done/not done in the second phase Timing compliant/delayed Phase-specific Best Practices 	Action PackagesData systemsReview team interviews	ANF
26. Product reviews that adopt all activities and timeframes in the third phase (Advisory Committee meeting) of GRMPs guidance have greater first-cycle approval rate	 Approval rate Activities done/not done in the third phase Timing compliant/delayed Phase-specific Best Practices 	Action PackagesData systemsReview team interviews	ANF
27. Product reviews that adopt all activities and timeframes in the fourth phase (Action) of GRMPs guidance have greater first-cycle approval rate	 Approval rate Activities done/not done in the fourth phase Timing compliant/delayed Phase-specific Best Practices 	Action Packages Data systems Review team interviews	ANF
28. To be compliant with GRMPs timelines will increase initial workload	 Review hours distribution across review phase (self-reported) Total work hours (self-reported) Hours spent on non-review activities (self-reported) 	Review team interviews	NA

	Hypotheses	Metric(s)	Data Source	Status
29.	Implementing GRMPs will result in earlier interactions between FDA and sponsor	Communication timing (letters, emails, fax, telecom, formal meetings and response time)	Action PackagesData systemsReview team interviews	AF
30.	Implementing GRMPs will result in more frequent interactions between FDA and sponsor	Communication frequency (letters, emails, fax, telecom, formal meetings and response time)	Action PackagesData systemsReview team interviews	AF
31.	Implementing GRMPs will result in earlier interactions within the review team	Communication timing (Internal meetings, informal contact)	Action PackagesData systemsReview team interviews	NA
32.	Implementing GRMPs will result in more frequent interactions within review team	Communication frequency (Internal meetings, informal contact)	Action PackagesData systemsReview team interviews	NA
33.	Implementing GRMPs will increase the review quality	 Communication frequency Issues identified Labeling discussion timing Timing of the Office Director or Division Director receiving the Action Package Timing for AC preparation Note – the indicator of review quality will be further defined 	Action PackagesData systemsReview team interviews	NA
34.	Implementing GRMPs will result in less compression towards the end of the review	 Labeling discussion timing Timing of the Office Director or Division Director receiving the Action Package Timing for AC preparation 	Action Packages Data systems Review team interviews	ANF
35.	Implementing GRMPs will increase the efficiency	Total review effort (based on self-reported workload data) Overall approval time Note – the indicator of review efficiency will be further defined	Action Packages Data systems Review team interviews	NA
36.	Implementing GRMPs will shorten review/ approval time	Overall approval time	Action PackagesData systemsReview team interviews	NA
37.	Implementing GRMPs will increase the clarity of FDA expectations (internally and externally)	 Communication frequency Issues resolution Decision activities Note – the indicator of clarity will be further defined 	Action PackagesReview team interviewsSponsor interviews	ANF

	Hypotheses	Metric(s)	Data Source	Status
38.	Implementing GRMPs will increase the transparency between FDA and sponsor	Pre-defined review schedule Note – the indicator of review transparency will be further defined	Action PackagesData systemsReview team interviewsSponsor interviews	ANF
	Implementing GRMPs will increase the consistency in review process	GRMPs milestones across Divisions Note – the indicator of consistency will be further defined The second consistency The second consistenc	Action Packages Data systems Review team interviews	ANF
40.	GRMPs training could increase the review efficiency	Types of GRMPs training for current reviewers and new hires Review efficiency (will be based on the indicator defined earlier)	Action PackagesData systemsReview team interviews	NA
41.	Implementing GRMPs will increase the submission quality resulting in fewer IR letters and fewer filing or review issues	 Number of IRs Number of issues Number of communications Submission format, issues Note – submission quality will be further explored and defined with FDA stakeholders 	Action PackagesData systemsReview team interviewsIndustry interviews	ANF

Issues and Communication

	Hypotheses	Metric(s)	Data Source	Status
42.	Sponsor response times to information requests correlate with first-cycle approval rate	Approval rate # of RFI/ IR and average response time	Action Packages Sponsor interviews	ANF
		Perception of value of the information request		
43.	Products in which the sponsor adequately prepares for the industry meetings are less likely to require multiple review cycles	Approval rateTotal number of meetingsMeeting preparation time	Action PackagesSponsor interviews	NA
44.	44. Early and effective interactions between FDA and Sponsor to identify, prioritize, and resolve	Timing of pre-submission meetings (EOP2, Pre-NDA/BLA and others)	Action Packages Data systems	AF
	issues early are likely to increase the first-cycle approval rate	Format of pre-submission meetings		
		Type and count of issues discussed in the meetings (as per Retrospective Study classification system)		
		Response time between FDA and sponsor		
45.	Products that have Pre-NDA/BLA meeting prior to submission are less likely to require multiple cycle reviews	NDA/BLA meeting held	Action Packages Data systems	AF

Hypothes	es	Metric(s)	Data Source	Status
46. Products that have meeting less than 6 submission are less multiple cycle review	months prior to likely to require	NDA/BLA meeting timing	Action Packages Data systems	AF
47. Products that have prior to submission require multiple cyc	are less likely to	EOP2 meeting held	Action PackagesData systems	AF
48. Products that have Pre-NDA/BLA meet submission are less multiple cycle review	ings prior to likely to require	 EOP2 and NDA/BLA meetings held 	Action PackagesData systems	AF
49. Frequent communic increase the first-cy		 Number and format of interactions (meetings, telecom, emails, faxes) 	Action PackagesData systems	AF
50. Increased communithe end of the reviet to decrease the first rate	w cycle is likely c-cycle approval	Number and format of interactions (meetings, telecom, emails, faxes)	Action PackagesData systems	AF
		Timing of communications		
 Increasing number identified in pre-sub 		 Total number of issues raised 	 Action Packages 	AF
meetings and corre			 Data systems 	
more likely to predic cycles (Core issues	t multiple review		Review Team interviews	
of issues)			Sponsor interviews	
52. Increasing number		 Total number of issues raised in 	 Action Packages 	AF
identified during rev likely to result in mu		review Issues identified per phase (e.g., filing and primary review)	 Data systems 	
cycles (Core issues of issues)			Review Team interviews	
			Sponsor interviews	
53. Applications with in		 Identify stage of program in 	 Action Packages 	AF
of issues raised und		 which each issue is raised: Trial Design Trial Execution Trial Analysis Manufacturing Clinical Facility Inspection 	 Data systems 	
Design phase are likely to increase the number of review cycles			Review Team interviews	
			Sponsor interviews	
54. Reviews requiring A		Y/N Advisory Committee	Action Packages	AF
	Committee meeting are more likely to require multiple cycle reviews	meeting	Data systems	
to require maniple o	y old Toviowa		Review Team interviews	
			Sponsor interviews	

	Hypotheses	Metric(s)	Data Source	Status
55.	Types of Issues raised in Advisory Committee reviews may impact the number of review cycles required	 List all issues raised Type of issue raised in Advisory Committee: Trial Design Trial Execution Trial Analysis Manufacturing Inspections 	 Action Packages Data systems Review Team interviews Sponsor interviews 	NA
56.	Necessity of more complex responses (e.g., new trial data) from FDA is more likely to result in multiple review cycles	List responses required Characterization of response (e.g., Length size of additional trials) Note – the complexity of response will be further defined	 Action Packages Data systems Review Team interviews Sponsor interviews 	ANF
57.	Non-compliance of sponsor with specific FDA requests will increase the likelihood of multiple review cycles	 List all non-compliance events (sponsor does not fulfill request of reviewer); Map to Issues involved in prior column 	 Action Packages Data systems Review Team interviews Sponsor interviews 	ANF
58.	FDA response to sponsor close to PDUFA goal date will result in multiple review cycles	Sample metrics would include FDA received date, first action date, performance goal date	 Action Packages Data systems Review Team interviews Sponsor interviews 	ANF
59.	Changes in submission requirements will increase likelihood of multiple review cycles. Such requirements include: endpoints, safety, efficacy and manufacturing standards	Y/N (List) of changes in submission requirements	 Action Packages Data systems Review Team interviews Sponsor interviews 	NA
60.	Products with a greater number of unsolicited amendments are less likely to be approved first-cycle	Number of unsolicited amendments	Action Packages Data systems	ANF
61.	Products with a change in the safety profile (as defined by FDA) for a given product class are less likely to be approved first-cycle	Change in safety profile	Action Packages Data systems	NA
62.	Products submitted in eCTD or electronic NDA/BLA have greater first-cycle approval	Submission method (electronic, paper, mixed)	Action Packages Data systems	ANF
63.	Increased communication between FDA and the sponsor for products with Priority review designation leads to greater first-cycle approval	Number of communications	Action Packages Data systems	AF
64.	Products with a clinical SPA review by FDA have greater first-cycle approval	SPA review conducted	Action PackagesData systems	ANF

	Hypotheses	Metric(s)	Data Source	Status
65.	Products with issues reported on the 74-Day letter that were discussed pre-submission are less likely to be approved first cycle	74-Day letter issuesPre-submission meeting issuesAction letter issues	Action Packages Data systems	ANF
66.	Products with any clinical or safety issue (not a data, data format, or label request) included in the 74-Day letter are less likely to be approved first cycle	74-Day letter issuesAction letter issues	Action PackagesData systems	ANF
67.	Products with 74-Day letter issues that are not addressed during the review are less likely to be approved first cycle	74-Day letter issuesAction letter issues	Action PackagesData systems	AF
68.	Products with unresolved safety and efficacy issues identified presubmission (Pre-NDA/BLA, EOP2) are less likely to be approved first cycle	NDA/BLA and EOP2 issuesAction letter issues	Action PackagesData systems	ANF
69.	Products with more sponsor meetings during the review cycle are less likely to have multiple review cycles	Number of sponsor meetings	Action PackagesData systemsMeeting Observation	AF
70.	The use of checklists by reviewers increases the first-cycle approval rate	Use of checklists and number of checklists	Action Packages Data systems	ANF
71.	Divisions that have structured internal team meetings and documentation practices have a higher approval rate	Observed meeting style/structure	Meeting Observation	ANF
72.	High quality application (e.g., number of IRs, number of submission between application receipt date and 60-day filing date) submission have greater first-cycle approval rates	 Review cycles and action dates Total review time Quality parameters (e.g., application completeness, data accuracy, technical data supported labeling, overall scorecard rating) Time interval between initial submission and complete submission if initial submission incomplete (Note: Parameters to assess quality are under development by the FDA and will evolve as data are gathered) 	 Action Packages Review team interviews Industry interviews 	ANF

Sponsor Characteristics

	Hypotheses	Metric(s)	Data Source	Status
73.	Large US-based companies are likely to have greater first-cycle approval rates	Approval rateCountry of originSize/ type of the sponsorsSize of the regulatory unit	Action PackagesWeb research	AF
74.	Companies with more experience with FDA have greater first-cycle approval rates	 Approval rate Number of submissions Experience of regulatory staff Use of consultants (e.g., CRO) 	Action Packages Web research	AF
75.	Companies with more experience in the therapeutic area have greater first-cycle approval rates	Approval rate Number of submissions in each therapeutic area	Action PackagesWeb research	AF
76.	Outsourcing consultant involvement is less likely to result in multiple review cycles	List any third parties involved; Specify nature of third party (e.g., CRO)	Action PackagesData systemsSponsor interviews	ANF
77.	Sponsors whose prior submission characteristics shared with that of the current submission are less likely to require multiple review cycles	 Number of submissions By phase By trial size Therapeutic area By type By year 	Action PackagesWeb researchSponsor interviews	NA
78.	Sponsors with experience in gaining application approvals since PDUFA are less likely to require multiple review cycles	Number of submission gaining approvals since PDUFA began	Web research Sponsor interviews	AF

FDA Characteristics

Hypotheses	Metric(s)	Data Source	Status
79. Submissions received in the fourth quarter will have the lowest first-cycle approval rate	Number of active applications per quarter Approval rate	Product lists	AF
	Approvariate		
80. Products that have facility inspections early in the review cycle are more likely to increase first-cycle approval rates	Timing of notification of inspection	Action Packages	NA
	Type of inspection site	 Data systems 	
e, or approval	Timing of inspectors involved in the review team		
	Approval rate		

	Hypotheses	Metric(s)	Data Source	Status
81.	Applications requiring foreign facility inspection have lower first-cycle approval rates	Inspection site location Timing of notification of inspection	Action PackagesData systems	AF
		Type of inspection site Timing of inspectors involved in the review team		
	D.:	Approval rate		110
82.	82. Reviewer or Division workload is likely to contribute to multi-cycle review	Approval rateReview cyclesNumber of active applications	Review team interviews	NA
		 (INDs, NMEs, BLAs and efficacy supplements) per year Number of review teams or RPMs in a Division Non-review activities and Priority 		
83.	Applications that experience turnover of lead reviewers (i.e., Office Director, Clinical Team Lead) are more likely to result in multiple review cycles	New initiatives and time spent Number of reviewer changes over course of review	Review team interviews	AF
84.	Application that experience turnover of the RPM are more likely to result in multiple review cycles	Number of reviewer changes over course of review	Review team interviews	AF
85.	Applications that are submitted to a Division in which the Division Director changes during application review result in more multi-cycle reviews	Division Director attrition rate	Review team interviews	AF
86.	Applications that have more postmarketing commitment studies are less likely to require multiple review cycles	Review cycles Number of post-marketing studies Note – a separate task order will look into PMCs impact	Action PackagesData systemsReview team interviews	AF
87.	Drug-Device combinations requiring input from multiple divisions or areas are more likely to require multiple cycles	Drug-Device combination from multiple divisions? (Y/N)	Action PackagesData systemsReview team interviews	NA
88.	Drug-Drug combinations requiring input from multiple divisions or areas are more likely to require multiple cycles	Drug-Drug combinations from multiple divisions? (Y/N)	Action PackagesData systemsReview team interviews	NA
89.	Increasing numbers of consults (internal and external) are more likely to result in multiple review cycles	Total number of consults (internal and external) per application	Action PackagesData systemsReview team interviews	ANF

Hypotheses	Metric(s)	Data Source	Status
90. Type and timing of consult (internal vs. external) may impact the number of review cycles required	List each consult, characterize as internal vs. external Timing of consults	Action PackagesData systemsReview team interviews	ANF
91. Number and type of issues raised in consults may impact the number of review cycles required	List all issues raised in consults	Action Packages Data systems Review team interviews	NA
92. Applications with dissenting opinions on the Priority review designation amongst reviewers are more likely to require multiple review cycles	Priority designation status disputed – Y/N?	Action PackagesData systemsReview team interviews	NA
93. An experienced reviewer (2+ years of regulatory review) will have higher first-cycle approval rates	Approval rate Reviewer experience (e.g. regulatory experience, experience in the therapeutic area)	 Action Packages Data Systems (DFS, RMS- BLA) Review team interviews 	NA

^{*}Approval Rate metric will be based on specific hypothesis (e.g., for hypothesis related to the Fast-Track Program, the approval rate measured will be for approvals within this program category)