#### HIGHLIGHTS OF PRESCRIBING INFORMATION

These highlights do not include all the information needed to use Lovenox safely and effectively. See full prescribing information for Lovenox.

Lovenox® (enoxaparin sodium injection) for subcutaneous and intravenous use

Initial U.S. Approval: 1993

#### WARNING: SPINAL/EPIDURAL HEMATOMA

See full prescribing information for complete boxed warning.

- Enoxaparin use in patients undergoing spinal/epidural anesthesia or spinal puncture increases the risk of spinal or epidural hematoma, which may cause long-term or permanent paralysis (5.5)
- Risk is increased by:
  - o Indwelling epidural catheters for analgesia (5.5)
  - Drugs affecting hemostasis [e.g., nonsteroidal antiinflammatory drugs, platelet inhibitors, anticoagulants] (5.5, 7)
  - o Traumatic or repeated spinal or epidural puncture (5.5)

### -----INDICATIONS AND USAGE-----

Lovenox is a low molecular weight heparin [LMWH] indicated for:

- Prophylaxis of deep vein thrombosis (DVT) in abdominal surgery, hip replacement surgery, knee replacement surgery, or medical patients with severely restricted mobility during acute illness (1.1)
- Inpatient treatment of acute DVT with or without pulmonary embolism (1.2)
- Outpatient treatment of acute DVT without pulmonary embolism. (1.2)
- Prophylaxis of ischemic complications of unstable angina and non-Q-wave myocardial infarction [MI] (1.3)
- Treatment of acute ST-segment elevation myocardial infarction [STEMI] managed medically or with subsequent percutaneous coronary intervention [PCI] (1.4)

#### -----DOSAGE AND ADMINISTRATION-----

Indication	Standard Regimen	Severe Renal		
	(2.1, 2.3)	Impairment (2.2)		
DVT prophylaxis in	40 mg SC once	30 mg SC once		
abdominal surgery	daily	daily		
DVT prophylaxis in	30 mg SC every 12	30 mg SC once		
knee replacement	hours	daily		
surgery				
DVT prophylaxis in	30 mg SC every 12	30 mg SC once		
hip replacement	hours or 40 mg SC	daily		
surgery	once daily			
DVT prophylaxis in	40 mg SC once	30 mg SC once		
medical patients	daily	daily		
In patient treatment	1 mg/kg SC every	1 mg/kg SC once		
of acute DVT with	12 hours or 1.5	daily		
or without	mg/kg SC once			
pulmonary	daily (with			
embolism	warfarin)			
Outpatient	1 mg/kg SC every	1 mg/kg SC once		
treatment of acute	12 hours (with	daily		
DVT without	warfarin)			
pulmonary				
embolism				
Unstable angina	1 mg/kg SC every	1 mg/kg SC once		
and non-Q-wave	12 hours (with	daily		
MI	aspirin)			
Acute STEMI in	30-mg single IV	30-mg single IV		
patients <75 years	bolus plus a 1	bolus plus a 1		
of age [For dosing	mg/kg SC dose	mg/kg SC dose		
in subsequent PCI,	followed by 1	followed by 1		
see Dosage and	mg/kg SC every 12	mg/kg SC once		
Administration	hours with aspirin)	daily		
(2.1)]				
Acute STEMI in	0.75 mg/kg SC	1 mg/kg SC once		

patients ≥75 years	every 12 hours (no	daily (no bolus)
of age	bolus)	

Do not use as intramuscular injection.

For subcutaneous use, do not mix with other injections or infusions.

#### -----DOSAGE FORMS AND STRENGTHS------

100 mg/mL concentration (3.1):

- Prefilled syringes: 30 mg/0.3 mL, 40 mg/0.4 mL
- Graduated prefilled syringes: 60 mg/0.6 mL, 80 mg/0.8 mL,100 mg/1 mL
- Multiple-dose vial: 300 mg/3 mL

150 mg/mL concentration (3.2):

• Graduated prefilled syringes: 120 mg/0.8 mL, 150 mg/1 mL

#### -----CONTRAINDICATIONS-----

- Active major bleeding (4)
- Thrombocytopenia with a positive in vitro test for anti-platelet antibody in the presence of enoxaparin sodium (4)
- Hypersensitivity to enoxaparin sodium (4)
- Hypersensitivity to heparin or pork products (4)

#### -----<mark>WARNINGS AND PRECAUTIONS--</mark>------

- Use caution in conditions with increased risk of hemorrhage (5.1)
- Obtain hemostasis at the puncture site before sheath removal after percutaneous coronary revascularisation (5.2)
- Use caution with concomitant medical conditions (5.3)
- Use caution in case of history of heparin-induced thrombocytopenia (5.4)
- Monitor thrombocytopenia of any degree closely (5.5)
- Do not exchange with heparin or other LMWHs (5.6)
- Pregnant women with mechanical prosthetic heart valves not adequately studied (5.7)
- Multiple-dose formulations contain benzyl alcohol (5.8)
- Periodic blood counts recommended (5.9)

#### ------ADVERSE REACTIONS------

Most common adverse reactions (>1%) were bleeding, anemia, thrombocytopenia, elevation of serum aminotransferase, diarrhea, and nausea

To report SUSPECTED ADVERSE REACTIONS, contact sanofi-aventis at 1-800-633-1610 or FDA at 1-800-FDA-1088 or www.fda.gov/medwatch.

#### -----DRUG INTERACTIONS-----

Discontinue agents which may enhance hemorrhage risk prior to initiation of Lovenox or conduct close clinical and laboratory monitoring (5.9, 7).

#### 

- Severe renal impairment: Adjust dose for patients with creatinine clearance <30 mL/min (2.2)</li>
- Hepatic Impairment (8.8)
- Low-weight patients: Observe for signs of bleeding (8.9)

#### See 17 for PATIENT COUNSELING INFORMATION

Revised: XXXX 2008

#### FULL PRESCRIBING INFORMATION: CONTENTS\*

# WARNING: SPINAL / EPIDURAL HEMATOMAS 1 INDICATIONS AND USAGE

- 1.1 Prophylaxis of Deep Vein Thrombosis
- 1.2 Treatment of Acute Deep Vein Thrombosis
- 1.3 Prophylaxis of Ischemic Complications of Unstable Angina and Non-Q-Wave Myocardial Infarction
- 1.4 Treatment of acute ST-segment Elevation Myocardial Infarction (STEMI)

#### 2 DOSAGE AND ADMINISTRATION

- 2.1 Adult Dosage
- 2.2 Renal Impairment
- 2.3 Geriatric patients with acute ST-segment Elevation Myocardial Infarction
- 2.4 Administration

### 3 DOSAGE FORMS AND STRENGTHS

- 3.1 100 mg/mL Concentration
- 3.2 150 mg/mL Concentration
- 4 CONTRAINDICATIONS

#### 5 WARNINGS AND PRECAUTIONS

- 5.1 Increased Risk of Hemorrhage
- 5.2 Percutaneous Coronary Revascularization Procedures
- 5.3 Use of Lovenox with Concomitant Medical Conditions
- 5.4 History of Heparin-induced Thrombocytopenia
- 5.5 Thrombocytopenia
- 5.6 Interchangeability with Other Heparins
- 5.7 Pregnant Women with Mechanical Prosthetic Heart Valves
- 5.8 Benzyl Alcohol
- 5.9 Laboratory Tests

#### 6 ADVERSE REACTIONS

- 6.1 Clinical Trials Experience
- 6.2 Postmarketing Experience
- 7 DRUG INTERACTIONS
- 8 USE IN SPECIFIC POPULATIONS
  - 8.1 Pregnancy

- 8.3 Nursing Mothers
- 8.4 Pediatric Use
- 8.5 Geriatric Use
- 8.6 Patients with Mechanical Prosthetic Heart Valves
- 8.7 Renal Impairment
- 8.8 Hepatic Impairment
- 8.9 Low-Weight Patients

#### 10 OVERDOSAGE

11 DESCRIPTION

#### 12 CLINICAL PHARMACOLOGY

- 12.1 Mechanism of Action
- 12.2 Pharmacodynamics
- 12.3 Pharmacokinetics

#### 13 NONCLINICAL TOXICOLOGY

- 13.1 Carcinogenesis, Mutagenesis, Impairment of Fertility
- 13.2 Animal Toxicology

#### 14 CLINICAL STUDIES

- 14.1 Prophylaxis of Deep Vein Thrombosis (DVT) Following Abdominal Surgery in Patients at Risk for Thromboembolic Complications
- 14.2 Prophylaxis of Deep Vein Thrombosis (DVT)Following Hip or Knee Replacement Surgery
- 14.3 Prophylaxis of Deep Vein Thrombosis (DVT) in Medical Patients with Severely Restricted Mobility During Acute Illness
- 14.4 Treatment of Deep Vein Thrombosis (DVT) with or without Pulmonary Embolism (PE)
- 14.5 Prophylaxis of Ischemic Complications in Unstable Angina and Non-Q-Wave Myocardial Infarction
- 14.6 Treatment of acute ST-segment Elevation Myocardial Infarction (STEMI)

#### 16 HOW SUPPLIED/STORAGE AND HANDLING

#### 17 PATIENT COUNSELING INFORMATION

<sup>\*</sup>Sections or subsections omitted from the full prescribing information are not listed

#### WARNING: SPINAL / EPIDURAL HEMATOMAS

When neuraxial anesthesia (epidural/spinal anesthesia) or spinal puncture is employed, patients anticoagulated or scheduled to be anticoagulated with low molecular weight heparins or heparinoids for prevention of thromboembolic complications are at risk of developing an epidural or spinal hematoma which can result in long-term or permanent paralysis.

The risk of these events is increased by the use of indwelling epidural catheters for administration of analgesia or by the concomitant use of drugs affecting hemostasis such as non steroidal anti-inflammatory drugs (NSAIDs), platelet inhibitors, or other anticoagulants. The risk also appears to be increased by traumatic or repeated epidural or spinal puncture.

Monitor patients for signs and symptoms of neurological impairment. If neurologic compromise is noted, urgent treatment is necessary.

Consider the potential benefit versus risk before neuraxial intervention in patients anticoagulated or to be anticoagulated for thromboprophylaxis [see *Warnings and Precautions (5.1)* and *Drug Interactions (7)*].

#### 1 INDICATIONS AND USAGE

# 1.1 Prophylaxis of Deep Vein Thrombosis

Lovenox is indicated for the prophylaxis of deep vein thrombosis, which may lead to pulmonary

#### embolism:

- in patients undergoing abdominal surgery who are at risk for thromboembolic complications [see *Clinical Studies* (14.1)].
- in patients undergoing hip replacement surgery, during and following hospitalization.
- in patients undergoing knee replacement surgery.
- in medical patients who are at risk for thromboembolic complications due to severely restricted mobility during acute illness.

#### 1.2 Treatment of Acute Deep Vein Thrombosis

Lovenox is indicated for:

- the **inpatient treatment** of acute deep vein thrombosis **with or without pulmonary embolism,** when administered in conjunction with warfarin sodium;
- the **outpatient treatment** of acute deep vein thrombosis **without pulmonary embolism** when administered in conjunction with warfarin sodium.

# 1.3 Prophylaxis of Ischemic Complications of Unstable Angina and Non-Q-Wave Myocardial Infarction

Lovenox is indicated for the prophylaxis of ischemic complications of unstable angina and non-Q-wave myocardial infarction, when concurrently administered with aspirin.

# 1.4 Treatment of acute ST- segment Elevation Myocardial Infarction (STEMI)

Lovenox has been shown to reduce the rate of the combined endpoint of recurrent myocardial infarction or death in patients with acute STEMI receiving thrombolysis and being managed medically or with Percutaneous Coronary Intervention (PCI).

#### 2 DOSAGE AND ADMINISTRATION

All patients should be evaluated for a bleeding disorder before administration of Lovenox, unless the medication is needed urgently. Since coagulation parameters are unsuitable for monitoring Lovenox activity, routine monitoring of coagulation parameters is not required [see *Warnings and Precautions* (5.9)].

For subcutaneous use, Lovenox should not be mixed with other injections or infusions. For intravenous use (*i.e.*, for treatment of acute STEMI), Lovenox can be mixed with normal saline solution (0.9%) or 5% dextrose in water.

Lovenox is not intended for intramuscular administration.

#### 2.1 Adult Dosage

<u>Abdominal Surgery:</u> In patients undergoing abdominal surgery who are at risk for thromboembolic complications, the recommended dose of Lovenox is **40 mg once a day** administered by SC injection with the initial dose given 2 hours prior to surgery. The usual duration of administration is 7 to 10 days; up to 12 days administration has been administered in clinical trials.

Hip or Knee Replacement Surgery: In patients undergoing hip or knee replacement surgery, the recommended dose of Lovenox is **30 mg every 12 hours** administered by SC injection. Provided that hemostasis has been established, the initial dose should be given 12 to 24 hours after surgery. For hip replacement surgery, a dose of **40 mg once a day** SC, given initially 12 (±3) hours prior to surgery, may be considered. Following the initial phase of thromboprophylaxis in hip replacement surgery patients, it is recommended that continued prophylaxis with Lovenox 40 mg once a day is administered by SC injection for 3 weeks. The usual duration of administration is 7 to 10 days; up to 14 days administration has been administered in clinical trials.

<u>Medical Patients During Acute Illness:</u> In medical patients at risk for thromboembolic complications due to severely restricted mobility during acute illness, the recommended dose of Lovenox is **40 mg once a day** administered by SC injection. The usual duration of administration is 6 to 11 days; up to 14 days of Lovenox has been administered in the controlled clinical trial.

<u>Treatment of Deep Vein Thrombosis With or Without Pulmonary Embolism:</u> In **outpatient treatment**, patients with acute deep vein thrombosis without pulmonary embolism who can be treated at home, the recommended dose of Lovenox is **1 mg/kg every 12 hours** administered SC. In **inpatient (hospital) treatment**, patients with acute deep vein thrombosis with pulmonary embolism or patients with acute deep vein thrombosis without pulmonary embolism (who are not candidates for outpatient treatment), the recommended dose of Lovenox is **1 mg/kg every 12 hours** administered SC **or 1.5 mg/kg once a day** administered SC at the same time

every day. In both outpatient and inpatient (hospital) treatments, warfarin sodium therapy should be initiated when appropriate (usually within 72 hours of Lovenox). Lovenox should be continued for a minimum of 5 days and until a therapeutic oral anticoagulant effect has been achieved (International Normalization Ratio 2.0 to 3.0). The average duration of administration is 7 days; up to 17 days of Lovenox administration has been administered in controlled clinical trials.

<u>Unstable Angina and Non-Q-Wave Myocardial Infarction</u>: In patients with unstable angina or non-Q-wave myocardial infarction, the recommended dose of Lovenox is **1 mg/kg** administered SC **every 12 hours** in conjunction with oral aspirin therapy (100 to 325 mg once daily). Treatment with Lovenox should be prescribed for a minimum of 2 days and continued until clinical stabilization. The usual duration of treatment is 2 to 8 days; up to 12.5 days of Lovenox has been administered in clinical trials. [See *Warnings and Precautions* (5.2) and *Clinical Studies* (14.5)].

<u>Treatment of acute ST-segment Elevation Myocardial Infarction:</u> In patients with acute ST-segment Elevation Myocardial Infarction, the recommended dose of Lovenox is a **single IV bolus of 30 mg** plus a 1 mg/kg SC dose followed by 1 mg/kg administered SC every 12 hours (maximum 100 mg for the first two doses only, followed by 1 mg/kg dosing for the remaining doses). Dosage adjustments are recommended in patients  $\geq$ 75 years of age [see *Dosage and Administration* (2.3)].

When administered in conjunction with a thrombolytic (fibrin-specific or non-fibrin specific), Lovenox should be given between 15 minutes before and 30 minutes after the start of fibrinolytic therapy. All patients should receive acetylsalicylic acid (ASA) as soon as they are identified as having STEMI and maintained with 75 to 325 mg once daily unless contraindicated. In the pivotal clinical study, the Lovenox treatment duration was 8 days or until hospital discharge, whichever came first. An optimal duration of treatment is not known, but it is likely to be longer than 8 days.

For patients managed with Percutaneous Coronary Intervention (PCI): If the last Lovenox SC administration was given less than 8 hours before balloon inflation, no additional dosing is needed. If the last Lovenox SC administration was given more than 8 hours before balloon inflation, an IV bolus of 0.3 mg/kg of Lovenox should be administered [see *Warnings and Precautions* (5.2)].

### 2.2 Renal Impairment

Although no dose adjustment is recommended in patients with moderate (creatinine clearance 30-50 mL/min) and mild (creatinine clearance 50-80 mL/min) renal impairment, all such patients should be observed carefully for signs and symptoms of bleeding.

The recommended prophylaxis and treatment dosage regimens for patients with severe renal impairment (creatinine clearance <30 mL/min) are described in Table 1 [see *Use in Specific Populations* (8.6) and *Clinical Pharmacology* (12.3)].

Table 1

Dosage Regimens for Patients with Severe Renal Impairment								
(creatinine clearance <30mL/minute)								
Indication	Dosage Regimen							
Prophylaxis in abdominal surgery	30 mg administered SC once daily							
Prophylaxis in hip or knee replacement surgery	30 mg administered SC once daily							
Prophylaxis in medical patients during acute illness	30 mg administered SC once daily							
Inpatient treatment of acute deep vein thrombosis with	1 mg/kg administered SC once daily							
or without pulmonary embolism, when administered in								
conjunction with warfarin sodium								
Outpatient treatment of acute deep vein thrombosis	1 mg/kg administered SC once daily							
without pulmonary embolism, when administered in								
conjunction with warfarin sodium								
Prophylaxis of ischemic complications of unstable	1 mg/kg administered SC once daily							
angina and non-Q-wave myocardial infarction, when								
concurrently administered with aspirin								
Treatment of acute ST-segment Elevation Myocardial	30-mg single IV bolus plus a 1 mg/kg SC							
Infarction in patients <75 years of age	dose followed by 1 mg/kg administered							

# 2.3 Geriatric patients with acute ST-segment Elevation Myocardial Infarction

Treatment of acute ST-segment Elevation Myocardial

Infarction in geriatric patients ≥75 years of age

For treatment of acute ST-segment Elevation Myocardial Infarction in geriatric patients  $\geq$ 75 years of age, do not use an initial IV bolus. Initiate dosing with 0.75 mg/kg SC every 12 hours (maximum 75 mg for the first two doses only, followed by 0.75 mg/kg dosing for the remaining doses)[see *Use in Specific Populations* (8.5) and *Clinical Pharmacology* (12.3)].

SC once daily.

initial bolus)

1 mg/kg administered SC once daily (no

No dose adjustment is necessary for other indications in geriatric patients unless kidney function is impaired [see *Dosage and Administration* (2.2)].

#### 2.4 Administration

Lovenox is a clear, colorless to pale yellow sterile solution, and as with other parenteral drug products, should be inspected visually for particulate matter and discoloration prior to administration.

The use of a tuberculin syringe or equivalent is recommended when using Lovenox multiple-dose vials to assure withdrawal of the appropriate volume of drug.

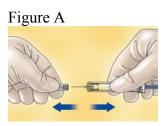
Lovenox must not be administered by intramuscular injection. Lovenox is intended for use under the guidance of a physician.

For subcutaneous administration, patients may self-inject only if their physicians determine that it is appropriate and with medical follow-up, as necessary. Proper training in subcutaneous injection technique (with or without the assistance of an injection device) should be provided.

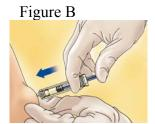
<u>Subcutaneous Injection Technique:</u> Patients should be lying down and Lovenox administered by deep SC injection. To avoid the loss of drug when using the 30 and 40 mg prefilled syringes, do not expel the air bubble from the syringe before the injection. Administration should be alternated between the left and right anterolateral and left and right posterolateral abdominal wall. The whole length of the needle should be introduced into a skin fold held between the thumb and forefinger; the skin fold should be held throughout the injection. To minimize bruising, do not rub the injection site after completion of the injection.

Lovenox prefilled syringes and graduated prefilled syringes are available with a system that shields the needle after injection.

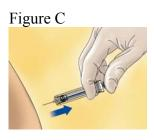
1. Remove the needle shield by pulling it straight off the syringe (see Figure A). If adjusting the dose is required, the dose adjustment must be done prior to injecting the prescribed dose to the patient.



2. Inject using standard technique, pushing the plunger to the bottom of the syringe (see Figure B).



3. Remove the syringe from the injection site keeping your finger on the plunger rod (see Figure C).



4. Orient the needle away from you and others, and activate the safety system by firmly pushing the plunger rod. The protective sleeve will automatically cover the needle and an audible "click" will be heard to confirm shield activation (see Figure D).

Figure D



5. Immediately dispose of the syringe in the nearest sharps container (see Figure E).

Figure E



#### NOTE:

- The safety system can only be activated once the syringe has been emptied.
- Activation of the safety system must be done only after removing the needle from the patient's skin.
- Do not replace the needle shield after injection.
- The safety system should not be sterilized.

Activation of the safety system may cause minimal splatter of fluid. For optimal safety activate the system while orienting it downwards away from yourself and others.

<u>Intravenous (Bolus) Injection Technique:</u> For intravenous injection, the multiple-dose vial should be used. Lovenox should be administered through an intravenous line. Lovenox should not be mixed or co-administered with other medications. To avoid the possible mixture of Lovenox with other drugs, the intravenous access chosen should be flushed with a sufficient amount of saline or dextrose solution prior to and following the intravenous bolus administration of Lovenox to clear the port of drug. Lovenox may be safely administered with normal saline solution (0.9%) or 5% dextrose in water.

#### 3 DOSAGE FORMS AND STRENGTHS

Lovenox is available in two concentrations:

#### 3.1 100 mg/mL Concentration

-Prefilled Syringes 30 mg / 0.3 mL, 40 mg / 0.4 mL

-Graduated Prefilled Syringes 60 mg / 0.6 mL, 80 mg / 0.8 mL, 100 mg / 1 mL

-Multiple-Dose Vials 300 mg / 3 mL

### 3.2 150 mg/mL Concentration

-Graduated Prefilled Syringes 120 mg / 0.8 mL, 150 mg / 1 mL

#### 4 CONTRAINDICATIONS

- Active major bleeding.
- Thrombocytopenia associated with a positive *in vitro* test for anti-platelet antibody in the presence of enoxaparin sodium.
- Known hypersensitivity to enoxaparin sodium (e.g., pruritus, urticaria, anaphylactic/anaphylactoid reactions) [see *Adverse Reactions* (6.2)].
- Known hypersensitivity to heparin or pork products.
- Known hypersensitivity to benzyl alcohol (which is in only the multi-dose formulation of Lovenox).

# 5 WARNINGS AND PRECAUTIONS

# 5.1 Increased Risk of Hemorrhage

Cases of epidural or spinal hematomas have been reported with the associated use of Lovenox and spinal/epidural anesthesia or spinal puncture resulting in long-term or permanent paralysis. The risk of these events is higher with the use of post-operative indwelling epidural catheters or by the concomitant use of additional drugs affecting hemostasis such as NSAIDs [see *boxed Warning, Adverse Reactions* (6.2) and *Drug Interactions* (7)].

Lovenox should be used with extreme caution in conditions with increased risk of hemorrhage, such as bacterial endocarditis, congenital or acquired bleeding disorders, active ulcerative and angiodysplastic gastrointestinal disease, hemorrhagic stroke, or shortly after brain, spinal, or ophthalmological surgery, or in patients treated concomitantly with platelet inhibitors.

Major hemorrhages including retroperitoneal and intracranial bleeding have been reported. Some of these cases have been fatal.

Bleeding can occur at any site during therapy with Lovenox. An unexplained fall in hematocrit or blood pressure should lead to a search for a bleeding site.

# **5.2 Percutaneous Coronary Revascularization Procedures**

To minimize the risk of bleeding following the vascular instrumentation during the treatment of unstable angina, non-Q-wave myocardial infarction and acute ST-segment elevation myocardial infarction, adhere precisely to the intervals recommended between Lovenox doses. It is important to achieve hemostasis at the puncture site after PCI. In case a closure device is used, the sheath can be removed immediately. If a manual compression method is used, sheath should be removed 6 hours after the last IV/SC Lovenox. If the treatment with enoxaparin sodium is to be continued, the next scheduled dose should be given no sooner than 6 to 8 hours after sheath removal. The site of the procedure should be observed for signs of bleeding or hematoma formation [see *Dosage and Administration* (2.1)].

# **5.3 Use of Lovenox with Concomitant Medical Conditions**

Lovenox should be used with care in patients with a bleeding diathesis, uncontrolled arterial hypertension or a history of recent gastrointestinal ulceration, diabetic retinopathy, renal dysfunction and hemorrhage.

# 5.4 History of Heparin-induced Thrombocytopenia

Lovenox should be used with extreme caution in patients with a history of heparin-induced thrombocytopenia.

# 5.5 Thrombocytopenia

Thrombocytopenia can occur with the administration of Lovenox.

Moderate thrombocytopenia (platelet counts between 100,000/mm³ and 50,000/mm³) occurred at a rate of 1.3% in patients given Lovenox, 1.2% in patients given heparin, and 0.7% in patients given placebo in clinical trials.

Platelet counts less than 50,000/mm<sup>3</sup> occurred at a rate of 0.1% in patients given Lovenox, in 0.2% of patients given heparin, and 0.4% of patients given placebo in the same trials.

Thrombocytopenia of any degree should be monitored closely. If the platelet count falls below 100,000/mm<sup>3</sup>, Lovenox should be discontinued. Cases of heparin-induced thrombocytopenia with thrombosis have also been observed in clinical practice. Some of these cases were complicated by organ infarction, limb ischemia, or death [see Warnings and Precautions (5.4)].

# 5.6 Interchangeability with Other Heparins

Lovenox cannot be used interchangeably (unit for unit) with heparin or other low molecular weight heparins as they differ in manufacturing process, molecular weight distribution, anti-Xa and anti-IIa activities, units, and dosage. Each of these medicines has its own instructions for use.

#### **5.7 Pregnant Women with Mechanical Prosthetic Heart Valves**

The use of Lovenox for thromboprophylaxis in pregnant women with mechanical prosthetic heart valves has not been adequately studied. In a clinical study of pregnant women with mechanical prosthetic heart valves given enoxaparin (1 mg/kg twice daily) to reduce the risk of thromboembolism, 2 of 8 women developed clots resulting in blockage of the valve and leading to maternal and fetal death. Although a causal relationship has not been established these deaths may have been due to therapeutic failure or inadequate anticoagulation. No patients in the heparin/warfarin group (0 of 4 women) died. There also have been isolated postmarketing reports of valve thrombosis in pregnant women with mechanical prosthetic heart valves while receiving enoxaparin for thromboprophylaxis. Women with mechanical prosthetic heart valves may be at higher risk for thromboembolism during pregnancy, and, when pregnant, have a higher rate of fetal loss from stillbirth, spontaneous abortion and premature delivery. Therefore, frequent monitoring of peak and trough anti-Factor Xa levels, and adjusting of dosage may be needed [see *Use in Specific Populations* (8.6)].

#### 5.8 Benzyl Alcohol

Lovenox multiple-dose vials contain benzyl alcohol as a preservative. The administration of medications containing benzyl alcohol as a preservative to premature neonates has been associated with a fatal "Gasping Syndrome". Because benzyl alcohol may cross the placenta,

Lovenox multiple-dose vials, preserved with benzyl alcohol, should be used with caution in pregnant women and only if clearly needed [see *Use in Specific Populations* (8.1)].

# **5.9 Laboratory Tests**

Periodic complete blood counts, including platelet count, and stool occult blood tests are recommended during the course of treatment with Lovenox. When administered at recommended prophylaxis doses, routine coagulation tests such as Prothrombin Time (PT) and Activated Partial Thromboplastin Time (aPTT) are relatively insensitive measures of Lovenox activity and, therefore, unsuitable for monitoring. Anti-Factor Xa may be used to monitor the anticoagulant effect of Lovenox in patients with significant renal impairment. If during Lovenox therapy abnormal coagulation parameters or bleeding should occur, anti-Factor Xa levels may be used to monitor the anticoagulant effects of Lovenox [see *Clinical Pharmacology* (12.3)].

# 6 ADVERSE REACTIONS

# **6.1 Clinical Trials Experience**

Because clinical studies are conducted under widely varying conditions, adverse reaction rates observed in the clinical studies of a drug cannot be directly compared to rates in the clinical studies of another drug and may not reflect the rates observed in practice.

#### Hemorrhage

The incidence of major hemorrhagic complications during Lovenox treatment has been low.

The following rates of major bleeding events have been reported during clinical trials with Lovenox Injection [see Tables 2 to 7].

Table 2
Major Bleeding Episodes Following Abdominal and Colorectal Surgery<sup>1</sup>

	Dosing 1	Dosing Regimen				
	<u>Lovenox</u> <u>Heparin</u>					
Indications	40 mg q.d. SC 5000 U q8h SC					
Abdominal Surgery	n = 555	n = 560				
	23 (4%)	16 (3%)				
Colorectal Surgery	n = 673 n = 674					
	28 (4%)	21 (3%)				

<sup>&</sup>lt;sup>1</sup> Bleeding complications were considered major: (1) if the hemorrhage caused a significant clinical event, or (2) if accompanied by a hemoglobin decrease ≥ 2 g/dL or transfusion of 2 or more units of blood products. Retroperitoneal, intraocular, and intracranial hemorrhages were always considered major.

Table 3
Major Bleeding Episodes Following Hip or Knee Replacement Surgery<sup>1</sup>

	Dosing Regimen				
	Lovenox	Lovenox	<u>Heparin</u>		
Indications	40 mg q.d. SC	30 mg q12h SC	15,000 U/24h SC		
Hip Replacement Surgery		n = 786	n = 541		
Without Extended Prophylaxis <sup>2</sup>		31 (4%)	32 (6%)		
Hip Replacement Surgery					
With Extended Prophylaxis					
Peri-operative Period <sup>3</sup>	n = 288				
	4 (2%)				
Extended Prophylaxis Period <sup>4</sup>	n = 221				
	0 (0%)				
Knee Replacement Surgery		n = 294	n = 225		
Without Extended Prophylaxis <sup>2</sup>		3 (1%)	3 (1%)		

<sup>&</sup>lt;sup>1</sup> Bleeding complications were considered major: (1) if the hemorrhage caused a significant clinical event, or (2) if accompanied by a hemoglobin decrease ≥ 2 g/dL or transfusion of 2 or more units of blood products. Retroperitoneal and intracranial hemorrhages were always considered major. In the knee replacement surgery trials, intraocular hemorrhages were also considered major hemorrhages.

NOTE: At no time point were the 40 mg once a day pre-operative and the 30 mg every 12 hours post-operative hip replacement surgery prophylactic regimens compared in clinical trials. Injection site hematomas during the extended prophylaxis period after hip replacement surgery occurred in 9% of the Lovenox patients versus 1.8% of the placebo patients.

Table 4

Major Bleeding Episodes in Medical Patients With Severely Restricted Mobility During
Acute Illness<sup>1</sup>

	Dosing Regimen							
	<b>Lovenox</b> <sup>2</sup>	Lovenox <sup>2</sup> Lovenox <sup>2</sup> Placebo <sup>2</sup>						
Indications	20 mg q.d. SC	40 mg q.d. SC						
Medical Patients During	n = 351	n = 360	n = 362					
Acute Illness	1 (<1%)	3 (<1%)	2 (<1%)					

Bleeding complications were considered major: (1) if the hemorrhage caused a significant clinical event, (2) if the hemorrhage caused a decrease in hemoglobin of  $\geq 2$  g/dL or transfusion of 2 or more units of blood products. Retroperitoneal and intracranial hemorrhages were always considered major although none were reported during the trial.

<sup>&</sup>lt;sup>2</sup> Lovenox 30 mg every 12 hours SC initiated 12 to 24 hours after surgery and continued for up to 14 days after surgery.

<sup>&</sup>lt;sup>3</sup> Lovenox 40 mg SC once a day initiated up to 12 hours prior to surgery and continued for up to 7 days after surgery.

<sup>&</sup>lt;sup>4</sup> Lovenox 40 mg SC once a day for up to 21 days after discharge.

<sup>&</sup>lt;sup>2</sup> The rates represent major bleeding on study medication up to 24 hours after last dose.

Table 5
Major Bleeding Episodes in Deep Vein Thrombosis With or Without Pulmonary Embolism
Treatment <sup>1</sup>

	Dosing Regimen <sup>2</sup>				
	Lovenox	Lovenox	<u>Heparin</u>		
Indication	1.5 mg/kg q.d. SC	1 mg/kg q12h SC	aPTT Adjusted		
			IV Therapy		
Treatment of DVT and PE	n = 298	n = 559	n = 554		
	5 (2%)	9 (2%)	9 (2%)		

<sup>&</sup>lt;sup>1</sup> Bleeding complications were considered major: (1) if the hemorrhage caused a significant clinical event, or (2) if accompanied by a hemoglobin decrease ≥ 2 g/dL or transfusion of 2 or more units of blood products. Retroperitoneal, intraocular, and intracranial hemorrhages were always considered major.

Table 6
Major Bleeding Episodes in Unstable Angina and Non-Q-Wave Myocardial Infarction

	Dosing 1	Dosing Regimen					
	<u>Lovenox</u> <sup>1</sup>	Heparin <sup>1</sup>					
	1 mg/kg q12h SC	aPTT Adjusted					
Indication		IV Therapy					
<b>Unstable Angina and</b>	n = 1578	n = 1529					
Non-Q-Wave MI <sup>2,3</sup>	17 (1%)	18 (1%)					

<sup>&</sup>lt;sup>1</sup> The rates represent major bleeding on study medication up to 12 hours after dose.

Table 7
Major Bleeding Episodes in acute ST-segment Elevation Myocardial Infarction

	Dosing 1	Regimen
Indication	Lovenox  Initial 30-mg IV bolus followed by 1 mg/kg q12h SC	Heparin <sup>1</sup> aPTT Adjusted IV Therapy
acute ST-segment Elevation Myocardial Infarction	n = 10176 n (%)	n = 10151 n (%)

<sup>&</sup>lt;sup>2</sup> All patients also received warfarin sodium (dose-adjusted according to PT to achieve an INR of 2.0 to 3.0) commencing within 72 hours of Lovenox or standard heparin therapy and continuing for up to 90 days.

<sup>&</sup>lt;sup>2</sup> Aspirin therapy was administered concurrently (100 to 325 mg per day).

<sup>&</sup>lt;sup>3</sup> Bleeding complications were considered major: (1) if the hemorrhage caused a significant clinical event, or (2) if accompanied by a hemoglobin decrease by  $\geq 3$  g/dL or transfusion of 2 or more units of blood products. Intraocular, retroperitoneal, and intracranial hemorrhages were always considered major.

- Major bleeding (including ICH) <sup>2</sup>	211 (2.1)	138 (1.4)
- Intracranial hemorrhages (ICH)	84 (0.8)	66 (0.7)

<sup>&</sup>lt;sup>1</sup>The rates represent major bleeding (including ICH) up to 30 days

## Thrombocytopenia:

[See *Warnings and Precautions (5.5)*]

# Elevations of Serum Aminotransferases

Asymptomatic increases in aspartate (AST [SGOT]) and alanine (ALT [SGPT]) aminotransferase levels greater than three times the upper limit of normal of the laboratory reference range have been reported in up to 6.1% and 5.9% of patients, respectively, during treatment with Lovenox. Similar significant increases in aminotransferase levels have also been observed in patients and healthy volunteers treated with heparin and other low molecular weight heparins. Such elevations are fully reversible and are rarely associated with increases in bilirubin.

Since aminotransferase determinations are important in the differential diagnosis of myocardial infarction, liver disease, and pulmonary emboli, elevations that might be caused by drugs like Lovenox should be interpreted with caution.

#### Local Reactions

Mild local irritation, pain, hematoma, ecchymosis, and erythema may follow SC injection of Lovenox.

#### Other

Other adverse effects that were thought to be possibly or probably related to treatment with Lovenox, heparin, or placebo in clinical trials with patients undergoing hip or knee replacement surgery, abdominal or colorectal surgery, or treatment for DVT and that occurred at a rate of at least 2% in the Lovenox group, are provided below [see Tables 8 to 11].

<sup>&</sup>lt;sup>2</sup>Bleedings were considered major if the hemorrhage caused a significant clinical event associated with a hemoglobin decrease by  $\geq 5$  g/dL. ICH were always considered major.

Table 8

Adverse Events Occurring at ≥2% Incidence in Lovenox-Treated Patients¹ Undergoing

Abdominal or Colorectal Surgery

	Dosing Regimen				
	Love	enox	<u>Heparin</u>		
	40 mg q.d. SC		5000 U q8h SC		
	n = 1228		n = 1234		
	9,	<b>o</b>	%		
Adverse Event	Severe	Total	Severe	Total	
Hemorrhage	<1	7	<1	6	
Anemia	<1	3	<1	3	
Ecchymosis	0	3	0	3	

<sup>&</sup>lt;sup>1</sup> Excluding unrelated adverse events.

Table 9
Adverse Events Occurring at ≥2% Incidence in Lovenox-Treated Patients¹ Undergoing Hip or Knee Replacement Surgery

	Dosing Regimen									
	Lovenox				Love	enox	Нер	arin_	Plac	<u>ebo</u>
		40 mg	q.d. SC		30 mg	q12h	15,000 U/24h		q12h SC	
					S	C	S	C		
	Peri-or	perative	Exte	ended						
		riod	Propl	ıylaxis						
	n = 2	288 <sup>2</sup>	Pe	riod						
	g	<b>%</b>	$n = 131^3$		n = 1	080	n = 766		n = 115	
			%		9/	o	%		%	
<b>Adverse Event</b>		vere	Severe		Sev		Sev			ere
	To	tal	To	otal	Total		To	tal	To	tal
Fever	0	8	0	0	<1	5	<1	4	0	3
Hemorrhage	<1	13	0	5	<1	4	1	4	0	3
Nausea					<1	3	<1	2	0	2
Anemia	0	16	0	<2	<1	2	2	5	<1	7
Edema					<1	2	<1	2	0	2
Peripheral	0	6	0	0	<1	3	<1	4	0	3
edema										

<sup>&</sup>lt;sup>1</sup> Excluding unrelated adverse events.

<sup>&</sup>lt;sup>2</sup> Data represents Lovenox 40 mg SC once a day initiated up to 12 hours prior to surgery in 288 hip replacement surgery patients who received Lovenox peri-operatively in an unblinded fashion in one clinical trial.

Table 10
Adverse Events Occurring at ≥2% Incidence in Lovenox-Treated Medical Patients¹ With Severely Restricted Mobility During Acute Illness

	Dosing 2	Regimen
	<u>Lovenox</u>	<u>Placebo</u>
	40 mg q.d. SC	q.d. SC
	n = 360	n = 362
Adverse Event	%	%
Dyspnea	3.3	5.2
Thrombocytopenia	2.8	2.8
Confusion	2.2	1.1
Diarrhea	2.2	1.7
Nausea	2.5	1.7

<sup>&</sup>lt;sup>1</sup> Excluding unrelated and unlikely adverse events.

Table 11

Adverse Events Occurring at ≥2% Incidence in Lovenox-Treated Patients¹ Undergoing
Treatment of Deep Vein Thrombosis With or Without Pulmonary Embolism

,						
		Dosing Regimen				
	Love	<u>Lovenox</u> <u>Lovenox</u>		Hep	arin_	
	1.5 mg/kg q.d. SC		1 mg/kg	q12h SC	aPTT A	djusted
					IV Therapy	
	n =	n = 298 $n = 559$		n = 544		
	9,	<b>6</b>	0	<b>6</b>	9/	o
<b>Adverse Event</b>	Severe	Total	Severe	Total	Severe	Total
Injection Site	0	5	0	3	<1	<1
Hemorrhage						
Injection Site Pain	0	2	0	2	0	0
Hematuria	0	2	0	<1	<1	2

<sup>&</sup>lt;sup>1</sup>Excluding unrelated adverse events.

# Adverse Events in Lovenox-Treated Patients With Unstable Angina or Non-Q-Wave Myocardial Infarction:

Non-hemorrhagic clinical events reported to be related to Lovenox therapy occurred at an incidence of  $\leq 1\%$ .

<sup>&</sup>lt;sup>3</sup> Data represents Lovenox 40 mg SC once a day given in a blinded fashion as extended prophylaxis at the end of the peri-operative period in 131 of the original 288 hip replacement surgery patients for up to 21 days in one clinical trial.

Non-major hemorrhagic episodes, primarily injection site ecchymoses and hematomas, were more frequently reported in patients treated with SC Lovenox than in patients treated with IV heparin.

Serious adverse events with Lovenox or heparin in a clinical trial in patients with unstable angina or non-Q-wave myocardial infarction that occurred at a rate of at least 0.5% in the Lovenox group are provided below (irrespective of relationship to drug therapy) [see Table 12].

Table 12
Serious Adverse Events Occurring at ≥0.5% Incidence in Lovenox-Treated Patients With Unstable Angina or Non-Q-Wave Myocardial Infarction

	Dosing Regimen	
	<u>Lovenox</u>	<u>Heparin</u>
	1 mg/kg q12h SC	aPTT Adjusted
		IV Therapy
	n = 1578	n = 1529
Adverse Event	n (%)	n (%)
Atrial fibrillation	11 (0.70)	3 (0.20)
Heart failure	15 (0.95)	11 (0.72)
Lung edema	11 (0.70)	11 (0.72)
Pneumonia	13 (0.82)	9 (0.59)

# Adverse Reactions in Lovenox-Treated Patients With acute ST-segment Elevation Myocardial Infarction:

In a clinical trial in patients with acute ST-segment elevation myocardial infarction, the only additional possibly related adverse reaction that occurred at a rate of at least 0.5% in the Lovenox group was thrombocytopenia (1.5%)

# 6.2 Postmarketing Experience

There have been reports of epidural or spinal hematoma formation with concurrent use of Lovenox and spinal/epidural anesthesia or spinal puncture. The majority of patients had a post-operative indwelling epidural catheter placed for analgesia or received additional drugs affecting hemostasis such as NSAIDs. Many of the epidural or spinal hematomas caused neurologic injury, including long-term or permanent paralysis.

Local reactions at the injection site (e.g. nodules, inflammation, oozing), systemic allergic reactions (e.g. pruritus, urticaria, anaphylactic/anaphylactoid reactions), vesiculobullous rash, rare cases of hypersensitivity cutaneous vasculitis, purpura, skin necrosis (occurring at either the injection site or distant from the injection site), thrombocytosis, and thrombocytopenia with thrombosis [see *Warnings and Precautions* (5.5)] have been reported. Cases of hyperkalemia have been reported. Most of these reports occurred in patients who also had conditions that tend toward the development of hyperkalemia (e.g., renal dysfunction, concomitant potassium-sparing

drugs, administration of potassium, hematoma in body tissues). Very rare cases of hyperlipidemia have also been reported, with one case of hyperlipidemia, with marked hypertriglyceridemia, reported in a diabetic pregnant woman; causality has not been determined.

Because these reactions are reported voluntarily from a population of uncertain size, it is not possible to estimate reliably their frequency or to establish a causal relationship to drug exposure.

#### 7 DRUG INTERACTIONS

Unless really needed, agents which may enhance the risk of hemorrhage should be discontinued prior to initiation of Lovenox therapy. These agents include medications such as: anticoagulants, platelet inhibitors including acetylsalicylic acid, salicylates, NSAIDs (including ketorolac tromethamine), dipyridamole, or sulfinpyrazone. If co-administration is essential, conduct close clinical and laboratory monitoring [see *Warnings and Precautions* (5.9)].

# 8 USE IN SPECIFIC POPULATIONS

#### 8.1 Pregnancy

# Pregnancy Category B

All pregnancies have a background risk of birth defects, loss, or other adverse outcome regardless of drug exposure. The fetal risk summary below describes the potential of Lovenox to increase the risk of developmental abnormalities above background risk.

#### Fetal Risk Summary

Lovenox is not predicted to increase the risk of developmental abnormalities. Lovenox does not cross the placenta, based on human and animal studies, and shows no evidence of teratogenic effects or fetotoxicity.

Cases of "Gasping Syndrome" have occurred in premature infants when large amounts of benzyl alcohol have been administered (99-405 mg/kg/day). The multiple-dose vial of Lovenox contains 15 mg benzyl alcohol per 1 mL as a preservative [see *Warnings and Precautions* (5.8)].

#### Clinical Considerations

It is not known if either dose adjustment or monitoring of anti-Xa activity of enoxaparin are necessary during pregnancy.

Pregnancy alone confers an increased risk for thromboembolism that is even higher for women with thromboembolic disease and certain high risk pregnancy conditions. While not adequately studied, pregnant women with mechanical prosthetic heart valves may be at even higher risk for thrombosis [see *Warnings and Precautions (5.7) and Use in Specific Populations (8.6)*]. Pregnant women with thromboembolic disease, including those with mechanical prosthetic heart valves and those with inherited or acquired thrombophilias, have an increased risk of other maternal complications and fetal loss regardless of the type of anticoagulant used.

All patients receiving anticoagulants such as enoxaparin, including pregnant women, are at risk for bleeding. Pregnant women receiving enoxaparin should be carefully monitored for evidence

of bleeding or excessive anticoagulation. Consideration for use of a shorter acting anticoagulant should be specifically addressed as delivery approaches [see *Boxed Warning*]. Hemorrhage can occur at any site and may lead to death of mother and/or fetus. Pregnant women should be apprised of the potential hazard to the fetus and the mother if enoxaparin is administered during pregnancy.

# D<u>ata</u>

• *Human Data* - There are no adequate and well-controlled studies in pregnant women. A retrospective study reviewed the records of 604 women who used enoxaparin during pregnancy. A total of 624 pregnancies resulted in 693 live births. There were 72 hemorrhagic events (11 serious) in 63 women. There were 14 cases of neonatal hemorrhage. Major congenital anomalies in live births occurred at rates (2.5%) similar to background rates. There have been postmarketing reports of fetal death when pregnant women received Lovenox. Causality for these cases has not been determined. Insufficient data, the underlying disease, and the possibility of inadequate anticoagulation complicate the evaluation of these cases.

A clinical study using enoxaparin in pregnant women with mechanical prosthetic heart valves has been conducted [see *Warnings and Precautions* (5.7)].

• Animal Data - Teratology studies have been conducted in pregnant rats and rabbits at SC doses of enoxaparin up to 30 mg/kg/day or 211 mg/m²/day and 410 mg/m²/day, respectively. There was no evidence of teratogenic effects or fetotoxicity due to enoxaparin. Because animal reproduction studies are not always predictive of human response, this drug should be used during pregnancy only if clearly needed.

### 8.3 Nursing Mothers

It is not known whether this drug is excreted in human milk. Because many drugs are excreted in human milk, caution should be exercised when Lovenox is administered to nursing women.

#### 8.4 Pediatric Use

Safety and effectiveness of Lovenox in pediatric patients have not been established.

### 8.5 Geriatric Use

<u>Prevention of DVT in hip, knee and abdominal surgery; Treatment of DVT, Prevention of ischemic complications of unstable angina and non-Q-Wave myocardial infarction</u>

Over 2800 patients, 65 years and older, have received Lovenox in pivotal clinical trials. The efficacy of Lovenox in the geriatric (≥65 years) was similar to that seen in younger patients (<65 years). The incidence of bleeding complications was similar between geriatric and younger patients when 30 mg every 12 hours or 40 mg once a day doses of Lovenox were employed. The incidence of bleeding complications was higher in geriatric patients as compared to younger patients when Lovenox was administered at doses of 1.5 mg/kg once a day or 1 mg/kg every 12 hours. The risk of Lovenox -associated bleeding increased with age. Serious adverse events increased with age for patients receiving Lovenox. Other clinical experience (including postmarketing surveillance and literature reports) has not revealed additional differences in the safety of Lovenox between geriatric and younger patients. Careful attention to dosing intervals

and concomitant medications (especially antiplatelet medications) is advised. Lovenox should be used with care in geriatric patients who may show delayed elimination of enoxaparin. Monitoring of geriatric patients with low body weight (<45 kg) and those predisposed to decreased renal function should be considered [see *Warnings and Precautions* (5.9) and Clinical Pharmacology (12.3)].

### *Treatment of acute ST-segment Elevation Myocardial Infarction (STEMI)*

In the clinical study for treatment of acute STEMI, there was no evidence of difference in efficacy between patients  $\geq 75$  years of age (n = 1241) and patients less than 75 years of age (n=9015). Patients  $\geq 75$  years of age did not receive a 30-mg IV bolus prior to the normal dosage regimen and had their SC dose adjusted to 0.75 mg/kg every 12 hours [see *Dosage and Administration* (2.3)]. The incidence of bleeding complications was higher in patients  $\geq 65$  years of age as compared to younger patients ( $\leq 65$  years).

#### 8.6 Patients with Mechanical Prosthetic Heart Valves

The use of Lovenox has not been adequately studied for thromboprophylaxis in patients with mechanical prosthetic heart valves and has not been adequately studied for long-term use in this patient population. Isolated cases of prosthetic heart valve thrombosis have been reported in patients with mechanical prosthetic heart valves who have received enoxaparin for thromboprophylaxis. Some of these cases were pregnant women in whom thrombosis led to maternal and fetal deaths. Insufficient data, the underlying disease and the possibility of inadequate anticoagulation complicate the evaluation of these cases. Pregnant women with mechanical prosthetic heart valves may be at higher risk for thromboembolism [see *Warnings and Precautions* (5.7)].

# 8.7 Renal Impairment

In patients with renal impairment, there is an increase in exposure of enoxaparin sodium. All such patients should be observed carefully for signs and symptoms of bleeding. Because exposure of enoxaparin sodium is significantly increased in patients with severe renal impairment (creatinine clearance <30 mL/min), a dosage adjustment is recommended for therapeutic and prophylactic dosage ranges. No dosage adjustment is recommended in patients with moderate (creatinine clearance 30-50 mL/min) and mild (creatinine clearance 50-80 mL/min) renal impairment [see *Dosage and Administration* (2.2) and *Clinical Pharmacology* (12.3)]. In patients with renal failure, treatment with enoxaparin has been associated with the development of hyperkalemia [see *Adverse Reactions* (6.2)].

# 8.8 Hepatic Impairment

The impact of hepatic impairment on enoxaparin's exposure and antithrombotic effect has not been investigated. Caution should be exercised when administering enoxaparin to patients with hepatic impairment.

#### 8.9 Low-Weight Patients

An increase in exposure of enoxaparin sodium with prophylactic dosages (non-weight adjusted) has been observed in low-weight women (<45 kg) and low-weight men (<57 kg). All such

patients should be observed carefully for signs and symptoms of bleeding [see *Clinical Pharmacology* (12.3)].

#### 10 OVERDOSAGE

Accidental overdosage following administration of Lovenox may lead to hemorrhagic complications. Injected Lovenox may be largely neutralized by the slow IV injection of protamine sulfate (1% solution). The dose of protamine sulfate should be equal to the dose of Lovenox injected: 1 mg protamine sulfate should be administered to neutralize 1 mg Lovenox, if enoxaparin sodium was administered in the previous 8 hours. An infusion of 0.5 mg protamine per 1 mg of enoxaparin sodium may be administered if enoxaparin sodium was administered greater than 8 hours previous to the protamine administration, or if it has been determined that a second dose of protamine is required. The second infusion of 0.5 mg protamine sulfate per 1 mg of Lovenox may be administered if the aPTT measured 2 to 4 hours after the first infusion remains prolonged.

If at least 12 hours have elapsed since the last enoxaparin sodium injection, protamine administration may not be required; however, even with higher doses of protamine, the aPTT may remain more prolonged than following administration of heparin. In all cases, the anti-Factor Xa activity is never completely neutralized (maximum about 60%). Particular care should be taken to avoid overdosage with protamine sulfate. Administration of protamine sulfate can cause severe hypotensive and anaphylactoid reactions. Because fatal reactions, often resembling anaphylaxis, have been reported with protamine sulfate, it should be given only when resuscitation techniques and treatment of anaphylactic shock are readily available. For additional information consult the labeling of protamine sulfate injection products.

#### 11 DESCRIPTION

Lovenox is a sterile aqueous solution containing enoxaparin sodium, a low molecular weight heparin. The pH of the injection is 5.5 to 7.5.

Enoxaparin sodium is obtained by alkaline depolymerization of heparin benzyl ester derived from porcine intestinal mucosa. Its structure is characterized by a 2-O-sulfo-4-enepyranosuronic acid group at the non-reducing end and a 2-N,6-O-disulfo-D-glucosamine at the reducing end of the chain. About 20% (ranging between 15% and 25%) of the enoxaparin structure contains an 1,6 anhydro derivative on the reducing end of the polysaccharide chain. The drug substance is the sodium salt. The average molecular weight is about 4500 daltons. The molecular weight distribution is:

<2000 daltons ≤20% 2000 to 8000 daltons ≥68% >8000 daltons ≤18%

#### STRUCTURAL FORMULA

 $R_1 = H$  or  $SO_3Na$  and  $R_2 = SO_3Na$  or  $COCH_3$ 

R	X*= 15 to 25%	OH OH NHSO <sub>3</sub> Na	n= 0 to 20
	100 - X	Н	n =1 to 21

\*X = Percent of polysaccharide chain containing 1,6 anhydro derivative on the reducing end.

**Lovenox 100 mg/mL Concentration** contains 10 mg enoxaparin sodium (approximate anti-Factor Xa activity of 1000 IU [with reference to the W.H.O. First International Low Molecular Weight Heparin Reference Standard]) per 0.1 mL Water for Injection.

**Lovenox 150 mg/mL Concentration** contains 15 mg enoxaparin sodium (approximate anti-Factor Xa activity of 1500 IU [with reference to the W.H.O. First International Low Molecular Weight Heparin Reference Standard]) per 0.1 mL Water for Injection.

The Lovenox prefilled syringes and graduated prefilled syringes are preservative-free and intended for use only as a single-dose injection. The multiple-dose vial contains 15 mg benzyl alcohol per 1 mL as a preservative. [See *Dosage and Administration* (2) and *How Supplied* (16) for dosage unit descriptions].

#### 12 CLINICAL PHARMACOLOGY

#### 12.1 Mechanism of Action

Enoxaparin is a low molecular weight heparin which has antithrombotic properties.

#### 12.2 Pharmacodynamics

In humans, enoxaparin given at a dose of 1.5 mg/kg subcutaneously (SC) is characterized by a higher ratio of anti-Factor Xa to anti-Factor IIa activity (mean  $\pm$  SD, 14.0  $\pm$  3.1) (based on areas under anti-Factor activity versus time curves) compared to the ratios observed for heparin (mean $\pm$ SD, 1.22  $\pm$  0.13). Increases of up to 1.8 times the control values were seen in the thrombin time (TT) and the activated partial thromboplastin time (aPTT). Enoxaparin at a 1 mg/kg dose (100 mg / mL concentration), administered SC every 12 hours to patients in a large clinical trial resulted in aPTT values of 45 seconds or less in the majority of patients (n = 1607). A 30-mg IV bolus immediately followed by a 1 mg/kg SC administration resulted in aPTT postinjection values of 50 seconds. The average aPTT prolongation value on Day 1 was about 16% higher than on Day 4.

#### 12.3 Pharmacokinetics

<u>Absorption.</u> Pharmacokinetic trials were conducted using the 100 mg/ml formulation. Maximum anti-Factor Xa and anti-thrombin (anti-Factor IIa) activities occur 3 to 5 hours after SC injection of enoxaparin. Mean peak anti-Factor Xa activity was 0.16 IU/mL (1.58  $\mu$ g/mL) and 0.38 IU/mL (3.83 $\mu$ g/mL) after the 20 mg and the 40 mg clinically tested SC doses, respectively. Mean (n = 46) peak anti-Factor Xa activity was 1.1 IU/mL at steady state in patients with unstable angina receiving 1 mg/kg SC every 12 hours for 14 days. Mean absolute bioavailability of enoxaparin, after 1.5 mg/kg given SC, based on anti-Factor Xa activity is approximately 100% in healthy subjects.

A 30-mg IV bolus immediately followed by a 1 mg/kg SC every 12 hours provided initial peak anti-Factor Xa levels of 1.16 IU/mL (n=16) and average exposure corresponding to 84% of steady-state levels. Steady state is achieved on the second day of treatment.

Enoxaparin pharmacokinetics appear to be linear over the recommended dosage ranges [see *Dosage and Administration (2)*]. After repeated subcutaneous administration of 40 mg once daily and 1.5 mg/kg once-daily regimens in healthy volunteers, the steady state is reached on day 2 with an average exposure ratio about 15% higher than after a single dose. Steady-state enoxaparin activity levels are well predicted by single-dose pharmacokinetics. After repeated subcutaneous administration of the 1 mg/kg twice daily regimen, the steady state is reached from day 4 with mean exposure about 65% higher than after a single dose and mean peak and trough levels of about 1.2 and 0.52 IU/mL, respectively. Based on enoxaparin sodium pharmacokinetics, this difference in steady state is expected and within the therapeutic range.

Although not studied clinically, the 150 mg/mL concentration of enoxaparin sodium is projected to result in anticoagulant activities similar to those of 100 mg/mL and 200 mg/mL concentrations at the same enoxaparin dose. When a daily 1.5 mg/kg SC injection of enoxaparin sodium was given to 25 healthy male and female subjects using a 100 mg/mL or a 200 mg/mL concentration the following pharmacokinetic profiles were obtained [see Table 13]:

Table 13

Pharmacokinetic Parameters\* After 5 Days of 1.5 mg/kg SC Once Daily Doses of Enoxaparin Sodium Using 100 mg/mL or 200 mg/mL Concentrations

	Concentration	Anti-Xa	Anti-IIa	Heptest	aPTT
$\mathbf{A}_{\mathbf{max}}$ (IU/mL or $\Delta$ sec)	100 mg/mL	1.37 (±0.23)	0.23 (±0.05)	105 (±17)	19 (±5)
	200 mg/mL	1.45 (±0.22)	0.26 (±0.05)	111 (±17)	22 (±7)
	90% CI	102-110%		102-111%	
$\mathbf{t_{max}}^{**}(\mathbf{h})$	100 mg/mL	3 (2-6)	4 (2-5)	2.5 (2-4.5)	3 (2-4.5)
	200 mg/mL	3.5 (2-6)	4.5 (2.5-6)	3.3 (2-5)	3 (2-5)
AUC (ss) (h*IU/mL or h* Δ sec)	100 mg/mL	14.26 (±2.93)	1.54 (±0.61)	1321 (±219)	
	200 mg/mL	15.43 (±2.96)	1.77 (±0.67)	1401 (±227)	
	90% CI	105-112%		103-109%	

<sup>\*</sup>Means  $\pm$  SD at Day 5 and 90% Confidence Interval (CI) of the ratio

<u>Distribution</u>. The volume of distribution of anti-Factor Xa activity is about 4.3 L.

<u>Elimination</u>. Following intravenous (IV) dosing, the total body clearance of enoxaparin is 26 mL/min. After IV dosing of enoxaparin labeled with the gamma-emitter, <sup>99m</sup>Tc, 40% of radioactivity and 8 to 20% of anti-Factor Xa activity were recovered in urine in 24 hours. Elimination half-life based on anti-Factor Xa activity was 4.5 hours after a single SC dose to about 7 hours after repeated dosing. Significant anti-Factor Xa activity persists in plasma for about 12 hours following a 40 mg SC once a day dose.

Following SC dosing, the apparent clearance (CL/F) of enoxaparin is approximately 15 mL/min.

<u>Metabolism.</u> Enoxaparin sodium is primarily metabolized in the liver by desulfation and/or depolymerization to lower molecular weight species with much reduced biological potency. Renal clearance of active fragments represents about 10% of the administered dose and total renal excretion of active and non-active fragments 40% of the dose.

# **Special Populations**

Gender: Apparent clearance and  $A_{max}$  derived from anti-Factor Xa values following single SC dosing (40 mg and 60 mg) were slightly higher in males than in females. The source of the gender difference in these parameters has not been conclusively identified; however, body weight may be a contributing factor.

<sup>\*\*</sup>Median (range)

Geriatric: Apparent clearance and  $A_{max}$  derived from anti-Factor Xa values following single and multiple SC dosing in geriatric subjects were close to those observed in young subjects. Following once a day SC dosing of 40 mg enoxaparin, the Day 10 mean area under anti-Factor Xa activity versus time curve (AUC) was approximately 15% greater than the mean Day 1 AUC value. [see *Dosage and Administration* (2.3) and *Use in Specific Populations* (8.5)].

Renal Impairment: A linear relationship between anti-Factor Xa plasma clearance and creatinine clearance at steady-state has been observed, which indicates decreased clearance of enoxaparin sodium in patients with reduced renal function. Anti-Factor Xa exposure represented by AUC, at steady-state, is marginally increased in mild (creatinine clearance 50–80 mL/min) and moderate (creatinine clearance 30-50 mL/min) renal impairment after repeated subcutaneous 40 mg oncedaily doses. In patients with severe renal impairment (creatinine clearance <30 mL/min), the AUC at steady state is significantly increased on average by 65% after repeated subcutaneous 40 mg once-daily doses [see *Dosage and Administration* (2.2) and *Use in Specific Populations* (8.7)].

*Hemodialysis:* In a single study, elimination rate appeared similar but AUC was two-fold higher than control population, after a single 0.25 or 0.5 mg/kg intravenous dose.

Hepatic Impairment: Studies with enoxaparin in patients with hepatic impairment have not been conducted and the impact of hepatic impairment on the exposure to enoxaparin is unknown [see *Use in Specific Populations* (8.8)].

*Weight:* After repeated subcutaneous 1.5 mg/kg once daily dosing, mean AUC of anti-Factor Xa activity is marginally higher at steady-state in obese healthy volunteers (BMI 30-48 kg/m<sup>2</sup>) compared to non-obese control subjects, while  $A_{max}$  is not increased.

When non-weight adjusted dosing was administered, it was found after a single-subcutaneous 40 mg dose, that anti-Factor Xa exposure is 52% higher in low-weight women (<45 kg) and 27% higher in low-weight men (<57 kg) when compared to normal weight control subjects [see *Use in Specific Populations* (8.9)].

<u>Pharmacokinetic interaction:</u> No pharmacokinetic interaction was observed between enoxaparin and thrombolytics when administered concomitantly.

#### 13 NONCLINICAL TOXICOLOGY

### 13.1 Carcinogenesis, Mutagenesis, Impairment of Fertility

No long-term studies in animals have been performed to evaluate the carcinogenic potential of enoxaparin. Enoxaparin was not mutagenic in *in vitro* tests, including the Ames test, mouse lymphoma cell forward mutation test, and human lymphocyte chromosomal aberration test, and the *in vivo* rat bone marrow chromosomal aberration test. Enoxaparin was found to have no effect on fertility or reproductive performance of male and female rats at SC doses up to 20 mg/kg/day or 141 mg/m²/day. The maximum human dose in clinical trials was 2.0 mg/kg/day or

78 mg/m²/day (for an average body weight of 70 kg, height of 170 cm, and body surface area of 1.8 m²).

# 13.2 Animal Toxicology

A single SC dose of 46.4 mg/kg enoxaparin was lethal to rats. The symptoms of acute toxicity were ataxia, decreased motility, dyspnea, cyanosis, and coma.

#### 14 CLINICAL STUDIES

# 14.1 Prophylaxis of Deep Vein Thrombosis (DVT) Following Abdominal Surgery in Patients at Risk for Thromboembolic Complications

Abdominal surgery patients at risk include those who are over 40 years of age, obese, undergoing surgery under general anesthesia lasting longer than 30 minutes or who have additional risk factors such as malignancy or a history of DVT or pulmonary embolism.

In a double-blind, parallel group study of patients undergoing elective cancer surgery of the gastrointestinal, urological, or gynecological tract, a total of 1116 patients were enrolled in the study, and 1115 patients were treated. Patients ranged in age from 32 to 97 years (mean age 67 years) with 52.7% men and 47.3% women. Patients were 98% Caucasian, 1.1% Black, 0.4% Asian and 0.4% others. Lovenox 40 mg SC, administered once a day, beginning 2 hours prior to surgery and continuing for a maximum of 12 days after surgery, was comparable to heparin 5000 U every 8 hours SC in reducing the risk of DVT. The efficacy data are provided below [see Table 14].

Table 14
Efficacy of Lovenox in the Prophylaxis of DVT Following Abdominal Surgery

	Dosing	Dosing Regimen		
	Lovenox	<u>Heparin</u>		
	40 mg q.d. SC	5000 U q8h SC		
Indication	n (%)	n (%)		
All Treated Abdominal	555 (100)	560 (100)		
Surgery Patients				
Treatment Failures				
Total VTE <sup>1</sup> (%)	56 (10.1)	63 (11.3)		
	(95% CI <sup>2</sup> : 8 to 13)	(95% CI: 9 to 14)		
DVT Only (%)	54 (9.7)	61 (10.9)		
	(95% CI: 7 to 12)	(95% CI: 8 to 13)		

<sup>&</sup>lt;sup>1</sup> VTE = Venous thromboembolic events which included DVT, PE, and death considered to be thromboembolic in origin.

In a second double-blind, parallel group study, Lovenox 40 mg SC once a day was compared to heparin 5000 U every 8 hours SC in patients undergoing colorectal surgery (one-third with cancer). A total of 1347 patients were randomized in the study and all patients were treated. Patients ranged in age from 18 to 92 years (mean age 50.1 years) with 54.2% men and 45.8%

<sup>&</sup>lt;sup>2</sup>CI = Confidence Interval

women. Treatment was initiated approximately 2 hours prior to surgery and continued for approximately 7 to 10 days after surgery. The efficacy data are provided below [see Table 15].

Table 15
Efficacy of Lovenox in the Prophylaxis of Deep Vein Thrombosis Following Colorectal Surgery

	Dosing 1	Regimen
	<u>Lovenox</u>	<u>Heparin</u>
	40 mg q.d. SC	5000 U q8h SC
Indication	n (%)	n (%)
All Treated Colorectal Surgery	673 (100)	674 (100)
Patients		
Treatment Failures		
Total VTE <sup>1</sup> (%)	48 (7.1)	45 (6.7)
	(95% CI <sup>2</sup> : 5 to 9)	(95% CI: 5 to 9)
DVT Only (%)	47 (7.0)	44 (6.5)
	(95% CI: 5 to 9)	(95% CI: 5 to 8)

<sup>&</sup>lt;sup>1</sup> VTE = Venous thromboembolic events which included DVT, PE, and death considered to be thromboembolic in origin.

# 14.2 Prophylaxis of Deep Vein Thrombosis (DVT) Following Hip or Knee Replacement Surgery

Lovenox has been shown to reduce the risk of post-operative deep vein thrombosis (DVT) following hip or knee replacement surgery.

In a double-blind study, Lovenox 30 mg every 12 hours SC was compared to placebo in patients with hip replacement. A total of 100 patients were randomized in the study and all patients were treated. Patients ranged in age from 41 to 84 years (mean age 67.1 years) with 45% men and 55% women. After hemostasis was established, treatment was initiated 12 to 24 hours after surgery and was continued for 10 to 14 days after surgery. The efficacy data are provided below [see Table 16].

Table 16
Efficacy of Lovenox in the Prophylaxis of Deep Vein Thrombosis Following Hip
Replacement Surgery

	Dosing Regimen	
	<u>Lovenox</u> <u>Placebo</u>	
	30 mg q12h SC	q12h SC
Indication	n (%)	n (%)
All Treated Hip Replacement Patients	50 (100)	50 (100)

<sup>&</sup>lt;sup>2</sup> CI = Confidence Interval

Treatment Failures		
Total DVT (%)	5 (10) <sup>1</sup>	23 (46)
Proximal DVT (%)	1 (2) <sup>2</sup>	11 (22)

A double-blind, multicenter study compared three dosing regimens of Lovenox in patients with hip replacement. A total of 572 patients were randomized in the study and 568 patients were treated. Patients ranged in age from 31 to 88 years (mean age 64.7 years) with 63% men and 37% women. Patients were 93% Caucasian, 6% Black, <1% Asian, and 1% others. Treatment was initiated within two days after surgery and was continued for 7 to 11 days after surgery. The efficacy data are provided below [see Table 17].

Table 17 Efficacy of Lovenox in the Prophylaxis of Deep Vein Thrombosis Following Hip **Replacement Surgery** 

110p10001110110 0 01g01 J				
		Dosing Regimen		
	10 mg q.d. SC	30 mg q12h SC	40 mg q.d. SC	
Indication	n (%)	n (%)	n (%)	
All Treated Hip	161 (100)	208 (100)	199 (100)	
Replacement Patients				
Treatment Failures				
Total DVT (%)	40 (25)	$22(11)^{1}$	27 (14)	
Proximal DVT (%)	17 (11)	$8(4)^2$	9 (5)	

There was no significant difference between the 30 mg every 12 hours and 40 mg once a day regimens. In a double-blind study, Lovenox 30 mg every 12 hours SC was compared to placebo in patients undergoing knee replacement surgery. A total of 132 patients were randomized in the study and 131 patients were treated, of which 99 had total knee replacement and 32 had either unicompartmental knee replacement or tibial osteotomy. The 99 patients with total knee replacement ranged in age from 42 to 85 years (mean age 70.2 years) with 36.4% men and 63.6% women. After hemostasis was established, treatment was initiated 12 to 24 hours after surgery and was continued up to 15 days after surgery. The incidence of proximal and total DVT after surgery was significantly lower for Lovenox compared to placebo. The efficacy data are provided below [see Table 18].

<sup>&</sup>lt;sup>1</sup>p value versus placebo = 0.0002 <sup>2</sup>p value versus placebo = 0.0134

<sup>&</sup>lt;sup>1</sup>p value versus Lovenox 10 mg once a day = 0.0008 <sup>2</sup>p value versus Lovenox 10 mg once a day = 0.0168

Table 18
Efficacy of Lovenox in the Prophylaxis of Deep Vein Thrombosis Following Total Knee
Replacement Surgery

	Dosing 1	Regimen
	Lovenox	<u>Placebo</u>
	30 mg q12h SC	q12h SC
Indication	n (%)	n (%)
All Treated Total Knee	47 (100)	52 (100)
Replacement Patients		
Treatment Failures		
Total DVT (%)	5 (11) <sup>1</sup>	32 (62)
	(95% CI <sup>2</sup> : 1 to 21)	(95% CI: 47 to 76)
Proximal DVT (%)	$0(0)^3$	7 (13)
	(95% Upper CL <sup>4</sup> : 5)	(95% CI: 3 to 24)

 $<sup>^{1}</sup>$  p value versus placebo = 0.0001

Additionally, in an open-label, parallel group, randomized clinical study, Lovenox 30 mg every 12 hours SC in patients undergoing elective knee replacement surgery was compared to heparin 5000 U every 8 hours SC. A total of 453 patients were randomized in the study and all were treated. Patients ranged in age from 38 to 90 years (mean age 68.5 years) with 43.7% men and 56.3% women. Patients were 92.5% Caucasian, 5.3% Black, and 0.6% others. Treatment was initiated after surgery and continued up to 14 days. The incidence of deep vein thrombosis was significantly lower for Lovenox compared to heparin.

Extended Prophylaxis of Deep Vein Thrombosis Following Hip Replacement Surgery: In a study of extended prophylaxis for patients undergoing hip replacement surgery, patients were treated, while hospitalized, with Lovenox 40 mg SC, initiated up to 12 hours prior to surgery for the prophylaxis of post-operative DVT. At the end of the peri-operative period, all patients underwent bilateral venography. In a double-blind design, those patients with no venous thromboembolic disease were randomized to a post-discharge regimen of either Lovenox 40 mg (n = 90) once a day SC or to placebo (n = 89) for 3 weeks. A total of 179 patients were randomized in the double-blind phase of the study and all patients were treated. Patients ranged in age from 47 to 87 years (mean age 69.4 years) with 57% men and 43% women. In this population of patients, the incidence of DVT during extended prophylaxis was significantly lower for Lovenox compared to placebo. The efficacy data are provided below [see Table 19].

<sup>&</sup>lt;sup>2</sup>CI = Confidence Interval

 $<sup>^{3}</sup>$  p value versus placebo = 0.013

<sup>&</sup>lt;sup>4</sup> CL = Confidence Limit

Table 19
Efficacy of Lovenox in the Extended Prophylaxis of Deep Vein Thrombosis Following Hip
Replacement Surgery

	Post-Discharge	Post-Discharge Dosing Regimen		
	Lovenox	<u>Placebo</u>		
	40 mg q.d. SC	q.d. SC		
Indication (Post-Discharge)	n (%)	n (%)		
All Treated Extended	90 (100)	89 (100)		
Prophylaxis Patients				
Treatment Failures				
Total DVT (%)	6 (7) <sup>1</sup>	18 (20)		
	(95% CI <sup>2</sup> : 3 to 14)	(95% CI: 12 to 30)		
Proximal DVT (%)	5 (6) <sup>3</sup>	7 (8)		
	(95% CI: 2 to 13)	(95% CI: 3 to 16)		

<sup>&</sup>lt;sup>1</sup> p value versus placebo = 0.008

In a second study, patients undergoing hip replacement surgery were treated, while hospitalized, with Lovenox 40 mg SC, initiated up to 12 hours prior to surgery. All patients were examined for clinical signs and symptoms of venous thromboembolic (VTE) disease. In a double-blind design, patients without clinical signs and symptoms of VTE disease were randomized to a post-discharge regimen of either Lovenox 40 mg (n = 131) once a day SC or to placebo (n = 131) for 3 weeks. A total of 262 patients were randomized in the study double-blind phase and all patients were treated. Patients ranged in age from 44 to 87 years (mean age 68.5 years) with 43.1% men and 56.9% women. Similar to the first study the incidence of DVT during extended prophylaxis was significantly lower for Lovenox compared to placebo, with a statistically significant difference in both total DVT (Lovenox 21 [16%] versus placebo 45 [34%]; p = 0.001) and proximal DVT (Lovenox 8 [6%] versus placebo 28 [21%]; p = <0.001).

# 14.3 Prophylaxis of Deep Vein Thrombosis (DVT) In Medical Patients with Severely Restricted Mobility During Acute Illness

In a double blind multicenter, parallel group study, Lovenox 20 mg or 40 mg once a day SC was compared to placebo in the prophylaxis of DVT in medical patients with severely restricted mobility during acute illness (defined as walking distance of <10 meters for ≤3 days). This study included patients with heart failure (NYHA Class III or IV); acute respiratory failure or complicated chronic respiratory insufficiency (not requiring ventilatory support): acute infection (excluding septic shock); or acute rheumatic disorder [acute lumbar or sciatic pain, vertebral compression (due to osteoporosis or tumor), acute arthritic episodes of the lower extremities]. A total of 1102 patients were enrolled in the study, and 1073 patients were treated. Patients ranged in age from 40 to 97 years (mean age 73 years) with equal proportions of men and women. Treatment continued for a maximum of 14 days (median duration 7 days). When given at a dose of 40 mg once a day SC, Lovenox significantly reduced the incidence of DVT as compared to placebo. The efficacy data are provided below [see Table 20].

<sup>&</sup>lt;sup>2</sup>CI= Confidence Interval

 $<sup>^{3}</sup>$  p value versus placebo = 0.537

Table 20 Efficacy of Lovenox in the Prophylaxis of Deep Vein Thrombosis in Medical Patients With Severely Restricted Mobility During Acute Illness

	Dosing Regimen				
	Lovenox	<b>Placebo</b>			
	20 mg q.d. SC	40 mg q.d. SC			
Indication	n (%)	n (%)	n (%)		
All Treated Medical	351 (100)	360 (100)	362 (100)		
Patients During Acute					
Illness					
Treatment Failure <sup>1</sup>					
Total VTE <sup>2</sup> (%)	43 (12.3)	16 (4.4)	43 (11.9)		
Total DVT (%)	43 (12.3)	16 (4.4)	41 (11.3)		
	$(95\% \text{ CI}^3 8.8 \text{ to } 15.7)$	(95% CI <sup>3</sup> 2.3 to 6.6)	$(95\% \text{ CI}^3 8.1 \text{ to } 14.6)$		
Proximal DVT (%)	13 (3.7)	5 (1.4)	14 (3.9)		

<sup>&</sup>lt;sup>1</sup> Treatment failures during therapy, between Days 1 and 14.

At approximately 3 months following enrollment, the incidence of venous thromboembolism remained significantly lower in the Lovenox 40 mg treatment group versus the placebo treatment group.

# 14.4 Treatment of Deep Vein Thrombosis (DVT) with or without Pulmonary Embolism (PE)

In a multicenter, parallel group study, 900 patients with acute lower extremity DVT with or without PE were randomized to an inpatient (hospital) treatment of either (i) Lovenox 1.5 mg/kg once a day SC, (ii) Lovenox 1 mg/kg every 12 hours SC, or (iii) heparin IV bolus (5000 IU) followed by a continuous infusion (administered to achieve an aPTT of 55 to 85 seconds). A total of 900 patients were randomized in the study and all patients were treated. Patients ranged in age from 18 to 92 years (mean age 60.7 years) with 54.7% men and 45.3% women. All patients also received warfarin sodium (dose adjusted according to PT to achieve an International Normalization Ratio [INR] of 2.0 to 3.0), commencing within 72 hours of initiation of Lovenox or standard heparin therapy, and continuing for 90 days. Lovenox or standard heparin therapy was administered for a minimum of 5 days and until the targeted warfarin sodium INR was achieved. Both Lovenox regimens were equivalent to standard heparin therapy in reducing the risk of recurrent venous thromboembolism (DVT and/or PE). The efficacy data are provided below [see Table 21].

<sup>&</sup>lt;sup>2</sup> VTE = Venous thromboembolic events which included DVT, PE, and death considered to be thromboembolic in origin.

<sup>&</sup>lt;sup>3</sup> CI = Confidence Interval

Table 21
Efficacy of Lovenox in Treatment of Deep Vein Thrombosis
With or Without Pulmonary Embolism

	Dosing Regimen <sup>1</sup>				
	Lovenox	Lovenox	<u>Heparin</u>		
	1.5 mg/kg q.d. SC	1 mg/kg q12h SC	aPTT Adjusted		
			IV Therapy		
Indication	n (%)	n (%)	n (%)		
All Treated DVT Patients	298 (100)	312 (100)	290 (100)		
with or without PE					
Patient Outcome					
Total VTE <sup>2</sup> (%)	$13(4.4)^3$	9 (2.9) <sup>3</sup>	12 (4.1)		
DVT Only (%)	11 (3.7)	7 (2.2)	8 (2.8)		
Proximal DVT (%)	9 (3.0)	6 (1.9)	7 (2.4)		
PE (%)	2 (0.7)	2 (0.6)	4 (1.4)		

All patients were also treated with warfarin sodium commencing within 72 hours of Lovenox or standard heparin therapy.

Lovenox once a day versus heparin (-3.0 to 3.5)

Lovenox every 12 hours versus heparin (-4.2 to 1.7).

Similarly, in a multicenter, open-label, parallel group study, patients with acute proximal DVT were randomized to Lovenox or heparin. Patients who could not receive outpatient therapy were excluded from entering the study. Outpatient exclusion criteria included the following: inability to receive outpatient heparin therapy because of associated co-morbid conditions or potential for non-compliance and inability to attend follow-up visits as an outpatient because of geographic inaccessibility. Eligible patients could be treated in the hospital, but ONLY Lovenox patients were permitted to go home on therapy (72%). A total of 501 patients were randomized in the study and all patients were treated. Patients ranged in age from 19 to 96 years (mean age 57.8 years) with 60.5% men and 39.5% women. Patients were randomized to either Lovenox 1 mg/kg every 12 hours SC or heparin IV bolus (5000 IU) followed by a continuous infusion administered to achieve an aPTT of 60 to 85 seconds (in-patient treatment). All patients also received warfarin sodium as described in the previous study. Lovenox or standard heparin therapy was administered for a minimum of 5 days. Lovenox was equivalent to standard heparin therapy in reducing the risk of recurrent venous thromboembolism. The efficacy data are provided below [see Table 22].

<sup>&</sup>lt;sup>2</sup> VTE = venous thromboembolic event (DVT and/or PE).

<sup>&</sup>lt;sup>3</sup> The 95% Confidence Intervals for the treatment differences for total VTE were:

Table 22 Efficacy of Lovenox in Treatment of Deep Vein Thrombosis

	Dosing Regimen <sup>1</sup>		
	Lovenox	<u>Heparin</u>	
	1 mg/kg q12h SC	aPTT Adjusted	
		IV Therapy	
Indication	n (%)	n (%)	
All Treated DVT Patients	247 (100)	254 (100)	
Patient Outcome			
Total VTE <sup>2</sup> (%)	$13(5.3)^3$	17 (6.7)	
DVT Only (%)	11 (4.5)	14 (5.5)	
Proximal DVT (%)	10 (4.0)	12 (4.7)	
PE (%)	2 (0.8)	3 (1.2)	

All patients were also treated with warfarin sodium commencing on the evening of the second day of Lovenox or standard heparin therapy.

# 14.5 Prophylaxis of Ischemic Complications in Unstable Angina and Non-Q-Wave Myocardial Infarction

In a multicenter, double-blind, parallel group study, patients who recently experienced unstable angina or non-Q-wave myocardial infarction were randomized to either Lovenox 1 mg/kg every 12 hours SC or heparin IV bolus (5000 U) followed by a continuous infusion (adjusted to achieve an aPTT of 55 to 85 seconds). A total of 3171 patients were enrolled in the study, and 3107 patients were treated. Patients ranged in age from 25-94 years (median age 64 years), with 33.4% of patients female and 66.6% male. Race was distributed as follows: 89.8% Caucasian, 4.8% Black, 2.0% Asian, and 3.5% other. All patients were also treated with aspirin 100 to 325 mg per day. Treatment was initiated within 24 hours of the event and continued until clinical stabilization, revascularization procedures, or hospital discharge, with a maximal duration of 8 days of therapy. The combined incidence of the triple endpoint of death, myocardial infarction, or recurrent angina was lower for Lovenox compared with heparin therapy at 14 days after initiation of treatment. The lower incidence of the triple endpoint was sustained up to 30 days after initiation of treatment. These results were observed in an analysis of both all-randomized and all-treated patients. The efficacy data are provided below [see Table 23].

<sup>&</sup>lt;sup>2</sup> VTE = venous thromboembolic event (deep vein thrombosis [DVT] and/or pulmonary embolism [PE]).

<sup>&</sup>lt;sup>3</sup> The 95% Confidence Intervals for the treatment difference for total VTE was: Lovenox versus heparin (- 5.6 to 2.7).

Table 23
Efficacy of Lovenox in the Prophylaxis of Ischemic Complications in Unstable Angina and Non-Q-Wave Myocardial Infarction

(Combined Endpoint of Death, Myocardial Infarction, or Recurrent Angina)

	Dosing Regimen <sup>1</sup>			
	Lovenox	<u>Heparin</u>	Reduction	<u>p Value</u>
	1mg/kg q12h SC	aPTT Adjusted	(%)	
		IV Therapy		
Indication	n (%)	n (%)		
All Treated Unstable	1578 (100)	1529 (100)		
Angina and Non-Q-Wave				
MI Patients				
Timepoint <sup>2</sup>				
48 Hours	96 (6.1)	112 (7.3)	1.2	0.120
14 Days	261 (16.5)	303 (19.8)	3.3	0.017
30 Days	313 (19.8)	358 (23.4)	3.6	0.014

All patients were also treated with aspirin 100 to 325 mg per day.

The combined incidence of death or myocardial infarction at all time points was lower for Lovenox compared to standard heparin therapy, but did not achieve statistical significance. The efficacy data are provided below [see Table 24].

Table 24
Efficacy of Lovenox in the Prophylaxis of Ischemic Complications in Unstable Angina and Non-Q-Wave Myocardial Infarction
(Combined Endpoint of Death or Myocardial Infarction)

	Dosing Regimen <sup>1</sup>			
	Lovenox	<u>Heparin</u>	Reduction	p Value
	1 mg/kg q12h SC	aPTT Adjusted	(%)	
		IV Therapy		
Indication	n (%)	n (%)		
All Treated Unstable	1578 (100)	1529 (100)		
Angina and Non-Q-Wave				
MI Patients				
Timepoint <sup>2</sup>				
48 Hours	16 (1.0)	20 (1.3)	0.3	0.126
14 Days	76 (4.8)	93 (6.1)	1.3	0.115
30 Days	96 (6.1)	118 (7.7)	1.6	0.069

All patients were also treated with aspirin 100 to 325 mg per day.

<sup>&</sup>lt;sup>2</sup> Evaluation timepoints are after initiation of treatment. Therapy continued for up to 8 days (median duration of 2.6 days).

In a survey one year following treatment, with information available for 92% of enrolled patients, the combined incidence of death, myocardial infarction, or recurrent angina remained lower for Lovenox versus heparin (32.0% vs 35.7%).

Urgent revascularization procedures were performed less frequently in the Lovenox group as compared to the heparin group, 6.3% compared to 8.2% at 30 days (p = 0.047).

#### 14.6 Treatment of acute ST-segment Elevation Myocardial Infarction (STEMI)

In a multicenter, double-blind, double-dummy, parallel group study, patients with STEMI who were to be hospitalized within 6 hours of onset and were eligible to receive fibrinolytic therapy were randomized in a 1:1 ratio to receive either Lovenox or unfractionated heparin.

Study medication was initiated between 15 minutes before and 30 minutes after the initiation of fibrinolytic therapy. Unfractionated heparin was administered beginning with an IV bolus of 60 U/kg (maximum 4000 U) and followed with an infusion of 12 U/kg per hour (initial maximum 1000 U per hour) that was adjusted to maintain an aPTT of 1.5 to 2 times the control value. The IV infusion was to be given for at least 48 hours. The enoxaparin dosing strategy was adjusted according to the patient's age and renal function. For patients younger than 75 years of age, enoxaparin was given as a single 30-mg intravenous bolus plus a 1 mg/kg SC dose followed by an SC injection of 1 mg/kg every 12 hours. For patients at least 75 years of age, the IV bolus was not given and the SC dose was reduced to 0.75 mg/kg every 12 hours. For patients with severe renal insufficiency (estimated creatinine clearance of less than 30 mL per minute), the dose was to be modified to 1 mg/kg every 24 hours. The SC injections of enoxaparin were given until hospital discharge or for a maximum of eight days (whichever came first). The mean treatment duration for enoxaparin was 6.6 days. The mean treatment duration of unfractionated heparin was 54 hours.

When percutaneous coronary intervention was performed during study medication period, patients received antithrombotic support with blinded study drug. For patients on enoxaparin, the PCI was to be performed on enoxaparin (no switch) using the regimen established in previous studies, *i.e.* no additional dosing, if the last SC administration was less than 8 hours before balloon inflation, IV bolus of 0.3 mg/kg enoxaparin if the last SC administration was more than 8 hours before balloon inflation

All patients were treated with aspirin for a minimum of 30 days. Eighty percent of patients received a fibrin-specific agent (19% tenecteplase, 5% reteplase and 55% alteplase) and 20% received streptokinase.

Among 20,479 patients in the ITT population, the mean age was 60 years, and 76% were male. Racial distribution was: 87% Caucasian, 9.8% Asian, 0.2% Black, and 2.8% other. Medical history included previous MI (13%), hypertension (44%), diabetes (15%) and angiographic evidence of CAD (5%). Concomitant medication included aspirin (95%), beta-blockers (86%), ACE inhibitors (78%), statins (70%) and clopidogrel (27%). The MI at entry was anterior in 43%, non-anterior in 56%, and both in 1%.

<sup>&</sup>lt;sup>2</sup> Evaluation timepoints are after initiation of treatment. Therapy continued for up to 8 days (median duration of 2.6 days).

The primary efficacy end point was the composite of death from any cause or myocardial reinfarction in the first 30 days after randomization. Total follow-up was one year.

The rate of the primary efficacy end point (death or myocardial re-infarction) was 9.9% in the enoxaparin group, and 12.0% in the unfractionated heparin group, a 17% reduction in the relative risk, (P=0.000003). [see Table 25]

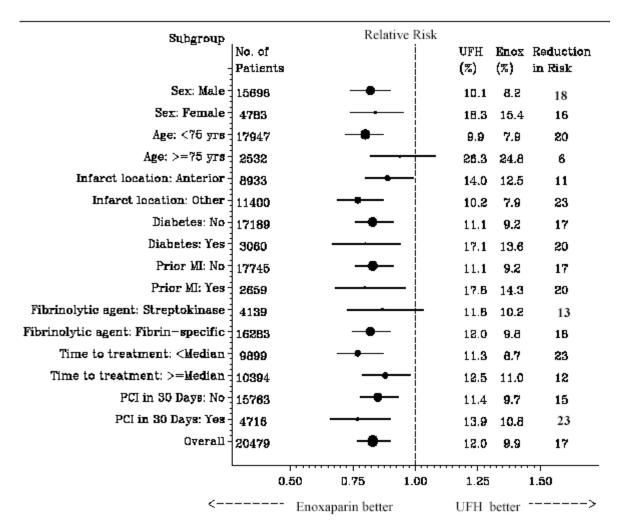
Table 25
Efficacy of Lovenox Injection in the treatment of acute ST-segment Elevation Myocardial Infarction

	Enoxaparin	UFH	Relative Risk	P Value
	(N=10,256)	(N=10,223)	(95% CI)	
Outcome at 48 hours	n (%)	n (%)		
Death or Myocardial Re-infarction	478 (4.7)	531 (5.2)	0.90 (0.80 to 1.01)	0.08
Death	383 (3.7)	390 (3.8)	0.98 (0.85 to 1.12)	0.76
Myocardial Re-infarction	102 (1.0)	156 (1.5)	0.65 (0.51 to 0.84)	< 0.001
Urgent Revascularization	74 (0.7)	96 (0.9)	0.77 (0.57 to 1.04)	0.09
Death or Myocardial Re-infarction or Urgent Revascularization	548 (5.3)	622 (6.1)	0.88 (0.79 to 0.98)	0.02
Outcome at 8 Days				
Death or Myocardial Re-infarction	740 (7.2)	954 (9.3)	0.77 (0.71 to 0.85)	< 0.001
Death	559 (5.5)	605 (5.9)	0.92 (0.82 to 1.03)	0.15
Myocardial Re-infarction	204 (2.0)	379 (3.7)	0.54 (0.45 to 0.63)	< 0.001
Urgent Revascularization	145 (1.4)	247 (2.4)	0.59 (0.48 to 0.72)	< 0.001
Death or Myocardial Re-infarction or Urgent Revascularization	874 (8.5)	1181 (11.6)	0.74 (0.68 to 0.80)	< 0.001
Outcome at 30 Days				
Primary efficacy endpoint (Death or Myocardial Re-infarction)	1017 (9.9)	1223 (12.0)	0.83 (0.77 to 0.90)	0.000003
Death	708 (6.9)	765 (7.5)	0.92 (0.84 to 1.02)	0.11
Myocardial Re-infarction	352 (3.4)	508 (5.0)	0.69 (0.60 to 0.79)	< 0.001
Urgent Revascularization	213 (2.1)	286 (2.8)	0.74 (0.62 to 0.88)	< 0.001
Death or Myocardial Re-infarction or Urgent Revascularization	1199 (11.7)	1479 (14.5)	0.81 (0.75 to 0.87)	< 0.001

Note: Urgent revascularization denotes episodes of recurrent myocardial ischemia (without infarction) leading to the clinical decision to perform coronary revascularization during the same hospitalization. CI denotes confidence intervals.

The beneficial effect of enoxaparin on the primary end point was consistent across key subgroups including age, gender, infarct location, history of diabetes, history of prior myocardial infarction, fibrinolytic agent administered, and time to treatment with study drug (see Figure 1); however, it is necessary to interpret such subgroup analyses with caution.

Figure 1. Relative Risks of and Absolute Event Rates for the Primary End Point at 30 Days in Various Subgroups \*



<sup>\*</sup> The primary efficacy end point was the composite of death from any cause or myocardial re-infarction in the first 30 days. The overall treatment effect of enoxaparin as compared to the unfractionated heparin is shown at the bottom of the figure. For each subgroup, the circle is proportional to the number and represents the point estimate of the treatment effect and the horizontal lines represent the 95 percent confidence intervals. Fibrin-specific fibrinolytic agents included alteplase, tenecteplase and reteplase. Time to treatment indicates the time from the onset of symptoms to the administration of study drug (median, 3.2 hours).

The beneficial effect of enoxaparin on the primary end point observed during the first 30 days was maintained over a 12 month follow-up period (see Figure 2).

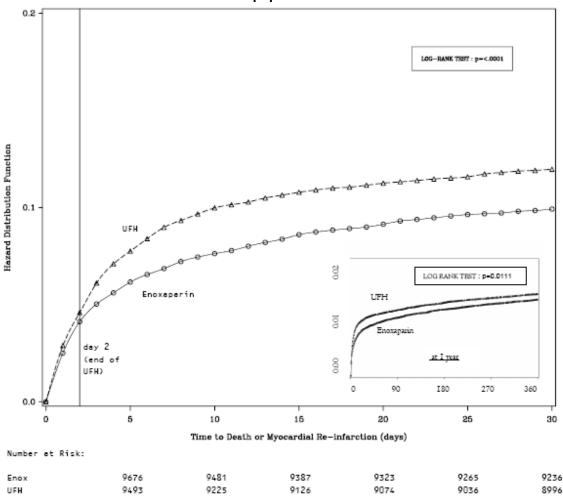


Figure 2 - Kaplan-Meier plot - death or myocardial re-infarction at 30 days - ITT population

There is a trend in favor of enoxaparin during the first 48 hours, but most of the treatment difference is attributed to a step increase in the event rate in the UFH group at 48 hours (seen in Figure 2), an effect that is more striking when comparing the event rates just prior to and just subsequent to actual times of discontinuation. These results provide evidence that UFH was effective and that it would be better if used longer than 48 hours. There is a similar increase in endpoint event rate when enoxaparin was discontinued, suggesting that it too was discontinued too soon in this study.

The rates of major hemorrhages (defined as requiring 5 or more units of blood for transfusion, or 15% drop in hematocrit or clinically overt bleeding, including intracranial hemorrhage) at 30 days were 2.1% in the enoxaparin group and 1.4% in the unfractionated heparin group. The rates of intracranial hemorrhage at 30 days were 0.8% in the enoxaparin group 0.7% in the unfractionated heparin group. The 30-day rate of the composite endpoint of death, myocardial re-infarction or ICH (a measure of net clinical benefit) was significantly lower in the enoxaparin group (10.1%) as compared to the heparin group (12.2%).

### 16 HOW SUPPLIED/STORAGE AND HANDLING

**Lovenox** is available in two concentrations [see Tables 26 and 27]:

Table 26
100 mg/mL Concentration

	Anti-Xa	Package Size	Label Color	NDC#
Dosage Unit / Strength <sup>1</sup>	Activity <sup>2</sup>	(per carton)		0075-
Prefilled Syringes <sup>3</sup>				
30 mg / 0.3 mL	3000 IU	10 syringes	Medium Blue	0624-30
40 mg / 0.4 mL	4000 IU	10 syringes	Yellow	0620-40
Graduated Prefilled Syringes <sup>3</sup>				
60  mg / 0.6  mL	6000 IU	10 syringes	Orange	0621-60
80 mg / 0.8 mL	8000 IU	10 syringes	Brown	0622-80
100 mg / 1 mL	10,000 IU	10 syringes	Black	0623-00
Multiple-Dose Vial <sup>4</sup>				
300  mg / 3  mL	30,000 IU	1 vial	Red	0626-03

Strength represents the number of milligrams of enoxaparin sodium in Water for Injection. **Lovenox** 30 and 40 mg prefilled syringes, and 60, 80, and 100 mg graduated prefilled syringes each contain **10 mg enoxaparin sodium per 0.1 mL Water for Injection**.

<sup>&</sup>lt;sup>2</sup> Approximate anti-Factor Xa activity based on reference to the W.H.O. First International Low Molecular Weight Heparin Reference Standard.

<sup>&</sup>lt;sup>3</sup> Each **Lovenox** syringe is affixed with a 27 gauge x 1/2 inch needle.

<sup>&</sup>lt;sup>4</sup> Each Lovenox multiple-dose vial contains 15 mg benzyl alcohol per 1 mL as a preservative.

Table 27
150 mg/mL Concentration

Dosage Unit / Strength <sup>1</sup>	Anti-Xa Activity <sup>2</sup>	Package Size (per carton)	Syringe Label Color	NDC # 0075-
Graduated Prefilled Syringes <sup>3</sup>				
120  mg / 0.8  mL	12,000 IU	10 syringes	Purple	2912-01
150 mg / 1 mL	15,000 IU	10 syringes	Navy Blue	2915-01

Strength represents the number of milligrams of enoxaparin sodium in Water for Injection. **Lovenox** 120 and 150 mg graduated prefilled syringes contain **15 mg enoxaparin sodium per 0.1 mL** Water for Injection.

Store at 25°C (77°F); excursions permitted to 15-30°C (59-86°F) [see USP Controlled Room Temperature].

Do not store the multiple-dose vials for more than 28 days after the first use

# Keep out of the reach of children.

#### 17 PATIENT COUNSELING INFORMATION

Patients should be told that it may take them longer than usual to stop bleeding, that they may bruise and/or bleed more easily when they are treated with Lovenox, and that they should report any unusual bleeding or bruising to their physician [see *Warnings and Precautions* (5.1, 5.5)].

Patients should inform physicians and dentists that they are taking Lovenox and/or any other product known to affect bleeding before any surgery is scheduled and before any new drug is taken [see *Warnings and Precautions* (5.3)].

Patients should inform their physicians and dentists of all medications they are taking, including those obtained without a prescription [see *Drug Interactions* (7)].

sanofi-aventis U.S. LLC Bridgewater, NJ 08807

Multiple-dose vials are also manufactured by DSM Pharmaceuticals, Inc. Greenville, NC 27835

© 2008 sanofi-aventis U.S. LLC

<sup>&</sup>lt;sup>2</sup> Approximate anti-Factor Xa activity based on reference to the W.H.O. First International Low Molecular Weight Heparin Reference Standard.

<sup>&</sup>lt;sup>3</sup> Each **Lovenox** graduated prefilled syringe is affixed with a 27 gauge x 1/2 inch needle.