071207.final draft PI F-XXXXXXXXX

PRODUCT INFORMATION

INTRON® A Interferon alfa-2b, recombinant For Injection

#### WARNING

Alpha interferons, including INTRON® A, cause or aggravate fatal or life-threatening neuropsychiatric, autoimmune, ischemic, and infectious disorders. Patients should be monitored closely with periodic clinical and laboratory evaluations. Patients with persistently severe or worsening signs or symptoms of these conditions should be withdrawn from therapy. In many but not all cases these disorders resolve after stopping INTRON A therapy. See **WARNINGS** and **ADVERSE REACTIONS**.

#### **DESCRIPTION**

INTRON® A (Interferon alfa-2b) for intramuscular, subcutaneous, intralesional, or intravenous Injection is a purified sterile recombinant interferon product.

INTRON® A, recombinant for Injection has been classified as an alfa interferon and is a water-soluble protein with a molecular weight of 19,271 daltons produced by recombinant DNA techniques. It is obtained from the bacterial fermentation of a strain of *Escherichia coli* bearing a genetically engineered plasmid containing an interferon alfa-2b gene from human leukocytes. The fermentation is carried out in a defined nutrient medium containing the antibiotic tetracycline hydrochloride at a concentration of 5 to 10 mg/L; the presence of this antibiotic is not detectable in the final product. The specific activity of Interferon alfa-2b, recombinant is approximately 2.6 x 10<sup>8</sup> IU/mg protein as measured by the HPLC assay.

Powder for Injection

Vial Strength Million IU	mL Diluent	Final Concentration after Reconstitution million IU/mL*	mg INTRON A <sup>†</sup> per vial	Route of Administration
10	11	10	0.038	IM, SC, IV, IL
18	1	18	0.069	IM, SC, IV
50	1	50	0.192	IM, SC, IV

Each mL also contains 20 mg glycine, 2.3 mg sodium phosphate dibasic, 0.55 mg sodium phosphate monobasic, and 1.0 mg human albumin.

Prior to administration, the INTRON A Powder for Injection is to be reconstituted with the provided Diluent for INTRON A (Sterile Water for Injection, USP) (see **DOSAGE AND ADMINISTRATION**). INTRON A Powder for Injection is a white to cream-colored powder.

 Solution Vials for Injection									
	mg INTRON A <sup>†</sup>								

Based on the specific activity of approximately 2.6 x 10<sup>8</sup> IU/mg protein, as measured by HPLC assay.

Vial Strength	Concentration*	per vial	Route of Administration
10 MIU single-dose	10 million IU/1.0 mL	0.038	SC, IL
18 <sup>‡</sup> MIU multidose	3 million IU/0.5 mL	0.088	IM, SC
25 <sup>¶</sup> MIU multidose	5 million IU/0.5 mL	0.123	IM, SC, IL

Each mL contains 7.5 mg sodium chloride, 1.8 mg sodium phosphate dibasic,
 1.3 mg sodium phosphate monobasic, 0.1 mg edetate disodium, 0.1 mg polysorbate
 80, and 1.5 mg m-cresol as a preservative.

<sup>†</sup> Based on the specific activity of approximately 2.6 x 10<sup>8</sup> IU/mg protein as measured by HPLC assay.

This is a multidose vial which contains a total of 22.8 million IU of interferon alfa-2b, recombinant per 3.8 mL in order to provide the delivery of six 0.5-mL doses, each containing 3 million IU of INTRON A (for a label strength of 18 million IU).

This is a multidose vial which contains a total of 32.0 million IU of interferon alfa-2b, recombinant per 3.2 mL in order to provide the delivery of five 0.5-mL doses, each containing 5 million IU of INTRON A (for a label strength of 25 million IU).

Solution in Multidose Pens for Injection

Pen Strength	Concentration* Million IU/1.5ml	INTRON A Dose Delivered (6 doses, 0.2 mL each)	mg INTRON A <sup>†</sup>	Route of Administration
змі∪	22.5	3 MIU/0.2ml	0.087	sc
5 MIU	37.5	5 MIU/0.2ml	0.144	SC
10 MIU	75	10 MIU/0.2ml	0.288	sc

Each mL also contains 7.5 mg sodium chloride, 1.8 mg sodium phosphate dibasic, 1.3 mg sodium phosphate monobasic, 0.1 mg edetate disodium, 0.1 mg polysorbate 80, and 1.5 mg m-cresol as a preservative.

Based on the specific activity of approximately 2.6 x 10<sup>8</sup> IU/mg protein as measured by HPLC assay.

34 35

33

These packages do not require reconstitution prior to administration (see **DOSAGE AND ADMINISTRATION**). INTRON A Solution for Injection is a clear, colorless solution.

37 38 39

40

41

42

43

36

#### **CLINICAL PHARMACOLOGY**

**General** The interferons are a family of naturally occurring small proteins and glycoproteins with molecular weights of approximately 15,000 to 27,600 daltons produced and secreted by cells in response to viral infections and to synthetic or biological inducers.

Preclinical Pharmacology Interferons exert their cellular activities by binding to specific membrane receptors on the cell surface. Once bound to the cell membrane, interferons initiate a complex sequence of intracellular events. In vitro studies demonstrated that these include the induction of certain enzymes, suppression of cell proliferation, immunomodulating activities such as enhancement of the phagocytic activity of macrophages and augmentation of the specific cytotoxicity of lymphocytes for target cells, and inhibition of virus replication in virus-infected cells.

96.  In a study using human hepatoblastoma cell line, HB 611, the *in vitro* antiviral activity of alfa interferon was demonstrated by its inhibition of hepatitis B virus (HBV) replication.

The correlation between these *in vitro* data and the clinical results is unknown. Any of these activities might contribute to interferon's therapeutic effects.

Pharmacokinetics The pharmacokinetics of INTRON A were studied in 12 healthy male volunteers following single doses of 5 million IU/m² administered intramuscularly, subcutaneously, and as a 30-minute intravenous infusion in a crossover design.

The mean serum INTRON A concentrations following intramuscular and subcutaneous injections were comparable. The maximum serum concentrations obtained via these routes were approximately 18 to 116 IU/mL and occurred 3 to 12 hours after administration. The elimination half-life of INTRON A following both intramuscular and subcutaneous injections was approximately 2 to 3 hours. Serum concentrations were undetected by 16 hours after the injections.

After intravenous administration, serum INTRON A concentrations peaked (135 to 273 IU/mL) by the end of the 30-minute infusion, then declined at a slightly more rapid rate than after intramuscular or subcutaneous drug administration, becoming undetectable 4 hours after the infusion. The elimination half-life was approximately 2 hours.

Urine INTRON A concentrations following a single-dose (5 million IU/m²) were not detectable after any of the parenteral routes of administration. This result was expected since preliminary studies with isolated and perfused rabbit kidneys have shown that the kidney may be the main site of interferon catabolism.

There are no pharmacokinetic data available for the intralesional route of administration.

Serum Neutralizing Antibodies In INTRON A treated patients tested for antibody activity in clinical trials, serum anti-interferon neutralizing antibodies were detected in 0% (0/90) of patients with hairy cell leukemia, 0.8% (2/260) of patients treated intralesionally for condylomata acuminata, and 4% (1/24) of patients with AIDS-Related Kaposi's Sarcoma. Serum neutralizing antibodies have been detected in <3% of patients treated with higher INTRON A doses in malignancies other than hairy cell leukemia or AIDS-Related Kaposi's Sarcoma. The clinical significance of the appearance of serum anti-interferon neutralizing activity in these indications is not known.

Serum anti-interferon neutralizing antibodies were detected in 7% (12/168) of patients either during treatment or after completing 12 to 48 weeks of treatment with 3 million IU TIW of INTRON A therapy for chronic hepatitis C and in 13% (6/48) of patients who received INTRON A therapy for chronic hepatitis B at 5 million IU QD for 4 months, and in 3% (1/33) of patients treated at 10 million IU TIW. Serum anti-interferon neutralizing antibodies were detected in 9% (5/53) of pediatric patients who received INTRON A therapy for chronic hepatitis B at 6 million IU/m² TIW. Among all chronic hepatitis B or C patients, pediatric and adults with detectable serum neutralizing antibodies, the titers detected were low (22/24 with titers  $\leq$ 1:40 and 2/24 with titers  $\leq$ 1:160). The appearance of serum anti-interferon neutralizing activity did not appear to affect safety or efficacy.

Hairy Cell Leukemia In clinical trials in patients with hairy cell leukemia, there was depression of hematopoiesis during the first 1 to 2 months of INTRON A treatment, resulting in reduced numbers of circulating red and white blood cells, and platelets. Subsequently, both splenectomized and nonsplenectomized patients achieved substantial and sustained improvements in granulocytes, platelets, and hemoglobin levels in 75% of treated patients and at least some improvement (minor responses) occurred in 90%. INTRON A treatment resulted in a decrease in bone marrow hypercellularity and hairy cell infiltrates. The hairy cell index (HCI), which represents the percent of bone marrow cellularity times the percent of hairy cell infiltrate, was ≥50% at the beginning of the study in 87% of patients. The percentage of patients with such an HCI decreased to 25% after 6 months and to 14% after 1 year. These results indicate that even though hematologic improvement had occurred earlier, prolonged INTRON A treatment may be required to obtain maximal reduction in tumor cell infiltrates in the bone marrow.

The percentage of patients with hairy cell leukemia who required red blood cell or platelet transfusions decreased significantly during treatment and the percentage of patients with confirmed and serious infections declined as granulocyte counts improved. Reversal of splenomegaly and of clinically significant hypersplenism was demonstrated in some patients.

A study was conducted to assess the effects of extended INTRON A treatment on duration of response for patients who responded to initial therapy. In this study, 126 responding patients were randomized to receive additional INTRON A treatment for 6 months or observation for a comparable period, after 12 months of initial INTRON A therapy. During this 6-month period, 3% (2/66) of INTRON A treated patients relapsed compared with 18% (11/60) who were not This represents a significant difference in time to relapse in favor of continued INTRON A treatment (p=0.006/0.01, Log Rank/Wilcoxon). Since a small proportion of the total population had relapsed, median time to relapse could not be estimated in either group. A similar pattern in relapses was seen when all randomized treatment, including that beyond 6 months, and available follow-up data were assessed. The 15% (10/66) relapses among INTRON A patients occurred over a significantly longer period of time than the 40% (24/60) with observation (p=0.0002/0.0001, Log Rank/Wilcoxon). Median time to relapse was estimated, using the Kaplan-Meier method, to be 6.8 months in the observation group but could not be estimated in the INTRON A group.

Subsequent follow-up with a median time of approximately 40 months demonstrated an overall survival of 87.8%. In a comparable historical control group followed for 24 months, overall median survival was approximately 40%.

Malignant Melanoma The safety and efficacy of INTRON A was evaluated as adjuvant to surgical treatment in patients with melanoma who were free of disease (post surgery) but at high risk for systemic recurrence. These included patients with lesions of Breslow thickness >4 mm, or patients with lesions of any Breslow thickness with primary or recurrent nodal involvement. In a randomized, controlled trial in 280 patients, 143 patients received INTRON A therapy at 20 million IU/m<sup>2</sup>

intravenously five times per week for 4 weeks (induction phase) followed by 10 million  $IU/m^2$  subcutaneously three times per week for 48 weeks (maintenance phase). In the clinical trial, the median daily INTRON A dose administered to patients was 19.1 million  $IU/m^2$  during the induction phase and 9.1 million  $IU/m^2$  during the maintenance phase. INTRON A therapy was begun  $\leq$ 56 days after surgical resection. The remaining 137 patients were observed.

INTRON A therapy produced a significant increase in relapse-free and overall survival. Median time to relapse for the INTRON A treated patients vs. observation patients was 1.72 years vs. 0.98 years (p<0.01, stratified Log Rank). The estimated 5-year relapse-free survival rate, using the Kaplan-Meier method, was 37% for INTRON A treated patients vs. 26% for observation patients. Median overall survival time for INTRON A treated patients vs. observation patients was 3.82 years vs. 2.78 years (p=0.047, stratified Log Rank). The estimated 5-year overall survival rate, using the Kaplan-Meier method, was 46% for INTRON A treated patients vs. 37% for observation patients.

In a second study of 642 resected high-risk melanoma patients, subjects were randomized equally to one of three groups: high-dose INTRON A therapy for 1 year (same schedule as above), low-dose INTRON A therapy for 2 years (3 MU/d TIW SC), and observation. Consistent with the earlier trial, high-dose INTRON A therapy demonstrated an improvement in relapse-free survival (3-year estimated RFS 48% vs. 41%; median RFS 2.4 vs. 1.6 years, p = not significant). Relapse-free survival in the low-dose INTRON A arm was similar to that seen in the observation arm. Neither high-dose nor low-dose INTRON A therapy showed a benefit in overall survival as compared to observation in this study.

Follicular Lymphoma The safety and efficacy of INTRON A in conjunction with CHVP, a combination chemotherapy regimen, was evaluated as initial treatment in patients with clinically aggressive, large tumor burden, Stage III/IV follicular Non-Hodgkin's Lymphoma. Large tumor burden was defined by the presence of any one of the following: a nodal or extranodal tumor mass with a diameter of >7 cm; involvement of at least three nodal sites (each with a diameter of >3 cm); systemic symptoms; splenomegaly; serous effusion, orbital or epidural involvement; ureteral compression; or leukemia.

 In a randomized, controlled trial, 130 patients received CHVP therapy and 135 patients received CHVP therapy plus INTRON A therapy at 5 million IU subcutaneously three times weekly for the duration of 18 months. CHVP chemotherapy consisted of cyclophosphamide 600 mg/m², doxorubicin 25 mg/m², and teniposide (VM-26) 60 mg/m², administered intravenously on Day 1 and prednisone at a daily dose of 40 mg/m² given orally on Days 1 to 5. Treatment consisted of six CHVP cycles administered monthly, followed by an additional 6 cycles administered every 2 months for 1 year. Patients in both treatment groups received a total of 12 CHVP cycles over 18 months.

The group receiving the combination of INTRON A therapy plus CHVP had a significantly longer progression-free survival (2.9 years vs. 1.5 years, p=0.0001, Log Rank test). After a median follow-up of 6.1 years, the median survival for patients

treated with CHVP alone was 5.5 years while median survival for patients treated with CHVP plus INTRON A therapy had not been reached (p=0.004, Log Rank test). In three additional published, randomized, controlled studies of the addition of interferon alfa to anthracycline-containing combination chemotherapy regimens, <sup>1-3</sup> the addition of interferon alfa was associated with significantly prolonged progression-free survival. Differences in overall survival were not consistently observed.

Condylomata Acuminata Condylomata acuminata (venereal or genital warts) are associated with infections of the human papilloma virus (HPV). The safety and efficacy of INTRON A in the treatment of condylomata acuminata were evaluated in three controlled double-blind clinical trials. In these studies, INTRON A doses of 1 million IU per lesion were administered intralesionally three times a week (TIW), in ≤5 lesions per patient for 3 weeks. The patients were observed for up to 16 weeks after completion of the full treatment course.

INTRON A treatment of condylomata was significantly more effective than placebo, as measured by disappearance of lesions, decreases in lesion size, and by an overall change in disease status. Of 192 INTRON A treated patients and 206 placebo treated patients who were evaluable for efficacy at the time of best response during the course of the study, 42% of INTRON A patients vs. 17% of placebo patients experienced clearing of all treated lesions. Likewise, 24% of INTRON A patients vs. 8% of placebo patients experienced marked ( $\geq$ 75% to <100%) reduction in lesion size, 18% vs. 9% experienced moderate ( $\geq$ 50% to  $\leq$ 75%) reduction in lesion size, 10% vs. 42% had a slight (<50%) reduction in lesion size, 5% vs. 24% had no change in lesion size, and 0% vs. 1% experienced exacerbation (p<0.001).

In one of these studies, 43% (54/125) of patients in whom multiple ( $\leq$ 3) lesions were treated, experienced complete clearing of all treated lesions during the course of the study. Of these patients, 81% remained cleared 16 weeks after treatment was initiated.

Patients who did not achieve total clearing of all their treated lesions had these same lesions treated with a second course of therapy. During this second course of treatment, 38% to 67% of patients had clearing of all treated lesions. The overall percentage of patients who had cleared all their treated lesions after two courses of treatment ranged from 57% to 85%.

INTRON A treated lesions showed improvement within 2 to 4 weeks after the start of treatment in the above study; maximal response to INTRON A therapy was noted 4 to 8 weeks after initiation of treatment.

The response to INTRON A therapy was better in patients who had condylomata for shorter durations than in patients with lesions for a longer duration.

Another study involved 97 patients in whom three lesions were treated with either an intralesional injection of 1.5 million IU of INTRON A per lesion followed by a topical application of 25% podophyllin, or a topical application of 25% podophyllin alone. Treatment was given once a week for 3 weeks. The combined treatment of INTRON A and podophyllin was shown to be significantly more effective than podophyllin alone, as determined by the number of patients whose lesions cleared.

This significant difference in response was evident after the second treatment (Week 3) and continued through 8 weeks posttreatment. At the time of the patient's best response, 67% (33/49) of the INTRON A and podophyllin treated patients had all three treated lesions clear while 42% (20/48) of the podophyllin treated patients had all three clear (p=0.003).

**AIDS-Related Kaposi's Sarcoma** The safety and efficacy of INTRON A in the treatment of Kaposi's Sarcoma (KS), a common manifestation of the Acquired Immune Deficiency Syndrome (AIDS), were evaluated in clinical trials in 144 patients.

In one study, INTRON A doses of 30 million IU/m<sup>2</sup> were administered subcutaneously three times per week (TIW), to patients with AIDS-Related KS. Doses were adjusted for patient tolerance. The average weekly dose delivered in the first 4 weeks was 150 million IU; at the end of 12 weeks this averaged 110 million IU/week; and by 24 weeks averaged 75 million IU/week.

Forty-four percent of asymptomatic patients responded vs. 7% of symptomatic patients. The median time to response was approximately 2 months and 1 month, respectively, for asymptomatic and symptomatic patients. The median duration of response was approximately 3 months and 1 month, respectively, for the asymptomatic and symptomatic patients. Baseline T4/T8 ratios were 0.46 for responders vs. 0.33 for nonresponders.

In another study, INTRON A doses of 35 million IU were administered subcutaneously, daily (QD), for 12 weeks. Maintenance treatment, with every other day dosing (QOD), was continued for up to 1 year in patients achieving antitumor and antiviral responses. The median time to response was 2 months and the median duration of response was 5 months in the asymptomatic patients.

In all studies, the likelihood of response was greatest in patients with relatively intact immune systems as assessed by baseline CD4 counts (interchangeable with T4 counts). Results at doses of 30 million IU/m² TIW and 35 million IU/QD were subcutaneously similar and are provided together in TABLE 1. This table demonstrates the relationship of response to baseline CD4 count in both asymptomatic and symptomatic patients in the 30 million IU/m² TIW and the 35 million IU/QD treatment groups.

In the 30 million IU study group, 7% (5/72) of patients were complete responders and 22% (16/72) of the patients were partial responders. The 35 million IU study had 13% (3/23 patients) complete responders and 17% (4/23) partial responders.

For patients who received 30 million IU TIW, the median survival time was longer in patients with CD4 >200 (30.7 months) than in patients with CD4  $\leq$ 200 (8.9 months). Among responders, the median survival time was 22.6 months vs. 9.7 months in nonresponders.

Chronic Hepatitis C The safety and efficacy of INTRON A in the treatment of chronic hepatitis C was evaluated in 5 randomized clinical studies in which an INTRON A dose of 3 million IU three times a week (TIW) was assessed. The initial three studies were placebo-controlled trials that evaluated a 6-month (24-week) course of therapy. In each of the three studies, INTRON A therapy resulted in a

reduction in serum alanine aminotransferase (ALT) in a greater proportion of patients vs. control patients at the end of 6 months of dosing. During the 6 months of follow-up, approximately 50% of the patients who responded maintained their ALT response. A combined analysis comparing pretreatment and posttreatment liver biopsies revealed histological improvement in a statistically significantly greater proportion of INTRON A treated patients compared to controls.

Two additional studies have investigated longer treatment durations (up to 24 months). Fatients in the two studies to evaluate longer duration of treatment had hepatitis with or without cirrhosis in the absence of decompensated liver disease. Complete response to treatment was defined as normalization of the final two serum ALT levels during the treatment period. A sustained response was defined as a complete response at the end of the treatment period with sustained normal ALT values lasting at least 6 months following discontinuation of therapy.

In Study 1, all patients were initially treated with INTRON A 3 million IU TIW subcutaneously for 24 weeks (run-in period). Patients who completed the initial 24-week treatment period were then randomly assigned to receive no further treatment, or to receive 3 million IU TIW for an additional 48 weeks. In Study 2, patients who met the entry criteria were randomly assigned to receive INTRON A 3 million IU TIW subcutaneously for 24 weeks or to receive INTRON A 3 MIU TIW subcutaneously for 96 weeks. In both studies, patient follow-up was variable and some data collection was retrospective.

Results show that longer durations of INTRON A therapy improved the sustained response rate (see TABLE 2). In patients with complete responses (CR) to INTRON A therapy after 6 months of treatment (149/352 [42%]), responses were less often sustained if drug was discontinued (21/70 [30%]) than if it was continued for 18 to 24 months (44/79 [56%]). Of all patients randomized, the sustained response rate in the patients receiving 18 or 24 months of therapy was 22% and 26%, respectively, in the two trials. In patients who did not have a CR by 6 months, additional therapy did not result in significantly more responses, since almost all patients who responded to therapy did so within the first 16 weeks of treatment.

A subset (<50%) of patients from the combined extended dosing studies had liver biopsies performed both before and after INTRON A treatment. Improvement in necroinflammatory activity as assessed retrospectively by the Knodell (Study 1) and Scheuer (Study 2) Histology Activity Indices was observed in both studies. A higher number of patients (58%, 45/78) improved with extended therapy than with shorter (6 months) therapy (38%, 34/89) in this subset.

Combination treatment with INTRON A and REBETOL® (ribavirin, USP) provided a significant reduction in virologic load and improved histologic response in adult patients with compensated liver disease who were treatment naïve or had relapsed following therapy with alfa interferon alone; pediatric patients previously untreated with alfa interferon experienced a sustained virologic response. See REBETOL package insert for additional information.

Chronic Hepatitis B Adults The safety and efficacy of INTRON A in the treatment of chronic hepatitis B were evaluated in three clinical trials in which INTRON A doses of 30 to 35 million IU per week were administered subcutaneously (SC), as

either 5 million IU daily (QD), or 10 million IU three times a week (TIW) for 16 weeks vs. no treatment. All patients were 18 years of age or older with compensated liver disease, and had chronic hepatitis B virus (HBV) infection (serum HBsAg positive for at least 6 months) and HBV replication (serum HBeAg positive). Patients were also serum HBV-DNA positive, an additional indicator of HBV replication, as measured by a research assay. 7,8 All patients had elevated serum alanine aminotransferase (ALT) and liver biopsy findings compatible with the diagnosis of chronic hepatitis. Patients with the presence of antibody to human immunodeficiency virus (anti-HIV) or antibody to hepatitis delta virus (anti-HDV) in the serum were excluded from the studies.

Virologic response to treatment was defined in these studies as a loss of serum markers of HBV replication (HBeAg and HBV DNA). Secondary parameters of response included loss of serum HBsAq, decreases in serum ALT, and improvement in liver histology.

In each of two randomized controlled studies, a significantly greater proportion of INTRON A treated patients exhibited a virologic response compared with untreated control patients (see TABLE 3). In a third study without a concurrent control group, a similar response rate to INTRON A therapy was observed. Pretreatment with prednisone, evaluated in two of the studies, did not improve the response rate and provided no additional benefit.

The response to INTRON A therapy was durable. No patient responding to INTRON A therapy at a dose of 5 million IU QD or 10 million IU TIW, relapsed during the follow-up period which ranged from 2 to 6 months after treatment ended. The loss of serum HBeAg and HBV DNA was maintained in 100% of 19 responding patients followed for 3.5 to 36 months after the end of therapy.

In a proportion of responding patients, loss of HBeAg was followed by the loss of HBsAg. HBsAg was lost in 27% (4/15) of patients who responded to INTRON A therapy at a dose of 5 million IU QD, and 35% (8/23) of patients who responded to 10 million IU TIW. No untreated control patient lost HBsAg in these studies.

In an ongoing study to assess the long-term durability of virologic response. 64 patients responding to INTRON A therapy have been followed for 1.1 to 6.6 years after treatment; 95% (61/64) remain serum HBeAg negative and 49% (30/61) lost serum HBsAg.

INTRON A therapy resulted in normalization of serum ALT in a significantly greater proportion of treated patients compared to untreated patients in each of two controlled studies (see TABLE 4). In a third study without a concurrent control group, normalization of serum ALT was observed in 50% (12/24) of patients receiving INTRON A therapy.

Virologic response was associated with a reduction in serum ALT to normal or near normal (≤1.5 x the upper limit of normal) in 87% (13/15) of patients responding to INTRON A therapy at 5 million IU QD, and 100% (23/23) of patients responding to 10 million IU TIW.

Improvement in liver histology was evaluated in Studies 1 and 3 by comparison of pretreatment and 6 month posttreatment liver biopsies using the semiquantitative Knodell Histology Activity Index.9 No statistically significant

328 329

330

331

332

333 334

335

336

337

338

339

340

341

342

343

344

345

346

347

348

349

350 351

352

353

354

355

356 357

358

359

360

361

362

363

364

365 366

367

368

369

370

371

difference in liver histology was observed in treated patients compared to control patients in Study 1. Although statistically significant histological improvement from baseline was observed in treated patients in Study 3 (p≤0.01), there was no control group for comparison. Of those patients exhibiting a virologic response following treatment with 5 million IU QD or 10 million IU TIW, histological improvement was observed in 85% (17/20) compared to 36% (9/25) of patients who were not virologic responders. The histological improvement was due primarily to decreases in severity of necrosis, degeneration, and inflammation in the periportal, lobular, and portal regions of the liver (Knodell Categories I + II + III). Continued histological improvement was observed in four responding patients who lost serum HBsAg and were followed 2 to 4 years after the end of INTRON A therapy. <sup>10</sup>

**Pediatrics** The safety and efficacy of INTRON A in the treatment of chronic hepatitis B was evaluated in one randomized controlled trial of 149 patients ranging from 1 year to 17 years of age. Seventy-two patients were treated with 3 million IU/m² of INTRON A therapy administered subcutaneously three times a week (TIW) for 1 week: the dose was then escalated to 6 million IU/m² TIW for a minimum of 16 weeks up to 24 weeks. The maximum weekly dosage was 10 million IU TIW. Seventy-seven patients were untreated controls. Study entry and response criteria were identical to those described in the adult patient population.

Patients treated with INTRON A therapy had a better response (loss of HBV DNA and HBeAg at 24 weeks of follow-up) compared to the untreated controls (24% [17/72] vs. 10% [8/77] p=0.05). Sixteen of the 17 responders treated with INTRON A therapy remained HBV DNA and HBeAg negative and had a normal serum ALT 12 to 24 months after completion of treatment. Serum HBsAg became negative in 7 out of 17 patients who responded to INTRON A therapy. None of the control patients who had an HBV DNA and HBeAg response became HBsAg negative. At 24 weeks of follow-up, normalization of serum ALT was similar in patients treated with INTRON A therapy (17%, 12/72) and in untreated control patients (16%, 12/77). Patients with a baseline HBV DNA <100 pg/mL were more likely to respond to INTRON A therapy than were patients with a baseline HBV DNA >100 pg/mL (35% vs. 9%, respectively). Patients who contracted hepatitis B through maternal vertical transmission had lower response rates than those who contracted the disease by other means (5% vs. 31%, respectively). There was no evidence that the effects on HBV DNA and HBeAg were limited to specific subpopulations based on age, gender, or race.

TABLE 1
RESPONSE BY BASELINE CD4 COUNT IN AIDS-RELATED KS PATIENTS

		30 milli	ion IU/m²	
		TIW, SC and 35	million IU QD, SC	
	Asym	otomatic	Sympt	omatic
CD4<200	4/14	(29%)	0/19	(0%)
200≤CD4≤400	6/12	(50%)	0/5	(0%)
		} 5	8%	
CD4>400	5/7	(71%)	0/0	(0%)

Data for CD4, and asymptomatic and symptomatic classification were not available for all patients.

#### TABLE 2 SUSTAINED ALT RESPONSE RATE VS DURATION OF THERAPY IN CHRONIC HEPATITIS C PATIENTS

INTRON A 3 Million IU TIW

	Treatment Group - Number of Patients (%)							
			Difference					
Study	INTRON A 3 million IU	INTRON A 3 million IU	(Extended - 24 weeks)					
Number	24 weeks of treatment	72 or 96 weeks of treatment <sup>†</sup>	(95% CI) <sup>‡</sup>					
	ALT response	at the end of follow-up						
1	12/101 (12%)	23/104 (22%)	10% (-3, 24)					
2	9/67 (13%)	21/80 (26%)	13% (-4, 30)					
<b>Combined Studies</b>	21/168 (12.5%)	44/184 (24%)	11.4% (2, 21)					
	ALT response	at the end of treatment						
1	40/101 (40%)	51/104 (49%)						
2	32/67(48%)	35/80 (44%)						

<sup>\*</sup> Intent to treat groups.

413 414

TABLE 3
VIROLOGIC RESPONSE IN CHRONIC HEPATITIS B PATIENTS

	Treatment Group <sup>†</sup> - Number of Patients (%)							
Study Number	INTRON A 5 million IU QD			INTRON A Untreated 10 million IU TIW Controls				
1 <sup>7</sup>	15/38	(39%)			3/42	(7%)	0.0009	
2			10/24	(42%)	1/22	(5%)	0.005	
3 <sup>8</sup>			13/24 <sup>§</sup>	(54%)	2/27 (7%) <sup>§</sup>		NA <sup>§</sup>	
All Studies	15/38	(39%)	23/48	(48%)	6/91	(7%)		

Loss of HBeAg and HBV DNA by 6 months posttherapy.

415

TABLE 4
ALT RESPONSES IN CHRONIC HEPATITIS B PATIENTS

	Treatment Group - Number of Patients (%)								
Study	INTR	RON A	INTRON A		Untreated		<sub>P</sub> †		
Number -	5 million IU QD		10 millio	n IU TIW	Cor	ntrols	r Value		
1	16/38	(42%)			8/42	(19%)	0.03		
2	, <b></b>		10/24	(42%)	1/22	(5%)	0.0034		
3			12/24 <sup>‡</sup> (50%)		(50%)	2/27	(7%) <sup>‡</sup>	NA <sup>‡</sup>	
All Studies	16/38	(42%)	22/48	(46%)	11/91	(12%)			

<sup>\*</sup> Reduction in serum ALT to normal by 6 months posttherapy.

416 417

#### INDICATIONS AND USAGE

Study 1: 72 weeks of treatment; Study 2: 96 weeks of treatment.

<sup>&</sup>lt;sup>‡</sup> Confidence intervals adjusted for multiple comparisons due to 3 treatment arms in the study.

Patients pretreated with prednisone not shown.

INTRON A treatment group vs. untreated control.

Untreated control patients evaluated after 24-week observation period. A subgroup subsequently received INTRON A therapy. A direct comparison is not applicable (NA).

<sup>&</sup>lt;sup>†</sup> INTRON A treatment group vs. untreated control.

Untreated control patients evaluated after 24-week observation period. A subgroup subsequently received INTRON A therapy. A direct comparison is not applicable (NA).

Hairy Cell Leukemia INTRON A is indicated for the treatment of patients 18 years of age or older with hairy cell leukemia.

**Malignant Melanoma** INTRON A is indicated as adjuvant to surgical treatment in patients 18 years of age or older with malignant melanoma who are free of disease but at high risk for systemic recurrence, within 56 days of surgery.

**Follicular Lymphoma** INTRON A is indicated for the initial treatment of clinically aggressive (see **Clinical Experience**) follicular Non-Hodgkin's Lymphoma in conjunction with anthracycline-containing combination chemotherapy in patients 18 years of age or older. Efficacy of INTRON A therapy in patients with low-grade, low-tumor burden follicular Non-Hodgkin's Lymphoma has not been demonstrated.

Condylomata Acuminata INTRON A is indicated for intralesional treatment of selected patients 18 years of age or older with condylomata acuminata involving external surfaces of the genital and perianal areas (see **DOSAGE AND ADMINISTRATION**).

The use of this product in adolescents has not been studied.

**AIDS-Related Kaposi's Sarcoma** INTRON A is indicated for the treatment of selected patients 18 years of age or older with AIDS-Related Kaposi's Sarcoma. The likelihood of response to INTRON A therapy is greater in patients who are without systemic symptoms, who have limited lymphadenopathy and who have a relatively intact immune system as indicated by total CD4 count.

Chronic Hepatitis C INTRON A is indicated for the treatment of chronic hepatitis C in patients 18 years of age or older with compensated liver disease who have a history of blood or blood-product exposure and/or are HCV antibody positive. Studies in these patients demonstrated that INTRON A therapy can produce clinically meaningful effects on this disease, manifested by normalization of serum alanine aminotransferase (ALT) and reduction in liver necrosis and degeneration.

 A liver biopsy should be performed to establish the diagnosis of chronic hepatitis. Patients should be tested for the presence of antibody to HCV. Patients with other causes of chronic hepatitis, including autoimmune hepatitis, should be excluded. Prior to initiation of INTRON A therapy, the physician should establish that the patient has compensated liver disease. The following patient entrance criteria for compensated liver disease were used in the clinical studies and should be considered before INTRON A treatment of patients with chronic hepatitis C:

 No history of hepatic encephalopathy, variceal bleeding, ascites, or other clinical signs of decompensation

Bilirubin ≤2 mg/dL

Albumin Stable and within normal limits

Prothrombin Time <3</li>

<3 seconds prolonged

462	• WBC ≥3000/mm <sup>3</sup>
463	• Platelets ≥70,000/mm³
464 465 466 467 468 469 470 471 472 473 474 475 476 477 478 479 480	Serum creatinine should be normal or near normal.  Prior to initiation of INTRON A therapy, CBC and platelet counts should be evaluated in order to establish baselines for monitoring potential toxicity. These tests should be repeated at weeks 1 and 2 following initiation of INTRON A therapy and monthly thereafter. Serum ALT should be evaluated at approximately 3-month intervals to assess response to treatment (see DOSAGE AND ADMINISTRATION).  Patients with preexisting thyroid abnormalities may be treated if thyroid stimulating hormone (TSH) levels can be maintained in the normal range by medication. TSH levels must be within normal limits upon initiation of INTRON A treatment and TSH testing should be repeated at 3 and 6 months (see PRECAUTIONS - Laboratory Tests).  INTRON A in combination with REBETOL is indicated for the treatment of chronic hepatitis C in patients 3 years of age and older with compensated lived disease previously untreated with alfa interferon therapy and in patients 18 years of age and older who have relapsed following alfa interferon therapy. See REBETOL package insert for additional information.
481 482 483 484 485 486 487 488 489 490 491 492 493 494 495 496	Chronic Hepatitis B INTRON A is indicated for the treatment of chronic hepatitis B in patients 1 year of age or older with compensated liver disease. Patients who have been serum HBsAg positive for at least 6 months and have evidence of HBN replication (serum HBeAg positive) with elevated serum ALT are candidates for treatment. Studies in these patients demonstrated that INTRON A therapy can produce virologic remission of this disease (loss of serum HBeAg), and normalization of serum aminotransferases. INTRON A therapy resulted in the loss of serum HBsAg in some responding patients.  Prior to initiation of INTRON A therapy, it is recommended that a liver biops be performed to establish the presence of chronic hepatitis and the extent of liver damage. The physician should establish that the patient has compensated liver disease. The following patient entrance criteria for compensated liver disease were used in the clinical studies and should be considered before INTRON A treatment of patients with chronic hepatitis B:
497 498	<ul> <li>No history of hepatic encephalopathy, variceal bleeding, ascites, or othe signs of clinical decompensation</li> </ul>
499	Bilirubin Normal
500	Albumin Stable and within normal limits

**Prothrombin Time** 

**WBC** 

501

502 503 Adults <3 seconds prolonged

Pediatrics ≤2 seconds prolonged ≥4000/mm³

• Platelets

#### *Adults* ≥100,000/mm<sup>3</sup>

#### Pediatrics ≥150,000/mm<sup>3</sup>

Patients with causes of chronic hepatitis other than chronic hepatitis B or chronic hepatitis C should not be treated with INTRON A Interferon alfa-2b, recombinant for Injection. CBC and platelet counts should be evaluated prior to initiation of INTRON A therapy in order to establish baselines for monitoring potential toxicity. These tests should be repeated at treatment Weeks 1, 2, 4, 8, 12, and 16. Liver function tests, including serum ALT, albumin and bilirubin, should be evaluated at treatment Weeks 1, 2, 4, 8, 12, and 16. HBeAg, HBsAg, and ALT should be evaluated at the end of therapy, as well as 3- and 6-months posttherapy, since patients may become virologic responders during the 6-month period following the end of treatment. In clinical studies in adults, 39% (15/38) of responding patients lost HBeAg 1 to 6 months following the end of INTRON A therapy. Of responding patients who lost HBsAg, 58% (7/12) did so 1-to-6 months posttreatment.

A transient increase in ALT ≥2 times baseline value (flare) can occur during INTRON A therapy for chronic hepatitis B. In clinical trials in adults and pediatrics, this flare generally occurred 8 to 12 weeks after initiation of therapy and was more frequent in responders (adults 63%, 24/38; pediatrics 59%, 10/17) than in nonresponders (adults 27%, 13/48; pediatrics 35%, 19/55). However, in adults and pediatrics, elevations in bilirubin ≥3 mg/dL (≥2 times ULN) occurred infrequently (adults 2%, 2/86; pediatrics 3%, 2/72) during therapy. When ALT flare occurs, in general, INTRON A therapy should be continued unless signs and symptoms of liver failure are observed. During ALT flare, clinical symptomatology and liver function tests including ALT, prothrombin time, alkaline phosphatase, albumin, and bilirubin,

#### CONTRAINDICATIONS

INTRON A is contraindicated in patients with:

Hypersensitivity to interferon alfa or any component of the product.

should be monitored at approximately 2-week intervals (see **WARNINGS**).

- Autoimmune hepatitis
- Decompensated liver disease

## INTRON A and REBETOL combination therapy is additionally contraindicated in:

Patients with hypersensitivity to ribavirin or any other component of the product

Women who are pregnant

Men whose female partners are pregnant
Patients with hemoglobinopathies (e.g. thalassemia major, sickle cell anemia)

Patients with creatinine clearance < 50 mL/min</li>

See REBETOL package insert for additional information.

#### WARNINGS

**General** Moderate to severe adverse experiences may require modification of the patient's dosage regimen, or in some cases termination of INTRON A therapy. Because of the fever and other "flu-like" symptoms associated with INTRON A administration, it should be used cautiously in patients with debilitating medical conditions, such as those with a history of pulmonary disease (e.g., chronic obstructive pulmonary disease), or diabetes mellitus prone to ketoacidosis. Caution should also be observed in patients with coagulation disorders (e.g., thrombophlebitis, pulmonary embolism) or severe myelosuppression.

#### **Cardiovascular Disorders**

INTRON A therapy should be used cautiously in patients with a history of cardiovascular disease. Those patients with a history of myocardial infarction and/or previous or current arrhythmic disorder who require INTRON A therapy should be closely monitored (see **Laboratory Tests**). Cardiovascular adverse experiences, which include hypotension, arrhythmia, or tachycardia of 150 beats per minute or greater, and rarely, cardiomyopathy and myocardial infarction, have been observed in some INTRON A treated patients. Some patients with these adverse events had no history of cardiovascular disease. Transient cardiomyopathy was reported in approximately 2% of the AIDS-Related Kaposi's Sarcoma patients treated with INTRON A Interferon alfa-2b, recombinant for Injection. Hypotension may occur during INTRON A administration, or up to 2 days posttherapy, and may require supportive therapy including fluid replacement to maintain intravascular volume.

Supraventricular arrhythmias occurred rarely and appeared to be correlated with preexisting conditions and prior therapy with cardiotoxic agents. These adverse experiences were controlled by modifying the dose or discontinuing treatment, but may require specific additional therapy.

#### Cerebrovascular Disorders

Ischemic and hemorrhagic cerebrovascular events have been observed in patients treated with interferon alfa-based therapies, including INTRON A. Events occurred in patients with few or no reported risk factors for stroke, including patients less than 45 years of age. Because these are spontaneous reports, estimates of frequency cannot be made and a causal relationship between interferon alfa-based therapies and these events is difficult to establish.

#### **Neuropsychiatric Disorders**

DEPRESSION AND SUICIDAL BEHAVIOR INCLUDING SUICIDAL IDEATION, SUICIDAL ATTEMPTS, AND COMPLETED SUICIDES, AND AGGRESSIVE BEHAVIOR, SOMETIMES DIRECTED TOWARDS OTHERS, HAVE BEEN REPORTED IN ASSOCIATION WITH TREATMENT WITH ALFA INTERFERONS, INCLUDING INTRON A THERAPY. If patients develop psychiatric problems, including clinical depression, it is recommended that the patients be carefully monitored during treatment and in the 6-month follow-up period.

Patients with a preexisting psychiatric condition, especially depression, or a history of severe psychiatric disorder should not be treated with INTRON A.<sup>11</sup> INTRON A

therapy should be discontinued for any patient developing severe depression or other psychiatric disorder during treatment. Obtundation and coma have also been observed in some patients, usually elderly, treated at higher doses. While these effects are usually rapidly reversible upon discontinuation of therapy, full resolution of symptoms has taken up to 3 weeks in a few severe episodes. If psychiatric symptoms persist or worsen, or suicidal ideation or aggressive behavior towards others is identified, it is recommended that treatment with INTRON A be discontinued and the patient followed, with psychiatric intervention as appropriate. Narcotics, hypnotics, or sedatives may be used concurrently with caution and patients should be closely monitored until the adverse effects have resolved. Suicidal ideation or attempts occurred more frequently among pediatric patients, primarily adolescents, compared to adult patients (2.4% versus 1%) during treatment and off therapy follow up. Cases of encephalopathy have also been observed in some patients, usually elderly, treated with higher doses of INTRON A.

609 Bone marrow toxicity

INTRON A therapy suppresses bone marrow function and may result in severe cytopenias including aplastic anemia. It is advised that complete blood counts (CBC) be obtained pretreatment and monitored routinely during therapy (see **PRECAUTIONS: Laboratory Tests**). INTRON A therapy should be discontinued in patients who develop severe decreases in neutrophil (<0.5 x 10<sup>9</sup>/L) or platelet counts (<25 x 10<sup>9</sup>/L) (see **DOSAGE AND ADMINISTRATION:** Guidelines for Dose Modification).

**Ophthalmologic Disorders** 

Decrease or loss of vision, retinopathy including macular edema, retinal artery or vein thrombosis, retinal hemorrhages and cotton wool spots; optic neuritis and papilledema may be induced or aggravated by treatment with Interferon alfa-2b or other alpha interferons. All patients should receive an eye examination at baseline. Patients with pre-existing ophthalmologic disorders (e.g., diabetic or hypertensive retinopathy) should receive periodic ophthalmologic exams during interferon alpha treatment. Any patient who develops ocular symptoms should receive a prompt and complete eye examination. Interferon alfa-2b treatment should be discontinued in patients who develop new or worsening ophthalmologic disorders.

#### **Endocrine Disorders**

Infrequently, patients receiving INTRON A therapy developed thyroid abnormalities, either hypothyroid or hyperthyroid. The mechanism by which INTRON A may alter thyroid status is unknown. Patients with preexisting thyroid abnormalities whose thyroid function cannot be maintained in the normal range by medication should not be treated with INTRON A. Prior to initiation of INTRON A therapy, serum TSH should be evaluated. Patients developing symptoms consistent with possible thyroid dysfunction during the course of INTRON A therapy should have their thyroid function evaluated and appropriate treatment instituted. Therapy should be discontinued for patients developing thyroid abnormalities during

treatment whose thyroid function cannot be normalized by medication. Discontinuation of INTRON A therapy has not always reversed thyroid dysfunction occurring during treatment. Diabetes mellitus has been observed in patients treated with alpha interferons. Patients with these conditions who cannot be effectively treated by medication should not begin INTRON A therapy. Patients who develop these conditions during treatment and cannot be controlled with medication should not continue INTRON A therapy.

#### **Gastrointestinal Disorders**

Hepatotoxicity, including fatality, has been observed in interferon alfa treated patients, including those treated with INTRON A. Any patient developing liver function abnormalities during treatment should be monitored closely and if appropriate, treatment should be discontinued.

#### **Pulmonary Disorders**

Pulmonary infiltrates, pneumonitis and pneumonia, including fatality, have been observed in interferon alfa treated patients, including those treated with INTRON A. The etiologic explanation for these pulmonary findings has yet to be established. Any patient developing fever, cough, dyspnea, or other respiratory symptoms should have a chest x-ray taken. If the chest X-ray shows pulmonary infiltrates or there is evidence of pulmonary function impairment, the patient should be closely monitored and, if appropriate, interferon alfa treatment should be discontinued. While this has been reported more often in patients with chronic hepatitis C treated with interferon alfa, it has also been reported in patients with oncologic diseases treated with interferon alfa.

#### **Autoimmune Disorders**

Rare cases of autoimmune diseases including thrombocytopenia, vasculitis, Raynaud's phenomenon, rheumatoid arthritis, lupus erythematosus, and rhabdomyolysis have been observed in patients treated with alfa interferons, including patients treated with INTRON A. In very rare cases the event resulted in fatality. The mechanism by which these events developed and their relationship to interferon alfa therapy is not clear. Any patient developing an autoimmune disorder during treatment should be closely monitored and, if appropriate, treatment should be discontinued.

#### **Human Albumin**

The powder formulations of this product contain albumin, a derivative of human blood. Based on effective donor screening and product manufacturing processes, it carries an extremely remote risk for transmission of viral diseases. A theoretical risk for transmission of Creutzfeldt-Jakob disease (CJD) also is considered extremely remote. No cases of transmission of viral diseases or CJD have ever been identified for albumin.

AIDS-Related Kaposi's Sarcoma INTRON A therapy should not be used for patients with rapidly progressive visceral disease (see CLINICAL

PHARMACOLOGY). Also of note, there may be synergistic adverse effects between INTRON A and zidovudine. Patients receiving concomitant zidovudine have had a higher incidence of neutropenia than that expected with zidovudine alone. Careful monitoring of the WBC count is indicated in all patients who are myelosuppressed and in all patients receiving other myelosuppressive medications. The effects of INTRON A when combined with other drugs used in the treatment of AIDS-Related disease are unknown.

Chronic Hepatitis C and Chronic Hepatitis B Patients with decompensated liver disease, autoimmune hepatitis or a history of autoimmune disease, and patients who are immunosuppressed transplant recipients should not be treated with INTRON A. There are reports of worsening liver disease, including jaundice, hepatic encephalopathy, hepatic failure, and death following INTRON A therapy in such patients. Therapy should be discontinued for any patient developing signs and symptoms of liver failure.

Chronic hepatitis B patients with evidence of decreasing hepatic synthetic functions, such as decreasing albumin levels or prolongation of prothrombin time, who nevertheless meet the entry criteria to start therapy, may be at increased risk of clinical decompensation if a flare of aminotransferases occurs during INTRON A treatment. In such patients, if increases in ALT occur during INTRON A therapy for chronic hepatitis B, they should be followed carefully including close monitoring of clinical symptomatology and liver function tests, including ALT, prothrombin time, alkaline phosphatase, albumin, and bilirubin. In considering these patients for INTRON A therapy, the potential risks must be evaluated against the potential benefits of treatment.

Use with Ribavirin (See also REBETOL Package Insert) REBETOL may cause birth defects and/or death of the unborn child. REBETOL therapy should not be started until a report of a negative pregnancy test has been obtained immediately prior to planned initiation of therapy. Patients should use at least two forms of contraception and have monthly pregnancy tests (See CONTRAINDICATIONS and PRECAUTIONS: Information for Patients).

Combination treatment with INTRON A and REBETOL was associated with hemolytic anemia. Hemoglobin <10 g/dL was observed in approximately 10% of adult and pediatric patients in clinical trials. Anemia occurred within 1 to 2 weeks of initiation of ribavirin therapy. Combination treatment with INTRON A and REBETOL should **not** be used in patients with creatinine clearance <50 mL/min. See REBETOL package insert for additional information.

#### **PRECAUTIONS**

**General** Acute serious hypersensitivity reactions (e.g., urticaria, angioedema, bronchoconstriction, anaphylaxis) have been observed rarely in INTRON A treated patients; if such an acute reaction develops, the drug should be discontinued immediately and appropriate medical therapy instituted. Transient rashes have

occurred in some patients following injection, but have not necessitated treatment interruption.

While fever may be related to the flu-like syndrome reported commonly in patients treated with interferon, other causes of persistent fever should be ruled out.

There have been reports of interferon, including INTRON A, exacerbating preexisting psoriasis and sarcoidosis as well as development of new sarcoidosis. Therefore, INTRON A therapy should be used in these patients only if the potential benefit justifies the potential risk.

Variations in dosage, routes of administration, and adverse reactions exist among different brands of interferon. Therefore, do not use different brands of interferon in any single treatment regimen.

**Triglycerides** Elevated triglyceride levels have been observed in patients treated with interferons including INTRON A therapy. Elevated triglyceride levels should be managed as clinically appropriate. Hypertriglyceridemia may result in pancreatitis. Discontinuation of INTRON A therapy should be considered for patients with persistently elevated triglycerides (e.g., triglycerides >1000 mg/dL) associated with symptoms of potential pancreatitis, such as abdominal pain, nausea, or vomiting.

**Drug Interactions** Interactions between INTRON A and other drugs have not been fully evaluated. Caution should be exercised when administering INTRON A therapy in combination with other potentially myelosuppressive agents such as zidovudine. Concomitant use of alfa interferon and theophylline decreases theophylline clearance, resulting in a 100% increase in serum theophylline levels.

Information for Patients Patients receiving INTRON A alone or in combination with REBETOL should be informed of the risks and benefits associated with treatment and should be instructed on proper use of the product. To supplement your discussion with a patient, you may wish to provide patients with a copy of the Medication Guide.

Patients should be informed of, and advised to seek medical attention for symptoms indicative of serious adverse reactions associated with this product. Suchadverse reactions may include depression (suicidal ideation), cardiovascular (chest pain), ophthalmologic toxicity (decrease in/or loss of vision), pancreatitis or colitis (severe abdominal pain) and cytopenias (high persistent fevers, bruising, dyspnea). Patients should be advised that some side effects such as fatigue and decreased concentration might interfere with the ability to perform certain tasks. Patients who are taking INTRON A in combination with REBETOL must be thoroughly informed of the risks to a fetus. Female patients and female partners of male patients must be told to use two forms of birth control during treatment and for six months after therapy is discontinued (see **MEDICATION GUIDE**).

Patients should be advised to remain well hydrated during the initial stages of treatment and that use of an antipyretic may ameliorate some of the flu-like symptoms.

If a decision is made to allow a patient to self-administer INTRON A, a puncture resistant container for the disposal of needles and syringes should be supplied. Patients self-administering INTRON A should be instructed on the proper disposal of needles and syringes and cautioned against reuse.

Dental and Periodontal Disorders Dental and periodontal disorders have been reported in patients receiving ribavirin and interferon combination therapy. In addition, dry mouth could have a damaging effect on teeth and mucous membranes of the mouth during long-term treatment with the combination of REBETOL and interferon alfa-2b. Patients should brush their teeth thoroughly twice daily and have regular dental examinations. In addition some patients may experience vomiting. If this reaction occurs, they should be advised to rinse out their mouth thoroughly afterwards.

**Laboratory Tests** In addition to those tests normally required for monitoring patients, the following laboratory tests are recommended for all patients on INTRON A therapy, prior to beginning treatment and then periodically thereafter.

- Standard hematologic tests including hemoglobin, complete and differential white blood cell counts, and platelet count

Blood chemistries - electrolytes, liver function tests, and TSH

Those patients who have preexisting cardiac abnormalities and/or are in advanced stages of cancer should have electrocardiograms taken prior to and during the course of treatment.

Mild to moderate leukopenia and elevated serum liver enzyme (SGOT) levels have been reported with intralesional administration of INTRON A (see **ADVERSE REACTIONS**); therefore, the monitoring of these laboratory parameters should be considered.

Baseline chest X-rays are suggested and should be repeated if clinically indicated.

 For malignant melanoma patients, differential WBC count and liver function tests should be monitored weekly during the induction phase of therapy and monthly during the maintenance phase of therapy.

 For specific recommendations in chronic hepatitis C and chronic hepatitis B, see INDICATIONS AND USAGE.

Carcinogenesis, Mutagenesis, Impairment of Fertility Studies with INTRON A have not been performed to determine carcinogenicity.

Interferon may impair fertility. In studies of interferon administration in nonhuman primates, menstrual cycle abnormalities have been observed. Decreases in serum estradiol and progesterone concentrations have been reported in women treated with human leukocyte interferon. Therefore, fertile women should not receive INTRON A therapy unless they are using effective contraception during the therapy period. INTRON A therapy should be used with caution in fertile men.

Mutagenicity studies have demonstrated that INTRON A is not mutagenic.

Studies in mice (0.1, 1.0 million IU/day), rats (4, 20, 100 million IU/kg/day), and cynomolgus monkeys (1.1 million IU/kg/day; 0.25, 0.75, 2.5 million IU/kg/day) injected with INTRON A for up to 9 days, 3 months, and 1 month, respectively, have revealed no evidence of toxicity. However, in cynomolgus monkeys (4, 20, 100 million IU/kg/day) injected daily for 3 months with INTRON A toxicity was observed at the mid and high doses and mortality was observed at the high dose.

However, due to the known species-specificity of interferon, the effects in animals are unlikely to be predictive of those in man.

INTRON A in combination with REBETOL should be used with caution in fertile men. See REBETOL package insert for additional information.

**Pregnancy Category C** INTRON A has been shown to have abortifacient effects in *Macaca mulatta* (rhesus monkeys) at 15 and 30 million IU/kg (estimated human equivalent of 5 and 10 million IU/kg, based on body surface area adjustment for a 60-kg adult). There are no adequate and well-controlled studies in pregnant women. INTRON A therapy should be used during pregnancy only if the potential benefit justifies the potential risk to the fetus.

Pregnancy Category X applies to combination treatment with INTRON A and REBETOL (see CONTRAINDICATIONS). See REBETOL package insert for additional information. Significant teratogenic and/or embryocidal effects have been demonstrated in all animals species exposed to ribavirin. REBETOL therapy is contraindicated in women who are pregnant and in the male partners of women who are pregnant. See CONTRAINDICATIONS and the REBETOL package insert.

Ribavirin Pregnancy Registry: A Ribavirin Pregnancy Registry has been established to monitor maternal-fetal outcomes of pregnancies in female patients and female partners of male patients exposed to ribavirin during treatment and for 6 months following cessation of treatment. Physicians and patients are encouraged to report such cases by calling 1-800-593-2214.

**Nursing Mothers** It is not known whether this drug is excreted in human milk. However, studies in mice have shown that mouse interferons are excreted into the milk. Because of the potential for serious adverse reactions from the drug in nursing infants, a decision should be made whether to discontinue nursing or to discontinue INTRON A therapy, taking into account the importance of the drug to the mother.

**Pediatric Use** *General* Safety and effectiveness in pediatric patients have not been established for indications other than chronic hepatitis B and chronic hepatitis C. *Chronic Hepatitis B* Safety and effectiveness in pediatric patients ranging in age from 1 to 17 years have been established based upon one controlled clinical trial (see CLINICAL PHARMACOLOGY, INDICATIONS AND USAGE, DOSAGE AND ADMINISTRATION; Chronic Hepatitis B).

Chronic Hepatitis C

Safety and effectiveness in pediatric patients ranging in age from 3 to 16 years have been established based upon clinical studies in 118 patients. See REBETOL

package insert for additional information. Suicidal ideation or attempts occurred more frequently among pediatric patients compared to adult patients (2.4% versus 1 %) during treatment and off-therapy follow-up (See **WARNINGS**,

**Neuropsychiatric Disorders**). During a 48-week course of therapy there was a decrease in the rate of linear growth (mean percentile assignment decrease of 7%) and a decrease in the rate of weight gain (mean percentile assignment decrease of 9%). A general reversal of these trends was noted during the 24-week post-treatment period.

**Geriatric Use** In all clinical studies of INTRON A (Interferon alfa-2b, recombinant), including studies as monotherapy and in combination with REBETOL (ribavirin, USP) Capsules, only a small percentage of the subjects were aged 65 and over. These numbers were too few to determine if they respond differently from younger subjects except for the clinical trials of INTRON A in combination with REBETOL, where elderly subjects had a higher frequency of anemia (67%) than did younger patients (28%).

In a database consisting of clinical study and postmarketing reports for various indications, cardiovascular adverse events and confusion were reported more frequently in elderly patients receiving INTRON A therapy compared to younger patients.

In general, INTRON A therapy should be administered to elderly patients cautiously, reflecting the greater frequency of decreased hepatic, renal, bone marrow, and/or cardiac function and concomitant disease or other drug therapy. INTRON A is known to be substantially excreted by the kidney, and the risk of adverse reactions to INTRON A may be greater in patients with impaired renal function. Because elderly patients often have decreased renal function, patients should be carefully monitored during treatment, and dose adjustments made based on symptoms and/or laboratory abnormalities (see CLINICAL PHARMACOLOGY, and DOSAGE AND ADMINISTRATION).

#### **ADVERSE REACTIONS**

**General** The adverse experiences listed below were reported to be possibly or probably related to INTRON A therapy during clinical trials. Most of these adverse reactions were mild to moderate in severity and were manageable. Some were transient and most diminished with continued therapy.

The most frequently reported adverse reactions were "flu-like" symptoms, particularly fever, headache, chills, myalgia, and fatigue. More severe toxicities are observed generally at higher doses and may be difficult for patients to tolerate.

				Dosing Reg	•						
	MALIGNANT MELANOMA	FOLLICULAR LYMPHOMA	HAIRY CELL LEUKEMIA	Percentage (%)  CONDYLOMATA  ACUMINATA	of Patient AID RELA KAPO SARC	S- TED SI'S	CHRONIC HEPATITIS C"		CHRO HEPATI		
·					OAITO	<u> </u>		Adı	ılts	Pediatrics	
	20 MIU/m <sup>2</sup> Induction (IV) 10 MIU/m <sup>2</sup> Maintenance (SC)	5 MIU TIW/SC	2 MIU/m² TIW/SC	1 MIU/lesion	30 MIU/m 2 TIW/S C	35 MIU QD/S C	3 MIU TIW	5 MIU QD	10 MIU TIW	. 6 MIU/m² TIW	
ADVERSE EXPERIENCE	N=143	N=135	N=145	N=352	N=74	N=29	N=183	N=101	N=78	N=116	
Application-Site Disorders			20								
injection site inflammation		1					5	3			
other (≤5%)	burning, injection	on site bleeding, i	njection site pai	n, injection site reaction	on (5% in a	chronic h	epatitis B pedia	itrics), itch	ning		
Blood Disorders (<5%)	anemia, anemia 14% in chronic thrombocytope	hepatitis B pediat	ranulocytopenia trics), thrombocy	, hemolýtic anemia, le /topenia (10% in chro	eukopenia, inic hepati	lymphod tis.C) (ble	ytosis, neutrop eeding 8% in m	enia (9% alignant n	in chroni nelanoma	c hepatitis ( a),	
Body as a Whole								:			
facial edema		1		<1		10	<1	.3	1	<1	
weight decrease	3	13	<1	<1	5	3	10	2	5	3	
other (≤5%)	nonspecific, lyn	nphadenitis, lymp	allergic reaction, cachexia, dehydration, earache, hernia, edema, hypercalcemia, hyperglycemia, hypothermia, inflammation nonspecific, lymphadenitis, lymphadenopathy, mastitis, periorbital edema, poor peripheral circulation, peripheral edema (6% in follicular lymphoma), phlebitis superficial, scrotal/penile edema, thirst, weakness, weight increase								
	TOTILICULAL TYTHIPTI	oma), prilebilis su	iperficial, scrotal	l/penile edema, thirst,	weakness	s, weight	increase				
System	angina, arrhyth extrasystoles, h	mia, atrial fibrillati neart valve disord	on, bradycardia er, hematoma, h	, cardiac failure, card	iomegaly, hronic hep	cardiomy atitis C),	opathy, corona hypotension, p	ry artery o	disorder, s, phlebit	is, postural	
System Disorders (<5%)	angina, arrhyth extrasystoles, h hypotension, p	mia, atrial fibrillati neart valve disord ulmonary embolis	ion, bradycardia er, hematoma, h m, Raynaud's d	, cardiac failure, card nypertension (9% in c isease, tachycardia, t	iomegaly, hronic hep hrombosis	cardiomy atitis C), s, varicos	opathy, corona hypotension, p e vein	alpitation	s, phlebit		
System Disorders (<5%) Endocrine System	angina, arrhyth extrasystoles, h hypotension, p	mia, atrial fibrillati neart valve disord ulmonary embolis	ion, bradycardia er, hematoma, h m, Raynaud's d	, cardiac failure, card	iomegaly, hronic hep hrombosis	cardiomy atitis C), s, varicos	opathy, corona hypotension, p e vein	alpitation	s, phlebit		
System Disorders (<5%) Endocrine System Disorders (<5%) Flu-like	angina, arrhyth extrasystoles, h hypotension, p	mia, atrial fibrillati neart valve disord ulmonary embolis	ion, bradycardia er, hematoma, h m, Raynaud's d	, cardiac failure, card nypertension (9% in c isease, tachycardia, t	iomegaly, hronic hep hrombosis	cardiomy atitis C), s, varicos	opathy, corona hypotension, p e vein	alpitation	s, phlebit		
System Disorders (<5%) Endocrine System Disorders (<5%) Flu-like Symptoms	angina, arrhyth extrasystoles, h hypotension, pi aggravation of	mia, atrial fibrillati neart valve disord ulmonary embolis diabetes mellitus,	on, bradycardia er, hematoma, h m, Raynaud's d goiter, gynecor	, cardiac failure, card nypertension (9% in c isease, tachycardia, t nastia, hyperglycemia	iomegaly, hronic hep hrombosis a, hyperthy	cardiomy patitis C), s, varicos rroidism,	ropathy, corona hypotension, p e vein hypertriglycerio	ealpitations	s, phlebit	ism, virilism	
System Disorders (<5%) Endocrine System Disorders (<5%) Flu-like Symptoms fever	angina, arrhyth extrasystoles, h hypotension, pi aggravation of	mia, atrial fibrillati neart valve disord ulmonary embolis diabetes mellitus, 56	ion, bradycardia er, hematoma, h m, Raynaud's d goiter, gynecor	, cardiac failure, card nypertension (9% in c isease, tachycardia, t nastia, hyperglycemia	iomegaly, hronic hep hrombosis a, hyperthy	cardiomy patitis C), s, varicos vroidism,	ropathy, corona hypotension, p e vein hypertriglycerio	alpitations	s, phlebit pothyroid 86	ism, virilism	
System Disorders (<5%) Endocrine System Disorders (<5%) Flu-like Symptoms fever headache	angina, arrhyth extrasystoles, h hypotension, pi aggravation of 81 62	mia, atrial fibrillati neart valve disord ulmonary embolis diabetes mellitus,	ion, bradycardia er, hematoma, h m, Raynaud's d goiter, gynecor 68 39	, cardiac failure, card nypertension (9% in c isease, tachycardia, t nastia, hyperglycemia 56 47	iomegaly, hronic hep hrombosis a, hyperthy 47 36	cardiomy patitis C), s, varicos rroidism, 55 21	ropathy, corona hypotension, p e vein hypertriglycerio 34 43	elpitations lemia, hyp 66 61	s, phlebit pothyroid 86 44	ism, virilism 94 57	
System Disorders (<5%) Endocrine System Disorders (<5%) Flu-like Symptoms fever headache chills	angina, arrhyth extrasystoles, h hypotension, pi aggravation of 81 62 54	mia, atrial fibrillati neart valve disord ulmonary embolis diabetes mellitus, 56 21	on, bradycardia er, hematoma, h m, Raynaud's d goiter, gynecor 68 39 46	, cardiac failure, card nypertension (9% in c isease, tachycardia, t nastia, hyperglycemia 56 47 45	iomegaly, hronic hep hrombosis a, hyperthy 47 36 	cardiomy patitis C), s, varicos vroidism, 55 21	ropathy, corona hypotension, p e vein hypertriglycerio 34 43 	elpitations lemia, hyp 66 61	oothyroid 86 44	ism, virilism 94 57 	
System Disorders (<5%) Endocrine System Disorders (<5%) Flu-like Symptoms fever headache chills myalgia	angina, arrhyth extrasystoles, h hypotension, pi aggravation of 81 62 54 75	mia, atrial fibrillati neart valve disord ulmonary embolis diabetes mellitus,  56 21 16	on, bradycardia er, hematoma, h m, Raynaud's d goiter, gynecor 68 39 46 39	, cardiac failure, card nypertension (9% in c isease, tachycardia, t nastia, hyperglycemia 56 47 45 44	iomegaly, hronic hep hrombosis a, hyperthy 47 36  34	cardiomy, patitis C), s, varicos rroidism, 55 21 28	opathy, corona hypotension, p e vein hypertriglycerio 34 43  43	66 61  59	s, phlebit pothyroid 86 44  40	94 57  27	
System Disorders (<5%) Endocrine System Disorders (<5%) Flu-like Symptoms fever headache chills myalgia fatigue increased	angina, arrhyth extrasystoles, h hypotension, pi aggravation of 81 62 54	mia, atrial fibrillati neart valve disord ulmonary embolis diabetes mellitus, 56 21	on, bradycardia er, hematoma, h m, Raynaud's d goiter, gynecor 68 39 46	, cardiac failure, card nypertension (9% in c isease, tachycardia, t nastia, hyperglycemia 56 47 45	iomegaly, hronic hep hrombosis a, hyperthy 47 36 	cardiomy patitis C), s, varicos vroidism, 55 21	ropathy, corona hypotension, p e vein hypertriglycerio 34 43 	elpitations lemia, hyp 66 61	oothyroid 86 44	ism, virilism 94 57 	
System Disorders (<5%) Endocrine System Disorders (<5%) Flu-like Symptoms fever headache chills myalgia fatigue increased sweating	angina, arrhyth extrasystoles, h hypotension, pi aggravation of 81 62 54 75 96 6	mia, atrial fibrillati neart valve disord ulmonary embolis diabetes mellitus,  56 21 16 8 13	on, bradycardia er, hematoma, h m, Raynaud's d goiter, gynecor 68 39 46 39 61 8	, cardiac failure, card hypertension (9% in c isease, tachycardia, t nastia, hyperglycemia 56 47 45 44 18 2	iomegaly, hronic hep hrombosis a, hyperthy 47 36  34 84 4	cardiomy patitis C), s, varicos roidism, 55 21  28 48 21	opathy, corona hypotension, p e vein hypertriglycerio 34 43  43 23 4	66 61  59 75	86 44  40 69	94 57  27 71 3	
System Disorders (<5%) Endocrine System Disorders (<5%) Flu-like Symptoms fever headache chills myalgia fatigue increased sweating asthenia	angina, arrhyth extrasystoles, hypotension, progravation of aggravation of 81 62 54 75 96 6	mia, atrial fibrillati neart valve disord ulmonary embolis diabetes mellitus,  56 21 16 8 13	on, bradycardia er, hematoma, h m, Raynaud's d goiter, gynecor 68 39 46 39 61 8	, cardiac failure, card hypertension (9% in c isease, tachycardia, t hastia, hyperglycemia  56 47 45 44 18 2	iomegaly, hronic hep hrombosis a, hyperthy  47 36 34 84 4	cardiomy patitis C), s, varicos roidism,  55 21 28 48 21	opathy, corona hypotension, p e vein hypertriglycerio 34 43  43 23 4	66 61  59 75 1	86 44  40 69 1	94 57  27 71 3	
System Disorders (<5%) Endocrine System Disorders (<5%) Flu-like Symptoms fever headache chills myalgia fatigue increased sweating asthenia rigors	angina, arrhyth extrasystoles, hypotension, progravation of aggravation of 81 62 54 75 96 6	mia, atrial fibrillati neart valve disord ulmonary embolis diabetes mellitus,  56 21 16 8 13 63 7	on, bradycardia er, hematoma, h m, Raynaud's d goiter, gynecor  68 39 46 39 61 8 7	, cardiac failure, card hypertension (9% in c isease, tachycardia, t hastia, hyperglycemia  56 47 45 44 18 2	iomegaly, hronic hep hrombosis a, hyperthy  47 36 34 84 4 11 30	cardiomy patitis C), s, varicos roidism,  55 21 28 48 21 14	opathy, corona hypotension, p e vein hypertriglycerio 34 43  43 23 4 40 16	66 61  59 75 1 5	86 44  40 69 1 15 42	94 57  27 71 3 5 30	
System Disorders (<5%) Endocrine System Disorders (<5%) Flu-like Symptoms fever headache chills myalgia fatigue increased sweating asthenia rigors arthralgia	angina, arrhyth extrasystoles, hypotension, progravation of aggravation of aggravation of 681 62 54 75 96 6 6 2 6	mia, atrial fibrillati neart valve disord ulmonary embolis diabetes mellitus,  56 21 16 8 13 63 7 8	on, bradycardia er, hematoma, h m, Raynaud's d goiter, gynecor  68 39 46 39 61 8 7 8	, cardiac failure, card hypertension (9% in c isease, tachycardia, t nastia, hyperglycemia 56 47 45 44 18 2	iomegaly, hronic hep hrombosis a, hyperthy 47 36  34 84 4 11 30 	cardiomy patitis C), s, varicos roidism,  55 21 28 48 21 14 3	opathy, corona hypotension, p e vein hypertriglyceric 34 43  43 23 4 40 16	66 61  59 75 1 5 38 19	86 44  40 69 1 15 42 8	94 57  27 71 3 5 30 15	
System Disorders (<5%) Endocrine System Disorders (<5%) Flu-like Symptoms fever headache chills myalgia fatigue increased sweating asthenia rigors arthralgia dizziness influenza-like	angina, arrhyth extrasystoles, hypotension, progravation of aggravation of 81 62 54 75 96 6	mia, atrial fibrillati neart valve disord ulmonary embolis diabetes mellitus,  56 21 16 8 13 63 7	on, bradycardia er, hematoma, h m, Raynaud's d goiter, gynecor  68 39 46 39 61 8 7	, cardiac failure, card hypertension (9% in c isease, tachycardia, t hastia, hyperglycemia  56 47 45 44 18 2	iomegaly, hronic hep hrombosis a, hyperthy  47 36 34 84 4 11 30	cardiomy patitis C), s, varicos roidism,  55 21 28 48 21 14	opathy, corona hypotension, p e vein hypertriglycerio 34 43  43 23 4 40 16	66 61  59 75 1 5	86 44  40 69 1 15 42	94 57  27 71 3 5 30	
System Disorders (<5%) Endocrine System Disorders (<5%) Flu-like Symptoms fever headache chills myalgia fatigue increased sweating asthenia rigors arthralgia dizziness influenza-like symptoms	angina, arrhyth extrasystoles, hypotension, properties aggravation of aggravation	mia, atrial fibrillati neart valve disord ulmonary embolis diabetes mellitus,  56 21 16 8 13 63 7 8 18	on, bradycardia er, hematoma, h m, Raynaud's d goiter, gynecor  68 39 46 39 61 8 7 8 12 37	, cardiac failure, card hypertension (9% in c isease, tachycardia, t nastia, hyperglycemia 56 47 45 44 18 2 9 9 9	iomegaly, hronic hep hrombosis a, hyperthy  47 36 34 84 4 11 30 7 45	cardiomy patitis C), s, varicos roidism,  55 21 28 48 21 14 3 24	opathy, corona hypotension, p e vein hypertriglyceric 34 43  43 23 4 40 16 16 9 26	66 61  59 75 1 5 38 19 13 5	86 44  40 69 1 15 42 8 10	94 57  27 71 3 5 30 15 8	
System Disorders (<5%) Endocrine System Disorders (<5%) Flu-like Symptoms fever headache chills myalgia fatigue increased sweating asthenia rigors arthralgia dizziness influenza-like symptoms back pain	angina, arrhyth extrasystoles, hypotension, programmer aggravation of aggravation	mia, atrial fibrillati neart valve disord ulmonary embolis diabetes mellitus,  56 21 16 8 13 63 7 8 18 15	on, bradycardia er, hematoma, h m, Raynaud's d goiter, gynecor  68 39 46 39 61 8 7 8 12 37	, cardiac failure, card hypertension (9% in c isease, tachycardia, t nastia, hyperglycemia 56 47 45 44 18 29 9 9 6	iomegaly, hronic hep hrombosis, hyperthy  47 36 34 84 4 11 30 7 45	cardiomy patitis C), s, varicos roidism,  55 21 28 48 21 14 3 24 79	opathy, corona hypotension, p e vein hypertriglyceric 34 43  43 23 4 40 16 16 9 26	66 61  59 75 1 5 38 19 13 5	86 44  40 69 1 15 42 8 10 	94 57  27 71 3 5 30 15 8	
System Disorders (<5%) Endocrine System Disorders (<5%) Flu-like Symptoms fever headache chills myalgia fatigue increased sweating asthenia rigors arthralgia dizziness influenza-like symptoms back pain dry mouth	angina, arrhyth extrasystoles, hypotension, programmer aggravation of aggravation	mia, atrial fibrillati leart valve disord ulmonary embolis diabetes mellitus,  56 21 16 8 13 63 7 8 18 15 2	on, bradycardia er, hematoma, hemato	, cardiac failure, card hypertension (9% in c isease, tachycardia, t nastia, hyperglycemia 56 47 45 44 18 2 9 9 9 6 6	iomegaly, hronic hep hrombosis a, hyperthy  47 36 34 84 4 11 30 7 45	cardiomy patitis C), s, varicos roidism,  55 21 28 48 21 14 3 24 79	opathy, corona hypotension, p e vein hypertriglyceric 34 43  43 23 4 40 16 16 9 26	66 61  59 75 1 5 38 19 13 5	86 44  40 69 1 15 42 8 10  5	94 57  27 71 3 5 30 15 8 <1	
Endocrine System Disorders (<5%) Endocrine System Disorders (<5%) Flu-like Symptoms fever headache chills myalgia fatigue increased sweating asthenia rigors arthralgia dizziness influenza-like symptoms back pain dry mouth chest pain	angina, arrhyth extrasystoles, hypotension, properties of aggravation aggra	mia, atrial fibrillati neart valve disord ulmonary embolis diabetes mellitus,  56 21 16 8 13 63 7 8 18 15 2 8	on, bradycardia er, hematoma, k m, Raynaud's d goiter, gynecor  68 39 46 39 61 8 7 8 12 37 19 19 <1	, cardiac failure, card hypertension (9% in c isease, tachycardia, t hastia, hyperglycemia  56 47 45 44 18 2 9 9 9 6 <1	iomegaly, hronic hep hrombosis a, hyperthy  47 36 34 84 4 11 30 7 45 1 22 1	cardiomy patitis C), s, varicos roidism, 55 21 28 48 21 14 3 24 79 3 28 28 28	opathy, corona hypotension, p e vein hypertriglyceric 34 43  43 23 4 40 16 16 9 26  5	66 61  59 75 1 5 38 19 13 5	86 44  40 69 1 15 42 8 10  5	94 57  27 71 3 5 30 15 8 <1	
System Disorders (<5%) Endocrine System Disorders (<5%) Flu-like Symptoms fever headache chills myalgia fatigue increased sweating asthenia rigors arthralgia dizziness influenza-like symptoms back pain dry mouth chest pain malaise	angina, arrhyth extrasystoles, hypotension, properties of aggravation aggra	mia, atrial fibrillati leart valve disord ulmonary embolis diabetes mellitus,  56 21 16 8 13 63 7 8 18 15 2 8	on, bradycardia er, hematoma, hemato	, cardiac failure, card hypertension (9% in c isease, tachycardia, t nastia, hyperglycemia 56 47 45 44 18 2 9 9 9 6 <1 14	iomegaly, hronic hep hrombosis a, hyperthy  47 36 34 84 4 11 30 7 45 1 22 1 5	cardiomy patitis C), s, varicos roidism, 55 21 28 48 21 14 3 24 79 3 28 28	ropathy, corona hypotension, pe vein hypotension, pe vein hypertriglyceric 34 43 43 23 4 40 16 16 9 26 5 4 13	66 61  59 75 1 5 38 19 13 5	86 44  40 69 1 15 42 8 10  5  6	94 57  27 71 3 5 30 15 8 <1	
System Disorders (<5%) Endocrine System Disorders (<5%) Flu-like Symptoms fever headache chills myalgia fatigue increased sweating asthenia rigors arthralgia dizziness influenza-like symptoms back pain dry mouth chest pain malaise pain (unspecified)	angina, arrhyth extrasystoles, hypotension, properties of a superficient and superficient a	mia, atrial fibrillati leart valve disord ulmonary embolis diabetes mellitus,  56 21 16 8 13 63 7 8 18 15 2 8 9	on, bradycardia er, hematoma, hemato	, cardiac failure, card hypertension (9% in c isease, tachycardia, t nastia, hyperglycemia 56 47 45 44 18 2 9 9 9 6 <1 14 3	iomegaly, hronic hep hrombosis a, hyperthy  47 36 34 84 4 11 30 7 45 1 22 1	cardiomy patitis C), s, varicos roidism, 55 21 28 48 21 14 3 24 79 3 28 28 28	opathy, corona hypotension, p e vein hypertriglyceric 34 43  43 23 4 40 16 16 9 26  5	66 61  59 75 1 5 38 19 13 5	86 44  40 69 1 15 42 8 10  5	94 57  27 71 3 5 30 15 8 <1	
System Disorders (<5%) Endocrine System Disorders (<5%) Flu-like Symptoms fever headache chills myalgia fatigue increased sweating asthenia rigors arthralgia dizziness influenza-like symptoms back pain dry mouth chest pain malaise pain (unspecified) other (<5%)	angina, arrhyth extrasystoles, hypotension, properties of a superficient and superficient a	mia, atrial fibrillati leart valve disord ulmonary embolis diabetes mellitus,  56 21 16 8 13 63 7 8 18 15 2 8	on, bradycardia er, hematoma, hemato	, cardiac failure, card hypertension (9% in c isease, tachycardia, t nastia, hyperglycemia 56 47 45 44 18 2 9 9 9 6 <1 14 3	iomegaly, hronic hep hrombosis a, hyperthy  47 36 34 84 4 11 30 7 45 1 22 1 5	cardiomy patitis C), s, varicos roidism, 55 21 28 48 21 14 3 24 79 3 28 28	ropathy, corona hypotension, pe vein hypotension, pe vein hypertriglyceric 34 43 43 23 4 40 16 16 9 26 5 4 13	66 61  59 75 1 5 38 19 13 5	86 44  40 69 1 15 42 8 10  5  6	94 57  27 71 3 5 30 15 8 <1	
System Disorders (<5%) Endocrine System Disorders (<5%) Flu-like Symptoms fever headache chills myalgia fatigue increased sweating asthenia rigors arthralgia dizziness influenza-like symptoms back pain dry mouth chest pain malaise pain (unspecified) other (<5%) Gastrointestinal System	angina, arrhyth extrasystoles, hypotension, properties of a superficient and superficient a	mia, atrial fibrillati leart valve disord ulmonary embolis diabetes mellitus,  56 21 16 8 13 63 7 8 18 15 2 8 9	on, bradycardia er, hematoma, hemato	, cardiac failure, card hypertension (9% in c isease, tachycardia, t nastia, hyperglycemia 56 47 45 44 18 2 9 9 9 6 <1 14 3	iomegaly, hronic hep hrombosis a, hyperthy  47 36 34 84 4 11 30 7 45 1 22 1 5	cardiomy patitis C), s, varicos roidism, 55 21 28 48 21 14 3 24 79 3 28 28	ropathy, corona hypotension, pe vein hypotension, pe vein hypertriglyceric 34 43 43 23 4 40 16 16 9 26 5 4 13	66 61  59 75 1 5 38 19 13 5	86 44  40 69 1 15 42 8 10  5  6	94 57  27 71 3 5 30 15 8 <1	
headache chills myalgia fatigue increased sweating asthenia rigors arthralgia dizziness influenza-like symptoms back pain dry mouth chest pain malaise pain (unspecified) other (<5%)	angina, arrhyth extrasystoles, hypotension, properties of a superficient and superficient a	mia, atrial fibrillati leart valve disord ulmonary embolis diabetes mellitus,  56 21 16 8 13 63 7 8 18 15 2 8 9	on, bradycardia er, hematoma, hemato	, cardiac failure, card hypertension (9% in c isease, tachycardia, t nastia, hyperglycemia 56 47 45 44 18 2 9 9 9 6 <1 14 3	iomegaly, hronic hep hrombosis a, hyperthy  47 36 34 84 4 11 30 7 45 1 22 1 5	cardiomy patitis C), s, varicos roidism, 55 21 28 48 21 14 3 24 79 3 28 28	ropathy, corona hypotension, pe vein hypotension, pe vein hypertriglyceric 34 43 43 23 4 40 16 16 9 26 5 4 13	66 61  59 75 1 5 38 19 13 5	86 44  40 69 1 15 42 8 10  5  6	94 57  27 71 3 5 30 15 8 <1	

				Dosing Reg Percentage (%)	•	· S				
	MALIGNANT MELANOMA	FOLLICULAR LYMPHOMA	HAIRY CELL LEUKEMIA	CONDYLOMATA ACUMINATA	AID RELA KAPO SARC	S- TED OSI'S	CHRONIC HEPATITIS C"		CHROI HEPATI	
			·		OAILO	OINA		Adı	ılts	Pediatric
	20 MIU/m²									
	Induction (IV) 10 MIU/m² Maintenance (SC)	5 MIU TIW/SC	2 MIU/m² TIW/SC	1 MIU/lesion	30 MIU/m 2 TIW/S C	35 MIU QD/S C	3 MIU TIW	5 MIU QD	10 MIU TIW	6 MIU/m² TIW
ADVERSE EXPERIENCE	N=143	N=135	N=145	N=352	N=74	N=29	N=183	N=101	N=78	N=116
nausea	66	24	21	17	28	21	19	50	33	18
taste alteration	24	2	13	<1	5	7	2	10		
abdominal pain	2	20	<5	1	5	21	16	5	4	23
loose stools		1		<1		10	2	2		2
vomiting	, t	32	6	2	11	14	8	7	10	27
constipation	1	14	<1		.1	10	4	5		2
gingivitis	2 <sup>‡</sup>	7 <sup>‡</sup>				14	`	1		
dyspepsia	_	2		2	4	·	7	3	8	3
iver and Biliary	melena, mouth stomatitis ulcer abnormal hepa (SGOT/SGPT)	n ulceration, muco rative, taste loss, atic function tests, (elevated SGOT	sitis, oral hemore tongue disorder biliary pain, bilin 63% in maligna	a, halitosis, hemorrho rrhage, oral leukoplak tooth disorder rubinemia, hepatitis, in nt melanoma and 24% patic encephalopathy	ia, rectal b ncreased l % in follicu	actate de	after stool, recta ————————————————————————————————————	increased	nage, sto  transam	matitis,  inases
Disorders (<5%) Musculoskeletal	(15% in chronic	c hepatitis C), and	i very rarely, ne	patic encephalopathy	, nepauc n	allule, all	u ucalli			_
System Disorders									÷	
musculoskeletal pain		18	<b></b> 70 -	<del></del>			21	9	1	10
Other (<5%)	arteritis, arthriti atrophy, muscl	is, arthritis aggrav le weakness, poly	rated, arthrosis, arteritis nodosa	bone disorder, bone , tendinitis, rheumatoi	pain, carpa d arthritis,	spondyli	syndrome, nyp	oretiexia,	eg cram	ps, muscie
Nervous System										
•										
and Psychiatric Disorders depression	40	9	6	3	9	. 28	19	17	6	4
Disorders	40 13	9 13	6	3	9 3	. 28 21	5	6	3	<1
Disorders depression paresthesia impaired			_	3 1 <1			19 5 3			
Disorders depression paresthesia impaired concentration		13	_	1	3	21	5	6	3	<1
Disorders depression paresthesia impaired concentration amnesia	13  §	13 1 1	6 	1	3 3	21 14	5	6	3	<1 3
Disorders depression paresthesia impaired concentration amnesia confusion	13 	13 1	6  <5	1 <1 	3 3	21 14 14	5 3 	6	3	<1 3
Disorders depression paresthesia impaired concentration amnesia confusion hypoesthesia	13  §	13 1 1 2	6  <5 <5	1 <1  4	3 3  12	21 14 14 10	5 3 	6	3	<1 3  2
depression paresthesia impaired concentration amnesia confusion hypoesthesia irritability	13  §	13 1 1 2	6  <5 <5 <5	1 <1  4	3 3  12	21 14 14 10	5 3  1	6 8  	3 5  	<1 3  2 
Disorders depression paresthesia impaired concentration amnesia confusion hypoesthesia irritability somnolence	13  §	13 1 1 2 1 1	6  <5 <5 <5 	1 <1  4 1	3 3  12 	21 14 14 10	5 3  1  13	6 8    16	3 5   12	<1 3  2  22
Disorders depression paresthesia impaired concentration amnesia confusion hypoesthesia irritability somnolence anxiety	13  §	13 1 1 2 1 1 1 2	6  <5 <5  <5	1 <1  4 1  3	3 3  12  -3	21 14 14 10 10 	5 3  1  13 33 <sup>¶</sup>	6 8    16 14	3 5   12	<1 3  2  22 5
depression paresthesia impaired concentration amnesia confusion hypoesthesia irritability somnolence anxiety insomnia	13  §	13 1 1 2 1 1 1 2	6  <5 <5  <5	1 <1  4 1  3 <1	3 3  12   3 1	21 14 14 10 10   3	5 3  1  13 33 <sup>¶</sup> 5	6 8   16 14 2	3 5   12 9	<1 3  2  22 5 3
depression paresthesia impaired concentration amnesia confusion hypoesthesia irritability somnolence anxiety insomnia nervousness	13  \$ 8  1 1 5 1	13 1 1 2 1 1 2 9 4 1	6  <5 <5  <5 5  <5	1 <1 4 1 3 <1 <1 1 1	3 3  12  3 1 3 	21 14 14 10 10  3 3 3	5 3  1 13 33 <sup>¶</sup> 5 12 2	6 8   16 14 2 11 3 5	3 5   12 9  6  1	<1 3  2  22 5 3 8 3
Disorders depression paresthesia impaired concentration amnesia confusion hypoesthesia irritability somnolence anxiety insomnia	13    8  8  1  1  5  1  abnormal coor (7% in chronic delirium, dyspi flashes, hyper manic depress disorder, polyr	13 1 1 2 1 1 2 9 4 1 1 rdination, abnormed hepatitis B pediathonia, emotional restriction manic reactions and the sign manic reactions and the sign manic reactions and the sign manic reactions.	6 <5 <5 <5 5 <5 al dreaming, abitrics), alcohol in lability, extrapyrnesia, hypertonion, migraine, ne losis, speech di	1 <1 4 1 3 <1 <1	3 3 12 3 1 3 I thinking, hasia, ata: are de conscious pathy, ne	21 14 14 10 10 3 3 3 aggravat xia, Bell's ty, flushir ousness, surosis, serosis, serosis, serosis	5 3 1 13 33 5 12 2 1 ed depression, s palsy, CNS dy, labyrinthine disparses, paroniri	6 8   16 14 2 11 3 5 aggressiv sefunction proder, hea sorder, los	3 5 12 9 6 1 re reactic, coma, c, ring impass of con	<1 3 2 22 5 3 8 3 on, agitation convulsions irment, hor sciousness sonality

Treatment-Related Adverse Experiences By Indication **Dosing Regimens** Percentage (%) of Patients HAIRY CELL **CONDYLOMATA** AIDS-**CHRONIC CHRONIC FOLLICULAR** MALIGNANT **LEUKEMIA** RELATED **HEPATITIS B LYMPHOMA ACUMINATA HEPATITIS MELANOMA** KAPOSI'S **SARCOMA Adults Pediatrics** 20 MIU/m<sup>2</sup> 10 6 30 35 3 5 Induction (IV) 5 MIU 2 MIU/m<sup>2</sup> MIU/m MIU/m<sup>2</sup> MIU MIU MIU MIU 10 MIU/m<sup>2</sup> TIW/SC TIW/SC MIU/lesion TIW TIW. TIW QD/S QD Maintenance TIW/S (SC) С С N=78 N=101 N=116 N=143 N=135 N=145 N=352 N=74 N=29 N=183 **ADVERSE** EXPERIENCE Disorders (<5%) Resistance Mechanism Disorders moniliasis <1 17 5 3 herpes simplex abscess, conjunctivitis, fungal infection, hemophilus, herpes zoster, infection, infection bacterial, infection nonspecific (7% follicular other (<5%) lymphoma), infection parasitic, otitis media, sepsis, stye, trichomonas, upper respiratory tract infection, viral infection (7% in chronic hepatitis C) Respiratory System Disorders 15 14 dyspnea 31 6 13 coughing 3 7 2 8 pharyngitis 4 21 2 sinusitis nonproductive coughing 10 nasal congestion asthma, bronchitis (10% in follicular lymphoma), bronchospasm, cyanosis, epistaxis (7% in chronic hepatitis B pediatrics), hemoptysis, other (≤5%) hypoventilation, laryngitis, lung fibrosis, pleural effusion, orthopnea, pleural pain, pneumonia, pneumonitis, pneumothorax, rales, respiratory disorder, respiratory insufficiency, sneezing, tonsillitis, tracheitis, wheezing

Skin and Appendages Disorders										
dermatitis	1.		8				2	1	. <b></b>	
alopecia	29	23	8		12	31	28	26	38	. 17
pruritus		10	11	1	7		9	6	4	3
rash	19	13	25		9	10	5	8	1	5
dry skin	1	3	9		9	10	4	3		. <1
other (<5%)	necrolysis, ery	thema, erythema	nodosum, folliculi	the hand, cold and tis, furunculosis, in	ncreased ha	ir growth, I	acrimal glan	d disorder,	lacrimation	on, lipoma,

abnormal hair texture, acne, cellulitis, cyanosis of the hand, cold and clammy skin, dermatitis lichenoides, eczema, epidermal necrolysis, erythema, erythema nodosum, folliculitis, furunculosis, increased hair growth, lacrimal gland disorder, lacrimation, lipoma, maculopapular rash, melanosis, nail disorders, nonherpetic cold sores, pallor, peripheral ischemia, photosensitivity, pruritus genital, psoriasis, psoriasis aggravated, purpura (5% in chronic hepatitis C), rash erythematous, sebaceous cyst, skin depigmentation, skin discoloration, skin nodule, urticaria, vitiligo

Urinary System Disorders (<5%)

albumin/protein in urine, cystitis, dysuria, hematuria, incontinence, increased BUN, micturition disorder, micturition frequency, nocturia, polyuria (10% in follicular lymphoma), renal insufficiency, urinary tract infection (5% in chronic hepatitis C)

Vision Disorders (<5%) abnormal vision, blurred vision, diplopia, dry eyes, eye pain, nystagmus, photophobia

Dash (--) indicates not reported

<sup>†</sup> Vomiting was reported with nausea as a single term

<sup>‡</sup> Includes stomatitis/mucositis

<sup>§</sup> Amnesia was reported with confusion as a single term

Percentages based upon a summary of all adverse events during 18 to 24 months of treatment

<sup>¶</sup> Predominantly lethargy

Hairy Cell Leukemia The adverse reactions most frequently reported during clinical trials in 145 patients with hairy cell leukemia were the "flu-like" symptoms of fever (68%), fatigue (61%), and chills (46%).

Malignant Melanoma The INTRON A dose was modified because of adverse events in 65% (n=93) of the patients. INTRON A therapy was discontinued because of adverse events in 8% of the patients during induction and 18% of the patients during maintenance. The most frequently reported adverse reaction was fatigue which was observed in 96% of patients. Other adverse reactions that were recorded in >20% of INTRON A treated patients included neutropenia (92%), fever (81%), myalgia (75%), anorexia (69%), vomiting/nausea (66%), increased SGOT (63%), headache (62%), chills (54%), depression (40%), diarrhea (35%), alopecia (29%), altered taste sensation (24%), dizziness/vertigo (23%), and anemia (22%).

Adverse reactions classified as severe or life-threatening (ECOG Toxicity Criteria grade 3 or 4) were recorded in 66% and 14% of INTRON A treated patients, respectively. Severe adverse reactions recorded in >10% of INTRON A treated patients included neutropenia/leukopenia (26%), fatigue (23%), fever (18%), myalgia (17%), headache (17%), chills (16%), and increased SGOT (14%). Grade 4 fatigue was recorded in 4% and grade 4 depression was recorded in 2% of INTRON A treated patients. No other grade 4 AE was reported in more than 2 INTRON A treated patients. Lethal hepatotoxicity occurred in 2 INTRON A treated patients early in the clinical trial. No subsequent lethal hepatotoxicities were observed with adequate monitoring of liver function tests (see **PRECAUTIONS - Laboratory Tests**).

Follicular Lymphoma Ninety-six percent of patients treated with CHVP plus INTRON A therapy and 91% of patients treated with CHVP alone reported an adverse event of any severity. Asthenia, fever, neutropenia, increased hepatic enzymes, alopecia, headache, anorexia, "flu-like" symptoms, myalgia, dyspnea, thrombocytopenia, paresthesia, and polyuria occurred more frequently in the CHVP plus INTRON A treated patients than in patients treated with CHVP alone. Adverse reactions classified as severe or life-threatening (World Health Organization grade 3 or 4) recorded in >5% of CHVP plus INTRON A treated patients included neutropenia (34%), asthenia (10%), and vomiting (10%). The incidence of neutropenic infection was 6% in CHVP plus INTRON A vs. 2% in CHVP alone. One patient in each treatment group required hospitalization.

Twenty-eight percent of CHVP plus INTRON A treated patients had a temporary modification/interruption of their INTRON A therapy, but only 13 patients (10%) permanently stopped INTRON A therapy because of toxicity. There were 4 deaths on study; two patients committed suicide in the CHVP plus INTRON A arm and two patients in the CHVP arm had unwitnessed sudden death. Three patients with hepatitis B (one of whom also had alcoholic cirrhosis) developed hepatotoxicity leading to discontinuation of INTRON A. Other reasons for discontinuation included intolerable asthenia (5/135), severe flu symptoms (2/135), and one patient each with exacerbation of ankylosing spondylitis, psychosis, and decreased ejection fraction.

Condylomata Acuminata Eighty-eight percent (311/352) of patients treated with INTRON A for condylomata acuminata who were evaluable for safety, reported an adverse reaction during treatment. The incidence of the adverse reactions reported increased when the number of treated lesions increased from one to five. All 40 patients who had five warts treated, reported some type of adverse reaction during treatment.

Adverse reactions and abnormal laboratory test values reported by patients who were retreated were qualitatively and quantitatively similar to those reported during the initial INTRON A treatment period.

**AIDS-Related Kaposi's Sarcoma** In patients with AIDS-Related Kaposi's Sarcoma, some type of adverse reaction occurred in 100% of the 74 patients treated with 30 million IU/m<sup>2</sup> three times a week and in 97% of the 29 patients treated with 35 million IU per day.

Of these adverse reactions, those classified as severe (World Health Organization grade 3 or 4) were reported in 27% to 55% of patients. Severe adverse reactions in the 30 million IU/m² TIW study included: fatigue (20%), influenza-like symptoms (15%), anorexia (12%), dry mouth (4%), headache (4%), confusion (3%), fever (3%), myalgia (3%), and nausea and vomiting (1% each). Severe adverse reactions for patients who received the 35 million IU QD included: fever (24%), fatigue (17%), influenza-like symptoms (14%), dyspnea (14%), headache (10%), pharyngitis (7%), and ataxia, confusion, dysphagia, Gl hemorrhage, abnormal hepatic function, increased SGOT, myalgia, cardiomyopathy, face edema, depression, emotional lability, suicide attempt, chest pain, and coughing (1 patient each). Overall, the incidence of severe toxicity was higher among patients who received the 35 million IU per day dose.

Chronic Hepatitis C Two studies of extended treatment (18 to 24 months) with INTRON A show that approximately 95% of all patients treated experience some type of adverse event and that patients treated for extended duration continue to experience adverse events throughout treatment. Most adverse events reported are mild to moderate in severity. However, 29/152 (19%) of patients treated for 18 to 24 months experienced a serious adverse event compared to 11/163 (7%) of those treated for 6 months. Adverse events which occur or persist during extended treatment are similar in type and severity to those occurring during short-course therapy.

Of the patients achieving a complete response after 6 months of therapy, 12/79 (15%) subsequently discontinued INTRON A treatment during extended therapy because of adverse events, and 23/79 (29%) experienced severe adverse events (WHO grade 3 or 4) during extended therapy.

In patients using combination treatment with INTRON A and REBETOL, the primary toxicity observed was hemolytic anemia. Reductions in hemoglobin levels occurred within the first 1 to 2 weeks of therapy. Cardiac and pulmonary events associated with anemia occurred in approximately 10% of patients treated with INTRON A/REBETOL therapy. See REBETOL package insert for additional information.

Chronic Hepatitis B Adults In patients with chronic hepatitis B, some type of adverse reaction occurred in 98% of the 101 patients treated at 5 million IU QD and 90% of the 78 patients treated at 10 million IU TIW. Most of these adverse reactions were mild to moderate in severity, were manageable, and were reversible following the end of therapy.

Adverse reactions classified as severe (causing a significant interference with normal daily activities or clinical state) were reported in 21% to 44% of patients. The severe adverse reactions reported most frequently were the "flu-like" symptoms of fever (28%), fatigue (15%), headache (5%), myalgia (4%), rigors (4%), and other severe "flu-like" symptoms which occurred in 1% to 3% of patients. Other severe adverse reactions occurring in more than one patient were alopecia (8%), anorexia (6%), depression (3%), nausea (3%), and vomiting (2%).

To manage side effects, the dose was reduced, or INTRON A therapy was interrupted in 25% to 38% of patients. Five percent of patients discontinued treatment due to adverse experiences.

**Pediatrics** In pediatric patients, the most frequently reported adverse events were those commonly associated with interferon treatment; flu-like symptoms (100%), gastrointestinal system disorders (46%), and nausea and vomiting (40%). Neutropenia (13%) and thrombocytopenia (3%) were also reported. None of the adverse events were life-threatening. The majority were moderate to severe and resolved upon dose reduction or drug discontinuation.

Abnormal Laboratory Test Values by Indication

				ď	Dosing Regimens	S				
-				Percer	Percentage (%) of Patients	tients			-	
			HAIRY CELL							
	MALIGNANT MFI ANOMA	FOLLICULAR	LEUKEMIA	CONDYLOMATA	AIDS-RELATED KAPOSI'S SARCOMA	LATED SARCOMA	CHRONIC HEPATITIS C		CHRONIC HEPATITIS B	
								Adults	lts	Pediatrics
	20 MIU/m²									
	Induction (IV)	5 MIU	2 MIU/m²	Ψ	30 MIU/m <sup>2</sup>	32	က	5	10	9
	10 MIU/m²	TIW/SC	TIW/SC	MIU/lesion	TIW/SC	MIC	MIU	MIU	MIC	MIU/m <sup>2</sup>
	Maintenance (SC)					QD/SC	MIT	QD	WIT	WIL
LABORATORY TESTS	N=143	N=135	N=145	N=352	N=69-73	N=26-28	N=140-171	N=96-101	N=75-103	N=113-115
Hemoglobin	22	8	ΑN		1	15	26™	32	23.	17**
White Blood Cell Count	=	1	Ϋ́	17.	10	22	26⁺	68†	34⁺	•
Platelet Count	15	13	Y Y	ı	0	80	15‡	12 <sup>‡</sup>	2‡	#
Serum Creatinine	ဗ	. 2	0		ŀ	ı	9	က	0	က
Alkaline Phosphatase	13	ı	4	:	ŀ	ı	1	∞	4	0
Lactate Dehydrogenase	_	1	0	. 1	ł	ı	!	ı	I	ŀ
Serum Urea Nitrogen	12	4	0		ł	1	1	2	0	2
SGOT	63	24	4	12	11	41	1	ı	i	ł
SGPT .	2	ı	13	ŀ	10	15	ı	ı	1	I
Granulocyte Count								¢	·	
Total	92	36	NA	1	31	39	45§	758	613	20 <sub>8</sub>
• 1000-<1500/mm <sup>3</sup>	99	ı	I	ı	ı	ı	32	30	32	43
<ul> <li>750-&lt;1000/mm³</li> </ul>	í	21	ı	i	1	1	10	24	18	18
• 500-<750/mm³	. 52	1	į	1	ı	1	<del>-</del>	17	6	7
• <500/mm³	γ-	13	1	;	!	1	2	4	2	2
At Als Andines Collects Collects (sitial beautiful blancial blanches tout on work observed due to their condition	oinglotomod loisis:	lov toot and and a	monde orom oo	olding to their condition						

NA - Not Applicable- Patients' initial hematologic laboratory test values were abnormal due to their condition.

Decrease of ≥2 g/dL

Decrease of  $\geq$ 2 g/dL; 14% 2-<3 g/dL; 3%  $\geq$ 3 g/dL Decrease to <3000/mm³ Decrease to <70,000/mm³

Neutrophils plus bands White Blood Cell Count was reported as neutropenia

Decrease of ≥2 g/dL; 20% 2-<3 g/dL; 6% ≥3 g/dL

#### **Postmarketing Experience**

The following adverse reactions have been identified during postapproval use of INTRON A: nephrotic syndrome, renal failure, renal insufficiency, pancreatitis, psychosis including hallucinations, Stevens Johnson syndrome, toxic epidermal necrolysis, erythema multiforme, injection site necrosis, myositis, and hearing loss. A wide variety of autoimmune and immune-mediated disorders have been reported with alpha interferons including idiopathic thrombocytopenic purpura and thrombotic thrombocytopenic purpura. Additionally, the following adverse reactions have been identified during postapproval use of INTRON A alone or in combination with REBETOL: aplastic anemia and pure red cell aplasia. Sarcoidosis or exacerbation of sarcoidosis has been reported. Because these reactions are reported voluntarily from a population of uncertain size, it is not always possible to reliably estimate their frequency or establish a causal relationship to drug exposure.

#### **OVERDOSAGE**

There is limited experience with overdosage. Postmarketing surveillance includes reports of patients receiving a single dose as great as 10 times the recommended dose. In general, the primary effects of an overdose are consistent with the effects seen with therapeutic doses of interferon alfa-2b. Hepatic enzyme abnormalities, renal failure, hemorrhage, and myocardial infarction have been reported with single administration overdoses and/or with longer durations of treatment than prescribed (see **ADVERSE REACTIONS**). Toxic effects after ingestion of interferon alfa-2b are not expected because interferons are poorly absorbed orally. Consultation with a poison center is recommended.

**Treatment.** There is no specific antidote for interferon alfa-2b. Hemodialysis and peritoneal dialysis are not considered effective for treatment of overdose.

#### DOSAGE AND ADMINISTRATION

General

# IMPORTANT: INTRON A is supplied as 1) Powder for Injection/Reconstitution; 2) Solution for Injection in Vials; 3) Solution for Injection in Multidose Pens. Not all dosage forms and strengths are appropriate for some indications. It is important that you carefully read the instructions below for the indication you are treating to ensure you are using an appropriate dosage form and strength.

To enhance the tolerability of INTRON A, injections should be administered in the evening when possible.

To reduce the incidence of certain adverse reactions, acetaminophen may be administered at the time of injection.

Hairy Cell Leukemia (see DOSAGE AND ADMINISTRATION, General)

1071	Dose: The recommended dose for the treatment of hairy cell leukemia is 2 million
	IU/m <sup>2</sup> administered intramuscularly or subcutaneously 3 times a week for up to 6
1073	months. Patients with platelet counts of less than 50,000/mm <sup>3</sup> should not be
	administered INTRON A intramuscularly, but instead by subcutaneous
1075	administration. Patients who are responding to therapy may benefit from continued
1076	treatment.

Dosage Forms for this Indication

Dosage Form	Concentration	Route	Fixed Doses
Powder 10 MIU (single-dose)	10 MIU/mL	IM, SC	N/A
Solution 10 MIU (single-dose)	10 MIU/mL	SC	N/A
Solution 18 MIU multidose	6 MIU/mL	IM, SC	N/A
Solution 25 MIU multidose	10 MIU/mL	IM, SC	N/A
Pen 3 MIU/dose multidose	15 MIU/mL	SC	1.5, 3.0, 4.5
Pen 5 MIU/dose multidose	25 MIU/mL	SC	2.5, 5.0

NOTE: INTRON A Powder for Injection does not contain a preservative. The vial must be discarded after reconstitution and withdrawal of a single dose.

#### **Dose adjustment:**

• If severe adverse reactions develop, the dosage should be modified (50% reduction) or therapy should be temporarily withheld until the adverse reactions abate and then resume at 50% (1 MIU/m<sup>2</sup> TIW).

• If severe adverse reactions persist or recur following dosage adjustment, INTRON A should be permanently discontinued.

  INTRON A should be discontinued for progressive disease or failure to respond after six months of treatment.

#### Malignant Melanoma (see DOSAGE AND ADMINISTRATION, General)

INTRON A adjuvant treatment of malignant melanoma is given in two phases, induction and maintenance.

#### **Induction Recommended Dose:**

The recommended daily dose of INTRON A in induction is 20 million IU/m<sup>2</sup> as an intravenous infusion, over 20 minutes, 5 consecutive days per week, for 4 weeks (see Dose Adjustment below).

Dosage Forms for this Indication

Dosage Form	Concentration	Route
Powder 10 MIU	10 MIU/mL	IV
Powder 18 MIU	18 MIU/mL	· IV
Powder 50 MIU	50 MIU/mL	IV

NOTE: INTRON A Solution for Injection in vials or Multidose Pens is NOT recommended for intravenous administration and should not be used for the induction phase of malignant melanoma.

NOTE: INTRON A Powder for Injection does not contain a preservative. The vial must be discarded after reconstitution and withdrawal of a single dose.

#### Dose adjustment:

**NOTE**: Regular laboratory testing should be performed to monitor laboratory abnormalities for the purpose of dose modifications (see **PRECAUTIONS-Laboratory Tests**).

• INTRON A should be withheld for severe adverse reactions, including granulocyte counts >250mm³ but <500mm³ or SGPT/SGOT >5-10x upper limit of normal, until adverse reactions abate. INTRON A treatment should be restarted at 50% of the previous dose.

INTRON A should be permanently discontinued for:

Toxicity that does not abate after withholding INTRON A
 Severe adverse reactions which recur in patients receiving reduced doses of INTRON A

 Granulocyte count <250mm³ or SGPT/SGOT of >10x upper limit of normal

#### Maintenance Recommended Dose:

The recommended dose of INTRON A for maintenance is 10 million IU/m<sup>2</sup> as a subcutaneous injection three times per week for 48 weeks (see Dose adjustment below).

1136 Dosage Forms for this Indication

Dosage Form	Concentration	Route	Fixed Doses
Powder 10 MIU (single-dose)*	10 MIU/mL	SC	N/A
Powder 18 MIU (single-dose)**	18 MIU/mL	SC	N/A
Solution 10 MIU	10 MIU/mL	SC	N/A
Solution 18 MIU multidose	6 MIU/mL	SC	N/A
Solution 25 MIU multidose	10 MIU/mL	SC	N/A
Pen 3 MIU/dose Multidose*	15 MIU/mL	SC	1.5, 3.0, 4.5, 6.0
Pen 5 MIU/dose Multidose	25 MIU/mL	SC	7.5, 10.0
Pen 10 MIU/dose Multidose	50 MIU/mL	SC	10.0, 15.0, 20.0

\*\*Patients receiving full dose only

NOTE: INTRON A Powder for Injection does not contain a preservative. The vial must be discarded after reconstitution and withdrawal of a single dose. Dose adjustment:

**NOTE**: Regular laboratory testing should be performed to monitor laboratory abnormalities for the purpose of dose modifications (see **PRECAUTIONS-Laboratory Tests**).

• INTRON A should be withheld for severe adverse reactions, including granulocyte counts >250mm³ but <500mm³ or SGPT/SGOT >5-10x upper limit of normal, until adverse reactions abate. INTRON A treatment should be restarted at 50% of the previous dose.

<sup>\*</sup>Patients receiving 50% dose reduction only

1	1	53
1	1	54
1	1	55

1157 1158

1159 1160

## 1161

1163 1164

1167

1162

1165 1166

1168

1169

1170 1171

1172

1173 1174

1175 1176 1177

1178 1179

1180 1181 1182

1183 1184 1185

1186 1187

1188

1189 1190 1191

1192 1193 INTRON A should be permanently discontinued for:

- Toxicity that does not abate after withholding INTRON A
- o Severe adverse reactions which recur in patients receiving reduced doses of INTRON A
- o Granulocyte count <250mm³ or SGPT/SGOT of >10x upper limit of normal

#### Follicular Lymphoma (see DOSAGE and ADMINISTRATION, General)

Dose: The recommended dose of INTRON A for the treatment of follicular lymphoma is 5 million IU subcutaneously three times per week for up to 18 months in conjunction with anthracycline-containing chemotherapy regimen and following completion of the chemotherapy regimen.

Dosage Forms for this Indication

Dosage Form	Concentration	Route	Fixed Doses
Powder 10 MIU (single-dose)	10 MIU/mL	SC	N/A
Solution 10 MIU (single-dose)	10 MIU/mL	SC	N/A
Solution 18 MIU multidose	6 MIU/mL	SC	N/A
Solution 25 MIU multidose	10 MIU/mL	SC	N/A
Pen 5 MIU/dose multidose	25 MIU/mL	SC	2.5, 5.0
Pen 10 MIU/dose multidose	50 MIU/mL	SC	5.0

NOTE: INTRON A Powder for Injection does not contain a preservative. The vial must be discarded after reconstitution and withdrawal of a single dose.

#### Dose adjustment:

- Doses of myelosuppressive drugs were reduced by 25% from a full-dose CHOP regimen, and cycle length increased by 33% (eg, from 21 to 28 days) when alfa interferon was added to the regimen.
- Delay chemotherapy cycle if neutrophil count was <1500/mm<sup>3</sup> or platelet count was <75, 000/mm<sup>3</sup>.
- INTRON A should be permanently discontinued if SGOT exceeds >5x the upper limit of normal or serum creatinine >2.0 mg/dl (see WARNINGS).
- Administration of INTRON A therapy should be withheld for a neutrophil count <1000/mm<sup>3</sup>, or a platelet count <50,000/mm<sup>3</sup>.
- INTRON A dose should be reduced by 50% (2.5 MIU TIW) for a neutrophil count >1000/mm<sup>3</sup>, but <1500/mm<sup>3</sup>. The INTRON A dose may be reescalated to the starting dose (5 million IU TIW) after resolution of hematologic toxicity (ANC >1500/mm<sup>3</sup>).

### Condylomata Acuminata (see DOSAGE and ADMINISTRATION, General)

Dose: The recommended dose is 1.0 million IU per lesion in a maximum of 5 lesions in a single course. The lesions should be injected three times weekly on alternate days for 3 weeks. An additional course may be administered at 12-16 weeks.

Dosage Forms for this Indication

Dosage Form	Concentration	Route
Powder 10MIU (single-dose)	10 MIU/mL	<u>                                      </u>
Solution 10 MIU (single-dose)	10 MIU/mL	IL .
Solution 25 MIU multidose	10 MIU/mL	IL

NOTE: INTRON A Powder for Injection does not contain a preservative. The vial must be discarded after reconstitution and withdrawal of a single dose.

NOTE: Do not use the following formulations for this indication:

• the 18 million or 50 million IU Powder for Injection

the 18 million IU multidose INTRON A Solution for Injection

the Multidose Pens

Dose adjustment: None

Technique for Injection:

The injection should be administered intralesionally using a Tuberculin or similar syringe and a 25-to-30 gauge needle. The needle should be directed at the center of the base of the wart and at an angle almost parallel to the plane of the skin (approximately that in the commonly used PPD test). This will deliver the interferon to the dermal core of the lesion, infiltrating the lesion and causing a small wheal. Care should be taken not to go beneath the lesion too deeply; subcutaneous injection should be avoided, since this area is below the base of the lesion. Do not inject too superficially since this will result in possible leakage, infiltrating only the keratinized layer and not the dermal core.

# AIDS-Related Kaposi's Sarcoma (see DOSAGE and ADMINISTRATION, General)

**Dose**: The recommended dose of INTRON A for Kaposi's Sarcoma is 30 million IU/m²/dose administered subcutaneously or intramuscularly three times a week until disease progression or maximal response has been achieved after 16 weeks of treatment. Dose reduction is frequently required (see Dose adjustment below).

	Dosage Forms to	r this Indication
Dosage Form	Concentration	Route
Powder 50 MIU	50 MIU/mL	IM, SC

NOTE: INTRON A Solution for Injection either in vials or in Multidose Pens should NOT be used for AIDS-Related Kaposi's Sarcoma.

NOTE: INTRON A Powder for Injection does not contain a preservative. The vial must be discarded after reconstitution and withdrawal of a single dose.

Dose adjustment:

INTRON A dose should be reduced by 50% or withheld for severe adverse reactions.

• INTRON A may be resumed at a reduced dose if severe adverse reactions abate with interruption of dosing.

• INTRON A should be permanently discontinued if severe adverse reactions persist or if they recur in patients receiving a reduced dose.

#### Chronic Hepatitis C (see DOSAGE and ADMINISTRATION, General)

**Dose**: The recommended dose of INTRON A for the treatment of chronic hepatitis C is 3 million IU three times a week (TIW) administered subcutaneously or intramuscularly. In patients tolerating therapy with normalization of ALT at 16 weeks of treatment, INTRON A therapy should be extended to 18 to 24 months (72 to 96 weeks) at 3 million IU TIW to improve the sustained response rate (see **CLINICAL PHARMACOLOGY – Chronic Hepatitis C**). Patients who do not normalize their ALTs or have persistently high levels of HCV RNA after 16 weeks of therapy rarely achieve a sustained response with extension of treatment. Consideration should be given to discontinuing these patients from therapy.

When INTRON A is administered in combination with REBETOL, patients with impaired renal function and/or those over the age of 50 should be carefully monitored with respect to the development of anemia. See REBETOL package insert for dosing when used in combination with REBETOL for adults and pediatric patients.

**Dosage Forms for this Indication** 

Dosage Form	Concentration	Route	Fixed Doses
Solution 18 MIU multidose	6 MIU/mL	IM, SC	N/A
Pen 3 MIU/dose multidose	15 MIU/mL	SC	1.5, 3.0

**Dose adjustment**: If severe adverse reactions develop during INTRON A treatment, the dose should be modified (50% reduction) or therapy should be temporarily discontinued until the adverse reactions abate. If intolerance persists after dose adjustment, INTRON A therapy should be discontinued.

#### Chronic Hepatitis B Adults (see DOSAGE and ADMINISTRATION, General)

**Dose**: The recommended dose of INTRON A for the treatment of chronic hepatitis B is 30 to 35 million IU per week, administered subcutaneously or intramuscularly, either as 5 million IU daily (QD) or as 10 million IU three times a week (TIW) for 16 weeks.

Dosage Forms for this Indication

	Doougo i oimo ioi i		
Dosage Form	Concentration	Route	Fixed Doses
Powder 10 MIU (single-dose)	10 MIU/mL	IM, SC	N/A
Solution 10 MIU (single-dose)	10 MIU/mL	SC	N/A

Solution 25 MIU multidose	10 MIU/mL	IM, SC	N/A
Pen 5 MIU/dose multidose	25 MIU/mL	SC	2.5, 5.0, 10.0
Pen 10 MIU/dose multidose	50 MIU/mL	SC	5.0, 10.0

NOTE: INTRON A Powder for Injection does not contain a preservative. The vial must be discarded after reconstitution and withdrawal of a single dose.

### Chronic Hepatitis B Pediatrics (see DOSAGE and ADMINISTRATION, General)

**Dose:** The recommended dose of INTRON A for the treatment of chronic hepatitis B is 3 million IU/m<sup>2</sup> three times a week (TIW) for the first week of therapy followed by dose escalation to 6 million IU/m<sup>2</sup> TIW (maximum of 10 million IU TIW) administered subcutaneously for a total duration of 16 to 24 weeks.

**Dosage Forms for this Indication** 

	Becage i cime ici		
Dosage Form	Concentration	Route	Fixed Doses
Powder 10 MIU (single-dose)	10 MIU/mL	SC	N/A
Solution 10 MIU (single-dose)	10 MIU/mL	SC	N/A
Solution 25 MIU multidose	10 MIU/mL	SC	N/A
Pen 3 MIU/dose multidose	15 MIU/mL	SC	1.5, 3.0, 4.5, 6.0
Pen 5 MIU/dose multidose	25 MIU/mL	SC	2.5, 5.0, 7.5, 10.0
Pen 10 MII I/dose multidose	50 MIU/ml	SC	5.0. 10.0. 15.0. 20.0

NOTE: INTRON A Powder for Injection does not contain a preservative. The vial must be discarded after reconstitution and withdrawal of a single-dose.

**Dose adjustment**: If severe adverse reactions or laboratory abnormalities develop during INTRON A therapy, the dose should be modified (50% reduction) or discontinued if appropriate, until the adverse reactions abate. If intolerance persists after dose adjustment, INTRON A therapy should be discontinued.

For patients with decreases in white blood cell, granulocyte or platelet counts, the following guidelines for dose modification should be followed:

INTRON A Dose	White Blood Cell Count	Granulocyte Count	Platelet Count
Reduce 50%	<1.5 x 10 <sup>9</sup> /L	<0.75 x 10 <sup>9</sup> /L	<50 x 10 <sup>9</sup> /L
Permanently Discontinue	<1.0 x 10 <sup>9</sup> /L	<0.5 x 10 <sup>9</sup> /L	<25 x 10 <sup>9</sup> /L

INTRON A therapy was resumed at up to 100% of the initial dose when white blood cell, granulocyte, and/or platelet counts returned to normal or baseline values.

#### PREPARATION AND ADMINISTRATION

# Reconstitution of INTRON A Powder for Injection

The reconstituted solution is clear and colorless to light yellow. The INTRON A powder reconstituted with Sterile Water for Injection, USP is a single-use vial and does not contain a preservative. **DO NOT RE-ENTER VIAL AFTER** 

WITHDRAWING THE DOSE. DISCARD UNUSED PORTION (see DOSAGE and ADMINISTRATION). Once the dose from the single-dose vial has been withdrawn, the sterility of any remaining product can no longer be guaranteed. Pooling of unused portions of some medications has been linked to bacterial contamination and morbidity.

## 

## Intramuscular, Subcutaneous, or Intralesional Administration

#### 

Inject 1ml Diluent (Sterile Water for Injection, USP) for INTRON A into the INTRON A vial. Swirl gently to hasten complete dissolution of the powder. The appropriate INTRON A dose should then be withdrawn and injected intramuscularly, subcutaneously, or intralesionally (see **MEDICATION GUIDE** for detailed instructions).

#### 

Please refer to the **Medication Guide** for detailed, step-by-step instructions on how to inject the INTRON A dose. After preparation and administration of the INTRON A injection, it is essential to follow the procedure for proper disposal of syringes and needles (see **MEDICATION GUIDE** for detailed instructions).

#### 

Parenteral drug products should be inspected visually for particulate matter and discoloration prior to administration.

#### 

#### Intravenous Infusion

#### 

The infusion solution should be prepared immediately prior to use. Based on the desired dose, the appropriate vial strength(s) of INTRON A should be reconstituted with the diluent provided. Inject 1 mL Diluent (Sterile Water for Injection, USP) for INTRON A into the INTRON A vial. Swirl gently to hasten complete dissolution of the powder. The appropriate INTRON A dose should then be withdrawn and injected into a 100-mL bag of 0.9% Sodium Chloride Injection, USP. The final concentration of INTRON A should not be less than 10 million IU/100mL.

#### 

Please refer to the **Medication Guide** for detailed, step-by-step instructions on how to inject the INTRON A dose. After preparation and administration of INTRON A, it is essential to follow the procedure for proper disposal of syringes and needles.

#### 

# **INTRON A Solution for Injection in Vials**

#### 

INTRON A Solution for Injection is supplied in a single-use vial and two multidose vials. The solutions for injection do not require reconstitution prior to administration; the solution is clear and colorless.

#### 

The appropriate dose should be withdrawn from the vial and injected intramuscularly, subcutaneously, or intralesionally.

The single-use 10 million IU vial is supplied with B-D Safety-Lok\* syringes. The Safety-Lok\* syringe contains a plastic safety sleeve to be pulled over the needle after use. The syringe locks with an audible click when the green stripe on the safety sleeve covers the red stripe on the needle. The B-D Safety-Lok\* syringes provided with the 10 MIU Solution for Injection cannot be used for IM injections.

# INTRON A Solution for Injection is not recommended for intravenous administration.

### Solution for Injection in Multidose Pens

The INTRON A Solution for Injection Multidose Pens are designed to deliver 3-12 doses depending on the individual dose using a simple dial mechanism and are for subcutaneous injections only. Only the needles provided in the packaging should be used for the INTRON A Solution for Injection Multidose Pen. A new needle is to be used each time a dose is delivered using the pen. To avoid the possible transmission of disease, each INTRON A Solution for Injection Multidose Pen is for single patient use only.

Please refer to the **Medication Guide** for detailed, step-by-step instructions on how to inject the INTRON A dose. After preparation and administration of INTRON A, it is essential to follow the procedure for proper disposal of syringes and needles.

#### **HOW SUPPLIED**

### **INTRON A Powder for Injection**

INTRON A Powder for Injection, 10 million IU per vial and Diluent for INTRON A (Sterile Water for Injection, USP) 1 mL per vial; boxes containing 1 INTRON A vial and 1 vial of INTRON A Diluent (NDC 0085-0571-02).

 INTRON A Powder for Injection, 18 million IU per vial and Diluent for INTRON A (Sterile Water for Injection, USP) 1 mL per vial; boxes containing 1 vial of INTRON A and one vial of INTRON A Diluent (NDC 0085-1110-01).

 INTRON A Powder for Injection, 50 million IU per vial and Diluent for INTRON A (Sterile Water for Injection, USP) 1 mL per vial; boxes containing 1 INTRON A vial and 1 vial of INTRON A Diluent (NDC 0085-0539-01).

## INTRON A Solution for Injection in Multidose Pens

 INTRON A Solution for Injection, 6 doses of 3 million IU (18 million IU) multidose pen (22.5 million IU per 1.5 mL per pen); boxes containing 1 INTRON A multidose pen, six disposable needles and alcohol swabs (NDC 0085-1242-01).

INTRON A Solution for Injection, 6 doses of 5 million IU (30 million IU) multidose pen (37.5 million IU per 1.5 mL per pen); boxes containing 1 INTRON A multidose pen, six disposable needles and alcohol swabs (NDC 0085-1235-01).

INTRON A Solution for Injection, 6 doses of 10 million IU (60 million IU) multidose pen (75 million IU per 1.5 mL per pen); boxes containing 1 INTRON A multidose pen, six disposable needles and alcohol swabs (NDC 0085-1254-01).

1405							
1406	INTRON A Solution for Injection in Vials						
1407 1408 1409	INTRON A Solution for Injection, 18 million IU multidose vial (22.8 million IU per 3.8 mL per vial); boxes containing 1 vial of INTRON A Solution for						
1410	Injection (NDC 0085-1168-01).						
1411 1412 1413	INTRON A Solution for Injection, 25 million IU multidose vial (32 million IU per 3.2 mL per vial); boxes containing 1 vial of INTRON A Solution for Injection (NDC 0085-1133-01).						
1413	0000-1135-01).						
1415	Storage						
1416							
1417							
1418	INTRON A Powder for Injection/Reconstitution						
1419	Intron A Powder for Injection should be stored at 2° to 8°C (36° to 46°F)						
1420 1421	After reconstitution, the solution should be used immediately, but may be stored up to 24 hours at 2° to 8°C (36° to 46°F).						
1422							
1423	INTRON A Solution for Injection in Vials						
1424 1425	Intron A Solution for Injection in Vials should be stored at 2° to 8°C (36° to 46°F).						
1426							
1427	<ul> <li>INTRON A Solution for Injection in Multidose Pens</li> </ul>						
1428 1429	Intron A Solution for Injection in Multidose Pens should be stored at 2° to 8°C (36° to 46°F).						
1430							
1431							
1432	Schering Corporation						
1433	Kenilworth, NJ 07033 USA						
1434							
1435	Rev. 7/07 B-XXXXXXXXT						
1436	Copyright <sup>©</sup> 1986, 1999, 2002 Schering Corporation. All rights reserved.						
1437	*Safety-Lok is a registered trademark of Becton Dickinson and Company.						

1438	Refe	erences

- 1439 1. Smalley R, et al. *N Engl J Med.* 1992;327:1336-1341.
- 1440 2. Aviles A, et al. *Leukemia and Lymphoma*. 1996;20:495-499.
- 1441 3. Unterhalt M, et al. *Blood*. 1996;88:(10 Suppl 1):1744A.
- 1442 4. Schiller J, et al. *J.Biol Response Mod.* 1989;8:252-261.
- 1443 5. Poynard T, et al. *N Engl J Med.* 1995;332:(22)1457-1462.
- 1444 6. Lin R, et al. *J Hepatol*. 1995;23:487-496.
- 1445 7. Perrillo R, et al. N Engl J Med. 1990;323:295-301.
- 1446 8. Perez V, et al. *J Hepatol.* 1990;11:S113-S117.
- 1447 9. Knodell R, et al. *Hepatology*. 1981;1:431-435.
- 1448 10. Perrillo R, et al. Ann Intern Med. 1991;115:113-115.
- 1449 11. Renault P, et al. Arch Intern Med. 1987;147:1577-1580.
- 1450 12. Kauppila A, et al. *Int J Cancer*. 1982;29:291-294.

071207.med guide powder final draft-F-XXXXXXXX

# **MEDICATION GUIDE**

# INTRON® A

(Interferon alfa-2b, recombinant)

Including appendix with instructions for using INTRON® A Powder for Injection

Read this Medication Guide carefully before you start to take INTRON® A (In-tron aye) for Injection alone or INTRON® A in combination with REBETOL® (REB-ehtole) (ribavirin, USP) Capsules. Read the Medication Guide each time you refill your prescription because there may be new information. The information in this Medication Guide does not take the place of talking with your healthcare provider.

If you are taking INTRON® A and REBETOL® combination therapy, also read the medication guide for REBETOL® (ribavirin, USP) Capsules.

#### What is the most important information I should know about INTRON® A?

INTRON® A is a treatment for some people who have hairy cell leukemia, malignant melanoma, follicular lymphoma, AIDS-related Kaposi's sarcoma, chronic hepatitis B, chronic hepatitis C and condylomata acuminata. If you have chronic hepatitis C, your healthcare provider may prescribe INTRON® A in combination with REBETOL®. INTRON® A used by itself or with REBETOL® can help you, but can also have serious side effects and may cause death in rare cases. Before starting treatment, you should talk to your healthcare provider about the possible benefits and possible side effects of INTRON® A alone or in combination with REBETOL®, to decide if this treatment is right for you. While taking INTRON® A alone or in combination with REBETOL®, you need to see a healthcare provider regularly for medical examinations and lab tests to make sure the treatment is working and to check for side effects.

# You should call your healthcare provider immediately if you develop any of these conditions while taking INTRON® A:

- You become pregnant or if you are a male and your female partner becomes pregnant
- New or worsening mental health problems such as thoughts about hurting or
   killing yourself or others
  - Decreased vision
  - Trouble breathing or chest pain
  - Severe stomach or lower back pain
  - Bloody diarrhea or bloody bowel movements
- 46 High fever
  - Easy bruising or bleeding

The most serious possible side effects of INTRON® A include:

RISK TO PREGNANCY. Combination INTRON® A and REBETOL® therapy can cause death, serious birth defects or other harm to your unborn child. If you are pregnant, you or your male partner must not take INTRON® A and REBETOL® combination therapy. You must not become pregnant while either you or your partner are taking the combination of INTRON® A and REBETOL® and for 6 months after you stop taking the combination. If you are a woman of childbearing age you must have negative pregnancy tests immediately before starting treatment, during treatment and for 6 months after you have stopped treatment. You should use two forms of birth control during and for 6 months after, you have stopped treatment. If you are a man taking INTRON® A/REBETOL® combination therapy, one of the two forms of birth controls should be a condom. You must use birth control even if you believe that you are not fertile or that your fertility is low. You should talk to your healthcare provider about birth control for you and your partner. If you or your partner becomes pregnant while either of you is being treated or within 6 months of stopping treatment tell your healthcare provider right away. There is a Ribavirin Pregnancy Registry that collects information about pregnancy outcomes in female patients and female partners of male patients exposed to ribavirin. You or your healthcare provider are encouraged to contact the Registry at 1-800-593-2214.

 Mental health problems and suicide. INTRON® A may cause patients to develop mood or behavioral problems. These can include irritability (getting easily upset) and depression (feeling low, feeling bad about yourself, or feeling hopeless). Some patients may have aggressive behavior. Former drug addicts may fall back into drug addiction or overdose. Some patients think about hurting or killing themselves or other people. Some patients have killed themselves (suicide) or hurt themselves or others. You must tell your healthcare provider if you are being treated for a mental illness or had treatment in the past for any mental illness, including depression and suicidal behavior. You should also tell your healthcare provider if you have ever been addicted to drugs or alcohol.

**Eye problems.** If you notice any changes in your eyesight such as difficulty seeing, it could mean that your eyes are being affected, so you should call your healthcare provider right away.

**Heart problems**. Some patients taking INTRON® A may develop problems with their heart, including low blood pressure, fast heart rate, and very rarely, heart attacks. Tell your healthcare provider if you have had any heart problems in the past.

**Blood problems.** INTRON® A commonly lowers two types of blood cells (white blood cells and platelets). In some patients, these blood counts may fall to dangerously low levels. If your blood cell counts become very low, you could get infections or have bleeding problems.

If you are taking INTRON® A and REBETOL® combination therapy, REBETOL® can cause a drop in your number of red blood cells (anemia). A very low red blood cell count can be dangerous especially if you have heart or breathing problems. For other possible side effects of INTRON® A. see "What are the possible side effects of INTRON® A?" in this Medication Guide.

#### What is INTRON® A?

103 104 105

106

The INTRON® A product contains a man-made protein called interferon. Interferon is a protein that is part of the body's Immune system that "interferes" with the growth of viruses or cancer cells.

107 108 109

It is not known if INTRON® A or INTRON® A/REBETOL® combination therapy can cure hepatitis B or C (permanently eliminate the virus) or if it can prevent liver failure or liver cancer that is caused by hepatitis B or C infection.

111112113

110

It is also not known if INTRON® A or INTRON® A/REBETOL® combination therapy will prevent one infected person from infecting another person with hepatitis B or C.

114115

#### Who should not take INTRON® A?

116117

Do not take the INTRON® A alone or in combination with REBETOL® if you:

118119120

124

125

126

127

128

are pregnant, planning to get pregnant, or breast-feeding.

are a male patient on combination therapy and have a female sexual partner who
 is pregnant or plans to become pregnant while you are being treated with
 REBETOL® or during the 6 months after your treatment has ended.

- have autoimmune hepatitis (hepatitis caused by your immune system attacking your liver) or unstable liver disease (yellowing of the skin and eyes, swelling of the abdomen).
  - had an allergic reaction to another alpha interferon or ribavirin or are allergic to any of the ingredients in INTRON® A or REBETOL®.

129 130

131

132

If you have any of the following conditions or serious medical problems, tell your healthcare provider before taking INTRON® A alone or in combination with REBETOL®:

- 133 depression or anxiety
- 134 eye problems
- 135 sleep problems
- 136 high blood pressure
- previous heart attack, or other heart problems
- liver problems (other than hepatitis B or C)
- any kind of autoimmune disease (where the body's immune system attacks the body's own cells), such as psoriasis, sarcoidosis, systemic lupus erythematosus, rheumatoid arthritis
- thyroid problems
- 143 diabetes
- colitis (inflammation of the bowels)
- 145 cancer
- hepatitis B or C infection
- HIV infection (the virus that causes AIDS)
- 148 kidney problems
- 149 bleeding problems

150 • alcoholism

- 151 drug abuse or addiction
  - body organ transplant and are taking medicine that keeps your body from rejecting your transplant (suppresses your immune system).
    - high blood triglycerides (fat particles normally found in your blood)

## How should I take INTRON® A?

To get the most benefit from this medicine, it is important that you take INTRON® A exactly as your healthcare provider tells you. Your healthcare provider will decide your dose of INTRON® A and how often you will take it. Do not take more than your prescribed dose. INTRON® A is given as an injection either under the skin (subcutaneous) or into a muscle (intramuscular). You should be completely comfortable with how to prepare and measure your dose of INTRON® A and how to inject yourself before you use INTRON® A for the first time. Your healthcare provider will train you on how to use and inject INTRON® A properly.

INTRON® A comes in different strengths and different forms (a powder in a vial, a solution in a vial and a multidose pen). Your healthcare provider will determine which form is best for you. The instructions for giving a dose of INTRON® A are at the end of this leaflet.

If you miss a dose of INTRON® A, take the missed dose as soon as possible during the same day or the next day, then continue on your regular dosing schedule. If several days go by after you miss a dose, check with your healthcare provider to see what to do. **Do not double your next dose** or take more than your prescribed dose without talking to your healthcare provider. Call your healthcare provider right away if you take more than your prescribed dose. Your healthcare provider may wish to examine you more closely and take blood for testing.

If you are taking INTRON® A in combination with REBETOL®, you should also read the Medication Guide for REBETOL® (ribavirin, USP) for more information about side effects and how to take REBETOL®. REBETOL® capsules should be taken twice a day with food. Taking REBETOL® with food helps your body take up more of the medicine. Taking REBETOL® at the same time of day every day will help keep the amount of medicine in your body at a steady level. This can help your healthcare provider decide how your treatment is working and how to change the number of REBETOL® capsules you take if you have side effects. If you miss a dose of REBETOL®, take the missed dose as soon as possible during the same day. If an entire day has passed, check with your healthcare provider about what to do. Do not double your next dose.

You must see your healthcare provider on a regular basis for blood tests so your healthcare provider can check how the treatment is working for you and to check for side effects.

Tell your healthcare provider if you are taking or planning to take other prescription or non-prescription medicines, including vitamin and mineral supplements and herbal medicines.

#### What should I avoid while taking INTRON® A?

Avoid becoming pregnant while taking the INTRON® A. INTRON® A alone and INTRON® A taken in combination with REBETOL® may harm your unborn child or cause you to lose your baby (miscarry). If you or your partner becomes pregnant during treatment or during the 6 months after treatment with INTRON® A/REBETOL® combination therapy, immediately report the pregnancy to your healthcare provider. Your healthcare provider will make decisions about your treatment. Your healthcare provider should call 1-800-593-2214. Your healthcare provider will be asked to give follow-up information about the pregnancy.

Do not breast-feed your baby while taking INTRON® A.

#### What are the possible side effects of INTRON® A?

Possible, serious side effects include:

• Risk to pregnancy, mental health problems, including suicide, blood problems, heart problems and eye problems. see "What is the most important information I should know about INTRON® A?"

• Other body organ problems. Certain symptoms like severe pain in the middle of your body, nausea, and vomiting may mean that your liver or pancreas is being damaged. A few patients have lung problems such as pneumonia (inflammation of the lung tissue), and inflammation of the kidney. If you are short of breath, coughing or have severe stomach or back pains or a fever, you should call your healthcare provider right away.

• Thyroid problems. Some patients develop changes in the function of their thyroid. Symptoms of thyroid changes include the inability to concentrate, feeling cold or hot all the time, a change in your weight and changes to your skin.

• New or worsening autoimmune disease. Some patients taking INTRON® A develop autoimmune diseases (a condition where the body's immune cells attack other cells or organs in the body), including rheumatoid arthritis, systemic lupus erythematosus, sarcoidosis, and psoriasis. In some patients who already have an autoimmune disease, the disease may worsen while on INTRON® A.

Common but less serious side effects include:

• Flu-like symptoms. Most patients who take INTRON® A have "flu-like" symptoms (headache, muscle aches, tiredness, and fever) that usually lessen after the first few weeks of therapy. You can reduce some of these symptoms by injecting your INTRON® A dose at bedtime. Over-the-counter pain and fever medications can be used to prevent or reduce the fever and headache. If your fever does not go away you should tell your healthcare provider.

• Extreme fatigue (tiredness). Many patients become extremely tired while on INTRON® A.

• Appetite problems. Nausea, loss of appetite, and weight loss, occur commonly.

 • **Blood sugar problems**. Some patients develop problems with the way their body controls their blood sugar and may develop high blood sugar or diabetes.

- Skin reactions. Redness, swelling, and itching are common at the site of 245 injection. If after several days these symptoms do not disappear, contact your 246 healthcare provider. You may get a rash during therapy. If this occurs, your 247 healthcare provider may recommend medicine to treat the rash. 248
  - Hair thinning. Hair thinning is common during INTRON® A treatment. Hair loss stops and hair growth returns after therapy is stopped.

251 These are not all the side effects of INTRON® A or INTRON® A/REBETOL® 252 combination therapy. Your healthcare provider can give you a more complete list. 253

254 255

249

250

### General advice about prescription medicines

Medicines are sometimes prescribed for purposes other than those listed in a 256 Medication Guide. If you have any concerns about the INTRON® A product, ask 257 healthcare provider. Your health care provider can give you additional information 258 about INTRON® A. Do not use INTRON® A for a condition for which it was not 259 prescribed. Do not share this medication with other people.

260 261

This Medication Guide has been approved by the U.S. Food and Drug 262 263 Administration.

264

Manufactured by: Schering Corporation Kenilworth, NJ 07033 USA

265 266

Issued: July 2007 267

268

\*Safety-Lok is a trademark of Becton Dickinson and Company 269

270

- 271 Copyright © 1996, 2001, Schering Corporation.
- All rights reserved. 272

Rev. 2/04 273

**B-XXXXXXXX** 

274

275

# Medication Guide Appendix: Instructions for Preparing and Giving a Dose of **INTRON® A Powder for Injection**

276 277 278

279

INTRON® A medication has been supplied to you as a powder form that requires you to add the supplied liquid (DILUENT) to the powder. The liquid (DILUENT) is supplied to you in a vial.

280 281 282

283

284

285

The INTRON® A Powder for Injection may be supplied to you in 10 million IU, 18 million IU, or 50 million IU vials. These packages contain 1 vial of INTRON® A powder and 1 vial of DILUENT (Sterile Water for Injection, USP). Syringes are not supplied to you. Talk to your healthcare provider about what syringes you should use

286 287 288

# Storing INTRON® A Powder for Injection

Before and after reconstitution, INTRON® A Powder for Injection should be stored in 289 the refrigerator between 2° and 8°C (36° and 46°F). DO NOT FREEZE. 290

NOTE: INTRON® A Powder for Injection does not contain a preservative. The vial must be discarded after reconstitution and withdrawal of a single dose.

# Preparing a Dose of INTRON® A Powder for Injection

1. Find a well lit, clean, flat working surface such as a table. Collect the supplies you will need for an injection: 

A vial of INTRON® A powder

 A vial of DILUENT (Sterile Water for Injection, USP) A single-use, disposable syringe, as prescribed by your healthcare provider

A cotton ball or gauze

 Two Alcohol swabs • A puncture-proof disposable container

2. Before removing the vials from the carton, check the expiration date printed on the carton to make sure that the expiration date has not passed. Do not use if the expiration date has passed.

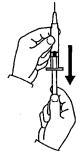
3. Wash your hands with soap and warm water. It is important to keep your work area, your hands and injection site clean to minimize the risk of infection.

4. Gently warm the DILUENT vial by slowly rolling the vial in the palms of your hands for one minute.

5. Remove the protective caps from both vials (INTRON® A powder and the supplied DILUENT). Clean the rubber stopper on the top of each vial with an alcohol swab.

6. Open the syringe package and remove the syringe.

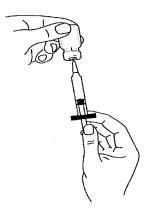
 7. Remove the needle cover from the syringe. Fill the syringe with air by pulling the plunger back to the mark on the syringe that matches the dose prescribed by your healthcare provider.



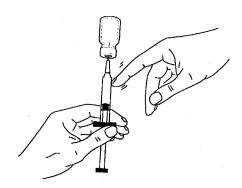
> 8. Hold the DILUENT vial on your flat working surface without touching the cleaned rubber stopper with your hands.

9. Insert the needle straight down through the middle of the rubber stopper of the vial containing the DILUENT. Slowly inject all the air from the syringe into the air space above the DILUENT.

10. Keep the needle in the vial and turn the vial upside down. Make sure the tip of the needle is in the DILUENT. Slowly pull the plunger back to fill the syringe with DILUENT to the number (mL or cc) that your healthcare provider instructed you to use.



11. With the needle still inserted in the vial, check the syringe for air bubbles. If there are any air bubbles, gently tap the syringe with your finger until the air bubbles rise to the top of the syringe. Slowly push the plunger up to remove the air bubbles. If you push DILUENT back into the vial, slowly pull back on the plunger to again draw the correct amount of DILUENT back into the syringe.



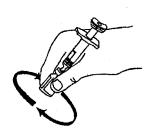
12. Remove the needle from the vial. Do not let the syringe touch anything.

 13. Without touching the cleaned rubber stopper, insert the needle through the middle of the rubber stopper and gently place the needle tip, at an angle, against the side of the INTRON® A powder vial.

 14. Slowly push the plunger down to inject the DILUENT. The stream of liquid should run down the sides of the glass vial. **DO NOT INJECT THE DILUENT DIRECTLY AT THE WHITE POWDER**.

15. Do not remove the needle from the vial.

16. To dissolve the white powder, gently swirl the INTRON® A vial in a circular motion until the powder is completely dissolved. **DO NOT SHAKE**. If the solution is foamy, wait a few minutes until the bubbles have settled before withdrawing your dose from the vial.



17. Check the solution inside the vial of the INTRON® A. The solution should be clear and colorless to light yellow, without particles. Do not use the INTRON® A

408

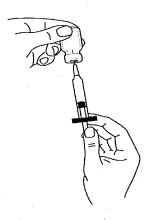
409

410 411

412

if the medicine is cloudy, has particles or is any color besides clear and colorless to light yellow.

18. With the needle in the vial, turn the vial upside down. Make sure the tip of the needle is in the INTRON® A solution. Slowly pull the plunger back to fill the syringe with the INTRON® A solution to the number (mL or cc) that your healthcare provider has prescribed.



413

414 415

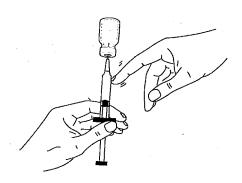
416

417

19. With the needle still inserted in the vial, check the syringe for air bubbles. If there are any air bubbles, gently tap the syringe with your finger until the air bubbles 418 rise to the top of the syringe. 419

420

421



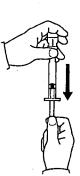
423 424

20. Slowly push the plunger up to remove the air bubbles. If you push solution back into the vial, slowly pull back on the plunger again to draw the correct amount of INTRON® A solution back into the syringe.

426 427 428

425

21. Do not remove the needle from the vial. Lay the vial and syringe on its side on your flat work surface until you are ready to inject the INTRON® A solution.



## Choosing an Injection site

Based on your treatment, your health care provider will tell you if you should inject a dose of INTRON® A subcutaneously (under the skin) or intramuscularly (into the muscle). If it is too difficult for you to inject, ask someone who has been trained to give injections to help you.

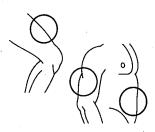
#### FOR SUBCUTANEOUS INJECTION

**FOF** 450 The

The best sites for injection are areas on your body with a layer of fat between skin and muscle such as:

the front of your middle thighs

 the outer area of your upper armsthe abdomen, except around the navel



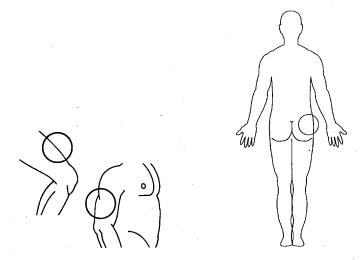
#### FOR INTRAMUSCULAR INJECTION

The best sites for injection into your muscle are:

the front of the middle thighs

the upper arms

the upper outer areas of the buttocks



You should use a different site each time you inject INTRON® A to avoid soreness at any one site. Do not inject INTRON® A into an area where the skin is irritated, red, bruised, infected or has scars, stretch marks or lumps.

## Injecting the Dose of INTRON® A

1. Clean the injection site with a new alcohol swab.

2. Pick up the vial and syringe from your flat work surface. Remove the syringe and needle from the vial. Hold the syringe in the hand that you will use to inject INTRON® A. Do not touch the needle or allow it to touch the work surface. If you are using a Safety-Lok\* syringe, make sure the safety sleeve is pushed against the syringe flange so that the needle is fully exposed.

3. With your free hand, pinch a fold of the skin at the cleaned injection site.

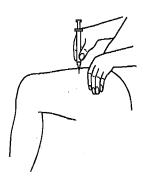
# FOR SUBCUTANEOUS INJECTION:

 4a Hold the syringe (like a pencil) at a **45-degree angle** to the skin. With a quick "dart-like" motion push the needle into the skin.



# **FOR INTRAMUSCULAR INJECTION:**

4b. Hold the syringe (like a pencil) at a **90-degree angle** to the skin. With a quick "dart-like" motion, push the needle into the muscle.



5. After the needle is in, remove the hand used to pinch the skin and use it to hold the syringe barrel. Pull the plunger back slightly. If blood comes into the syringe, the needle has entered a blood vessel. Do not inject INTRON® A. Withdraw the needle and discard the syringe in the puncture-proof container. See "How should I dispose of materials used to inject INTRON® A?" Prepare a new dose of INTRON® A using a new INTRON® A Powder for Injection vial and prepare a new injection site.

6. If no blood is present in the syringe, inject the medicine by gently pushing the plunger all the way down until the syringe is empty.

7. When the syringe is empty, pull the needle out of the skin and place a cotton ball or gauze over the injection site and press for several seconds. Do not massage the injection site. If there is bleeding, cover the injection site with a bandage.

8. Dispose of syringe and needle. See "How should I dispose of materials used to inject INTRON® A?"

9. It is important to check your injection site approximately two hours after your injection for redness, swelling, or tenderness. These are signs of inflammation that you may need to talk to your healthcare provider about if they do not go away.

# How should I dispose of materials used to inject INTRON® A?

There may be special state and local laws for disposal of used needles and syringes. Your healthcare provider should provide you with instructions on how to properly dispose of your used syringes and needles. Always follow those instructions. The instructions below should be used as a general guide for proper disposal.

• The needles and syringes should never be reused.

 Place all used needles and syringes in a puncture-proof disposable container that is available through your pharmacy or healthcare provider. You may also

541 542 543 544 545	<ul> <li>use a hard plastic container with a screw-on cap (like a laundry detergent container).</li> <li>DO NOT use glass or clear plastic containers for disposal of needles and syringes.</li> </ul>
546 547 548 549 550 551	The container should be clearly labeled as "USED SYRINGES AND NEEDLES." When the container is about two-thirds full, tighten the lid. Tape the cap or lid to make sure it does not come off. Dispose of the container as instructed by your healthcare provider. DO NOT throw the container in your household trash. DO NOT recycle.  • Always keep the container out of reach of children

071207.med guide solution final draftF-XXXXXXXX

1 2 3

6. 

# **MEDICATION GUIDE**

# INTRON® A

(Interferon alfa-2b, recombinant)

### Including appendix with instructions for using INTRON A Solution for Injection

Read this Medication Guide carefully before you start to take INTRON A (In-tron aye) for Injection alone or INTRON A in combination with REBETOL (REB-eh-tole) (ribavirin, USP) Capsules. Read the Medication Guide each time you refill your prescription because there may be new information. The information in this Medication Guide does not take the place of talking with your healthcare provider.

If you are taking INTRON A and REBETOL combination therapy, also read the medication guide for REBETOL (ribavirin, USP) Capsules.

#### What is the most important information I should know about INTRON A?

INTRON A is a treatment for some people who have hairy cell leukemia, malignant melanoma, follicular lymphoma, AIDS-related Kaposi's sarcoma, chronic hepatitis B, chronic hepatitis C and condylomata acuminata. If you have chronic hepatitis C, your healthcare provider may prescribe INTRON A in combination with REBETOL. INTRON A used by itself or with REBETOL can help you, but can also have serious side effects and may cause death in rare cases. Before starting treatment, you should talk to your healthcare provider about the possible benefits and possible side effects of INTRON A alone or in combination with REBETOL, to decide if this treatment is right for you. While taking INTRON A alone or in combination with REBETOL, you need to see a healthcare provider regularly for medical examinations and lab tests to make sure the treatment is working and to check for side effects.

# You should call your healthcare provider immediately if you develop any of these conditions while taking INTRON A:

- You become pregnant or if you are a male and your female partner becomes pregnant
- New or worsening mental health problems such as thoughts about hurting or
   killing yourself or others
- 40 Decreased vision
  - Trouble breathing or chest pain
  - Severe stomach or lower back pain
- Bloody diarrhea or bloody bowel movements
  - High fever
    - Easy bruising or bleeding

The most serious possible side effects of INTRON A include:

RISK TO PREGNANCY. Combination INTRON A and REBETOL therapy can cause death, serious birth defects or other harm to your unborn child. If you are pregnant, you or your male partner must not take INTRON A and REBETOL combination therapy. You must not become pregnant while either you or your partner are taking the combination of INTRON A and REBETOL and for 6 months after you stop taking the combination. If you are a woman of childbearing age you must have negative pregnancy tests immediately before starting treatment, during treatment and for 6 months after you have stopped treatment. You should use two forms of birth control during and for 6 months after you have stopped treatment. If you are a man taking INTRON A/REBETOL combination therapy, one of the two forms of birth controls should be a condom. You must use birth control even if you believe that you are not fertile or that your fertility is low. You should talk to your healthcare provider about birth control for you and your partner. If you or your partner becomes pregnant while either of you is being treated or within 6 months of stopping treatment tell your healthcare provider right away. There is a Ribavirin Pregnancy Registry that collects information about pregnancy outcomes in female patients and female partners of male patients exposed to ribavirin. You or your healthcare provider are encouraged to contact the Registry at 1-800-593-2214.

Mental health problems and suicide. INTRON A may cause patients to develop mood or behavioral problems. These can include irritability (getting easily upset) and depression (feeling low, feeling bad about yourself, or feeling hopeless). Some patients may have aggressive behavior. Former drug addicts may fall back into drug addiction or overdose. Some patients think about hurting or killing themselves or other people. Some patients have killed themselves (suicide) or hurt themselves or others. You must tell your healthcare provider if you are being treated for a mental illness or had treatment in the past for any mental illness, including depression and suicidal behavior. You should also tell your healthcare provider if you have ever

79 been addicted to drugs or alcohol.80

**Eye problems.** If you notice any changes in your eyesight such as difficulty seeing, it could mean that your eyes are being affected, so you should call your healthcare provider right away.

**Heart problems**. Some patients taking INTRON A may develop problems with their heart, including low blood pressure, fast heart rate, and very rarely, heart attacks. Tell your healthcare provider if you have had any heart problems in the past.

**Blood problems.** INTRON A commonly lowers two types of blood cells (white blood cells and platelets). In some patients, these blood counts may fall to dangerously low levels. If your blood cell counts become very low, you could get infections or have bleeding problems.

If you are taking INTRON A and REBETOL combination therapy, REBETOL can cause a drop in your number of red blood cells (anemia). A very low red blood cell count can be dangerous especially if you have heart or breathing problems.

97 For other possible side effects of INTRON A. see "What are the possible side effects of INTRON A?" in this Medication Guide.

#### What is INTRON A?

99 100 101

102

The INTRON A product contains a man-made protein called interferon. Interferon is a protein that is part of the body's Immune system that "interferes" with the growth of viruses or cancer cells.

103 104 105

It is not known if INTRON A or INTRON A/REBETOL combination therapy can cure hepatitis B or C (permanently eliminate the virus) or if it can prevent liver failure or liver cancer that is caused by hepatitis B or C infection.

107 108 109

106

It is also not known if INTRON A or INTRON A/REBETOL combination therapy will prevent one infected person from infecting another person with hepatitis B or C.

110111112

#### Who should not take INTRON A?

113 114

Do not take the INTRON A alone or in combination with REBETOL if you:

115116

are pregnant, planning to get pregnant, or breast-feeding.

are a male patient on combination therapy and have a female sexual partner who
 is pregnant or plans to become pregnant while you are being treated with
 REBETOL or during the 6 months after your treatment has ended.

- have autoimmune hepatitis (hepatitis caused by your immune system attacking your liver) or unstable liver disease (yellowing of the skin and eyes, swelling of the abdomen).
  - had an allergic reaction to another alpha interferon or ribavirin or are allergic to any of the ingredients in INTRON A or REBETOL.

124 125 126

127

128

123

If you have any of the following conditions or serious medical problems, tell your healthcare provider before taking INTRON A alone or in combination with REBETOL:

- 129 depression or anxiety
- 130 eye problems
- 131 sleep problems
- 132 high blood pressure
- previous heart attack, or other heart problems
- liver problems (other than hepatitis B or C)
- any kind of autoimmune disease (where the body's immune system attacks the body's own cells), such as psoriasis, sarcoidosis, systemic lupus erythematosus, rheumatoid arthritis
- 138 thyroid problems
- 139 diabetes
- colitis (inflammation of the bowels)
- 141 cancer
- hepatitis B or C infection
- HIV infection (the virus that causes AIDS)
- kidney problems
- 145 bleeding problems

alcoholism 146

148

149

150 151 152

153 154

155 156

157 158

159

160

163

164

165

166

167 168

169

170

171 172

173 174

175 176

177

178 179

180 181

182

183 184

191

192

193

- 147 drug abuse or addiction
  - body organ transplant and are taking medicine that keeps your body from rejecting your transplant (suppresses your immune system).
  - high blood triglycerides (fat particles normally found in your blood)

#### How should I take INTRON A?

To get the most benefit from this medicine, it is important that you take INTRON A exactly as your healthcare provider tells you. Your healthcare provider will decide your dose of INTRON A and how often you will take it. Do not take more than your prescribed dose. INTRON A is given as an injection either under the skin (subcutaneous) or into a muscle (intramuscular). You should be completely comfortable with how to prepare and measure your dose of INTRON A and how to inject yourself before you use INTRON A for the first time. Your healthcare provider

161 will train you on how to use and inject INTRON A properly. 162

> INTRON A comes in different strengths and different forms (a powder in a vial, a solution in a vial and a multidose pen). Your healthcare provider will determine which form is best for you. The instructions for giving a dose of INTRON A are at the end of this leaflet.

> If you miss a dose of INTRON A, take the missed dose as soon as possible during the same day or the next day, then continue on your regular dosing schedule. If several days go by after you miss a dose, check with your healthcare provider to see what to do. Do not double your next dose or take more than your prescribed dose without talking to your healthcare provider. Call your healthcare provider right away if you take more than your prescribed dose. Your healthcare provider may wish to examine you more closely and take blood for testing.

> If you are taking INTRON A in combination with REBETOL, you should also read the Medication Guide for REBETOL (ribavirin, USP) for more information about side effects and how to take REBETOL. REBETOL capsules should be taken twice a day with food. Taking REBETOL with food helps your body take up more of the medicine. Taking REBETOL at the same time of day every day will help keep the amount of medicine in your body at a steady level. This can help your healthcare provider decide how your treatment is working and how to change the number of REBETOL capsules you take if you have side effects. If you miss a dose of REBETOL, take the missed dose as soon as possible during the same day. If an entire day has passed, check with your healthcare provider about what to do. Do not double vour next dose.

185 186 187 You must see your healthcare provider on a regular basis for blood tests so your

188 healthcare provider can check how the treatment is working for you and to check for 189 side effects. 190

Tell your healthcare provider if you are taking or planning to take other prescription or non-prescription medicines, including vitamin and mineral supplements and herbal medicines.

#### What should I avoid while taking INTRON A?

• Avoid becoming pregnant while taking INTRON A. INTRON A alone and INTRON A taken in combination with REBETOL may harm your unborn child or cause you to lose your baby (miscarry). If you or your partner becomes pregnant during treatment or during the 6 months after treatment with INTRON A/REBETOL combination therapy, immediately report the pregnancy to your healthcare provider. Your healthcare provider will make decisions about your treatment. Your healthcare provider should call 1-800-593-2214. Your healthcare provider will be asked to give follow-up information about the pregnancy.

• Do not breast-feed your baby while taking INTRON A.

## What are the possible side effects of INTRON A?

Possible, serious side effects include:

- Risk to pregnancy, mental health problems, including suicide, blood problems, heart problems and eye problems. see "What is the most important information I should know about INTRON A?"
- Other body organ problems. Certain symptoms like severe pain in the middle of your body, nausea, and vomiting may mean that your liver or pancreas is being damaged. A few patients have lung problems such as pneumonia (inflammation of the lung tissue), and inflammation of the kidney. If you are short of breath, coughing or have severe stomach or back pains or a fever, you should call your healthcare provider right away.
- **Thyroid problems.** Some patients develop changes in the function of their thyroid. Symptoms of thyroid changes include the inability to concentrate, feeling cold or hot all the time, a change in your weight and changes to your skin.
- New or worsening autoimmune disease. Some patients taking INTRON A
  develop autoimmune diseases (a condition where the body's immune cells attack
  other cells or organs in the body), including rheumatoid arthritis, systemic lupus
  erythematosus, sarcoidosis, and psoriasis. In some patients who already have
  an autoimmune disease, the disease may worsen while on INTRON A.

Common but less serious side effects include:

• Flu-like symptoms. Most patients who take INTRON A have "flu-like" symptoms (headache, muscle aches, tiredness, and fever) that usually lessen after the first few weeks of therapy. You can reduce some of these symptoms by injecting your INTRON A dose at bedtime. Over-the-counter pain and fever medications can be used to prevent or reduce the fever and headache. If your fever does not go away you should tell your healthcare provider.

- Extreme fatigue (tiredness). Many patients become extremely tired while on INTRON A.
- Appetite problems. Nausea, loss of appetite, and weight loss, occur commonly.
  - **Blood sugar problems**. Some patients develop problems with the way their body controls their blood sugar and may develop high blood sugar or diabetes.

242	•	Skin reactions.	Redness,	swelling,	and it	ching ar	e commo	on at the	site of
243		injection. If after	several day	ys these	symptoi	ms do n	ot disapp	ear, cont	act your
244		healthcare provide	er. You m	ay get a	rash du	uring the	erapy. If	this occu	ırs, your
245		healthcare provide	er may reco	mmend m	nedicine	to treat	the rash.		

 Hair thinning. Hair thinning is common during INTRON A treatment. Hair loss stops and hair growth returns after therapy is stopped.

248249250

These are not all the side effects of INTRON A or INTRON A/REBETOL combination therapy. Your healthcare provider can give you a more complete list.

251252

253

254255

256

257258

#### General advice about prescription medicines

Medicines are sometimes prescribed for purposes other than those listed in a Medication Guide. If you have any concerns about the INTRON A product, you're your healthcare provider. Your health care provider can give you additional information about INTRON A. Do not use INTRON A for a condition for which it was not prescribed. Do not share this medication with other people.

259260

261

This Medication Guide has been approved by the U.S. Food and Drug Administration.

262263

Manufactured by: Schering Corporation Kenilworth, NJ 07033 USA

264265266

Issued: July 2007

267268

\*Safety-Lok is a trademark of Becton Dickinson and Company

269

270 Copyright © 1996, 2001, Schering Corporation.

271 All rights reserved.

272 Rev. 11/03

B-XXXXXXXX

274275276

273

# Medication Guide Appendix: Instructions for Preparing and Giving a Dose of INTRON A Solution for Injection

277278

INTRON A medication has been supplied to you in a liquid form in a vial.

279280

# The INTRON A Solution for Injection may be supplied to you as either:

280

282

285

286

• INTRON A Solution in a Pak-10 (10 million IU) package. This package contains 6 single-use INTRON A vials of solution, 6 single-use disposable Safety-Lok\* syringes, and 12 alcohol swabs.

283 284

• INTRON A Solution 18 million IU and 25 million IU multidose vial. These packages contain 1 vial of INTRON A solution. Syringes are not supplied to you. Talk to your healthcare provider about what syringes you should use.

287 288 289

# **Storing INTRON A Solution for Injection**

INTRON A Solution for Injection should be stored in the refrigerator between 2° and 8°C (36° and 46°F). **DO NOT FREEZE**. If you are using the Pak-10, 10 Million IU single use vials discard any unused INTRON A solution remaining after use. If you are using the 18 or 25 million IU multidose vials discard any unused INTRON A solution remaining after one month.

295

290

291

292

293

294

#### Preparing a Dose of INTRON A Solution for Injection

296 297 298

1. Find a well lit, clean, flat working surface such as a table. Collect the supplies you will need for an injection:

299 300

A vial of INTRON A solution

301 302

• A single-use disposable Safety-Lok\* syringe (provided in the "Pak-10") only, or a syringe you have obtained for use with the multi-use vials

303 304

A cotton ball or gauze

305

Two alcohol swabs

306

A puncture-proof disposable container

307 308

2. Before removing contents from the carton, check the expiration date printed on the carton to make sure that the expiration date has not passed. Do not use if the expiration date has passed.

309 310 311

312

3. Wash your hands with soap and warm water. It is important to keep your work area, your hands and injection site clean to minimize the risk of infection.

313 314

4. If you are using the Pak-10 packages remove one vial of INTRON A solution, one Safety-Lok\* syringe and two alcohol swabs from the "Pak".

315 316 5. Check the vial of INTRON A. The solution should be clear and colorless, without Do not use the vial of INTRON A if the medicine is cloudy, has particles or is any color beside clear and colorless.

317 318

6. Remove the protective plastic cap from the top of the INTRON A vial. Clean the rubber stopper on the top of the INTRON A vial with an alcohol swab.

319 320

7. Gently warm the INTRON A solution by slowly rolling the vial in the palms of your hands for about one minute. DO NOT SHAKE. 321 322

324 325

323


8. If you are using the Pak-10 packages, remove the protective wrapper from the Safety-Lok\* syringe. The Safety-Lok\* syringe has a clear safety sleeve. The safety sleeve should fit snugly against the flange (finger grip area of syringe) and only be moved over the needle when ready for disposal.

326 327

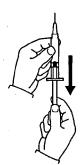
328

329

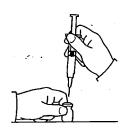
If you are using the multidose vials, open the package for the syringe you are using and if it does not have a needle attached, then attach one of the needles you have obtained to the syringe.



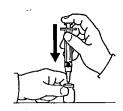
9. Remove the protective cap from the needle of the syringe. Fill the syringe with air by pulling the plunger back to the mark on the syringe that matches the dose as prescribed by your healthcare provider.



10. Hold the vial of INTRON A Solution for Injection on your flat working surface without touching the cleaned rubber stopper with your hands.



11. Insert the needle straight down through the middle of the rubber stopper of the vial containing the INTRON A solution. Slowly inject all the air from the syringe into the air space above the solution.



12. Keep the needle in the vial and turn the vial upside down. Make sure the tip of the needle is in the INTRON A solution. Slowly pull the plunger back to fill the syringe with INTRON A solution to the number (mL or cc) as prescribed by your healthcare provider.



 13. With the needle in the vial, check the syringe for air bubbles. If there are any air bubbles, gently tap the syringe with your finger until the air bubbles rise to the top of the syringe. Slowly push the plunger up to remove the air bubbles. If you push solution back into the vial, slowly pull back on the plunger to again draw the correct dose as prescribed by your healthcare provider.



14. Do not remove the needle from the vial. Lay the vial and syringe on its side on your flat work surface until you are ready to inject the INTRON A solution.

# Choosing an Injection site

Based on your treatment, your healthcare provider will tell you if you should inject a dose of INTRON A subcutaneously (under the skin) or intramuscularly (into the muscle). If it is too difficult for you to inject, ask someone who has been trained to give injections to help you.

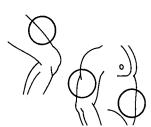
#### FOR SUBCUTANEOUS INJECTION

The best sites for injection are areas on your body with a layer of fat between skin and muscle such as:

the front of your middle thighs

 the outer area of your upper arms

the abdomen, except around the navel



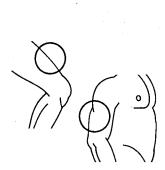
### FOR INTRAMUSCULAR INJECTION

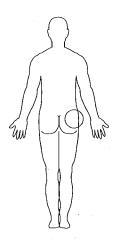
The best sites for injection into your muscle are:

the front of the middle thighs

the upper arms

the upper outer areas of the buttocks





You should use a different site each time you inject INTRON A to avoid soreness at any one site. Do not inject INTRON A into an area where the skin is irritated, red, bruised, infected or has scars, stretch marks or lumps.

# Injecting the Dose of INTRON A

1. Clean the injection site with a new alcohol swab.

2. Pick up the vial and syringe from your flat work surface. Remove the syringe and needle from the vial. Hold the syringe in the hand that you will use to inject INTRON A. Do not touch the needle or allow it to touch the work

surface. If you are using a Safety-Lok\* syringe, make sure the safety sleeve is pushed against the syringe flange so that the needle is fully exposed.

3. With your free hand, pinch a fold of the skin at the cleaned injection site.

#### FOR SUBCUTANEOUS INJECTION:

4b. Hold the syringe (like a pencil) at a **45-degree angle** to the skin. With a quick "dart-like" motion, push the needle into the skin.

4b. Hold the syringe (like a pencil) at a 90-degree angle to the skin. With a

quick "dart-like" motion, push the needle into the muscle.

# FOR INTRAMUSCULAR INJECTION:

470 6 

5. After the needle is in, remove the hand used to pinch the skin and use it to hold the syringe barrel. Pull the plunger back slightly. If blood comes into the syringe, the needle has entered a blood vessel. **Do not inject INTRON A**. Withdraw the needle and discard the syringe in the puncture-proof container. See "How should I dispose of materials used to inject INTRON A?") Prepare a new dose of INTRON A and prepare a new injection site.

6. If no blood is present in the syringe, inject the medicine by gently pushing the plunger all the way down until the syringe is empty.

- 7. When the syringe is empty, pull the needle out of the skin and place a cotton ball or gauze over the injection site and press for several seconds. Do not massage the injection site. If there is bleeding, cover the injection site with a bandage.
- 475 8. Dispose of syringe and needle. See "How should I dispose of materials used to inject INTRON A?"
  - 9. If you are using a single-use vial (10 million IU), discard the INTRON A vial and any remaining solution after use. If you are using a multidose vial (18 million IU or 25 million IU) and there is enough solution left in the vial for another dose, refrigerate the INTRON A vial after use. Discard any unused INTRON A solution remaining after one month.
  - 10. It is important to check your injection site approximately two hours after your injection for redness, swelling, or tenderness. These are signs of inflammation that you may need to talk to your healthcare provider about if they do not go away.

How should I dispose of materials used to inject INTRON A?

There may be special state and local laws for disposal of used needles and syringes. Your healthcare provider should provide you with instructions on how to properly dispose of your used syringes and needles. Always follow those instructions. The instructions below should be used as a general guide for proper disposal.

The needles and syringes should never be reused

• <u>Disposing of the Safety-Lok\* syringe</u>. To dispose of the Safety-Lok\* syringe, hold the flange of the syringe with one hand. Grasp the safety sleeve with your free hand, sliding it completely over the needle. The green stripe on the safety sleeve should cover the red hub of the needle and fit snugly.

 Place all used needles and syringes in a puncture-proof disposable container that is available through your pharmacy or healthcare provider. You may also use a hard plastic container with a screw-on cap (like a laundry detergent container). DO NOT use glass or clear plastic containers for disposal of needles and syringes.

510	<ul> <li>The container used for the disposal of syringes, needles, and Safety-Lok*</li> </ul>
511	syringes should be clearly labeled as "USED SYRINGES AND NEEDLES."
512	When the container is almost full, tighten the lid. Tape the cap or lid to make
513	sure it does not come off. Dispose of the container as instructed by your
514	healthcare provider.
515	DO NOT throw the container in your household trash and DO NOT recycle.

516
 517 • Always keep the container out of reach of children.

# **MEDICATION GUIDE**

INTRON<sup>®</sup> A (Interferon alfa-2b, recombinant)

# Including appendix with instructions for using INTRON A Multidose Pen for Injection

Read this Medication Guide carefully before you start to take INTRON A (In-tron aye) for Injection alone or INTRON A in combination with REBETOL (REB-eh-tole) (ribavirin, USP) Capsules. Read the Medication Guide each time you refill your prescription because there may be new information. The information in this Medication Guide does not take the place of talking with your healthcare provider.

If you are taking INTRON A and REBETOL combination therapy, also read the Medication Guide for REBETOL (ribavirin, USP) Capsules.

#### What is the most important information I should know about INTRON A?

INTRON A is a treatment for some people who have hairy cell leukemia, malignant melanoma, follicular lymphoma, AIDS-related Kaposi's sarcoma, chronic hepatitis B, chronic hepatitis C and condylomata acuminata. If you have chronic hepatitis C, your healthcare provider may prescribe INTRON A in combination with REBETOL. INTRON A used by itself or with REBETOL can help you but can also have serious side effects and may cause death in rare cases. Before starting treatment, you should talk to your healthcare provider about the possible benefits and possible side effects of INTRON A alone or in combination with REBETOL, to decide if this treatment is right for you. While taking INTRON A alone or in combination with REBETOL, you need to see a healthcare provider regularly for medical examinations and lab tests to make sure the treatment is working and to check for side effects.

# You should call your healthcare provider immediately if you develop any of these conditions while taking INTRON A:

- you become pregnant or if you are a male and your female partner becomes pregnant
- new or worsening mental health problems such as thoughts about hurting or killing yourself or others
- · decreased vision
- trouble breathing or chest pain
- severe stomach or lower back pain
- bloody diarrhea or bloody bowel movements
- high fever
- easy bruising or bleeding

The most serious possible side effects of INTRON A include:

RISK TO PREGNANCY. Combination INTRON A and REBETOL therapy can cause death, serious birth defects or other harm to your unborn child. If you are pregnant, you or your male partner must not take INTRON A and REBETOL combination therapy. You must not become pregnant while either you or your partner are taking the combination of INTRON A and REBETOL and for 6 months after you stop taking the combination. If you are a woman of childbearing age you must have negative pregnancy tests immediately before starting treatment, during treatment and for 6 months after you have stopped treatment. You should use two forms of birth control during and for 6 months after you have stopped treatment. If you are a man taking INTRON A/REBETOL combination therapy, one of the two forms of birth control should be a condom. You must use birth control even if you believe that you are not fertile or that your fertility is low. You should talk to your healthcare provider about birth control for you and your partner. If you or your partner becomes pregnant while either of you is being treated or within 6 months of stopping treatment tell your healthcare provider right away. There is a Ribavirin Pregnancy Registry that collects information about pregnancy outcomes in female patients and female partners of male patients exposed to ribavirin. You or your healthcare provider are encouraged to contact the Registry at 1-800-593-2214.

Mental health problems and suicide. INTRON A may cause patients to develop mood or behavioral problems. These can include irritability (getting easily upset) and depression (feeling low, feeling bad about yourself, or feeling hopeless). Some patients may have aggressive behavior. Former drug addicts may fall back into drug addiction or overdose. Some patients think about hurting or killing themselves or other people. Some patients have killed themselves (suicide) or hurt themselves or others. You must tell your healthcare provider if you are being treated for a mental illness or had treatment in the past for any mental illness, including depression and suicidal behavior. You should also tell your healthcare provider if you have ever been addicted to drugs or alcohol.

**Eye problems.** If you notice any changes in your eyesight, such as difficulty seeing, it could mean that your eyes are being affected, so you should call your healthcare provider right away.

**Heart problems**. Some patients taking INTRON A may develop problems with their heart, including low blood pressure, fast heart rate, and very rarely, heart attacks. Tell your healthcare provider if you have had any heart problems in the past.

**Blood problems.** INTRON A commonly lowers two types of blood cells (white blood cells and platelets). In some patients, these blood counts may fall to dangerously low levels. If your blood cell counts become very low, you could get infections or have bleeding problems.

If you are taking INTRON A and REBETOL combination therapy, REBETOL can cause a drop in your number of red blood cells (anemia). A very low red blood cell count can be dangerous, especially if you have heart or breathing problems.

For other possible side effects of INTRON A, see "What are the possible side effects of INTRON A?" in this Medication Guide.

#### What is INTRON A?

The INTRON A product contains a man-made protein called interferon. Interferon is a protein that is part of the body's immune system that "interferes" with the growth of viruses or cancer cells.

It is not known if INTRON A or INTRON A/REBETOL combination therapy can cure hepatitis B or C (*permanently eliminate the virus*) or if it can prevent liver failure or liver cancer that is caused by hepatitis B or C infection.

It is also not known if INTRON A or INTRON A/REBETOL combination therapy will prevent one infected person from infecting another person with hepatitis B or C.

#### Who should not take INTRON A?

Do not take INTRON A alone or in combination with REBETOL if you:

- are pregnant, planning to get pregnant, or breast-feeding
- are a male patient on combination therapy and have a female sexual partner who
  is pregnant or plans to become pregnant while you are being treated with
  REBETOL or during the 6 months after your treatment has ended
- have autoimmune hepatitis (hepatitis caused by your immune system attacking your liver) or unstable liver disease (yellowing of the skin and eyes, swelling of the abdomen)
- had an allergic reaction to another alpha interferon or ribavirin or are allergic to any of the ingredients in INTRON A or REBETOL

If you have any of the following conditions or serious medical problems, tell your healthcare provider before taking INTRON A alone or in combination with REBETOL:

- depression or anxiety
- eye problems
- sleep problems
- high blood pressure
- · previous heart attack, or other heart problems
- liver problems (other than hepatitis B or C)
- any kind of autoimmune disease (where the body's immune system attacks the body's own cells), such as psoriasis, sarcoidosis, systemic lupus erythematosus, rheumatoid arthritis
- thyroid problems
- diabetes
- colitis (inflammation of the bowels)
- cancer

- hepatitis B or C infection
- HIV infection (the virus that causes AIDS)
- kidney problems
- bleeding problems
- alcoholism
- drug abuse or addiction
- body organ transplant and are taking medicine that keeps your body from rejecting your transplant (suppresses your immune system).
- high blood triglycerides (fat particles normally found in your blood)

### How should I take INTRON A?

To get the most benefit from this medicine, it is important that you take INTRON A exactly as your healthcare provider tells you. Your healthcare provider will decide your dose of INTRON A and how often you will take it. Do not take more than your prescribed dose. INTRON A is given as an injection either under the skin (subcutaneous) or into a muscle (intramuscular). You should be completely comfortable with how to prepare and measure your dose of INTRON A and how to inject yourself before you use INTRON A for the first time. Your healthcare provider will train you on how to use and inject INTRON A properly.

INTRON A comes in different strengths and different forms (a powder in a vial, a solution in a vial and a multidose pen). Your healthcare provider will determine which form is best for you. The instructions for giving a dose of INTRON A are at the end of this leaflet.

If you miss a dose of INTRON A, take the missed dose as soon as possible during the same day or the next day, then continue on your regular dosing schedule. If several days go by after you miss a dose, check with your healthcare provider to see what to do. **Do not double your next dose** or take more than your prescribed dose without talking to your healthcare provider. Call your healthcare provider right away if you take more than your prescribed dose. Your healthcare provider may wish to examine you more closely and take blood for testing.

If you are taking INTRON A in combination with REBETOL, you should also read the Medication Guide for REBETOL (ribavirin, USP) for more information about side effects and how to take REBETOL. **REBETOL capsules should be taken twice a day with food**. Taking REBETOL with food helps your body take up more of the medicine. Taking REBETOL at the same time of day every day will help keep the amount of medicine in your body at a steady level. This can help your healthcare provider decide how your treatment is working and how to change the number of REBETOL capsules you take if you have side effects. If you miss a dose of REBETOL, take the missed dose as soon as possible during the same day. If an entire day has passed, check with your healthcare provider about what to do. **Do not double your next dose**.

You must see your healthcare provider on a regular basis for blood tests so your healthcare provider can check how the treatment is working for you and to check for side effects.

Tell your healthcare provider if you are taking or planning to take other prescription or non-prescription medicines, including vitamin and mineral supplements and herbal medicines.

### What should I avoid while taking INTRON A?

- Avoid becoming pregnant while taking INTRON A. INTRON A alone and INTRON A taken in combination with REBETOL may harm your unborn child or cause you to lose your baby (miscarry). If you or your partner becomes pregnant during treatment or during the 6 months after treatment with INTRON A/REBETOL combination therapy, immediately report the pregnancy to your healthcare provider. Your healthcare provider will make decisions about your treatment. Your healthcare provider should call 1-800-593-2214. Your healthcare provider will be asked to give follow-up information about the pregnancy.
- Do not breast-feed your baby while taking INTRON A.

# What are the possible side effects of INTRON A?

Possible, serious side effects include:

- Risk to pregnancy; mental health problems, including suicide; blood problems; heart problems and eye problems. see "What is the most important information I should know about INTRON A?"
- Other body organ problems. Certain symptoms like severe pain in the middle of your body, nausea, and vomiting may mean that your liver or pancreas is being damaged. A few patients have lung problems such as pneumonia (inflammation of the lung tissue), and inflammation of the kidney. If you are short of breath, coughing, or have severe stomach or back pains or a fever, you should call your healthcare provider right away.
- **Thyroid problems.** Some patients develop changes in the function of their thyroid. Symptoms of thyroid changes include the inability to concentrate, feeling cold or hot all the time, a change in your weight and changes to your skin.
- New or worsening autoimmune disease. Some patients taking INTRON A
  develop autoimmune diseases (a condition where the body's immune cells attack
  other cells or organs in the body), including rheumatoid arthritis, systemic lupus
  erythematosus, sarcoidosis, and psoriasis. In some patients who already have
  an autoimmune disease, the disease may worsen while on INTRON A.

Common but less serious side effects include:

- Flu-like symptoms. Most patients who take INTRON A have "flu-like" symptoms (headache, muscle aches, tiredness, and fever) that usually lessen after the first few weeks of therapy. You can reduce some of these symptoms by injecting your INTRON A dose at bedtime. Over-the-counter pain and fever medications can be used to prevent or reduce the fever and headache. If your fever does not go away you should tell your healthcare provider.
- Extreme fatigue (tiredness). Many patients become extremely tired while on INTRON A.

- Appetite problems. Nausea, loss of appetite, and weight loss occur commonly.
- **Blood sugar problems**. Some patients develop problems with the way their body controls their blood sugar and may develop high blood sugar or diabetes.
- **Skin reactions**. Redness, swelling, and itching are common at the site of injection. If after several days these symptoms do not disappear, contact your healthcare provider. You may get a rash during therapy. If this occurs, your healthcare provider may recommend medicine to treat the rash.
- **Hair thinning**. Hair thinning is common during INTRON A treatment. Hair loss stops and hair growth returns after therapy is stopped.

These are not all the side effects of INTRON A or INTRON A/REBETOL combination therapy. Your healthcare provider can give you a more complete list.

### General advice about prescription medicines

Medicines are sometimes prescribed for purposes other than those listed in a Medication Guide. If you have any concerns about the INTRON A product, ask your healthcare provider. Your healthcare provider can give you additional information about INTRON A. Do not use INTRON A for a condition for which it was not prescribed. Do not share this medication with other people.

This Medication Guide has been approved by the U.S. Food and Drug Administration.

Manufactured by: Schering Corporation Kenilworth, NJ 07033 USA

Issued: 1/07

Instructional leaflet and video are available through your healthcare provider.

\*Novofine is a registered trademark of Novo Nordisk

Copyright © 1996, 2001, Schering Corporation. All rights reserved. Rev. 1/07

**B-XXXXXXX** 

# Medication Guide Appendix: Instructions for Preparing and Giving a Dose of INTRON A Multidose Pen

The INTRON A Solution for Injection multidose pen is a pre-filled, multidose pen that contains six doses of either 3, 5, or 10 million international units (MIU) of INTRON A. The multidose pen can also be used for different doses if your healthcare provider wants you to increase or decrease your dose.

The multidose pen can provide between 3 to 12 doses depending upon the dose your healthcare provider tells you to use. The multidose pen prescribed for you by your healthcare provider will be one of the following:

 3 Million International Units (MIU) with a brown push button and a brown colorcoding strip. The different doses that it can deliver are 1.5 MIU, 3.0 MIU, 4.5 MIU, and 6.0 MIU. Six MIU is the maximum dose that this pen can deliver at one time.

- 5 Million International Units (MIU) with a light blue push button and a light blue color-coding strip. The different doses that it can deliver are 2.5 MIU, 5.0 MIU, 7.5 MIU, and 10.0 MIU. Ten MIU is the maximum dose that this pen can deliver at one time.
- 10 Million International Units (MIU) with a pink push button and a pink color-coding strip. The different doses that it can deliver are 5.0 MIU, 10.0 MIU, 15.0 MIU, and 20.0 MIU. Twenty MIU is the maximum dose that this pen can deliver at one time.

Make sure that you have the correct INTRON A multidose pen as prescribed by your healthcare provider.

### Description of your INTRON A multidose pen

The INTRON A multidose pen should ONLY be used with Novofine\* needles.
These are the needles that come packaged with the pen. If you use other
needles the pen may not work properly and you could get the wrong dose of
INTRON A.

The two diagrams below show all the different parts of the INTRON A multidose pen and the Novofine needle. The parts of the pen you need to become familiar with are:

#### **INTRON A Pen Novofine Needle Assembly** Cap Needle Rubber Inner needle membrane Color coded INTRON A band reservoir pooling Dosage indicator Needle Pen barrel Color coded label Push button Protective Push

- The color-coded push button and push button scale. These are located at the bottom of the pen when it is held with the cap side up. This tells you the dose that has been set.
- The color-coding band. This is located on the INTRON A reservoir. The band lets you know the dose that you are using. The 3 MIU INTRON A multidose pen has a brown push button, a brown color-coding band and color-coded label. The 5 MIU INTRON A multidose pen has a light blue push button, a light blue color-coding band and color-coded label. The 10 MIU INTRON A multidose pen has a pink push button, a pink color-coding band and color-coded label.
- The cap. The cap is used for setting the dose and storing the pen. You will not be able to set the dose or completely close the pen unless you line up the triangle on the cap scale with the dosage indicator on the barrel.

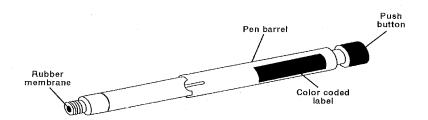
To avoid the possible transmission of disease, do not allow anyone else to use your multidose pen.

### Storing INTRON A Solution Multidose Pen for Injection

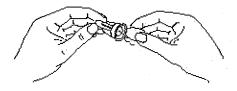
INTRON A Solution Multidose Pen for Injection should be stored in the refrigerator between 2° and 8°C (36° and 46°F). Discard any unused INTRON A pen remaining after four weeks. **DO NOT FREEZE**.

# How do I prepare for an injection using the INTRON A multidose pen?

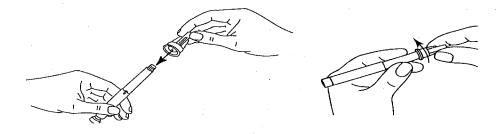
- 1. Find a well-lit, clean, flat working surface such as a table. Collect the supplies you will need for an injection:
  - the intron a multidose pen
  - two alcohol swabs
  - a cotton ball or gauze
  - a puncture-proof disposable container
- Before removing the multidose pen from the carton, check the date printed on the carton to make sure that the expiration date has not passed. Do not use if the expiration date has passed.
- 3. Wash your hands with soap and warm water. It is important to keep your work area, your hands and injection site clean to minimize the risk of infection.
- 4. Remove the multidose pen from the carton. Pull the cap off the pen and wipe the rubber membrane with one alcohol swab.



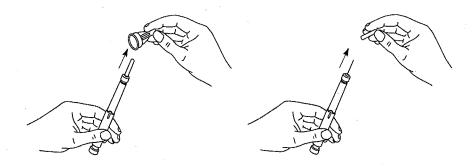
- 5. Check the solution inside the pen. The solution should be clear and colorless, without particles. Do not use the INTRON A if the medicine is cloudy, has particles, or is any color besides clear and colorless.
- 6. Remove the paper backing from the Novofine needle by pulling the paper tab. You will see the back of the needle once the paper tab is removed.



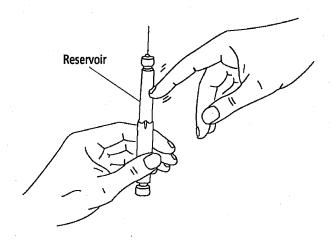
7. Keep the needle in its outer clear needle cap and gently push the Novofine needle straight into the pen's rubber membrane you just cleaned. Screw the needle onto the INTRON A multidose pen by turning it clockwise.



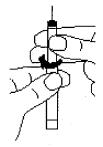
8. With the needle facing up, pull off the outer clear needle cap and set the outer needle cap down on your flat work surface for later use. Next, carefully pull off the white inner needle cap. The needle will now be exposed.



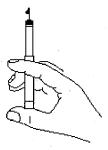
9. Keep the needle facing up and remove any air bubbles that may be in the reservoir by tapping the reservoir with your finger. If you have any air bubbles, they will rise to the top of the reservoir.



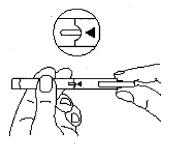
10. Hold the pen by the barrel and turn the INTRON A reservoir clockwise until you feel it click into place.



11. Keep the needle facing up and press the push button all the way up. A drop of INTRON A solution should come out of the tip of the needle.

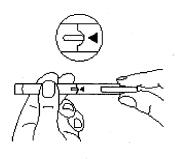


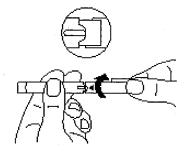
12. Place the cap back on the INTRON A multidose pen. Make sure you line up the black triangle on the pen cap with the dosage indicator on the pen barrel. The pen is now ready to set the dose.



# Setting the dose prescribed by your healthcare provider

13. Hold the pen horizontally in the middle of the pen barrel so the push button can move freely. With the other hand, hold the multidose pen cap.

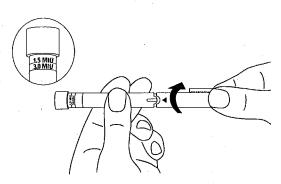




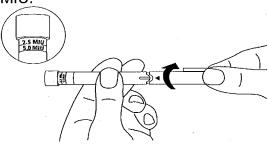
14. Set the dose prescribed by your healthcare provider by turning the cap clockwise. With each clockwise turn, the push button will start to rise and you will

see the push button scale. Do not use force to turn the pen cap or you may damage the pen.

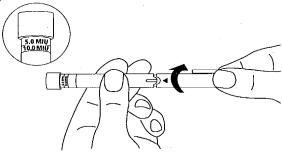
 To set a 3.0 MIU dose using the 3 MIU multidose pen, turn the cap 2 full turns (10 clicks) = 3.0 MIU.



• To set a 5 MIU dose using the 5 MIU multidose pen, turn the cap 2 full turns (10 clicks) = 5.0 MIU.



• To set a 10 MIU dose using the 10 MIU multidose pen, turn the cap 2 full turns (10 clicks) = 10.0 MIU.



15. After each complete turn, make sure the triangle on the cap is lined up with the dosage indicator on the pen barrel.

IF YOUR HEALTHCARE PROVIDER HAS PRESCRIBED A DOSE OTHER THAN 3.0, 5.0, OR 10.0 MIU, THE DOSE CAN BE SET BY TURNING THE CAP AS MANY TIMES AS SHOWN BELOW:

# A dose prescribed other than 3.0 MIU from the 3 MIU multidose pen

1 full turn (5 clicks) = 1.5 MIU

3 full turns (15 clicks) = 4.5 MIU

4 full turns (20 clicks) = 6.0 MIU

# A dose prescribed other than 5.0 MIU from the 5 MIU multidose pen

1 full turn (5 clicks) = 2.5 MIU

3 full turns (15 clicks) = 7.5 MIU

4 full turns (20 clicks) = 10.0 MIU

# A dose prescribed other than 10.0 MIU from the 10 MIU multidose pen

1 full turn (5 clicks) = 5.0 MIU

3 full turns (15 clicks) = 15.0 MIU

4 full turns (20 clicks) = 20.0 MIU

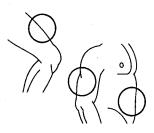
- 16. Check the push button scale to make sure you have set the correct dose.
- 17. If you have set a wrong dose, turn the cap back (counterclockwise) as far as you can until the push button is all the way in and the push button scale is completely covered, then begin at step 12 again.
- 18.Gently warm the INTRON A Solution for Injection by slowly rolling the capped multidose pen in the palms of your hands for about one minute. DO NOT SHAKE.
- 19. Place the multidose pen on your flat work surface until you are ready to inject INTRON A.

# **Choosing an Injection Site**

You should inject a dose of INTRON A subcutaneously (under the skin). If it is too difficult for you to inject, ask someone who has been trained to give injections to help you.

The best sites for injection are areas on your body with a layer of fat between skin and muscle such as:

- the front of the middle thighs
- the outer area of the upper arms
- the abdomen, except around the navel



You should use a different site each time you inject INTRON A to avoid soreness at any one site. Do not inject INTRON A into an area where the skin is irritated, red, bruised, infected or has scars, stretch marks or lumps.

### Injecting your dose of INTRON A

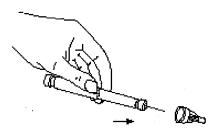
- 1. Clean the injection site with a new alcohol swab.
- 2. Pick up the multidose pen from your flat work surface and remove the cap from the needle.
- 3. With one hand, pinch a fold of the skin at the cleaned injection site.
- 4. With the other hand, hold the multidose pen (like a pencil) at a **45 degree angle** to the skin. Use a quick "dart-like" motion to push the needle into the skin.



- 5. After the needle is in, remove the hand used to pinch the skin and use it to hold the pen barrel. If blood comes into the pen reservoir, the needle has entered a blood vessel. **Do not inject INTRON A.** Withdraw the needle and discard the used multi-dose pen in the puncture-proof container. Contact your healthcare provider. Repeat the steps to prepare for an injection.
- 6. If no blood is present in the pen reservoir, inject the medicine by gently pressing the push button all the way down.
- 7. Leave the needle in place for a few seconds while holding down the push button.
- 8. Slowly release the push button and pull the needle out of the skin.
- 9. Place a cotton ball or gauze over the injection site and press for several seconds. Do not massage the injection site. If there is bleeding, cover the injection site with a bandage.
- 10.It is important to check your injection site approximately two hours after your injection for redness, swelling, or tenderness. These are signs of inflammation that you may need to talk to your healthcare provider about if they do not go away

### Removing the needle from the multidose pen

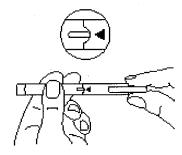
11. Using a scooping motion, carefully replace the outer clear needle cap (like capping a pen).



12. Once capped, remove the needle by holding the clear outer needle cap with one hand and holding the pen barrel with the other hand, turning counterclockwise.



- 13. Carefully lift the needle off the pen and discard the capped needle. See "How should I dispose of materials used to inject INTRON A?"
- 14. Replace the pen cap over the pen reservoir so that the black triangle is lined up with the dosage indicator.



# Storing INTRON A Solution Multidose Pen for Injection

INTRON A Solution Multidose Pen for Injection should be stored in the refrigerator between 2° and 8°C (36° and 46°F). **DO NOT FREEZE**. Discard any unused INTRON A pen remaining after 4 weeks.

# How should I dispose of material used to inject INTRON A?

There may be special state and local laws for disposal of used needles and multidose pens. Your healthcare provider should provide you with instructions on how to properly dispose of your used needles and multidose pens. Always follow those instructions. The instructions below should be used as a general guide for proper disposal.

- The needles should never be reused.
- Place all used needles and multidose pens in a puncture-proof disposable container that is available through your pharmacy or healthcare provider. You may use a hard plastic container with a screw-on cap (like a laundry detergent container). DO NOT use glass or clear plastic containers for disposal of needles.
- The container should be clearly labeled as "USED NEEDLES AND MULTIDOSE PENS." When the container is about two-thirds full, dispose of the container as instructed by your healthcare provider. DO NOT throw the container in your household trash. DO NOT recycle.
- Always keep the container out of the reach of children.

\*Novofine is a registered trademark of Novo Nordisk

Schering Crporation
Kenilworth, NJ 07033
Copyright® 1996, 2001, Schering Corporation. All rights reserved.
1/07
XXXXXXXXX