

2 XELODA®

3 (capecitabine)

4 TABLETS

5 Rx only

1

6

7

8

9

10

11 12

13

14

15

16

17 18

19

20

21

28

WARNING

XELODA Warfarin Interaction: Patients receiving concomitant capecitabine and oral coumarin-derivative anticoagulant therapy should have their anticoagulant response (INR or prothrombin time) monitored frequently in order to adjust the anticoagulant dose accordingly. A clinically important XELODA-Warfarin drug interaction was demonstrated in a clinical pharmacology trial (see CLINICAL PHARMACOLOGY and PRECAUTIONS). Altered coagulation parameters and/or bleeding, including death, have been reported in patients taking XELODA concomitantly with coumarin-derivative anticoagulants such as warfarin and phenprocoumon. Postmarketing reports have shown clinically significant increases in prothrombin time (PT) and INR in patients who were stabilized on anticoagulants at the time XELODA was introduced. These events occurred within several days and up to several months after initiating XELODA therapy and, in a few cases, within 1 month after stopping XELODA. These events occurred in patients with and without liver metastases. Age greater than 60 and a diagnosis of cancer independently predispose patients to an increased risk of coagulopathy.

DESCRIPTION

- 22 XELODA (capecitabine) is a fluoropyrimidine carbamate with antineoplastic activity. It
- 23 is an orally administered systemic prodrug of 5'-deoxy-5-fluorouridine (5'-DFUR) which
- is converted to 5-fluorouracil.
- 25 The chemical name for capecitabine is 5'-deoxy-5-fluoro-N-[(pentyloxy) carbonyl]-
- 26 cytidine and has a molecular weight of 359.35. Capecitabine has the following structural
- 27 formula:

- 29 Capecitabine is a white to off-white crystalline powder with an aqueous solubility of
- 30 26 mg/mL at 20°C.
- 31 XELODA is supplied as biconvex, oblong film-coated tablets for oral administration.
- 32 Each light peach-colored tablet contains 150 mg capecitabine and each peach-colored

- 33 tablet contains 500 mg capecitabine. The inactive ingredients in XELODA include:
- 34 anhydrous lactose, croscarmellose sodium, hydroxypropyl methylcellulose,
- 35 microcrystalline cellulose, magnesium stearate and purified water. The peach or light
- 36 peach film coating contains hydroxypropyl methylcellulose, talc, titanium dioxide, and
- 37 synthetic yellow and red iron oxides.

38 CLINICAL PHARMACOLOGY

- 39 XELODA is relatively non-cytotoxic in vitro. This drug is enzymatically converted to
- 40 5-fluorouracil (5-FU) in vivo.

41 Bioactivation

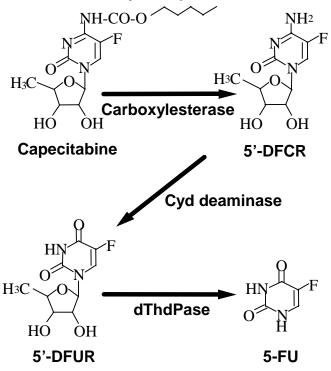
- 42 Capecitabine is readily absorbed from the gastrointestinal tract. In the liver, a 60 kDa
- 43 carboxylesterase hydrolyzes much of the compound to 5'-deoxy-5-fluorocytidine
- 44 (5'-DFCR). Cytidine deaminase, an enzyme found in most tissues, including tumors,
- subsequently converts 5'-DFCR to 5'-deoxy-5-fluorouridine (5'-DFUR). The enzyme,
- 46 thymidine phosphorylase (dThdPase), then hydrolyzes 5'-DFUR to the active drug 5-FU.
- 47 Many tissues throughout the body express thymidine phosphorylase. Some human
- 48 carcinomas express this enzyme in higher concentrations than surrounding normal
- 49 tissues.

50

51

52

Metabolic Pathway of capecitabine to 5-FU



Mechanism of Action

- 53 Both normal and tumor cells metabolize 5-FU to 5-fluoro-2'-deoxyuridine
- 54 monophosphate (FdUMP) and 5-fluorouridine triphosphate (FUTP). These metabolites
- 55 cause cell injury by two different mechanisms. First, FdUMP and the folate cofactor,

- N⁵⁻¹⁰-methylenetetrahydrofolate, bind to thymidylate synthase (TS) to form a covalently
- 57 bound ternary complex. This binding inhibits the formation of thymidylate from
- 58 2'-deoxyuridylate. Thymidylate is the necessary precursor of thymidine triphosphate,
- 59 which is essential for the synthesis of DNA, so that a deficiency of this compound can
- 60 inhibit cell division. Second, nuclear transcriptional enzymes can mistakenly incorporate
- 61 FUTP in place of uridine triphosphate (UTP) during the synthesis of RNA. This
- 62 metabolic error can interfere with RNA processing and protein synthesis.

63 Pharmacokinetics in Colorectal Tumors and Adjacent Healthy Tissue

- 64 Following oral administration of XELODA 7 days before surgery in patients with
- colorectal cancer, the median ratio of 5-FU concentration in colorectal tumors to adjacent
- 66 tissues was 2.9 (range from 0.9 to 8.0). These ratios have not been evaluated in breast
- cancer patients or compared to 5-FU infusion.

Human Pharmacokinetics

- 69 The pharmacokinetics of XELODA and its metabolites have been evaluated in about 200
- cancer patients over a dosage range of 500 to 3500 mg/m²/day. Over this range, the
- 71 pharmacokinetics of XELODA and its metabolite, 5'-DFCR were dose proportional and
- did not change over time. The increases in the AUCs of 5'-DFUR and 5-FU, however,
- were greater than proportional to the increase in dose and the AUC of 5-FU was 34%
- higher on day 14 than on day 1. The elimination half-life of both parent capecitabine and
- 75 5-FU was about ¾ of an hour. The inter-patient variability in the C_{max} and AUC of 5-FU
- was greater than 85%.

68

- 77 Following oral administration of 825 mg/m² capecitabine twice daily for 14 days,
- 78 Japanese patients (n=18) had about 36% lower C_{max} and 24% lower AUC for
- 79 capecitabine than the Caucasian patients (n=22). Japanese patients had also about 25%
- 80 lower C_{max} and 34% lower AUC for FBAL than the Caucasian patients. The clinical
- 81 significance of these differences is unknown. No significant differences occurred in the
- 82 exposure to other metabolites (5'-DFCR, 5'-DFUR, and 5-FU).

83 Absorption, Distribution, Metabolism and Excretion

- Capecitabine reached peak blood levels in about 1.5 hours (T_{max}) with peak 5-FU levels
- occurring slightly later, at 2 hours. Food reduced both the rate and extent of absorption of
- 86 capecitabine with mean C_{max} and $AUC_{0-\infty}$ decreased by 60% and 35%, respectively. The
- C_{max} and $AUC_{0-\infty}$ of 5-FU were also reduced by food by 43% and 21%, respectively.
- 88 Food delayed T_{max} of both parent and 5-FU by 1.5 hours (see **PRECAUTIONS** and
- 89 **DOSAGE AND ADMINISTRATION**).
- 90 Plasma protein binding of capecitabine and its metabolites is less than 60% and is not
- 91 concentration-dependent. Capecitabine was primarily bound to human albumin
- 92 (approximately 35%).
- 93 Capecitabine is extensively metabolized enzymatically to 5-FU. The enzyme
- 94 dihydropyrimidine dehydrogenase hydrogenates 5-FU, the product of capecitabine
- 95 metabolism, to the much less toxic 5-fluoro-5, 6-dihydro-fluorouracil (FUH₂).
- 96 Dihydropyrimidinase cleaves the pyrimidine ring to yield 5-fluoro-ureido-propionic acid

- 97 (FUPA). Finally, β-ureido-propionase cleaves FUPA to α-fluoro-β-alanine (FBAL)
- 98 which is cleared in the urine.
- 99 Capecitabine and its metabolites are predominantly excreted in urine; 95.5% of
- administered capecitabine dose is recovered in urine. Fecal excretion is minimal (2.6%).
- 101 The major metabolite excreted in urine is FBAL which represents 57% of the
- administered dose. About 3% of the administered dose is excreted in urine as unchanged
- 103 drug.

109

- 104 A clinical phase 1 study evaluating the effect of XELODA on the pharmacokinetics of
- docetaxel (Taxotere®) and the effect of docetaxel on the pharmacokinetics of XELODA
- was conducted in 26 patients with solid tumors. XELODA was found to have no effect on
- the pharmacokinetics of docetaxel (C_{max} and AUC) and docetaxel has no effect on the
- pharmacokinetics of capecitabine and the 5-FU precursor 5'-DFUR.

Special Populations

- A population analysis of pooled data from the two large controlled studies in patients
- 111 with metastatic colorectal cancer (n=505) who were administered XELODA at
- 112 1250 mg/m² twice a day indicated that gender (202 females and 303 males) and race (455
- white/Caucasian patients, 22 black patients, and 28 patients of other race) have no
- influence on the pharmacokinetics of 5'-DFUR, 5-FU and FBAL. Age has no significant
- influence on the pharmacokinetics of 5'-DFUR and 5-FU over the range of 27 to 86
- 116 years. A 20% increase in age results in a 15% increase in AUC of FBAL (see
- 117 WARNINGS and DOSAGE AND ADMINISTRATION).
- Hepatic Insufficiency
- 119 XELODA has been evaluated in 13 patients with mild to moderate hepatic dysfunction
- due to liver metastases defined by a composite score including bilirubin, AST/ALT and
- alkaline phosphatase following a single 1255 mg/m² dose of XELODA. Both AUC_{0- ∞} and
- 122 C_{max} of capecitabine increased by 60% in patients with hepatic dysfunction compared to
- patients with normal hepatic function (n=14). The AUC $_{0-\infty}$ and C $_{max}$ of 5-FU were not
- affected. In patients with mild to moderate hepatic dysfunction due to liver metastases,
- caution should be exercised when XELODA is administered. The effect of severe hepatic
- dysfunction on XELODA is not known (see PRECAUTIONS and DOSAGE AND
- 127 **ADMINISTRATION**).
- 128 Renal Insufficiency
- Following oral administration of 1250 mg/m² capecitabine twice a day to cancer patients
- with varying degrees of renal impairment, patients with moderate (creatinine clearance =
- 131 30 to 50 mL/min) and severe (creatinine clearance <30 mL/min) renal impairment
- showed 85% and 258% higher systemic exposure to FBAL on day 1 compared to normal
- renal function patients (creatinine clearance >80 mL/min). Systemic exposure to
- 5'-DFUR was 42% and 71% greater in moderately and severely renal impaired patients,
- respectively, than in normal patients. Systemic exposure to capecitabine was about 25%
- 136 greater in both moderately and severely renal impaired patients (see

- 137 CONTRAINDICATIONS, WARNINGS, and DOSAGE AND
- 138 **ADMINISTRATION**).

139 **Drug-Drug Interactions**

- 140 Anticoagulants
- In four patients with cancer, chronic administration of capecitabine (1250 mg/m² bid)
- with a single 20 mg dose of warfarin increased the mean AUC of S-warfarin by 57% and
- decreased its clearance by 37%. Baseline corrected AUC of INR in these 4 patients
- increased by 2.8-fold, and the maximum observed mean INR value was increased by
- 145 91% (see **Boxed WARNING** and **PRECAUTIONS: Drug-Drug Interactions**).
- 146 Drugs Metabolized by Cytochrome P450 Enzymes
- In vitro enzymatic studies with human liver microsomes indicated that capecitabine and
- its metabolites (5'-DFUR, 5'-DFCR, 5-FU, and FBAL) had no inhibitory effects on
- substrates of cytochrome P450 for the major isoenzymes such as 1A2, 2A6, 3A4, 2C9,
- 150 2C19, 2D6, and 2E1.
- 151 Antacid
- When Maalox® (20 mL), an aluminum hydroxide- and magnesium hydroxide-containing
- antacid, was administered immediately after XELODA (1250 mg/m², n=12 cancer
- patients), AUC and C_{max} increased by 16% and 35%, respectively, for capecitabine and
- by 18% and 22%, respectively, for 5'-DFCR. No effect was observed on the other three
- major metabolites (5'-DFUR, 5-FU, FBAL) of XELODA.
- 157 XELODA has a low potential for pharmacokinetic interactions related to plasma protein
- 158 binding.

159 CLINICAL STUDIES

160 **General**

- 161 The recommended dose of XELODA was determined in an open-label, randomized
- 162 clinical study, exploring the efficacy and safety of continuous therapy with capecitabine
- 163 (1331 mg/m²/day in two divided doses, n=39), intermittent therapy with capecitabine
- 164 (2510 mg/m²/day in two divided doses, n=34), and intermittent therapy with capecitabine
- in combination with oral leucovorin (LV) (capecitabine 1657 mg/m²/day in two divided
- doses, n=35; leucovorin 60 mg/day) in patients with advanced and/or metastatic
- 167 colorectal carcinoma in the first-line metastatic setting. There was no apparent advantage
- to the control of the first me included the control of the control
- in response rate to adding leucovorin to XELODA; however, toxicity was increased.
- XELODA, 1250 mg/m² twice daily for 14 days followed by a 1-week rest, was selected
- for further clinical development based on the overall safety and efficacy profile of the
- three schedules studied.

172

Adjuvant Colon Cancer

- 173 A multicenter randomized, controlled phase 3 clinical trial in patients with Dukes' C
- 174 colon cancer provided data concerning the use of XELODA for the adjuvant treatment of

175 patients with colon cancer. The primary objective of the study was to compare diseasefree survival (DFS) in patients receiving XELODA to those receiving IV 5-FU/LV alone. 176 In this trial, 1987 patients were randomized either to treatment with XELODA 177 1250 mg/m² orally twice daily for 2 weeks followed by a 1-week rest period, given as 3-178 week cycles for a total of 8 cycles (24 weeks) or IV bolus 5-FU 425 mg/m² and 20 mg/m² 179 IV leucovorin on days 1 to 5, given as 4-week cycles for a total of 6 cycles (24 weeks). 180 181 Patients in the study were required to be between 18 and 75 years of age with histologically-confirmed Dukes' stage C colon cancer with at least one positive lymph 182 183 node and to have undergone (within 8 weeks prior to randomization) complete resection 184 of the primary tumor without macroscopic or microscopic evidence of remaining tumor. 185 Patients were also required to have no prior cytotoxic chemotherapy or immunotherapy (except steroids), and have an ECOG performance status of 0 or 1 (KPS \geq 70%), 186 187 ANC $\geq 1.5 \times 10^9 / L$. platelets $\geq 100 \times 10^9/L$, serum creatinine ≤ 1.5 ULN. 188 bilirubin ≤ 1.5 ULN, AST/ALT ≤ 2.5 ULN and CEA within normal limits at time of 189 randomization.

The baseline demographics for XELODA and 5-FU/LV patients are shown in **Table 1**.

The baseline characteristics were well-balanced between arms.

Table 1 Baseline Demographics

192

193

194

195

196 197

	XELODA	5-FU/LV
	(n=1004)	(n=983)
Age (median, years)	62	63
Range	(25-80)	(22-82)
Gender		
Male (n, %)	542 (54)	532 (54)
Female (n, %)	461 (46)	451 (46)
ECOG PS		
0 (n, %)	849 (85)	830 (85)
1 (n, %)	152 (15)	147 (15)
Staging – Primary Tumor		
PT1 (n, %)	12 (1)	6 (0.6)
PT2 (n, %)	90 (9)	92 (9)
PT3 (n, %)	763 (76)	746 (76)
PT4 (n, %)	138 (14)	139 (14)
Other (n, %)	1 (0.1)	0 (0)
Staging – Lymph Node		
pN1 (n, %)	695 (69)	694 (71)
pN2 (n, %)	305 (30)	288 (29)
Other (n, %)	4 (0.4)	1 (0.1)

All patients with normal renal function or mild renal impairment began treatment at the full starting dose of 1250 mg/m² orally twice daily. The starting dose was reduced in patients with moderate renal impairment (calculated creatinine clearance 30 to 50 mL/min) at baseline (see **DOSAGE AND ADMINISTRATION**). Subsequently, for all

patients, doses were adjusted when needed according to toxicity. Dose management for XELODA included dose reductions, cycle delays and treatment interruptions (see **Table 2**).

Table 2 Summary of Dose Modifications in X-ACT Study

	XELODA N = 995	5-FU/LV N = 974
Median relative dose intensity (%)	93	92
Patients completing full course of treatment (%)	83	87
Patients with treatment interruption (%)	15	5
Patients with cycle delay (%)	46	29
Patients with dose reduction (%)	42	44
Patients with treatment interruption, cycle delay, or dose reduction (%)	57	52

202

201

The median follow-up at the time of the analysis was 53 months. The hazard ratio for DFS for XELODA compared to 5-FU/LV was 0.87 (95% C.I. 0.76 – 1.00). Because the upper 2-sided 95% confidence limit of hazard ratio was less than 1.20, XELODA was non-inferior to 5-FU/LV. The choice of the non-inferiority margin of 1.20 corresponds to the retention of approximately 75% of the 5-FU/LV effect on DFS.

Survival data were not mature at the time of the analysis with a median follow-up of 53 months. The comparison of overall survival did not reach statistical significance for the test of difference (HR 0.88, 95% C.I. 0.74 - 1.05; p = 0.169).

Table 3 Efficacy of XELODA vs 5-FU/LV in Adjuvant Treatment of Colon Cancer^a

All Randomized Population	XELODA (n=1004)	5-FU/LV (n=983)
Median follow-up (months)	53	53
3-year Disease-free Survival Rates	66.0	62.9
Hazard Ratio (XELODA/5-FU/LV) (95% C.I. for Hazard Ratio), p-value ^b	0.87 $(0.76 - 1.00)$ $p = 0.055$	

^aApproximately 85% had 3-year DFS information

215

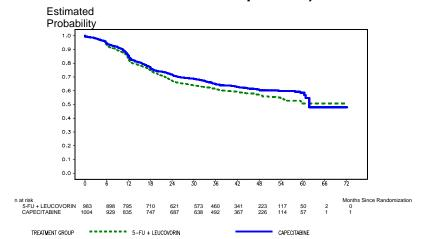
213

214

216

^bLog-rank test for differences of XELODA vs 5-FU/LV

Figure 1 Kaplan-Meier Estimates of Disease-Free Survival (All Randomized Population)^a



221 aXELODA has been demonstrated to be non-inferior to 5-FU/LV.

Metastatic Colorectal Cancer

Data from two open-label, multicenter, randomized, controlled clinical trials involving 1207 patients support the use of XELODA in the first-line treatment of patients with metastatic colorectal carcinoma. The two clinical studies were identical in design and were conducted in 120 centers in different countries. Study 1 was conducted in the US, Canada, Mexico, and Brazil; Study 2 was conducted in Europe, Israel, Australia, New Zealand, and Taiwan. Altogether, in both trials, 603 patients were randomized to treatment with XELODA at a dose of 1250 mg/m² twice daily for 2 weeks followed by a 1-week rest period and given as 3-week cycles; 604 patients were randomized to treatment with 5-FU and leucovorin (20 mg/m² leucovorin IV followed by 425 mg/m² IV bolus 5-FU, on days 1 to 5, every 28 days).

In both trials, overall survival, time to progression and response rate (complete plus partial responses) were assessed. Responses were defined by the World Health Organization criteria and submitted to a blinded independent review committee (IRC). Differences in assessments between the investigator and IRC were reconciled by the sponsor, blinded to treatment arm, according to a specified algorithm. Survival was assessed based on a non-inferiority analysis.

The baseline demographics for XELODA and 5-FU/LV patients are shown in **Table 4**.

240 Table 4 Baseline Demographics of Controlled Colorectal Trials

	Study 1		Study	2
	XELODA	5-FU/LV	XELODA	5-FU/LV
	(n=302)	(n=303)	(n=301)	(n=301)
Age (median, years)	64	63	64	64
Range	(23-86)	(24-87)	(29-84)	(36-86)
Gender				
Male (%)	181 (60)	197 (65)	172 (57)	173 (57)
Female (%)	121 (40)	106 (35)	129 (43)	128 (43)
Karnofsky PS (median)	90	90	90	90
Range	(70-100)	(70-100)	(70-100)	(70-100)
Colon (%)	222 (74)	232 (77)	199 (66)	196 (65)
Rectum (%)	79 (26)	70 (23)	101 (34)	105 (35)
Prior radiation therapy (%)	52 (17)	62 (21)	42 (14)	42 (14)
Prior adjuvant 5-FU (%)	84 (28)	110 (36)	56 (19)	41(14)

241

The efficacy endpoints for the two phase 3 trials are shown in **Table 5** and **Table 6**.

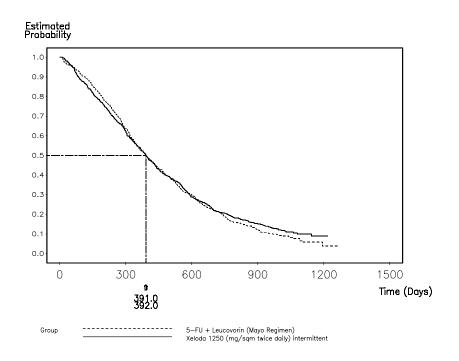
Table 5 Efficacy of XELODA vs 5-FU/LV in Colorectal Cancer (Study 1)

	XELODA (n=302)	5-FU/LV (n=303)
Overall Response Rate		
(%, 95% C.I.)	21 (16-26)	11 (8-15)
(p-value)	0.001	4
Time to Progression		
(Median, days, 95% C.I.)	128 (120-136)	131 (105-153)
Hazard Ratio (XELODA/5-FU/LV)	0.99	
95% C.I. for Hazard Ratio	(0.84-1.	.17)
Survival		
(Median, days, 95% C.I.)	380 (321-434)	407 (366-446)
Hazard Ratio (XELODA/5-FU/LV)	1.00	
95% C.I. for Hazard Ratio	0.84-1.18	

Table 6 Efficacy of XELODA vs 5-FU/LV in Colorectal Cancer (Study 2)

	XELODA	5-FU/LV
	(n=301)	(n=301)
Overall Response Rate		
(%, 95% C.I.)	21 (16-26)	14 (10-18)
(p-value)	0.027	7
Time to Progression		
(Median, days, 95% C.I.)	137 (128-165)	131 (102-156)
Hazard Ratio (XELODA/5-FU/LV)	0.97	
95% C.I. for Hazard Ratio	0.82-1.	.14
Survival		
(Median, days, 95% C.I.)	404 (367-452)	369 (338-430)
Hazard Ratio (XELODA/5-FU/LV)	0.92	
95% C.I. for Hazard Ratio	0.78-1.09	

Figure 2 Kaplan-Meier Curve for Overall Survival of Pooled Data (Studies 1 and 2)



XELODA was superior to 5-FU/LV for objective response rate in Study 1 and Study 2. The similarity of XELODA and 5-FU/LV in these studies was assessed by examining the potential difference between the two treatments. In order to assure that XELODA has a clinically meaningful survival effect, statistical analyses were performed to determine the percent of the survival effect of 5-FU/LV that was retained by XELODA. The estimate of the survival effect of 5-FU/LV was derived from a meta-analysis of ten randomized

- studies from the published literature comparing 5-FU to regimens of 5-FU/LV that were
- similar to the control arms used in these Studies 1 and 2. The method for comparing the
- 260 treatments was to examine the worst case (95% confidence upper bound) for the
- 261 difference between 5-FU/LV and XELODA, and to show that loss of more than 50% of
- 262 the 5-FU/LV survival effect was ruled out. It was demonstrated that the percent of the
- survival effect of 5-FU/LV maintained was at least 61% for Study 2 and 10% for Study 1.
- The pooled result is consistent with a retention of at least 50% of the effect of 5-FU/LV.
- 265 It should be noted that these values for preserved effect are based on the upper bound of
- 266 the 5-FU/LV vs XELODA difference. These results do not exclude the possibility of true
- 267 equivalence of XELODA to 5-FU/LV (see **Table 5**, **Table 6**, and **Figure 2**).

268 **Breast Cancer**

- 269 XELODA has been evaluated in clinical trials in combination with docetaxel
- 270 (Taxotere®) and as monotherapy.

271 Breast Cancer Combination Therapy

- The dose of XELODA used in the phase 3 clinical trial in combination with docetaxel
- 273 was based on the results of a phase 1 study, where a range of doses of docetaxel
- 274 administered in 3-week cycles in combination with an intermittent regimen of XELODA
- 275 (14 days of treatment, followed by a 7-day rest period) were evaluated. The combination
- dose regimen was selected based on the tolerability profile of the 75 mg/m² administered
- in 3-week cycles of docetaxel in combination with 1250 mg/m² twice daily for 14 days of
- 278 XELODA administered in 3-week cycles. The approved dose of 100 mg/m² of docetaxel
- administered in 3-week cycles was the control arm of the phase 3 study.
- 280 XELODA in combination with docetaxel was assessed in an open-label, multicenter,
- 281 randomized trial in 75 centers in Europe, North America, South America, Asia, and
- Australia. A total of 511 patients with metastatic breast cancer resistant to, or recurring
- during or after an anthracycline-containing therapy, or relapsing during or recurring
- within 2 years of completing an anthracycline-containing adjuvant therapy were enrolled.
- 285 Two hundred and fifty-five (255) patients were randomized to receive XELODA
- 286 1250 mg/m² twice daily for 14 days followed by 1 week without treatment and docetaxel
- 287 75 mg/m² as a 1-hour intravenous infusion administered in 3-week cycles. In the
- 288 monotherapy arm, 256 patients received docetaxel 100 mg/m² as a 1-hour intravenous
- infusion administered in 3-week cycles. Patient demographics are provided in **Table 7**.

Table 7 Baseline Demographics and Clinical Characteristics
XELODA and Docetaxel Combination vs Docetaxel in Breast
Cancer Trial

	XELODA + Docetaxel (n=255)	Docetaxel (n=256)
Age (median, years)	52	51
Karnofsky PS (median)	90	90
Site of Disease		
Lymph nodes	121 (47%)	125 (49%)
Liver	116 (45%)	122 (48%)
Bone	107 (42%)	119 (46%)
Lung	95 (37%)	99 (39%)
Skin	73 (29%)	73 (29%)
Prior Chemotherapy		
Anthracycline ¹	255 (100%)	256 (100%)
5-FU	196 (77%)	189 (74%)
Paclitaxel	25 (10%)	22 (9%)
Resistance to an Anthracycline		
No resistance	19 (7%)	19 (7%)
Progression on anthracycline therapy	65 (26%)	73 (29%)
Stable disease after 4 cycles of anthracycline		
therapy	41 (16%)	40 (16%)
Relapsed within 2 years of completion of		
anthracycline-adjuvant therapy	78 (31%)	74 (29%)
Experienced a brief response to anthracycline		
therapy, with subsequent progression while		
on therapy or within 12 months after last dose	51 (20%)	50 (20%)
No. of Prior Chemotherapy Regimens for		
Treatment of Metastatic Disease		
0	89 (35%)	80 (31%)
1	123 (48%)	135 (53%)
2	43 (17%)	39 (15%)
3	0 (0%)	2 (1%)

¹Includes 10 patients in combination and 18 patients in monotherapy arms treated with an anthracenedione

XELODA in combination with docetaxel resulted in statistically significant improvement in time to disease progression, overall survival and objective response rate compared to monotherapy with docetaxel as shown in **Table 8**, **Figure 3**, and **Figure 4**.

Table 8 Efficacy of XELODA and Docetaxel Combination vs Docetaxel Monotherapy

Efficacy Parameter	Combination Therapy	Monotherapy	p-value	Hazard Ratio
Time to Disease Progression				
Median Days	186	128	0.0001	0.643
95% C.I.	(165-198)	(105-136)		
Overall Survival				
Median Days	442	352	0.0126	0.775
95% C.I.	(375-497)	(298-387)		
Response Rate ¹	32%	22%	0.009	NA ²

¹ The response rate reported represents a reconciliation of the investigator and IRC assessments performed by the sponsor according to a predefined algorithm.

 2 NA = Not Applicable

Figure 3 Kaplan-Meier Estimates for Time to Disease Progression XELODA and Docetaxel vs Docetaxel

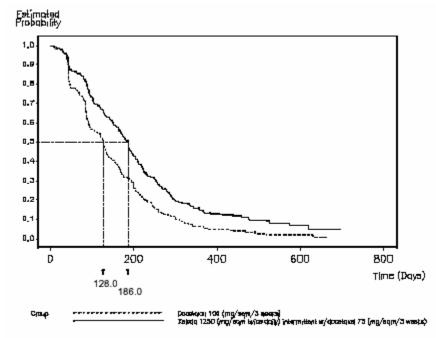
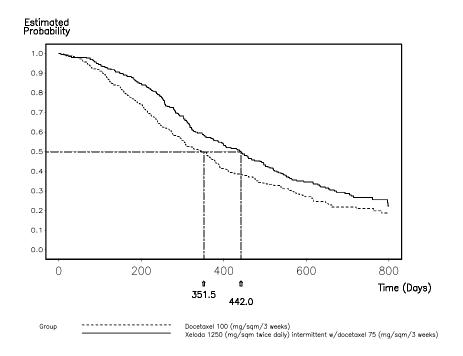


Figure 4 Kaplan-Meier Estimates of Survival XELODA and Docetaxel vs Docetaxel



Breast Cancer Monotherapy

The antitumor activity of XELODA as a monotherapy was evaluated in an open-label single-arm trial conducted in 24 centers in the US and Canada. A total of 162 patients with stage IV breast cancer were enrolled. The primary endpoint was tumor response rate in patients with measurable disease, with response defined as a ≥50% decrease in sum of the products of the perpendicular diameters of bidimensionally measurable disease for at least 1 month. XELODA was administered at a dose of 1255 mg/m² twice daily for 2 weeks followed by a 1-week rest period and given as 3-week cycles. The baseline demographics and clinical characteristics for all patients (n=162) and those with measurable disease (n=135) are shown in **Table 9**. Resistance was defined as progressive disease while on treatment, with or without an initial response, or relapse within 6 months of completing treatment with an anthracycline-containing adjuvant chemotherapy regimen.

Baseline Demographics and Clinical Characteristics Table 9 **Single Arm Breast Cancer Trial**

	Patients With	
		A 11 TO 41 4
	Measurable Disease	All Patients
	(n=135)	(n=162)
Age (median, years)	55	56
Karnofsky PS	90	90
No. Disease Sites		
1-2	43 (32%)	60 (37%)
3-4	63 (46%)	69 (43%)
>5	29 (22%)	34 (21%)
Dominant Site of Disease		
Visceral ¹	101 (75%)	110 (68%)
Soft Tissue	30 (22%)	35 (22%)
Bone	4 (3%)	17 (10%)
Prior Chemotherapy		
Paclitaxel	135 (100%)	162 (100%)
Anthracycline ²	122 (90%)	147 (91%)
5-FU	110 (81%)	133 (82%)
Resistance to Paclitaxel	103 (76%)	124 (77%)
Resistance to an Anthracycline ²	55 (41%)	67 (41%)
Resistance to both Paclitaxel	, , ,	` ,
and an Anthracycline ²	43 (32%)	51 (31%)

327 328

329

330

331

332

323

324

Antitumor responses for patients with disease resistant to both paclitaxel and an anthracycline are shown in Table 10.

Response Rates in Doubly-Resistant Patients Table 10 **Single-Arm Breast Cancer Trial**

	Resistance to Both Paclitaxel and an Anthracycline (n=43)
CR	0
PR^1	11
$CR + PR^1$	11
Response Rate ¹	25.6%
(95% C.I.)	(13.5, 41.2)
Duration of Response, ¹	
Median in days ²	154
(Range)	(63 - 233)

¹Includes 2 patients treated with an anthracenedione

³²⁵ 326 ¹Lung, pleura, liver, peritoneum ²Includes 2 patients treated with an anthracenedione

³³³ ²From date of first response

- For the subgroup of 43 patients who were doubly resistant, the median time to progression was 102 days and the median survival was 255 days. The objective response rate in this population was supported by a response rate of 18.5% (1 CR, 24 PRs) in the overall population of 135 patients with measurable disease, who were less resistant to chemotherapy (see **Table 9**). The median time to progression was 90 days and the median survival was 306 days.

INDICATIONS AND USAGE

Colorectal Cancer

- XELODA is indicated as a single agent for adjuvant treatment in patients with Dukes' C colon cancer who have undergone complete resection of the primary tumor when treatment with fluoropyrimidine therapy alone is preferred. XELODA was non-inferior to 5-fluorouracil and leucovorin (5-FU/LV) for disease-free survival (DFS). Although neither XELODA nor combination chemotherapy prolongs overall survival (OS), combination chemotherapy has been demonstrated to improve disease-free survival compared to 5-FU/LV. Physicians should consider these results when prescribing single-agent XELODA in the adjuvant treatment of Dukes' C colon cancer.
- XELODA is indicated as first-line treatment of patients with metastatic colorectal
 carcinoma when treatment with fluoropyrimidine therapy alone is preferred.
 Combination chemotherapy has shown a survival benefit compared to 5-FU/LV
 alone. A survival benefit over 5-FU/LV has not been demonstrated with
 XELODA monotherapy. Use of XELODA instead of 5-FU/LV in combinations
 has not been adequately studied to assure safety or preservation of the survival
 advantage.

Breast Cancer

- XELODA in combination with docetaxel is indicated for the treatment of patients with metastatic breast cancer after failure of prior anthracycline-containing chemotherapy.
- XELODA monotherapy is also indicated for the treatment of patients with metastatic breast cancer resistant to both paclitaxel and an anthracycline-containing chemotherapy regimen or resistant to paclitaxel and for whom further anthracycline therapy is not indicated, eg, patients who have received cumulative doses of 400 mg/m² of doxorubicin or doxorubicin equivalents. Resistance is defined as progressive disease while on treatment, with or without an initial response, or relapse within 6 months of completing treatment with an anthracycline-containing adjuvant regimen.

CONTRAINDICATIONS

372 XELODA is contraindicated in patients with known hypersensitivity to capecitabine or to 373 any of its components. XELODA is contraindicated in patients who have a known

- 374 hypersensitivity to 5-fluorouracil. XELODA is contraindicated in patients with known
- dihydropyrimidine dehydrogenase (DPD) deficiency. XELODA is also contraindicated in
- patients with severe renal impairment (creatinine clearance below 30 mL/min [Cockroft]
- and Gault]) (see **CLINICAL PHARMACOLOGY: Special Populations**).

WARNINGS

378

- 379 Renal Insufficiency
- 380 Patients with moderate renal impairment at baseline require dose reduction (see
- 381 **DOSAGE AND ADMINISTRATION**). Patients with mild and moderate renal
- 382 impairment at baseline should be carefully monitored for adverse events. Prompt
- interruption of therapy with subsequent dose adjustments is recommended if a patient
- develops a grade 2 to 4 adverse event as outlined in **Table 18** in **DOSAGE AND**
- 385 **ADMINISTRATION**.
- 386 Coagulopathy
- 387 See **Boxed WARNING**.
- 388 **Diarrhea**
- 389 XELODA can induce diarrhea, sometimes severe. Patients with severe diarrhea should be
- 390 carefully monitored and given fluid and electrolyte replacement if they become
- 391 dehydrated. In 875 patients with either metastatic breast or colorectal cancer who
- 392 received XELODA monotherapy, the median time to first occurrence of grade 2 to 4
- diarrhea was 34 days (range from 1 to 369 days). The median duration of grade 3 to 4
- 394 diarrhea was 5 days. National Cancer Institute of Canada (NCIC) grade 2 diarrhea is
- defined as an increase of 4 to 6 stools/day or nocturnal stools, grade 3 diarrhea as an
- increase of 7 to 9 stools/day or incontinence and malabsorption, and grade 4 diarrhea as
- an increase of ≥10 stools/day or grossly bloody diarrhea or the need for parenteral
- 398 support. If grade 2, 3 or 4 diarrhea occurs, administration of XELODA should be
- immediately interrupted until the diarrhea resolves or decreases in intensity to grade 1.
- 400 Following a reoccurrence of grade 2 diarrhea or occurrence of any grade 3 or 4 diarrhea,
- 401 subsequent doses of XELODA should be decreased (see DOSAGE AND
- 402 **ADMINISTRATION**). Standard antidiarrheal treatments (eg, loperamide) are
- 403 recommended.
- 404 Necrotizing enterocolitis (typhlitis) has been reported.
- 405 **Geriatric Patients**
- 406 Patients ≥80 years old may experience a greater incidence of grade 3 or 4 adverse events
- 407 (see **PRECAUTIONS: Geriatric Use**). In 875 patients with either metastatic breast or
- 408 colorectal cancer who received XELODA monotherapy, 62% of the 21 patients ≥80 years
- of age treated with XELODA experienced a treatment-related grade 3 or 4 adverse event:
- 410 diarrhea in 6 (28.6%), nausea in 3 (14.3%), hand-and-foot syndrome in 3 (14.3%), and
- vomiting in 2 (9.5%) patients. Among the 10 patients 70 years of age and greater (no
- 412 patients were >80 years of age) treated with XELODA in combination with docetaxel,

- 413 30% (3 out of 10) of patients experienced grade 3 or 4 diarrhea and stomatitis, and 40%
- 414 (4 out of 10) experienced grade 3 hand-and-foot syndrome.
- 415 Among the 67 patients ≥60 years of age receiving XELODA in combination with
- docetaxel, the incidence of grade 3 or 4 treatment-related adverse events, treatment-
- 417 related serious adverse events, withdrawals due to adverse events, treatment
- discontinuations due to adverse events and treatment discontinuations within the first two
- 419 treatment cycles was higher than in the <60 years of age patient group.
- 420 In 995 patients receiving XELODA as adjuvant therapy for Dukes' C colon cancer after
- 421 resection of the primary tumor, 41% of the 398 patients ≥65 years of age treated with
- 422 XELODA experienced a treatment-related grade 3 or 4 adverse event: hand-and-foot
- 423 syndrome in 75 (18.8%), diarrhea in 52 (13.1%), stomatitis in 12 (3.0%),
- neutropenia/granulocytopenia in 11 (2.8%), vomiting in 6 (1.5%), and nausea in 5 (1.3%)
- 425 patients. In patients ≥65 years of age (all randomized population; capecitabine 188
- patients, 5-FU/LV 208 patients) treated for Dukes' C colon cancer after resection of the
- 427 primary tumor, the hazard ratios for disease-free survival and overall survival for
- 428 XELODA compared to 5-FU/LV were 1.01 (95% C.I. 0.80 1.27) and 1.04 (95% C.I.
- 429 0.79 1.37), respectively.

Pregnancy

430

- 431 XELODA may cause fetal harm when given to a pregnant woman. Capecitabine at doses
- of 198 mg/kg/day during organogenesis caused malformations and embryo death in mice.
- In separate pharmacokinetic studies, this dose in mice produced 5'-DFUR AUC values
- about 0.2 times the corresponding values in patients administered the recommended daily
- dose. Malformations in mice included cleft palate, anophthalmia, microphthalmia,
- oligodactyly, polydactyly, syndactyly, kinky tail and dilation of cerebral ventricles. At
- doses of 90 mg/kg/day, capecitabine given to pregnant monkeys during organogenesis
- 438 caused fetal death. This dose produced 5'-DFUR AUC values about 0.6 times the
- corresponding values in patients administered the recommended daily dose. There are no
- adequate and well-controlled studies in pregnant women using XELODA. If the drug is
- 441 used during pregnancy, or if the patient becomes pregnant while receiving this drug, the
- patient should be apprised of the potential hazard to the fetus. Women of childbearing
- potential should be advised to avoid becoming pregnant while receiving treatment with
- 444 XELODA.

445 **PRECAUTIONS**

446 **General**

- 447 Patients receiving therapy with XELODA should be monitored by a physician
- 448 experienced in the use of cancer chemotherapeutic agents. Most adverse events are
- 449 reversible and do not need to result in discontinuation, although doses may need to be
- withheld or reduced (see **DOSAGE AND ADMINISTRATION**).

451 Combination With Other Drugs

452 Use of XELODA in combination with irinotecan has not been adequately studied.

- 453 Hand-and-Foot Syndrome
- 454 Hand-and-foot syndrome (palmar-plantar erythrodysesthesia or chemotherapy-induced
- acral erythema) is a cutaneous toxicity. Median time to onset was 79 days (range from 11
- 456 to 360 days) with a severity range of grades 1 to 3 for patients receiving XELODA
- 457 monotherapy in the metastatic setting. Grade 1 is characterized by any of the following:
- numbness, dysesthesia/paresthesia, tingling, painless swelling or erythema of the hands
- and/or feet and/or discomfort which does not disrupt normal activities. Grade 2 hand-and-
- 460 foot syndrome is defined as painful erythema and swelling of the hands and/or feet and/or
- 461 discomfort affecting the patient's activities of daily living. Grade 3 hand-and-foot
- syndrome is defined as moist desquamation, ulceration, blistering or severe pain of the
- hands and/or feet and/or severe discomfort that causes the patient to be unable to work or
- 464 perform activities of daily living. If grade 2 or 3 hand-and-foot syndrome occurs,
- administration of XELODA should be interrupted until the event resolves or decreases in
- intensity to grade 1. Following grade 3 hand-and-foot syndrome, subsequent doses of
- 467 XELODA should be decreased (see **DOSAGE AND ADMINISTRATION**).
- 468 Cardiotoxicity
- 469 The cardiotoxicity observed with XELODA includes myocardial infarction/ischemia,
- angina, dysrhythmias, cardiac arrest, cardiac failure, sudden death, electrocardiographic
- changes, and cardiomyopathy. These adverse events may be more common in patients
- with a prior history of coronary artery disease.
- 473 Dihydropyrimidine Dehydrogenase Deficiency
- 474 Rarely, unexpected, severe toxicity (eg, stomatitis, diarrhea, neutropenia and
- 475 neurotoxicity) associated with 5-fluorouracil has been attributed to a deficiency of
- dihydropyrimidine dehydrogenase (DPD) activity. A link between decreased levels of
- 477 DPD and increased, potentially fatal toxic effects of 5-fluorouracil therefore cannot be
- 478 excluded.
- 479 Hepatic Insufficiency
- 480 Patients with mild to moderate hepatic dysfunction due to liver metastases should be
- 481 carefully monitored when XELODA is administered. The effect of severe hepatic
- 482 dysfunction on the disposition of XELODA is not known (see CLINICAL
- 483 PHARMACOLOGY and DOSAGE AND ADMINISTRATION).
- 484 Hyperbilirubinemia
- In 875 patients with either metastatic breast or colorectal cancer who received at least one
- dose of XELODA 1250 mg/m² twice daily as monotherapy for 2 weeks followed by a
- 487 1-week rest period, grade 3 (1.5-3 x ULN) hyperbilirubinemia occurred in 15.2% (n=133)
- of patients and grade 4 (>3 x ULN) hyperbilirubinemia occurred in 3.9% (n=34) of
- patients. Of 566 patients who had hepatic metastases at baseline and 309 patients without
- patients. Of 500 patients who had nepatic inclustases at baseline and 507 patients without
- hepatic metastases at baseline, grade 3 or 4 hyperbilirubinemia occurred in 22.8% and
- 491 12.3%, respectively. Of the 167 patients with grade 3 or 4 hyperbilirubinemia, 18.6%
- 492 (n=31) also had postbaseline elevations (grades 1 to 4, without elevations at baseline) in
- 493 alkaline phosphatase and 27.5% (n=46) had postbaseline elevations in transaminases at

- any time (not necessarily concurrent). The majority of these patients, 64.5% (n=20) and
- 495 71.7% (n=33), had liver metastases at baseline. In addition, 57.5% (n=96) and 35.3%
- 496 (n=59) of the 167 patients had elevations (grades 1 to 4) at both prebaseline and
- 497 postbaseline in alkaline phosphatase or transaminases, respectively. Only 7.8% (n=13)
- and 3.0% (n=5) had grade 3 or 4 elevations in alkaline phosphatase or transaminases.
- 499 In the 596 patients treated with XELODA as first-line therapy for metastatic colorectal
- 500 cancer, the incidence of grade 3 or 4 hyperbilirubinemia was similar to the overall
- 501 clinical trial safety database of XELODA monotherapy. The median time to onset for
- grade 3 or 4 hyperbilirubinemia in the colorectal cancer population was 64 days and
- median total bilirubin increased from 8 µm/L at baseline to 13 µm/L during treatment
- 504 with XELODA. Of the 136 colorectal cancer patients with grade 3 or 4
- 505 hyperbilirubinemia, 49 patients had grade 3 or 4 hyperbilirubinemia as their last
- measured value, of which 46 had liver metastases at baseline.
- 507 In 251 patients with metastatic breast cancer who received a combination of XELODA
- and docetaxel, grade 3 (1.5 to 3 x ULN) hyperbilirubinemia occurred in 7% (n=17) and
- grade 4 (>3 x ULN) hyperbilirubinemia occurred in 2% (n=5).
- 510 If drug-related grade 2 to 4 elevations in bilirubin occur, administration of XELODA
- should be immediately interrupted until the hyperbilirubinemia resolves or decreases in
- 512 intensity to grade 1. NCIC grade 2 hyperbilirubinemia is defined as 1.5 x normal, grade 3
- 513 hyperbilirubinemia as 1.5 to 3 x normal and grade 4 hyperbilirubinemia as >3 x normal.
- 514 (See recommended dose modifications under **DOSAGE AND ADMINISTRATION**.)

515 Hematologic

- In 875 patients with either metastatic breast or colorectal cancer who received a dose of
- 517 1250 mg/m² administered twice daily as monotherapy for 2 weeks followed by a 1-week
- rest period, 3.2%, 1.7%, and 2.4% of patients had grade 3 or 4 neutropenia,
- 519 thrombocytopenia or decreases in hemoglobin, respectively. In 251 patients with
- 520 metastatic breast cancer who received a dose of XELODA in combination with
- docetaxel, 68% had grade 3 or 4 neutropenia, 2.8% had grade 3 or 4 thrombocytopenia,
- and 9.6% had grade 3 or 4 anemia.

523 Carcinogenesis, Mutagenesis and Impairment of Fertility

- 524 Adequate studies investigating the carcinogenic potential of XELODA have not been
- 525 conducted. Capecitabine was not mutagenic in vitro to bacteria (Ames test) or
- mammalian cells (Chinese hamster V79/HPRT gene mutation assay). Capecitabine was
- 527 clastogenic in vitro to human peripheral blood lymphocytes but not clastogenic in vivo to
- mouse bone marrow (micronucleus test). Fluorouracil causes mutations in bacteria and
- 529 yeast. Fluorouracil also causes chromosomal abnormalities in the mouse micronucleus
- 530 test in vivo.

531 Impairment of Fertility

- In studies of fertility and general reproductive performance in mice, oral capecitabine
- doses of 760 mg/kg/day disturbed estrus and consequently caused a decrease in fertility.
- In mice that became pregnant, no fetuses survived this dose. The disturbance in estrus

- was reversible. In males, this dose caused degenerative changes in the testes, including
- decreases in the number of spermatocytes and spermatids. In separate pharmacokinetic
- 537 studies, this dose in mice produced 5'-DFUR AUC values about 0.7 times the
- 538 corresponding values in patients administered the recommended daily dose.

539 Information for Patients (see Patient Package Insert)

- Patients and patients' caregivers should be informed of the expected adverse effects of
- 541 XELODA, particularly nausea, vomiting, diarrhea, and hand-and-foot syndrome, and
- should be made aware that patient-specific dose adaptations during therapy are expected
- and necessary (see **DOSAGE AND ADMINISTRATION**). Patients should be
- 544 encouraged to recognize the common grade 2 toxicities associated with XELODA
- 545 treatment.
- 546 Diarrhea
- Patients experiencing grade 2 diarrhea (an increase of 4 to 6 stools/day or nocturnal
- 548 stools) or greater should be instructed to stop taking XELODA immediately. Standard
- antidiarrheal treatments (eg, loperamide) are recommended.
- 550 Nausea
- Patients experiencing grade 2 nausea (food intake significantly decreased but able to eat
- intermittently) or greater should be instructed to stop taking XELODA immediately.
- Initiation of symptomatic treatment is recommended.
- 554 Vomiting
- Patients experiencing grade 2 vomiting (2 to 5 episodes in a 24-hour period) or greater
- should be instructed to stop taking XELODA immediately. Initiation of symptomatic
- 557 treatment is recommended.
- 558 Hand-and-Foot Syndrome
- Patients experiencing grade 2 hand-and-foot syndrome (painful erythema and swelling of
- the hands and/or feet and/or discomfort affecting the patients' activities of daily living) or
- greater should be instructed to stop taking XELODA immediately.
- 562 Stomatitis
- Patients experiencing grade 2 stomatitis (painful erythema, edema or ulcers of the mouth
- or tongue, but able to eat) or greater should be instructed to stop taking XELODA
- immediately. Initiation of symptomatic treatment is recommended (see **DOSAGE AND**
- 566 **ADMINISTRATION**).
- 567 Fever and Neutropenia:
- Patients who develop a fever of 100.5°F or greater or other evidence of potential
- infection should be instructed to call their physician.

570 **Drug-Food Interaction**

- In all clinical trials, patients were instructed to administer XELODA within 30 minutes
- after a meal. Since current safety and efficacy data are based upon administration with
- food, it is recommended that XELODA be administered with food (see **DOSAGE AND**
- 574 **ADMINISTRATION**).

Drug-Drug Interactions

576 Antacid

575

- 577 The effect of an aluminum hydroxide- and magnesium hydroxide-containing antacid
- 578 (Maalox) on the pharmacokinetics of XELODA was investigated in 12 cancer patients.
- 579 There was a small increase in plasma concentrations of XELODA and one metabolite
- 580 (5'-DFCR); there was no effect on the 3 major metabolites (5'-DFUR, 5-FU and FBAL).

581 Anticoagulants

- Patients receiving concomitant capecitabine and oral coumarin-derivative anticoagulant
- therapy should have their anticoagulant response (INR or prothrombin time) monitored
- closely with great frequency and the anticoagulant dose should be adjusted accordingly
- 585 (see Boxed WARNING and CLINICAL PHARMACOLOGY). Altered coagulation
- 586 parameters and/or bleeding have been reported in patients taking XELODA
- 587 concomitantly with coumarin-derivative anticoagulants such as warfarin and
- 588 phenprocoumon. These events occurred within several days and up to several months
- after initiating XELODA therapy and, in a few cases, within 1 month after stopping
- 590 XELODA. These events occurred in patients with and without liver metastases. In a drug
- interaction study with single-dose warfarin administration, there was a significant
- increase in the mean AUC of S-warfarin. The maximum observed INR value increased
- by 91%. This interaction is probably due to an inhibition of cytochrome P450 2C9 by
- 594 capecitabine and/or its metabolites (see **CLINICAL PHARMACOLOGY**).

CYP2C9 substrates

- 596 Other than warfarin, no formal drug-drug interaction studies between XELODA and
- 597 other CYP2C9 substrates have been conducted. Care should be exercised when
- 598 XELODA is coadministered with CYP2C9 substrates.
- 599 Phenytoin

595

- The level of phenytoin should be carefully monitored in patients taking XELODA and
- phenytoin dose may need to be reduced (see **DOSAGE AND ADMINISTRATION**:
- **Dose Management Guidelines**). Postmarketing reports indicate that some patients
- 603 receiving XELODA and phenytoin had toxicity associated with elevated phenytoin
- levels. Formal drug-drug interaction studies with phenytoin have not been conducted, but
- the mechanism of interaction is presumed to be inhibition of the CYP2C9 isoenzyme by
- 606 capecitabine and/or its metabolites (see PRECAUTIONS: Drug-Drug Interactions:
- 607 Anticoagulants).

- 608 Leucovorin
- The concentration of 5-fluorouracil is increased and its toxicity may be enhanced by
- 610 leucovorin. Deaths from severe enterocolitis, diarrhea, and dehydration have been
- reported in elderly patients receiving weekly leucovorin and fluorouracil.

612 **Pregnancy**

- 613 Teratogenic Effects
- 614 Category D (see WARNINGS). Women of childbearing potential should be advised to
- avoid becoming pregnant while receiving treatment with XELODA.

616 **Nursing Women**

- 617 Lactating mice given a single oral dose of capecitabine excreted significant amounts of
- 618 capecitabine metabolites into the milk. Because of the potential for serious adverse
- 619 reactions in nursing infants from capecitabine, it is recommended that nursing be
- discontinued when receiving XELODA therapy.

621 **Pediatric Use**

- The safety and effectiveness of XELODA in persons <18 years of age have not been
- 623 established.

624 Geriatric Use

- Physicians should pay particular attention to monitoring the adverse effects of XELODA
- in the elderly (see **WARNINGS: Geriatric Patients**).

627 **ADVERSE REACTIONS**

- 628 Adjuvant Colon Cancer
- 629 **Table 11** shows the adverse events occurring in \geq 5% of patients from one phase 3 trial in
- patients with Dukes' C colon cancer who received at least one dose of study medication
- and had at least one safety assessment. A total of 995 patients were treated with 1250
- 632 mg/m² twice a day of XELODA administered for 2 weeks followed by a 1-week rest
- period, and 974 patients were administered 5-FU and leucovorin (20 mg/m² leucovorin
- IV followed by 425 mg/m² IV bolus 5-FU, on days 1-5, every 28 days). The median
- duration of treatment was 164 days for capecitabine-treated patients and 145 days for 5-
- 636 FU/LV-treated patients. A total of 112 (11%) and 73 (7%) capecitabine and 5-FU/LV-
- 200 1 c/2 / treated partenas 11 total of 112 (1770) and 15 (770) experimente and 5 1 c/2 /
- treated patients, respectively, discontinued treatment because of adverse events. A total of
- 638 18 deaths due to all causes occurred either on study or within 28 days of receiving study
- drug: 8 (0.8%) patients randomized to XELODA and 10 (1.0%) randomized to 5-FU/LV.
- Table 12 shows grade 3/4 laboratory abnormalities occurring in ≥1% of patients from
- one phase 3 trial in patients with Dukes' C colon cancer who received at least one dose of
- study medication and had at least one safety assessment.

Table 11

Percent Incidence of Adverse Events Reported in ≥5% of Patients Treated With XELODA or 5-FU/LV for Colon Cancer in the Adjuvant Setting (Safety Population)

	Adjuvant Treatment for Colon Cancer (N=1969)				
		ODA	5-FU/LV		
	(N=995)		(N=9	974)	
Body System/ Adverse Event	All Grades	Grade 3/4	All Grades	Grade 3/4	
Gastrointestinal					
Disorders					
Diarrhea	47	12	65	14	
Nausea	34	2	47	2	
Stomatitis	22	2	60	14	
Vomiting	15	2	21	2	
Abdominal Pain	14	3	16	2	
Constipation	9	-	11	<1	
Upper Abdominal Pain	7	<1	7	<1	
Dyspepsia	6	<1	5	_	
Skin and	-		-		
Subcutaneous					
Tissue Disorders					
Hand-Foot	60	17	9	<1	
Syndrome		17		<u></u>	
Alopecia	6	_	22	<1	
Rash	7	_	8	_	
Erythema	6	1	5	<1	
General Disorders					
and Administration					
Site Conditions					
Fatigue Fatigue	16	<1	16	1	
Pyrexia	7	<1	9	<1	
Asthenia	10	<1	10	1	
Lethargy	10	<1	9	<1	
Nervous System	10	`-		`*	
Disorders					
Dizziness	6	<1	6	_	
Headache	5	<1	6	<1	
Dysgeusia	6	-	9	-	
Metabolism and					
Nutrition Disorders					
Anorexia	9	<1	11	<1	

Conjunctivitis	5	<1	6	<1
Blood and Lymphatic System Disorders Neutropenia	2	<1	8	5
Respiratory Thoracic and Mediastinal Disorders Epistaxis	2	-	5	-

Table 12

Percent Incidence of Grade 3/4 Laboratory Abnormalities
Reported in ≥1% of Patients Receiving XELODA
Monotherapy for Adjuvant Treatment of Colon Cancer
(Safety Population)

	XELODA	IV 5-FU/LV
	(n=995)	(n=974)
Adverse Event	Grade 3/4 %	Grade 3/4 %
Increased ALAT (SGPT)	1.6	0.6
Increased calcium	1.1	0.7
Decreased calcium	2.3	2.2
Decreased hemoglobin	1.0	1.2
Decreased lymphocytes	13.0	13.0
Decreased neutrophils*	2.2	26.2
Decreased neutrophils/granulocytes	2.4	26.4
Decreased platelets	1.0	0.7
Increased bilirubin**	20	6.3

Metastatic Colorectal Cancer

Table 13 shows the adverse events occurring in ≥5% of patients from pooling the two phase 3 trials in first line metastatic colorectal cancer. A total of 596 patients with metastatic colorectal cancer were treated with 1250 mg/m² twice a day of XELODA administered for 2 weeks followed by a 1-week rest period, and 593 patients were administered 5-FU and leucovorin in the Mayo regimen (20 mg/m² leucovorin IV followed by 425 mg/m² IV bolus 5-FU, on days 1-5, every 28 days). In the pooled colorectal database the median duration of treatment was 139 days for capecitabine-treated patients and 140 days for 5-FU/LV-treated patients. A total of 78 (13%) and 63 (11%) capecitabine and 5-FU/LV-treated patients, respectively, discontinued treatment

^{*}The incidence of grade 3/4 white blood cell abnormalities was 1.3% in the XELODA arm and 4.9% in the IV 5-FU/LV arm.

^{**}It should be noted that grading was according to NCIC CTC Version 1 (May, 1994). In the NCIC-CTC Version 1, hyperbilirubinemia grade 3 indicates a bilirubin value of 1.5 to $3.0 \times$ upper limit of normal (ULN) range, and grade 4 a value of $> 3.0 \times$ ULN. The NCI CTC Version 2 and above define a grade 3 bilirubin value of $> 3.0 \times$ ULN, and grade 4 values $> 10.0 \times$ ULN.

because of adverse events/intercurrent illness. A total of 82 deaths due to all causes occurred either on study or within 28 days of receiving study drug: 50 (8.4%) patients randomized to XELODA and 32 (5.4%) randomized to 5-FU/LV.

Table 13 Pooled Phase 3 Colorectal Trials:

Percent Incidence of Adverse Events in ≥5% of Patients

672

673

Adverse Event		XELODA			5-FU/LV		
		(n=596)			(n=593)		
	Total	Grade 3	Grade 4	Total	Grade 3	Grade 4	
	%	%	%	%	%	%	
Number of Patients With > One							
Adverse Event	96	52	9	94	45	9	
Body System/Adverse Event							
GI							
Diarrhea	55	13	2	61	10	2	
Nausea	43	4	_	51	3	<1	
Vomiting	27	4	<1	30	4	<1	
Stomatitis	25	2	<1	62	14	1	
Abdominal Pain	35	9	<1	31	5	_	
Gastrointestinal Motility Disorder	10	<1	_	7	<1	_	
Constipation	14	1	<1	17	1	_	
Oral Discomfort	10	_	_	10	_	_	
Upper GI Inflammatory Disorders	8	<1	_	10	1	_	
Gastrointestinal Hemorrhage	6	1	<1	3	1	_	
Ileus	6	4	1	5	2	1	
Skin and Subcutaneous							
Hand-and-Foot Syndrome	54	17	NA	6	1	NA	
Dermatitis	27	1	_	26	1	_	
Skin Discoloration	7	<1	_	5	_	_	
Alopecia	6	_	_	21	<1	_	
General							
Fatigue/Weakness	42	4	_	46	4	_	
Pyrexia	18	1	_	21	2	_	
Edema	15	1	_	9	1	_	
Pain	12	1	_	10	1	_	
Chest Pain	6	1	_	6	1	<1	
Neurological							
Peripheral Sensory Neuropathy	10	_	_	4		_	
Headache	10	1		7	_		
Dizziness*	8	<1		8	<1	_	
Insomnia	7	_		7	_	_	
Taste Disturbance	6	1	_	11	<1	1	

Adverse Event	XELODA		5-FU/LV			
		(n=596)			(n=593)	
	Total	Grade 3	Grade 4	Total	Grade 3	Grade 4
	%	%	%	%	%	%
Metabolism						
Appetite Decreased	26	3	<1	31	2	<1
Dehydration	7	2	<1	8	3	1
Eye						
Eye Irritation	13	_	_	10	<1	_
Vision Abnormal	5	_	_	2	_	_
	-					
Respiratory	1.4			10		
Dyspnea	14	1	_	10	<1	1
Cough	7	<1	1	8	_	_
Pharyngeal Disorder	5	_	_	5	_	_
Epistaxis	3	<1	_	6	_	_
Sore Throat	2	_	_	6	_	_
Musculoskeletal						
Back Pain	10	2	_	9	<1	_
Arthralgia	8	1	_	6	1	_
Vascular						
Venous Thrombosis	8	3	<1	6	2	_
Psychiatric						
Mood Alteration	5	_	_	6	<1	_
Depression	5	_	_	4	<1	_
Infections						
Viral	5	<1	_	5	<1	
	3	<u></u>	_	3	<u></u>	_
Blood and Lymphatic						
Anemia	80	2	<1	79	1	<1
Neutropenia	13	1	2	46	8	13
Hepatobiliary						
Hyperbilirubinemia	48	18	5	17	3	3

674 Not observed

677 678

679

680

681

682

683

684

675 * Excluding vertigo 676

NA = Not Applicable

Breast Cancer Combination

The following data are shown for the combination study with XELODA and docetaxel in patients with metastatic breast cancer in Table 14 and Table 15. In the XELODA and docetaxel combination arm the treatment was XELODA administered orally 1250 mg/m² twice daily as intermittent therapy (2 weeks of treatment followed by 1 week without treatment) for at least 6 weeks and docetaxel administered as a 1-hour intravenous infusion at a dose of 75 mg/m² on the first day of each 3-week cycle for at least 6 weeks.

In the monotherapy arm docetaxel was administered as a 1-hour intravenous infusion at a dose of 100 mg/m² on the first day of each 3-week cycle for at least 6 weeks. The mean duration of treatment was 129 days in the combination arm and 98 days in the monotherapy arm. A total of 66 patients (26%) in the combination arm and 49 (19%) in the monotherapy arm withdrew from the study because of adverse events. The percentage of patients requiring dose reductions due to adverse events was 65% in the combination arm and 36% in the monotherapy arm. The percentage of patients requiring treatment interruptions due to adverse events in the combination arm was 79%. Treatment interruptions were part of the dose modification scheme for the combination therapy arm but not for the docetaxel monotherapy-treated patients.

Table 14 Percent Incidence of Adverse Events Considered Related or Unrelated to Treatment in ≥5% of Patients Participating in the XELODA and Docetaxel Combination vs Docetaxel Monotherapy Study

Adverse Event	XELOI	XELODA 1250 mg/m²/bid Docetaxel					
	W	With Docetaxel			$100 \text{ mg/m}^2/3 \text{ weeks}$		
	75 ı	$mg/m^2/3$ w	eeks				
		(n=251)			(n=255)		
	Total	Grade 3	Grade 4	Total	Grade 3	Grade 4	
	%	%	%	%	%	%	
Number of Patients With at							
Least One Adverse Event	99	76.5	29.1	97	57.6	31.8	
Body System/Adverse Event							
GI							
Diarrhea	67	14	<1	48	5	<1	
Stomatitis	67	17	<1	43	5	-	
Nausea	45	7	_	36	2	-	
Vomiting	35	4	1	24	2	_	
Constipation	20	2	_	18	-	-	
Abdominal Pain	30	<3	<1	24	2	_	
Dyspepsia	14	_	_	8	1	_	
Dry Mouth	6	<1	_	5	_	_	
Skin and Subcutaneous							
Hand-and-Foot Syndrome	63	24	NA	8	1	NA	
Alopecia	41	6	_	42	7	_	
Nail Disorder	14	2	_	15	_	_	
Dermatitis	8	_	_	11	1	_	
Rash Erythematous	9	<1	_	5	_	_	
Nail Discoloration	6	_	_	4	<1	_	
Onycholysis	5	1	_	5	1	_	
Pruritus	4	_	_	5	_	_	

Adverse Event	W	XELODA 1250 mg/m²/bid With Docetaxel 75 mg/m²/3 weeks			Docetaxel 100 mg/m²/3 weeks	
		(n=251)		(n=255)		
	Total	Grade 3	Grade 4	Total	Grade 3	Grade 4
	%	%	%	%	%	%
General						
Pyrexia	28	2	_	34	2	_
Asthenia	26	4	<1	25	6	_
Fatigue	22	4	_	27	6	_
Weakness	16	2	_	11	2	_
Pain in Limb	13	<1	_	13	2	_
Lethargy	7	_	_	6	2	_
Pain	7	<1	_	5	1	_
Chest Pain (non-cardiac)	4	<1	_	6	2	_
Influenza-like Illness	5	_	_	5	_	_
Neurological						
Taste Disturbance	16	<1	_	14	<1	_
Headache	15	3	_	15	2	_
Paresthesia	12	<1	_	16	1	_
Dizziness	12	_	_	8	<1	_
Insomnia	8	_	_	10	<1	_
Peripheral Neuropathy	6	_	_	10	1	_
Hypoaesthesia	4	<1	_	8	<1	_
Metabolism						
Anorexia	13	1	_	11	<1	_
Appetite Decreased	10	_	_	5	_	_
Weight Decreased	7	_	_	5	_	_
Dehydration	10	2	_	7	<1	<1
Eye						
Lacrimation Increased	12	_	_	7	<1	_
Conjunctivitis	5	_	_	4	_	_
Eye Irritation	5	_	_	1	_	_
Musculoskeletal				-		
Arthralgia	15	2	_	24	3	_
Myalgia	15	2	_	25	2	_
Back Pain	12	<1	_	11	3	_
Bone Pain	8	<1	_	10	2	_
Cardiac		1		-		
Edema	33	<2	_	34	<3	1

Adverse Event	XELODA 1250 mg/m²/bid With Docetaxel		Docetaxel 100 mg/m²/3 weeks			
	75 n	$mg/m^2/3$ w	eeks			
		(n=251)			(n=255)	1
	Total	Grade 3	Grade 4	Total	Grade 3	Grade 4
	%	%	%	%	%	%
Blood						
Neutropenic Fever	16	3	13	21	5	16
Respiratory						
Dyspnea	14	2	<1	16	2	_
Cough	13	1	_	22	<1	_
Sore Throat	12	2	_	11	<1	_
Epistaxis	7	<1	_	6	_	_
Rhinorrhea	5	_	_	3	_	_
Pleural Effusion	2	1	_	7	4	_
Infection						
Oral Candidiasis	7	<1	_	8	<1	_
Urinary Tract Infection	6	<1	_	4	_	_
Upper Respiratory Tract	4	_	_	5	1	_
Vascular						
Flushing	5	_	_	5	_	_
Lymphoedema	3	<1	_	5	1	_
Psychiatric						
Depression	5	_	_	5	1	_

699 – Not observed 700 NA = Not Applicable

Table 15 Percent of Patients With Laboratory Abnormalities Participating in the XELODA and Docetaxel Combination vs Docetaxel Monotherapy Study

Adverse Event	XELODA 1250 mg/m²/bid With Docetaxel 75 mg/m²/ 3 weeks			Docetaxel 100 mg/m²/ 3 weeks		
	/ / I	(n=251)	0 1 4	TD 4 1	(n=255)	G 1.4
Body System/Adverse Event	Total %	Grade 3	Grade 4 %	Total %	Grade 3	Grade 4 %
Hematologic						
Leukopenia	91	37	24	88	42	33
Neutropenia/Granulocytopenia	86	20	49	87	10	66
Thrombocytopenia	41	2	1	23	1	2
Anemia	80	7	3	83	5	<1
Lymphocytopenia	99	48	41	98	44	40
Hepatobiliary						
Hyperbilirubinemia	20	7	2	6	2	2

706 Breast Cancer XELODA Monotherapy

711

712

713714

The following data are shown for the study in stage IV breast cancer patients who received a dose of 1250 mg/m² administered twice daily for 2 weeks followed by a 1-week rest period. The mean duration of treatment was 114 days. A total of 13 out of 162 patients (8%) discontinued treatment because of adverse events/intercurrent illness.

Table 16 Percent Incidence of Adverse Events Considered Remotely, Possibly or Probably Related to Treatment in ≥5% of Patients Participating in the Single Arm Trial in Stage IV Breast Cancer

Adverse Event	Phase 2 Trial in Stage IV Breast Cancer (n=162)				
Body System/Adverse Event	Total %	Grade 3	Grade 4		
GI					
Diarrhea	57	12	3		
Nausea	53	4	_		
Vomiting	37	4	_		
Stomatitis	24	7	_		
Abdominal Pain	20	4	_		
Constipation	15	1	_		
Dyspepsia	8	_	_		
Skin and Subcutaneous					
Hand-and-Foot Syndrome	57	11	NA		
Dermatitis	37	1	_		
Nail Disorder	7	_	_		
General					
Fatigue	41	8	_		
Pyrexia	12	1	_		
Pain in Limb	6	1	_		
Neurological					
Paresthesia	21	1	_		
Headache	9	1	_		
Dizziness	8	_	_		
Insomnia	8	_	_		
Metabolism					
Anorexia	23	3	_		
Dehydration	7	4	1		
Eye					
Eye Irritation	15	_			
Musculoskeletal					
Myalgia	9	_	_		

Adverse Event	Phase 2 Trial in Stage IV Breast Cancer (n=162)				
Body System/Adverse Event	Total %	Grade 3 %	Grade 4 %		
Cardiac					
Edema	9	1	_		
Blood					
Neutropenia	26	2	2		
Thrombocytopenia	24	3	1		
Anemia	72	3	1		
Lymphopenia	94	44	15		
Hepatobiliary					
Hyperbilirubinemia	22	9	2		

- 715 Not observed
- NA = Not Applicable

717 XELODA and Docetaxel in Combination

- 718 Shown below by body system are the clinically relevant adverse events in <5% of
- 719 patients in the overall clinical trial safety database of 251 patients (Study Details)
- 720 reported as related to the administration of XELODA in combination with docetaxel and
- that were clinically at least remotely relevant. In parentheses is the incidence of grade 3
- and 4 occurrences of each adverse event.
- 723 It is anticipated that the same types of adverse events observed in the XELODA
- 724 monotherapy studies may be observed in patients treated with the combination of
- 725 XELODA plus docetaxel.
- 726 Gastrointestinal: ileus (0.39), necrotizing enterocolitis (0.39), esophageal ulcer (0.39),
- hemorrhagic diarrhea (0.80)
- Neurological: ataxia (0.39), syncope (1.20), taste loss (0.80), polyneuropathy (0.39),
- 729 migraine (0.39)
- 730 *Cardiac:* supraventricular tachycardia (0.39)
- 731 *Infection:* neutropenic sepsis (2.39), sepsis (0.39), bronchopneumonia (0.39)
- 732 Blood and Lymphatic: agranulocytosis (0.39), prothrombin decreased (0.39)
- 733 Vascular: hypotension (1.20), venous phlebitis and thrombophlebitis (0.39), postural
- hypotension (0.80)
- 735 *Renal:* renal failure (0.39)
- 736 Hepatobiliary: jaundice (0.39), abnormal liver function tests (0.39), hepatic failure
- 737 (0.39), hepatic coma (0.39), hepatotoxicity (0.39)
- 738 *Immune System:* hypersensitivity (1.20)

- 739 **XELODA Monotherapy Metastatic Breast and Colorectal Cancer**
- 740 Shown below by body system are the clinically relevant adverse events in <5% of
- 741 patients in the overall clinical trial safety database of 875 patients (phase 3 colorectal
- studies 596 patients, phase 2 colorectal study 34 patients, phase 2 breast cancer
- studies 245 patients) reported as related to the administration of XELODA and that
- were clinically at least remotely relevant. In parentheses is the incidence of grade 3 or 4
- occurrences of each adverse event.
- 746 Gastrointestinal: abdominal distension, dysphagia, proctalgia, ascites (0.1), gastric ulcer
- 747 (0.1), ileus (0.3), toxic dilation of intestine, gastroenteritis (0.1)
- 748 Skin and Subcutaneous: nail disorder (0.1), sweating increased (0.1), photosensitivity
- reaction (0.1), skin ulceration, pruritus, radiation recall syndrome (0.2)
- 750 General: chest pain (0.2), influenza-like illness, hot flushes, pain (0.1), hoarseness,
- 751 irritability, difficulty in walking, thirst, chest mass, collapse, fibrosis (0.1), hemorrhage,
- 752 edema, sedation
- Neurological: insomnia, ataxia (0.5), tremor, dysphasia, encephalopathy (0.1), abnormal
- coordination, dysarthria, loss of consciousness (0.2), impaired balance
- 755 Metabolism: increased weight, cachexia (0.4), hypertriglyceridemia (0.1), hypokalemia,
- 756 hypomagnesemia
- 757 Eye: conjunctivitis
- 758 Respiratory: cough (0.1), epistaxis (0.1), asthma (0.2), hemoptysis, respiratory distress
- 759 (0.1), dyspnea
- 760 Cardiac: tachycardia (0.1), bradycardia, atrial fibrillation, ventricular extrasystoles,
- extrasystoles, myocarditis (0.1), pericardial effusion
- 762 Infections: laryngitis (1.0), bronchitis (0.2), pneumonia (0.2), bronchopneumonia (0.2),
- keratoconjunctivitis, sepsis (0.3), fungal infections (including candidiasis) (0.2)
- 764 Musculoskeletal: myalgia, bone pain (0.1), arthritis (0.1), muscle weakness
- 765 Blood and Lymphatic: leukopenia (0.2), coagulation disorder (0.1), bone marrow
- depression (0.1), idiopathic thrombocytopenia purpura (1.0), pancytopenia (0.1)
- 767 Vascular: hypotension (0.2), hypertension (0.1), lymphoedema (0.1), pulmonary
- 768 embolism (0.2), cerebrovascular accident (0.1)
- 769 *Psychiatric*: depression, confusion (0.1)
- 770 *Renal:* renal impairment (0.6)
- 771 Ear: vertigo
- 772 Hepatobiliary: hepatic fibrosis (0.1), hepatitis (0.1), cholestatic hepatitis (0.1), abnormal
- 773 liver function tests
- 774 *Immune System:* drug hypersensitivity (0.1)

775 *Postmarketing:* hepatic failure, lacrimal duct stenosis

OVERDOSAGE

776

787

801

802

- The manifestations of acute overdose would include nausea, vomiting, diarrhea, gastrointestinal irritation and bleeding, and bone marrow depression. Medical management of overdose should include customary supportive medical interventions aimed at correcting the presenting clinical manifestations. Although no clinical experience using dialysis as a treatment for XELODA overdose has been reported, dialysis may be of benefit in reducing circulating concentrations of 5'-DFUR, a low–molecular-weight metabolite of the parent compound.
- Single doses of XELODA were not lethal to mice, rats, and monkeys at doses up to 2000 mg/kg (2.4, 4.8, and 9.6 times the recommended human daily dose on a mg/m² basis).

DOSAGE AND ADMINISTRATION

The recommended dose of XELODA is 1250 mg/m² administered orally twice daily 788 (morning and evening; equivalent to 2500 mg/m² total daily dose) for 2 weeks followed 789 790 by a 1-week rest period given as 3-week cycles. XELODA tablets should be swallowed 791 with water within 30 minutes after a meal. In combination with docetaxel, the recommended dose of XELODA is 1250 mg/m² twice daily for 2 weeks followed by a 792 1-week rest period, combined with docetaxel at 75 mg/m² as a 1-hour intravenous 793 794 infusion every 3 weeks. Pre-medication, according to the docetaxel labeling, should be 795 started prior to docetaxel administration for patients receiving the XELODA plus docetaxel combination. Table 17 displays the total daily dose by body surface area and 796 797 the number of tablets to be taken at each dose.

Adjuvant treatment in patients with Dukes' C colon cancer is recommended for a total of 6 months, ie, XELODA 1250 mg/m² orally twice daily for 2 weeks followed by a 1-week rest period, given as 3-week cycles for a total of 8 cycles (24 weeks).

Table 17 XELODA Dose Calculation According to Body Surface Area

	Dose Level 1250 mg/m ² Twice a Day		Number of Tablets to be Taken at		
Surface Area	Total Daily*	Each Dose (Morning and Evening 150 mg 500 mg			
(\mathbf{m}^2)	Dose (mg)	no mg	zoo mg		
≤ 1.25	3000	0	3		
1.26 - 1.37	3300	1	3		
1.38 - 1.51	3600	2	3		
1.52 - 1.65	4000	0	4		
1.66 - 1.77	4300	1	4		
1.78 - 1.91	4600	2	4		
1.92 - 2.05	5000	0	5		
2.06 - 2.17	5300	1	5		
≥ 2.18	5600	2	5		

*Total Daily Dose divided by 2 to allow equal morning and evening doses

Dose Management Guidelines

XELODA dosage may need to be individualized to optimize patient management. Patients should be carefully monitored for toxicity and doses of XELODA should be modified as necessary to accommodate individual patient tolerance to treatment (see **CLINICAL STUDIES**). Toxicity due to XELODA administration may be managed by symptomatic treatment, dose interruptions and adjustment of XELODA dose. Once the dose has been reduced it should not be increased at a later time.

The dose of phenytoin and the dose of coumarin-derivative anticoagulants may need to be reduced when either drug is administered concomitantly with XELODA (see

PRECAUTIONS: Drug-Drug Interactions).

XELODA dose modification scheme as described below (see **Table 18** and **Table 19**) is recommended for the management of adverse events.

Table 18 XELODA in Combination With Docetaxel Dose Reduction Schedule

Toxicity NCIC Grades*	Grade 2	Grade 3	Grade 4
1st appearance	Grade 2 occurring during the 14 days of XELODA treatment: interrupt XELODA treatment until resolved to grade 0-1. Treatment may be resumed during the cycle at the same dose of XELODA. Doses of XELODA missed during a treatment cycle are not to be replaced. Prophylaxis for toxicities should be implemented where possible. Grade 2 persisting at the time the next XELODA/docetaxel treatment is due: delay treatment until resolved to grade 0-1, then continue at 100% of the original XELODA and docetaxel dose. Prophylaxis for toxicities should be implemented where possible.	Grade 3 occurring during the 14 days of XELODA treatment: interrupt the XELODA treatment until resolved to grade 0-1. Treatment may be resumed during the cycle at 75% of the XELODA dose. Doses of XELODA missed during a treatment cycle are not to be replaced. Prophylaxis for toxicities should be implemented where possible. Grade 3 persisting at the time the next XELODA/docetaxel treatment is due: delay treatment until resolved to grade 0-1. For patients developing grade 3 toxicity at any time during the treatment cycle, upon resolution to grade 0-1, subsequent treatment cycles should be continued at 75% of the original XELODA dose and at 55	Discontinue treatment unless treating physician considers it to be in the best interest of the patient to continue with XELODA at 50% of original dose.

Toxicity	Grade 2	Grade 3	Grade 4
NCIC Grades*	Grade 2	Grade 3	Graue 4
		mg/m² of docetaxel. Prophylaxis for toxicities should be implemented where possible.	
2nd appearance of same toxicity	Grade 2 occurring during the 14 days of XELODA treatment: interrupt XELODA treatment until resolved to grade 0-1. Treatment may be resumed during the cycle at 75% of original XELODA dose. Doses of XELODA missed during a treatment cycle are not to be replaced. Prophylaxis for toxicities should be implemented where possible.	Grade 3 occurring during the 14 days of XELODA treatment: interrupt the XELODA treatment until resolved to grade 0-1. Treatment may be resumed during the cycle at 50% of the XELODA dose. Doses of XELODA missed during a treatment cycle are not to be replaced. Prophylaxis for toxicities should be implemented where possible.	Discontinue treatment.
	Grade 2 persisting at the time the next XELODA/docetaxel treatment is due: delay treatment until resolved to grade 0-1.	Grade 3 persisting at the time the next XELODA/docetaxel treatment is due: delay treatment until resolved to grade 0-1.	
	For patients developing 2nd occurrence of grade 2 toxicity at any time during the treatment cycle, upon resolution to grade 0-1, subsequent treatment cycles should be continued at 75% of the original XELODA dose and at 55 mg/m² of docetaxel. Prophylaxis for toxicities should be implemented where possible.	For patients developing grade 3 toxicity at any time during the treatment cycle, upon resolution to grade 0-1, subsequent treatment cycles should be continued at 50% of the original XELODA dose and the docetaxel discontinued. Prophylaxis for toxicities should be implemented where possible.	
3rd appearance of same toxicity	Grade 2 occurring during the 14 days of XELODA treatment: interrupt XELODA treatment until resolved to grade 0-1. Treatment may be resumed during the cycle at 50% of the original XELODA dose. Doses of XELODA missed during a treatment cycle are not to be replaced.	Discontinue treatment.	

Toxicity NCIC Grades*	Grade 2	Grade 3	Grade 4
	Prophylaxis for toxicities should be implemented where possible. Grade 2 persisting at the time the next XELODA/docetaxel treatment is due: delay treatment until resolved to grade 0-1.		
	For patients developing 3rd occurrence of grade 2 toxicity at any time during the treatment cycle, upon resolution to grade 0-1, subsequent treatment cycles should be continued at 50% of the original XELODA dose and the docetaxel discontinued. Prophylaxis for toxicities should be implemented where possible.		
4th appearance of same toxicity	Discontinue treatment.	n Tovicity Critorio ware wad	

^{*}National Cancer Institute of Canada Common Toxicity Criteria were used except for hand-and-foot syndrome (see **PRECAUTIONS**).

Dose modification for the use of XELODA as monotherapy is shown in **Table 19**.

Recommended Dose Modifications with XELODA Monotherapy

Toxicity NCIC Grades*	During a Course of Therapy	Dose Adjustment for Next Treatment (% of starting dose)
• Grade 1	Maintain dose level	Maintain dose level
• Grade 2	I	
-1 st appearance	Interrupt until resolved to grade 0-1	100%
-2nd appearance	Interrupt until resolved to grade 0-1	75%
-3rd appearance	Interrupt until resolved to grade 0-1	50%
-4 th appearance	Discontinue treatment permanently	
• Grade 3		
-1 st appearance	Interrupt until resolved to grade 0-1	75%
-2nd appearance	Interrupt until resolved to grade 0-1	50%
-3rd appearance	Discontinue treatment permanently	
• Grade 4		
-1 st appearance	Discontinue permanently	50%
	OR	
	If physician deems it to be in the	
	patient's best interest to continue,	
	interrupt until resolved to grade 0-1	

^{*}National Cancer Institute of Canada Common Toxicity Criteria were used except for the hand-and-foot syndrome (see **PRECAUTIONS**).

Dosage modifications are not recommended for grade 1 events. Therapy with XELODA should be interrupted upon the occurrence of a grade 2 or 3 adverse experience. Once the adverse event has resolved or decreased in intensity to grade 1, then XELODA therapy may be restarted at full dose or as adjusted according to **Table 18** and **Table 19**. If a grade 4 experience occurs, therapy should be discontinued or interrupted until resolved or decreased to grade 1, and therapy should be restarted at 50% of the original dose. Doses of XELODA omitted for toxicity are not replaced or restored; instead the patient should resume the planned treatment cycles.

Adjustment of Starting Dose in Special Populations

Hepatic Impairment

824

825

826 827

828

829 830

831

832

833

834

835

836

840

- 837 In patients with mild to moderate hepatic dysfunction due to liver metastases, no starting
- dose adjustment is necessary; however, patients should be carefully monitored. Patients
- with severe hepatic dysfunction have not been studied.

Renal Impairment

- No adjustment to the starting dose of XELODA is recommended in patients with mild
- renal impairment (creatinine clearance = 51 to 80 mL/min [Cockroft and Gault, as shown
- below]). In patients with moderate renal impairment (baseline creatinine clearance = 30

844 to 50 mL/min), a dose reduction to 75% of the XELODA starting dose when used as monotherapy or in combination with docetaxel (from 1250 mg/m² to 950 mg/m² twice 845 daily) is recommended (see CLINICAL PHARMACOLOGY: Special Populations). 846 847 Subsequent dose adjustment is recommended as outlined in Table 18 and Table 19 if a 848 patient develops a grade 2 to 4 adverse event (see WARNINGS). The starting dose 849 adjustment recommendations for patients with moderate renal impairment apply both to XELODA monotherapy and XELODA in combination use with docetaxel. 850 851 Cockroft and Gault Equation: 852 (140 - age [yrs]) (body wt [kg]) Creatinine clearance for males = 853 854 (72) (serum creatinine [mg/dL]) Creatinine clearance for females = 0.85 x male value 855 Geriatrics 856 857 Physicians should exercise caution in monitoring the effects of XELODA in the elderly. Insufficient data are available to provide a dosage recommendation. 858 859 **HOW SUPPLIED** 860 XELODA is supplied as biconvex, oblong film-coated tablets, available in bottles as 861 follows: 150 mg 862 863 color: light peach 864 engraving: XELODA 150 the other on one side, on 150 mg tablets are packaged in bottles of 60 (NDC 0004-1100-20). 865 866 500 mg 867 color: peach XELODA 868 engraving: side. 500 the other on one on 500 mg tablets are packaged in bottles of 120 (NDC 0004-1101-50). 869 870 **Storage Conditions** 871 Store at 25°C (77°F); excursions permitted to 15° to 30°C (59° to 86°F). [See USP 872 Controlled Room Temperature]. KEEP TIGHTLY CLOSED. 873 Maalox is a registered trademark of Novartis Consumer Health. 874 Taxotere is a registered trademark of Aventis Pharmaceuticals Inc. 875 For full Taxotere prescribing information, please refer to Taxotere Package Insert. 876 877 Distributed by:

Roche	Pharmac
(Roche)	Pharma

ceuticals

Roche Laboratories Inc. 340 Kingsland Street Nutley, New Jersey 07110-1199

879 27898939

878

880 Revised: Month Year

881 Copyright © 1999-xxxx by Roche Laboratories Inc. All rights reserved.



1	Hoone
2 3	Patient Information XELODA® (capecitabine) TABLETS
4	RX ONLY
5 6 7 8 9	Read this leaflet before you start taking XELODA® [zeh-LOE-duh] and each time you refill your prescription in case the information has changed. This leaflet contain important information about XELODA. However, this information does not take the place of talking with your doctor. This information cannot cover all possible risks and benefits of XELODA. Your doctor should always be your first choice for discussing you medical condition and this medicine.
11	What is XELODA?
12 13 14	XELODA is a medicine you take by mouth (orally). XELODA is changed in the body to 5-fluorouracil (5-FU). In some patients with colon, rectum or breast cancer, 5-FU stop cancer cells from growing and decreases the size of the tumor.
15	XELODA is used to treat:
116 117 118 119 120 221 222 223 224 225 226 227	 cancer of the colon after surgery cancer of the colon or rectum (colorectal cancer) that has spread to other parts of the body (metastatic colorectal cancer). You should know that in studies, other medicines showed improved survival when they were taken together with 5-FU and leucovorin. In studies, XELODA was no worse than 5-FU and leucovorin taken together but did not improve survival compared to these two medicines. breast cancer that has spread to other parts of the body (metastatic breast cancer) together with another medicine called docetaxel (Taxotere[®]) breast cancer that has spread to other parts of the body and has not improved after treatment with other medicines such as paclitaxel (Taxol[®]) and anthracycline-containing medicine such as Adriamycin[®] and doxorubicin
29	What is the most important information about XELODA?
30 31 32 33 34 35	XELODA may increase the effect of other medicines used to thin your blood such a warfarin (Coumadin [®]). It is very important that your doctor knows if you are taking blood thinner such as warfarin because XELODA may increase the effect of thi medicine and could lead to serious side effects. If you are taking blood thinners and XELODA, your doctor needs to check more often how fast your blood clots and change the dose of the blood thinner, if needed.

Who should not take XELODA? 36

37 1. DO NOT TAKE XELODA IF YOU

- 38 are nursing a baby. Tell your doctor if you are nursing. XELODA may pass to the 39 baby in your milk and harm the baby.
- 40 are allergic to 5-fluorouracil
- 41 are allergic to capecitabine or to any of the ingredients in XELODA
- 42 - have been told that you lack the enzyme DPD (dihydropyrimidine dehydrogenase)

2. TELL YOUR DOCTOR IF YOU 43

- 44 - take a blood thinner such as warfarin (Coumadin). This is very important because
- 45 XELODA may increase the effect of the blood thinner. If you are taking blood
- 46 thinners and XELODA, your doctor needs to check more often how fast your blood 47 clots and change the dose of the blood thinner, if needed.
- take phenytoin (Dilantin[®]). Your doctor needs to test the levels of phenytoin in your 48 49 blood more often or change your dose of phenytoin.
- 50 are pregnant or think you may be pregnant. XELODA may harm your unborn child.
- 51 - have kidney problems. Your doctor may prescribe a different medicine or lower the
- 52 XELODA dose.
- 53 - have liver problems. You may need to be checked for liver problems while you take
- 54 XELODA.

57

- 55 have heart problems because you could have more side effects related to your heart.
- 56 take the vitamin folic acid. It may affect how XELODA works.

How should I take XELODA?

- 58 Take XELODA exactly as your doctor tells you to. Your doctor will prescribe a dose and
- 59 treatment plan that is right for you. Your doctor may want you to take both 150 mg and
- 60 500 mg tablets together for each dose. If so, you must be able to identify the tablets.
- 61 Taking the wrong tablets could cause an overdose (too much medicine) or underdose (too
- 62 little medicine). The 150 mg tablets are light peach in color with 150 on one side. The
- 63 500 mg tablets are peach in color with 500 on one side. Your doctor may change the
- 64 amount of medicine you take during your treatment. Your doctor may prescribe
- 65 XELODA Tablets with Taxotere or docetaxel injection.
- 66 XELODA is taken in 2 daily doses, a morning dose and an evening dose
- 67 Take XELODA tablets within 30 minutes after the end of a meal (breakfast and 68 dinner)
- 69 Swallow XELODA tablets with water
- 70 - If you miss a dose of XELODA, do not take the missed dose at all and do not double
- 71 the next dose. Instead, continue your regular dosing schedule and check with your
- 72 doctor.
- 73 XELODA is usually taken for 14 days followed by a 7-day rest period (no drug), for
- 74 a 21-day cycle. Your doctor will tell you how many cycles of treatment you will
- 75
- 76 If you take too much XELODA, contact your doctor or local poison control center or 77 emergency room right away.

78 What should I avoid while taking XELODA?

- Women should not become pregnant while taking XELODA. XELODA may harm
 your unborn child. Use effective birth control while taking XELODA. Tell your
 doctor if you become pregnant.
- 82 Do not breast-feed. XELODA may pass through your milk and harm your baby
- 83 Men should use birth control while taking XELODA

What are the most common side effects of XELODA?

- 85 The most common side effects of XELODA are:
- diarrhea, nausea, vomiting, sores in the mouth and throat (stomatitis), stomach area
 pain (abdominal pain), upset stomach, constipation, loss of appetite, and too much
 water loss from the body (dehydration). These side effects are more common in
 patients age 80 and older.
- 90 hand-and-foot syndrome (palms of the hands or soles of the feet tingle, become
 91 numb, painful, swollen or red), rash, dry, itchy or discolored skin, nail problems, and
 92 hair loss
- 93 tiredness, weakness, dizziness, headache, fever, pain (including chest, back, joint, and muscle pain), trouble sleeping, and taste problems
 95
- These side effects may differ when taking XELODA with Taxotere. Please consult your doctor for possible side effects that may be caused by taking XELODA with Taxotere.
- 98 If you are concerned about these or any other side effects while taking XELODA, talk to your doctor.
- 100 Stop taking XELODA immediately and contact your doctor right away if you have
- the side effects listed below, or other side effects that concern you. Your doctor can then
- adjust XELODA to a dose that is right for you or stop your XELODA treatment for a
- while. This should help to reduce the side effects and stop them from getting worse.
- 104 *Diarrhea:* if you have an additional 4 bowel movements each day beyond what is normal or any diarrhea at night
- 106 *Vomiting:* if you vomit more than once in a 24-hour time period
- 107 *Nausea:* if you lose your appetite, and the amount of food you eat each day is much less than usual
- 109 Stomatitis: if you have pain, redness, swelling or sores in your mouth
- 110 *Hand-and-Foot Syndrome:* if you have pain, swelling or redness of your hands or feet that prevents normal activity
- 112 *Fever or Infection:* if you have a temperature of 100.5°F or greater, or other signs of infection
- Your doctor may tell you to lower the dose or to stop XELODA treatment for a while. If
- caught early, most of these side effects usually improve after you stop taking XELODA.
- 116 If they do not improve within 2 to 3 days, call your doctor again. After your side effects
- have improved, your doctor will tell you whether to start taking XELODA again and
- what dose to take. Adjusting the dose of XELODA to be right for each patient is an
- important part of treatment.

120	How should I store and use XELODA?	
121	 Never share XELODA with anyone 	
122	- Store XELODA at normal room temperature (about 65° to 85°F)	
123	- Keep XELODA and all other medicines out of the reach of children	
124 125	 If you take too much XELODA by mistake, contact your doctor or local poison control center or emergency room right away 	
126	General advice about prescription medicines:	
127	Medicines are sometimes prescribed for conditions that are not mentioned in patien	
128	information leaflets. Do not use XELODA for a condition for which it was no	
129	prescribed. Do not give XELODA to other people, even if they have the same symptoms	
130	you have. It may harm them.	
131	This leaflet summarizes the most important information about XELODA. If you would	
132 133	like more information, talk with your doctor. You can ask your pharmacist or doctor for information about XELODA that is written for health professionals.	
134	miormation acoust 1220211 that is written for noural professionals.	
135		
136	Adriamyoin is a registered trademark of Bristal Myers Squibb Company	
	Adriamycin is a registered trademark of Bristol-Myers Squibb Company.	
137	Coumadin is a registered trademark of Bristol-Myers Squibb Company.	
138	Dilantin is a registered trademark of Parke-Davis.	
139	Taxol is a registered trademark of Bristol-Myers Squibb Company.	
140	Taxotere is a registered trademark of Aventis Pharmaceuticals Inc.	
141		
142	Distributed by:	
	Roche Pharmaceuticals	
	Roche Laboratories Inc.	
143	340 Kingsland Street Nutley, New Jersey 07110-1199	
144	27898948	
145	Revised: Month Year	
146		
147	Copyright © 1999-xxxx by Roche Laboratories Inc. All rights reserved.	
148		

XELODA® (capecitabine) Tablets

STOP taking XELODA immediately and contact your doctor if any of these symptoms occur.











Moderate pain and redness of the mouth, swelling of the mouth or mouth sores.







If you have a temperature of 100.5°F or greater, or other signs of infection.

Nausea and vomiting.

Moderate pain, swelling and redness of hands and/or feet.

- If caught early, most of these side effects usually improve after you stop taking XELODA.
- If they do not improve within 2 to 3 days, call your doctor again.
- After side effects have improved, your doctor will tell you whether to start taking XELODA again or what dose to use.

149

150

151

152

153