



# *Styrax japonicus* 'Emerald Pagoda' 'Emerald Pagoda' Japanese Snowbell<sup>1</sup>

Edward F. Gilman and Dennis G. Watson<sup>2</sup>

### INTRODUCTION

Japanese Snowbell is a small deciduous tree that slowly grows from 20 to 30 feet in height and has rounded canopy with a horizontal branching pattern (Fig (Fig. 1). 1). With lower branches removed, it forms a more vase-shaped patio-sized shade tree. The smooth, attractive bark has orange-brown interlacing fissures adding winter interest to any landscape. The white, bell-shaped, drooping flower clusters of Japanese Snowbell are quite showy in May to June.

### **GENERAL INFORMATION**

Scientific name: *Styrax japonicus* 'Emerald Pagoda' Pronunciation: STY-racks juh-PAWN-ih-kuss Common name(s): 'Emerald Pagoda' Japanese Snowbell

Family: Styracaceae

**USDA hardiness zones:** 5 through 8A (Fig. 2) **Origin:** not native to North America

**Uses:** container or above-ground planter; large parking lot islands (> 200 square feet in size); wide tree lawns (>6 feet wide); medium-sized parking lot islands (100-200 square feet in size); medium-sized tree lawns (4-6 feet wide); recommended for buffer strips around parking lots or for median strip plantings in the highway; near a deck or patio; trainable as a standard; small parking lot islands (< 100 square feet in size); narrow tree lawns (3-4 feet wide); specimen; sidewalk cutout (tree pit); residential street tree **Availability:** grown in small quantities by a small number of nurseries




Figure 1. Middle-aged 'Emerald Pagoda' Japanese Snowbell.

## DESCRIPTION

Height: 20 to 30 feet Spread: 15 to 25 feet Crown uniformity: symmetrical canopy with a regular (or smooth) outline, and individuals have more or less identical crown forms Crown shape: round; vase shape Crown density: moderate Growth rate: slow Texture: medium

<sup>1.</sup> This document is adapted from Fact Sheet ST-681, a series of the Environmental Horticulture Department, Florida Cooperative Extension Service, Institute of Food and Agricultural Sciences, University of Florida. Publication date: October 1994.

<sup>2.</sup> Edward F. Gilman, associate professor, Environmental Horticulture Department; Dennis G. Watson, associate professor, Agricultural Engineering Department, Cooperative Extension Service, Institute of Food and Agricultural Sciences, University of Florida, Gainesville FL 32611.

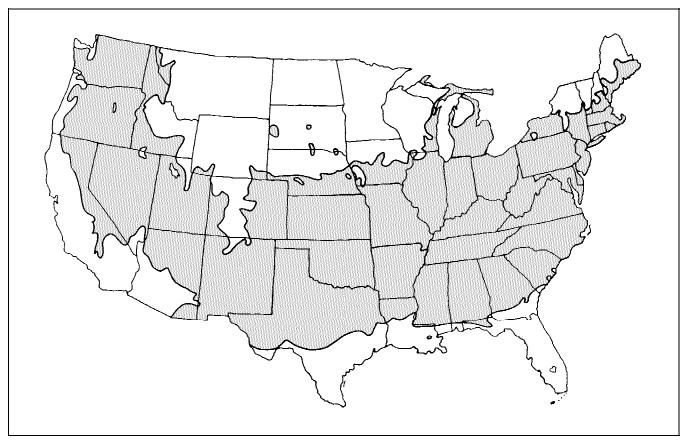


Figure 2. Shaded area represents potential planting range.

# Foliage

Leaf arrangement: alternate (Fig. 3) Leaf type: simple Leaf margin: entire; serrate; sinuate Leaf shape: elliptic (oval); oblong Leaf venation: banchidodrome; pinnate Leaf type and persistence: deciduous Leaf blade length: 2 to 4 inches; less than 2 inches Leaf color: green Fall color: red; yellow Fall characteristic: not showy

## Flower

Flower color: pink Flower characteristics: showy; spring flowering; summer flowering

# Fruit

Fruit shape: oval; round Fruit length: .5 to 1 inch; < .5 inch Fruit covering: fleshy Fruit color: green **Fruit characteristics:** does not attract wildlife; inconspicuous and not showy; no significant litter problem; persistent on the tree

# **Trunk and Branches**

Trunk/bark/branches: droop as the tree grows, and will require pruning for vehicular or pedestrian clearance beneath the canopy; routinely grown with, or trainable to be grown with, multiple trunks; showy trunk; no thorns Pruning requirement: needs little pruning to develop a strong structure Breakage: resistant Current year twig color: green Current year twig thickness: thin

# Culture

Light requirement: tree grows in part shade/part sun; tree grows in full sun Soil tolerances: clay; loam; sand; slightly alkaline; acidic; well-drained Drought tolerance: moderate Aerosol salt tolerance: moderate Soil salt tolerance: poor

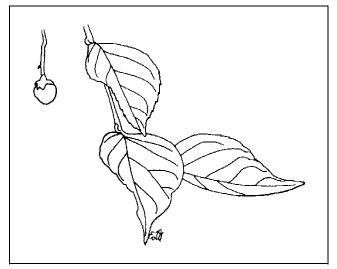


Figure 3. Foliage of 'Emerald Pagoda' Japanese Snowbell.

#### Other

**Roots:** surface roots are usually not a problem **Winter interest:** tree has winter interest due to unusual form, nice persistent fruits, showy winter trunk, or winter flowers

**Outstanding tree:** tree has outstanding ornamental features and could be planted more

**Invasive potential:** little, if any, potential at this time **Pest resistance:** no pests are normally seen on the tree

#### **USE AND MANAGEMENT**

Styrax species is an excellent small patio tree where the flowers and interesting bark can be viewed up close; however, the flowers attract tremendous numbers of bees and one should be cautious about approaching the plant at that time. Japanese Snowbell also makes a wonderful addition to the mixed shrubbery border. Due to its small stature and vaseshape, it can make a nice street tree where overhead space is limited. The fruit is somewhat showy and may cause a small litter problem for a short time in the fall. Fall leaf color is unreliable.

Snowbell prefers a peaty, acid soil that is moist but not waterlogged. In colder areas (USDA hardiness zone 5), locate this tree in an area protected from winter winds. Plants grow better with a couple hours of shade in USDA hardiness zones 7 and 8 but full sun is fine in the North.

Cultivars include: 'Carillon' is hardy only to zone 6, grows about one-foot per year and has a weeping habit, can be staked to encourage weeping habit; 'Crystal' - upright to fastigiate habit, black green foliage, crisp white flowers with purple pedicels (zone 5); 'Issai' - cold hardy to zone 6, grows faster that species and roots easily; 'Pink Chimes'- pink flowers, cold hardy to zone 6.

Propagate by softwood cuttings in summer. Seeds eventually germinate but exhibit a double dormancy.

#### **Pests and Diseases**

No pests or diseases of major concern. Ambrosia beetle can attack and lead to further decline of stressed plants.