



# Pinus mugo Mugo Pine<sup>1</sup>

Edward F. Gilman and Dennis G. Watson<sup>2</sup>

#### INTRODUCTION

Mugo Pine is a shrub or small, round or broad pyramidal plant 4 to 10 feet tall which grows best in sun or partial shade in moist loam (Fig. 1). Needles of this two-needle Pine are held on the tree for more than four years making this one of the more dense Pines suitable for a screen planting. Most other Pines are not suited for screens since they loose their inner needles and lower branches as they grow older. Since there seems to be great variability in height among individual trees, select nursery plants which have the form which you desire. When selecting a Mugo Pine to grow into a tree, choose one with a central leader; if looking for a more dwarf type Mugo Pine choose among the many compact selections.

## **GENERAL INFORMATION**

Scientific name: *Pinus mugo*Pronunciation: PIE-nus MEW-go

Common name(s): Mugo Pine, Swiss Mountain Pine

**Family:** *Pinaceae* 

**USDA hardiness zones:** 2 through 7 (Fig. 2)

Origin: not native to North America

**Uses:** Bonsai; container or above-ground planter; recommended for buffer strips around parking lots or for median strip plantings in the highway; screen;

Christmas tree; no proven urban tolerance

Availability: generally available in many areas within

its hardiness range




Figure 1. Middle-aged Mugo Pine.

## DESCRIPTION

**Height:** 15 to 25 feet **Spread:** 15 to 25 feet

**Crown uniformity:** symmetrical canopy with a regular (or smooth) outline, and individuals have more

or less identical crown forms

Crown shape: round; pyramidal

Crown density: dense Growth rate: slow Texture: fine

## **Foliage**

**Leaf arrangement:** alternate; spiral (Fig. 3)

Leaf type: simple Leaf margin: entire

**Leaf shape:** needle-like (filiform)

**Leaf venation:** parallel

Leaf type and persistence: evergreen; fragrant;

needle leaf evergreen

Leaf blade length: less than 2 inches

Leaf color: green

This document is adapted from Fact Sheet ST-467, a series of the Environmental Horticulture Department, Florida Cooperative Extension Service, Institute of Food and Agricultural Sciences, University of Florida. Publication date: October 1994.

<sup>2.</sup> Edward F. Gilman, associate professor, Environmental Horticulture Department; Dennis G. Watson, associate professor, Agricultural Engineering Department, Cooperative Extension Service, Institute of Food and Agricultural Sciences, University of Florida, Gainesville FL 32611.

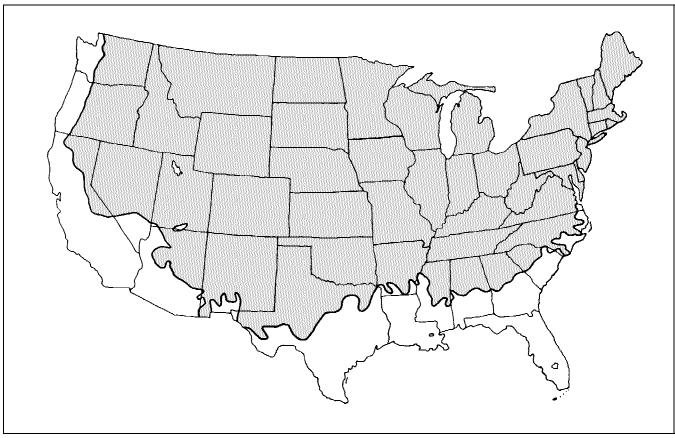


Figure 2. Shaded area represents potential planting range.

Fall color: no fall color change Fall characteristic: not showy

## **Flower**

Flower color: yellow

Flower characteristics: inconspicuous and not

showy

## Fruit

Fruit shape: oval

Fruit length: 1 to 3 inches Fruit covering: dry or hard

Fruit color: brown

**Fruit characteristics:** does not attract wildlife; inconspicuous and not showy; fruit, twigs, or foliage cause significant litter; persistent on the tree

## **Trunk and Branches**

**Trunk/bark/branches:** routinely grown with, or trainable to be grown with, multiple trunks; grow mostly upright and will not droop; not particularly showy; tree wants to grow with several trunks but can be trained to grow with a single trunk; no thorns

**Pruning requirement:** needs little pruning to develop

a strong structure **Breakage:** resistant

Current year twig color: brown; green Current year twig thickness: medium

#### Culture

Light requirement: tree grows in part shade/part sun;

tree grows in full sun

Soil tolerances: clay; loam; sand; acidic; alkaline;

well-drained

Drought tolerance: moderate Aerosol salt tolerance: high Soil salt tolerance: good

#### Other

Roots: surface roots are usually not a problem Winter interest: no special winter interest Outstanding tree: not particularly outstanding

**Invasive potential:** little, if any, potential at this time **Verticillium wilt susceptibility:** not known to be

susceptible

Pest resistance: long-term health usually not

affected by pests

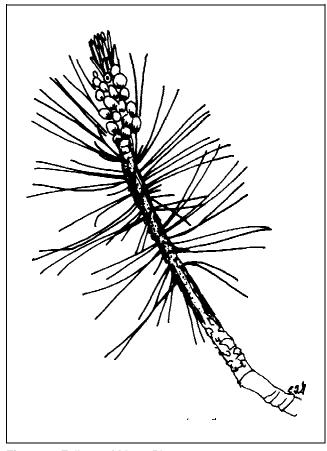


Figure 3. Foliage of Mugo Pine.

## **USE AND MANAGEMENT**

Trees best recover from transplanting when moved balled and burlapped, not bare-root. It performs remarkably well on soils with a high pH and is fairly well adapted to urban sites. Plant size and density can be controlled by pinching the elongating candles just before or as the needles begin emerging but this is usually not needed on Mugo Pine since growth is very dense. Pines are deep rooted except on shallow, poorly-drained soil where there will be only shallow roots.

Several cultivars are available: 'Compacta' - rounded, three feet tall; 'Gnome' - about 12 feet tall; 'Hesse' - dwarf; var. mugo - 2 1/2 to six feet tall but very broad; var. pumilo - prostrate.

Propagation is by seed.

## **Pests**

Mugo Pine is a favored host for Pine sawfly and Pine needle scale. Some adelgids will appear as white cottony growths on the bark. All types produce honeydew which may support sooty mold. European Pine shoot moth causes young shoots to fall over. Infested shoots may exude resin. The insects can be found in the shoots during May. Pesticides are only effective when caterpillars are moving from overwintering sites to new shoots. This occurs in mid to late April or when needle growth is about half developed.

Bark beetles bore into trunks making small holes scattered up and down the trunk. Stressed trees are more susceptible to attack. The holes look like shotholes. Keep trees healthy.

Sawfly larvae caterpillars are variously colored but generally feed in groups on the needles. Some sawfly larvae will flex or rear back in unison when disturbed. Sawflies can cause rapid defoliation of branches if left unchecked.

Pine needle miner larvae feed inside needles causing them to turn yellow and dry up.

Pine needle scale is a white, elongated scale found on the needles. Pine tortoise scale is brown and found on twigs. Depending on the scale, horticultural oil may control overwintering stages.

Pine spittle bug lives and hides in a foamy mass.

Spruce mites cause damage to older needles, and are usually active in the spring and fall. Mites cause older needles to become yellowed or stippled.

Zimmerman Pine moth larvae bore into the trunk. The only outward symptoms may be death of parts of the tree or masses of hardened pitch on the branches.

The larvae of Pine weevils feed on the sapwood of the leaders. The leader is killed and the shoots replacing it are distorted. First symptoms are pearl white drops of resin on the leaders. The leaders die when the shoot is girdled as adults emerge in August. Prune out and burn infested terminals before July 15.

Pine wilt nematode can kill trees.

## **Diseases**

Diplodia tip blight is a common problem and Mugo Pine is very sensitive.

This pine is susceptible to rusts. Canker diseases may rarely cause dieback of landscape Pines. Keep trees healthy and prune out the infected branches.

Needle cast is common on small trees and plantation or forest trees. Infected needles yellow and fall off.