



# Chamaecyparis pisifera 'Filifera' Sawara Falsecypress<sup>1</sup>

Edward F. Gilman and Dennis G. Watson<sup>2</sup>

## INTRODUCTION

Sawara Falsecypress grows slowly to about 30 feet in height and 20 feet wide at the base of the tree, and has thin, horizontal to pendulous branches of a very fine texture which forms a dense, broad pyramid (Fig. 1). The very attractive, reddish-brown, smooth, peeling bark is complemented nicely by the medium green foliage, but is usually not seen since lower branches are normally left on the tree and hide the trunk. This tree is quite popular in oriental and rock gardens, but can grow to be quite wide, so allow plenty of room for best form and development.

#### **GENERAL INFORMATION**

Scientific name: Chamaecyparis pisifera 'Filifera' Pronunciation: kam-eh-SIP-uh-riss pye-SIFF-er-uh

Common name(s): Sawara Falsecypress

**Family:** *Cupressaceae* 

**USDA hardiness zones:** 5 through 8A (Fig. 2)

Origin: not native to North America

Uses: Bonsai; specimen

Availability: somewhat available, may have to go out

of the region to find the tree

## **DESCRIPTION**

**Height:** 25 to 35 feet **Spread:** 20 to 30 feet

**Crown uniformity:** symmetrical canopy with a regular (or smooth) outline, and individuals have more

or less identical crown forms Crown shape: pyramidal Crown density: dense




Figure 1. Middle-aged Sawara Falsecypress.

Growth rate: slow Texture: fine

This document is adapted from Fact Sheet ST-158, a series of the Environmental Horticulture Department, Florida Cooperative Extension Service, Institute of Food and Agricultural Sciences, University of Florida. Publication date: November 1993.

<sup>2.</sup> Edward F. Gilman, associate professor, Environmental Horticulture Department; Dennis G. Watson, associate professor, Agricultural Engineering Department, Cooperative Extension Service, Institute of Food and Agricultural Sciences, University of Florida, Gainesville FL 32611.

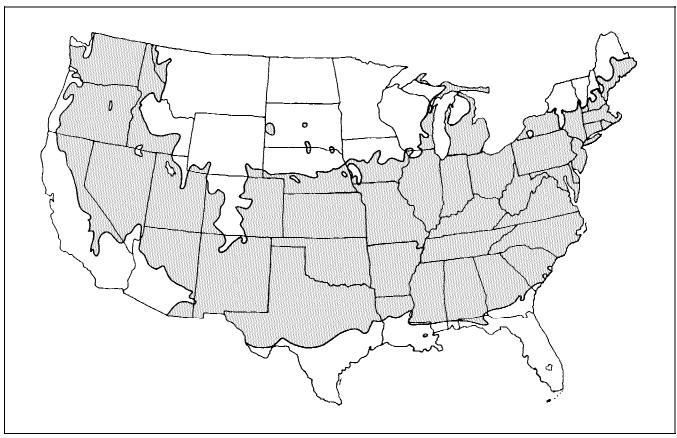


Figure 2. Shaded area represents potential planting range.

#### **Foliage**

**Leaf arrangement:** opposite/subopposite (Fig. 3)

Leaf type: simple Leaf margin: entire Leaf shape: scale-like

**Leaf venation:** none, or difficult to see **Leaf type and persistence:** evergreen **Leaf blade length:** less than 2 inches

Leaf color: green

Fall color: no fall color change Fall characteristic: not showy

# **Flower**

Flower characteristics: inconspicuous and not

showy

#### Fruit

Fruit shape: round Fruit length: < .5 inch Fruit covering: dry or hard

Fruit color: brown

Fruit characteristics: does not attract wildlife; inconspicuous and not showy; no significant litter

#### problem

#### **Trunk and Branches**

**Trunk/bark/branches:** droop as the tree grows, and will require pruning for vehicular or pedestrian clearance beneath the canopy; showy trunk; should be

grown with a single leader; no thorns

**Pruning requirement:** needs little pruning to develop

a strong structure **Breakage:** resistant

Current year twig color: brown; green Current year twig thickness: thin

#### Culture

Light requirement: tree grows in part shade/part sun;

tree grows in full sun

Soil tolerances: clay; loam; sand; acidic;

well-drained

Drought tolerance: moderate Aerosol salt tolerance: low Soil salt tolerance: poor




Figure 3. Foliage of Sawara Falsecypress.

#### Other

Roots: surface roots are usually not a problem Winter interest: no special winter interest Outstanding tree: not particularly outstanding Invasive potential: little, if any, potential at this time Verticillium wilt susceptibility: not known to be susceptible

**Pest resistance:** long-term health usually not affected by pests

#### **USE AND MANAGEMENT**

It is best used as a specimen planting for a large, open area of a commercial or large residential landscape. Although it looks great in the nursery, it often grows too wide for a small residential lot.

Sawara Falsecypress should be grown in full sun to partial shade on moist, well-drained, non-alkaline soil in regions with moderate to high humidity. Although moderately drought tolerant, it is not especially happy in very hot summers unless provided with some irrigation. The plants transplant reasonably well when root pruned. It must be given full sun so lower branches remain on the tree to provide the best appearance. Plant looks sloppy if lower branches die or are removed, and this is not recommended. Locate the plant properly to eliminate the need for pruning.

Propagation is by cuttings.

# **Pests**

Usually no pests are of major concern, perhaps bagworm.

Juniper scale is best controlled by applying pesticides when the crawlers are active.

The bagworm webs dead foliage together to make a nest. The covering makes the insect difficult to control. Use sprays of *Bacillus thuringiensis*. The nests can be picked off by hand when infestations are small.

#### **Diseases**

Usually no diseases are of major concern.

Phomopsis blight can be a problem on young plants in nurseries or old plants in landscape situations. In young plants, branch tips turn brown and die back until the whole branch or young tree is killed. Tip blight infects trees during wet weather. The disease causes sooty pustules on the leaves, bark and cones. Trees over five years old are less susceptible. When older trees in landscapes are affected, entire trees are seldom killed.

Scorch may look like a disease but is caused by excessive direct sun, freezing stress, drought or mites. Freezing stress can be prevented by shading small plants in winter.