



Acer platanoides 'Summershade' 'Summershade' Norway Maple¹

Edward F. Gilman and Dennis G. Watson²

INTRODUCTION

'Summershade' Norway Maple in cultivation has a height of 40 to 50 feet but can grow taller (Fig. 1). The oval crown maintains a central leader and fills with greenish-yellow flowers in the spring. 'Summershade' Norway Maple's dense shade and shallow root system compete with lawn grasses, and the shallow roots can make mowing under the tree difficult. Locate it in a bed with shrubs and groundcovers so the shallow roots will not cause a problem with mowing.

GENERAL INFORMATION

Scientific name: Acer platanoides 'Summershade'

Pronunciation: AY-ser plat-uh-NOY-deez

Common name(s): 'Summershade' Norway Maple

Family: Aceraceae

USDA hardiness zones: 4 through 7A (Fig. 2)

Origin: not native to North America

Uses: Bonsai; large parking lot islands (> 200 square feet in size); wide tree lawns (>6 feet wide); medium-sized parking lot islands (100-200 square feet in size); medium-sized tree lawns (4-6 feet wide); recommended for buffer strips around parking lots or for median strip plantings in the highway; screen; shade tree; specimen; sidewalk cutout (tree pit); residential street tree; tree has been successfully grown in urban areas where air pollution, poor drainage, compacted soil, and/or drought are common

Availability: somewhat available, may have to go out

of the region to find the tree




Figure 1. Middle-aged 'Summershade' Norway Maple.

DESCRIPTION

Height: 40 to 60 feet **Spread:** 35 to 50 feet

Crown uniformity: symmetrical canopy with a regular (or smooth) outline, and individuals have more

or less identical crown forms

This document is adapted from Fact Sheet ST-38, a series of the Environmental Horticulture Department, Florida Cooperative Extension Service, Institute of Food and Agricultural Sciences, University of Florida. Publication date: November 1993.

Edward F. Gilman, associate professor, Environmental Horticulture Department; Dennis G. Watson, associate professor, Agricultural Engineering Department, Cooperative Extension Service, Institute of Food and Agricultural Sciences, University of Florida, Gainesville FL 32611.

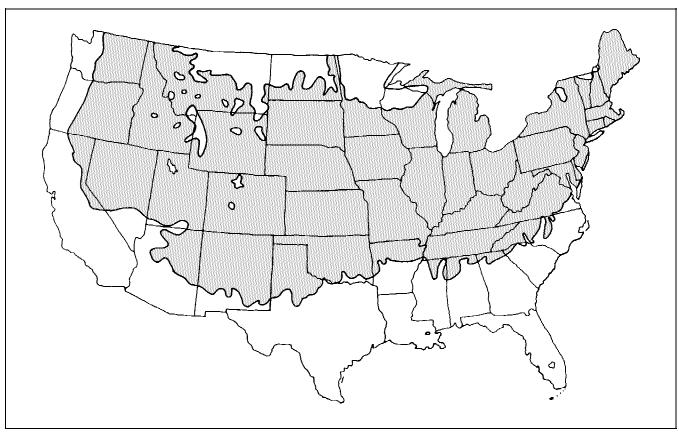


Figure 2. Shaded area represents potential planting range.

Crown shape: oval
Crown density: dense
Growth rate: fast
Texture: coarse

Foliage

Leaf arrangement: opposite/subopposite (Fig. 3)

Leaf type: simple

Leaf margin: lobed; dentate; incised

Leaf shape: star-shaped Leaf venation: palmate

Leaf type and persistence: deciduous **Leaf blade length:** 4 to 8 inches

Leaf color: green **Fall color:** yellow

Fall characteristic: showy

Flower

Flower color: green

Flower characteristics: inconspicuous and not

showy; spring flowering

Fruit

Fruit shape: elongated
Fruit length: 1 to 3 inches
Fruit covering: dry or hard
Fruit color: brown; green

Fruit characteristics: attracts birds; no significant

litter problem; showy

Trunk and Branches

Trunk/bark/branches: grow mostly upright and will not droop; not particularly showy; should be grown

with a single leader; no thorns

Pruning requirement: requires pruning to develop

strong structure **Breakage:** resistant

Current year twig color: brown Current year twig thickness: thick

Culture

Light requirement: tree grows in part shade/part sun;

tree grows in full sun

Soil tolerances: clay; loam; sand; acidic; alkaline;

well-drained

Drought tolerance: moderate




Figure 3. Foliage of 'Summershade' Norway Maple.

Aerosol salt tolerance: moderate Soil salt tolerance: good

Other

Roots: surface roots can lift sidewalks or interfere

with mowing

Winter interest: no special winter interest

Outstanding tree: tree has outstanding ornamental

features and could be planted more
Invasive potential: No entries found.
Verticillium wilt susceptibility: susceptible
Pest resistance: long-term health usually not

affected by pests

USE AND MANAGEMENT

The tree is easily transplanted, grows more quickly than the species, is adapted to a wide variety of soils and has brilliant yellow fall color. It can also tolerate coastal conditions and is adapted to street tree plantings. It is tolerant of urban conditions, including alkaline soil, drought and pollution. Norway Maple can naturalize if located near open areas and roots can heave sidewalks, so locate it at least four to six feet away.

'Summershade' is probably the most heat tolerant of the Norway Maples and ranked very high in shade tree trials in Ohio. Since it leafs out late in the spring it can be transplanted later than other cultivars. Seedlings germinate readily in the landscape and could become a weed problem in ground cover and shrubbery beds. Four or five types of birds are known to use seeds as a food source, so it might be best to locate the tree away from a park bench so bird droppings will not soil the bench. Trunks can crack on the southern or western sides during the winter.

A large number of other cultivars are available. Those having colored summer foliage are: 'Crimson King' - oval, 45 feet tall, foliage purple during the summer; 'Drummondii' - leaves edged in white; 'Schwedleri' - oval, 45 feet tall, foliage reddish in the spring then becoming green. Other cultivars are: 'Almira' - round headed, mature height of about 20 feet; 'Cleveland' - upright growth habit, 50 feet tall; 'Columnare' - columnar or upright growth habit, 35 feet tall; 'Deborah' - new leaves appear as a deep red; 'Emerald Queen' - crown oval, growth rate faster, 60 feet tall; 'Erectum' - upright growth habit; 'Globosum' - rounded head, 20 feet tall; 'Greenlace' - cutleaf cultivar with rapid growth rate; 'Olmstead' - upright growth habit, 45 feet tall; 'Superform' - round, 45 feet tall, may show more resistance to frost cracks.

Pests

Aphids infest maples, usually norway maple, and may be numerous at times. High populations can cause leaf drop. Another sign of heavy aphid infestation is honey dew on lower leaves and objects beneath the tree. Aphids are controlled by spraying or they may be left alone. If not sprayed, predatory insects will usually bring the aphid population under control.

Scales are an occasional problem on maples. Perhaps the most common is cottony maple scale. The insect forms a cottony mass on the lower sides of branches. Scales are usually controlled with horticultural oil sprays. Scales may also be controlled with well-timed sprays to kill the crawlers.

If borers become a problem it is an indication the tree is not growing well. Controlling borers involves keeping trees healthy. Chemical controls of existing infestations are more difficult. Proper control involves identification of the borer infesting the tree then applying insecticides at the proper time.

Diseases

It is susceptible to Ganoderma rot.

'Summershade' is susceptible to Verticillium wilt. Symptoms are wilting and death of branches. Infected sapwood will be stained a dark or olive green but staining can't always be found. If staining can not be found do not assume the problem is not verticillium wilt. Severely infected trees probably can't be saved. Lightly infected trees showing only a few wilted branches may be pulled through. Fertilize and prune lightly infected trees. This treatment will not cure the problem but may allow the tree to outgrow the infection. Girdling roots will cause symptoms which mimic verticillium wilt.