



Acer platanoides 'Crimson King' 'Crimson King' Norway Maple¹

Edward F. Gilman and Dennis G. Watson²

INTRODUCTION

'Crimson King' Norway maple grows to a height of 35 to 45 feet spreading about 25 to 30 feet and is quite popular for its purple-green foliage throughout the summer (Fig. 1). Leaves turn brown, dark maroon or bronze in the fall before dropping. The oval to rounded crown fills with maroon-yellow flowers in the spring. 'Crimson King' Norway Maple's dense shade and shallow root system compete with lawn grasses, and the shallow roots can make mowing under the tree difficult.

GENERAL INFORMATION

Scientific name: Acer platanoides 'Crimson King'

Pronunciation: AY-ser plat-uh-NOY-deez

Common name(s): 'Crimson King' Norway Maple

Family: Aceraceae

USDA hardiness zones: 3B through 7 (Fig. 2)

Origin: not native to North America

Uses: Bonsai; large parking lot islands (> 200 square feet in size); wide tree lawns (>6 feet wide); medium-sized parking lot islands (100-200 square feet in size); medium-sized tree lawns (4-6 feet wide); recommended for buffer strips around parking lots or for median strip plantings in the highway; screen; shade tree; specimen; sidewalk cutout (tree pit);

Availability: generally available in many areas within

its hardiness range

residential street tree




Figure 1. Middle-aged 'Crimson King' Norway Maple.

DESCRIPTION

Height: 35 to 45 feet **Spread:** 25 to 40 feet

Crown uniformity: symmetrical canopy with a regular (or smooth) outline, and individuals have more

or less identical crown forms

Crown shape: oval Crown density: dense

This document is adapted from Fact Sheet ST-32, a series of the Environmental Horticulture Department, Florida Cooperative Extension Service, Institute of Food and Agricultural Sciences, University of Florida. Publication date: November 1993.

^{2.} Edward F. Gilman, associate professor, Environmental Horticulture Department; Dennis G. Watson, associate professor, Agricultural Engineering Department, Cooperative Extension Service, Institute of Food and Agricultural Sciences, University of Florida, Gainesville FL 32611.

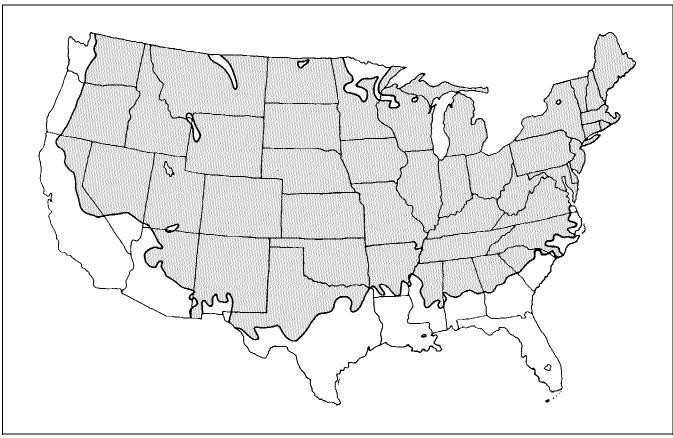


Figure 2. Shaded area represents potential planting range.

Growth rate: medium
Texture: coarse

Foliage

Leaf arrangement: opposite/subopposite (Fig. 3)

Leaf type: simple

Leaf margin: lobed; dentate; incised

Leaf shape: star-shaped Leaf venation: palmate

Leaf type and persistence: deciduous **Leaf blade length:** 4 to 8 inches

Leaf color: purple or red

Fall color: yellow

Fall characteristic: showy

Flower

Flower color: green

Flower characteristics: inconspicuous and not

showy; spring flowering

Fruit

Fruit shape: elongated
Fruit length: 1 to 3 inches
Fruit covering: dry or hard
Fruit color: brown; green

Fruit characteristics: attracts birds; no significant

litter problem; showy

Trunk and Branches

Trunk/bark/branches: grow mostly upright and will not droop; not particularly showy; should be grown

with a single leader; no thorns

Pruning requirement: requires pruning to develop

strong structure **Breakage:** resistant

Current year twig color: brown Current year twig thickness: thick

Culture

Light requirement: tree grows in part shade/part sun;

tree grows in full sun

Soil tolerances: clay; loam; sand; acidic; occasionally wet; alkaline; well-drained




Figure 3. Foliage of 'Crimson King' Norway Maple.

Drought tolerance: moderate
Aerosol salt tolerance: moderate
Soil salt tolerance: good

Other

Roots: surface roots can lift sidewalks or interfere

with mowing

Winter interest: no special winter interest

Outstanding tree: tree has outstanding ornamental

features and could be planted more
Invasive potential: No entries found.
Verticillium wilt susceptibility: susceptible
Pest resistance: long-term health usually not

affected by pests

USE AND MANAGEMENT

It is well-adapted to street tree use but due to its bold leaf color may produce an overpowering, negative effect if planted along an entire street. It is probably best used as a shade tree or specimen or in a group tree planting to add accent to an area. Many types of birds are known to use the seeds as a food source, so it might be best located away from an area with park benches.

The tree is easily transplanted, grows quickly and is adapted to a wide variety of soils (including slightly alkaline) and can tolerate shade, drought, and coastal conditions. It can naturalize if located close to open areas. Sensitive to poorly-drained soil, the tree

responds well when planted in a mound with about one-third of the root ball above the existing soil grade. 'Crimson King' is reportedly more difficult to transplant than the species but is considered an urban tough tree due to its adaptability. Trunks can crack on the southern and western sides during the winter. Roots can heave sidewalks so locate at least four to six feet away.

See the species for a list of other cultivars of the species. 'Crimson King' may be more susceptible to pests than the species.

Pests

Aphids infest maples, usually Norway maple, and may be numerous at times. High populations can cause leaf drop. Another sign of heavy aphid infestation is honey dew on lower leaves and objects beneath the tree. Aphids are controlled by spraying or they may be left alone. If not sprayed, predatory insects will bring the aphid population under control.

Scales are an occasional problem on maples. Perhaps the most common is cottony maple scale. The insect forms a cottony mass on the lower sides of branches. Scales are controlled with horticultural oil sprays. Scales may also be controlled with well-timed sprays to kill the crawlers.

If borers become a problem it is an indication the tree is not growing well. Controlling borers involves keeping trees healthy. Chemical controls of existing infestations are more difficult. Proper control involves identification of the borer infesting the tree then applying insecticides at the proper time.

Diseases

Verticillium wilt symptoms are wilting and death of branches. Infected sapwood will be stained a dark or olive green but staining can't always be found. If staining can not be found do not assume the problem is not verticillium wilt. Severely infected trees probably can't be saved. Lightly infected trees showing only a few wilted branches may be pulled through. Fertilize and prune lightly infected trees. Fertilize with a high nitrogen fertilizer. This treatment will not cure the problem but may allow the tree to outgrow the infection. Girdling roots will cause symptoms which mimic verticillium wilt.

Girdling roots grow around the base of the trunk rather than growing away from it. As both root and

trunk increase in size, the root chokes the trunk. Girdling roots are detected by examining the base of the trunk. The lack of trunk flare at ground level is a symptom. The portion of the trunk above a girdling root does not grow as rapidly as the rest so may be slightly depressed. The offending root may be on the surface or may be just below the sod. The tree crown shows premature fall coloration and death of parts of the tree in more serious cases. If large portions of the tree have died it may not be worth saving. Girdling roots are functional roots so when removed, a portion of the tree may die. When the girdling root is large the treatment may be as harmful as the problem. After root removal, follow-up treatment includes fertilization, and watering during dry weather.

Leaf scorch occurs during periods of high temperatures accompanied by wind. Trees with diseased or inadequate root systems will also show scorching. When trees do not get enough water they scorch. Scorch symptoms are light brown or tan dead areas along the margins or between leaf veins. The symptoms appear on all parts of the tree or only on the side exposed to sun and wind. Scorching due to dry soil may be overcome by watering. If scorching is due to an inadequate or diseased root system, watering will have no effect.